HOCKEY

2009-10 ATLANTA THRASHERS EXC





2009-10 ATLANTA THRASHERS TABLE OF CONTENTS

MANAGEMENT & STAFF
Season Schedule
Staff Directory
Executive Management9-11
Hockey Operations
Coaching Staff. 14-17 Scouting Staff. 18-19
Training Staff20-21
Broadcasters
THE PLAYERS
Players 26-97
2009 Entry Draft Selections
Gwinnett Gladiators
2008-09 Amateur Prospect Statistics
2008-09 SEASON-IN-REVIEW
2008-09 Final NHL Standings
2008-09 NHL Leaders
2008-09 Final Team Statistics 111 2008-09 Team Game-by-Game Summary 112
2008-09 Home & Road Game-by-Game
2008-09 Home & Road Statistics114
2008-09 Special Teams Scoring
2008-09 Statistics vs. Eastern Conference
2008-09 Results by Opponent118
2008-09 Miscellaneous Statistics
2008-09 Team Leaders/Hat Tricks & Penalty Shots120 2008-09 Overtime & Shootout Summary 121
2008-09 Multiple-Point, Goal & Assist Games
2008-09 Whistelineous Sdatistics 119 2008-09 Team Leaders/Hat Tricks & Penalty Shots 120 2008-09 Overtime & Shootout Summary 121 2008-09 Multiple-Point, Goal & Assist Games 122 2008-09 Scoring Streaks 123
2008-09 Player Game-by-Game124-128
2008-09 Attendance Summary 129 2008-09 Goals & Shots by Period 130
2008-09 Game-by-Game Special Teams131
2008-09 Player Transactions 132 2008-09 Injuries & Illnesses 133
•
2008-09 OPPONENTS Anaheim Ducks
Boston Bruins 137
Buffalo Sabres
Calgary Flames
Chicago Blackhawks
Colorado Avalanche142
Columbus Blue Jackets
Detroit Red Wings
Edmonton Oilers
Florida Panthers
Minnesota Wild
Montreal Canadiens
Nashville Predators
New York Islanders 153
New York Íslanders
Ottawa Senators155
Philadelphia Flyers
Pittsburgh Penguins
St. Louis Blues
San Jose Sharks
Toronto Maple Leafs
Vancouver Canucks163
Washington Capitals164

NHL Directory/Critical Dates	3166
NHL Divisional Alignment	167
Hockey Operations	168-169
	170
NHI On-Ico Officials	171

NHL & MISCELLANEOUS INFORMATION

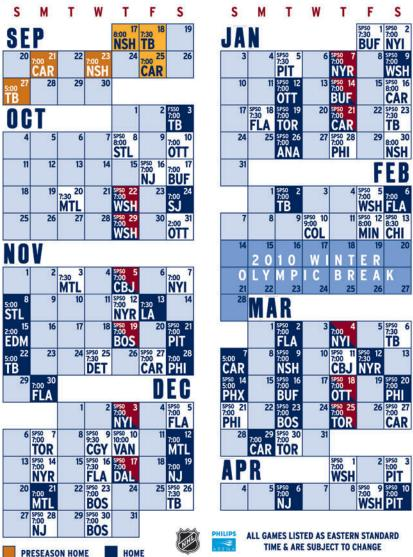
THRASHERS TEAM HISTORY	Philips Arena	182-184
All-Time Record by Opponent 186 Top 50 All-Time Scorers 187 All-Time Leaders by Category 188-190 Single-Season Leaders by Category 191 All-Time Hat Tricks 192 All-Time Shutouts 193-194 All-Time Penalty Shots 194-195 All-Time Penalty Shots 194-195 All-Time Shootout Summary 195-196 All-Time Shootout Summary 197 Season-by-Season Records 198 Season-by-Season Records 198 Season-by-Season Pecal Teams 199 Season-by-Season Comparisons 200 Season-by-Season Comparisons 201 Season-by-Season Overtime & Shootout Record 200 Season-by-Season Comparisons 201 Season-by-Season Summary 202 Season-by-Season Summary 202 Season-by-Season Summary 202 2005-05 Season Summary 207 2001-02 Season Summary 208 2002-03 Season Summary 201 2003-04 Season Summary 201 2004-07	THRACHERS TEAM HISTORY	
Top 50 All-Time Scorers. 187 All-Time Leaders by Category 188-190 Single-Season Leaders by Category 191 All-Time Shutouts 193-194 All-Time Shutouts 193-194 All-Time Penalty Shots 194-195 All-Time Overtime Summary 195-196 All-Time Overtime Summary 197 Season-by-Season Records 198 Season-by-Season Records 198 Season-by-Season Records 198 Season-by-Season Special Teams 199 Season-by-Season Comparisons 200 All-Time Half-Season Comparisons 201 Season-by-Season Attendance 201 Season-by-Season Leaders 202-205 1999-00 Season Summary 206 2001-02 Season Summary 207 2001-02 Season Summary 208 2002-03 Season Summary 209 2003-04 Season Summary 210 2005-05 Season Summary 211 2006-07 Season Summary 212 2007-08 Season Summary 212 2008-09 Season Summary		186
Ali-Time Leaders by Category 188-190 Single-Season Leaders by Category 191 All-Time Hat Tricks 192 All-Time Shutouts 193-194 All-Time Penalty Shots 194-195 All-Time Shotout Summary 195-196 All-Time Shootout Summary 197 Season-by-Season Records 198 Season-by-Season Records 198 Season-by-Season Special Teams 199 Season-by-Season Overtime & Shootout Record 200 All-Time Half-Season Comparisons 201 Season-by-Season Attendance 201 Season-by-Season Leaders 202-205 1999-00 Season Summary 206 2000-01 Season Summary 207 2001-02 Season Summary 208 2002-03 Season Summary 209 2003-04 Season Summary 210 2006-07 Season Summary 211 2006-07 Season Summary 212 2007-08 Season Summary 212 2007-08 Season Summary 214 All-Time Single-Game Team Records 215-219 All-Time Single-Game Player Records 226-223 <td< td=""><td>Top 50 All-Time Scorers</td><td>187</td></td<>	Top 50 All-Time Scorers	187
Single-Season Leaders by Category 191 All-Time Hat Tricks 192 All-Time Shutouts 193-194 All-Time Shotout Summary 195-196 All-Time Overtime Summary 197 Season-by-Season Records 198 Season-by-Season Special Teams 199 Season-by-Season Special Teams 199 Season-by-Season Overtime & Shootout Record 200 All-Time Half-Season Comparisons 201 Season-by-Season Attendance 201 Season-by-Season Leaders 202-205 1999-00 Season Summary 206 2000-01 Season Summary 207 2001-02 Season Summary 208 2002-03 Season Summary 209 2003-04 Season Summary 210 2006-07 Season Summary 211 2006-07 Season Summary 212 2007-08 Season Summary 212 2007-08 Season Summary 213 2008-09 Season Summary 214 All-Time Single-Game Player Records 215-219 All-Time Single-Game Player Records 222-223	All Time Leaders by Category	199 100
All-Time Hat Tricks .192 All-Time Shutouts .193-194 All-Time Penalty Shots .194-195 All-Time Overtime Summary .195-196 All-Time Overtime Summary .197 Season-by-Season Records .198 Season-by-Season Records .198 Season-by-Season Special Teams .199 Season-by-Season Comparisons .200 All-Time Half-Season Comparisons .201 Season-by-Season Outertime & Shootout Record .200 All-Time Half-Season Comparisons .201 Season-by-Season Attendance .201 Season-by-Season Leaders .202-205 1999-00 Season Summary .206 2001-02 Season Summary .207 2001-02 Season Summary .208 2002-03 Season Summary .210 2005-06 Season Summary .211 2006-07 Season Summary .212 2007-08 Season Summary .212 2007-08 Season Summary .214 All-Time Single-Season Team Records .215 All-Time Single-Season Team Records .216-219	Single Season Leaders by Category	101
All-Time Penalty Shots .193-194 All-Time Penalty Shots .194-195 All-Time Overtime Summary .195-196 All-Time Shotout Summary .197 Season-by-Season Records .198 Season-by-Season Records .199 Season-by-Season Team Streaks .200 Season-by-Season Overtime & Shootout Record .200 All-Time Half-Season Comparisons .201 Season-by-Season Attendance .201 Season-by-Season Leaders .202-205 1999-00 Season Summary .206 2000-01 Season Summary .207 2001-02 Season Summary .208 2002-03 Season Summary .209 2003-04 Season Summary .210 2006-07 Season Summary .211 2006-07 Season Summary .212 2007-08 Season Summary .214 All-Time Single-Game Team Records .216-219 All-Time Single-Game Team Records .216-219 All-Time Single-Game Player Records .222-223 All-Time Single-Season Player Records .224-225 Thrashers Firsts .226 The Last Time .227 <td>All Time Het Tricke</td> <td>102</td>	All Time Het Tricke	102
All-Time Penalty Shots .194-195 All-Time Overtime Summary .195-196 All-Time Shootout Summary .197 Season-by-Season Records .198 Season-by-Season Special Teams .199 Season-by-Season Overtime & Shootout Record .200 All-Time Half-Season Comparisons .201 Season-by-Season Attendance .201 Season-by-Season Leaders .202-205 1999-00 Season Summary .206 2001-02 Season Summary .207 2001-02 Season Summary .208 2002-03 Season Summary .210 2005-06 Season Summary .211 2005-06 Season Summary .212 2006-07 Season Summary .212 2008-09 Season Summary .213 2008-09 Season Summary .214 All-Time Single-Season Team Records .215 All-Time Team Rallies & Streaks .220-221 All-Time Single-Game Player Records .224-225 Thrashers Firsts .226 The Last Time .227 All-Time Draft History .228-229 All-Time Numerical Roster .236-237		
All-Time Overtime Summary .195-196 All-Time Shootout Summary .197 Season-by-Season Records .198 Season-by-Season Special Teams .199 Season-by-Season Osertime & Shootout Record .200 Season-by-Season Overtime & Shootout Record .200 All-Time Half-Season Comparisons .201 Season-by-Season Attendance .201 Season-by-Season Leaders .202-205 1999-00 Season Summary .206 2001-02 Season Summary .207 2001-02 Season Summary .208 2002-03 Season Summary .210 2005-06 Season Summary .211 2006-07 Season Summary .212 2007-08 Season Summary .212 2008-09 Season Summary .213 2008-09 Season Summary .214 All-Time Single-Season Team Records .216-219 All-Time Single-Season Team Records .216-219 All-Time Single-Season Player Records .222-223 All-Time Single-Season Player Records .224-225 Thrashers First .226 The Last Fir		
All-Time Shootout Summary 197 Season-by-Season Records 198 Season-by-Season Repecial Teams 199 Season-by-Season Team Streaks 200 Season-by-Season Overtime & Shootout Record 200 All-Time Half-Season Comparisons 201 Season-by-Season Attendance 201 Season-by-Season Attendance 201 Season-by-Season Attendance 201 Season-by-Season Summary 206 2000-01 Season Summary 206 2000-01 Season Summary 207 2001-02 Season Summary 209 2003-04 Season Summary 210 2005-06 Season Summary 210 2006-07 Season Summary 211 2006-07 Season Summary 212 2007-08 Season Summary 214 All-Time Single-Season Team Records 215 All-Time Single-Game Team Records 216-219 All-Time Single-Game Team Records 226-227 All-Time Single-Season Player Records 222-223 All-Time Single-Season Player Records 224-225 Thrashers Firsts 226 Ih-Time Draft History 228-229 All-Time Draft History 228-229 All-Time Parants & Honors 236-237 All-Time Pumerical Roster 236-237 All-Time Numerical Roster 236-237 All-Time Playoff History 240-245		
Season-by-Season Records 198 Season-by-Season Special Teams 199 Season-by-Season Team Streaks 200 Season-by-Season Overtime & Shootout Record 200 All-Time Half-Season Comparisons 201 Season-by-Season Attendance 201 Season-by-Season Leaders 202-205 1999-00 Season Summary 206 2000-01 Season Summary 207 2001-02 Season Summary 208 2002-03 Season Summary 209 2003-04 Season Summary 210 2005-06 Season Summary 212 2006-07 Season Summary 212 2008-09 Season Summary 213 2008-09 Season Summary 214 All-Time Single-Season Team Records 215 All-Time Team Rallies & Streaks 220-221 All-Time Team Rallies & Streaks 220-221 All-Time Single-Game Player Records 222-223 All-Time Draft History 228-229 All-Time Draft History 228-229 All-Time Numerical Roster 236-237 All-Time Numerical Roster 236-237 <td></td> <td></td>		
Season-by-Season Special Teams 199 Season-by-Season Team Streaks 200 Season-by-Season Overtime & Shootout Record 200 Season-by-Season Comparisons 201 Season-by-Season Attendance 201 Season-by-Season Leaders 202-205 1999-00 Season Summary 206 2001-02 Season Summary 207 2001-02 Season Summary 208 2002-03 Season Summary 210 2005-06 Season Summary 211 2006-07 Season Summary 212 2007-08 Season Summary 213 2008-09 Season Summary 214 All-Time Single-Season Team Records 215 All-Time Single-Game Team Records 216-219 All-Time Single-Game Player Records 220-221 All-Time Single-Season Player Records 222-223 All-Time Single-Season Player Records 224-225 Thrashers Firsts 226 The Last Time 227 All-Time Paraft History 228-229 All-Time Awards & Honors 235 All-Time Numerical Roster 236-237		
Season-by-Season Team Streaks 200 Season-by-Season Overtime & Shootout Record 200 All-Time Half-Season Comparisons 201 Season-by-Season Attendance 201 Season-by-Season Leaders 202-205 1999-00 Season Summary 206 2000-01 Season Summary 207 2001-02 Season Summary 208 2002-03 Season Summary 209 2003-04 Season Summary 210 2006-07 Season Summary 211 2006-07 Season Summary 212 2007-08 Season Summary 214 All-Time Single-Game Team Records 215 All-Time Single-Game Team Records 216-219 All-Time Single-Game Player Records 220-221 All-Time Single-Season Player Records 222-223 All-Time Single-Season Player Records 222-223 All-Time Draft History 228-229 All-Time Puraft History 228-229 All-Time Numerical Roster 236-237 All-Time Numerical Roster 236-237 All-Time Numerical Roster 236-239 All-Time Playoff Histor	Cooon by Cooon Choicl Tooms	100
Season-by-Season Overtime & Shootout Record .20 All-Time Half-Season Compansions .201 Season-by-Season Attendance .201 Season-by-Season Leaders .202-205 1999-00 Season Summary .206 2000-01 Season Summary .207 2001-02 Season Summary .208 2002-03 Season Summary .209 2003-04 Season Summary .210 2005-06 Season Summary .211 2006-07 Season Summary .212 2008-09 Season Summary .213 2008-09 Season Summary .214 All-Time Single-Season Team Records .215 All-Time Single-Season Team Records .216-219 All-Time Team Rallies & Streaks .220-221 All-Time Single-Game Player Records .222-223 All-Time Single-Game Player Records .222-223 All-Time Dingle-Game Player Records .222-221 All-Time Dingle-Game Player Records .222-221 All-Time Dingle-Game Player Records .224-225 Thrashers Firsts .226 The Last Time .227 All-Ti		
All-Time Half-Season Comparisons 201 Season-by-Season Attendance 201 Season-by-Season Attendance 202-205 1999-00 Season Summary 206 2000-01 Season Summary 207 2001-02 Season Summary 208 2002-03 Season Summary 209 2003-04 Season Summary 210 2005-06 Season Summary 211 2006-07 Season Summary 212 2007-08 Season Summary 213 2008-09 Season Summary 214 All-Time Single-Season Team Records 215 All-Time Single-Game Team Records 216-219 All-Time Feam Rallies & Streaks 220-221 All-Time Single-Game Player Records 222-223 All-Time Single-Season Player Records 222-223 All-Time Single-Season Player Records 222-223 All-Time Draft History 228-229 All-Time Draft History 228-229 All-Time Awards & Honors 235 All-Time Numerical Roster 236-237 All-Time Numerical Roster 236-237 All-Time Playoff History <		
Season-by-Season Attendance .201 Season-by-Season Leaders .202-205 1999-00 Season Summary .206 2001-02 Season Summary .207 2001-02 Season Summary .208 2002-03 Season Summary .209 2003-04 Season Summary .210 2006-07 Season Summary .211 2006-07 Season Summary .212 2007-08 Season Summary .213 2008-09 Season Summary .214 All-Time Single-Game Team Records .215 All-Time Feam Rallies & Streaks .220-221 All-Time Single-Game Player Records .222-223 All-Time Single-Season Player Records .222-223 All-Time Single-Season Player Records .222-223 All-Time Draft History .228-229 All-Time Puraft History .228-229 All-Time Awards & Honors .235 All-Time Numerical Roster .236-237 All-Time Numerical Roster .236-237 All-Time Playoff History .240-245		
Season-by-Season Leaders 202-205 1999-00 Season Summary 206 2000-01 Season Summary 207 2001-02 Season Summary 208 2002-03 Season Summary 209 2003-04 Season Summary 210 2005-06 Season Summary 211 2007-08 Season Summary 212 2007-08 Season Summary 213 2008-09 Season Summary 214 All-Time Single-Season Team Records 215 All-Time Grame Team Records 216-219 All-Time Team Rallies & Streaks 220-221 All-Time Single-Game Player Records 222-223 All-Time Single-Season Player Records 222-223 All-Time Draft History 228-229 All-Time Draft History 228-229 All-Time Transactions 230-234 All-Time Numerical Roster 236-237 All-Time Coaches & Captains 237 Franchise Timeline 238-239 All-Time Playoff History 240-245		
1999-00 Šeason Summary 206 2000-01 Season Summary 207 2001-02 Season Summary 208 2002-03 Season Summary 209 2003-04 Season Summary 210 2005-06 Season Summary 211 2006-07 Season Summary 212 2007-08 Season Summary 213 2008-09 Season Summary 214 All-Time Single-Season Team Records 215 All-Time Single-Game Team Records 216-219 All-Time Team Rallies & Streaks 220-221 All-Time Single-Game Player Records 222-223 All-Time Single-Season Player Records 222-223 All-Time Single-Season Player Records 222-223 All-Time Draft History 228-229 All-Time Draft History 228-229 All-Time Awards & Honors 235 All-Time Awards & Honors 235 All-Time Coaches & Captains 237 Franchise Timeline 238-239 All-Time Playoff History 240-245		
2000-01 Season Summary 207 2001-02 Season Summary 208 2002-03 Season Summary 209 2003-04 Season Summary 210 2005-06 Season Summary 211 2006-07 Season Summary 212 2007-08 Season Summary 213 2008-09 Season Summary 214 All-Time Single-Game Team Records 215 All-Time Single-Game Team Records 226-219 All-Time Team Rallies & Streaks 220-221 All-Time Single-Game Player Records 222-223 All-Time Single-Season Player Records 222-223 All-Time Single-Season Player Records 224-225 The Last Time 227 All-Time Draft History 228-229 All-Time Paransactions 230-234 All-Time Numerical Roster 236-237 All-Time Numerical Roster 236-237 All-Time Coaches & Captains 237 Franchise Timeline 238-239 All-Time Playoff History 240-245		
2001-02 Season Summary 208 2002-03 Season Summary 209 2003-04 Season Summary 210 2005-06 Season Summary 211 2007-08 Season Summary 212 2007-08 Season Summary 213 2008-09 Season Summary 214 All-Time Single-Season Team Records 215 All-Time Single-Season Team Records 226-219 All-Time Team Rallies & Streaks 220-221 All-Time Single-Game Player Records 222-223 All-Time Single-Season Player Records 224-225 Thrashers Firsts 226 The Last Time 227 All-Time Draft History 228-229 All-Time Transactions 230-234 All-Time Numerical Roster 236-237 All-Time Numerical Roster 236-237 All-Time Coaches & Captains 237 Franchise Timeline 238-239 All-Time Playoff History 240-245		
2002-03 Season Summarý 209 2003-04 Season Summary 210 2005-06 Season Summary 211 2006-07 Season Summary 212 2007-08 Season Summary 213 2008-09 Season Summary 214 All-Time Single-Season Team Records 215 All-Time Single-Game Team Records 216-219 All-Time Team Rallies & Streaks 220-221 All-Time Single-Game Player Records 222-223 All-Time Single-Season Player Records 222-223 All-Time Single-Season Player Records 222-223 All-Time Draft History 228-229 All-Time Draft History 228-229 All-Time Transactions 230-234 All-Time Numerical Roster 236-237 All-Time Numerical Roster 236-237 All-Time Drajor History 238-239 All-Time Playoff History 240-245		
2003-04 Season Summary 210 2005-06 Season Summary 211 2006-07 Season Summary 212 2007-08 Season Summary 213 2008-09 Season Summary 214 All-Time Single-Season Team Records 215 All-Time Single-Game Team Records 216-219 All-Time Feam Rallies & Streaks 220-221 All-Time Single-Game Player Records 222-223 All-Time Single-Season Player Records 224-225 Thrashers Firsts 226 The Last Time 227 All-Time Draft History 228-229 All-Time Awards & Honors 235 All-Time Numerical Roster 236-237 All-Time Coaches & Captains 237 Franchise Timeline 238-239 All-Time Playoff History 240-245		
2005-06 Season Summary 211 2006-07 Season Summary 212 2007-08 Season Summary 213 2008-09 Season Summary 214 2008-09 Season Summary 214 All-Time Single-Season Team Records 215 All-Time Single-Game Team Records 216-219 All-Time Team Rallies & Streaks 220-221 All-Time Single-Game Player Records 222-223 All-Time Single-Season Player Records 224-225 Thrashers Firsts 226 The Last Time 227 All-Time Draft History 228-229 All-Time Transactions 230-234 All-Time Numerical Roster 236-237 All-Time Coaches & Captains 237 Franchise Timeline 238-239 All-Time Playoff History 240-245		
2006-07 Season Summarý 212 2007-08 Season Summary 213 2008-09 Season Summary 214 2008-09 Season Summary 214 All-Time Single-Season Team Records 215 All-Time Single-Game Team Records 226-221 All-Time Team Rallies & Streaks 220-223 All-Time Single-Game Player Records 222-223 All-Time Single-Season Player Records 224-225 Thrashers Firsts 226 The Last Time 227 All-Time Draft History 228-229 All-Time Transactions 230-234 All-Time Numerical Roster 236-237 All-Time Numerical Roster 236-237 All-Time Coaches & Captains 237 Franchise Timeline 238-239 All-Time Playoff History 240-245		
2007-08 Season Summary 213 2008-09 Season Summary 214 All-Time Single-Season Team Records 215 All-Time Single-Game Team Records 216-219 All-Time Feam Rallies & Streaks 220-221 All-Time Single-Game Player Records 222-223 All-Time Single-Season Player Records 224-225 Thrashers Firsts 226 The Last Time 227 All-Time Draft History 228-229 All-Time Awards & Honors 235 All-Time Numerical Roster 236-237 All-Time Coaches & Captains 237 Franchise Timeline 238-239 All-Time Playoff History 240-245		
2008-09 Season Summary 214 All-Time Single-Season Team Records 215 All-Time Single-Game Team Records 216-219 All-Time Single-Game Team Records 220-221 All-Time Single-Game Player Records 222-223 All-Time Single-Season Player Records 224-225 Thrashers Firsts 226 The Last Time 227 All-Time Draft History 228-229 All-Time Transactions 230-234 All-Time Awards & Honors 235 All-Time Numerical Roster 236-237 All-Time Coaches & Captains 237 Franchise Timeline 238-239 All-Time Playoff History 240-245		
All-Time Single-Season Téam Records 215 All-Time Single-Game Team Records 216-219 All-Time Team Rallies & Streaks 220-221 All-Time Single-Game Player Records 222-223 All-Time Single-Season Player Records 224-225 Thrashers Firsts 226 The Last Time 227 All-Time Draft History 228-229 All-Time Transactions 230-234 All-Time Numerical Roster 236-237 All-Time Ocaches & Captains 237 Franchise Timeline 238-239 All-Time Playoff History 240-245		
All-Time Single-Game Team Records 216-219 All-Time Team Rallies & Streaks 220-221 All-Time Single-Game Player Records 222-223 All-Time Single-Season Player Records 224-225 Thrashers Firsts 226 The Last Time 227 All-Time Draft History 228-229 All-Time Transactions 230-234 All-Time Awards & Honors 235 All-Time Numerical Roster 236-237 All-Time Coaches & Captains 237 Franchise Timeline 238-239 All-Time Playoff History 240-245	2008-09 Season Summary	214
All-Time Team Rallies & Streaks .220-221 All-Time Single-Game Player Records .222-223 All-Time Single-Season Player Records .224-225 Thrashers Firsts .226 The Last Time .227 All-Time Draft History .228-229 All-Time Transactions .230-234 All-Time Awards & Honors .235 All-Time Numerical Roster .236-237 All-Time Ocaches & Captains .237 Franchise Timeline .238-239 All-Time Playoff History .240-245	All Time Single Come Team Records	210
All-Time Single-Game Player Records 222-223 All-Time Single-Season Player Records 224-225 Thrashers Firsts 226 The Last Time 227 All-Time Draft History 228-229 All-Time Transactions 230-234 All-Time Awards & Honors 235 All-Time Numerical Roster 236-237 All-Time Coaches & Captains 237 Franchise Timeline 238-239 All-Time Playoff History 240-245		
All-Time Single-Season Player Records 224-225 Thrashers Firsts 226 The Last Time 227 All-Time Draft History 228-229 All-Time Transactions 230-234 All-Time Awards & Honors 235 All-Time Numerical Roster 236-237 All-Time Coaches & Captains 237 Franchise Timeline 238-239 All-Time Playoff History 240-245		
Thrashers Firsts 226 The Last Time 227 All-Time Draft History 228-229 All-Time Transactions 230-234 All-Time Awards & Honors 235 All-Time Numerical Roster 236-237 All-Time Coaches & Captains 237 Franchise Timeline 238-239 All-Time Playoff History 240-245	All Time Single-Game Player Records	222-223
The Last Time 227 All-Time Draft History 228-229 All-Time Transactions 230-234 All-Time Awards & Honors 235 All-Time Numerical Roster 236-237 All-Time Coaches & Captains 237 Franchise Timeline 238-239 All-Time Playoff History 240-245	All-Time Single-Season Player Records	224-225
All-Time Draft History 228-229 All-Time Transactions 230-234 All-Time Awards & Honors 235 All-Time Numerical Roster 236-237 All-Time Coaches & Captains 237 Franchise Timeline 238-239 All-Time Playoff History 240-245	The Least Time	220
All-Time Transactions 230-234 All-Time Awards & Honors .235 All-Time Numerical Roster 236-237 All-Time Coaches & Captains .237 Franchise Timeline .238-239 All-Time Playoff History .240-245		
All-Time Awards & Honors 235 All-Time Numerical Roster 236-237 All-Time Coaches & Captains 237 Franchise Timeline 238-239 All-Time Playoff History 240-245		
All-Time Numerical Roster 236-237 All-Time Coaches & Captains 237 Franchise Timeline 238-239 All-Time Playoff History 240-245		
All-Time Coaches & Captains 237 Franchise Timeline 238-239 All-Time Playoff History 240-245		
Franchise Timeline		
All-Time Playoff History240-245	All-Time Coacnes & Captains	237
All-Time Player Register	All Time Discoff Lindow	238-239
All-Time Player Register246-252	All Time Playoff History	240-245
	All-Time Player Register	240-252

2009-10 ATLANTA THRASHERS MEDIA GUIDE

Executive Editor: Rob Koch
Editors: Brian Potter, Rob Tillotson
Editorial Assistant: Jeff Putnam
Design: Jason Duignan
Photography: Scott Cunningham
Statistical Assistance: Elias Sports Bureau
Printing Supervisor: Linley Brown
Tucker Castleberry Printing

Thrashers Team Photographer: Scott Cunningham

2009-10 SCHEDULE



CALL 1-866-715-1500 OR VISIT ATLANTATHRASHERS.COM

ALL GAMES BROADCAST ON THE THRASHERS RADIO NETWORK

HOME: 3RD JERSEY NIGHT

PRESEASON AWAY

AWAY

Ownership - Atlanta Spirit, LLC

Bruce Levenson, Michael Gearon, Steve Belkin, Ed Peskowitz, Rutherford Seydel, Todd Foreman, Felix Riccio, Michael Gearon, Sr., Beau Turner

Rutherford Seydel, Todd Foreman, Felix	Riccio, Michael Gearon, Sr., Beau Turner
Executive Management	
· ·	xecutive Vice President, Atlanta Spirit, LLCDon Waddell
•	irit, LLCBob Williams
	Rick Sund
	erTracy White
,	Phil Ebinger
	ral Manager, HawksScott Wilkinson
Hockey Operations	Administration
Associate General ManagerRick Dudley	Executive Assistant/
Vice President and Assistant General ManagerLarry Simmons	Sr. Director of Office OperationsTeresa Utley
Director of Amateur Scouting and Player DevDan Marr	Receptionist/Office Assistant
Director of Player PersonnelMark Dobson	Receptionist/Office AssistantLauren Kania
Senior Director of Team ServicesMichele Zarzaca	
Practice Facility Office ManagerRachel Stamper	Broadcasting
	Senior Director of Radio Operations/
Coaching Staff	Radio Play-by-Play Announcer, ThrashersDan Kamal
Head CoachJohn Anderson	Hockey Development Liaison/Television AnalystDarren Eliot
Assistant CoachesRandy Cunneyworth	Director of Speakers Bureau/
Todd Nelson	Television Play-by-Play Announcer, HawksBob Rathbun
	Television Play-By-Play Announcer, ThrashersMatt McConnell
Video CoachTony Borgford	Radio Play-By-Play Announcer, HawksSteve Holman
Scouting Staff	Broadcast & Corporate Partnerships
Head ScoutMarcel Comeau	Vice President of Business DevelopmentDavid Lee
Full-Time ScoutsEvgeny Bogdanovich, Bernd Freimuller	Senior Director of Corporate PartnershipsBill Abercrombie
Mark Hillier, Tavis MacMillan	Senior Director of Corporate Partnership ServicesChris Carter
Peter Mahovlich, Bob Owen	Senior Manager of Corporate PartnershipsStewart Tanner
John Perpich	Managers of Corporate PartnershipsChris Beaudin
Part-Time ScoutsPat Carmichael, Freddie Jax	Michael Nuciforo, Larry Jones
Grant Sonier, John Van Boxmeer	Mike MacLane, Brad Oleck
Training Staff	Sr. Coordinators of Corporate Partner ServicesBrandi Burton
Strength and Conditioning CoachRay Bear	•
Head Athletic TrainerTommy Alva	Rachel Wannemacher Manager of Broadcast ServicesDiana Corbin
Assistant Athletic Trainer	Senior Coordinator of Broadcast and
Massage Therapist	Corporate PartnershipsJamie Burns
nassags risrapist illinois ill	Coordinators of Corporate Partner ServicesCatherine Abrenica
Equipment Staff	Kellie Goins, Brittany Goodman
Head Equipment ManagerBobby Stewart	Coordinator of Broadcast ServicesKayla Pressley
Equipment ManagerJoe Guilmet	Sales Coordinator of Corporate PartnershipsBoma Ekiyor
Equipment AssistantJim Guilmet	Corporate Partner Services AssistantKimberly Francois
	Administrative AssistantSusan Garrison
Medical Staff	
Team Physician and Orthopaedic SurgeonDr. Scott Gillogly	Corporate Comm., Human Resources & Community Dev.
Assistant Team Physician and InternistDr. William Whaley	Vice President of Corporate Communications,
Primary Care Sports MedicineDr. Ched Garten	Administration and Community DevelopmentAiley Penningroth
Oral and Maxillofacial Surgeon	Director of Community DevelopmentAndrea Carter
Team Dentists	Director of Human ResourcesTony Donato
Dr. Brett Silverman	Manager of Human Resources
Public Relations	Manager of BenefitsKeith Hildibrand Publicist, CommunicationsKenan Woods
Senior Director of Public RelationsRob Koch	Senior Coordinator of Community DevCourtney Schweers
Director of Media RelationsBrian Potter	Community Development CoordinatorJen Lehren
Madia Dalatiana Assistant	LIDIO O I'

Media Relations AssistantRob Tillotson

HRIS CoordinatorKathy Wood

2009-10 ATLANTA THRASHERS STAFF DIRECTORY

Finance	Ticket Sales and Services, cont.
Controller/Senior Director of AccountingMichelle Walker	Director of New Season Ticket SalesCorey Breton
Director of Budget and Financial AnalysisKathy King	Senior Manager of Inside SalesJonathan Tillman
Assistant Controller	Senior Manager of Suite ServicesLauren Fisher
Manager of AccountingBrandolyn McMullen	Senior Manager of Ticket ServicesGilda Carlysle
Manager of PayrollJulia Wu	Manager of Club Seat ServiceRob McCalebb
Payroll SpecialistJavacia Harrison	Manager of Service and RetentionBarry Kessler
Senior AccountantToni Cardwell	Senior Sales ConsultantKeith Brennan
Senior Staff AccountantNikia Clark	Manager of Group Sales and ServiceMitch Ried
Supervisor, Accounts PayableTrelidia Johnson	Coordinator of Premium Seating ServicesMatt Lynch
Staff AccountantsMarva Goldson, Raiford Hodges	Ticket Sales CoordinatorNikia Bynum-Whitaker
Jamie Thompson, Melana Mims	Ticket Service CoordinatorPhil Kvidt
Accounts Receivable AccountantLorna Clemons	Premium Seating Account ExecutivesRuje Afsharpour
Accounting Assistants Loree Kraehe, Marsha Johnson	Travis Apple, Michael Flynn
	Andy Riccioni, Leo Sloss
Information Technology	Suite Sales ExecutiveRyan Sember
Senior Director of Information TechnologyCharles Gore	Rental Suites ExecutiveMichelle Fortune
Manager of Information TechnologyJon Halseth	New Ticket Sales ExecutivesSteve Frank, Eric Anderson
Senior Systems AdministratorAnthony Bowen	Brooks Hunt, Anthony Oliveto
Systems Administrator IIMarc Baron	Brendan Collins, BJ Greaves, Tom Hadsell
Comp Occupations & Constitut Compilers	Randy Wills, Jake Thayer, Michael Reynolds
Game Operations & Creative Services	Sebastian Csaszar, Scott Bradford
Senior Director of Game Operations and Creative ServicesPeter Sorckoff	Group Sales and Service ExecutivesKarin Beckman
Assistant Director of Creative ServicesDerek Carlin	Drew Mills, Corey BrownellMichael Montgomery, Jamie Grant
Manager of Thrashers In-Game EntertainmentAndy Labesky	Jordan Otto, Lauren Adee
Manager of Hawks In-Game Entertainment Matt Payne	ShaRyan Brown, Kevin Gibson, Mike Taylor
Graphic Design ManagerJason Duignan	Service and Retention ExecutivesStacey Belding
Dance Team and Talent CoordinatorDonni Frazier	Bill Sicheneder, Jill Snodgrass
Mascot CoordinatorsMelvin Banks, James Wood	
Game Operations CoordinatorKeith Hansard	Brian Graham, Bryan Mitzel
Graphic Design CoordinatorMatty Ryan	Assistants, Ticket ServicesKaren Peoples, Jeff Lev
Game Operations AssistantErin Attaway	
,	Atlanta Hawks
Legal	Basketball Operations
Senior CounselCaren Cook	Assistant GM/Director of Player PersonnelDavid Pendergraft
Staff CounselBill Hightower	Vice President of BasketballDominique Wilkins
	Director of Pro Personnel/College ScoutingSteve Rosenberry
Marketing	Director of Basketball OperationsMike McNeive
Vice President of Marketing, Advertising	Player Relations and Programs ManagerDuane Ferrell
and BrandingJim Pfeifer	Executive Assistant to GM
Senior Director, W.I.R.E.DKyle Brunson	and Manager of Basketball OperationsCarole Harding
Director of Fan Development & Youth MarketingReagan Carey	Team Services and Scouting CoordinatorLalita Haynes
Senior Manager of Database MarketingDavid Elgin	Senior Video CoordinatorLuke Steele
Manager of Research	Video CoordinatorJohn Beckett
Manager of Hockey Community DevelopmentChris Uber	Equipment ManagerZac Walsh
Web Site ManagerMicah Hart E-Marketing Senior CoordinatorJon Newberry	Chef, Hawks Players LoungeBradley Rouse
Web Site CoordinatorBen Wright	Hawks Coaching Staff
Interactive Content ProducerKyle Payne	Head CoachMike Woodson
Marketing, Advertising and Branding AssistantJen DeBono	Assistant CoachesLarry Drew, Bob Bender
Fan Development AssistantKirsten Salmonsen	Jim Todd, Tyrone Hill
. a. 25.5 opinon / coloure	Shooting ConsultantMark Price
Ticket Sales and Services	Hawks Scouting Staff ScoutsGreg Ballard, Mark Crow
Vice President of Ticket Sales and ServiceBrendan Donohue	Ron Meikle, Lojze Milosavljevic
Senior Director of Ticket ServicesWendell Byrne	
Director of Group SalesDenise Sicheneder	Hawks Training Staff
Director of Service and RetentionBrad Hamacher	Head Athletic TrainerWally Blase
Director of Premium Seating SalesAndrew Murphy	Assistant Coach/Player PerformancePete Radulovic
Director of Suite SalesRyan Barefoot	Strength and Conditioning CoachChattin Hill

Hawks Medical Staff Team PhysiciansDr. Michael Bernot, Dr. Scott KleberDr. Ashok Reddy, Dr. Robert Marmer Team DentistDr. Louis Freedman
Hawks Public Relations Arthur Triche Vice President of Public Relations Arthur Triche Director of Media Relations Jon Steinberg Senior Manager of Media Relations Jason Roose
Philips Arena Executive Management
Senior Vice PresidentTrey Feazell Vice President of OperationsPatrick Lane Vice President of Building
and Event OperationsBarry Henson Vice President of Customer Service and OperationsJason Parker
Administration Executive Assistant to President
Administrative Assistant to VP of Operations and VP Building and Event OperationsJanice Koon
Executive Assistant & Booking ManagerRita Cobb
Bookings/Box Office/Marketing Senior Director of Marketing and Business DevelopmentKevin Preast
Senior Director of Box OfficeSam Williams
Box Office ManagersRick Scholla, David Scruggs Manager of Event Marketing and PromotionAmanda Blank Box Office CoordinatorJoan Hicks
Marketing CoordinatorStefanie Stephens

		_	_
Building	and	Event	Operations

-ananig and -ront operations	
Director of Event and Building Operati	onsChuck Robinson
Assistant Director of Event	
and Building Operations	Stephen Willmann
Manager of Building Operations	Victor Brown
Manager of Event Conversion	Johnny Brown
Manager of Event Operations	Paul Krajewski
Manager of Post Event Conversion	Brandon Miller
Assistant Manager of Conversion	Richard Manley
Event Coordinator	Catie Scott
Environmental Services Supervisor	Kevin Calderor
Conversion Leads	Willie Ficklin, Jack Jordan
	Fred White, Jesse Williams
Electrician Lead	John Garrett
HVAC Lead	William Utley
BMT IJame	s Smith, Jeremiah Eberhart
BMT IIRodney	Richardson, Daniel Benton
Electrician II	.James Bradford, Kelly Hall
Kurt Deaton,	Mike Harney, Jeff Goddard
HVAC IBr	ian Jackson, Ashanti Lewis
HVAC IIL	evern Taylor, Doug Stewart
Locksmith	Steve Wascher
Painter II	Tom Warner, Sam Dunn
Plumber	Robert Vine

Premium Seating Ticket AssistantsJennifer Hall, Paul Kvidt Ticket Seller.......Charlotte Cowings

Customer Service

Assistant Director of Customer Service	
and Operations	Keith Wente
Senior Manager of Premium Services	Larry Taylor
Manager of Guest Services	Sharonda O'Rear
Assistant Manager of Customer Service	Chanda Dabney
Receptionist	Janet Barry

Retail Operations

Kathy Hakiki
Destra Tontala
Dennis Shoup
Scott Dumais

Securit

Security	
Coordinator of Security	Sheila Hall
Supervisors of Security	Darriel Bailey
	Luther Hitchcock, Maranda Knox
Security Officers	Latasia Crawford, Nedra Evans
	Fred Jones, Gwendolyn Lee
	Betty Lesaine, Courtney Lupoe
	Lovett Dent, Bennie Jenkins
	Tony Goodson, Jimmy Jones
	Gustavo White, Dameon Woods
Marque	ez Bogle, Justin Mays, Rene Thomas
	Juan Hall, Rowen Phillips

Video Production

Director of Video Production	David Schindler
Manager of Video Production	Rob Calia
Chief Engineer, Video Production	Vince Laster
Video Production Coordinator	Dan Bartlett
Audio Engineer	Mike Knowles
Senior Producer, Video/Graphics	Steve Welsh
Producer, Video/Graphics	Mike Deuel
Audio Engineer	Mike Knowles



2009-10 ATLANTA THRASHERS



BRUCE LEVENSON

Bruce and Ed Peskowitz co-founded United Communications Group (UCG), a port-folio of professional business information companies, in 1977. UCG, which is now one of the largest privately held business information companies in the world, provides specialized information to more than two million clients in numerous business sectors, including healthcare, technology, energy, telecommunications and financial services. Involved in many philanthropic endeavors, Bruce has served as president of the "I Have a Dream Foundation," and serves on the board of Hoop Dreams. A native of Chevy Chase, Md., he is a graduate of Washington University in St. Louis and the American University School of Law. From 1994-99, he and Peskowitz owned a minority interest in the Washington Capitals, Wizards, Capital Centre and Verizon Center. Bruce has homes in Atlanta and Potomac, Md. He and his wife, Karen, have three sons and a grandson.



MICHAEL GEARON

Michael Gearon, a native and lifelong resident of Atlanta, started a telecommunications enterprise after college and sold the business several years later to American Tower, one of the largest providers of communications towers in the world. He is currently involved with several businesses internationally. A graduate of Georgia State University, Gearon resides in Atlanta with his wife and three children.



STEVE BELKIN

Belkin is the founder and chairman of Trans National Group (TNG), a privately held direct response marketing and investment company headquartered in Boston. Founded in 1974, TNG now has more than 250 employees and has sales of more than \$200 million annually. Belkin, who created the concept of the affinity credit card, has started more than 20 companies under the TNG umbrella, eight of which have been sold. Belkin has served on the board of trustees for Cornell University, the Boston Medical Center, the Sports Museum of New England and is on the board of directors for the Hoffman Institute. He has also been on the Harvard College Visiting Committee, as well as the Committee on University Resources. A native of Grand Rapids, Mich., he is a graduate of Cornell University and holds a master's of business administration from Harvard University. He and his wife, Joan, have two daughters, Julie and Amy, and reside in Boston.



ED PESKOWITZ

Peskowitz co-founded United Communications Group (UCG), a portfolio of business information and software solutions companies, with longtime friend and business partner Bruce Levenson in 1977. Today, UCG, with headquarters in Gaithersburg, Maryland, is one of the largest providers of business solutions to vertical markets in the country.



RUTHERFORD SEYDEL

A lifelong Atlantan, Seydel is a partner in the law firm of Davis, Pickren & Seydel and is active in the firm's real estate, franchising and business transactions practices. A graduate of the University of Georgia and the Mercer University School of Law, Seydel is Chairman of The Conservation Fund, co-founder and CEO of the Upper Chattahoochee Riverkeeper, Inc., and is a member of the board of directors of the Southern Environmental Law Center and Turner Environmental Law Clinic at Emory University School of Law, as well as an Advisory Board member of the National Parks and Conservation Association. Seydel has been a season ticket-holder of the Hawks for more than 20 years and of the Thrashers since the team's Inaugural Season in 1999. He and his wife, Laura, have three children, John, Laura Elizabeth and Vasser.



TODD FOREMAN


Foreman is a partner in the United Communications Group (UCG), the business information company founded by Bruce Levenson and Ed Peskowitz. Foreman, who joined the company in 1992 to head their financial operations, oversees several of UCG's businesses and also focuses on UCG's acquisition strategy along with Levenson. He also runs the UCG Foundations, a charitable institution that provides money to organizations that serve the community. A Certified Public Accountant, Foreman spent two years in public accounting and five years in real estate consulting prior to joining UCG. He is a native of Baltimore, Md., and received a bachelor's degree from Emory University and a master's degree from George Washington University. He and his wife, Tracy, reside in Potomac, Md., and have three children, Samuel, Joshua and Katelyn.

2009-10 ATLANTA THRASHERS



FELIX RICCIO

Riccio, who serves as a representative of the Boston ownership, is senior vice president of corporate development for Trans National Group (TNG), a direct response marketing and investment company founded by Steve Belkin. In his position, he oversees the corporate development activities of several operating companies under the TNG umbrella. Prior to joining TNG, Riccio practiced corporate law with Goodwin, Procter & Hoar, LLP in Boston, where he focused on venture capital financings, public offerings and mergers and acquisitions, and served as an investment banker with Morgan Stanley & Co. in New York. A native of Amsterdam, NY, Riccio holds an undergraduate degree from Princeton University and a law degree from the University of Virginia. He and his wife, Moira, have four children, Thomas, Andrew, Catherine and Nicholas, and reside in Wenham. Mass.



MICHAEL GEARON, SR.

Gearon has spent almost 30 years in various capacities with the Atlanta Hawks, including general manager (1977-79), president (1977-1986) and chairman of the board (1986-2004). Gearon, who engineered the trades that brought Tom McMillen and the late Terry Furlow to Atlanta, helped the Hawks qualify for the playoffs in both seasons as general manager. A successful entrepreneur who retired from business at age 37, Gearon built one of the top real estate development companies in the country. Gearon & Company, which pioneered the concept of large-scale suburban office parks, was responsible for many of the business developments in Atlanta today, including the Coastal States Building and the Perimeter Center complex. A longtime associate and close friend of Ted Turner, Gearon is a former director of Turner Broadcasting.



BEAU TURNER

Turner is involved in endless charitable organizations related to environmental conservation and preservation around the world. He currently serves as Chairman of the Board of Trustees for the Turner Endangered Species Fund and is the Director of Natural Resources and Biodiversity for Turner Enterprises, Inc., the land-holding group for the Turner Family. Turner also serves as a Trustee for the Turner Foundation, a private family foundation that focuses on environmental and population-related causes. He also serves on the board of the Jane Smith Turner Foundation and of the Captain Planet Foundation. Extremely active in the non-profit community as well, he currently serves on the board of Wetlands America Trust and The Peregrine Fund while finding time to be a council member for the Jim Range Conservation Fund. He also works closely with groups like Ducks Unlimited and Tall Timbers Research Station and Land Conservancy. He founded the Beau Turner Youth Conservation Center near his home in Florida in 2008. Children come to the BTYCC to learn about conservation, to interact with nature, to acquire skills like hunting, fishing, archery and camping, and to study alternative energy sources like the solar panels that help to power the center.



DON WADDELL

EXECUTIVE VICE PRESIDENT

AND GENERAL MANAGER, THRASHERS

AND EXECUTIVE VICE PRESIDENT,

ATLANTA SPIRIT, LLC



BOB WILLIAMS

PRESIDENT, PHILIPS ARENA

AND EXECUTIVE VICE PRESIDENT,

ATLANTA SPIRIT, LLC



RICK SUND

EXECUTIVE VICE PRESIDENT
AND GENERAL MANAGER. HAWKS



TRACY WHITE

SENIOR VICE PRESIDENT,
SALES AND MARKETING
AND CHIEF SALES OFFICER



PHIL EBINGER
SENIOR VICE PRESIDENT
AND CHIEF FINANCIAL OFFICER



SCOTT WILKINSON
SENIOR VICE PRESIDENT
AND CHIEF LEGAL OFFICER
AND ASSISTANT GENERAL MANAGER. HAWKS

2009-10 ATLANTA THRASHERS EXECUTIVE MANAGEMENT



DON WADDELL EXECUTIVE VICE PRESIDENT & GENERAL MANAGER, THRASHERS AND EXECUTIVE VICE PRESIDENT, ATLANTA SPIRIT, LLC

Since being named as the team's first general manager in June 1998, Executive Vice President and General Manager Don Waddell has guided the

Thrashers from their inception, becoming one of the league's most experienced and respected executives.

In recognition of his leadership role of Atlanta Spirit, LLC, the parent company of the Thrashers, Hawks and Philips Arena, Waddell was named as an executive vice president of the organization this past offseason.

A veteran of 30 years of professional hockey as a player, coach and manager, Waddell has worked diligently to establish an organization prepared for success now and in the long-term future. His work has culminated in a franchise that features a dynamic combination of skilled youth, veteran leaders and experienced depth at each position.

During the 2008-09 season, Waddell oversaw a second-half resurgence of the team, engineering several strategic moves that led to a 22-18-1 record over the last 41 games, including a 17-10-1 mark over the final 28 games. Through mid-season transactions, Waddell added key talent, such as Rich Peverley and Anssi Salmela, and collected a number of prospects and valuable draft choices, resulting in the team's improved play and bolstering the future of the organization.

In order to build on the late-season success of last year, Waddell entered this past offseason with the intent of adding a top-four defenseman and a top six forward, retaining key players from last season, amassing several top prospects and bolster the team's hockey operations department.

Waddell's first goal was met in July when he engineered a pair of acquisitions that brought two high-caliber players to the team. Those transactions gave the Thrashers a top-tier defenseman with scoring ability in Pavel Kubina, acquired from Toronto, and a high-scoring top-line forward with Nik Antropov, who signed a four-year deal with the team.

Knowing the important role they played in 2008-09, Waddell also worked to re-sign several vital players from last season that had expiring contracts, keeping them with the Thrashers. Retaining these players, including Colby Armstrong, Marty Reasoner, Anssi Salmela and Chris Thorburn, allowed the Thrashers to keep the hardworking, high-character core of the team intact.

These moves, added to the talented young stars already on the roster, such as Ilya Kovalchuk, Bryan Little, Tobias Enstrom and Zach Bogosian – as well as the veteran leaders like Slava Kozlov, Ron Hainsey and Todd White – give the Thrashers a well-rounded roster built for immediate success.

At the 2009 NHL Entry Draft, Waddell added nine prospects to the organization, including fourth overall



Waddell announces that Ilya Kovalchuk has been named Thrashers team captain at the annual Casino Night event, which raises funds for the Atlanta Thrashers Foundation, on January 11, 2009.

selection Evander Kane. These players, along with the numerous top prospects already in the team's system, such as Angelo Esposito, Riley Holzapfel, Arturs Kulda and Spencer Machacek, give the Thrashers a talented crop of young players that will soon begin to make their mark in the NHL and lead the Thrashers well into the future.

In June, Waddell fulfilled another goal by hiring longtime NHL executive Rick Dudley, who has more than 40 years of experience in professional hockey. In naming Dudley associate general manager, Waddell added a highly-successful and respected executive to the organization to assist in scouting and player development.

Waddell has a long-standing relationship with USA Hockey as a player and manager. He serves on the four-member National Team Management Advisory Group that assists in the selection of U.S. men's national teams, including the team that will compete in the 2010 Winter Olympic Games in Vancouver, and was the general manager for the team that played in the 2006 Winter Games in Torino.

He also served as the general manager for the U.S. teams at the 2005, 2002 and 2001 World Championships and was the assistant general manager for the 2004 and 2000 World Championships and the 2004 World Cup team. As a player, Waddell helped the U.S. to a Gold Medal at the 1983 World Championships.

In the community, Waddell is active in numerous charitable programs and has been instrumental in developing the Thrashers deep roots in the Atlanta-area. He has played a key role in the growth of hockey in the Atlanta market through his involvement in the youth hockey community and his promotion of the sport.

Waddell came to Atlanta after building two professional hockey franchises (San Diego and Orlando of the now defunct International Hockey League) and serving as assistant general manager for the 1997-98 Stanley Cup-champion Detroit Red Wings. Waddell was vice president of RDV Sports from 1995-97, where he served on the executive committee, which oversaw operations of the NBA's Orlando Magic, the Solar Bears, Magic Fanattics (retail) and Magic Carpet Aviation.

While at RDV Sports, Waddell served as vice president and general manager of the Orlando Solar Bears from 1995-97. He held the same role at the IHL's San Diego Gulls from 1990-95, where he also served as the head coach for the 1991-92 season, taking the team to the franchise's first playoff berth. Prior to San Diego, Waddell spent two seasons with the Flint Spirits of the IHL, for which he served as head coach/general management.



Waddell makes Evander Kane the fourth overall selection at the 2009 NHL Entry Draft in Montreal in June.

er in 1988-89 and general manager in 1989-90. Waddell was twice named IHL Executive of the Year (1992-93 and 1995-96).

Waddell's playing experience includes being player/ coach for the Flint Spirits from 1986-88 and the Toledo Goaldiggers for the 1985-86 season. He was drafted by the Los Angeles Kings in 1978 and spent three years with the organization from 1980-83.

He played more than nine seasons of professional hockey, finishing with 372 points (95 goals, 277 assists) in 404 games, mostly in the IHL. His best season came in 1981-82, when he finished with 95 points (26 goals, 69 assists) for Saginaw and earned the Governor's Trophy as the league's top defenseman. He was named as an IHL First Team All-Star in 1982 and 1986 and an IHL Second Team All-Star in 1988.

Waddell played Division I hockey at Northern Michigan University from 1976-80, where he majored in business management. He was inducted into the Northern Michigan University Sports Hall of Fame in 1992 and was named to the 1970s CCHA All-Decade Team. He finished with 172 points (52 goals, 120 assists) in 120 career games at Northern Michigan University.

He and his wife, Cheryl, have a daughter, Chelsea, and reside in Duluth.

2009-10 ATLANTA THRASHERS HOCKEY OPERATIONS



RICK DUDLEY Associate general manager

Associate General Manager Rick Dudley is in his first season with the Atlanta Thrashers after joining the team in June, 2009. He brings more than 40 years of experience in

professional hockey as a player, coach and executive to the organization.

In this role, he oversees professional and amateur scouting and player development for the organization and serves as an advisor to Executive Vice President and General Manager Don Waddell on all hockey operations issues.

Dudley joined Atlanta after five years with the Chicago Blackhawks, where he served as the team's assistant general manager for the last three seasons. He originally joined the Blackhawks in 2004 as a consultant and was named director of player personnel prior to the 2005-06 season.

The Blackhawks, who finished with the Western Conference's worst record in 2003-04, earned the third-best record in the conference and appeared in the Western Conference Finals in Dudley's last season with the team in 2008-09.

The Blackhawks now feature some of the league's top young players, such as Jonathan Toews, Patrick Kane, Kris Versteeg, Patrick Sharp, Andrew Ladd, Niklas Hjalmarsson and Ben Eager, who were all obtained during his time with the franchise. He also played a key role in Chicago's acquisition of veteran stars Nikolai Khabibulin, Martin Havlat and Brian Campbell.

Before joining the Blackhawks, Dudley served as the general manager of the Florida Panthers for two seasons from 2002-03 to 2003-04. With the Panthers, he guided the team to improved records both seasons while drafting players such as Jay Bouwmeester and Nathan Horton in the NHL Entry Draft.

From 1999-00 to 2001-02, Dudley was the Tampa Bay Lightning's general manager. With Tampa Bay, Dudley was repsonsible for rebuilding a last-place franchise and setting them on a path that culminated in the 2004 Stanley Cup Championship. He acquired many key players for the eventual NHL champions, including Martin St. Louis, Nikolai Khabibulin, Dan Boyle, Dave Andreychuk, Cory Sarich, Fredrik Modin, Tim Taylor and Vaclav Prospal.

Prior to joining the Lightning, Dudley served as the general manager for the Ottawa Senators for one sea-

son in 1998-99. That season, the Senators improved by 20 points over the previous year, earning 44 wins and 103 points while claiming the Northeast Division title.

Overall, in each of his 10 seasons as an executive in the NHL, his teams have earned improved records from the previous year, representing an increase of more than 10 standings points annually.

Dudley was the general manager for the Detroit Vipers of the former International Hockey League for four seasons before joining the Senators. With the Vipers, Dudley led the team to a 200-92-35 record and the 1997 Turner Cup Championship.

Overall, as a general manager he has led his teams to the league finals eight times and won four championships in the American Hockey League, IHL and ECHL.

Dudley also has a lengthy and successful record as a head coach in both the NHL and minor leagues, earning a lifetime record of 592-321-105. He spent two-anda-half seasons as head coach of the Buffalo Sabres from 1989-90 to 1991-92, posting an 85-72-31 record while leading the team to the playoffs twice. During the 2003-04 season, he spent 40 games behind the bench of the Florida Panthers, earning a 13-15-9-3 record.

He also served as head coach of the Detroit Vipers (1994-95 to 1995-96), Phoenix Roadrunners (1993-94), San Diego Gulls (1992-93) and Flint Spirits (1986-87 to 1987-88) of the IHL and the AHL's New Haven Nighthawks (1988-89) and the ECHL's Carolina Thunderbirds (1982-83 to 1985-86).

With San Diego in 1992-93, he led the Gulls to a 62-12-8, the best record in professional hockey history. After leading Flint to a 42-31-9 record and an appearance in the league finals in 1987-88, Dudley won the IHL's Commissioner's Trophy as the coach of the year.

The Toronto native played seven NHL seasons with Buffalo and Winnipeg, recording 174 points (75 goals, 99 assists) in 309 games. He also appeared in 270 World Hockey Association games over four seasons with the Cincinnati Stingers, where he earned 277 points (131 goals, 146 assists) and tallied back-to-back 40-goal seasons from 1975-76 to 1976-77.

After retiring as a player, Dudley became the owner, general manager and head coach of the ECHL's Carolina Thunderbirds. He also served as the league's president from 1983-86. Prior to retiring, he was part owner and vice president of the Ontario Hockey League's Belleville Bulls.

Dudley and his wife, Ja-Hee, reside in Florida and Buffalo, N.Y.



LARRY SIMMONS VICE PRESIDENT & ASSISTANT GENERAL MANAGER

Vice President and Assistant General Manager Larry Simmons is responsible for assisting the general manager in all facets of the day-to-day operations of the hockey operations depart-

ment. These duties include player contract research and negotiations, salary arbitrations, strategic planning, budgeting, scheduling and the administration of the collective bargaining agreement.

Simmons, who joined the Thrashers in 1998, also serves as the direct liaison between the Thrashers and the organization's top development partners, the Chicago Wolves of the AHL and the ECHL's Gwinnett Gladiators. He has been instrumental in developing and managing the minor-league affiliations with the 2008 and 2002 AHL

Calder Cup championship-winning Wolves and the 2001 Turner Cup champion Orlando Solar Bears of the IHL.

Simmons was promoted to assistant general manager in July 2004 after six years with the team's hockey operations department. Prior to joining the Thrashers organization, Simmons spent six years for RDV Sports in Orlando, the parent company of the NBA's Orlando Magic and the Orlando Solar Bears, where he served as a key member of the start-up efforts of the Solar Bears. While at RDV Sports, Simmons worked closely with Thrashers Executive Vice President and General Manager Don Waddell, who served as vice president of RDV Sports from 1995-97.

Simmons holds a Bachelor of Science degree from the University of Central Florida and a Masters of Business Administration from Georgia State University. He and his wife, Cheryl, have a daughter, Maci, and a son, Rylan, and reside in Lawrenceville.



DAN MARR DIRECTOR OF AMATEUR SCOUTING & PLAYER DEVELOPMENT

Director of Amateur Scouting and Player Development Dan Marr is responsible for evaluating players and preparing the team's rankings for the NHL Entry Draft, as well as mon-

itoring the development of Thrashers prospects.

Marr, who served as the team's chief scout for more than three years from 2000-03, was promoted to his current position on July 9, 2003. He joined the team as head scout on Sept. 1, 1998, after spending more than 12 years with the Toronto Maple Leafs.

Marr joined the Maple Leafs in 1986 as an athletic trainer and became a full time scout with the club three years later, evaluating talent in Europe and North America. He was promoted to scouting coordinator in 1995, where he was responsible for coordinating the club's amateur scouting staff in North America, as well as training and summer prospect camps.

Prior to joining the Maple Leafs, Marr served as an athletic trainer for the Toronto Marlboros of the OHL from 1980-85.

The Dunnville, Ontario native received a diploma in athletic training and management from Sheridan College.

He resides in Toronto.



MARK DOBSON DIRECTOR OF PLAYER PERSONNEL

Director of Player Personnel Mark Dobson oversees the professional scouting staff in the evaluation of talent in the NHL, AHL and Europe, and assists Thrashers Executive

Vice President and General Manager Don Waddell with player decisions for the Thrashers.

Dobson, who was promoted to his current position in August 2006, joined the Thrashers scouting department on a part-time basis in 1998 and was promoted to a full-time pro scout in 1999.

From 1995-97, Dobson served as a part-time scout for the Orlando Solar Bears, and assisted with the evaluation of players for the San Diego Gulls from 1990 to 1995, working alongside Waddell with both International Hockey League franchises.

Dobson played collegiate hockey for St. Louis University and the United States International University, where he received a master's degree in business administration in 1983. After completing his undergraduate studies at USIU in 1982, Dobson served as an assistant coach at the school for three years.

Dobson resides in Atlanta.

2009-10 ATLANTA THRASHERS COACHING STAFF



JOHN ANDERSON HEAD GOACH

John Anderson is in his second season as head coach of the Thrashers. Anderson, who was named to the position on June 20, 2008, has more than 30 years of experience in pro-

fessional hockey as a player and coach.

In his first season as head coach with the Thrashers, Anderson led the club to a 35-41-6 record for 76 points during 2008-09. After a disappointing start to the season, he led the team to a resurgent second half, earning a 22-18-1 record over the last 41 games, including a 17-10-1 mark over the final 28 contests.

During his head coaching career, Anderson has won five championships, most recently guiding the Chicago Wolves to the American Hockey League's 2008 Calder Cup Championship. He spent 11 seasons with the Wolves, the Thrashers primary minor-league affiliate, earning a 506-283-99 regular-season record and a 105-60 post-season record.

During his tenure with Chicago, he led the team to two Calder Cups (2008, 2002) and two Turner Cups (2000, 1998) when the team was a member of the International Hockey League. Anderson earned his first of five league titles as a head coach with the Quad City Mallards of the Colonial Hockey League in 1997.

Throughout his 14 seasons as a head coach, Anderson has made the playoffs on 12 occasions, including 10 of his 11 seasons with the Wolves. Overall, he has led his teams to the league finals eight times and has advanced to the conference finals 10 times. He has won 40-or-more games in a season 10 times and has reached the 100-point mark seven times. He is also the Wolves all-time leader in regular-season wins (506) and playoff wins (105).

Under his leadership, the Wolves set several single-season team records, including 55 wins (1997-98), 114 points (1999-2000), 29 home wins (1997-98, 1998-99, 2007-08), 27 road wins (1999-2000, 2006-07), 331 goals (2006-07) and 208 goals-against (2003-04). Anderson collected his 500th career regular-season coaching victory with the Wolves on March 22, 2008 at San Antonio. Since the team joined the AHL in 2001, Anderson earned 306 regular-season wins and led the team to a 16-4 series record in the Calder Cup Playoffs. He also led Canada to a 15-13 win in the 2003 AHL All-Star Classic.

Prior to joining the Wolves, Anderson spent the 1996-97 season as head coach with Quad City (CoHL), leading them to a 51-20-3 record and the Colonial Cup Championship. The previous season (1995-96), he began his coaching career with the Winston-Salem Mammoths, leading them to the Southern Hockey League finals and a 30-23-7 regular-season record.

CAREER COACHING RECORD

					PLAYOFFS							
Season	Team	League	GP	W	L	T	OTL	SOL	PTS	GP	W	L
1995-96	Winston-Salem	SHL	60	30	23	7	-	-	67	10	5	5
1996-97	Quad City*	CoHL	74	51	20	3	-	-	105	15	11	4
1997-98	Chicago*	IHL	82	55	24	-	-	3	113	22	15	7
1998-99	Chicago	IHL	82	49	21	-	-	12	110	10	6	4
1999-00	Chicago*	IHL	82	53	21	-	-	8	114	16	12	4
2000-01	Chicago	IHL	82	43	32	-	2	5	93	16	9	7
2001-02	Chicago*	AHL	80	37	31	7	5	-	86	25	17	8
2002-03	Chicago	AHL	80	43	25	8	4	-	98	9	3	6
2003-04	Chicago	AHL	80	42	26	9	3	-	96	10	6	4
2004-05	Chicago	AHL	80	49	24	-	5	2	105	18	12	6
2005-06	Chicago	AHL	80	36	32	-	4	8	84	-	-	-
2006-07	Chicago	AHL	80	46	25	-	3	6	101	15	9	6
2007-08	Chicago*	AHL	80	53	22	-	2	3	111	24	16	8
2008-09	ATLANTA	NHL	82	35	41	-	6	-	76	-	-	-
Thrashers	s Totals		82	35	41	-	6	-	76		-	-
Minor Lea	gue Totals		1022	587	326	34	28	47	-	177	116	64
Career To	tals		1104	622	367	34	34	47	-	177	11	64
+ 14/ 1	01 1 11											

^{* -} Won League Championship

During his 12-year NHL playing career from 1977 to 1989, Anderson amassed 282 goals and 349 assists for 631 points in 814 games with the Toronto Maple Leafs (1977-1985), Quebec Nordiques (1985-86) and Hartford Whalers (1986-1989). He also notched nine goals and 27 points in 37 career Stanley Cup Playoff contests with Toronto and Hartford. He was originally selected by the Maple Leafs in the first round, 11th overall, in the 1977 NHL Entry Draft.

Anderson played three years in the International Hockey League with the Fort Wayne Komets (1990-91) and San Diego Gulls (1992-1994). As a player/assistant coach with the Gulls, Anderson helped propel the club to an IHL-record 62 wins and a berth in the 1993 Turner Cup Finals. Two years earlier, he tallied 40 goals and 83 points in 63 games to help the Komets reach the 1991 Turner Cup Finals. Overall, Anderson compiled 115 goals and 211 points in 200 IHL games.

With the AHL's New Haven Nighthawks in 1991-92, Anderson became the oldest player to win the league's Most Valuable Player award at age 35. That season, he notched 41 goals and 95 points in 68 games, while capturing the league's Sportsmanship Award and earning a spot on the AHL All-Star Team.

At the beginning of his professional career, the winger split the 1977-78 season between the Maple Leafs and the Dallas Blackhawks of the Central Hockey League, earning the Max McNab Trophy (CHL) as the league's most valuable player.

A native of Toronto, he represented Canada in the World Championships in 1983 and 1985, recording seven goals and four assists for 11 points in 15 games over the two tournaments, while earning a Bronze Medal and Silver Medal, respectively. He also competed in the World Junior Championships in 1977, amassing 15 points (10 goals, five assists) in seven games, helping Canada to a Silver Medal.

During his four-year junior career, Anderson competed for the Toronto Marlboros and tallied 327 points (154 goals and 173 assists) in 211 games from 1973-77. He led his team to the Memorial Cup Championship in 1974-75 with 10 points (four goals, six assists) in four games.

Anderson and his wife Karen have three children - Jacob, Spencer and Hannah.

CARFER PLAYING RECORD

				REGI	JLAR S	EASON	PLAYOFFS						
Season	Team	League	GP	G	Α	PTS	PIM	GP	G	Α	PTS	PIM	
1973-74	Toronto	OHA	38	22	22	44	6	-	-	-	-	-	
1974-75	Toronto	OHA	70	49	64	113	31	-	-	-	-	-	
1975-76	Toronto	OHA	39	26	25	51	19	-	-	-	-	-	
1976-77	Toronto	OHA	64	57	62	119	42	-	-	-	-	-	
	Canada	WJC	7	10	5	15	6	-	-	-	-	-	
1977-78	Toronto	NHL	17	1	2	3	2	2	0	0	0	0	
	Dallas	CHL	52	22	23	45	6	13	11	8	19	2	
1978-79	Toronto	NHL	71	15	11	26	10	6	0	2	2	0	
1979-80	Toronto	NHL	74	25	28	53	22	3	1	1	2	0	
1980-81	Toronto	NHL	75	17	26	43	31	2	0	0	0	0	
1981-82	Toronto	NHL	69	31	26	57	30			-	-	-	
1982-83	Toronto	NHL	80	31	49	80	24	4	2	4	6	0	
	Canada	WC	6	2	2	4	6	-	-	-	-	-	
1983-84	Toronto	NHL	73	37	31	68	22	-		-	-	-	
1984-85	Toronto	NHL	75	32	31	63	27	-		-	-	-	
	Canada	WC	9	5	2	7	18	-	-	-	-	-	
1985-86	Quebec	NHL	65	21	28	49	26	-		-	-	-	
	Hartford	NHL	14	8	17	25	2	10	5	8	13	0	
1986-87	Hartford	NHL	76	31	44	75	19	6	1	2	3	0	
1987-88	Hartford	NHL	63	17	32	49	20	-	-	-	-	-	
1988-89	Hartford	NHL	62	16	24	40	28	4	0	1	1	2	
1989-90	Binghamton	AHL	3	1	1	2	0	-	-	-	-	-	
	Milan	Italy	9	7	9	16	18	-	-	-	-	-	
1990-91	Fort Wayne	IHL	63	40	43	83	24	1	3	0	3	0	
1991-92	New Haven	AHL	68	41	54	95	24	4	0	4	4	0	
1992-93	San Diego	IHL	65	34	46	80	18	11	5	6	11	4	
1993-94	San Diego	IHL	72	24	24	48	32	4	1	1	2	8	
NHL Tota	ls (12 seasons)		814	282	349	631	263	37	9	18	27	2	

2009-10 ATLANTA THRASHERS GOACHING STAFF



RANDY CUNNEYWORTH ASSISTANT COACH

Randy Cunneyworth, who is in his second year with the Thrashers as an assistant coach, brings nearly 30 years of professional hockey experience as a player and coach to the team.

Prior to joining the Thrashers, Cunneyworth served as head coach for Rochester of the American Hockey League for eight seasons, guiding the Americans to a 306-244-90 record. During his tenure in Rochester, he earned three 40-plus win seasons, two 100-plus point seasons and six playoff berths. He left the Americans as the longest tenured coach in franchise history and ranks second on their all-time win list. Before being named as their head coach on Sept. 8, 2000, he spent two seasons with Rochester as a player/assistant coach.

During the 2004-05 season, Cunneyworth led the Americans to a 51-23-6 record (112 points), which earned the team the MacGregor Kilpatrick Trophy for the league's best regular-season record. That season, he was honored

with the Louis A.R. Pieri Memorial Trophy as the AHL's coach of the year.

Cunneyworth, a native of Etobicoke, Ontario, played 20 seasons of professional hockey, including 16 seasons in the NHL. In 866 career NHL games with Buffalo, Pittsburgh, Winnipeg, Hartford, Chicago and Ottawa, he registered 414 points (189 goals, 225 assists) and served as the Senators captain for four seasons. He added 14 points (seven goals, seven assists) in 45 NHL playoff games, including an appearance in the 1999 Stanley Cup Finals with the Sabres.

Originally selected by Buffalo in the eighth round, 167th overall, in the 1980 NHL Entry Draft, Cunneyworth also appeared in 273 career AHL games with Rochester and Springfield, recording 270 points (166 goals, 104 assists). He helped Rochester win the 1983 Calder Cup Championship and was honored with the AHL's Fred T. Hunt Memorial Trophy as the player who best exemplifies sportsmanship, determination and dedication to hockey.

He and his wife, Jenny, have two sons, Gregory and Cameron.



TODD NELSON ASSISTANT COACH

Todd Nelson, a veteran of nearly 20 seasons of professional hockey as a player and coach, is in his second season with the team after being named assistant coach in July 2008.

Nelson has spent the last two seasons serving as an assistant coach for the Chicago Wolves of the American Hockey League, winning the 2008 Calder Cup, his third league championship as a coach. With the Wolves, the Thrashers primary minor-league affiliate, he worked for Thrashers Head Coach John Anderson.

The Prince Albert, Saskatchewan, native broke into the coaching ranks during the 2001-02 season as a player/assistant coach with the Muskegon Fury of the United Hockey League. Nelson spent one season as an assistant coach with the AHL's Grand Rapids Griffins before returning to Muskegon to make his head coaching debut in 2003-04. He led the team to back-to-back Colonial Cup Championships in his first two seasons.

Originally selected by the Penguins in the fourth round, 79th overall, of the 1989 NHL Entry Draft, Nelson played 12 seasons of professional hockey, which included NHL stints with the Pittsburgh Penguins and Washington Capitals.

He appeared in 306 career AHL games with the Portland Pirates, Hershey Bears, Rochester Americans and Grand Rapids Griffins, totaling 168 points (37 goals, 131 assists) and 223 penalty minutes. He captured the 1994 Calder Cup with Portland and was inducted into that franchise's hall of fame in 2007.

Nelson also tallied 172 points (28 goals, 144 assists) and 308 penalty minutes in 464 career International Hockey League games with the Muskegon, Cleveland and Grand Rapids. He was named an IHL All-Star in 1992 and 1993.

Prior to his professional career, Nelson played five seasons of junior hockey with the Prince Albert Raiders of the Western Hockey League.

He and his wife, Josette, have two children, Colton and Kyleigh.



STEVE WEEKS Assistant coach

Steve Weeks, who is in his seventh season with the Thrashers as an assistant coach, has more than 25 years of experience in the NHL as a player, coach and professional scout.

In addition to his regular duties as an assistant coach, Weeks serves as a goaltending specialist for the club, working closely with Kari Lehtonen, Johan Hedberg and the team's other goaltenders on a daily basis.

Prior to joining the Thrashers on June 26, 2001, Weeks spent eight seasons with the Hartford Whalers/Carolina Hurricanes organization from 1993-2001 as a coach and scout. After retiring as a player, he joined the Whalers in 1993 as a goaltending consultant and served as an assistant coach during the 1996-97 season. He was named as the team's goaltending coach/pro scout when the team relocated to North Carolina for the 1997-98 season.

Weeks played 13 seasons in the NHL for the New York Rangers, Hartford, Vancouver Canucks, New York Islanders, Los Angeles Kings and Ottawa Senators.

During his NHL career, Weeks compiled a 3.73 average with five shutouts and a 112-119-33 record. He also appeared in 12 NHL playoff games, earning a 3-5 record and a 3.33 average.

Prior to turning professional, Weeks, who was selected by the Rangers in the 1978 NHL Draft, posted a 59-26-5 record and a 3.34 goals-against average in 96 games over four seasons at Northern Michigan University from 1976-80. He led Northern Michigan to the 1980 Frozen Four, beating Cornell 5-4, in the semifinals, before losing to North Dakota 5-2 in the title game. He was named to the CCHA 1970's All-Decade Team.

A native of Scarborough, Ontario, Weeks represented Canada in the 1985 World Championships, earning a 3-1 record and helping the team to a Silver Medal.

He has three children, Emily, Wyatt and Owen, and resides in Duluth.



TONY BORGFORD VIDEO COACH

Tony Borgford, who is in his 11th year with the Thrashers, is in his fourth season as video coach

Borgford served as the club's video coordinator from 2002 until his promo-

tion to his current position.

In this role, he is responsible for video analysis of all pre-scout and game film, breaking down opponents' systems and tendencies, including forechecks, power play and penalty killing. He also produces video for the coaching staff to be used in daily team meetings as well as for instruction for individual players.

During games, he is in constant communication with the coaching staff and is responsible for providing video analysis in-game, as well as between periods. Borgford also assists the coaching staff on ice during training camp and at various times throughout the season, and helps provide on-ice instruction at the team's annual prospect camps and hockey schools.

Borgford joined the Thrashers for the team's inaugural season in 1999 and served in the accounting department for one year before moving to the hockey operations department. He served as hockey operations coordinator for two seasons, where he assisted in all aspects of the department.

A native of Regina, Saskatchewan, Borgford played junior hockey for the North Battleford North Stars of the Saskatchewan Junior Hockey League and four years of NCAA hockey for Mercyhurst College in Erie, Pa., from 1995-99.

Borgford and his wife, Lisa, have a son, Braxton, and reside in Norcross.

2009-10 ATLANTA THRASHERS SCOUTING STAFF



MARCEL COMEAU HEAD SCOUT

Marcel Comeau, who was promoted to head scout on July 9, 2003, oversees all scouting activities and the evaluation of all amateur talent on a worldwide basis for the Thrashers ... Comeau served as a part-time scout for the Thrashers during the 1999-2000 Inaugural Season, and was promoted to full-time scout on June 20, 2000 ... Prior to joining the Thrashers in 1998, he served as a scout for RHO Hockey, an independent scouting service for professional hockey teams ... Comeau has more than 15 years experience as a head coach for various teams in the AHL, IHL, CHL and WHL ... He also coached the Canadian National teams to Gold Medals at the 1995 World Junior Championships and the 1994 Under-18 Competition ... He was twice voted as the WHL Coach of the Year, and was also named CHL Coach of the Year for the 1992-93 season ... He and his wife, Christie, reside in Federal Way, Wash.



EVGENY BOGDANOVICH

AMATEUR SCOUT

Evgeny Bogdanovich, who joined the Thrashers as part-time area scout prior to the 1999-2000 Inaugural Season, was promoted to part-time European scout in 2001 and given full-time status on Aug. 1, 2005 ... The native of St. Petersburg, Russia, is responsible for the evaluation of talent in Russia, crossover scouting in Europe and coverage of major European tournaments ... Bogdanovich, who speaks English and Russian, graduated from St. Petersburg State University with degrees in math and computers ... Following graduation, he worked with a local St. Petersburg newspaper's sports department ... He currently resides in St. Petersburg, Russia.



BERND FREIMULLER Amateur scout

Bernd Freimuller, the team's first full-time European scout, scouts both amateur and professional players in Europe... He has served as the team's full-time European scout since the 1999-2000 Inaugural Season ... Freimuller joined the organization in 1998 from WEV, Vienna's top league hockey team which competed in both the Euroleague and in the international Alpenleague ... He also served as public relations manager and later as general manager for WEV ... Freimuller worked as the media relations director for the Austrian Hockey Federation, served as the vice press officer at the World Championships in 1996 and acted as a European correspondent for the independent scouting magazine "Red Line Report" ... He holds a master's of arts degree in communications from the University of Vienna ... He is single and resides in Vienna.



MARK HILLIER AMATEUR SCOUT

Mark Hillier, who joined the Thrashers organization on July 9, 2003, is responsible for the evaluation of talent for the Ontario region and also performs crossover scouting in other regions ... Hillier spent over 13 years with the Toronto Maple Leafs organization from 1990-2002 before joining Atlanta ... He served as Toronto's director of amateur scouting from 1999-2002 after a four-year stint as an amateur scout with the club from 1995-99 ... Hillier worked as director of administration for Toronto's top farm team, the St. John's Maple Leafs, from 1993-95 ... He served as coordinator of hockey administration for Toronto from 1992-93 after joining the organization as a public relations assistant in 1990 ... Hillier earned a sports administration degree from Durham College of Applied Arts and Technology in Oshawa, Ontario, in 1990 ... He and his wife, Kelly, have two sons, Cole and James, and reside in St. John's, Newfoundland.



TAVIS MacMILLAN Amateur scout

Tavis MacMillan joined the Thrashers organization as a full-time U.S. amateur scout in August, 2007, after spending three seasons as head coach of the University of Alaska, Fairbanks ... He compiled a 46-54-15 overall record and was 29-43-12 in the CCHA ... A former Nanook star and UAF graduate, MacMillan played professional hockey with the Alaska Gold Kings of the West Coast Hockey League ... He began serving as a player/assistant general manager in 1995-96, assisting with management, player recruitment, marketing, promotions and day-to-day operations while earning WCHL Second Team All-Star honors ... The native of Milk River, Alberta, also played roller hockey for the San Jose Rhinos of the Roller Hockey International League in 1994 ... MacMillan and his wife, Deon, reside in Rosemount, Minn., and have three daughters; Taryn, Camryn, and Lauryn.



PETER MAHOVLICH Professional Scout

Peter Mahovlich, who joined the Thrashers as a full-time professional scout on Aug. 10, 1999, notched 773 points (288 goals, 485 assists) in 884 games over 16 NHL seasons with the Detroit Red Wings, Montreal Canadiens and Pittsburgh Penguins from 1965-81 ... Mahovlich appeared in 88 Stanley Cup playoff games, helping Montreal win four Stanley Cups ... Following his retirement as a player, Mahovlich served as a scout for the Edmonton Oilers ... Before joining Atlanta, he worked as a professional scout for the Tampa Bay Lightning from 1997-1999 ... Peter and his brother, Frank, who played 18 seasons in the NHL from 1957-1974, formed one of the most successful brother combinations in league history ... The brothers from Timmons, Ontario, combined for 1,876 points (821 goals, 1,055 assists) in 2,065 NHL games ... Peter, a member of the Canadian Sports Hall of Fame, resides in Glens Falls, N.Y.



BOB OWEN
AMATEUR SCOUT & CONSULTANT

Bob Owen, who currently serves as a consultant and full-time scout in Western Canada, helped build the Thrashers franchise as the team's director of player evaluation and development for nearly five years from 1998 to 2003 ... Owen, who owns a wealth of scouting expertise, consults with team management on player-related personnel decisions ... Prior to joining the Thrashers in 1998, Owen established RHO Hockey, North America's first independent professional scouting service, in 1995 ... Owen spent 10 years with the LA Kings organization from 1984-1994, serving in several capacities, including scout, director of amateur scouting, director of scouting and development and director of player personnel and player development ... From 1980-84, Owen served as a scout for the NHL's Central Scouting, concentrating mainly in western North America ... Owen, a native of Regina, Sask., and his wife, Evelvn, reside in Kelowna, B.C.



JOHN PERPICH Professional Scout

John Perpich has served as a full-time scout for the Thrashers since the 1999-2000 Inaugural Season ... After serving as an amateur scout for six seasons, Perpich enters his fourth season as a professional scout with the organization ... His duties include advance scouting of the Thrashers opponents as well as assisting in the evaluation of talent in the AHL ... Perpich spent four years with the LA Kings prior to joining the Thrashers in 1998 ... He served as an assistant coach in the NHL with the Capitals and the Kings, and also coached the Kings minor league prospects from 1996-98 ... Perpich coached Ferris State from 1986-90, and at St. Cloud State from 1984-86 ... He played hockey for the University of Minnesota, where he completed his undergraduate studies in physical education, and received a master of arts degree with an emphasis in motor learning ... Perpich and his wife, Kendra, reside in Bloomington, Minn.

2009-10 ATLANTA THRASHERS



RAY BEAR Strength & Conditioning Coach

Ray Bear, who is in his eighth season and ninth year with the Thrashers, is responsible for all strength and conditioning programs for players and prospects throughout the organization ... The Portsmouth, Ohio, native served as the Allanta Braves' minor league strength and conditioning coach during the 2000 and 2001 seasons ... Prior to joining the Braves, Bear served as the assistant strength coach for all sports teams at Ohio University from 1999-2000 ... Bear worked as the strength and conditioning coach for the Kansas City Royals for the 1998 and 1999 seasons and served as the athletic trainer/strength coach for the Huntington Blizzard of the ECHL during the 1997-98 season ... He graduated from Shawnee State University in Portsmouth, Ohio, with a degree in sports medicine in 1998 ... Bear enjoys mountain climbing, cave exploring, weightlifting and outdoor activities ... He and his wife, Maria, and their children, Levi, Elija and Caidy Rae, reside in Dacula.



TOMMY ALVA Head athletic trainer

Tommy Alva is in his second season as head athletic trainer ... In this role, he is responsible for the assessment, treatment and rehabilitation of player injuries and assists with the overall medical and training programs of the organization ... Alva joins the Thrashers after serving as the head athletic trainer for the Norfolk Admirals of the American Hockey League during the 2007-08 season and spent the previous four years as assistant athletic trainer for the Dallas Stars from 2003-04 to 2006-07 ... Prior to his role with the Stars, he spent one season as the head athletic trainer for the Barcelona Dragons of NFL Europe in 2000 and worked as the head athletic trainer for the Dallas Burn of Major League Soccer for four seasons from 1996-2000 ... A native of Dallas, Texas, Alva earned his Bachelors and Masters Degrees from Henderson State University in Arkansas ... He and his wife, Stephanie, have a son, Kaleb, and reside in Lawrenceville.



STEP ROBERTS
ASSISTANT ATHLETIC TRAINER

Step Roberts, who joined the Thrashers organization as assistant athletic trainer for the 2005-06 season, is in his fifth season with the organization ... In this position, he assists the head trainer in all treatment and rehabilitation procedures for injured players ... Prior to joining the Thrashers, Roberts spent one season as the head athletic trainer for the Mississippi SeaWolves of the ECHL and two seasons as a trainer for the Jackson Bandits of the ECHL ... Roberts, who was born in Pocahontas, Ark., and raised in Mississippi, earned a bachelor's degree from Delta State University in Cleveland, Miss., in 2000 ... Roberts was a collegiate swimmer and competes in triathlons during the off-season ... He and his fiance, Haley, reside in Roswell.



INAR TREIGUTS
MASSAGE THERAPIST

Inar Treiguts joined the Thrashers organization prior to the 1999-2000 Inaugural Season, bringing over 12 years experience as a massage therapist to the club ... Treiguts, a native of Latvia who has earned his U.S. citizenship, spent one year at Spa Sydell in Altanta before joining the Thrashers, participates in various workshops yearly and recently received certification in Active Release Techniques ... Treiguts worked as the massage therapist for Team USA at the 2005 and 2008 World Championships ... He has also worked for Body Works in Santa Monica, Califf., Cal-Med Clinic in Los Angeles, and in private practice in Knoxville, Tenn. ... He is single, and resides in Atlanta.



BOBBY STEWART HEAD EQUIPMENT MANAGER

Bobby Stewart enters his tenth season and 11th year with the Thrashers, the second Atlanta hockey team that he has worked for ... Stewart joined the Atlanta Flames as their equipment manager prior to the 1973-74 season, and remained with the organization when it moved to Calgary in May of 1980 ... The 1998-99 season was Stewart's 26th year with the Flames ... Stewart is responsible for all equipment and supplies for the Thrashers players, and his duties include sharpening skates, ordering equipment and aiding the transportation of all the team's equipment around the NHL ... A native of Montreal, Stewart spent four seasons with the Montreal Junior Canadiens before joining the Flames organization ... Bobby and his wife, Sherri, and their son, Joshua, reside in Lawrenceville.



JOE GUILMET

Joe Guilmet, who is in his tenth season and 11th year with the Thrashers, is responsible for assisting the head equipment manager with equipment inventory and daily maintenance and transportation of all the team's equipment ... Prior to joining the Thrashers, Guilmet worked as assistant equipment manager for the Orlando Solar Bears of the former International Hockey League for four seasons from 1995-1999 ... Guilmet served as assistant equipment manager for Team USA at the 2006 Olympics in Turin, Italy, and at the 2009, 2008 and 2001 World Championships ... The San Diego, Calif., native spent five years with the equipment department of the San Diego Gulls (IHL) before joining Orlando ... Guilmet, and his wife, Kim, reside in the Virginia-Highland area of Atlanta.

MEDICAL STAFF



DR. SCOTT GILLOGLY
HEAD TEAM PHYSICIAN
& ORTHOPAEDIC SURGEON



DR. WILLIAM WHALEY
ASSISTANT TEAM PHYSICIAN
& INTERNIST



DR. CHED GARTEN
PRIMARY CARE
SPORTS MEDICINE



DR. GLENN MARON
ORAL AND MAXILLOFACIAL SURGEON



DR. LAWRENGE SALTZMAN
TEAM DENTIST



DR. BRETT SILVERMAN

ASSISTANT TEAM PHYSICIANS

Dr. Phillip Langer Orthopaedic Surgery Dr. Houston Payne Hand Surgery Dr. Plas James Spine Surgery Tom Millikin, PA-C Orthopaedics Jenny Usherwood, PA-C Infectious Disease

CONSULTANT MEDICAL STAFF

Dr. Robert Albin, Pulmonary
Dr. Richard Bernstein, Neurology
Dr. Robert Blasberg, Ophthalmology
Dr. Bruce Bode, Diabetes/Endocrinology
Dr. Mike Clark, Vascular Surgery
Dr. Mike Clark, Vascular Surgery
Dr. John Daly, General Surgery
Dr. Gerald Domescik, Radiology
Dr. Boyd Eaton, Radiology
Dr. Jeffrey Hoadley, General Surgery
Dr. Grant Hogan, Oral and Maxillofacial Surgery
Dr. Bothunt, Oral and Maxillofacial Surgery
Dr. Perry Jullien, Foot & Ankle
Dr. Kevin Larsen, Chiropractor
Dr. Steve Marlowe, Infectious Disease

Dr. Thomas McGahan, Gastroenterology
Dr. Ian McMillen, Infectious Disease
Dr. Ted Monitz, Cardiology
Dr. John Moore, Thoracic Surgery
Dr. Gary Myerson, Rheumatology
Dr. Kenneth Nuefeld, Ophthalmology
Dr. Val Phillips, Radiology
Dr. Dave Radaszewski, Active Release Therapy
Dr. Gary Saban, Dentistry
Dr. Pradeep Sinha, Otolaryngology
Dr. James Toth, Family Practice
Dr. Stewart Weigand, Dermatology
Dr. Dennis Welch, Emergency Care
Dr. Joseph Wilson, Cardiology

TELEVISION INFORMATION



SportSouth, the team's exclusive regional cable home for the fourth consecutive season, will televise 61 Atlanta Thrashers games during the 2009-10 NHL season. SportSouth, a regional cable sports network launched in 1999 as Turner South, enters its fourth season operation since the network was acquired by Fox Sports Net. SportSouth also televises Atlanta Hawks and Atlanta Braves games.



MATT McCONNELL Television Play-By-Play Announcer

Matt McConnell, the original television play-by-play voice of the Thrashers, returns to the SportSouth broadcast booth for the 2009-10 season

This year will mark McConnell's fifth season as

the team's play-by-play announcer and seventh season covering the Thrashers, including his two years co-hosting SportSouth's Thrashers LIVE during the 2006-07 and 2007-08 seasons.

McConnell served as the Thrashers television play-byplay announcer for four years, beginning with the team's Inaugural Season in 1999-00. Following his first stint with Atlanta, McConnell worked for two seasons as the television play-by-play voice of the Minnesota Wild.

Prior to joining the expansion Thrashers, McConnell spent three seasons as the Pittsburgh Penguins radio announcer from 1996-1999 and was the radio voice for the Anaheim Ducks from 1993-1996

McConnell has also covered the NHL playoffs for NHL Radio and Westwood One, the Stanley Cup Finals for NHL International and the 2009 IIHF World Junior Championships for The NHL Network.

McConnell's broadcasting resume also includes four seasons as the lead play-by-play announcer for CBS College Sports' hockey broadcasts from 2005-06 to 2008-09. During this time, he also called college basketball and lacrosse for the network and hosted their coverage of the NCAA lacrosse championships. He also played the role of fill-in broadcaster for the NBA on TNT in 2001.

McConnell's accolades in the broadcasting industry include a pair of regional sports Emmys involving his work on Thrashers telecasts in 2002 and 2003 and his nomination for 1994 Broadcaster of the Year by the Southern California Sports Broadcasters Association while he was working with the Ducks.

A graduate of Michigan State University with a bachelor's degree in Telecommunication and major emphasis in Economics, he and his wife, Jennifer, and daughter, Zoe, reside in suburban Atlanta



DARREN ELIOT Television analyst & hockey development liaison

SportSouth analyst Darren Eliot has covered the Thrashers since the team's 1999-00 Inaugural Season, garnering two Emmys during his tenure.

In addition to his work as a broadcaster, Eliot

serves as the Thrashers hockey development liaison where he helps oversee the organization's community hockey programming.

Beyond broadcasting for SportSouth, Eliot covers the NHL nationally, entering his fifth season as an analyst on Versus and contributing a weekly column, "The Week That Was" on Versus.com. His "View from the Ice," column has run weekly on Sl.com since 2001. Eliot has also written extensively for NHL.com and atlantathrashers.com and contributed to The Hockey News.

Prior to joining the Thrashers, Eliot spent two seasons as an analyst for the Anaheim Ducks.

Prior to his career in broadcasting, Eliot worked for Computer Methods Corporation, a software-consulting firm headquartered in Livonia, Mich. There he served as president of CMC's engineering services subsidiary, EnGenius, Inc., from 1997-99.

A 1983 graduate of Cornell University with a degree in agricultural economics, Eliot earned membership into the Red Key Society for students exemplifying excellence in academics and athletics. With the Big Red, Eliot was a two-time All-Ivy selection and earned All-America honors as a senior. He entered the Cornell Athletic Hall of Fame in 1996.

Following his collegiate career, Eliot committed to the Canadian National program, culminating in competing for Team Canada in the 1984 Winter Olympic Games in Sarajevo. From that experience, he went on to play five seasons in the NHL for the Los Angeles Kings, Detroit Red Wings and Buffalo Sabres.

Eliot and his wife, Meredith, have two daughters, Avery and Gillian, and a son, Mitchell. They reside in Duluth.



DAN KAMAL
RADIO PLAY-BY-PLAY ANNOUNCER & SENIOR DIRECTOR OF RADIO OPERATIONS

Entering his tenth season and eleventh year with the team, Dan Kamal is the play-by-play voice for all Thrashers radio broadcasts and oversees radio operations for the Thrashers, including the team's radio network

As Senior Director of Radio Operations, he is responsible for programming, production and distribution of Thrashers broadcasts for the radio network, which includes flagship station WCNN AM-680 "The Fan" and affiliates in Georgia, Alabama and South Carolina. In addition to his radio duties, Kamal is a regular contributor to the team's official web site, providing editorial and video content.

Kamal joined the Thrashers prior to the 1999-2000 Inaugural Season and his role with the team marks the second time he has broadcasted professional hockey in Atlanta. He is the former radio and television play-by-play announcer for the Atlanta Knights of the former International Hockey League, a position he held from 1994-96. Prior to the Knights, he was the radio and TV

play-by-play voice of the Hershey Bears of the American Hockey League from 1984-94.

Following the Knights, Kamal joined Turner Broadcasting System, Inc., in 1997 as a writer and field producer for the former CNN/Sports Illustrated cable network. While with the network, he also served as a fill-in anchor on CNN Headline Sports. During the 2004-2005 NHL lockout, he returned to Turner Broadcasting as a freelance reporter/editor for the CNN Radio Network. He also served as a speaker for the Atlanta Hawks Read to Achieve program that reached 122 schools and 61,000 students

In his broadcasting career, Kamal has also covered the 1996 Summer Olympic Games for Atlanta's WGST radio and has served as studio host for the Atlanta Falcons Radio Network and PGA Tour Radio.

He earned a Bachelor's degree in communication studies from the University of Massachusetts/Amherst and his Master's degree in communications from Boston University.

Kamal and his wife Dot, have two children; a daughter Deanna, a graduate student at the University of Gerogia, and a son, Chris, who is a goaltender playing junior hockey in Minnesota. The family resides in Alpharetta.

RADIO INFORMATION

The Thrashers are in their fifth season with a comprehensive radio partnership with WCNN AM 680 The Fan to serve as the team's flagship radio station. The multi-layered agreement with The Fan includes coverage of the team's 82 regular-season games, ancillary programming, as well as marketing and promotional opportunities.

The Thrashers will produce all of their game coverage, with The Fan producing and airing half-hour pre-and-post game shows in conjunction with the team.

As the flagship station for the Thrashers, 680 The Fan distributes game broadcasts to a network of radio affiliates, including:

Flagship: WCNN-AM, Atlanta - 680 AM WSFN-AM, Brunswick - 790 AM WKEU-FM, Griffin - 88.9 FM WDUN-AM, Gainesville - 550 AM WGGA-AM, Gainesville - 1240 AM WDDK-FM, Greensboro - 103.9 F WPCC-AM, Clinton, S.C. - 1410 AM WLAQ-AM, Rome - 1410 AM WWIC-AM, Scottsboro, Ala. - 1050 AM WWVG-AM, Milledgeville - 1450 AM WFIS-AM, Fountain Inn, S.C. - 1600 AM





Select games available in high definition. For more information visit www.atlantathrashers.com



2009-10 ATLANTA THRASHERS ALC

PLAYERS



NIK ANTROPOV

HT: 6-6 WT: 240 BORN: Feb. 18. 1980 U

SHOOTS: Left

Ust-Kamenogorsk, Kazakhstan

2008-09 SEASON: Split season between Toronto and the NY Rangers, recording 59 points (28g, 31a) in 81 games ... Set new career highs in points, goals, assists and games played ... Added three points (2g, 1a) in seven Stanley Cup Playoff games with the Rangers ... Began the season with Toronto and recorded 46 points (21g, 25a) in 63 games ... Posted a career-high tying five-game point streak from 10/18-10/28, recording six points (4g, 2a) during that span ... Established a season-high with three points (1g, 2a) on 11/8 vs. MTL ... Posted back-to-back three point games on 12/20 at PIT (1g, 2a) and 12/22 at ATL (3a) ... Recorded three points (1g, 2a) for the fourth time on 2/14 vs. PIT ... Acquired by the NY Rangers from Toronto on 3/4 ... Appeared in 18 regular-season games with New York, posting 13 points (7g, 6a) ... Made his Rangers debut on 3/5 at NYI ... Posted a four-game point streak (3g, 2a) from 3/14-3/21 ... Made his Rangers play-

off debut on 4/15 at WSH, recording two points (1g, 1a) in Game One of the Eastern Conference Quarterfinals.

PROFESSIONAL CAREER: Recorded 304 points (132g, 172a) in 527 career NHL games with Toronto and the NY Rangers ... Appeared in 35 Stanley Cup Playoff games with Toronto and New York, posting eight points (4g, 4a) ... 2007-08: Played 72 games for Toronto, collecting 56 points (26g, 30a) with 92 penalty minutes ... Ranked first on the team in power play goals (12) and game-winning goals (5) ... Ranked second on the Maple Leafs in goals, points and plus/minus rating (plus-10) ... Registered 16 multiple-point games ... Posted a season-high four-game point streak (4g, 4a) from 10/11-10/18 ... Collected two points (1g, 1a), including the game-winning goal and his 200th career NHL point on 10/18 vs. FLA ... Appeared in his 400th career NHL game on 11/29 at ATL ... Scored a natural hat trick on 12/6 at NYR ... Earned three assists and a season-high plus-4 rating on 12/14 at ATL ... Scored his 20th goal of the season, for the first time in his career, on 2/16 vs. BOS ... Recorded three points (1g, 2a), including the 100th goal of his career on 2/23 vs. ATL ... Sustained a knee injury on 3/15 vs. BUF, missing four games ... Missed final three regular-season games from 4/1-4/5, due to a knee injury ... 2006-07: Recorded 33 points (18g, 15a) in 54 games with the Maple Leafs ... Tied for seventh on the team with seven multiple-point games .. Ranked ninth among team forwards in points ... Collected a season-high three points (2g, 1a) and a plus-4 rating on 11/9 at BOS ... Earned two assists, including the 100th of his career on 11/20 vs. NYI ... Missed 28 games due to an ankle injury ... 2005-06: Appeared in 57 games with Toronto, recording 31 points (12g, 19a) ... Ranked second on the team in plus/minus rating (plus-13) and ranked eighth among team forward in points ... Recorded a three-game point streak (2g, 1a) from 10/8-10/11 ... Posted a season-high four-game point streak from 3/28-4/6, collecting seven points (2g, 5a) during that span ... 2004-05: Played 10 games with Ak Bars Kazan of the former Russian Super League before joining Yaroslavl ... Finished fourth on Yaroslavl in assists (15) and sixth in points (19) ... Tied for the team lead in playoff goals (three), shared second in points (7) and ranked third in assists (4) ... 2003-04: Appeared in 62 games with the Maple Leafs, earning 31 points (13g, 18a) ... Recorded two assists in 13 Stanley Cup Playoff games ... Returned to the lineup on 12/11 at MIN, after missing 20 games with a shoulder injury ... Recorded his 100th career NHL point with one goal on 12/23 vs. FLA ... Registered a seasonhigh four-game point streak (1g, 5a) from 12/19-12/26 ... Appeared in all 13 of Toronto's post-season games ... Ranked second on the team in playoff penalty minutes (18) and tied for third in plus/minus rating (plus-1) ... 2002-03: Recorded 45 points (16g, 29a) and a career-high 124 penalty minutes in 72 games with Toronto ... Tied for 15th in the NHL in game-winning goals (six) ... Finished third on the Maple Leafs in plus/minus rating (plus-11), third in game-winning goals, fourth in goals, fourth in penalty minutes and fifth in points ... Established a career-high with a five-game point streak (2g, 7a) from 1/29-2/8 ... Appeared in his 200th career game on 4/3 vs. MIN ... Appeared in three post-season games with the Leafs ... 2001-02: Split season between Toronto (NHL) and St. John's (AHL) ... Recorded two points (1g, 1a) in 11 games with Toronto and 35 points (11g, 24a) in 34 games with St. John's ... Scored his only goal with Toronto on 10/6 at MTL ... Assigned to St. John's on 11/5 ... Recorded 13 multiple-point games with St. John's ... Had season-ending knee surgery on 3/1 and missed the entire post-season ... 2000-01: Tallied 17 points (6g, 11a) in 52 games with Toronto ... Tallied two assists on 11/29 vs. STL ... Recorded two points (1g, 1a), including the game-winning goal on 12/31 at TB ... Registered a season-high three assists/points on 4/7 at OTT ... 1999-2000: Recorded 30 points (12g, 18a) in 66 games with the Maple Leafs during his first North American season ... Appeared in two AHL games with St. John's ... Registered his first career NHL point with one assist in his NHL debut on 10/13 vs. FLA ... Earned his first career multiple-point game (2a) on 10/25 vs. DAL ... Scored his first career goal on 11/15 vs. SJ ... Recorded his first career NHL hat trick on 12/20 at FLA.

EUROPEAN CAREER: Recorded 80 points (28g, 52a) in 116 career games in Russia over four seasons with Ust-Kamenogorsk, Dynamo, Ak-Bars Kazan and Yaroslavl.

INTERNATIONAL CAREER: Has represented his native Kazakhstan in international competition four times ... Scored one goal in five games at the 2006 Winter Olympic Games in Torino ... Appeared in the World Junior Championships in 1996, 1997 and 1998.

PERSONAL: He and his wife, Elena, have a son, Daniel, and a daughter, Nicole, and reside in Toronto in the offseason ... Lists his most memorable hockey moment as leading Kazakhstan to a 6-3 win over Canada at the 1998 World Junior Championships ... In his spare time, enjoys spending time with family and fishing.

CAREER TRANSACTIONS: Selected by Toronto in the first round, 10th overall, of the 1998 NHL Entry Draft ... Acquired by the NY Rangers from Toronto for a second-round selection (Kenny Ryan) in the 2009 NHL Entry Draft on March 4, 2009 ... Signed by the Thrashers as a free agent on July 2, 2009.

CARFFR VS NHI

UMREEN VO MILE				
TEAM	GP	G	Α	PTS
ANAHEIM	7	3	1	4
ATLANTA	30	8	17	25
BOSTON	39	12	14	26
BUFFALO	39	6	11	17
CALGARY	11	6	5	11
CAROLINA	25	4	7	11
CHICAGO	8	0	1	1
COLORADO	5	2	1	3
COLUMBUS	5	3	0	3
DALLAS	5	0	2	2
DETROIT	9	1	0	1
EDMONTON	9	1	2	3
FLORIDA	25	11	9	20
LOS ANGELES	5	1	0	1
MINNESOTA	5	0	2	2
MONTREAL	45	11	19	30
NASHVILLE	6	1	1	2
NEW JERSEY	22	7	6	13
N.Y. ISLANDERS	28	2	9	11
N.Y. RANGERS	26	6	6	12
OTTAWA	35	8	11	19
PHILADELPHIA	29	6	6	12
PHOENIX	7	1	0	1
PITTSBURGH	27	12	13	25
SAN JOSE	6	3	3	6
ST. LOUIS	8	0	4	4
TAMPA BAY	26	9	8	17
TORONTO	-	-	-	-
VANCOUVER	10	1	4	5
WASHINGTON	25	7	10	17



CAREER HIGHLIGHTS

First NHL Game: 10/13/99 vs. FLA First NHL Goal: 11/15/99 vs. SJ (Shields) First NHL Assist: 10/13/99 vs. FLA

Most Goals, Game: 3 (2x), last - 12/6/07 at NYR Most Assists, Game: 3 (4x), last - 12/22/08 at ATL Most Points, Game: 3 (12x), last - 2/14/09 vs. PIT (1g, 2a)

Most Penalty Minutes, Game: 22, 1/31/08 at CAR Most Shots, Game: 9, 2/14/09 vs. PIT

Most Time On Ice, Game: 25:13, 12/26/07 at NYI

Longest Point Scoring Streak: 5 games (3x), last - 10/18/08-10/28/08 (4g, 2a) Longest Goal Scoring Streak: 4 games, 10/11/07-10/18/07 (4g)

Longest Assist Streak: 4 games (2x), last - 10/11/07-10/18/07 (4a)

Hat Tricks: 2, last - 12/6/07 at NYR (3g)

Multiple-Point Games: 66 (12, 3-point; 54, 2-point) Penalty Shots: None

Shootout Attempts: 2-8, 25%

CAREER STATISTICS

			REGULAR SEASON												PLAYOFFS				
Year	Team	League	GP	G	Α	PTS	PIM	+/-	PP	SH	GW	S	ATOI	GP	G	Α	PTS	PIM	
1996-97	Kamenogorsk	Russia-2	8	2	1	3	6	-	-	-	-	-	-	-	-	-	-	_	
1997-98	Kamenogorsk	Russia-2	42	15	24	39	62	-	-	-	-	-	-	-	-	-	-	-	
1998-99	Dynamo	Russia	30	5	9	14	30	-	-	-	-	-	-	11	0	1	1	4	
1999-00	Toronto	NHL	66	12	18	30	41	14	0	0	2	89	12:48	3	0	0	0	4	
	St. John's	AHL	2	0	0	0	4	-	-	-	-	-	-	-	-	-	-	-	
2000-01	Toronto	NHL	52	6	11	17	30	5	0	0	1	71	10:02	9	2	1	3	12	
2001-02	Toronto	NHL	11	1	1	2	4	-1	0	0	0	12	8:57	-		-	-	-	
	St. John's	AHL	34	11	24	35	47	-	-	-	-	-	-	-	-	-	-	-	
2002-03	Toronto	NHL	72	16	29	45	124	11	2	1	6	102	15:00	3	0	0	0	0	
2003-04	Toronto	NHL	62	13	18	31	62	7	1	1	2	89	15:18	13	0	2	2	18	
2004-05	Ak Bars Kazan	Russia	10	2	3	5	6	-	-	-	-	-	-	-	-	-	-	-	
	Yaroslavl	Russia	26	4	15	19	44	-	-	-	-	-	-	9	3	4	7	18	
2005-06	Toronto	NHL	57	12	19	31	56	13	2	1	0	113	15:34	-	-	-	-	-	
	Kazakhstan	Olympics	5	1	0	1	4	-	-	-	-	-	-	-	-	-	-	-	
2006-07	Toronto	NHL	54	18	15	33	44	8	4	0	4	125	16:36	-	-	-	-	-	
2007-08	Toronto	NHL	72	26	30	56	92	10	12	0	5	165	20:07	-	-	-	-	-	
2008-09	Toronto	NHL	63	21	25	46	24	-13	6	0	2	171	17:13	-	-	-	-	-	
	NY Rangers	NHL	18	7	6	13	6	-1	2	0	2	53	17:05	7	2	1	3	6	
NHL Tota	NHL Totals (9 seasons)			132	172	304	483	53	29	3	24	990	15:24	35	4	4	8	40	

COLBY ARMSTRONG

WT: 195 SHOOTS: Right

Lloydminster, Saskatchewan

2008-09 SEASON: Tied a career-high with 40 points (22g, 18a) in all 82 games for the Thrashers ... Recepient of the 2009 Dan Snyder Memorial Trophy, given annually to the member of the Thrashers who best embodies perseverance, dedication and hard work without reward or recognition, so that his teammates might succeed ... Set a new career-best and tied for fourth on the team with 22 goals ... Ranked fifth on the Thrashers in points ... Scored one goal in the season-opener, the 200th game of his career, on 10/10 vs. WSH ... Earned four points (1g, 3a) during a three-game point streak from 10/21-10/25 ... Tallied a season-high two assists on 10/25 at BOS ... Tied a careerhigh with two goals on 12/16 at OTT ... Earned four points (1g, 3a) during a four-game point streak from 1/16-1/27 ... Set a new career-high with his 17th goal on 3/16 vs. WSH ... Tied a season-high with two assists on 4/3 at FLA ... Recorded points in a season-high seven straight games from 3/21-4/5, posting 10 points (3g, 7a) ... Tied his career-high with two goals on 4/11 vs. TB.

PROFESSIONAL CAREER: Has earned 51 points (26g, 25a) in 100 games over two seasons with the Thrashers ... Tallied 149 points (63g, 86a) in 281 career NHL games with Pittsburgh and Atlanta ... Recorded one assist in five Stanley Cup playoff games with the Penguins ... Appeared in 251 games with the Wilkes-Barre/Scranton Penguins of the American Hockey League (AHL), registering 129 points (46g, 83a) ... Recorded 10 points (7g, 3a) in 37 career AHL playoff games ... 2007-08: Split season between Pittsburgh and Atlanta, tallying 35 points (13g, 22a) in 72 games ... Earned 24 points (9g, 15a) in 54 games with the Penguins ... Finished the season with eight multiple-point games, including six with Pittsburgh ... Tallied a season-high three points/assists on 12/20 at BOS

... Recorded goals in a career-high tying three-straight games from 12/27-1/1 ... Registered 10 points (3g, 7a) over a seven-game span from 12/20-1/3 ... Recorded a season-high, five-game point-scoring streak from 12/23-1/3, recording seven points (3g, 4a) in those games ... Recorded 11 points (4g, 7a) in 18 games after being traded to Atlanta on 2/26 ... Ranked seventh on the Thrashers in points and assists ... Led the Thrashers with a plus-4 rating and tied for fourth with three game-winning goals ... Scored his first goal as a Thrasher on 3/7 vs. MIN ... Recorded points in three-straight games from 3/11-3/14, posting four points (2g, 2a) in that span ... 2006-07: Appeared in 80 games with the Penguins during his first full NHL season and ranked ninth on the team with 34 points (12g, 22a) ... All 12 of his goals were scored when the game was tied or with his team trailing ... Tied for seventh on the team with 22 assists ... Scored three overtime goals, which tied a Pittsburgh season record ... Ranked second on the Penguins in short handed ice time per game with 3:53 and ranked fourth among Pittsburgh forwards with 16:49 of ice time per game ... 2005-06: Recorded 40 points (16g, 24a) in 47 games after being recalled from Wilkes-Barre/Scranton ... Led the Penguins with a plus-15 rating, which ranked fourth among all NHL rookies ... Ranked fourth among NHL rookies and 10th overall in shooting percentage (18.6%) ... Posted an eightgame point streak from 2/10-3/12, recording 12 points (5g, 7a) in those games ... Ended the season on a four-game point streak, tallying eight points (3g, 5a) in that span ... **2004-05**: Appeared in all 80 games for Wilkes-Barre/Scranton during the regular season ... Established new career-highs in goals (18), assists (37) and points (55) ... Tied for third on the team in points and tied for fifth in plus/minus with a plus-9 rating ... Led the team with three shorthanded goals ... Recorded six points (2g, 4a) and 14 penalty minutes in 11 Calder Cup Playoff games ... Tied for first on the team in playoff goals ... 2003-04: Played in 67 games with Wilkes-Barre/Scranton, tallying 27 points (10g, 17a) and 71 penalty minutes ... Appeared in all 24 post-season contests en route to the Calder Cup Finals ... Recorded four points (3g, 1a) and 45 penalty minutes during the playoffs ... 2002-03: Appeared in 73 games with Wilkes-Barre/Scranton during his first professional season, registering 18 points (7g, 11a) ... Scored two power play goals on 10/10 vs. Saint John in his professional debut ... Held scoreless in three post-season contests.

AMATEUR CAREER: Recorded 185 points (76g, 109a) in 205 career games with Red Deer of the Western Hockey League (WHL) ... Appeared in 46 career WHL playoff games, tallying 29 points (12g, 17a) ... 2001-02: Served as the team captain and ranked third on Red Deer (WHL) in scoring with 68 points (27g, 41a) ... Tied for first on the team with eight game-winning goals, tied for third in goals and ranked third in assists ... Tied for second with two shorthanded goals and ranked third with nine power play tallies ... Tied for fourth in playoff scoring with 16 points (6g, 10a) and led team with 32 penalty minutes during the post season ... Recorded two game-winning goals in the playoffs, helping Red Deer to the Memorial Cup Championship ... 2000-01: Ranked fourth on Red Deer in scoring with 78 points (36g, 42a) in 72 games ... Ranked third on team in goals and was third with eight game-winning goals ... Ranked sixth on the team with 156 penalty minutes ... Recorded two points (1g, 1a) in the 2001 CHL Top Prospects Game ... 1999-00: Ranked fourth on Red Deer in scoring with 38 points (13g, 25a) in 68 games ... Ranked sixth on the team with 122 penalty minutes ... Led the team with a plus-30 rating.

INTERNATIONAL CAREEER: Has represented Canada at the IIHF World Championships two times (2007, 2009) ... Helped Canada win the Gold Medal in 2007 and the Silver Medal in 2009.

PERSONAL: He and his wife, Melissa, make their off-season home in Saskatoon ... His brother, Riley, plays for the Calgary Flames organization and spent time with San Jose last season ... Lists his favorite hockey memory as winning the Memorial Cup with Red Deer in 2002 ... Lists his favorite hockey tradition as Hockey Night in Canada.

CAREER TRANSACTIONS: Selected by Pittsburgh in the first round, 21st overall, of the 2001 NHL Entry Draft ... Acquired by the Thrashers from Pittsburgh with Erik Christensen, the rights to Angelo Esposito and a first-round selection (Daultan Leveille) in the 2008 NHL Entry Draft for Marian Hossa and Pascal Dupuis.

CAREER VS NHL

TEAM ANAHEIM ANAHEIM ANAHEIM ANAHEIM ANAHEIM BOSTON ANAHEIM BOSTON ANAHEIM BOSTON ANAHEIM BOSTON ANAHEIM BUFFALO CALGARY ANAHEIM ANAHEIM BUFFALO ANAHEIM BUFFALO ANAHEIM ANAHE	ŀ	DANEER NO MIL					
ATLANTA 8 3 1 4 BOSTON 13 1 7 8 BUFFALO 111 3 3 3 6 CALGARY 3 1 1 2 CAROLINA 19 0 7 7 CHICAGO 3 1 0 1 COLORADO 4 1 1 2 COLUMBUS 3 0 0 0 DALLAS 3 0 2 2 DETROIT 3 0 1 1 EDMONTON 3 1 1 2 EDMONTON 3 1 1 5 EDMONTON 3 1 1 1 EDMONTON 3 1 1 5 EDMONTON 3 1 1 5 EDMONTON 3 1 1 1 EDMONTON 3 1 1 1 EDMONTON 3 1 1 1 2 EDMONTON 3 1 1 1 EDMONTON 3 1 1 1 2 EDMONTON 3 1 1 1 1 2 EDMONTON 1 5 4 4 8 EDMONTON 1 5 5 4 9 EDMONTON 1 5 5 4 4 8 EDMONTON 1 5 5 8 EDMONTON 1 5 5 4 8 EDMO		TEAM	GP	G	Α	PTS	
BOSTON 13 1 7 8 BUFFALO 11 3 3 6 6 CALGARY 3 1 1 2 CAROLINA 19 0 7 7 CHICAGO 3 1 0 1 COLORADO 4 1 1 2 COLUMBUS 3 0 0 0 DALLAS 3 0 2 2 2 DETROIT 3 0 1 1 EDMONTON 3 1 1 2 FLORIDA 19 5 5 10 LOS ANGELES 3 0 1 1 MINNESOTA 3 1 0 1 MONTREAL 14 2 6 8 NASHVILLE 4 2 2 4 NEW JERSEY 20 4 2 6 N.Y. ISLANDERS 22 5 10 15 N.Y. RANGERS 21 5 8 13 OTTAWA 15 6 8 14 PHILADELPHIA 21 3 3 6 PHOENIX 3 0 0 0 PITTSBURGH 5 1 1 2 SAN JOSE 3 0 0 0 ST. LOUIS 2 1 0 1 TAMPA BAY 16 5 4 9 TORONTO 15 4 4 8 NANCOUVER 3 0 1 1		ANAHEIM	3	2	0	2	
BUFFALO 11 3 3 6 CALGARY 3 1 1 2 CAROLINA 19 0 7 7 7 CHICAGO 3 1 0 1 COLORADO 4 1 1 2 COLUMBUS 3 0 0 0 0 DALLAS 3 0 2 2 DETROIT 3 0 1 1 EDMONTON 3 1 1 2 EDMONTON 3 1 1 2 EDMONTON 3 1 1 2 EDMONTON 3 1 1 1 EDMONTON 3 1 1 1 EDMONTON 3 1 1 1 2 EDMONTON 3 1 1 1 EDMONTON 3 3 1 1 1 2 EDMONTON 3 3 1 1 1 EDMONTON 3 3 1 EDMONTON 3 1 E		ATLANTA	8	3		4	
CALGARY 3 1 1 2 CAROLINA 19 0 7 7 CHICAGO 3 1 0 1 COLORADO 4 1 1 1 2 COLUMBUS 3 0 0 0 DALLAS 3 0 2 2 DETROIT 3 0 1 1 EDMONTON 3 1 1 2 EDMONTON 3 1 1 2 ELORIDA 19 5 5 10 LOS ANGELES 3 0 1 1 MINNESOTA 3 1 0 1 MINNESOTA 3 1 0 1 MINNESOTA 4 2 2 4 NEW JERSEY 20 4 2 6 N.Y. ISLANDERS 22 5 10 15 N.Y. RANGERS 21 5 8 13 OTTAWA 15 6 8 14 PHILADELPHIA 21 3 3 6 PHOENIX 3 0 0 0 PITTSBURGH 5 1 1 2 SAN JOSE 3 0 0 0 ST. LOUIS 2 1 0 1 TAMPA BAY 16 5 4 9 TORONTO 15 4 4 8 VANCOUVER 3 0 1 1		BOSTON	13	1	7	8	
CAROLINA 19 0 7 7 7 CHICAGO 3 1 1 0 1 1 COLORADO 4 1 1 1 2 COLUMBUS 3 0 0 0 0 DALLAS 3 0 1 1 1 EDMONTON 3 1 1 2 FLORIDA 19 5 5 10 LOS ANGELES 3 0 1 1 MINNESOTA 3 1 0 1 1 MINNESOTA 3 1 0 0 1 MINNESOTA 3 1 0 0 1 MINNESOTA 3 1 0 0 0 MINNESOTA 3 1 0 0 0 MINNESOTA 3 1 0 0 0 MINNESOTA 3 0 0 0 0 0 0 MINNESOTA 3 0 0 0 0 0 0 MINNESOTA 3 0 0 0 0 0 0 0 0 0 0 0 0 0 0 0 0 0 0	ŀ	BUFFALO		3			
CHICAGO 3 1 0 1 COLORADO 4 1 1 2 COLUMBUS 3 0 0 0 0 DALLAS 3 0 2 2 DETROIT 3 0 1 1 EDMONTON 3 1 1 2 FLORIDA 19 5 5 10 LOS ANGELES 3 0 1 1 1 MINNESOTA 3 1 0 1 MONTREAL 14 2 6 8 NASHVILLE 4 2 2 4 NEW JERSEY 20 4 2 6 8 N.Y. ISLANDERS 22 5 10 15 N.Y. RANGERS 21 5 8 13 OTTAWA 15 6 8 14 PHILADELPHIA 21 3 3 6 PHOENIX 3 0 0 0 PITTSBURGH 5 1 1 2 SAN JOSE 3 0 0 0 ST. LOUIS 2 1 0 1 TAMPA BAY 16 5 4 9 TORONTO 15 4 4 8 VANCOUVER 3 0 1 1		CALGARY	3	1			
COLORADO 4 1 1 2 COLUMBUS 3 0 0 0 DALLAS 3 0 0 0 0 DALLAS 3 1 0 2 DETROIT 3 0 1 1 EDMONTON 3 1 1 2 EDMONTON 3 1 1 0 LOS ANGELES 3 0 1 1 MINNESOTA 3 1 0 1 MINNESOTA 4 2 2 4 NEW JERSEY 20 4 2 6 N.Y. ISLANDERS 22 5 10 15 N.Y. RANGERS 21 5 8 13 OTTAWA 15 6 8 14 PHILADELPHIA 21 3 3 6 PHOENIX 3 0 0 0 PITTSBURGH 5 1 1 2 SAN JOSE 3 0 0 0 ST. LOUIS 2 1 0 1 TAMPA BAY 16 5 4 9 TORONTO 15 4 4 8 VANCOUVER 3 0 1 1	ĺ			0	7		
COLUMBUS 3 0 0 0 0 DALLAS 3 0 2 2 2 DETROIT 3 0 1 1 EDMONTON 3 1 1 2 FLORIDA 19 5 5 10 LOS ANGELES 3 0 1 1 MONTREAL 14 2 6 8 NASHVILLE 4 2 2 4 NASHVILLE 4 2 2 6 N.Y. ISLANDERS 22 5 10 15 N.Y. RANGERS 21 5 8 13 OTTAWA 15 6 8 14 PHILADELPHIA 21 3 3 6 PHOENIX 3 0 0 0 PITTSBURGH 5 1 1 2 SAN JOSE 3 0 0 0 ST. LOUIS 2 1 0 1 TAMPA BAY 16 5 4 9 TORONTO 15 4 4 8 VANCOUVER 3 0 1 1		CHICAGO	3	1	0		
DALLAS 3 0 2 2 2 DETROIT 3 0 1 1 EDMONTON 3 1 1 2 FLORIDA 19 5 5 10 LOS ANGELES 3 0 1 1 MINNESOTA 3 1 0 1 MONTREAL 14 2 6 8 NASHVILLE 4 2 2 4 NEW JERSEY 20 4 2 6 N.Y. ISLANDERS 22 5 10 15 N.Y. RANGERS 21 5 8 13 OTTAWA 15 6 8 14 PHILADELPHIA 21 3 3 6 PHOENIX 3 0 0 0 PHITSBURGH 5 1 1 2 SAN JOSE 3 0 0 0 ST. LOUIS 2 1 0 1 TAMPA BAY 16 5 4 9 TORONTO 15 4 4 8 VANCOUVER 3 0 1 1		COLORADO		1	1		
DETROIT 3		COLUMBUS		0	0	0	
EDMONTON 3 1 1 2 FLORIDA 19 5 5 10 LOS ANGELES 3 0 1 1 MINNESOTA 3 1 0 1 MONTREAL 14 2 6 8 NASHVILLE 4 2 2 4 NEW JERSEY 20 4 2 6 N.Y. ISLANDERS 22 5 10 15 N.Y. RANGERS 21 5 8 13 OTTAWA 15 6 8 14 PHILADELPHIA 21 3 3 6 PHOENIX 3 0 0 0 PHOENIX 3 0 0 0 PITTSBURGH 5 1 1 2 SAN JOSE 3 0 0 0 ST. LOUIS 2 1 0 1 TAMPA BAY 16 5 4 9 TORONTO 15 4 4 8 VANCOUVER 3 0 1 1		DALLAS		0			
FLORIDA 19 5 5 10 LOS ANGELES 3 0 1 1 MINNESOTA 3 1 0 1 MONTREAL 14 2 6 8 NASHVILLE 4 2 2 4 NEW JERSEY 20 4 2 6 N.Y. ISLANDERS 22 5 10 15 N.Y. RANGERS 21 5 8 13 OTTAWA 15 6 8 14 PHILADELPHIA 21 3 3 6 PHOENIX 3 0 0 0 PITTSBURGH 5 1 1 2 SAN JOSE 3 0 0 0 ST. LOUIS 2 1 0 1 TAMPA BAY 16 5 4 9 TORONTO 15 4 4 8 VANCOUVER 3 0 1 1		DETROIT		0			
LOS ANGELES 3 0 1 1 1 MINNESOTA 3 1 0 1 1 MONTREAL 14 2 6 8 NASHVILLE 4 2 2 4 NEW JERSEY 20 4 2 6 N.Y. ISLANDERS 22 5 10 15 N.Y. RANGERS 21 5 8 13 OTTAWA 15 6 8 14 PHILADELPHIA 21 3 3 6 PHOENIX 3 0 0 0 PITTSBURGH 5 1 1 2 SAN JOSE 3 0 0 0 OST. LOUIS 2 1 0 1 TAMPA BAY 16 5 4 9 TORONTO 15 4 4 8 VANCOUVER 3 0 1 1		EDMONTON	3	1	1	2	
MINNESOTA 3 1 0 1 MONTREAL 14 2 6 8 NASHVILLE 4 2 2 4 NEW JERSEY 20 4 2 6 N.Y. ISLANDERS 22 5 10 15 N.Y. RANGERS 21 5 8 13 OTTAWA 15 6 8 14 PHILADELPHIA 21 3 3 6 PHOENIX 3 0 0 0 PITTSBURGH 5 1 1 2 SAN JOSE 3 0 0 0 ST. LOUIS 2 1 0 1 TAMPA BAY 16 5 4 9 TORONTO 15 4 4 8 VANCOUVER 3 0 1 1		FLORIDA	19	5		10	
MONTREAL 14 2 6 8 NASHVILLE 4 2 2 4 NEW JERSEY 20 4 2 6 N.Y. ISLANDERS 22 5 10 15 N.Y. RANGERS 21 5 8 13 OTTAWA 15 6 8 14 PHILADELPHIA 21 3 3 6 PHOENIX 3 0 0 0 PHITSBURGH 5 1 1 2 SAN JOSE 3 0 0 0 ST. LOUIS 2 1 0 1 TAMPA BAY 16 5 4 9 TORONTO 15 4 4 8 VANCOUVER 3 0 1 1		LOS ANGELES		0	1	1	
NASHVILLE		MINNESOTA	3	1	0	1	
NEW JERSEY 20 4 2 6 N.Y. ISLANDERS 22 5 10 15 N.Y. RANGERS 21 5 8 13 OTTAWA 15 6 8 14 PHILADELPHIA 21 3 3 6 PHOENIX 3 0 0 0 PHITSBURGH 5 1 1 2 SAN JOSE 3 0 0 0 ST. LOUIS 2 1 0 1 TAMPA BAY 16 5 4 9 TORONTO 15 4 4 8 VANCOUVER 3 0 1 1		MONTREAL	14			8	
N.Y. ISLANDERS 22 5 10 15 N.Y. RANGERS 21 5 8 13 OTTAWA 15 6 8 14 PHILADELPHIA 21 3 3 6 PHOENIX 3 0 0 0 PITTSBURGH 5 1 1 2 SAN JOSE 3 0 0 0 ST. LOUIS 2 1 0 1 TAMPA BAY 16 5 4 9 TORONTO 15 4 4 8 VANCOUVER 3 0 1 1			4			4	
N.Y. RANGERS 21 5 8 13 OTTAWA 15 6 8 14 PHILADELPHIA 21 3 3 6 PHOENIX 3 0 0 0 PITTSBURGH 5 1 1 2 SAN JOSE 3 0 0 0 ST. LOUIS 2 1 0 1 TAMPA BAY 16 5 4 9 TORONTO 15 4 4 8 VANCOUVER 3 0 1 1		NEW JERSEY	20	4	2	6	
OTTAWA 15 6 8 14 PHILADELPHIA 21 3 3 6 PHOENIX 3 0 0 0 PITTSBURGH 5 1 1 2 SAN JOSE 3 0 0 0 ST. LOUIS 2 1 0 1 TAMPA BAY 16 5 4 9 TORONTO 15 4 4 8 VANCOUVER 3 0 1 1		N.Y. ISLANDERS	22	5	10	15	
PHILADELPHIA 21 3 3 6 PHOENIX 3 0 0 0 PHTSBURGH 5 1 1 2 SAN JOSE 3 0 0 0 ST. LOUIS 2 1 0 1 TAMPA BAY 16 5 4 9 TORONTO 15 4 4 8 VANCOUVER 3 0 1 1			21	5	8	13	
PHOENIX 3 0 0 0 0 PITTSBURGH 5 1 1 2 SAN JOSE 3 0 0 0 ST. LOUIS 2 1 0 1 TAMPA BAY 16 5 4 9 TORONTO 15 4 4 8 VANCOUVER 3 0 1 1		OTTAWA	15	6	8	14	
PITTSBURGH 5 1 1 2 SAN JOSE 3 0 0 0 ST. LOUIS 2 1 0 1 TAMPA BAY 16 5 4 9 TORONTO 15 4 4 8 VANCOUVER 3 0 1 1		PHILADELPHIA	21	3	3	6	
SAN JOSE 3 0 0 0 ST. LOUIS 2 1 0 1 TAMPA BAY 16 5 4 9 TORONTO 15 4 4 8 VANCOUVER 3 0 1 1		PHOENIX		0	0	0	
ST. LOUIS 2 1 0 1 TAMPA BAY 16 5 4 9 TORONTO 15 4 4 8 VANCOUVER 3 0 1 1				1	1	2	
TAMPA BAY 16 5 4 9 TORONTO 15 4 4 8 VANCOUVER 3 0 1 1				0	0	0	
TORONTO 15 4 4 8 VANCOUVER 3 0 1 1			2	1	0	1	
VANCOUVER 3 0 1 1		TAMPA BAY	16	5	4	9	
		TORONTO	15	4	4	8	
WASHINGTON 16 6 7 13		VANCOUVER	3	0		1	
		WASHINGTON	16	6	7	13	
							9



First NHL Game: 12/29/05 vs. NJ First NHL Goal: 1/6/06 at ATL (Lehtonen) First NHL Assist: 1/3/06 at MTL

Most Goals, Game: 2 (6x), last – 4/11 vs. TB Most Assists, Game: 3, 12/20/07 at BOS Most Points, Game: 3 (2x), 12/20/07 at BOS (3a) Most Penalty Minutes, Game: 17, 12/11/07 at PHI

Most Shots, Game: 7, 4/11/08 vs. TB

Most Time On Ice, Game: 25:35, 3/24/06 vs. NYI

Longest Point Scoring Streak: 8 games, 2/10/06-3/12/06 (5g, 7a) Longest Goal Scoring Streak: 3 games (2x), last – 12/27/07-1/1/08 (3g)

Longest Assist Streak: 6 games, 3/21/09-4/3/09 (7a)

Hat Tricks: None

Multiple-Point Games: 27 (2, 3-point; 25, 2-point)

Penalty Shots: None Shootout Attempts: 0-1

CAREER STATISTICS

			REGULAR SEASON												PLAYOFFS				
Year	Team	League	GP	G	Α	PTS	PIM	+/-	PP	SH	GW	S	ATOI	GP	G	Α	PTS	PIM	
1998-99	Saskatoon	SMHL	33	21	19	40	103	-	-	-	-	-	-	-	-	-	-		
	Red Deer	WHL	1	0	1	1	0	-	-	-	-	-	-	-	-	-	-	-	
1999-00	Red Deer	WHL	68	13	25	38	122	-	-	-	-	-	-	2	0	1	1	11	
2000-01	Red Deer	WHL	72	36	42	78	156	-	-	-	-	-	-	21	6	6	12	29	
2001-02	Red Deer	WHL	64	27	41	68	115	-	-	-	-	-	-	23	6	10	16	32	
2002-03	Wilkes-Barre	AHL	73	7	11	18	76	-	-	-	-	-	-	3	0	0	0	4	
2003-04	Wilkes-Barre	AHL	67	10	17	27	71	-	-	-	-	-	-	24	3	1	4	45	
2004-05	Wilkes-Barre	AHL	80	18	37	55	89	-	-	-	-	-	-	10	4	2	6	14	
2005-06	Pittsburgh	NHL	47	16	24	40	58	15	7	2	3	86	19:04	-	-	-	-	-	
	Wilkes-Barre	AHL	31	11	18	29	44	-	-	-	-	-	-	-	-	-	-	-	
2006-07	Pittsburgh	NHL	80	12	22	34	67	2	1	1	3	145	16:50	5	0	1	1	11	
2007-08	Pittsburgh	NHL	54	9	15	24	50	6	0	0	2	84	15:24	-	-	-	-	-	
	ATLANTA	NHL	18	4	7	11	6	-2	1	0	1	29	18:01	-	-	-	-	-	
2008-09	ATLANTA	NHL	82	22	18	40	75	5	3	0	2	141	15:09	-		-		-	
NHL Tota	281	63	86	149	256	26	12	3	11	485	16:31	5	0	1	1	11			
Thrasher	s Totals (2 seas	sons)	100	26	25	51	81	3	4	0	3	170	16:35						

BORN: July 15, 1990

WT: 205

4

SHOOTS: Right Massena, New York

2008-09: Posted 19 points (9g, 10a) in 47 games during his first NHL season ... Led all first-year NHL defensemen in goals and ranked fourth in points ... Tied for second among rookie defensemen with a plus-11 rating ... Led team defensemen in goals and ranked third in points ... Made his NHL debut on 10/10 vs. WSH ... Missed 28 games due to injury from 10/30-12/30 ... Returned to the lineup on 12/31 at CAR ... Appeared in five games with Chicago (AHL) during a conditioning stint from 1/3-1/11, scoring one goal ... Earned his first-career NHL points (1g, 1a) on 1/17 at NSH ... Recorded four points (2g, 2a) in two games from 1/17-1/20 ... Posted a season-high three points (3a) on 2/16 at LA ... Scored his first-career gamewinning goal on 3/10 at COL ... Skated in a season-high 28:32 of ice time and took a season-high six shots on 3/14 at BUF ... Scored a season-high two goals on 4/9 vs. FLA ... Earned 11 points (6g, 5a) in his last 16 games of the season.

AMATEUR CAREER: Tallied 94 points (18g, 76a) in 127 career OHL regular-season games with Peterborough ... Recorded 17 points (1g, 16a) in 36 games with Cushing Academy in 2005-06 ... 2007-08: Recorded 61 points (11g, 50a) in 60 games with the Peterborough Petes (OHL) ... Named to the OHL First All-Star Team ... Appeared in the OHL All-Star Classic and the CHL Top Prospects Game ... Ranked second among league defensemen in assists and was the only defenseman to lead his team in points ... Ranked fifth among league defensemen in points and tied for ninth in goals ... Ranked sixth on the Petes with six power play goals ... Was second on his team with a plus-8 rating ... Recorded 15 multiple-point games and tallied at least one point in 41 contests ... Began the season with a six-game point streak (2g, 6a) from 9/20-10/11 ... Tallied three points (1g, 2a) on 10/11 vs. Erie ... Earned two points (1g, 1a) for his second multiple-point game of the season on 10/26 at Kingston ... Tallied three points (1g, 2a) over consecutive games from 10/26-11/1 ... Posted a season-high nine-game point streak from 11/8-12/1, collecting 11 points (1g, 10a) during that stretch ... Recorded a season-high four points (3g, 1a) and his first-career hat trick on 1/3 vs. Oshawa ... Earned six points (3g, 3a) over a three-game stretch from 1/1-1/4 ... Collected eight points (1g, 7a) over a four-game stretch from 1/10-1/17, recording two points in each of those contests ... Posted three points (1g, 2a) on 1/24 vs. Ottawa ... Collected two assists on 1/31 vs. Niagara ... Registered 19 points (5g, 14a) during the month of January, the most of any month, and tallied seven multiple-point contests during the month ... Posted five assists over a three-game stretch from 1/31-2/7 ... Earned assisted in three-consecutive games from 2/17-2/29 ... Tallied two points (1g, 1a) and earned a season-high plus-four rating on 3/6 vs. Kingston ... Closed out the regular-season with an assist on 3/16 at Niagara ... Added three assists in five OHL post-season contests ... Tallied a post-season high two assists on 3/22 at Belleville ... Earned all three of his playoff assists over two consecutive games from 3/22-3/24 ... 2006-07: Made his OHL debut with the Petes, tallying 33 points (7g, 26a) in 67 contests ... Ranked second among team defensemen and rookies in points ... Ranked third overall on the Petes with seven power play goals ... Appeared in his first OHL game on 9/21 vs. Brampton ... Recorded his first-career OHL point with one goal on 10/5 vs. Belleville ... Posted assists in back-to-back games on 10/12 and 10/14 for his first-career OHL point streak ... Established a season-high with a plus-five rating on 10/19 vs. Erie ... Tallied assists in two-consecutive games (2a) on 11/2 and 11/4 ... Earned three points (1g, 2a) over a two-game span from 11/11-11/12 ... Set a season-high with points in three consecutive games (1g, 2a) from 11/18-11/24 ... Matched his season-high with a plus-5 rating on 12/7 vs. Ottawa ... Collected assists in consecutive games (2a) on 12/15 and 12/16 ... Posted four points (1g, 3a) over a two-game stretch from 1/4-1/5 ... Recorded points in back-to-back games (1g, 1a) from 1/11-1/13 ... Called for a season-high seven penalty minutes on 1/14 at Oshawa ... Earned a plus-6 rating over a three-game span from 1/20-1/26 ... Collected a season-high three assists on 1/25 vs. Niagara ... Matched his season-high with a three-game point streak (1g, 2a) from 3/1-3/8 ... Tallied one assist in his final regular-season game on 3/16 at Niagara ... 2005-06: Posted 17 points (1g, 16a) in 36 games with Cushing Academy (Mass.).

INTERNATIONAL CAREER: Made his international debut with the United States at the 2009 IIHF World Championships in Switzerland, recording one assist in nine games.

PERSONAL: Lists his favorite hockey memory as getting drafted by the Thrashers ... His brother, Aaron, plays college hockey for St. Lawrence University ... His father, lke, played college football at Syracuse and his uncle, Steve, played college football at Army ... Was coached by Hall-of-Fame defenseman Ray Bourque at Cushing Academy ... Was teammates with Thrashers prospect Arturs Kulda with Peterborough of the OHL ... Lists his father as his biggest influence in his career.

CAREER TRANSACTIONS: Selected by the Thrashers in the first round, third overall, of the 2008 NHL Entry Draft.



CAREER HIGHLIGHTS

First NHL Game: 10/10/08 vs. WSH First NHL Goal: 1/17/09 at NSH (Rinne) First NHL Assist: 1/17/09 at NSH Most Goals, Game: 2, 4/9/09 vs. FLA Most Assists, Game: 3, 2/16/09 at LA

Most Points, Game: 3, 2/16/09 at LA (3a)
Most Penalty Minutes, Game: 9, 10/10/08 vs. WSH

Most Shots, Game: 6, 3/14/09 at BUF

Most Time On Ice. Game: 28:32. 3/14/09 at BUF

Longest Point Scoring Streak: 4 games, 3/10/09-3/16/09 (2g, 2a)
Longest Goal Scoring Streak: 2 games (2x), last – 3/10/09-3/12/09 (2g)
Longest Assist Streak: 2 games (2x), last – 3/10/09-3/12/09 (2g)

Hat Tricks: None

Multiple-Point Games: 3 (1, 3-point; 2, 2-point)

Penalty Shots: None Shootout Attempts: None

CAREER STATISTICS

	REGULAR SEASON														PLAYOFFS						
Year	Team	League	GP	G	Α	PTS	PIM	+/-	PP	SH	GW	S	ATOI	GP	G	Α	PTS	PIM			
2005-06	Cushing	High-MA	36	1	16	17	-	-	-	-	-	-	-	-	-	-	-	-			
2006-07	Peterborough	OHL	67	7	26	33	63	-	-	-	-	-	-	-	-	-	-	-			
2007-08	Peterborough	OHL	60	11	50	61	72	-	-	-	-	-	-	5	0	3	3	8			
2008-09	ATLANTA	NHL	47	9	10	19	47	11	2	1	1	90	18:06	-	-	-	-	-			
	Chicago	AHL	5	1	0	1	0	-	-	-	-	-	-	-	-	-	-	-			
NHI /Thra	schore Totale (1	easean)	47	q	10	19	47	11	2	1	1	gn	18.06					_			

ERIC BOULTON LEFT WING HT: 6-1 WT: 225

BORN: Aug. 17, 1976

36

SHOOTS: Left Halifax, Nova Scotia

2008-09: Appeared in 76 games, posting 13 points (3g, 10a) and 176 penalty minutes ... Named the co-winner, along with Garnet Exelby, of the Thrashers 2009 Gilner-Reeves Community Service Award ... Set a career-high for games played, points and assists ... Also registered career highs in shots (71) and average ice time per game (7:32) and finished with his second-highest career total in penalty minutes (176) ... Ranked sixth in the NHL in penalty minutes ... Collected his first point of the season with an assist on 11/14 vs. CAR ... Scored his first goal of the year on 12/3 at OTT ... Scored goals in consecutive games from 12/3-12/6 ... Earned a season-high 26 penalty minutes on 1/8 at NJ ... Tied career highs for points/assists with two assists on 1/20 vs. MTL ... Appeared in his 400th NHL game on 3/3 vs. FLA ... Skated in a season-high 11:15 on 3/16 vs. WSH.

PROFESSIONAL CAREER: Recorded 55 points (19g,

36a) and 950 penalty minutes in 418 NHL games with Buffalo and Atlanta ... Earned 131 points (65g, 66a) and 1,374 penalty minutes in 319 career minor-league games in the American Hockey League, the International Hockey League and the ECHL ... 2007-08: Appeared in 74 games for the Thrashers, tying his career-best in points (9), goals (4) and assists (5) ... Called for a team-high 127 penalty minutes ... Recorded points in two-straight games from 12/18-12/20, posting one goal and one assist in that span ... Called for a career-high tying 29 penalty minutes on 1/18 at BUF ... Tallied assists in back-to-back games from 1/30-2/1 ... Earned three points (1g, 2a) in a fourgame span from 1/30-2/5 ... Took a career-high five shots on goal on 3/19 vs. CAR ... Skated in a season-high 12:42 of ice time on 4/5 vs. TB ... 2006-07: Played in 45 games for the Thrashers, tallying seven points (3g, 4a) and 49 penalty minutes ... Earned a career-high plus-2 rating ... Recorded his first goal of the season on 10/25 at CAR ... Skated in a career-high 14:04 of ice time on 12/23 vs. NJ Recorded a career-high tying two-game goal streak (2g) from 2/20-2/22 ... Registered the first multiple-point game of his career with two assists on 3/12 vs. WSH ... Recorded a plus-rating nine times, including a seasonhigh plus-2 on 3/12 vs. WSH ... Appeared in four post-season games and led the team with 24 penalty minutes during the playoffs ... 2005-06: Set a career high with four goals in 51 games with the Thrashers ... Finished third on the Thrashers with 87 penalty minutes ... Missed six games due to suspension from 10/22-11/4 ... Posted a career-best two-game point streak from 12/26-12/28 (1g, 1a) ... Earned three points (1g, 2a) over a three-game span from 12/26-12/30 ... Played in his 200th NHL game on 1/7 at PIT ... Scored two goals over a two-game span from 1/18-1/19 to tie his career-best for the longest goal streak and set a career-high for the longest goal streak ... 2004-05: Recorded 39 points (23g, 16a) in 48 ECHL games with Columbia ... Tied for the team lead with two goals, three assists and five points in five post-season games ... Set a professional career high and was tied for second on the team in goals (23) ... Ranked sixth on the team with a professional career-high 16 assists ... Ranked third on the Inferno with 124 penalty minutes ... 2003-04: Ranked third on the Sabres with 110 penalty minutes ...

Called for a season-high 16 penalty minutes on 2/16 vs. ATL ... Scored his only goal of the season on 2/18 vs. FLA ... 2002-03: Tallied one goal and five assists in 58 games with Buffalo ... Finished seventh in the NHL with a teambest and career-high 178 penalty minutes ... Set a career high with 29 penalty minutes on 10/10 at NYI ... Recorded assists in consecutive games from 3/17-3/19 ... 2001-02: Ranked second on Buffalo with 129 penalty minutes ... Tallied his first-career game-winning goal on 11/8 vs. ATL

2000-01: Finished third on the Sabres with 94 penalty minutes despite playing in just 35 games ... Made his NHL debut on 10/5 vs. CHI ... Scored his first-career NHL goal on 11/25 at MTL ... Registered his first-career NHL assist on 1/5 vs. TOR ... 1999-00: Recorded four points (2g, 2a) in 76 AHL games with Rochester ... Led the team and ranked 11th in the league with 276 penalty minutes ... Tallied three points (2g, 1a) and a team-leading 53 penalty minutes in 18 Calder Cup Playoff games ... 1998-99: Split season between Kentucky (AHL) and Florida (ECHL) ... Registered six points (3g, 3a) and 154 penalty minutes in 34 games with Kentucky and 22 points (9g, 13a) and 143 penalty minutes in 26 games with Florida ... Earned one assist and a team-high 34 penalty minutes in 10 playoff games with Kentucky ... Ranked third on Kentucky in penalty minutes (154) ... Finished third on Florida in penalty minutes despite playing in only 26 games ... 1997-98: Recorded 27 points (11g, 16a) in 53 games with the Charlotte Checkers (ECHL) ... Led the Checkers with 202 penalty minutes ... Tallied one goal in four playoff games ... Earned two assists in eight IHL games with Fort Wayne

... Earned two assists in eight in L. games with roth wayle ... 1996-97: Appeared in 23 AHL games with the Binghamton Rangers, tallying five points (2g, 3a) ... Appeared in three Calder Cup Playoff games with Binghamton ... Posted 25 points (14g, 11a) in 44 games with Charlotte (ECHL) ... Set a franchise-record and career-high with 325 penalty minutes with the Checkers ... Recorded one assist in three ECHL playoff games.

AMATEUR CAREER: Registered 72 points (28g, 44a) and 651 penalty minutes in 162 Ontario Hockey League games over three seasons with Oshawa and Sarnia ... 1995-96: Set OHL career-bests with 14 goals, 29 assists and 43 points with Sarnia ... Collected 243 penalty minutes to rank second on the team and fifth in the league ... 1994-95: Split the season between Oshawa and Sarnia, combining for a junior career-high 259 penalty minutes to rank second in the league ... 1993-94: Recorded seven points (4g, 3a) and 149 penalty minutes in 45 games with Oshawa during his rookie OHL season ... Appeared in five OHL playoff games, earning 16 penalty minutes.

PERSONAL: He and his wife, Ryan, have two daughters, Aidan and Reaves, and two sons, Sawyer and Ryder ... His favorite hockey memory is his first NHL game ... Enjoys fishing and hunting in his spare time ... Makes his off-season home in Atlanta.

CAREER TRANSACTIONS: Selected by the NY Rangers in the ninth round, 234th overall, of the 1994 NHL Entry Draft ... Signed by Buffalo as a free agent on Aug. 20, 1999 ... Signed by the Thrashers as a free agent on Aug. 8, 2005

CAREER VS NHL





CAREER HIGHLIGHTS

ST. LOUIS

TAMPA BAY

TORONTO

VANCOUVER

WASHINGTON

First NHL Game: 10/5/00 vs. CHI First NHL Goal: 11/25/00 at MTL (Garon) First NHL Assist: 1/5/01 vs. BUF

6 0 0 0

33 1 4 5

27

4 0 1 1

30

n 3 3

Most Goals, Game: 1 (19x), last - 3/17/09 at PIT Most Assists, Game: 2 (2x), last - 1/20/09 vs. MTL Most Points, Game: 2 (2x), last - 1/20/09 vs. MTL

Most Penalty Minutes, Game: 29 (2x), last - 1/18/08 at BUF

Most Shots, Game: 5, 3/19/08 vs. CAR

Most Time On Ice. Game: 14:04, 12/23/06 vs. NJ

Longest Point Scoring Streak: 2 games (7x), last - 12/3/08-12/6/08 (2g) Longest Goal Scoring Streak: 2 games (3x), last - 12/3/08-12/6/08 (2g)

Longest Assist Streak: 2 games (2x), last - 1/30/08-2/1/08 (2a)

Hat Tricks: None

Multiple-Point Games: 2 (2, 2-point) Penalty Shots, Career: None Shootout Attempts: None

CAREER STATISTICS

			REGULAR SEASON												PLAYOFFS					
Year	Team	League	GP	G	Α	PTS	PIM	+/-	PP	SH	GW	S	ATOI	GP	G	ΑI	PTS	PIM		
1993-94	Oshawa	OHL	45	4	3	7	149	-	-	-	-	-	-	5	0	0	0	16		
1994-95	Oshawa	OHL	27	7	5	12	125	-	-	-	-	-	-	-	-	-	-	-		
	Sarnia	OHL	24	3	7	10	134	-	-	-	-	-	-	4	0	1	1	10		
1995-96	Sarnia	OHL	66	14	29	43	243	-	-	-	-	-	-	9	0	3	3	29		
1996-97	Binghamton	AHL	23	2	3	5	67	-	-	-	-	-	-	3	0	0	0	4		
	Charlotte	ECHL	44	14	11	25	325	-	-	-	-	-	-	3	0	1	1	6		
1997-98	Charlotte	ECHL	53	11	16	27	202	-	-	-	-	-	-	4	1	0	1	0		
	Fort Wayne	IHL	8	0	2	2	42	-	-	-	-	-	-	-	-	-	-	-		
1998-99	Kentucky	AHL	34	3	3	6	154	-	-	-	-	-	-	10	0	1	1	36		
	Florida	ECHL	26	9	13	22	143	-	-	-	-	-	-	-	-	-	-	-		
	Houston	IHL	7	1	0	1	41	-	-	-	-	-	-	-	-	-	-	-		
1999-00	Rochester	AHL	76	2	2	4	276	-	-	-	-	-	-	18	2	1	3	53		
2000-01	Buffalo	NHL	35	1	2	3	94	-1	0	0	0	20	5:42	-		-	-	-		
2001-02	Buffalo	NHL	35	2	3	5	129	-1	0	0	1	21	6:08	-		-	-	-		
2002-03	Buffalo	NHL	58	1	5	6	178	1	0	0	0	33	6:35	-		-	-	-		
2003-04	Buffalo	NHL	44	1	2	3	110	-2	0	0	0	20	4:52	-		-	-	-		
2004-05	Columbia	ECHL	48	23	16	39	124	-	-	-	-	-	-	4	2	3	5	8		
2005-06	ATLANTA	NHL	51	4	5	9	87	-4	0	0	0	28	4:54		-	-	-	-		
2006-07	ATLANTA	NHL	45	3	4	7	49	2	0	0	0	42	6:16	4	0	0	0	24		
2007-08	ATLANTA	NHL	74	4	5	9	127	-10	0	0	0	64	7:26	-	-	-	-	-		
2008-09	ATLANTA	NHL	76	3	10	13	176	-3	0	0	0	71	7:32	-	•		-	-		
NHL Tota	19	36	55	950	-18	0	0	1	299	6:23	4	0	0	0	24					
Thrasher	s Totals (4 sea	sons)	246	14	24	38	439	-15	0	0	0	205	6:32	4	0	0	0	24		

15

SHOOTS: Right Anchorage, Alaska

2008-09: Appeared in 29 games for the Thrashers, recording nine points (4g, 5a) ... Tallied 29 points (15g, 14a) in 42 AHL games with the Chicago Wolves ... Set a new AHL career high for goals and plus/minus rating (plus-13) ... Earned a three-game point streak (1g, 2a) with Chicago from 10/18-10/25 ... Recorded his first multiple-point game of the season (1g, 1a) on 11/19 at Lake Erie ... Earned his first-career NHL recall on 11/21 ... Made his NHL debut on 11/28 vs. NSH ... Recorded his first-career NHL point with one assist on 12/3 at OTT ... Scored his first-career NHL goal two games later on 12/10 vs. NYR ... Registered a three-game point streak (1g, 2a) from 12/3-12/10 ... Reassigned to the Wolves on 1/30 ... Recorded a seasonhigh four-game point streak (5g, 2a) from 1/30-2/6, including a season-high four points (3g, 1a) and his first-career hat trick on 2/4 vs. Peoria ... Earned four assists during a three-game streak from 2/14-2/18 ... Recalled by the Thrashers on 3/19 and appeared in three games, recording two points (1g, 1a), before being reassigned on 3/25.

PROFESSIONAL CAREER: Recorded nine points (4g, 5a) in 29 NHL games with Atlanta ... Recorded 86 points (31g, 55) in 177 AHL games over two seasons with Chicago ... Tallied five points (1g, 4a) in 30 Calder Cup Playoff games with the Wolves ... 2007-08: Recorded 35 points (9g, 26a) and 78 penalty minutes in 72 games with the Chicago Wolves (AHL) ... Tied for third on the team with two shorthanded goals ... Earned his first point of the season with one assist on 10/19 vs. Rockford ... Posted two goals over a two-game span from 11/16-11/17 ... Scored goals in back-to-back games from 12/8-12/13 ... Recorded a season-high three points (3a) on 12/15 at lowa ... Recorded four points (2q, 2a) over a two-game stretch from 1/11-1/12 ... Recorded six points (3g, 3a) in seven games during the month of April ... Ended the regular season on a two-game point streak from 4/11-4/12, recording three points (2g, 1a) in those games ... Earned five points (1g, 4a) in 24 playoff games while helping the Wolves to a Calder Cup Championship ... Recorded a playoff-high two assists in Game Three of the Calder Cup Finals on 6/4 at Wilkes-Barre/Scranton ... 2006-07: Finished fourth among Chicago rookies with seven goals, 15 assists and 22 points ... Recorded three multiple-point games during the regular season ... Made his AHL debut on 10/7 at Peoria ... Earned his first AHL multiple-point game (2a) on 10/13 at Milwaukee ... Registered 10 points (4g, 6a) during his first 22 AHL games from 10/7-11/29 ... Recorded four points (2g, 2a) over a five-game span from 2/5-2/11 ... Missed the final eight regular-season games with a knee injury ... Appeared in six post-season contests ... Missed six post-season games with a knee injury from 4/20-5/4 ... Made his AHL playoff debut on 5/6 at lowa. AMATEUR CAREER: Recorded 110 points (53g, 57a) and

149 penalty minutes in 159 games over four seasons with

Colorado College (WCHA) ... Scored 29-of-his-53 goals

on the power play ... Appeared in 132 consecutive games with the Tigers from 3/6/03-3/25/06 ... Prior to his collegiate career, he played one season in the USHL and two seasons with the United States Development Program ... 2005-06: Posted his best offensive season at Colorado College, tallying 43 points (18g, 25a) in 42 games ... Was tied for 12th in the WCHA and ranked third on the Tigers in points (43) ... Ranked second on the team in goals (18) and was third in assists (25) ... Scored a career-best 12 power play goals to rank second on the team and tied for the team lead with two shorthanded tallies ... Recorded a career-best 12 multiple-point games ... Recorded a career-best five-game assist streak (5a) from 11/18-12/2 Posted a career-high nine-game point streak from 12/29-2/10, registering 17 points (9g, 8a) during that stretch ... Tied a career-high with a four-game goal streak (4g) from 1/20-2/4 ... 2004-05: Ranked third on the Tigers with 16 goals and 32 points in a career-best 43 games ... Tied for sixth on the team in assists (16) ... Ranked second on the team with 11 power play goals and was fourth with three game-winning goals ... Recorded a pair of career-high four-game goal streaks from 11/27-12/3 (4g) and 1/21-1/29 (4g) ... Helped the Tigers reach the Frozen Four Finals against Denver University, recording six points (2g, 4a) in seven post-season contests ... 2003-04: Tied for second on Colorado College with 15 goals ... Finished fourth on the team 27 points (15g, 12a) in 39 games ... Tallied six power play goals to rank second on the team ... 2002-03: Recorded eight points (4g, 4a) in 35 games as a freshman at Colorado College ... Scored goals in consecutive games from 11/29-11/30, including his first collegiate goal on 11/29 at Air Force ... 2001-02: Recorded 42 points (15g, 27a) in 61 games with Green Bay (USHL) ... Recorded 12 points (4g, 8a) and 21 penalty minutes in seven post-season games ... 2000-01: Registered 25 points (12g, 13a) in 60 games with the USA Under-18 Team ... 1999-00: Earned 23 points (13g, 10a) in 55 games with the USA Under-17 Team.

INTERNATIONAL CAREER: Appeared in six games for the United States at the IIHF World Under-18 Championships, recording seven points (5g, 7a) ... Tied for fifth in the tournament in scoring and ranked second on the team ... Helped the U.S. to a fourth-place finish.

PERSONAL: Teammates with Brett Sterling for four season from 2002-06 at Colorado College ... Lists winning the AHL's Calder Cup with Chicago as his favorite hockey memory ... Spends his off-season in Alaska and enjoys fishing, golfing and water-skiling in his spare time.

CAREER TRANSACTIONS: Selected by the NY Rangers in the seventh round, 226th overall, of the 2002 NHL Entry Draft ... Signed by the Thrashers as a free agent on Aug. 31, 2006.



CAREER HIGHLIGHTS

First NHL Game: 11/28/08 vs. NSH First NHL Goal: 12/10/08 vs. NYR

First NHL Assist: 12/3/08 at OTT

Most Goals, Game: 1 (4x), last - 3/24/09 at MTL Most Assists, Game: 1 (5x), last - 3/20/09 vs. DET

Most Points, Game: 1 (9x), last - 3/24/09 at MTL (1g) Most Penalty Minutes, Game: 15, 12/12/08 vs. BOS Most Shots. Game: 3 (4x), last - 1/8/09 at NJ

Most Time On Ice, Game: 15:39, 1/6/09 at PIT

Longest Point Scoring Streak: 3 games, 12/3/08-12/10/08 (1g, 2a)

Longest Goal Scoring Streak: None

Longest Assist Streak: 2 games, 12/3/08-12/6/08 (2a)

Hat Tricks: None

Multiple-Point Games: None Penalty Shots: None Shootout Attempts: None

	REGULAR SEASON									REGULAR SEASON PLAYOFFS								
Year	Team	League	GP	G	Α	PTS	PIM	+/-	PP	SH	GW	S	ATOI	GP	G	Α	PTS	PIM
1990-00	USNTDP	NAHL	55	13	10	23	69	-	-	-	-	-	-	3	1	0	1	4
2000-01	USNTDP	U-18	39	10	10	20	22	-	-	-	-	-	-	-	-	-	-	-
	USNTDP	USHL	21	2	3	5	18	-	-	-	-	-	-	-	-	-	-	-
2001-02	Green Bay	USHL	61	15	27	42	94	-	-	-	-	-	-	7	4	8	12	21
2002-03	Colorado Coll.	WCHA	35	4	4	8	40	-	-	-	-	-	-	-	-	-	-	-
2003-04	Colorado Coll.	WCHA	39	15	12	27	20	-	-	-	-	-	-	-	-	-	-	-
2004-05	Colorado Coll.	WCHA	43	16	16	32	44	-	-	-	-	-	-	-	-	-	-	-
2005-06	Colorado Coll.	WCHA	42	18	25	43	45	-	-	-	-	-	-	-	-	-	-	-
2006-07	Chicago	AHL	63	7	15	22	25	-	-	-	-	-	-	6	0	0	0	0
2007-08	Chicago	AHL	72	9	26	35	78	-	-	-	-	-	-	24	1	4	5	20
2008-09	ATLANTA	NHL	29	4	5	9	28	-2	0	1	1	33	12:13	-	-		-	-
	Chicago	AHL	42	15	14	29	62	-	-	-	-	-	-	-	-	-	-	-
NHL/Thra	shers Totals (1	season)	29	4	5	9	28	-2	0	1	1	33	12:13	-		-	-	



TOBIAS ENSTROM

HT: 5-10 WT: 180 BORN: Nov. 5, 1984 SHOOTS: Left Nordingra, Sweden

2008-09: Recorded 32 points (5g, 27a) in 82 games for the Thrashers ... Led the team with a career-high plus-14 rating and 23:31 of average ice time per game ... Ranked second among team defensemen in points and assists ... Recorded one assist in the Thrashers season-opening game on 10/10 vs. WSH ... Tied his career-high with three points (1g, 2a) on 11/6 vs. NYI ... Earned five points (1g, 4a) during a three-game point streak from 11/2-11/7 ... Established a season-high plus-3 rating on 12/6 at NYI ... Matched his season-high with a plus-3 rating on 1/8 at NJ ... Took a career-high five shots on 2/11 vs. ČHI ... Scored the first shorthanded goal of his career and added a shorthanded assist on 2/24 vs. COL ... Recorded a three-game point streak from 3/12-3/16, earning five points (1g, 4a) during that stretch ... Tied a season-high with two assists on 3/21 at TB ... Tied his career-high with three points (1g, 2a) on 3/28 vs. OTT ... Tallied an assist in three straight games from 4/7-4/11 ... Finished the season with 20 points (4g, 16a) in his final 22 games.

PROFESSIONAL CAREER: Has appeared in 164 consecutive games for the Thrashers, not having missed a game since joining the team prior to the 2007-08 season, recording 70 points (10g, 60a) ... 2007-08: One of three Thrashers (Holik and Kozlov) to appear in all 82 games, recording 38 points (5g, 33a) ... Set a new franchise record for the most assists by a defenseman and tied the team record for most points by a defenseman ... Led the Thrashers and all NHL rookies, and established a new franchise rookie record with 24:28 of ice time per game ... Ranked first in the NHL in power play ice time per game with 5:44 ... Tied for third on the team in assists and ranked fifth in points ... Led all NHL rookie defensemen in points and assists ... Ranked second among Eastern Conference rookies in assists and ranked third among Eastern Conference rookies in points ... Tied for the league lead among rookies with 22 power play assists and tied for fourth among first-year players with four power play goals ... Led the Thrashers in power play assists and was second with 26 power play points ... Earned his firstcareer point (1a) on 10/6 at TB ... Scored his first-career NHL goal on 10/23 at TOR ... Posted a season-high fourgame point/assist streak from 11/13-11/21 with six assists in those games ... Earned four multiple-point games. including a season-high three assist outing on 11/21 at WSH ... Recorded three points (1g, 2a) over a three-game stretch from 11/29-12/2 ... Tallied three points (3a) over a two-game span from 1/12-1/15 ... Appeared in the 2008 NHL YoungStars Event on 1/26 ... Recorded an assist in three-consecutive games from 2/7-2/13 ... Skated in a career-high 33:39 of ice time on 3/7 vs. MIN.

EUROPEAN CAREER: Played eight seasons with the MoDo organization, beginning with the club's Under-18 team in 1999-00 ... Tallied 64 points (17g, 47a) and 146 penalty minutes in 226 games over five seasons in the Swedish Elite League ... 2006-07: Tied for eighth among Swedish Elite League defensemen, led his team's defensemen and was tied for fourth overall on his team with 28 points (7g, 21a) in a career-best 55 games with

MoDo ... Led MoDo to the Swedish Elite League title with 12 points (1g, 11a) in 20 post-season contests ... Set career-highs in goals (7), assists (21) and points (28) ... Tied for sixth among league defensemen and led team defensemen in assists ... Led MoDo defensemen in goals

.. Tied for third on MoDo with five power play goals ... Ranked eighth on his team with a career-high 52 penalty minutes ... Ranked second among team defensemen with a plus-4 rating ... 2005-06: Ranked third among MoDo defensemen with four goals and 11 points in 47 games ... Fourth among team defensemen with seven assists ... Tied for second on the team with 48 penalty minutes and was third with a plus-13 rating ... 2004-05: Registered 14 points (4g, 10a) in 49 games for MoDo ... Held scoreless in two post-season contests ... Led team defensemen in assists and was tied for the lead in points ... Ranked second among MoDo defensemen in goals ... Set careerhighs in goals, assists and points ... Ranked second on his team with a plus-12 rating ... Tied for second on the team in games played ... 2003-04: Registered five points (1g, 4a) and six penalty minutes in 33 games with MoDo . Ranked sixth among team defensemen in points ... 2002-03: Recorded six points (1g, 5a) in 42 games with MoDo during his first Swedish Elite League season ... Tallied one assist in six playoff games for MoDo ... Named the Swedish Elite League Rookie of the Year ... 2001-02: Recorded eight points (1g, 7a) and 10 penalty minutes in 21 games for MoDo's junior team ... 2000-01: Split the season between MoDo's junior team and its Under-18 team ... Scoreless in one game for the junior club and recorded 13 points (7g, 6a) in 16 games with the Under-18 team ... 1999-00: Scoreless in three games for MoDo's Under-18 team.

INTERNATIONAL CAREER: Has represented Sweden in international competition five times ... Appeared in two games with Sweden during the 2009 IIHF World Championships before suffering an injury ... Helped Sweden to a fourth-place finish with a 6-3-0 record at the 2007 World Championships in Moscow ... Recorded two assists in nine games ... Member of the Swedish team at the 2004 World Junior Championships in Finland and tallied two assists in six games ... Ranked second among team defensemen in assists (2) and third in points (2) ... Played for Sweden at the 2003 World Junior Championships in Halifax and Sydney, Nova Scotia, tallying two points (1g, 1a) and a plus-1 rating in six games ... Ranked second among Swedish defensemen in scoring ... Member of the Swedish team at the 2002 Under-18 World Championships in Slovakia and posted three points (2g, 1a) in eight contests ... Ranked second among Sweden's defensemen in scoring.

PERSONAL: Enjoys playing tennis in his spare time ... His favorite hockey memory is winning the Swedish Elite League title with MoDo in 2006-07 ... Enjoys listening to rap and hip-hop.

CAREER TRANSACTIONS: Selected by the Thrashers in the eighth round, 239th overall, of the 2003 NHL Entry Draft.



CAREER HIGHLIGHTS

First NHL Game: 10/5/07 vs. WSH First NHL Goal: 10/23/07 at TOR (Toskala)

First NHL Assist: 10/6/07 at TB

Most Goals, Game: 1 (10x), last - 3/28/09 vs. OTT

Most Assists, Game: 3, 11/21/07 at WSH

Most Points, Game: 3 (3x), last - 3/28/09 at OTT (1g, 2a)

Most Penalty Minutes, Game: 4 (3x), last - 4/3/09 at FLA

Most Shots, Game: 5, 2/11/09 vs. CHI

Most Time On Ice, Game: 33:39, 3/7/08 vs. MIN

Longest Point Scoring Streak: 4 games, 11/13/07-11/21/07 (4a)

Longest Goal Scoring Streak: None

Longest Assist Streak: 4 games, 11/13/07-11/21/07 (4a)

Hat Tricks, Career: None

Multiple-Point Games: 11 (3, 3-point; 8, 2-point)

Penalty Shots, Career: None Shootout Attempts: 0-1

						F	REGU	LAR	SEAS	SON					PL	AYOF	FS	
Year	Team	League	GP	G	Α	PTS	PIM	+/-	PP	SH	GW	S	ATOI	GP	G	Α	PTS	PIM
1999-00	MoDo	Sweden U-18	3	0	0	0	0	-	-	-	-	-	-	-	-	-	-	-
2000-01	MoDo	Sweden U-18	16	7	6	13	18	-	-	-	-	-	-	-	-	-	-	-
	MoDo	Sweden Jr.	1	0	0	0	0	-	-	-	-	-	-	-	-	-	-	-
2001-02	MoDo	Sweden Jr.	21	1	7	8	10	-	-	-	-	-	-	2	1	1	2	2
2002-03	MoDo	Sweden Jr.	7	4	6	10	31	-	-	-	-	-	-	-	-	-	-	-
	MoDo	Sweden	42	1	5	6	16	-	-	-	-	-	-	6	0	1	1	4
2003-04	MoDo	Sweden	33	1	4	5	6	-	-	-	-	-	-	6	1	1	2	2
2004-05	MoDo	Sweden	49	4	10	14	24	-	-	-	-	-	-	2	0	0	0	0
2005-06	MoDo	Sweden	47	4	7	11	48	-	-	-	-	-	-	4	0	1	1	25
2006-07	MoDo	Sweden	55	7	21	28	52	-	-	-	-	-	-	20	1	11	12	37
2007-08	ATLANTA	NHL	82	5	33	38	42	-5	4	0	0	105	24:28	-	-			
2008-09	ATLANTA	NHL	82	5	27	32	52	14	2	1	1	86	23:31	-	-			
NHL/Thra	ashers Total	s (2 seasons)	164	10	60	70	94	9	6	1	1	191	24:00	-	-			

SHOOTS: Left Bolton, Connecticut

2008-09 SEASON: Earned a career-high 39 points (6g, 33a) in 81 games during his first season with the Thrashers ... Led team defensemen in points and assists, and ranked second in goals ... Recorded two points (1g, 1a) and led the team with 23:53 of ice time in his Atlanta debut on 10/10 vs. WSH ... Earned points in his first three games with the Thrashers from 10/10-10/14, collecting four points (1g, 3a) in those games ... Posted a four-game point/assist streak from 11/7-11/16, recording five points (1g, 4a) ... Scored a career-high two goals and careerhigh tying three points, including his 100th career point, on 12/2 at MTL ... Tied a season-high and career-high with two assists on 1/16 vs. TOR ... Appeared in his 300th career game on 2/10 at TB ... Matched his career-high, for the second time this season, with two assists on 2/15 at ANA ... Posted five assists during a season-high tying four-game point/assist streak from 2/11-2/19 ... Set a new career-best with his 26th assist on 2/28 vs. CAR.

PROFESSIONAL CAREER: Recorded 124 points (26g, 98a) in 326 NHL games with Montreal, Columbus and Atlanta ... Tallied 116 points (29g, 87a), a plus-12 rating and 151 penalty minutes in 244 AHL games with Quebec and Hamilton ... **2007-08**: Recorded 32 points (8g, 24a) in 78 games with the Columbus Blue Jackets ... Led team defensemen in goals, assists, points and power play goals (8) ... Tied for sixth among NHL defensemen in power play goals ... Ranked fourth on Columbus in assists and points ... Was second on the team in power play goals and average time on ice (22:23) ... Set career-highs in power play goals and shots on goal (161) ... Played in 20-or-more minutes in 65-of-78 games, including 31 of the final 32 contests ... Scored goals in back-to-back games for the first time in his career on 10/5 and 10/6 ... Recorded assists in three-consecutive games from 10/21-10/25 ... Tied his career-high with two assists on 11/18 vs. DET ... Tallied the 50th assist of his NHL career on 11/21 vs. FLA ... Posted a season-high six-game point streak (1g, 6a) from 11/16-11/26 ... Appeared in his 200th NHL game on 12/21 vs. LA ... Earned a four-game point streak from 12/26-12/31, recording five assists during that stretch ... Tied a career-high with two assists on 12/27 at NSH ... Played in a season-high 27:46 on 4/3 at DET ... 2006-07: Set single-season highs in goals (9), assists (25) and points (34) in 80 games with the Blue Jackets ... Led team defensemen in points, was second on the team in power play goals (7) and ranked third in time on ice (22:53) ... His 34 points ranked as the second-highest total by a defensemen in Columbus history ... Earned his first multiple-point game of the season (2a) on 11/3 vs. CGY ... Collected a career-high three points (1g, 2a) on 12/10 vs. OTT ... Missed two games with an upper-body injury from 1/18-1/19 ... Earned his seventh-career multiple-point game (1g, 1a) on 2/11 vs. CHI ... Tallied a goal and an assist for his eighth multiple-point game on 2/25 vs. NSH ... 2005-06: Appeared in 22 games with Montreal's AHL affiliate, the Hamilton Bulldogs ... Collected 17 points (3g, 14a) with Hamilton ... Earned his 100th career AHL point (1a) in his first game of the season on 10/14 ... Registered four assists on 10/28 at Syracuse ... Claimed off waivers from Montreal on 11/29 ... Posted 17 points (2g, 15a) and a plus-13 rating in 55 games with Columbus ... Earned his first point with Columbus on 12/1 at STL ... Had his first-career multiple-point game (2a) on 12/26 vs. CHI ... Scored his first goal as a Blue Jacket on 1/27 vs. MIN ... Recorded two assists on 2/8 vs. LA and 3/25 at DET ... 2004-05: Saw action in 68 games with Hamilton (AHL), recording 23 points (9g, 14a) and 51 penalty minutes ... Appeared in his 200th career AHL game on 2/26 vs. Manitoba ... Moved into first all-time among Bulldog defensemen in power play goals (8) on 3/11 vs. Chicago ... Scored two goals on 4/13 vs. Syracuse ... Tallied two points (1g, 1a) in four Calder Cup Playoff games ... 2003-04: Appeared in 11 games with Montreal, earning two points (1g, 1a) and four penalty minutes ... Scored his firstcareer NHL goal on 10/9 vs. OTT (Lalime) ... Earned 31 points (7g, 24a) in 54 games with Hamilton (AHL) ... Ranked second among Bulldog defensemen and third overall with a plus-15 rating ... Posted five assists in 10 post-season contests with the Bulldogs 2002-03: Registered two penalty minutes in 21 games with Montreal ... Made his NHL debut on 10/11 vs. NYR ... Finished the season with Hamilton (AHL), recording 13 points (2g, 11a) in 33 games ... Earned 11 points (1g, 10a) in 23 post-season contests with the Bulldogs ... **2001-02**: Posted 31 points (7g, 24a) in 63 games with Quebec (AHL) ... Played for PlanetUSA at the AHL All-Star Classic and recorded three assists during the game ... Selected to the AHL All-Rookie Team ... 2000-01: Made his professional debut, playing in four games with Quebec (AHL), scoring a goal.

AMATEUR CAREER: Tallied 47 points (13g, 34a) in 63 career games with UMass-Lowell (Hockey East) ... Earned 45 points (11g, 34a) in 114 games for the United States National Team Development Program ... 2000-01: Tallied 36 points (10g, 26a) in 33 games with UMass-Lowell ... Led all Hockey East defensemen and was top five in the NCAA in scoring ... Named an NCAA Second Team All-American and Hockey East First All-Star ... 1999-00: Collected 11 points (3g, 8a) in 30 games as a freshman at UMass-Lowell ... Was selected to the Hockey East All-Rookie Team ... 1998-99: Registered 17 points (5g, 12a) in 48 games with the USNTDP ... 1997-98: Tallied 21 points (6g, 15a) in 66 games with the USNTDP.

INTERNATIONAL CAREER: Has represented the United States at four international tournaments, the 2009 World Championships, the 2001 and 2000 World Junior Championships and the 1999 Under-18 World Junior Championships.

PERSONAL: He and his wife, Hayley, live in Connecticut during the off-season ... Was a fan of the Hartford Whalers and Ron Francis growing up ... Lists his first NHL game as his favorite hockey memory ... Enjoys fishing and golfing in his free time.

CAREER TRANSACTIONS: Selected by Montreal in the first round, 13th overall, of the 2000 NHL Entry Draft ... Claimed by Columbus off waivers from Montreal on Nov. 29, 2005 ... Signed by the Thrashers as a free agent on July 2, 2008.



CAREER HIGHLIGHTS

First NHL Game: 10/11/02 at NYR
First NHL Goal: 10/9/03 at OTT (Lalime)
First NHL Assist: 11/11/03 vs. CBJ
Most Goals, Game: 2, 12/2/08 at MTL

Most Assists, Game: 2 (10x), last – 2/15/09 at ANA Most Points, Game: 3 (2x), last – 12/2/08 at MTL (2g, 1a) Most Penalty Minutes, Game: 17, 4/7/07 vs. ANA

Most Shots, Game: 6 (3x), last – 1/2/09 vs. VAN

Most Time On Ice, Game: 30:11, 12/10/06 vs. OTT

Longest Point Scoring Streak: 6 games, 11/16/07-11/26/07 (1g, 6a) Longest Goal Scoring Streak: 2 games, 10/5/07-10/6/07 (2g) Longest Assist Streak: 5 games, 11/16/07-11/24/07 (6a)

Hat Tricks, Career: None

Multiple-Point Games: 20 (2, 3-point; 18, 2-point)

Penalty Shots, Career: None Shootout Attempts: 0-1

						F	REGU	LAR	SEAS	SON					PL	AYOF	FS	
Year	Team	League	GP	G	Α	PTS	PIM	+/-	PP	SH	GW	S	ATOI	GP	G	Α	PTS	PIM
1997-98	USNTDP	U-17	18	2	7	9	28	-	-	-	-	-	-	-	-	-	-	-
	USNTDP	USHL	3	0	0	0	0	-	-	-	-	-	-	-	-	-	-	-
	USNTDP	NAHL	40	4	7	11	16	-	-	-	-	-	-	5	0	1	1	0
1998-99	USNTDP	USHL	48	5	12	17	45	-	-	-	-	-	-	-	-	-	-	-
1999-00	UMass-Lowell	H-East	30	3	8	11	20	-	-	-	-	-	-	-	-	-	-	-
2000-01	UMass-Lowell	H-East	33	10	26	36	51	-	-	-	-	-	-	-	-	-	-	-
	Quebec	AHL	4	1	0	1	0	-	-	-	-	-	-	1	0	0	0	0
2001-02	Quebec	AHL	63	7	24	31	26	-	-	-	-	-	-	3	0	0	0	0
2002-03	Montreal	NHL	21	0	0	0	2	-1	0	0	0	12	12:25	-	-	-	-	-
	Hamilton	AHL	33	2	11	13	26	-	-	-	-	-	-	23	1	10	11	20
2003-04	Montreal	NHL	11	1	1	2	4	3	0	0	0	11	13:15	-	-	-	-	-
	Hamilton	AHL	54	7	24	31	35	-	-	-	-	-	-	10	0	5	5	6
2004-05	Hamilton	AHL	68	9	14	23	45	-	-	-	-	-	-	4	1	1	2	0
2005-06	Hamilton	AHL	22	3	14	17	19	-	-	-	-	-	-	-	-	-	-	-
	Columbus	NHL	55	2	15	17	43	13	1	0	0	81	17:47	-	-	-	-	-
2006-07	Columbus	NHL	80	9	25	34	69	-19	7	0	0	136	22:53	-	-	-	-	-
2007-08	Columbus	NHL	78	8	24	32	25	-7	8	0	0	161	22:23	-	-	-	-	-
2008-09	ATLANTA	NHL	81	6	33	39	32	-16	4	0	0	148	22:22	-	-	-	-	-
NHL Tota	ls (6 seasons)		326	26	98	124	175	-27	20	0	0	549	20:49	-		-		-
Thrasher	s Totals (1 seas	on)	81	6	33	39	32	-16	4	0	0	148	22:22	-		-		



CATCHES: Left Leksand, Sweden

2008-09 SEASON: Earned a 13-12-3 record with a 3.49 GAA and a .886 save percentage in 33 appearances ... Was the Thrashers nominee for the NHL's King Clancy Trophy ... Made his first start of the season on 10/25 at BOS ... Earned his first win on 11/7 at BUF ... Strung together a three-game win streak from 11/7-11/14, posting a 2.65 GAA and a .918 save percentage in that span ... Made a career-high tying 43 saves on a career-most 47 shots faced on 12/30 at TOR ... Posted his 100th career victory on 3/28 vs. OTT ... Won five straight games from 3/21-4/3, tying a franchise record, while registering a 2.45 GAA and a .911 save percentage in those games.

PROFESSIONAL CAREER: Has earned an 102-98-23 record with 11 shutouts, a 2.99 GAA and a .897 save percentage in 246 career NHL games with Pittsburgh, Vancouver, Dallas and Atlanta ... Posted a 10-12 record with two shutouts, a 2.33 GAA and a .914 save percentage in 22 Stanley Cup Playoff games with Pittsburgh, Vancouver and Atlanta ... 2007-08: Played in 36 games during his second season in Atlanta, posting a 14-15-3 record with one shutout, a 3.46 GAA and a .892 save percentage ... Became only the second two-time winner of the Players' Player Award, as the Thrasher who best exemplifies what being a "team player" is all about ... Made his season debut on 10/6 at TB ... Earned his first win of the season on 10/18 vs. NYR ... Recorded a season-high four straight wins from 11/13-11/21, posting one shutout, a 1.49 GAA and a .942 save percentage in that span ... 2006-07: Appeared in 21 games during his first season in Atlanta, posting a 9-4-2 record with a 2.89 GAA and a .898 save percentage ... Recorded 24 saves to earn his first victory as a Thrasher on 11/3 at WSH ... Set a season-high with three-straight wins from 11/3-11/6 ... Tied a season-high with a three-game win streak from 3/16-4/6 ... Posted a 0-2 record with a team-best 2.56 GAA and a .928 save percentage in two Stanley Cup Playoff contests ... Set his post-season career-high with 37 saves in Game Two of the Eastern Conference Quarterfinals on 4/14 vs. NYR ... 2005-06: Earned a 12-4-1 record with a 2.67 GAA in 19 games with Dallas ... Became the first goaltender in Dallas Stars history, and the first in the NHL since Patrick Roy on 12/29/00, to record two assists in one game on 12/26 at STL ... Tied his career-high with a six-game win streak from 12/2-1/9, posting a 1.64 GAA in that span ... 2004-05: Recorded a 2.12 GAA in 21 games with Leksand IF of the Swedish Second Division ... 2003-04: Earned an 8-6-2 record with a career-best 2.51 GAA and three shutouts in 21 games with Vancouver ... Played two games with Manitoba (AHL), posting a 0-2-0 record and a 4.32 GAA ... Earned a 1-1 record with a 2.45 GAA in two post-season games with the Canucks ... 2002-03: Posted a 14-22-4 record with one shutout and a 3.14 GAA in 41 games during his second season with the Penguins ... Led Penguins goaltenders in games played and wins ... Posted an eight-game unbeaten streak (6-0-2) from 10/14-11/2 ... Made a career-high 43 saves on 11/29 at BUF ... Appeared in his 100th NHL game on 1/4 at NYI ... 200102: Set career-highs with 25 wins and a team-record 66 games played during his first full season with the Penguins

... Posted a career-high six shutouts, which was tied for second on the Penguins all-time single-season list ... Ranked fifth in the NHL in shots against (1,851), was tied for seventh in shutouts, ninth in minutes (3,877) and was tied for 11th in games played ... 2000-01: Earned a 9-9 record with a 2.30 GAA in 18 post-season games to lead the Penguins to the Eastern Conference Finals ... Tied for third among NHL goalies in wins, tied for fourth in shutouts (2), fifth in save percentage (.911) and seventh in GAA during the post-season ... Went 7-1-1 with a 2.64 GAA and a .905 save percentage in his first nine NHL games with Pittsburgh ... Recorded 41 saves in his NHL debut on 3/16 at FLA ... Posted a 23-13-7 record with a 2.56 GAA in 46 games with Manitoba (IHL) prior to being traded to Pittsburgh ... 1999-00: Registered an 18-9-5 record with three shutouts and a 2.68 GAA in 33 games with Kentucky (AHL) ... Finished seventh in the AHL in GAA and was tied for sixth in shutouts ... Went 3-2 with a 1.93 GAA in five post-season games with Kentucky ... 1997-98: Played for three teams during his first North American season; Baton Rouge (ECHL), Detroit (IHL) and Manitoba (IHL) ... Combined for 30 IHL games and ranked eighth in the leaue with a 2.61 GAA ... Went 8-4-1 with a 2.58 GAA in 14 games with Manitoba and 7-2-2 with a 2.64 GAA in 16 games with Detroit.

EUROPEAN CAREER: Spent five seasons with Leksands IF from 1992-97, posting a 2.79 GAA in 116 games ... 1998-99: Played in 48 games with Leksand, recording a 2.86 GAA ... Led the league in minutes (2,940) and was tied for first in games played ... Ranked 10th in the league in GAA ... 1996-97: Ranked second in the Swedish Elite League with a 2.52 GAA in 38 games with Leksands.

INTERNATIONAL CAREER: Played one game for Sweden at the 2002 Winter Olympics, earning a victory against Germany ... Helped Sweden capture the Bronze Medal at the 1999 World Championships in Norway.

PERSONAL: He and his wife, Pernilla, have three daughters, Molly, Wilma and Bia ... Spends his off-seasons in Leksand, Sweden ... Is involved with Garth Brooks' Teammates for Kids community program ... Lists his favorite hockey memory as his first NHL game.

CAREER TRANSACTIONS: Selected by Philadelphia in the ninth round, 218th overall, of the 1994 NHL Entry Draft ... Acquired by San Jose from Philadelphia for a seventhround selection (Pavel Kasparik) in the 1999 NHL Entry Draft on Aug. 6, 1998 ... Acquired by Pittsburgh from San Jose with Bobby Dollas for Jeff Norton on March 12, 2001 ... Acquired by Vancouver from Pittsburgh for a second-round selection (Alex Goligoski) in the 2004 NHL Entry Draft on Aug. 25, 2003 ... Signed by Dallas as a free agent on Aug. 5, 2005 ... Signed by the Thrashers as a free agent on July 1, 2006.

CAREER VS NHL TEAM GP W-L-OT GAA ANAHEIM 3 1-2-0 2.21 ATLANTA 8 6-1-0 2.40 BOSTON 3-6-2 3.06 11 10-2-1 **BUFFALO** 14 2.51 CALGARY 2 2-0-0 2.00 CAROLINA 19 8-5-2 3.11 CHICAGO 6 4-1-0 2.34 COLORADO 5 0-4-0 5.00 COLUMBUS 7 3-3-0 3.44 DALLAS 3 1-1-0 1.98 **DETROIT** 2 1-1-0 3.06 **EDMONTON** 6 5-1-0 2.13 **FLORIDA** 11 4-5-0 2.95 LOS ANGELES 8 1-6-0 4.09 MINNESOTA 8 3-1-3 2.00 MONTREAL 8 1-6-1 2.69 4 NASHVILLE 1-1-2 2.67 **NEW JERSEY** 11 3-6-1 2.79 N.Y. ISLANDERS 11 5-5-1 2.95 N.Y. RANGERS 13 8-3-2 2.02 4-6-0 OTTAWA 12 3.72 PHILADELPHIA 11 1-7-1 3.63 **PHOENIX** q 3-5-0 3.54 PITTSBURGH 3 1-1-0 3.58 SAN JOSE 3 0-2-0 5.71 4-2-0 ST. LOUIS 6 1.98 TAMPA BAY 15 6-5-2 3.27 **TORONTO** 14 7-5-1 3.23 VANCOUVER 2 0-2-0 4.50 WASHINGTON 11 6-3-2 2.87



CAREER HIGHLIGHTS

First NHL Game: 3/16/01 at FLA First NHL Victory: 3/16/01 at FLA

Most Saves, Game: 43 (2x), last – 12/30/08 at TOR

Most Shots Faced, Game: 47, 12/30/08 at TOR

30-or-More Shots Faced, Game: 105, last – 4/9/09 vs. FLA (31) **40-or-More Shots Faced, Game:** 11, last – 2/16/09 at LA (45)

Longest Winning Streak: 6 games (2x), last – 12/2/05-1/9/06

Longest Unbeaten Streak, Career: 8 games, 10/14/02-11/2/02 (6-0-2)

Shutouts, Career: 11, last - 11/16/07 at CAR

Overtime Record: 18-15-29 Shootout Record: 12-3

Shootout: 50 saves-61 shots, .820

Penalty Shots Record: 5 shots - 5 saves, last - 3/17/09 at PIT

(Malkin) - no goal

					REG	ULAI	R SEAS	ON					PL	AYOFF	s		
Year	Team	League	GP	W	L	OT	MINS	GA	SO	GAA	GP	W	L	MINS	GA	SO	GAA
1992-93	Leksands	Sweden	10	-	-	-	600	24	-	2.40	-	-	-	-	-	-	
1993-94	Leksands	Sweden	17	-	-	-	1020	48	-	2.82	-	-	-	-	-	-	-
1994-95	Leksands	Sweden	17	-	-	-	986	58	-	3.53	-	-	-	-	-	-	-
1995-96	Leksands	Sweden	34	-	-	-	2013	95	-	2.83	4	-	-	240	13	-	3.25
1996-97	Leksands	Sweden	38	-	-	-	2260	95	3	2.52	8	-	-	581	18	1	1.86
1997-98	Baton Rouge	ECHL	2	1	1	0	100	7	0	4.20	-	-	-	-	-	-	-
	Detroit	IHL	16	7	2	2	726	32	1	2.64	-	-	-	-	-	-	-
	Manitoba	IHL	14	8	4	1	745	32	1	2.58	2	0	2	105	6	0	3.20
1998-99	Leksands	Sweden	48	-	-	-	2940	140	0	2.86	4	-	-	255	15	0	3.53
1999-00	Kentucky	AHL	33	18	9	5	1973	88	3	2.68	5	3	2	311	10	1	1.93
2000-01	Manitoba	IHL	46	23	13	7	2697	115	1	2.56	-	-	-	-	-	-	-
	Pittsburgh	NHL	9	7	1	1	545	24	0	2.64	18	9	9	1123	43	2	2.30
2001-02	Pittsburgh	NHL	66	25	34	7	3877	178	6	2.75	-	-	-	-	-	-	-
	Sweden	Olympics	1	1	0	0	60	1	0	1.00	-	-	-	-	-	-	-
2002-03	Pittsburgh	NHL	41	14	22	4	2410	126	1	3.14	-	-	-	-	-	-	
2003-04	Vancouver	NHL	21	8	6	2	1098	46	3	2.51	2	1	1	98	4	0	2.45
	Manitoba	AHL	2	0	2	0	125	9	0	4.32	-	-	-	-	-	-	-
2004-05	Leksands	Sweden-2	21	-	-	-	1274	45	1	2.12	-	-	-	-	-	-	-
2005-06	Dallas	NHL	19	12	4	1	1078	48	0	2.67	-	-	-	-	-	-	-
2006-07	ATLANTA	NHL	21	9	4	2	1057	51	0	2.89	2	0	2	117	5	0	2.56
2007-08	ATLANTA	NHL	36	14	15	3	1927	111	1	3.46	-	-	-	-	-	-	-
2008-09	ATLANTA	NHL	33	13	12	3	1717	100	0	3.49	-	-	-	-	-	-	-
NHL Tota	ls (8 seasons)		246	102	98	23	13709	684	11	2.99	22	10	12	1338	52	2	2.33
Thrasher	s Totals (3 sea	sons)	90	36	31	8	4701	262	1	3.24	2	0	2	117	5	0	2.56

ILYA KOVALCHUK

HT: 6-2 WT: 230 BORN: April 15, 1983 SHOOTS: Right Tver. Russia

2008-09 SEASON: Posted a team-high 91 points (43g, 48a) in 79 games ... Honored as the Thrashers Most Valuable Player and Three Stars of the Year Award winner ... Led the team and ranked fourth in the league in goals and was sixth in the league in points ... Finished 17th in the NHL with a team-high tying 12 power play goals ... Set a new career-high in assists and posted the second-best totals of his career in points and third-best total in goals ... Led the Thrashers with 27 multiple-point games and 11 multiple-assist efforts and tied for first with five multiplegoal games ... Recorded eight three-or-more point games ... Tallied eight points (3g, 5a) during a four-game point/assist streak from 11/2-11/9 ... Earned seven points (3g, 4a) during a three-game point/goal streak from 12/6-12/12 ... Collected his 500th and 501st career points in his 500th career game on 12/23 at NYI ... Recorded 48 points (27g, 21a) in the final 36 games of the season after being named team captain on 1/11 ... Represented the Eastern Conference, for the third time in his career, at the 2009 NHL All-Star Weekend in Montreal on 1/24-1/25 ... Scored the 100th power play goal of his career on 2/11 vs. CHI ... Recorded his first hat trick of the season, 11th of his career, and added one assist for his first four-point game of the year on 2/15 at ANA ... Named the NHL's Third Star of the Week for the period ending 2/15 ... Earned 13 points (9g, 4a) during a six-game point/goal streak from 2/8-2/19 Tied a career-high with five points (2g, 3a) on 2/28 vs. CAR ... Named the NHL's Third Star of the Week for the period ending 3/1 ... Honored as the league's First Star of the Month for February ... Tallied 15 points (6g, 9a) during his season-high seven-game point streak from 2/24-3/10 ... Registered points in six straight games 3/20-4/1, posting 11 points (5g, 6a).

PROFESSIONAL CAREER: Enters 2009-10 as the Thrashers all-time leader in games played (545), points (557), goals (297), assists (260), game-winning goals (37), power play goals (105), power play points (224) and shots (1,999) ... Ranks second all-time in power play assists (119) ... Has scored the most goals (297) and most power play goals (105) of any NHL player since joining the league in 2001-02 ... Is the only NHL player to record at least 40 goals in each of the last five seasons ... 2007-08: Led the Thrashers with 87 points, 52 goals and 35 assists in 79 games ... Tied a franchise and career best, and ranked second overall in the NHL in goals ... Finished the season 10th in the league in points ... Scored 24 of his 52 goals in the third period, which ranked second in the NHL ... Established a new Thrashers record with 34 even-strength goals and 55 even-strength points ... Paced the team with 16 power play tallies and 30 power play points ... Ranked first on the team with 24 multiple-point outings, including a season-high four points on 11/3 at TB, 11/21 at WSH, 1/2 at CAR and 3/13 vs. CGY ... Tied for the team lead with four game-winning goals and ranked first with 280 shots on goal ... Recorded two shootout game-deciding goals on 10/27 at CHI and 10/30 at MTL ... Appeared in his 400th career game on 11/1 at OTT ... Recorded three hat tricks, including back-to-back three-goal games on 11/1 at OTT and 11/3 at TB ... Honored as the NHL's First Star of the Week after posting seven points (6g, 1a) in three games from 10/29-11/4 ... Logged at least 20 minutes of ice time on 55 occasions, including a season-high 29:53 on 11/19 vs. TB ... Named the NHL's First Star of the Month for November after recording 16 points (8g, 8a) and tallying goals in nine of the team's 12 games ... Recorded a career-high 10-game point-scoring streak from 12/27-1/15, earning 16 points (8g, 8a) in those games ... Recorded a season-high three assists, including the 200th of his career on 1/2 at CAR ... Missed one game due to suspension on 1/24 at NYR ... Recorded one assist while representing the Thrashers in the 2008 NHL All-Star Game on 1/27 at Philips Arena ... Missed two games from 2/1-2/2 due to injury ... Scored on his first career penalty shot attempt on 3/1 at BOS ... 2006-07: Played in a career-high 82 games, recording 76 points (42g, 34a) ... Recorded points in 54-out-of-82 games ... Tallied 18 power play goals to lead team for the third consecutive season and rank third in the NHL ... Ranked second on Atlanta and was tied for 12th in the league with a career-high tying seven game-winning goals, including six at home ... Ranked third on the team in points and assists ... One of four Atlanta players to play in every game ... Finished third on the team with 15 multiple-point games, five multipleassist games and four multiple-goal games ... Took 336 shots to rank second on the team and fifth in the NHL ... Earned 43 (21g, 22a) of his 76 points over the first 41 games from 10/5-1/1 ... Recorded an eight-game point streak (9g, 6a) from 10/14-10/30 ... Tallied three goals and four points to set season highs on 10/23 at FLA ... Recorded his seventh-career hat trick with a season-best tying four points (3g, 1a) on 11/6 vs. BOS ... Took a season-high 12 shots on 12/21 vs. PIT ... Registered four goal-scoring streaks of at least three games, including a six-game goal streak (8g) from 12/21-12/30 ... Scored his 200th career goal on 4/4 vs. WSH ... Tied for third on the Thrashers with two points (1g, 1a) in four post-season contests ... Scored his first career Stanley Cup Playoff goal on 4/14 vs. NYR ... 2005-06: Set career highs with 52 goals and 98 points ... His 46 assists to ranked third on the team ... His 52 goals set a new Thrashers franchise record ... Tied for third in the NHL in goals and ranked eighth in points ... Registered 85 points (47g, 38a) in the final 67 games (1.27 points per game) after tallying 13 points (5g, 8a) in the first 11 contests ... Recorded at least one point in 55-out-of-78 games overall, including 26 multiple-point games to tie for the team lead ... Earned a team-best 10 multiple-goal contests, including two hat tricks, and recorded nine multiple-assist efforts ... Tied for the team lead with seven game-winning goals, which was tied for 11th in the league ... Led the NHL with 27 power play goals and 56 power play points, both of which set franchise marks ... Ranked second on the team with 29 power play assists ... Tied team record and set career-high with four goals on 11/11 vs. TB and became the first Thrasher to score four consecutive goals in a game ... Named NHL Offensive Player of the Week for the period ending 11/13, leading the league with six goals and tying for second with eight points in that span ... Tied his career high with five points (2g, 3a) on 11/18 at PHI ... Registered a four-game assist streak from 11/24-11/29 (5a) ... Led all NHL players with 13 goals and 26 points in November ... Registered nine point streaks of three-or-more games, including an eight-game point streak from 12/30-1/13 (11g, 7a) ... Set career-high

and team record with a seven-game goal streak from 1/1-1/13 (11g) ... Posted a team-record six-consecutive multiple-point games from 1/1-1/11 ... Named the NHL's Offensive Player of the Week for the week of 1/2-1/8 after leading all NHL players with eight goals and 12 points ... Scored a team-high seven goals and ranked second on the team with 12 points during the month of April ... 2004-05: Tallied 42 points (19g, 23a) in 53 games with Ak Bars Kazan of the former Russian Super League ... Ranked seventh in the league in points and was second on his team in points, goals and assists ... Ranked fifth on the team with 72 penalty minutes ... Added one assist in four post-season contests ... 2003-04: Co-winner of the NHL's Maurice "Rocket" Richard Trophy (most goals) along with Jarome Iginla (Calgary) and Rick Nash (Columbus) after scoring 41 goals ... Selected as the POWERade/NHL Outstanding Player of the Year in Fan Voting ... Named an NHL Second Team All-Star and was the recipient of the Thrashers MVP Award and the Bud Light Three Stars of the Year Award ... Received the most fan votes for the Eastern Conference All-Star Team and tallied one goal in the game ... Earned 46 assists and tied for second in the NHL in points with 87 ... Became only the second player in Thrashers history to reach 80 points in a season ... Led team and tied for 15th in the NHL in assists ... Led the Thrashers and tied for third in the league with 16 power play goals ... Recorded a team-high 24 multiple-point games ... Led all NHL players with 23:41 ATOI ... Posted hat tricks on 10/18 vs. CHI and 10/23 vs. NSH ... Posted an eight-game point streak from 11/25-12/10, recording eight points (3g, 5a) in those games ... Recorded a fourgame assist streak from 12/3-12/10 (5a) ... Earned five points (2g, 3a) on 12/20 at PIT to tie career-high and team record ... Recorded his 100th career goal on 2/21 at PHI to become the fifth youngest player in league history to reach that milestone ... Recorded a seven-game pointscoring streak from 3/12-3/24, tallying 10 points (3g, 7a) in that span ... Set career-highs with 14 shots and 34:05 of ice time on 4/2 vs. PIT ... 2002-03: Ranked second on the Thrashers with 38 goals, third with 67 points and fourth with 29 assists in a team-best 81 games ... Ranked second on the team with nine power play goals and was third with 22 power play points ... Tallied 12 multiple-point games to rank third on the team ... Tied for third on the team with three game-winning goals, including two overtime tallies ... Recorded a six-game point streak (5g, 2a) from 10/18-10/26, including a three-game goal streak (3g) from 10/21-10/26 ... Set team record for most points in a two-game span with seven points (5g, 2a) from 12/5-12/6 and recorded his first career hat trick on 12/6 at WSH ... Played in his 100th career NHL game on 12/30 at PIT ... Scored his 30th goal of the season for his 100th career point on 2/8 at OTT ... 2001-02: Led team and all NHL rookies, and was tied for 32nd overall in the league with 29 goals, despite playing in only 65 games ... Placed second in voting for the NHL's Calder Memorial Trophy, given annually to the league's top rookie ... Named to the NHL's All-Rookie Team ... Co-Winner of the Thrashers MVP Award, as voted on by the fans, along with Dany Heatley ... Set team rookie-season record for goals ... Finished second on the team and second among league rookies with 51 points (29g, 22a) ... He and Heatley became the first teammates to finish first and second in rookie scoring since Brian Leetch (71 points) and Tony Granato (63 points) during the 1988-89 season with the NYR ... Tied for first among rookies and on team with four game-winning goals and seven power play tallies ... Finished second on the team with 10 multiple-point games ... Scored his first-career overtime goal and his second-career gamewinning tally on 1/9 vs. OTT ... Earned a four-game goalscoring streak (4g) from 1/13-1/19 ... Set a franchise record with five points and tied a franchise mark with four assists on 1/19 at FLA ... Recorded his first NHL assist on 11/1 at SJ ... Tallied a four-game goal streak (4g) from 10/23-10/30 ... Scored his first NHL goal on 10/6 at BOS (Dafoe) ... Made his NHL debut on 10/4 at BUF.

EUROPEAN CAREER: Spent two seasons in the Spartak organization ... 2000-01: Helped Spartak to a first-place finish in the Russian Division I League after leading the team with 46 points (28g, 18a) ... Ranked fourth on the team with 78 penalty minutes.

INTERNATIONAL CAREER: Has represented Russia in 12 international tournaments, including two Winter Olympics (2006 and 2002), one World Cup of Hockey (2004), six World Championships (2009, 2008, 2007, 2005, 2004, 2003), one World Junior Championships (2001) and two World Under-18 Championships ... Has earned three Gold Medals (2009 and 2008 World Championsips), one Silver Medal (2000 World Under-18 Championships) and three Bronze Medals (2007 and 2005 World Championships and 2002 Winter Olympics) ... In 85 international games, has recorded 78 points (42g, 26a) ... Named MVP of the 2009 World Championships after leading Russia with 14 points (5g, 9a) in nine games, en route to a second consecutive Gold Medal ... Scored the Gold Medal-winning goal, in overtime, for Russia in the 2008 World Championships and ranked fourth on the team with eight points (2g, 6a) in eight games ... Ranked seventh on Russia with seven points (2g, 5a) in nine games to help lead the team to a Bronze Medal in the 2007 World Championships in Moscow ... Helped Russia to a fourthplace finish at the 2006 Winter Olympics in Torino, Italy, tallying five points (4g, 1a) in eight games ... Tied for seventh among all Olympians and tied for second on Russia in goals ... Led Russia to a Bronze Medal at the 2005 World Championships in Austria, recording six points (3g, 3a) in nine games ... Ranked second on the team in goals, was fourth in points and was tied for fifth in assists ... Played for Russia at the 2004 World Cup of Hockey and scored one goal in four games ... Played for Russia at the 2004 World Championships and was fied for the team lead with four points (3g, 1a) in six games ... Led team and was tied for 13th among all players with three goals at the tournament ... Led Russia and was tied for 12th overall with four goals in seven games at the 2003 World Championships ... Helped Russia win the Bronze Medal on the 2002 Winter Olympics, in Salt Lake City, Utah, and finished with three points (1g, 2a) Led the Russian team to a Gold Medal at the 2001 Under-18 World Championships and led the tournament in scoring with 15 points (11g, 4a) in six games ... Led the tournament in goals and was second with a plus-12 rating ... Played for Russia in the 2001 Under-20 World Championships, finishing second on team and 14th overall with six points (4g, 2a) ... Helped Russia capture the Silver Medal at the 2000 Under-18 World Championships in Switzerland, finishing with five points (2g, 3a) in six games.

PERSONAL: He and his wife, Nicole, have a daughter, Karolina, and a son, Philipp ... Spends his off-seasons in Florida, Atlanta and Moscow ... Lists winning the Gold Medal with Russia at the 2008 World Championships as his most memorable hockey moment ... Has his own community program called Kovy's Krew ... Lists his favorite player growing up as Valeri Kharlamov

CAREER TRANSACTIONS: Selected by the Thrashers in the first round, first overall, of the 2001 NHL Entry Draft.

CAREER POINT STREAKS

GAMES		DATES		POINTS
10	Dec. 27, 2007	to	Jan. 15, 2008	16 (8 goals, 8 assists)
8	Dec. 30, 2005	to	Jan. 13, 2006	18 (11 goals, 7 assists)
8	Dec. 6, 2005	to	Dec. 26, 2005	13 (6 goals, 7 assists)
8	Nov. 25, 2003	to	Dec. 10, 2003	9 (3 goals, 6 assists)
8	Oct. 14, 2006	to	Oct. 30, 2006	15 (9 goals, 6 assists)
7	Feb. 24, 2009	to	Mar. 12, 2009	15 (6 goals, 9 assists)
7	Nov. 18, 2005	to	Nov. 29, 2005	14 (6 goals, 8 assists)
7	Oct. 19, 2003	to	Oct. 31, 2003	13 (9 goals, 4 assists)
7	Apr. 1, 2006	to	Apr. 13, 2006	12 (7 goals, 5 assists)
7	Mar. 12, 2004	to	Mar. 24, 2004	10 (3 goals, 7 assists)
6	Feb. 8, 2009	to	Feb. 19, 2009	13 (9 goals, 4 assists)
6	Mar. 20, 2009	to	Apr. 1, 2009	11 (5 goals, 6 assists)
6	Oct. 16, 2002	to	Oct. 26, 2003	7 (5 goals, 2 assists)
5	Oct. 22, 2005	to	Nov. 1, 2005	12 (4 goals, 8 assists)
5	Oct. 23, 2001	to	Nov. 1, 2001	5 (4 goals, 1 assist)
(minimum	5 games)			

CARFER COAL STREAMS

GAMES	1	DATE	S	GOALS
7	Jan. 1, 2006	to	Jan. 13, 2006	11
6	Feb. 8, 2009	to	Feb. 19, 2009	9
6	Oct. 21, 2006	to	Oct. 30, 2006	8
5	Apr. 1, 2006	to	Apr. 8, 2006	6
5	Mar. 21, 2009	to	Apr. 1, 2009	5
4	Nov. 1, 2007	to	Nov. 9, 2007	8
4	Feb. 24, 2009	to	Mar. 3, 2009	5
4	Nov. 29, 2007	to	Dec. 5, 2007	5
4	Nov. 13, 2007	to	Nov. 21, 2007	5
4	Jan. 6, 2008	to	Jan. 12, 2008	4
4	Dec. 15, 2006	to	Dec. 26, 2006	4
4	Oct. 18, 2003	to	Oct. 25, 2003	8
4	Dec. 15, 2005	to	Dec. 26, 2005	4
4	Feb. 16, 2004	to	Feb. 21, 2004	4
4	Jan. 13, 2002	to	Jan. 19, 2002	4
4	Oct. 23, 2001	to	Oct. 31, 2001	4
(minimu	m 4 games)			

CAREER MULTIPLE-POINT GAMES

	(last – Feb. 15, 2009 at ANA) (Nov. 11, 2005 vs. TB)
	(last – Mar. 26, 2009 vs. NYR)

Two Goal Games 34 (last – Feb. 28, 2009 vs. CAR)

Three Assist Games 7 (last - Feb. 28, 2009 vs. CAR) Four Assist Games (Jan. 19, 2002 at FLA)

Two Point Games 91 (last - Apr. 1, 2009 vs. BUF) Three Point Games 29 (last - Mar. 26, 2009 vs. NYR) Four Point Games 14 (last – Feb. 15, 2009 at ANA) Five Point Games 4 (last- Feb. 28, 2009 vs. CAR)

TEAM CAREER RECORDS

- Games 545
- Goals 297
- Assists 260
- Points 557
- · Power Play Goals 105
- · Power Play Points 224
- · Game-Winning Goals 37

TEAM AWARDS

Thrashers MVP:

2008-09; 2007-08; 2005-06 (shared with Marian Hossa); 2003-04; 2001-02 (shared with Dany Heatley)

Three Stars of the Year:

2008-09; 2007-08; 2003-04

Gilner-Reeves Community Service Award: 2005-06

CAREER ASSIST STREAMS

UMNLLN /	100101 OTHERS	J		
GAMES	[DATE	S	ASSISTS
5	Dec. 27, 2007	to	Jan. 4, 2008	5
4	Nov. 13, 2007	to	Nov. 21, 2008	6
4	Nov. 2, 2008	to	Nov. 11, 2008	5
4	Nov. 24, 2005	to	Nov. 29, 2005	5
4	Nov. 24, 2005	to	Nov. 29, 2005	5
4	Dec. 3, 2003	to	Dec. 10, 2003	5
3 3 3 3 3 3 3 3 3	Oct. 27, 2005	to	Nov. 1, 2005	7
3	Dec. 30, 2005	to	Jan. 2, 2006	6
3	Mar. 6, 2009	to	Mar. 10, 2009	5
3	Dec. 20, 2003	to	Dec. 26, 2003	5
3	Mar. 19, 2004	to	Mar. 24, 2004	4
3	Dec. 16, 2008	to	Dec. 20, 2008	3
3	Mar. 1, 2006	to	Mar. 4, 2006	3
3	Nov. 16, 2003	to	Nov. 21, 2003	3
3	Dec. 4, 2001	to	Dec. 8, 2001	3
(minimu	m 3 games)			

TEAM SINGLE-SEASON RECORDS

Most Goals in One Season - 52 (2x), last (2007-08)

Most Shots in One Season - 341 (2003-04)

Most Even-Strength Goals in One Season - 34 (2007-08) Most Even-Strength Points in One Season - 55 (2007-08)

Most Power Play Goals in One Season - 27 (2005-06)

Most Power Play Points in One Season - 56 (2005-06)

Most Points in One Game - 5 (4x) (tie), last, 2/28/09 vs. CAR Most Goals in One Game - 4. 11/11/05 vs. TB

Most Assists in One Game - 4 (tie), 1/19/02 at FLA

Most Goals in One Period - 3, (2x), last, 2/15/09 at ANA Most Points in One Period - 4, (2x), last, 2/28/09 vs. CAR, 1g-3a

Most Shots in One Period - 7, 12/6/02 at WSH (2nd)

NHL AWARDS

NHL Maurice "Rocket" Richard Trophy: 2003-04 (tie)

POWERade/NHL Outstanding Player of the Year: 2003-04

NHL Second Team All-Star: 2003-04

NHL All-Rookie Team: 2001-02

NHL All-Star Game: 2008-09; 2007-08; 2003-04

NHL YoungStars Game: 2001-02 (MVP)

NHL Offensive Player of the Month: Oct. 2003

NHL/Sheraton Road Performer of the Month: Oct. 2003

NHL Rookie of the Month: Jan. 2002: Dec. 2001

NHL First Star of the Month: Feb. 2009: Nov. 2007

NHL Second Star of the Month: Oct. 2006

NHL Player of the Week: Jan. 8, 2006; Nov. 13, 2005;

Oct. 26, 2003; Oct. 19, 2003

NHL First Star of the Week: Nov. 4 2007; Oct. 29, 2006 NHL Third Star of the Week: March 1, 2009; Feb. 15, 2009

· Even-Strength Points - 327

· Even-Strength Goals - 189

· Even-Strength Assists - 138

· Multiple-Point Games - 138

· Multiple-Goal Games - 40

· Shots - 1,999

CARFER VS NHI

GP	G	Α	PTS
7	3	3	6
-	-	-	-
28	19	15	34
	14	11	25
			9
			54
			9
			5
			7
			2
			6
			1
			55
			8
			4
			22
			9
			22
			21
			25
			31
			31
			6
			33
			3
			5
			46
			25
			3
42	22	28	50
	7	7 3	7 3 3 3



CAREER HIGHLIGHTS

First NHL Game: 10/4/01 at BUF First NHL Goal: 10/6/01 at BOS (Dafoe) First NHL Assist: 11/1/01 at SJ Most Goals, Game: 4, 11/11/05 vs. TB

Most Points, Game: 5 (4x), last - 2/28/09 vs. CAR (2g,3a) Most Penalty Minutes, Game: 15, 1/22/08 at NYR

Most Shots, Game: 14, 4/2/04 vs. PIT

Most Assists, Game: 4, 1/19/02 at FLA

Most Time On Ice. Game: 34:05, 4/2/04 vs. PIT

Longest Point Scoring Streak: 10 games, 12/27/07-1/15/08 (8g, 8a) Longest Goal Scoring Streak: 7 games, 1/1/06-1/13/06 (11g) Longest Assist Streak: 5 games, 12/27/07-1/4/08 (5a)

Hat Tricks: 11, last - 2/15/09 at ANA (3g, 1a)

Multiple-Point Games: 138 (4, 5-point; 14, 4-point; 29, 3-point; 91, 2-point)

Penalty Shots, Career: 1 (1 goal), 3/1/08 at BOS (Thomas) - goal

Shootout Attempts: 7-29, 24.1%

						F	REGU	LAR	SEA	SON					PL/	AYOI	FFS	
Year	Team	League	GP	G	Α	PTS	PIM	+/-	PP	SH	GW	S	ATOI	GP	G	Α	PTS	PIM
1999-00	Spartak	Russia-2	49	12	5	17	75	-	-	-	-	-	-	-	-	-	-	
	Spartak 2	Russia-3	2	2	1	3	14	-	-	-	-	-	-	-	-	-	-	-
2000-01	Spartak	Russia	40	28	18	46	78	-	-	-	-	-	-	12	14	4	18	38
2001-02	ATLANTA	NHL	65	29	22	51	28	-19	7	0	4	184	18:32	-	-			-
	Russia	Olympics	6	1	2	3	14	-	-	-	-	-	-	-	-	-	-	-
2002-03	ATLANTA	NHL	81	38	29	67	57	-24	9	0	3	257	19:27	-	-			-
2003-04	ATLANTA	NHL	81	41	46	87	63	-10	16	1	6	341	23:41	-	-			-
2004-05	Ak Bars Kazan	Russia	53	19	23	42	72	-	-	-	-	-	-	4	0	1	1	0
2005-06	ATLANTA	NHL	78	52	46	98	68	-6	27	0	7	323	22:22	-	-			-
	Russia	Olympics	8	4	1	5	31	-	-	-	-	-	-	-	-	-	-	-
2006-07	ATLANTA	NHL	82	42	34	76	66	-2	18	0	7	336	21:31	4	1	1	2	19
2007-08	ATLANTA	NHL	79	52	35	87	52	-12	16	2	4	283	21:30	-	-			-
2008-09	ATLANTA	NHL	79	43	48	91	50	-12	12	0	6	275	21:48	-	-			
NHL/Thra	ashers Totals (7	seasons)	545	297	260	557	384	-85	105	3	37	1999	21:21	4	1	1	2	19

VYACHESLAV KOZLOV

HT: 5-10 WT: 190 BORN: May 3, 1972

SHOOTS: Left Voskresensk, Russia

2008-09 SEASON: Registered 76 points (26g, 50a) in 82 games ... Ranked second on the Thrashers and 24th in the NHL in points ... Also placed second on the team and 17th in the league in assists ... Set a career high for power play goals (12) ... His 76 points were four shy of the career-high 80 he tallied in 2006-07 with Atlanta ... Ranked third on the Thrashers in goals ... Was the Thrashers nominee for the NHL's Masterton Trophy ... Earned three points (2g, 1a) in the season's first two games from 10/10-10/11 ... Tallied seven points (4g, 3a), including three assists on 11/7, during a four-game point streak from 11/1-11/7 ... Posted points in six straight games from 12/16-12/26, recording 10 points (2g, 8a) during that time ... Tied his career-high with four assists on 12/26 vs. CAR ... Registered five assists in four games from 1/6-1/14 ... Earned seven points (2g, 5a) during a five-game point streak from 2/8-2/16 ... Collected his 800th and 801st career points with two assists on 2/16 at LA ... Skated in a season-high 21:48 on 3/6 at MTL ... Registered points in eight straight games from 3/8-3/21, earning 12 points (4g, 8a) during that stretch ... Ended the season with 22 points (8g, 14a) in his final 17 games, earning at least one point in 15 of those games, including two-or-more points in six games.

PROFESSIONAL CAREER: Recorded 827 points (348g, 479a) in 1,127 career NHL games over 17 seasons with Detroit, Buffalo and Atlanta ... Ranks first on the Thrashers all-time list in power play assists (121) and is second in goals (137), assists (253) and games played (482) ... Has appeared in a franchise-record 202 consecutive games for the Thrashers ... Registered 79 points (42g, 37a) in 118 career Stanley Cup Playoff games with Detroit and Atlanta ... Owns Detroit's franchise record with 12 game-winning goals in the post-season ... Won two Stanley Cup Championships with the Red Wings (1997, 1998) ... 2007-08: Appeared in all 82 games for the Thrashers, recording 41 points (17g, 24a) ... Ranked second on the team in goals, fourth in points and sixth in assists ... Finished the season with five power play goals, good for fifth on the Thrashers ... Tied for the team lead with four game-winning goals ... Scored his first goal of the season on 10/6 at TB ... Posted his first assist of the season on 10/13 vs. NJ ... Scored a season-high two goals on 10/27 at CHI ... Posted a season-high two assists on 11/1 vs. OTT ... Skated in a season-high 22:21 of ice time on 11/6 vs. WSH ... Registered a season-high seven-game point-scoring streak from 10/27-11/10, tallying nine points (4g, 5a) in those games ... Scored the 50th game-winning goal of his career on 12/7 vs. NYR ... Played in his 1,000th career NHL game on 12/26 at CBJ ... Earned assists in threestraight games from 2/16-2/23 ... Took a season-high seven shots on goal on 3/2 vs. PIT ... Posted a threegame point/assist streak from 3/18-3/21 with four points (1g, 3a) in that span ... 2006-07: Appeared in 81 games for the Thrashers, recording a career-best 80 points (28g. 52a) to rank second on the team and tie for 26th in the NHL ... Played in four post-season games ... Set a careerhigh for assists (52) ... Ranked second on the team and 23rd in the league in assists ... Set team-record and career-high with eight game-winning goals to tie for seventh in the NHL ... Led the league with five shootoutdeciding goals ... Tied for the team lead with 16 points (8g, 8a) on game-winning goals ... Finished fourth on the team with a plus-9 rating ... Averaged a career-best 20:29 of ice time ... Recorded 21 multiple-point games to rank second on the Thrashers and 12 multiple-assist games to tie for the team lead ... Set a career-high with a nine-game point streak (3g, 11a) from 10/25-11/12, including a career-best seven-game assist streak (10a) from 10/29-11/12 ... Set a career-high and tied a team-record with four assists on 10/23 at FLA ... Earned five multiple-goal games, including his second career hat trick with the Thrashers, in his 900th career NHL game, on 11/8 vs. OTT ... Tied a careerhigh and team-record with four assists on 11/30 vs. TOR ... Missed one game with an upper-body injury on 1/6 at WSH ... Collected his 400th NHL assist on 3/8 vs. MTL ... Recorded his 700th career NHL point and 300th goal on 3/12 vs. WSH ... 2005-06: Ranked fourth on the Thrashers with 71 points (25g, 46a) in 82 games ... Tied for third on the team in assists (46) and ranked fourth in goals (25) ... Tied for fourth on the team with eight power play goals ... Ranked second on the team with a plus-14 rating and was fourth with 206 shots on goal ... Tied for ninth in the NHL with five goals and ranked third in percentage (71.4%) in shootouts ... Tied a career-high with eight shots on goal on 12/11 vs. CHI ... Recorded four points (3g, 1a) and his fourth-career NHL hat trick on 1/2 vs. OTT ... 2004-05: Split season between Voskresensk and Ak Bars Kazan of the Russian Super League, tallying 36 points (14g, 22a) in 46 games ... Earned 30 points (12g, 18a) in 38 games with Voskresensk prior to joining Ak Bars Kazan ... Tallied eight points (3g, 5a) in an eight-game stretch from 10/22-11/3 with Voskresensk ... Registered one goal in four post-season games with Ak Bars Kazan ... 2003-04: Tied for third on the Thrashers with 52 points (20g, 32a) in 76 games Finished second on the team in goals (20) and fourth in assists (32) ... Recorded 10 multiple-point games for Atlanta ... Ranked second on the team with 191 shots on goal and was tied for third with six power play goals ... Set a career-high with 30:00 of ice time on 10/16 at NYR ... Set season-highs with three assists and four points on 12/5 vs. ANA ... Recorded a season-best seven-game point streak (6g, 5a) from 11/29-12/12, including a careerbest five-game goal streak (5g) from 12/3-12/12 ... Tied a season-high with four points (2g, 2a) on 12/20 at PIT ...

Recorded seven points (4g, 3a) in a six-game stretch from 12/20-12/31 ... Played in his 800th NHL game on 4/3 at TB ... 2002-03: Recorded 70 points (21g, 49a) in 79 games during his first season with the Thrashers ... Led the team and ranked 16th in the NHL in assists (49) ... Ranked second on the Thrashers in points and was third in goals ... Tied for second on the team with nine power play goals ... Tied for the team lead with 19 power play assists and ranked second with 27 power play points ... Tied for first on the team with 28 even-strength points ... Led the team with eight assists and was second with 10 points on game winning goals ... Led the team with 25 assists and finished second with 36 points at home ... Ranked third on the team with 11 goals coming at Philips Arena ... Tied for first on the Thrashers with 24 assists and was third with 34 points on the road ... Posted six point-scoring streaks of at least three games, including pairs of six-point and fivepoint streaks ... Led the Thrashers with 12 multiple-assist games and tied a career-high with three, three-assist games ... Took at least one shot in 73-of-79 games and finished third on the team with 185 shots ... Led team or tied for lead in shots 11 times ... Took five-or-more shots in seven games ... Recorded a six-game point-streak from 11/15-11/28, posting nine points (2g, 7a) in that span ... Missed three games due to suspension from 1/3-1/7 ... Scored his 20th goal of the season, the game-winner, on 3/15 vs. BUF ... Earned four points (1g, 3a), including his 500th career point on 3/31 at NYR ... Posted 28 points (8g, 20a) during the last 28 games of the season ... Ended the season on a six-game assist/point streak (1g, 10a) ... 2001-02: Appeared in 38 games during his only season in Buffalo, recording 22 points (9g, 13a) ... Missed the final 43 games of the season with an Achilles injury ... Earned five assists in a three-game span from 12/8-12/14 ... Recorded a six-game point streak from 12/7-12/21, posting 14 points (3g, 11a) in those games ... Posted five multiple-point games, including a season-high three points (1g, 2a) on 12/21 vs. TOR ... 2000-01: Recorded 38 points (20g, 18a) in 72 games during his final season with the Red Wings ... Played in his 600th career NHL game on 3/22 vs. MIN ... Scored his 200th career NHL goal on 3/24 at NYR ... 1999-00: Recorded 36 points (18g, 18a) in 72 games for the Red Wings ... 1998-99: Posted 58 points (29g, 29a) in 79 games with Detroit ... Set a team-record with four game-winning goals in the playoffs ... Tallied his 300th career point on 1/12 vs. MTL ... Recorded his thirdcareer hat trick on 2/21 at BUF ... Earned 40 points (20g, 20a) over the final 36 regular-season games ... 1997-98: Tallied 52 points (25g, 27a) in 80 games with the Red Wings ... Ranked second on the team in goals (25) ... Helped Detroit win their second-consecutive Stanley Cup Championship with 14 points (6g, 8a) in 22 post-season contests ... 1996-97: Helped lead the Red Wings to a Stanley Cup victory, recording 13 points (8g, 5a) in 20 playoff games ... Posted 45 points (23g, 22a) in 75 regular-season games with Detroit ... 1995-96: Tied a Detroit team-record with four playoff game-winning goals ... Tied for second on the Red Wings with a career-high 36 goals ... Was the only Red Wing to play in all 82 games ... Scored a career-high four goals on 12/2 vs. MTL ... Posted

four-consecutive two-point games from 1/27-2/6 ... Matched a career-high with five points (2g, 3a) on 2/13 vs. LA ... 1994-95: Appeared in 46 games for the Red Wings, tallying 33 points (13g, 20a) ... Added 16 points (9g, 7a) in 18 Stanley Cup Playoff contests ... Recorded seven points (3g, 4a) in 10 games with CSKA Moscow in the Russian Super League ... 1993-94: Recorded 73 points (34g, 39a) in 77 games with the Red Wings ... Recorded an eightgame point streak (8g, 4a) from 11/20-12/3 ... Registered a career-high with five points (3g, 2a), including his first-career hat trick, on 1/6 at SJ ... 1992-93: Scored his first NHL goal on 10/8 at LA ... Tallied 59 points (23g, 36a) and 69 penalty minutes in 48 AHL games with Adirondack ... 1991-92: Made his NHL debut and tallied his first-career point with an assist on 3/12 at STL.

EUROPEAN CAREER: Registered 104 points (48g, 56a) and 181 penalty minutes in 173 games over seven season sin Russia from 1987-91, 1994-95 and 2004-05 ... 1990-91: Recorded 24 points (11g, 13a) in 45 games with Voskresensk of the Soviet Elite League ... 1989-90: Named the Soviet Elite League's Rookie of the Year after posting 26 points, including 14 goals, in 45 games.

INTERNATIONAL CAREER: Has represented his country in international competition 10 times in his career ... Helped Russia to a fourth-place finish at the 1996 World Cup of Hockey, recording three points (1g, 2a) in five games ... Member of the Russian team at the 1991 Canada Cup and posted three points (1g, 2a) in five games ... Held scoreless in one game with Russia at the 1994 World Championships ... Helped the Soviet Union capture the Bronze Medal at the 1991 World Championships, subject Union to the Silver Medal at the 1990 and 1991 World Junior Championships ... Member of the USSR team at the European Junior Championships in 1988, 1989 and 1990.

PERSONAL: He and his wife, Tanya, have one son, Nikita and one daughter, Ksenia ... Enjoys tennis, playing with his dogs and spending time with his family ... Lists winning the Stanley Cup as his favorite hockey memory ... Spends his off-seasons between Atlanta and Florida ... Lists his favorite player growing up as Sergey Makarov ... His father also played for Khimik Voskresensk in Russia and wore jersey number 13.

CAREER TRANSACTIONS: Selected by Detroit in the second round, 45th overall, of the 1990 NHL Entry Draft ... Acquired by Buffalo from Detroit with a first-round selection (later traded to Columbus, later traded to Atlanta, who selected Jim Slater) in the 2002 NHL Entry Draft and future considerations for Dominik Hasek on July 1, 2001 ... Acquired by the Thrashers from Buffalo with a second-round selection (later traded to Columbus, Columbus selected Joakim Lindström) in the 2002 NHL Entry Draft for a second-round selection (Jeff Deslauriers) and a third-round selection (John Adams) in the 2002 NHL Entry Draft on June 22, 2002.

CAREER POINT STREAKS

ONILLLII	OINT OTHERNO			
GAMES		DATES		POINTS
9	Oct. 25, 2005	to	Nov. 12, 2005	14 (3 goals, 11 assists)
8	Mar. 8, 2009	to	Mar. 21, 2009	12 (4 goals, 8 assists)
8 8 7	Nov. 20, 1993	to	Dec. 3, 1993	12 (8 goals, 4 assists)
7	Oct. 27, 2007	to	Nov. 10, 2007	9 (4 goals, 5 assists)
7	Mar. 14, 1999	to	Mar. 28, 1999	14 (8 goals, 6 assists)
7	Nov. 29, 2003	to	Dec. 12, 2003	11 (6 goals, 5 assists)
7	Feb. 3, 1995	to	Feb. 17, 1995	9 (3 goals, 6 assists)
6	Dec. 8, 2001	to	Dec. 21, 2001	11 (3 goals, 8 assists)
6	Mar. 28, 2003	to	Apr. 6, 2003	11 (1 goal, 10 assists)
6	Jan. 6, 2006	to	Jan. 19, 2006	10 (4 goals, 6 assists)
6	Nov. 17, 2002	to	Nov. 28, 2002	9 (2 goals, 7 assists)
6	Nov. 4, 1995	to	Nov. 22, 1995	7 (4 goals, 3 assists)
5	Jan. 6, 1996	to	Jan. 13, 1996	10 (5 goals, 5 assists)
5	Jan. 21, 2003	to	Jan. 30, 2003	10 (2 goals, 8 assists)
6 5 5 5 5 5 5 5 5 5 5 5 5 5 5 5 5 5 5 5	Oct. 30, 2008	to	Nov. 7, 2008	9 (5 goals, 4 assists)
5	Mar. 26, 2009	to	Apr. 5, 2009	8 (4 goals, 4 assists)
5	Jan. 12, 1994	to	Jan. 19, 1994	8 (4 goals, 4 assists)
5	Oct. 11, 2002	to	Oct. 19, 2002	8 (2 goals, 6 assists)
5	Feb. 8, 2009	to	Feb. 16, 2009	7 (2 goals, 5 assists)
5	Feb. 22, 2007	to	Mar. 4, 2007	6 (1 goal, 5 assists)
4	Nov. 6, 2006	to	Nov. 11, 2006	11 (5 goals, 6 assists)
4	Jan. 27, 1996	to	Feb. 6, 1996	8 (4 goals, 4assists)
4	Feb. 14, 1999	to	Feb. 21, 1999	6 (4 goals, 2 assists)
4	Oct. 12, 1997	to	Oct. 18, 1997	6 (3 goals, 3 assists)
4	Feb. 19, 1996	to	Feb. 27, 1996	6 (2 goals, 4 assists)
4	Mar. 15, 2003	to	Mar. 21, 2003	6 (1 goal, 5 assists)
4	Nov. 25, 2000	to	Dec. 1, 2000	5 (3 goals, 2 assists)
4	Feb. 5, 1999	to	Feb. 11, 1999	5 (2 goals, 3 assists)
4	Jan. 6, 1998	to	Jan. 12, 1998	5 (2 goals, 3 assists)
4	Oct. 23, 1996	to	Oct. 30, 1996	5 (2 goals, 3 assists)
4	Apr. 11, 2006	to	Apr. 17, 2006	5 (1 goal, 4 assists)
4	Feb. 21, 2009	to	Feb. 28, 2009	4 (4 assists)
4	Nov. 16, 1997	to	Nov. 22, 1997	4 (4 assists)
(minimur	n 4 games)			

CAREER GOAL STREAKS

GAMES		DATE	S	GOALS
5	Dec. 3, 2003	to	Dec. 12, 2003	5
4	Oct. 30, 2008	to	Nov. 6, 2008	5
4	Mar. 14, 1999	to	Mar. 21, 1999	5
4	Nov. 4, 1995	to	Nov. 14, 1995	4
3	Jan. 4, 1994	to	Jan. 8, 1994	5
3	Jan. 6, 1996	to	Jan. 10, 1996	4
3	Nov. 23, 1993	to	Nov. 27, 1993	4
3	Nov. 14, 2008	to	Nov. 20, 2008	3
3	Mar. 26, 2009	to	Apr. 1, 2009	3
3	Dec. 15, 2001	to	Dec. 21, 2001	3
3	Nov. 27, 2000	to	Dec. 1, 2000	3
3	Jan. 5, 1997	to	Jan. 9, 1997	3
3	Nov. 6, 2006	to	Nov. 11, 2006	5
(minimu	m 3 games)			

TEAM CAREER RECORDS

- · Power Play Assists 121
- Multiple-Assist Games 47

TEAM SINGLE-SEASON RECORDS

- Most Game-Winning Goals in One Season 8, 2006-07
- Most Assists in One Game 4 (tie), 12/26/08 vs. CAR

CAREER MULTIPLE-POINT GAMES

Two Goal Games	32	(last – Nov. 6, 2008 vs. NYI)
Three Goal Games	3	(last – Jan. 2, 2006 vs. OTT)
Four Goal Games	1	(Dec. 2, 1995 at MTL)
Two Assist Games	59	(last – Mar. 28, 2009 vs. OTT)
Three Assist Games	7	(last – Nov. 7, 2008 at BUF)
Four Assist Games	1	(Dec. 26, 2008 vs. CAR)
Two Point Games Three Point Games Four Point Games	144 19 8	(last – Apr. 5, 2009 at WSH) (last – Mar. 28, 2009 vs. OTT) (last – Dec. 26, 2008 vs. CAR)

CAREER ASSIST STREAMS

OMINEELI I	TOOIS! SINEMA	_		
GAMES		ATE	S	ASSISTS
7	Oct. 29, 2005	to	Nov. 12, 2005	10
6	Mar. 28, 2003	to	Apr. 6, 2003	10
5	Nov. 19, 2002	to	Nov. 28, 2002	7
5	Mar. 17, 1999	to	Mar. 26, 1999	6
4	Jan. 21, 2003	to	Jan. 28, 2003	8
4	Oct. 12, 2002	to	Oct. 19, 2002	6
4	Jan. 6, 1996	to	Jan. 12, 1996	5
4	Mar. 16, 2009	to	Mar. 21, 2009	4
4	Feb. 21, 2009	to	Feb. 28, 2009	4
4	Apr. 11, 2006	to	Apr. 17, 2006	4
4	Nov. 16, 1997	to	Nov. 22, 1997	4
4	Feb. 19, 1996	to	Feb. 27, 1996	4
4	Feb. 10, 1995	to	Feb. 17, 1995	4
(minimu	um 4 games)			

SEASON HIGHS

30-plus point seasons:	14 (last – 2008-09 for Atlanta)
40-plus point seasons:	10 (last – 2008-09 for Atlanta)
50-plus point seasons:	9 (last – 2008-09 for Atlanta)
60-plus point seasons:	6 (last – 2008-09 for Atlanta)
70-plus point seasons:	6 (last – 2008-09 for Atlanta)
80-plus point seasons:	1 (last – 2006-07 for Atlanta)
20-plus goal seasons: 30-plus goal seasons:	11 (last – 2008-09 for Atlanta) 2 (last – 1995-96 for Detroit)
20-plus assist seasons:	11 (last – 2008-09 for Atlanta)
30-plus assist seasons:	7 (last – 2008-09 for Atlanta)
40-plus assist seasons:	11 (last – 2008-09 for Atlanta)
50-plus assist seasons:	2 (last – 2008-09 for Atlanta)

TEAM AWARDS

Dan Snyder Memorial Trophy 2006-07

NHL AWARDS

NHL First Star of the Week: Oct. 29, 2006; Nov. 4 2007

Five Point Games



CAREER HIGHLIGHTS

First NHL Game: 3/12/92 at STL First NHL Goal: 10/8/92 at LA (Hrudey) First NHL Assist: 3/12/92 at STL Most Goals, Game: 4, 12/2/95 at MTL Most Assists, Game: 4 (3x), 12/26/08 vs. CAR Most Points, Game: 5 (2x), last – 2/13/96 vs. LA (2g, 3a) Most Penalty Minutes, Game: 15 (2x), last – 12/18/98 vs. DAL Most Shots, Game: 8 (6x), last – 12/11/05 vs. CHI

Most Time On Ice, Game: 30:00, 10/16/03 at NYR Longest Point Scoring Streak: 9 games, 10/25/05-11/12/05 (3g, 11a) Longest Goal Scoring Streak: 5 games, 12/3/03-12/12/03 (5g) Longest Assist Streak: 7 games, 10/29/05-11/12/05 (10a)

Hat Tricks: 5, last - 11/8/06 vs. OTT (3g)

Multiple-Point Games: 194 (2, 5-point; 12, 4-point; 24, 3-point; 156, 2-point)

Penalty Shots, Career: None

Shootout Attempts: 23-40, 57.5%

		REGULAR SEASON League GP G A PTS PIM +/- PP SH GW S ATOI GP											PL	AYOF	FFS			
Year	Team	League	GP	G	Α	PTS	PIM	+/-	PP	SH	GW	S	ATOI	GP	G	Α	PTS	PIM
1987-88	Voskresensk	USSR	2	0	0	0	0	-	-	-	-	-	-	-	-	-	-	
1988-89	Voskresensk	USSR	14	0	1	1	2	-	-	-	-	-	-	-	-	-	-	
1989-90	Voskresensk	USSR	45	14	12	26	38	-	-	-	-	-	-	-	-	-	-	
1990-91	Voskresensk	USSR	45	11	13	24	46	-	-	-	-	-	-	-	-	-	-	
1991-92	CSKA Moscow	CIS	11	6	5	11	12	-	-	-	-	-	-	-	-	-	-	
	Detroit	NHL	7	0	2	2	2	-2	0	0	0	9	-	-	-	-	-	
1992-93	Detroit	NHL	17	4	1	5	14	-1	0	0	0	26	-	4	0	2	2	2
	Adirondack	AHL	45	23	36	59	54	-	-	-	-	-	-	4	1	1	2	4
1993-94	Detroit	NHL	77	34	39	73	50	27	8	2	6	202	-	7	2	5	7	12
	Adirondack	AHL	3	0	1	1	15	-	-	-	-	-	-	-	-	-	-	
1994-95	CSKA Moscow	CIS	10	3	4	7	14	-	-	-	-	-	-	-	-	-	-	
	Detroit	NHL	46	13	20	33	45	12	5	0	3	97	-	18	9	7	16	1
1995-96	Detroit	NHL	82	36	37	73	70	33	9	0	7	237	-	19	5	7	12	10
1996-97	Detroit	NHL	75	23	22	45	46	21	3	0	6	211	-	20	8	5	13	14
1997-98	Detroit	NHL	80	25	27	52	46	14	6	0	1	221	-	22	6	8	14	10
1998-99	Detroit	NHL	79	29	29	58	45	10	6	1	4	209	16:02	10	6	1	7	
1999-00	Detroit	NHL	72	18	18	36	28	11	4	0	3	165	15:30	8	2	1	3	12
2000-01	Detroit	NHL	72	20	18	38	30	9	4	0	5	187	14:43	6	4	1	5	- 1
2001-02	Buffalo	NHL	38	9	13	22	16	0	3	0	1	68	16:31			-	-	
2002-03	ATLANTA	NHL	79	21	49	70	66	-10	9	1	2	185	20:01	-	-	-	-	
2003-04	ATLANTA	NHL	76	20	32	52	74	-12	6	0	1	191	20:20	-	-	-	-	
2004-05	Voskresensk	Russia	38	12	18	30	69	-	-	-	-	-	-	-	-	-	-	
	Ak Bars Kazan	Russia	8	2	4	6	0	-	-	-	-	-	-	4	1	0	1	8
2005-06	ATLANTA	NHL	82	25	46	71	33	14	8	0	1	206	17:46			-	-	
2006-07	ATLANTA	NHL	81	28	52	80	36	9	8	0	8	190	20:29	4	0	0	0	(
2007-08	ATLANTA	NHL	82	17	24	41	26	-10	5	0	4	161	15:56					
2009-09	ATLANTA	NHL	82	26	50	76	44	-14	12	0	3	165	17:14	-	-	-	-	
NHL Tota	ls (17 seasons)		1127	348	479	827	671	111	96	4	55	2730	17:33	118	42	37	79	8
Thrasher	s Totals (6 seaso	ons)	482	137	253	390	279	-23	48	1	19	1098	18:38	4	0	0	0	(

PAVEL KUBINA DEFENSE

HT: 6-4 WT: 250 BORN: April 15, 1977 SHOOTS: Right Celadna, Czech Republic

2008-09 SEASON: Recorded 40 points (14g, 26a) while playing in all 82 games for Toronto ... Set a new careerhigh and led the team in power play goals (9) ... Tied his career-high in points, game-winning goals (4) and games played ... Posted a season-high six-game point streak from 10/29-11/8, earning seven points (2g, 5a) during that span ... Recorded five points (2g, 3a) over a three-game stretch from 12/18-12/22 ... Played his 700th career NHL game on 12/28 at WSH ... Recorded his 200th career assist on 1/15 at CAR ... Registered his 300th career point with an assist on 2/21 vs. VAN ... Collected a season-high three assists on 2/22 at NYR ... Scored a season-high two goals, including the game winner, on 2/28 at OTT.

PROFESSIONAL CAREER: Recorded 310 points (97g, 213a) in 746 career NHL games with Tampa Bay and Toronto ... Appeared in 38 Stanley Cup Playoff games with Tampa Bay, earning six points (1g, 5a) and winning the 2004 Stanley Cup ... 2007-08: Earned 40 points (11g, 29a) in 72 games with Toronto ... Established a career high for points ... Ranked first among team defensemen in goals ... Appeared in his 600th career game on 10/18 vs. FLA ... Earned two points (1g, 1a) on 10/27 at NYR ... Missed 10 games due to an MCL injury from 11/3-12/4 ... Returned to the lineup and recorded one assist on 12/6 at NYR ... Scored the game-winning overtime goal on 12/22 at FLA ... Scored two goals, including the game winner, on 3/11 vs. PHI ... Became the first Toronto defenseman to score game-winning goals in consecutive games on consecutive days on 3/12 at PHI ... Scored the game-winning goal in each of Toronto's three straight wins from 3/11-3/18, becoming the first Leaf defenseman to accomplish that feat since the 1922-23 season ... Registered a careerhigh eight-game point streak from 3/18-4/3, recording nine points (2g, 7a) during that span ... 2006-07: Recorded 21 points (7g, 14a) in 61 games during his first season with the Maple Leafs ... Earned his first point of the season with an assist on 10/9 vs. FLA ... Missed 15 games with a knee injury from 10/12-11/11 ... Scored his first goal of the season on 1/6 vs. BUF ... Collected a season-high three points (2g, 1a) on 1/27 vs. MTL ... Missed five games with a broken finger from 2/24-3/3 ... Recorded assists in backto-back games on 3/31 and 4/1 ... 2005-06: Appeared in 76 games with the Lightning, registering 38 points (5g, 33a) ... Set a new career high for assists ... Recorded an assist in the first game of the year on 10/5 vs. CAR ... Earned his first multiple-point game of the season with two assists on 10/26 at NJ ... Posted a three-game assist streak from 11/14-11/17, earning four assists during that span ... Recorded a season-high three assists on 1/28 at PHI ... Registered six points (6a) during a four-game assist streak from 2/4-2/9 ... Tied his season-high with three assists on 3/9 at BUF ... Collected two points (1g, in five post-season games ... 2004-05: Recorded 11 points (6g, 5a) in 28 games with Vitkovice in the Czech Republic ... 2003-04: Appeared in 81 games with the Lightning, tallying 35 points (17g, 18a) ... Set a career high for goals ... Scored his first game-winning goal of the season on 10/21 vs. ATL ... Earned two points (1g, 1a) on 10/30 vs. SJ ... Scored a season-high two goals on 11/22 vs. BUF ... Earned his 100th career assist on 1/21 at VAN ... Registered a season-high three points (2g, 1a) on 1/27

at PIT ... Earned four assists in 22 playoff games en route to the 2004 Stanley Cup Championship ... 2002-03: Tallied 22 points (3g, 19a) in 75 games with Tampa Bay ... Played in his 300th career game on 10/10 at FLA ... Recorded assists in the season's first four games from 10/10-10/19 ... Earned a season-high two points (2a) on 3/7 vs. COL ... Tied his season-high with two assists on 3/27 vs. NJ ... Appeared in 11 playoff games ... 2001-02: Earned 34 points (11g, 23a) in all 82 games with Tampa Bay ... Ranked first on the team in ice time (23:39) and blocked shots (129) ... Ranked second in shots on goal (189) and was third in assists ... Led team defensemen in goals, assists and points ... Registered his 100th career point with an assist on 2/9 vs. WSH ... Scored a seasonhigh two goals on 3/1 vs. SJ ... 2000-01: Appeared in 70 games with Tampa Bay, recording 30 points (11g, 19a) ... Tied for 11th among league defensemen in power play goals (six) and ranked 17th in goals ... Registered a career-high five points (1g, 4a) and four assists on 11/22 vs. ATL ... 1999-2000: Earned 26 points (8g, 18a) in 69 games with Tampa Bay ... Tied for first on the team in power play goals (6) and ranked first among team defensemen in overall goals, points, penalty minutes (93) and shots (128) ... 1998-99: Recorded 21 points (9g, 12a) in 68 games with Tampa Bay during his first full NHL season ... Led NHL rookies in average ice time (22:47) and was third in hits (156) ... Tied for fifth on the team in goals and shots (128) and ranked sixth in points ... Registered his first career multiple-point game (1g, 1a) on 4/13 vs. MTL ... Recorded four points (2g, 2a) in six games with Cleveland (IHL) ... 1997-98: Played in 10 games for Tampa Bay ... Made his NHL debut and earned his first point with an assist on 3/14 vs. CHI ... Scored his first career goal on 4/13 vs. OTT ... Played 55 games for Adirondack (AHL), recording 12 points (4g, 8a).

AMATEUR CAREER: Played one season of junior hockey with the Moose Jaw Warriors (WHL) in 1996-97, recording 44 points (12g, 32a) in 61 games ... Added seven points (2g, 5a) in 11 WHL post-season games.

EUROPEAN CAREER: Tallied 58 points (26g, 32a) in 142 career games over five seasons with Vitkovice in the Czech Republic from 1993-94 to 1996-97 and 2004-05.

INTERNATIONAL CAREER: Has represented the Czech Republic in international competition on eight occasions, including the Winter Olympics (2002, 2006), World Championships (1999, 2001, 2002, 2005), World Cup of Hockey (2004) and World Junior Championships (1995).

PERSONAL: He and his wife, Andrea, have a daughter, Tereza, and spend their off-seasons between Tampa and the Czech Republic ... Lists his most memorable hockey moment as winning Game 7 of the 2004 Stanley Cup Finals with Tampa Bay.

CAREER TRANSACTIONS: Selected by Tampa Bay in the seventh round, 179th overall, of the 1996 NHL Entry Draft ... Signed by Toronto as a free agent on July 1, 2006 ... Acquired by the Thrashers from Toronto with Tim Stapleton for Garnet Exelby and Colin Stuart on July 1, 2009.

CARFER VS NHI

UMRELN VO MIL				
TEAM	GP	G	Α	PTS
ANAHEIM	12	1	5	6
ATLANTA	41	6	17	23
BOSTON	46	5	9	14
BUFFALO	43	9	12	21
CALGARY	9	1	3	4
CAROLINA	48	5	14	19
CHICAGO	13	1	5	6
COLORADO	9	1	4	5
COLUMBUS	8	0	1	1
DALLAS	10	2	1	3
DETROIT	14	1	3	4
EDMONTON	8	3	0	3
FLORIDA	48	3	15	18
LOS ANGELES	13	1	2	3
MINNESOTA	8	0	2	2
MONTREAL	40	7	13	20
NASHVILLE	13	1	2	3
NEW JERSEY	36	4	12	16
N.Y. ISLANDERS	38	7	10	17
N.Y. RANGERS	37	4	11	15
OTTAWA	44	5	11	16
PHILADELPHIA	38	8	11	19
PHOENIX	10	1	0	1
PITTSBURGH	41	8	21	29
SAN JOSE	11	4	1	5
ST. LOUIS	13	2	2	4
TAMPA BAY	11	0	5	5
TORONTO	24	3	2	5
VANCOUVER	11	1	3	4
WASHINGTON	49	3	16	19



CAREER HIGHLIGHTS

First NHL Game: 3/14/98 vs. CHI First NHL Goal: 4/13/98 vs. OTT (Tugnutt) First NHL Assist: 3/14/98 vs. CHI

Most Goals, Game: 2 (6x), last - 2/28/09 at OTT Most Assists, Game: 4, 11/22/00 vs. ATL Most Points, Game: 5, 11/22/00 vs. ATL (1g, 4a) Most Penalty Minutes, Game: 24, 4/3/08 vs. OTT

Most Shots, Game: 8 (3x), 11/11/08 at CGY

Most Time On Ice, Game: 35:37, 3/25/06 vs. NYR

Longest Point Scoring Streak: 8 games, 3/18/08-4/3/08 (2g, 7a) Longest Goal Scoring Streak: 2 games (6x), last - 2/26/09-2/28/09 (3g)

Longest Assist Streak: 5 games, 4/14/02-10/19/02 (5a) Hat Tricks: None

Multiple-Point Games: 45 (1, 5-point; 6, 3-point; 38, 2-point)

Penalty Shots: None Shootout Attempts: 0-3

			REGULAR SEASON QUE GP G A PTS PIM +/- PP SH GW S ATOI										PL/	AYOF	FS			
Year	Team	League	GP	G	Α	PTS	PIM	+/-	PP	SH	GW	S	ATOI	GP	G	Α	PTS	PIM
1993-94	Vitkovice	Czech-Jr.	35	4	3	7	-	-	-	-	-	-	-	-	-	-	-	
	Vitkovice	Czech	1	0	0	0	-	-	-	-	-	-	-	-	-	-	-	-
1994-95	Vitkovice	Czech-Jr.	20	6	10	16	-	-	-	-	-	-	-	-	-	-	-	-
	Vitkovice	Czech	8	2	0	2	10	-	-	-	-	-	-	4	0	0	0	0
1995-96	Vitkovice	Czech-Jr.	16	5	10	15	-	-	-	-	-	-	-	-	-	-	-	-
	Vitkovice	Czech	33	3	4	7	32	-	-	-	-	-	-	4	0	0	0	0
1996-97	Vitkovice	Czech	1	0	0	0	0	-	-	-	-	-	-	-	-	-	-	-
	Moose Jaw	WHL	61	12	32	44	116	-	-	-	-	-	-	11	2	5	7	27
1997-98	Tampa Bay	NHL	10	1	2	3	22	-1	0	0	0	8	-	-		-	-	-
	Adirondack	AHL	55	4	8	12	86	-	-	-	-	-	-	1	1	0	1	14
1998-99	Tampa Bay	NHL	68	9	12	21	80	-33	3	1	1	119	22:47	-	-	-	-	-
	Cleveland	IHL	6	2	2	4	16	-	-	-	-	-	-	-	-	-	-	-
1999-00	Tampa Bay	NHL	69	8	18	26	93	-19	6	0	3	128	22:32	-		-	-	-
2000-01	Tampa Bay	NHL	70	11	19	30	103	-14	6	1	1	128	24:06	-	-	-	-	-
2001-02	Tampa Bay	NHL	82	11	23	34	106	-22	5	2	3	189	23:39	-	-	-	-	-
	Czech Rep.	Olympics	4	0	1	1	0	-	-	-	-	-	-	-	-	-	-	-
2002-03	Tampa Bay	NHL	75	3	19	22	78	-7	0	0	0	139	21:24	11	0	0	0	12
2003-04	Tampa Bay	NHL	81	17	18	35	85	9	8	1	4	153	21:09	22	0	4	4	50
2004-05	Vitkovice	Czech	28	6	5	11	46	-	-	-	-	-	-	12	4	6	10	34
2005-06	Tampa Bay	NHL	76	5	33	38	96	-12	4	0	3	155	22:25	5	1	1	2	26
	Czech Rep.	Olympics	8	1	1	2	12	-	-	-	-	-	-	-	-	-	-	-
2006-07	Toronto	NHL	61	7	14	21	48	7	4	0	1	97	21:19	-		-	-	-
2007-08	Toronto	NHL	72	11	29	40	116	5	6	0	4	136	23:55	-	-	-	-	-
2008-09	Toronto	NHL	82	14	26	40	94	-15	9	0	4	184	22:03	-	-	-	-	-
NHL Tota	ls (11 seasons	s)	746	97	213	310	921	-102	51	5	24	1436	22:32	2 38 1 5 6				

KARI LEHTONEN GOALTENDER HT: 6-4 WT: 215 BORN: Nov. 16, 1983

WT: 215 GATGHES: Left 3 Helsinki, Finland

2008-09 SEASON: Posted a 19-22-3 record with three shutouts, a 3.06 GAA and a .911 save percentage in 46 games ... Missed 21 games due to injury from 11/1-12/18 ... Stopped 29 shots for his first shutout of the season on 1/8 at NJ ... Stopped 77-of-80 shots (.963 save percentage) over two games from 1/31-2/3 ... Stopped all 25 shots faced for his second shutout of the year, 13th of his career, on 3/6 vs. MTL ... Made nine straight starts from 2/19-3/10, posting a 5-3-1 record with two shutouts, a 2.44 GAA and a .927 save percentage ... Recorded two shutouts over a three-game span from 3/6-3/10 ... Faced a career-high 50 shots and made a career-best 49 saves, in his 200th career game, on 3/16 vs. WSH ... Won a franchise-record tying five straight games from 3/6-3/16, posting a 1.18 GAA, a .966 save percentage and two shutouts during that span.

PROFESSIONAL CAREER: Posted a 94-83-17 record with 14 shutouts, a 2.87 GAA and a .912 save percentage in 204 career NHL games with the Thrashers ... Is the Thrashers alltime leader among goaltenders in games played (204), wins (94), shutouts (14), and save percentage (.912)... 2007-08: Appeared in 48 games, earning a 17-22-5 record with four shutouts, a 2.90 GAA and a .916 save percentage ... Tied a career best and franchise record with four shutouts ... Established a new franchise mark with a .916 save percentage ... Recorded a season-high four-game winning streak from 12/18-12/23 ... Named the NHL's Second Star of the Week for the week ending 12/23 after going 4-0-0 with a 1.96 GAA and a .935 save percentage in those games ... 2006-07: Appeared in 68 regular-season games with Atlanta, posting a 34-24-9 record, four shutouts, a 2.79 GAA and a .912 save percentage ... Set single-season team records and careerhighs in games (68), starts (66), wins (34), shutouts (4), save percentage (.912), minutes (3,934), shots (2,075) and saves (1,892) ... Ranked 11th in the NHL in wins and shutouts ... Allowed two-or-fewer goals in 29 games, including four shutouts in the first 22 games of the season ... Became the second goaltender in Thrashers history to earn consecutive shutouts with 34 saves in a 1-0 win on 10/9 at TB ... Set a team-record with a 167:57 scoreless streak over a four-game span from 10/5-10/11... Tied a team-record and career-high with a five-game winning streak from 12/19-12/27, recording a 2.13 GAA and a .936 save percentage during that streak ... Posted his second five-game winning streak of the season from 2/26-3/8, posting a 1.80 GAA and a .943 save percentage in that span ... Appeared in his 100th career NHL game on 3/8 vs. MTL ... Appeared in two Stanley Cup Playoff games 2005-06: Posted a 20-15-10 record with two shutouts, a 2.94 GAA and a .906 save percentage in 38 games with the Thrashers ... Led the team's goalies in games (38), starts (37), wins (20), save percentage (.906), shots (1,126), saves (1,020) and minutes (2,166) ... Tied for the team lead in shutouts (4) ... Stopped 17-of-20 shootout attempts to lead all NHL goaltenders in shootout save percentage (.850) ... Missed 35 games from 10/7-12/23 after suffering a groin injury on opening night ... Earned his first shutout of the season and second of his career on 1/13 vs. STL ... Recorded a franchiserecord five-game winning streak from 1/6-1/18, earning a 2.36 GAA and a .921 save percentage in that span ... Earned his second shutout of the season with 23 saves on 3/20 vs. BUF Set a franchise-record with 28 straight starts from 1/21-4/6 2004-05: Set AHL career-highs with 57 games, 38 wins, five shutouts, a 2.27 GAA and a .929 save percentage with Chicago ... Ranked second in the league in wins (38), and AHL Second-Team All-Star ... Earned a four-game winning streak from 11/18-11/28 and set a Wolves franchise record with a 170:54 scoreless streak during those games ... Honored as the Koho AHL Goaltender of the Month in December after earning a 9-1-0 record and two shutouts ... Earned a career-best 13-game winning streak from 2/19-3/26 ... Awarded with the Koho AHL Goaltender of the Month, for the second time this season, in March after going 9-1-0 in 10 games ... Helped lead the Wolves to the Calder Cup Finals, posting a 1.71 GAA, .939 save percentage and two shutouts in 16 playoff games ... Ranked second among AHL goalies in GAA and tied for second in shutouts and wins (10) during the post-season ... 2003-04: Began his NHL career with a fourgame win streak 3/19-4/3, posting one shutout, a 1.25 GAA and a .953 save percentage ... Was the runner-up for NHL Defensive Player of the Week for the week ending 3/28 after going 2-0-0 with one shutout in two games ... Earned his first NHL shutout on 3/27 at FLA ... Recorded his first NHL win in his NHL debut on 3/20 vs. FLA ... Recalled from Chicago on 3/12 ... Led Wolves goaltenders with 20 wins, three shutouts, a 2.41 GAA and a .926 save percentage.

EUROPEAN CAREER: Played five seasons for Jokerit Helsinki in Finland from 1998-2003 ... Two-time winner of the Urpo-Ylonen Trophy as the top goaltender in the Finnish Elite League (2001-02 and 2002-03) ... Named to Finnish Elite League All-Star Team in 2001-02 and 2002-03 ... Named the MVP of the 2001 Finnish Elite League playoffs ... 2002-03: Posted a 23-14-6 record with five shutouts, 1.98 GAA and .928 save percentage in 45 games ... Set Elite League career-highs in games, wins and shutouts ... Led league in wins and ranked second in shutouts ... Posted a 6-4 record, two shutouts, a 1.63 GAA and a .941 save percentage in the post-season ... 2001-02: Earned a 13-5-3 record and led his team to the Elite League Championship as the league's youngest goaltender (18) ... Led all goaltenders during the post-season with 11 games, eight wins, a .940 save percentage and three shutouts ... 2000-01: Split season between Jokerit Helsinki and its junior team, posting a 20-9-1 record in 31 junior games ... Finished 3-0-0 with a 1.90 GAA in his first four career games with Jokerit Helsinki's Elite League team.

INTERNATIONAL COMPETITION: Has represented Finland in International competition 11 times ... Led Finland to a Silver Medal at the 2007 World Championships, posting a 4-2-0 record with a 1.93 GAA and a .913 save percentage ... Helped Finland win the Bronze Medal at the 2003 World Junior Championships, compiling a 3-2-1 record with two shutouts, a 2.19 GAA and a .926 save percentage ... Led Finland to a first-place finish at the 2002 Karlaja Cup, posting a 4-0-0 record with a 1.13 GAA and a .946 save percentage ... Helped Finland capture the Bronze Medal at the 2002 World Junior Championships, posting a 5-1-0 record with a 1.17 GAA and a .943 save percentage ... Named as the Best Goaltender at the tournament ... Led Finland to the Bronze Medal at the 2001 Under-18 World Championships and a Gold Medal at the 2000 Under-18 World Championships.

PERSONAL: Lives in Atlanta in the off-season ... Lists winning the 2002 Finish Elite League championship as his favorite hockey memory ... Would be working in the car business if he wasn't playing hockey.

CAREER TRANSACTIONS: Selected by the Thrashers in the first round, second overall, of the 2002 NHL Entry Draft.

was fifth in saves (1,667) and minutes (3,378) ... Named an

CAREER VS NHL

32

DANCEN VO MIL			
TEAM	GP	W-L-OT	GAA
ANAHEIM	2	1-1-0	3.03
ATLANTA	-	-	-
BOSTON	9	5-4-0	2.44
BUFFALO	12	6-4-1	3.22
CALGARY	23	2-1-0	3.33
CAROLINA	16	4-11-1	3.63
CHICAGO	1	0-1-0	2.03
COLORADO	4	3-0-0	1.80
COLUMBUS	1	0-1-0	2.03
DALLAS	3	1-1-0	3.09
DETROIT	3	1-2-0	3.69
EDMONTON	1	0-1-0	4.07
FLORIDA	22	12-5-4	2.42
LOS ANGELES	1	1-0-0	2.00
MINNESOTA	2	0-2-0	4.58
MONTREAL	10	5-4-1	2.74
NASHVILLE	2	2-0-0	2.40
NEW JERSEY	9	5-4-0	3.25
N.Y. ISLANDERS	9	4-3-1	3.80
N.Y. RANGERS	10	5-3-0	2.63
OTTAWA	12	5-5-0	2.79
PHILADELPHIA	9	0-8-1	3.84
PHOENIX	1	0-0-1	2.81
PITTSBURGH	10	6-2-2	2.53
SAN JOSE	2	0-2-0	4.52
ST. LOUIS	2	2-0-0	1.00
TAMPA BAY	20	11-5-3	2.25
TORONTO	7	2-5-0	2.99
VANCOUVER	3	1-2-0	2.64
WASHINGTON	18	10-6-2	2.80



CAREER HIGHLIGHTS

First NHL Game: 3/19/04 vs. FLA First NHL Victory: 3/19/04 vs. FLA Most Saves, Game: 49, 3/16/09 vs. WSH Most Shots Faced, Game: 50, 3/16/09 vs. WSH

 $\label{eq:30-or-More Shots Faced, Game: 128 games, last - 4/11/09 (35 shots) \\ \mbox{40-or-More Shots Faced, Game: 25, last - 3/16/09 vs. WSH (50 shots)}$

Longest Winning Streak: 5 games (4x), last - 3/6/09-3/16/09

Longest Unbeaten Streak: 5 games (4x), last - 3/6/09-3/16/09

Shutouts: 14, last – 3/10/09 at COL Overtime Record: 11-8-28 Shootout Record: 20-8 Shootout: 67 saves-90 shots, .744

Penalty Shots Record: 8 shots - 7 saves, last - 2/10/09 at TB

(Stamkos) - no goal

					REGI	ULAF	R SEAS	ON				PL	AYOFF	S			
Year	Team	League	GP	W	L	OT	MINS	GA	SO	GAA	GP	W	L	MINS	GA	SO	GAA
1998-99	Jokerit	Finland U-18	2	-	-	-	-	-	-	-	4	2	2	240	7	0	1.75
1999-00	Jokerit	Finland-Jr.	33	21	9	3	1974	86	2	2.61	12	9	3	758	14	4	1.11
2000-01	Jokerit	Finland-Jr.	31	20	9	1	1799	71	3	2.37	1	0	1	54	4	0	4.44
	Jokerit	Finland	4	3	0	0	189	6	0	1.90	-	-	-	-	-	-	-
2001-02	Jokerit	Finland-Jr.	6	5	1	0	360	11	1	1.83	-	-	-	-	-	-	-
	Jokerit	Finland	23	13	5	3	1242	37	4	1.79	11	8	3	623	18	3	1.73
2002-03	Jokerit	Finland	45	23	14	6	2635	87	5	1.98	10	6	4	626	17	2	1.63
2003-04	ATLANTA	NHL	4	4	0	0	239	5	1	1.25	-	-	-		-	-	
	Chicago	AHL	39	20	14	2	2192	88	3	2.41	10	6	4	663	23	1	2.08
2004-05	Chicago	AHL	57	38	17	2	3378	128	5	2.27	16	10	6	983	28	2	1.70
2005-06	ATLANTA	NHL	38	20	15	0	2166	106	2	2.94	-	-	-		-	-	
2006-07	ATLANTA	NHL	68	34	24	9	3934	183	4	2.79	2	0	2	118	11	0	5.59
2007-08	ATLANTA	NHL	48	17	22	5	2707	131	4	2.90	-	-	-		-	-	-
	Chicago	AHL	2	2	0	0	124	4	0	1.93	-	-	-	-	-	-	-
2008-09	ATLANTA	NHL	46	19	22	3	2624	134	3	3.06	-	-	-	-		-	-
NHL/Thra	shers Total	s (5 seasons)	204	94	83	17	11671	559	14	2.87	2	0	2	118	11	0	5.59

BRYAN LITTLE RIGHT WING

HT: 5-11 WT: 185 BORN: Nov. 12, 1987 SHOOTS: Right Edmonton, Alberta

2008-09 SEASON: Ranked fourth on the team with a career-high 51 points (31g, 20a) in 79 games during his second NHL season ... Tied for the team lead with 12 power play goals and ranked second in goals ... Placed third on the Thrashers with four game-winning tallies ... Set a career-high with three points (2g, 1a) in the Thrashers season-opening game on 10/10 vs. WSH ... Tied a career-high with two assists and earned a plus-3 rating on 11/6 vs. NYI ... Matched his career-high with three points (2g, 1a) on 11/7 at BUF ... Earned a careerhigh six-game point streak from 11/2-11/16, recording nine points (4g, 5a) in that stretch ... Recorded his first-career hat trick on 12/26 vs. CAR ... Earned eight points (7g, 1a) during a five-game point streak from 12/23-12/31 Appeared in the 2009 NHL YoungStars Game ... Skated in a career-high 21:06 on 1/29 vs. NYI ... Appeared in his 100th career game on 2/10 at TB ... Collected seven points (4g, 3a) during a four-game point/goal streak from 2/15-2/21, including three-straight two-point efforts from 2/15-2/19 ... Posted a four-game point streak (4g, 1a) from 3/6-3/12, his fourth streak of at least four games this season ... Scored his 30th goal of the season on 3/17 at PIT.

PROFESSIONAL CAREER: Appeared in 127 NHL games with the Thrashers, earning 67 points (37g, 30a) ... Recorded 25 points (9g, 16a) in 34 games with the Chicago Wolves (AHL) ... Helped the Wolves capture the 2008 Calder Cup Championship ... 2007-08: Earned 16 points (6g, 10a) in 48 games during his first NHL season ... Became the first player in Thrashers history to score a goal in his NHL debut on 10/5 vs. WSH ... Registered the first assist of his career on 10/13 vs. NJ ... Scored a goal in his first career shootout attempt on 10/30 at MTL ... Recorded three points (3a) over a two-game span from 11/3-11/6 ... Tallied two assists for the first multiple-point game of his career on 11/3 at TB ... Scored his first-career power play goal on 11/19 vs. TB ... Reassigned to the Chicago Wolves (AHL) on 12/11 ... Tallied 25 points (9g, 16a) in 34 games with the Wolves ... Earned an AHL season-high with four points (1g, 3a) on 1/12 vs. the Toronto Marlies ... Recalled by the Thrashers on 2/26 ... Recorded his second multiple-point game of the season with one goal and one assist on 3/19 vs. CAR ... Added 13 points (8g, 5a) in 24 Calder Cup Playoff games with the Wolves ... Scored his first AHL playoff goal on 4/16 vs. Milwaukee.


AMATEUR CAREER: Recorded 342 points (153g, 189a) in 247 games over four seasons with the Barrie Colts of the Ontario Hockey League (OHL) from 2003-04 to 2006-07 ... Topped 40 goals and 100 points over consecutive seasons from 2005-06 to 2006-07 ... 2006-07: Tied for sixth in the OHL with 107 points (41g, 66a) in 57 games with the Colts ... Finished sixth in the league in assists and was tied for 15th in goals ... Scored 10 game-winning goals to lead the Colts and tie for first in the OHL ... Led the team and tied for third in the league with six shorthanded goals ... Finished second on the team with a plus-31 rating ... Set a career-best with 32 multiple-point games, including five-or-more points on five occasions ... Recorded nine multiple-goal contests and 18 multipleassists games ... Set career highs with five assists and six points on 10/7 vs. Erie ... Named the OHL Player of the Week for the week ending 10/10 ... Recorded a careerbest five-game goal streak from 10/21-10/28 (7g) ... Recorded his only hat trick of the season and tallied five points on 11/17 at Oshawa ... Earned OHL Player of the Week award for period ending 11/21 ... Led the team with nine points, and ranked second with four goals and five assists in eight post-season games ... Member of the Eastern Conference team at the 2007 OHL All-Star Classic .. Made his AHL playoff debut with Chicago in Game Six of the West Division Finals on 5/12 vs. lowa ... Held scoreless in two post-season games with the Wolves ... 2005-06: Tied for sixth in the OHL with a career-high 109 points (42g, 67a) in 64 games with the Colts ... Ranked seventh in the league in assists and was tied for 11th in goals ... Set career highs for goals and assists ... Tied for second on the team with a plus-26 rating ... Ranked second on the Colts with 23 power play goals ... Tallied three shorthanded goals to tie for first on the team ... Registered 30 multiple-point games, including season-high four-point games on four occasions ... Recorded hat tricks on 10/10 at Belleville and on 11/12 vs. Brampton ... Earned a careerhigh eight-game assist streak from 11/19-12/9 (16a) ... Posted a career-high 21-game point streak from 11/21-1/12, tallying 42 points (16g, 26a) in that span Recorded 23 points (8g, 15a) in 14 post-season contests ... Eighth among OHL players and led the team in playoff scoring ... Led the Colts and tied for eighth in the league in assists ... Tied for second on the team in playoff goals Selected to play in the OHL All-Star Classic and the CHL Top Prospects Game ... 2004-05: Ranked second on the Colts with 68 points (36g, 32a) in 62 games ... Led the team and shared eighth in OHL in goals ... Tied for fourth on the Colts in assists and ranked third on the team with a plus-19 rating ... Honored as the OHL Player of the Week for the week ending 2/27 ... Tied for third on the team with six points, including a team-high five goals in four post-season contests ... Appeared in the OHL All-Star Classic 2003-04: Collected 58 points (34g, 24a) in 64 games during his rookie season with the Colts ... Led team in goals and ranked second in points ... Recorded a seasonhigh four assists and five points on 2/5 vs. Brampton ... Tallied a career-high four goals on 3/4 vs. Owen Sound ... Ranked third on Barrie with 10 points (5g, 5a) in 12 playoff games ... Tied for first on the team in playoff goals and was third in assists ... Named as OHL Rookie of the Year and was named to the OHL All-Rookie Team.

INTERNATIONAL CAREER: Has represented Canada in international competition on three occasions ... Led Canada to a Gold Medal at the 2007 World Junior Championships, tallying two points (1g, 1a) in six games ... Helped Canada capture the Gold Medal at the 2004 World Junior Cup, recording six points (4g, 2a) in five games ... Won the Gold Medal with Team Ontario at the 2004 World Under-17 Challenge.

PERSONAL: Born in Edmonton but grew up in Cambridge, Ontario ... Lists winning the 2007 World Junior Championships with Canada and winning the AHL's Calder Cup with Chicago as his favorite hockey memories ... Enjoys playing video games in his spare time.

CAREER TRANSACTIONS: Selected by the Thrashers in the first round, 12th overall, of the 2006 NHL Entry Draft.

CAREER VS NHL



CAREER HIGHLIGHTS

First NHL Game: 10/5/07 vs. WSH First NHL Goal: 10/5/07 vs. WSH (Kolzig)

First NHL Assist: 10/13/07 vs. NJ Most Goals, Game: 3, 12/26/08 vs. CAR

Most Assists, Game: 2 (2x), last – 11/6/08 vs. NYI Most Points, Game: 3 (3x), last – 12/26/08 vs. CAR (3g)

Most Penalty Minutes, Game: 6, 3/24/09 at MTL Most Shots, Game: 6 (3x), last – 12/30/08 at TOR Most Time On Ice, Game: 21:06, 1/29/09 vs. NYI

Longest Point Scoring Streak: 6 games, 11/2/08-11/16/08 (4g, 5a)
Longest Goal Scoring Streak: 4 games (2x), last – 2/15/09-2/21/09 (4g)

Longest Assist Streak: 4 games, 11/6/08-11/14/08 (5a)

Hat Tricks: 1, 12/26/08 vs. CAR

Multiple-Point Games: 13 (3, 3-point; 10, 2-point)

Penalty Shots: None Shootout Attempts: 2-8, 25%

						F	REGU	LAR	SEAS	SON					PL	AYOI	FFS	
Year	Team	League	GP	G	Α	PTS	PIM	+/-	PP	SH	GW	S	ATOI	GP	G	Α	PTS	PIM
2003-04	Barrie	OHL	64	34	24	58	18	-	-	-	-	-	-	12	5	5	10	7
2004-05	Barrie	OHL	62	36	32	68	34	-	-	-	-	-	-	4	5	1	6	2
2005-06	Barrie	OHL	64	42	67	109	99	-	-	-	-	-	-	14	8	15	23	19
2006-07	Barrie	OHL	57	41	66	107	77	-	-	-	-	-	-	8	4	5	9	8
	Chicago	AHL	-	-	-	-	-	-	-	-	-	-	-	2	0	0	0	0
2007-08	ATLANTA	NHL	48	6	10	16	18	-2	2	0	1	76	15:36	-	-			
	Chicago	AHL	34	9	16	25	10	-	-	-	-	-	-	24	8	5	13	10
2008-09	ATLANTA	NHL	79	31	20	51	24	-5	12	0	4	172	16:55	-				
NHL/Thra	ashers Totals (2 seasons)	127	37	30	67	42	-7	14	0	5	248	16:26	-	-		-	

NATHAN OYSTRICK

HT: 6-0 WT: 205 BORN: Dec. 17, 1982

SHOOTS: Left Regina, Saskatchewan

2008-09 SEASON: Recorded 12 points (4g, 8a) in 53 games during his first NHL season ... Made his NHL debut on 10/14 vs. MIN ... Posted his first NHL point with an assist on 11/25 at TOR and scored his first NHL goal on 11/26 at WSH ... Earned his first-career multiple-point game with two points (1g, 1a) on 11/28 vs. NSH ... Registered a season-high three-game point streak from 11/25-11/28, earning four points (2g, 2a) ... Tied a season-high with two points (1g, 1a) on 12/13 at BOS ... Posted three points (1g, 2a) over a two-game span from 12/13-12/16 ... Earned a season-high plus-3 rating, skated in a season-high 20:36 and recorded his 10th point of the season (1a) on 3/12 at EDM.

PROFESSIONAL CAREER: Appeared in 53 NHL games with Atlanta, recording 12 points (4g, 8a) ... Recorded 91 points (30g, 61a) in 162 career games with the Chicago Wolves (AHL) ... Added 17 points (3g, 14a) in 39 AHL Calder Cup Playoff games, helping the Wolves capture the 2008 Calder Cup ... 2007-08: One of just three Wolves to appear in all 80 regular-season games, recording 43 points (15g, 28a) ... Ranked second among Chicago defensemen and 13th among league defensemen in points ... Named the Wolves' 2007-08 American Specialty/AHL Man of the Year and the 2007-08 Dan Snyder Man of the Year for his outstanding commitment to the Chicago community and local charities ... Scored goals in back-to-back games (2g) on 12/7 and 12/8 ... Matched his career-high with three points (1g, 2a) on 1/4 at Rockford and 11/24 at Rockford ... Registered a season-high four-game point streak from 1/18-1/25, recording five points (2g, 3a) in that stretch ... Ranked sixth among AHL defensemen and second among Wolves defensemen with a post-season career-high 11 points (3g, 8a) in 24 games while helping Chicago capture the 2008 Calder Cup Championship ... Scored his first professional postseason goal, on the power play, on 5/11 at Rockford ... Scored the first goal in the Wolves Calder Cup clinching game on 6/10 vs. Wilkes-Barre/Scranton ... 2006-07: Led team defensemen and third among AHL defensemen, with 47 points (15g, 32a) in 80 games ... Among two Wolves to play in all 80 contests ... Led team's defensemen and was tied for seventh among league defensemen in assists ... Third among team's defensemen, fifth among AHL defensemen and third among Wolves rookies in goals ... Tallied five game-winning goals to top AHL rookie defensemen, tie for fourth among AHL rookies, tie for 17th overall in the league and rank second on club ... Second among team's defensemen and tied for third on the Wolves with a plus-17 rating ... Tallied first AHL goal on 10/20 at San Antonio ... Scored career-best two goals on 10/24 vs. against Manitoba ... Earned 11 multiple-point games, including a career-high two goals and three points on 1/5 at Omaha ... Recorded a career-best four-game assist streak from 1/13-1/20 (5a) ... Posted a pair of career-best four-game point streaks from 1/13-1/20 (5a) and 2/2-2/7 (1g, 3a) ... Earned a career-best, plus-four rating on 1/19 at Peoria ... Represented Canadian Team at 2007 AHL All-Star Classic ... Ranked third among team rookies with six points (6a) in 15 AHL playoff games ... Named an AHL Second Team All-Star and to the AHL All-Rookie Team.

AMATEUR CAREER: Registered 89 points (26g, 63a) and 269 penalty minutes in 151 games over his four-year career at Northern Michigan from 2002-03 to 2005-06 ... Finished career with a plus-37 rating, including plus ratings for all four collegiate seasons ... 2005-06: Topped Northern Michigan defensemen, tied for fifth on club, ranked sixth among CCHA defensemen and shared 12th among all NCAA Division I defensemen with 29 points (9g, 20a) in 38 games ... Named a CCHA First-Team All-Star and was among three finalists for CCHA Best Defensive Defenseman Award ... Led team defensemen, was sixth overall, tied for fourth among CCHA defensemen and was tied for ninth among Division I defensemen in goals ... Set career-highs in goals and points, and matched career-best in assists ... Set career-high with six power play goals to lead team's defensemen and tie for second on team ... Second on club and first among defensemen with three game-winning goals to tie career high ... Matched a career-high with two assists on 1/21 vs. Notre Dame and on 3/10 vs. Nebraska-Omaha ... 2004-05: Recorded 20 points (7g, 13a) and 87 penalty minutes in a career-best 40 games with Northern Michigan ... Served as team captain ... Shared ninth among CCHA defensemen, topped club's defensemen and was seventh on team in points ... Winner of CCHA Defensive Defenseman Award ... Named to CCHA All-Conference First Team ... Tied for 14th among league defenders, led Wildcat defensemen and tied for sixth on the team in assists ... Posted a plus-23 rating to share second among CCHA defensemen, tied for third overall in league and led club ... Recipient of Northern Michigan's Best Defenseman and Plus/Minus awards ... Among three Wildcats to play in all 40 games ... Tallied his first collegiate hat trick with three first-period goals on 11/4 at Michigan Tech ... Recorded a seasonbest four-game point streak from 2/17-2/26 (1g, 3a) ... Tied a career-high with two assists on 3/12 vs. Western Michigan ... 2003-04: Ranked second on Northern Michigan, led club's defensemen and was third among CCHA defensemen with 28 points (8g, 20a) in 39 games .. Named to the CCHA All-Conference Second Team ... Set a career-high in assists ... Tied for second among league defensemen and led club in assists ... Topped team with a career-best 98 penalty minutes ... Tied for the team lead and tied for ninth in CCHA with career-best, three game-winning goals ... Set a career-high with an eight-game point streak (2g, 7a) from 11/8-12/12 ... 2002-03: Registered 12 points (2g, 10a) and 26 penalty minutes in 34 games for Northern Michigan ... Ranked fourth among Northern Michigan defensemen, was fifth among team's freshmen and seventh among the club's underclassmen in scoring ... Tied for fourth on club with a plusseven rating.

PERSONAL: He and his wife, Lindsay, spend their offseasons in Atlanta ... Lists winning the AHL's Calder Cup with Chicago in 2008 as his favorite hockey moment ... Enjoys golfing and listening to music in his spare time.

CAREER TRANSACTIONS: Selected by the Thrashers in the seventh round, 198th overall, of the 2002 NHL Entry Draft.

ğ	NAME OF TAXABLE PARTY.			-	-	
	CAREER VS NH	L				
	TEAM	GP	G	Α	PTS	
	ANAHEIM	-	-	-	-	
	ATLANTA	-	-	-	-	
	BOSTON	3	1	1	2	
	BUFFALO	2	0	0	0	
	CALGARY	1	0	0	0	
	CAROLINA	4	0	0	0	
-	CHICAGO	-	-	-	-	
	COLORADO	1	0	0	0	
	COLUMBUS	1	0	0	0	
	DALLAS	-	-	-	-	THRASHERS
	DETROIT	1	0	0	0	EAST
	EDMONTON	1	0	1	1	73
	FLORIDA	3	0	1	1	
	LOS ANGELES	1	0	0	0	
	MINNESOTA	1	0	0	0	
	MONTREAL	3	0	0	0	
	NASHVILLE	1	1	1	2	
	NEW JERSEY N.Y. ISLANDERS	3	0	0	0 1	
	N.Y. ISLANDERS N.Y. RANGERS	4	0	1	1	
	N.Y. KANGERS OTTAWA	3	1	1	2	
	PHILADELPHIA	ა 1	0	0	0	
	PHOENIX	1	0	0	0	
	PITTSBURGH	4	0	0	0	
	SAN JOSE	4	-	-	-	
	ST. LOUIS	1	0	0	0	
	TAMPA BAY	4	0	0	0	
	TORONTO	3	0	1	1	
	VANCOUVER	1	0	0	0	
	WASHINGTON	2	1	0	1	
	***************************************	2		U	'	

CAREER HIGHLIGHTS

First NHL Game: 10/14/08 vs. MIN
First NHL Goal: 11/26/08 at WSH (Theodore)
First NHL Assist: 11/25/08 at TOR

Most Goals, Game: 1 (4x), last – 3/28/09 vs. OTT Most Assists, Game: 1 (8x), last – 4/3/09 vs. FLA Most Points, Game: 2 (2x), last – 12/13/08 at BOS

Most Points, Game: 2 (2x), last – 12/13/08 at BOS Most Penalty Minutes, Game: 9, 3/28/09 vs. OTT Most Shots, Game: 4 (2x), last – 12/18/08 vs. PIT

Penalty Shots: None Shootout Attempts: None

Most Time On Ice, Game: 20:36, 3/12/09 at EDM

Longest Point Scoring Streak: 3 games, 11/25/08-11/28/08 (2g, 2a)
Longest Goal Scoring Streak: 2 games, 11/26/08-11/28/08 (2g)
Longest Assist Streak: 2 games (2x), 12/13/08-12/16/08 (2a)

Hat Tricks: None

Multiple-Point Games: 2 (2, 2-point)

			REGULAR SEASON										PL/	AYOF	FS			
Year	Team	League	GP	G	Α	PTS	PIM	+/-	PP	SH	GW	S	ATOI	GP	G	Α	PTS	PIM
2002-03	Northern Mich.	CCHA	34	2	10	12	26	-	-	-	-	-	-	-	-	-	-	-
2003-04	Northern Mich.	CCHA	39	8	20	28	98	-	-	-	-	-	-	-	-	-	-	-
2004-05	Northern Mich.	CCHA	40	7	13	20	87	-	-	-	-	-	-	-	-	-	-	-
2005-06	Northern Mich.	CCHA	38	9	20	29	58	-	-	-	-	-	-	-	-	-	-	-
	Chicago	AHL	2	0	1	1	4	-	-	-	-	-	-	-	-	-	-	-
2006-07	Chicago	AHL	80	15	32	47	105	-	-	-	-	-	-	15	0	6	6	16
2007-08	Chicago	AHL	80	15	28	43	112	-	-	-	-	-	-	24	3	8	11	35
2008-09	ATLANTA	NHL	53	4	8	12	50	-2	0	0	0	43	15:44	-	-			
NHL/Thra	shers Totals (1	season)	53	4	8	12	50	-2	0	0	0	43	15:44	-	-	-	-	-

ONDREJ PAVELEG

GOALTENDER HT: 6-3 WT: 220 Born: Aug. 31, 1987

CATCHES: Left Kladno, Czech Republic

2008-09 SEASON: Appeared in 40 games with Chicago (AHL), earning an 18-20-2 record with three shutouts, a 2.58 GAA and a .914 save percentage ... Set new career bests for shutouts, GAA and save percentage ... Also appeared in 12 NHL games with Atlanta, posting a 3-7-0 record with a 3.61 GAA and a .880 save percentage ... Earned four consecutive wins with Chicago from 10/17-10/25, recording one shutout, a 1.50 GAA and a .945 save percentage during that span ... Earned his second shutout of the season with a 35-save performance on 10/29 vs. Providence ... Earned his first recall of the season by Atlanta on 11/1 ... Earned a 2-0-0 record in three appearances during his first stint with the Thrashers ... Reassigned to Chicago on 11/10 and recalled two days later for the second time this season ... Appeared in six games with Atlanta during his second recall from 11/12-12/19 ... Returned to the Wolves lineup on 12/21 vs. Rockford and won four straight starts from 2/21-3/1, recording one shutout, a 0.75 GAA and a .978 save percentage in that span ... Recalled by Atlanta for the third time on 4/5 and played one game on 4/7 vs. WSH.

PROFESSIONAL CAREER: Appeared in 19 NHL games with the Thrashers, posting a 6-10-0 record with a 3.42 GAA and a .890 save percentage ... Earned a 51-36-5 record with five shutouts, a 2.69 GAA and a .912 save percentage in 92 career games with Chicago (AHL) ... Appeared in 24 post-season games with Chicago, earning a 16-8 record with two shutouts, a 2.34 GAA and a .921 save percentage, while helping the Wolves capture the 2008 Calder Cup Championship ... 2007-08: Posted a 33-16-3 record with two shutouts, a 2.77 GAA and a .911 save percentage in 52 games with the Chicago Wolves (AHL) Ranked first among rookies and second overall in the AHL in wins ... Earned his first AHL win in his debut on 10/6 at Houston ... Recalled by Atlanta on 10/19 ... Posted a 3-3-0 record with a 3.11 GAA and a .904 save percentage in seven appearances with the Thrashers ... Made his NHL debut in relief duty on 10/20 at TB ... Collected his first NHL win in his first start on 11/3 at TB ... Posted a three-game winning streak from 11/3-11/9, earning a 1.98 GAA and a .942 save percentage during that stretch ... Reassigned to the Wolves on 12/1 ... Recorded a seasonhigh seven-game winning streak from 12/13-1/2, posting a 2.66 GAA and a .911 save percentage in those games ... Posted his first professional shutout on 2/8 at lowa ... Named the AHL Goaltender of the Month for February ... Earned his second shutout of the season on 4/5 vs. Quad City ... Earned a 16-8 record with two shutouts, a 2.34 GAA and a .921 save percentage in 24 playoff games while leading the Wolves to the 2008 Calder Cup Championship ... Allowed one-or-fewer goals nine times and two-or-fewer 13 times during the post-season ... Set a franchise record and became just the third goalie in AHL history to record 16 wins in a single post-season ... Made his professional playoff debut on 4/16 vs. Milwaukee ... Collected his first playoff win on 4/18 vs. Milwaukee ... Made 30 saves on 4/26 vs. Milwaukee to post his first professional playoff shutout ... Posted a five-game winning streak from 5/11-5/20 ... Made 25 saves in the Wolves Calder Cup-clinching win on 6/10 vs. Wilkes-Barre.

AMATEUR CAREER: Earned a 55-29 record with four shutouts and a 2.51 GAA in two seasons with Cape Breton (QMJHL) from 2005-06 to 2006-07 ... 2006-07: Posted a 28-11 with one shutout, a 2.52 GAA and a .908 save percentage in 43 games with Cape Breton ... Led QMJHL goaltenders in GAA and finished third in save percentage ... Earned the QMJHL's Jacques Plante Trophy with the lowest GAA among league goalies for the second consecutive season ... Named a QMJHL First-Team All-Star ... Earned a career-high in wins, which tied for fifth in the league ... Ranked 12th in the league with 2,335 minutes played ... Named the QMJHL's Player of the Month for January after posting a 4-0 record, a 1.49 GAA, .951 save percentage and one shutout in four games ... Named the Canadian Hockey League's Goaltender of the Week for the period ending 1/31 ... Earned an 11-5 record and led league goaltenders with a 2.29 GAA and .920 save percentage in 16 post-season games to help the Screaming Eagles reach the league semifinals ... 2005-06: Made his North American debut with Cape Breton, posting a 27-18 record, three shutouts, a 2.51 GAA and a .929 save percentage in 47 games ... Named the QMJHL's Best Goaltender, Defensive Rookie of the Year and Rookie of the Year ... Selected as a QMJHL First-Team All-Star ... Named to the QMJHL All-Rookie Team ... Ranked second among rookie goalies in GAA and minutes ... Selected as the QMJHL Defensive Player of the Week for 10/17-10/23, posting a 2-0 record, 1.50 GAA and .961 save percentage in that span ... Named QMJHL Rookie of the Month for February after going 7-2 with a 2.11 GAA and a .938 save percentage ... Posted a 4-5 record with a 2.25 GAA and a 926 save percentage in nine playoff games ... Led all rookie goalies in playoff wins, saves (239) and minutes (506).

EUROPEAN CAREER: Spent two seasons with Kladno organization in Czech Republic from 2003-04 to 2004-05 ... 2004-05: Recorded a 2.31 GAA with seven shutouts and .929 save percentage in 39 games with Kladno of the Czech Republic Junior League ... Earned one shutout and a 2.45 GAA in 10 playoff games ... 2003-04: Posted a 2.22 GAA and three shutouts with Kladno's under-17 team.

INTERNATIONAL COMPETITION: Posted a 2-3-0 record, a 3.28 GAA and a .889 save percentage in five games to help the Czech Republic to a fifth-place finish at the 2007 World Junior Championships ... Helped the Czech Republic to fourth place at the 2005 World Under-18 Championships, posting a 4-3-0 record, a 2.05 GAA and a .931 save percentage ... Ranked second among tournament goalies in GAA and was third in save percentage.

PERSONAL: Lists playing his first NHL game as his most memorable hockey moment. .. Enjoys playing tennis, golf and soccer in his spare time ... Both his father and sister are hockey coaches in Czech Republic ... Resides in Kladno, Czech Republic, during the off-season ... Was a fan of Dominik Hasek growing up ... If he weren't playing hockey, would have like to have played pro soccer.

CAREER TRANSACTIONS: Selected by the Thrashers in the second round, 41st overall, of the 2005 NHL Entry Draft.



CAREER HIGHLIGHTS

First NHL Game: 10/20/07 at TB
First NHL Victory: 11/3/07 at TB
Most Saves, Game: 36, 11/9/07 at FLA

Most Shots Faced, Game: 39, 11/10/07 vs. CAR 30-or-More Shots Faced, Game: 5, last – 11/24/07 at PIT

40-or-More Shots Faced, Game: None

Longest Winning Streak, Career: 3 games, 11/3/07-11/9/07

Shutouts: None Overtime Record: 1-0-0 Shootout Record: None Shootout: None

Penalty Shots Record: None

					REGI	ULAF	SEAS		PLAYOFFS								
Year	Team	League	GP	W	L	OT	MINS	GA	SO	GAA	GP	W	L	MINS	GA	SO	GAA
2003-04	Kladno	Czech U-17	38	-	-	-	2079	77	3	2.22	2	-	-	67	7	0	6.27
2004-05	Kladno	Czech Jr.	39	-	-	-	2218	85	7	2.30	10	-	-	587	24	1	2.45
	HK LEV Sla	ny Czech-3	1	-	-	-	60	4	0	4.00	-	-	-	-	-	-	-
2005-06	Cape Breton	n QMJHL	47	27	18	0	2578	108	3	2.51	9	4	5	507	19	0	2.25
2006-07	Cape Breton	n QMJHL	43	28	11	0	2335	98	1	2.52	16	11	5	970	37	2	2.29
2007-08	ATLANTA	NHL	7	3	3	0	347	18	0	3.11	-	-			-	-	-
	Chicago	AHL	52	33	16	5	3033	140	2	2.77	24	16	8	1438	56	2	2.34
2008-09	ATLANTA	NHL	12	3	7	0	599	36	0	3.61	-	-			-	-	-
	Chicago	AHL	40	18	20	2	2417	104	3	2.58	-	-	-	-	-	-	-
NHL/Thra	shers Totals	(2 seasons)	19	6	10	0	946	54	0	3.42	-	-	-	-	-	-	-



RICH PEVERLEY

HT: 6-0 WT: 200 Born: July 8, 1982

SHOOTS: Right Guelph, Ontario

2008-09 SEASON: Tallied 44 points (15g, 29a) in 66 games with Nashville and Atlanta ... Set new career-highs in games played, points, goals, assists, power play goals (2), shorthanded goals (one), game-winning goals (5) and plus/minus rating (plus-13) ... Made his season debut with the Predators on 10/10 at STL ... Posted two assists on 10/15 at DAL ... Earned a three-game point streak from 10/15-10/18, recording four points (1g, 3a) in those games ... Claimed off waivers by the Thrashers on 1/10 ... Recorded 35 points (13g, 22a) in 39 games with Atlanta ... Made his Thrashers debut on 1/14 vs. OTT ... Earned a career-high three points (1g, 2a) in his second game with Atlanta on 1/16 vs. TOR ... Posted a career-high three assists on 1/17 at NSH ... Recorded points in four straight games from 1/16-1/21, collecting eight points (2g, 6a) in those games ... Tied his career-high with three points (1g, 2a) on 1/29 vs. NYI ... Scored the first shorthanded goal of his career on 2/24 vs. COL ... Scored a career-high two goals, including his fourth game-winner of the season, on 2/28 vs. CAR ... Recorded points in three straight games from 3/6-3/10, tallying three points (2g, 1a) in those contests ... Appeared in his 100th NHL game on 3/16 vs. WSH ... Tied a career-high with two goals on 4/3 at FLA.

PROFESSIONAL CAREER: Recorded 55 points (20g, 35a) in 112 career NHL games with Nashville and Atlanta ... Appeared in six Stanley Cup Playoff games with Nashville, collecting two assists ... Earned 168 points (56g, 112a) in 177 career American Hockey League games with Portland and Milwaukee ... Appeared in 80 ECHL games with South Carolina and Reading, posting 73 points (34g, 39a) ... 2007-08: Recorded 10 points (5g, 5a) in 33 NHL games over three stints with the Predators ... Appeared in 45 games with the AHL's Milwaukee Admirals, posting 54 points (14g, 40a) ... Began the season in Milwaukee and recorded points in the each of the first six games of the season, earning 11 points (2g, 9a) during that span ... Recalled by Nashville on 10/27 and made his season debut that night vs. FLA ... Appeared in five NHL games before returning to Milwaukee on 11/8 vs. Houston ... Earned a five-game point streak (2g, 5a) from 12/14-12/22 ... Collected a season-high four assists on 12/31 at Rockford ... Returned to the NHL on 1/15 vs. CGY ... Recorded his first NHL point (1a) of the season on 1/19 at STL ... Scored his first goal of the season with Nashville on 1/24 at PHX ... Earned his first career multiple-point game (1g, 1a) on 2/10 at PHX ... Named to the 2008 AHL All-Star Classic, but missed the event to due his NHL recall ... Returned to the Admirals lineup on 2/19 vs. Quad City ... Tied his season-high with four points (1g, 3a) on 2/21 at lowa and on 3/1 at Chicago ... Recorded points in each of his final five AHL games of the season from 2/27-3/8, posting 12 points (4g, 8a) during that stretch ... Recalled by Nashville for the third time on 3/10 ... Scored his first career game-winning goal on 3/15 at DET ... Earned his second multiple-point game (1g, 1a) on 4/1 at STL ... Earned two assists in six Stanley Cup Playoff games ... 2006-07: Collected one assist in 13 NHL games with Nashville and 68 points (30g, 38a) in 66 AHL games with Milwaukee ... Recorded points in each of the Admirals first five games (1g, 4a) ... Established a season-high with three points (1g, 2a) on 11/22 at Rochester ... Registered a career-high 15-game point streak from 11/29-12/27, earning 21 points (8g, 13a) during that streak ... Recorded at least one point in 14-of-15 games during the month of December, totaling 21 points (9g, 12a) during the month ... Earned his first-career NHL recall on 3/4 and made his NHL debut that night at ANA, recording one assist in the game ... Reassigned to Milwaukee on 4/2 and appeared in four playoff games, earning three points (1g, 2a) ... 2005-06: Recorded 46 points (12g, 34a) in 65 AHL games with Milwaukee ... Appeared in 11 ECHL games with Reading, posting 15 points (4g, 11a) ... Ranked third on the Admirals in assists and was fourth in points ... Earned a season-high three points on 12/3 at Grand Rapids (1g, 2a) and 1/27 at Cleveland (1g, 2a) ... 2004-05: Recorded 58 points (30g, 28a) in 69 games with South Carolina (ECHL) and played in one game with Portland (AHL) during his first professional season ... Ranked second on South Carolina in goals and fourth in points.

AMATEUR CAREER: Earned 117 points (44g, 73a) in 138 games over four seasons with St. Lawrence University (ECAC) from 2000-01 to 2003-04 ... 2003-04: Led his team and tied for second in ECAC scoring with 42 points (17g, 25a) ... Set collegiate career-highs for points, goals, assists and games played (41) ... 2002-03: Led St. Lawrence and tied for 10th in the ECAC with 38 points (15g, 23a) in 34 games ... 2001-02: Led the team and tied for 10th in the ECAC with 31 points (10g, 21a) in 34 games ... 2000-01: Recorded six points (2g, 4a) in 29 games during his freshman season.

PERSONAL: He and his wife, Nathalie, have one daughter, Isabelle, and reside in Guelph, Ontario in the off-season ... Lists his first NHL game as his most memorable hockey moment ... If he weren't playing hockey, would like to be a professional race car driver ... Enjoys watching soccer in his spare time ... Lists Jeremy Roenick as his favorite player growing up.

CAREER TRANSACTIONS: Signed by Nashville as a free agent on Jan. 17, 2007 ... Claimed by the Thrashers off waivers from Nashville on Jan. 10, 2009.

CAREER VS NHL TEAM GP PTS G ANAHEIM ATLANTA **BOSTON BUFFALO** CALGARY CAROLINA CHICAGO COLORADO COLUMBUS DALLAS **DETROIT EDMONTON FLORIDA** LOS ANGELES MINNESOTA MONTREAL NASHVILLE **NEW JERSEY** N.Y. ISLANDERS N.Y. RANGERS OTTAWA PHILADELPHIA **PHOENIX PITTSBURGH** SAN JOSE ST. LOUIS TAMPA BAY **TORONTO** VANCOUVER WASHINGTON

CAREER HIGHLIGHTS

First NHL Game: 3/4/07 at ANA

First NHL Goal: 1/24/08 at PHX (Bryzgalov)

First NHL Assist: 3/4/07 at ANA

Most Goals, Game: 2 (2x), last – 4/3/09 at FLA

Most Assists, Game: 3, 1/17/09 at NSH

Most Points, Game: 3 (3x), last - 1/29/09 vs. NYI (1g, 2a)

Most Penalty Minutes, Game: 5, 12/9/08 vs. VAN Most Shots, Game: 6 (2x), last – 4/3/09 at FLA

Most Time On Ice, Game: 23:09, 3/14/09 at BUF

Longest Point Scoring Streak: 4 games, 1/16/09-1/21/09 (2g, 6a) Longest Goal Scoring Streak: 3 games, 2/24/09-2/28/09 (4g) Longest Assist Streak: 3 games, 3/24/09-3/28/09 (4a)

Hat Tricks: None

Multiple-Point Games: 11 (3, 3-point; 8, 2-point)

Penalty Shots: None Shootout Attempts: 2-8, 25%

			REGULAR SEASON												PLAYOFFS						
Year	Team	League	GP	G	Α	PTS	PIM	+/-	PP	SH	GW	S	ATOI	GP	G	Α	PTS	PIM			
2000-01	St. Lawrence	ECAC	29	2	4	6	4	-	-	-	-	-	-	-	-	-	-	-			
2001-02	St. Lawrence	ECAC	34	10	21	31	18	-	-	-	-	-	-	-	-	-	-	-			
2002-03	St. Lawrence	ECAC	34	15	23	38	12	-	-	-	-	-	-	-	-	-	-	-			
2003-04	St. Lawrence	ECAC	41	17	25	42	34	-	-	-	-	-	-	-	-	-	-	-			
2004-05	Portland	AHL	1	0	0	0	0	-	-	-	-	-	-	-	-	-	-	-			
	South Carolina	ECHL	69	30	28	58	72	-	-	-	-	-	-	4	2	2	4	6			
2005-06	Milwaukee	AHL	65	12	34	46	44	-	-	-	-	-	-	21	2	9	11	18			
	Reading	ECHL	11	4	11	15	4	-	-	-	-	-	-	-	-	-	-	-			
2006-07	Nashville	NHL	13	0	1	1	0	-1	0	0	0	9	7:31	-	-		-	-			
	Milwaukee	AHL	66	30	38	68	62	-	-	-	-	-	-	4	1	2	3	8			
2007-08	Nashville	NHL	33	5	5	10	8	4	0	0	2	43	10:20	6	0	2	2	0			
	Milwaukee	AHL	45	14	40	54	50	-	-	-	-	-	-	3	1	0	1	0			
2008-09	Nashville	NHL	27	2	7	9	15	-3	0	0	0	42	12:07	-	-		-	-			
	ATLANTA	NHL	39	13	22	35	18	16	2	1	5	75	18:49	-	-		-	-			
NHL Tota	IHL Totals (3 seasons) 112 2					55	41	16	2	1	7	169	13:24	6	0	2	2	0			
Thrasher	Thrashers Totals (1 season)				22	35	18	16	2	1	5	75	18:49	-		-	-				

MARTY REASONER GENTER

14

SHOOTS: Left Honeoye Falls, New York

2008-09 SEASON: Earned 30 points (14g, 16a) in 79 games during his first season in Atlanta ... Ranked seventh on the Thrashers in points and goals and was ninth in assists ... Set a career-high in goals ... Recipient of the 2009 Thrashers Players' Player Award, an award voted on by the players and given annually to the Thrasher who best exemplifies what being a "team player" is all about ... Scored his first goal and earned a plus-2 rating in his Thrashers debut on 10/10 vs. WSH ... Scored a seasonhigh two goals on 11/9 at CAR ... Posted three points (2g, 1a) over two games from 11/9-11/14 ... Appeared in his 500th career game on 12/26 vs. CAR ... Tied a seasonhigh with two points (1g, 1a) on 2/16 at LA ... Earned points in three straight games from 2/24-2/28, posting three points (1g, 2a) in those contests ... Tallied his 200th career point with the game-winning overtime goal on 3/12 at EDM ... Scored goals in back-to-back games from 3/12-3/14 ... Set a season-high with two assists on 4/11 vs. TB ... Finished the season with points in three straight games, collecting four points (1g, 3a) in those contests.

PROFESSIONAL CAREER: Tallied 206 points (78g, 128a) in 544 NHL games with St. Louis, Boston, Edmonton and Atlanta ... Recorded eight points (6g, 2a) in 23 career Stanley Cup Playoff games with the Blues and Oilers ... 2007-08: Recorded 25 points (11g, 14a) and 50 penalty minutes in 82 games with Edmonton ... One of five Oilers to play in all 82 games ... Led team forwards with 3:10 of shorthanded ice time per game ... Ranked 10th on the Oilers in goals and 11th in overall scoring ... Scored his first goal of the season on 11/20 vs. VAN ... Scored a goal in two consecutive games (2g) from 2/16-2/19 ... Recorded his first multiple-point game of the season with two points (1g, 1a) on 3/15 at PHX ... Recorded a seasonhigh three points (1g, 2a) on 3/22 vs. COL ... 2006-07: Recorded 20 points (6g, 14a) and 60 penalty minutes in 72 games with the Oilers ... Ranked 10th on the team in scoring and ninth in assists ... Ranked second on the team in face-off winning percentage (54.6%) and won 418-of-765 face-offs ... Recorded seven points (3g, 4a) over a sevengame span from 11/12-11/30 ... Earned a pair of seasonhigh three-game point streaks from 11/12-11/16 (1g, 2a) and 11/24-11/30 (2g, 2a) ... Tallied a season-high two points (1g, 1a) on 11/24 vs. CHI ... Tied a season-high with two points (1g, 1a) on 2/1 at VAN ... Returned to the lineup and scored the game-deciding shootout goal on 3/23 vs. COL after missing nine games with a shoulder injury ... 2005-06: Recorded 34 points (11g, 23a) in 77 games with Edmonton and Boston ... Recorded 26 points (9g, 17a) in 58 games with the Oilers prior to being traded ... Earned his 100th career NHL point with a goal on 10/18 vs. PHX .. Traded to Boston on 3/9 ... Tallied 8 points (2g, 6a) in 19 games with the Bruins ... Appeared in his 300th career NHL game on 3/24 at NJ ... 2004-05: Appeared in 11 games with EC Salzburg of the Austrian National League, recording nine points (5g, 4a) for the Red Bulls ... 2003-04: Posted eight points (2g, 6a) and a plus-5 rating in 17 games with Edmonton ... Missed 65 games due to injury ... Recorded eight points (2g, 6a) during a nine-game span from 10/16-11/6 ... Missed 27 games with a hairline fracture of his left ankle from 11/10-1/5 ... Returned to the lineup on 1/8 vs. NYI and appeared in four games before missing the season's final 38 contests with a knee injury ... 2002-03: Posted 31 points (11g, 20a) in 70 games with Edmonton ... Led the team in plus/minus with a plus-19 rating and was fourth with four shorthanded points (2g, 2a) . Ranked second on the Oilers in face-off percentage at 53.5% (518-of-968) ... Appeared in his 200th career NHL game on 2/27 at STL ... Made his Oilers playoff debut and tallied one goal in six post-season contests ... 2001-02: Posted 11 points (6g, 5a) with 41 penalty minutes in 52 games during his first season in Edmonton ... Earned two points (1g, 1a) on 11/9 at CBJ ... 2000-01: Split season between St. Louis and the Blues AHL affiliate in Worcester ... Had three stints with the Blues, recording 13 points (4g, 9a) in 41 games ... Tallied 35 points (17g, 18a) in 35 games with Worcester ... Scored on a penalty shot on 2/26 vs. SJ (Nabokov) ... Appeared in 10 of the Blues 15 playoff games, recording four points (3g, 1a) and helping St. Louis to the Western Conference Finals ... 1999-00: Split the season between St. Louis and Worcester ... Recorded 24 points (10g, 14a) in 32 games with the Blues and added 51 points (23g, 28a) in 44 contests with the IceCats ... Tallied a career-high four assists on 3/15 at PHX ... Made his playoff debut with the Blues and collected three points (2g, 1a) in seven games ... 1998-99: Began his NHL career with the Blues, tallying 10 points (3g, 7a) in 22 games ... Made his NHL debut on 10/10 at BOS ... Earned his first NHL point with an assist on 10/12 at NYR and scored his first NHL goal on 10/16 at DET.

AMATEUR CAREER: Played three seasons with the Boston College Eagles (Hockey East) from 1995-96 to 1997-98, posting 162 points (69g, 93a) in 111 games ... 1997-98: Tallied 73 points (33g, 40a) in 42 games with the Eagles ... Led Hockey East in points and goals ... Named to the NCAA Championship All-Tournament Team, NCAA East First All-American Team and Hockey East First All-Star Team ... 1996-97: Earned 44 points (20g, 24a) in 35 games during his sophomore season ... Named to the Hockey East First All-Star Team ... 1995-96: Appeared in 34 games with BC as a freshman, recording 45 points (16g, 29a) ... Named the Hockey East Rookie of the Year.

INTERNATIONAL CAREER: Represented the United States at the 1996 and 1997 World Junior Championships and at the 2002, 2003 and 2006 World Championships.

PERSONAL: He and his wife, Katie, have a daughter, Allie, and spend their offseasons in Cape Cod ... Lists his favorite hockey memory as his first NHL goal.

CAREER TRANSACTIONS: Selected by St. Louis in the first round, 14th overall, of the 1996 NHL Entry Draft ... Acquired by Edmonton from St. Louis with Jochen Hecht and Jan Horacek for Doug Weight and Michel Riesen on July 1, 2001 ... Acquired by Boston from Edmonton with Yan Stastny and a second-round selection (Milan Lucic) in the 2006 NHL Entry Draft for Sergei Samsonov on March 9, 2006 ... Signed by Edmonton as a free agent on July 14, 2006... Signed by the Thrashers as a free agent on July 17, 2008.

19

GAKEEK A9 WHT												
TEAM	GP	G	Α	PTS								
ANAHEIM	22	4	5	9								
ATLANTA	8	0	3	3								
BOSTON	12	1	4	5								
BUFFALO	12	2	2	4								
CALGARY	39	3	6	9								
CAROLINA	13	4	3	7								
CHICAGO	23	5	6	11								
COLORADO	32	5	10	15								
COLUMBUS	22	2	5	7								
DALLAS	20	0	3	3								
DETROIT	31	5	6	11								
EDMONTON	3	1	1	2								
FLORIDA	13	1	2	3								
LOS ANGELES	23	2	6	8								
MINNESOTA	32	1	5	6								
MONTREAL	14	0	8	8								
NASHVILLE	21	3	4	7								
NEW JERSEY	11	2	3	5								
N.Y. ISLANDERS	13	3	2	5								
N.Y. RANGERS	11	0	2	2								
OTTAWA	14	1	3	4								
PHILADELPHIA	10	2	1	3								
PHOENIX	24	6	9	15								
PITTSBURGH	11	1	2	3								
SAN JOSE	21	4	4	8								
ST. LOUIS	16	6	3	9								
TAMPA BAY	10	0	3	3								
TORONTO	15	3	6	9								
VANCOUVER	34	8	6	14								
WASHINGTON	14	3	5	8								



CAREER HIGHLIGHTS

First NHL Game: 10/10/98 at BOS First NHL Goal: 10/16/98 at DET (Osgood) First NHL Assist: 10/12/98 at NYR

Most Goals, Game: 2 (5x), last – 11/9/08 at CAR Most Assists, Game: 4, 3/15/00 at PHX Most Points, Game: 4, 3/15/00 at PHX

Most Penalty Minutes, Game: 29, 12/20/01 at NJ Most Shots, Game: 6 (2x), last – 1/10/08 vs. PHX

Most Time On Ice, Game: 23:03, 3/26/00 at CHI

Longest Point Scoring Streak: 5 games, 3/22/00-3/30/00 (1g, 4a) Longest Goal Scoring Streak: 3 games, 2/1/00-2/8/00 (4g) Longest Assist Streak: 4 games (2x), last – 10/30/03-11/6/03 (4a) Hat Tricks, Career: None

Hat Tricks, Career: None

Multiple-Point Games: 25 (1, 4-point; 2, 3-point; 22, 2-point)

Penalty Shots: 1, 2/26/01 vs. SJ (Nabokov) - goal

st Shots, Game: 6 (2x), last – 1/10/08 vs. PHX Shootout Attempts: 1-5, 20%

			REGULAR SEASON												PLAYOFFS						
Year	Team	League	GP	G	Α	PTS	PIM	+/-	PP	SH	GW	S	ATOI	GP	G	Α	PTS	PIM			
1993-94	Deerfield	High-MA	22	27	25	52	-	-	-	-	-	-	-	-	-	-	-				
1994-95	Deerfield	High-MA	26	25	32	57	14	-	-	-	-	-	-	-	-	-	-	-			
1995-96	Boston College	H-East	34	16	29	45	32	-	-	-	-	-	-	-	-	-	-	-			
1996-97	Boston College	H-East	35	20	24	44	31	-	-	-	-	-	-	-	-	-	-	-			
1997-98	Boston College	H-East	42	33	40	73	56	-	-	-	-	-	-	-	-	-	-	-			
1998-99	St. Louis	NHL	22	3	7	10	8	2	1	0	0	33	13:55	-	-	-	-	-			
	Worcester	AHL	44	17	22	39	24	-	-	-	-	-	-	4	2	1	3	6			
1999-00	St. Louis	NHL	32	10	14	24	20	9	3	0	0	51	15:20	7	2	1	3	4			
	Worcester	AHL	44	23	28	51	39	-	-	-	-	-	-	-	-	-	-	-			
2000-01	St. Louis	NHL	41	4	9	13	14	-5	0	0	0	65	14:00	10	3	1	4	0			
	Worcester	AHL	34	17	18	35	25	-	-	-	-	-	-	-	-	-	-	-			
2001-02	Edmonton	NHL	52	6	5	11	41	0	3	0	2	66	11:44	-	-	-	-	-			
2002-03	Edmonton	NHL	70	11	20	31	28	19	2	2	0	102	14:50	6	1	0	1	2			
	Hamilton	AHL	2	0	2	2	2	-	-	-	-	-	-	-	-	-	-	-			
2003-04	Edmonton	NHL	17	2	6	8	10	5	0	1	0	28	16:30	-	-	-	-	-			
2004-05	Salzburg	Austria	11	5	4	9	12	-	-	-	-	-	-	-	-	-	-	-			
2005-06	Edmonton	NHL	58	9	17	26	20	-12	5	0	1	63	12:45	-	-	-	-	-			
	Boston	NHL	19	2	6	8	8	-2	1	0	0	39	15:09	-	-	-	-	-			
2006-07	Edmonton	NHL	72	6	14	20	60	-15	0	0	1	84	13:52	-	-	-	-	-			
2007-08	Edmonton	NHL	82	11	14	25	50	-17	0	0	0	113	14:57	-	-	-	-	-			
2008-09	ATLANTA	NHL	79	14	16	30	36	11	0	1	2	131	15:18	-	-	-	-	-			
NHL Tota	ls (10 seasons)		544	78	128	206	295	-5	15	4	6	775	14:16	23	6	2	8	6			
Thrasher	s Totals (1 seas	on)	79	14	16	30	36	11	0	1	2	131	15:18	-	-	-	-	-			

25

SHOOTS: Left Nokia, Finland

2008-09 SEASON: Appeared in 26 games with New Jersey and Atlanta, posting six points (1g, 5a) ... Also recorded 24 points (8g, 16a) in 40 American Hockey League games with Lowell and Chicago ... Made his NHL debut with New Jersey on 10/10 vs. NYI ... Assigned to Lowell (AHL) on 10/17 and made his debut with the team that night vs. Manchester, earning one assist ... Recalled by New Jersey on 11/3 ... Recorded his first-career NHL point with an assist on 11/12 vs. NYR ... Established a seasonhigh with two assists on 11/23 at TB ... Reassigned to Lowell on 12/3 ... Recorded points in four-straight games from 12/3-12/7, posting five points (3g, 2a) during that span ... Recorded an AHL season-high three points (1g, 2a) on 2/15 vs. Portland ... Acquired by the Thrashers from New Jersey for Niclas Havelid and Myles Stoesz on 3/2 ... Appeared in two games with Chicago (AHL) before joining the Thrashers ... Made his Thrashers debut on 3/14 at BUF ... Scored his first-career NHL goal in his second game as a Thrasher and skated in a season-high 21:50 on 3/16 vs. WSH ... Tied a career-high for points and assists (2a) on 3/26 vs. NYR ... Missed the last five games of the season due to injury.

EUROPEAN CAREER: Recorded 147 points (71g, 76a) in 352 career games over eight seasons in Finland from 2000-01 to 2007-08 ... Appeared in 218 career games over parts of five seasons in Finland's top professional league, SM-Liiga, with Tappara Tempere and Lahti, recording 77 points (36g, 41a) ... Over four seasons in the Finland's junior league, appeared in 86 games, recording 46 points (20 goals, 26 assists) for Tappara ... 2007-08: Recorded 32 points (16g, 16a) in 56 games for Tappara Tampere of SM-Liiga (Finland) ... Set career-highs for points, goals and assists ... Ranked seventh overall on the team in points ... Led team defensemen in goals and ranked third in points ... 2006-07: Appeared in 56 games for the Lahti

Pelicans of SM-Liiga, recording 23 points (11g, 12a) ... Led team defensemen in points, goals and assists ... 2005-06: Earned 16 points (8g, 8a) in 48 games with Tappara and Lahti ... 2004-05: Tallied six points (1g, 5a) in 48 games with Tappara and six points (2g, 4a) in 10 games with their junior club ... 2003-04: Made his debut in Finland's SM-Liiga, playing in 10 games for Tappara in the regular season while adding three playoff games ... Also appeared in 27 games for Tappara's junior club, recording 19 points (9g, 10a) and 22 penalty minutes ... In 12 playoff games for Tappara's junior team, tallied eight points (5g, 3a) ... 2002-03: Recorded 14 points (five goals, nine assists) in 23 games with Tappara in Finland's junior league ... 2001-02: Split the season between Tappara's junior club and Under-18 team ... In 26 games with the junior team, tallied seven points (3g, 4a) in 26 games and added three points (2g, 1a) in two playoff games ... With Tappara's Under-18 team, recorded 10 points (6g, 4a) in 11 games ... 2000-01: In his first season with Tappara in Finland's Under-18 league, appeared in 32 games and tallied 10 points (7g, 3a).

INTERNATIONAL CAREER: Has appeared in two international tournaments for Finland ... Scored one goal in seven games for Finland at the 2009 World Championships in Switzerland ... In eight games, recorded 37 penalty minutes for Finland at the 2008 World Championships.

PERSONAL: Spends his off-seasons in Finland ... Enjoys playing poker and basketball in his spare time ... Lists Finnish defenseman Pekka Laksola as his favorite player growing up.

CAREER TRANSACTIONS: Signed by New Jersey as a free agent on May 30, 2008 ... Acquired by the Thrashers from New Jersey for Niclas Havelid and Myles Stoesz on March 2, 2009.

CAREER VS NHL

CAREER VS NHL				
TEAM	GP	G	Α	PTS
ANAHEIM	-	-	-	-
ATLANTA	-	-	-	-
BOSTON	-	-	-	-
BUFFALO	3	0	0	0
CALGARY	-	-	-	-
CAROLINA	-	-	-	-
CHICAGO	-	-	-	-
COLORADO	-	-	-	-
COLUMBUS	-	-	-	-
DALLAS	-	-	-	-
DETROIT	2	0	0	0
EDMONTON	1	0	0	0
FLORIDA	2	0	0	0
LOS ANGELES	-	-	-	-
MINNESOTA	-	-	-	-
MONTREAL	1	0	0	0
NASHVILLE	-	-	-	-
NEW JERSEY	-	-	-	-
N.Y. ISLANDERS	3	0	0	0
N.Y. RANGERS	3	0	3	3
OTTAWA	1	0	0	0
PHILADELPHIA	-	-	-	-
PHOENIX PITTSBURGH	3	0	0	0
SAN JOSE	-	•	U	-
ST. LOUIS	-	-	-	-
TAMPA BAY	4	0	2	2
TORONTO	4	U	2	2
VANCOUVER	-	-	-	-
WASHINGTON	3	1	0	1
WASHINGTON	3	'	U	1



CAREER HIGHLIGHTS

First NHL Game: 10/10/08 vs. NYI
First NHL Goal: 3/16/09 vs. WSH (Theodore)
First NHL Assist: 11/12/09 vs. NYR
Most Goals. Game: 1. 3/16/09 vs. WSH

Most Assists, Game: 2 (2x), last – 3/26/09 vs. NYR Most Points, Game: 2 (2x), last – 3/26/09 vs. NYR

Most Points, Game: 2 (2x), last – 3/26/09 vs. NYR

Most Penalty Minutes, Game: 2 (4x), last – 3/16/09 vs. WSH

Most Shots, Game: 6, 11/9/08 vs. EDM

 $\textbf{Most Time On Ice, Game:}\ 21:50,\ 3/16/09\ vs.\ WSH$

Longest Point Scoring Streak: None Longest Goal Scoring Streak: None Longest Assist Streak: None Hat Tricks: None

Multiple-Point Games: 2 (2, 2-point)

Penalty Shots: None

Shootout Attempts: None

			REGULAR SEASON												PLAYOFFS				
Year	Team	League	GP	G	Α		PIM	+/-	PP	SH	GW	S	ATOI	GP	G		PTS	PIM	
2000-01	Tappara	Finland U-18	32	7	3	10	24	-	-	-	-	-	-	2	0	1	1	4	
2001-02	Tappara	Finland U-18	11	6	4	10	12	-	-	-	-	-	-	-	-	-	-	-	
	Tappara	Finland-Jr.	26	3	4	7	22	-	-	-	-	-	-	2	2	1	3	0	
2002-03	Tappara	Finland-Jr.	23	5	9	14	22	-	-	-	-	-	-	-	-	-	-	-	
2003-04	Suomi U-20	Finland-2	5	2	2	4	0	-	-	-	-	-	-	-	-	-	-	-	
	Tappara	Finland-Jr.	27	10	9	19	22	-	-	-	-	-	-	12	5	3	8	4	
	Tappara	Finland	10	0	0	0	2	-	-	-	-	-	-	3	0	0	0	2	
2004-05	Tappara	Finland-Jr.	10	2	4	6	6	-	-	-	-	-	-	1	0	0	0	0	
	Tappara	Finland	48	1	5	6	49	-	-	-	-	-	-	8	0	0	0	0	
2005-06	Tappara	Finland	8	0	1	1	0		-	-	-	-	-	-	-	-	-	-	
	Lahti	Finland	40	8	7	15	59	-	-	-	-	-	-	-	-	-	-	-	
2006-07	Lahti	Finland	56	11	12	23	58	-	-	-	-	-	-	6	1	1	2	4	
2007-08	Tappara	Finland	56	16	16	32	40	-	-	-	-	-	-	11	0	6	6	14	
2008-09	New Jerse	y NHL	17	0	3	3	6	1	0	0	0	33	15:10	-	-	-			
	ATLANTA	NHL	9	1	2	3	2	0	1	0	0	8	17:31	-	-	-		-	
	Lowell	AHL	38	8	16	24	41	-	-	-	-	-	-	-	-	-	-	-	
	Chicago	AHL	2	0	0	0	0	-	-	-	-	-	-	-	-	-	-	-	
NHL Tota	NHL Totals (1 season)			1	5	6	8	1	1	0	0	41	15:59	-	-			٠.	
Thrashers Totals (1 season)			9	1	2	3	2	0	1	0	0	8	17:31	-			-		



JIM SLATER

HT: 6-0 WT: 200 BORN: Dec. 9. 1982 SHOOTS: Left Lapeer, Michigan

2008-09 SEASON: Tallied 18 points (8g, 10a) in 60 games with the Thrashers ... Ranked second on the team with a career-high tying two shorthanded goals ... Scored his first goal of the season on 10/24 at DET ... Earned assists in back-to-back games from 12/3-12/6 ... Recorded his 10th point of the season with an assist on 1/4 vs. TB ... Earned four points (2g, 2a) over a six-game stretch from 12/30-1/10 ... Recorded points in back-to-back games (1g, 1a) from 1/17-1/20 ... Missed 15 games with a shoulder injury from 1/21-2/26 ... Returned from injury and scored his sixth goal of the season on 3/3 vs. FLA ... Recorded three points (2g, 1a) in five games from 3/3-3/12 ... Scored his second shorthanded goal of the season, fourth of his career, on 4/5 at WSH.

PROFESSIONAL CAREER: Tallied 70 points (31g, 39a) and 201 penalty minutes in 274 career NHL games with Atlanta ... 2007-08: Appeared in 69 games for Atlanta, posting 13 points (8g, 5a) ... Set a new career best and tied for the team lead with two shorthanded goals ... Set a new career high with two assists and posted a seasonhigh plus-2 rating on 12/7 vs. NYR ... Missed nine games with a lower-body injury from 12/29-1/15 ... Appeared in three games with the Chicago Wolves (AHL) on a conditioning assignment from 1/16-1/23 ... Scored his first two goals of the season in back-to-back games on 1/30 vs. PIT and 2/1 vs. BUF ... Posted goals in back-to-back games on 3/1 at BOS and 3/2 at PIT ... Appeared in his 200th career NHL game on 3/5 vs. CAR ... Earned his firstcareer two-goal game, including the first shorthanded tally of his career, on 3/21 vs. WSH ... Scored his secondcareer shorthanded goal on 3/28 at CAR ... 2006-07: Played in a career-high 74 games, recording 19 points (5g, 14a) ... Set a new career high in assists and ranked fifth on the team with a plus-8 rating ... Earned a plus-9 rating over the final 59 games after going minus-1 through the first 14 ... Missed four games with a lower-body injury from 11/30-12/7 ... Played in his 100th career NHL game on 12/15 vs. WSH ... Set career-high with three-game point streak (1g, 2a) from 12/26-12/30 ... Recorded assists in career-high tying consecutive games for the third time in his career from 12/27-12/30 ... Took a career-high six shots on goal on 1/1 at OTT ... Matched career-high with two points (1g, 1a) on 2/1 vs. NYI ... Tied career-high three-game point streak (2g, 2a) from 2/1-2/6 ... Earned two assists over a three-game span from 3/8-3/12 ... Made his NHL post-season debut on 4/12 vs. NYR ... Appeared in four playoff games ... 2005-06: Recorded 20 points (10g, 10a) in 71 games during his rookie season with the Thrashers ... Earned 18 of his 20 points at even strength ... Made his NHL debut on 10/5 at FLA ... Earned two points (1g, 1a) in four games with the Wolves... Recalled by Atlanta on 10/22 after being reassigned to Chicago on 10/6 ... Earned his first NHL point with one assist on 11/4 at WSH ... Scored his first NHL goal on 11/9 vs. PIT Earned six points (3g, 3a) over a six-game span from 11/4-11/16 ... Skated in a career-high 19:27 of ice time on 3/6 vs. FLA ... Won 57.6% of his face-offs (84-for-146) during the final 22 games, including winning 91% (10-for-11) on 3/18 vs. PHI ... Earned a two-game goal and point streak (2g) from 4/1-4/3.

AMATEUR CAREER: Recorded 172 points (64g, 108a) and 144 penalty minutes in 157 career games with Michigan State University from 2001-02 to 2004-05 ... Earned a plus-51 rating in his college career ... Missed just six games during his four-year tenure and appeared in 88 consecutive games from 3/7/03 to 3/19/05, including every game of his junior and senior seasons ... Named Michigan State's MVP in consecutive seasons (2003-04 and 2004-05) ... Two-time selection to the CCHA First All-Conference Team (2002-03 and 2003-04) ... Spent three seasons with Cleveland (NAHL) from 1998-99 to 2000-01, recording 181 points (74g, 107a) and 309 penalty minutes in 154 games ... 2004-05: Ranked fifth in the CCHA and shared 11th in the nation with a team-best and career-high tying 48 points (16g, 32a) in 41 games with MSU ... Tied for fourth in the CCHA, tied for ninth in the country and led the Spartans with a career-best 32 assists ... Tied for 18th in the CCHA and third on Michigan State with 16 goals ... Led the CCHA with 27 power play points and was second in the league with 19 power play assists ... Ranked third on MSU with a career-best eight power play goals ... 2003-04: A Top 10 Finalist for the 2004 Hobey Baker Memorial Trophy, given annually to the nation's top college hockey player ... Finalist for the CCHA Player of the Year Award ... Recipient of Michigan State's Outstanding Offensive Player Award ... Tied for 10th among all NCAA Division I players, tied for CCHA lead and led his team with 48 points (19g, 29a) in 42 games with the Spartans ... Tied for fourth in the CCHA and second on MSU with a careerbest 19 goals ... Ranked fourth in the league and 11th in the nation with a team-best 29 assists ... Tied for second on the team, ninth in the CCHA and 15th in the country with a career-high four game-winning goals ... Led CCHA with a career-best plus-27 rating ... Named CCHA Player of the Month for February ... 2002-03: Recorded 44 points (18g, 26a) in 37 games with Michigan State ... Named to NCAA Second All-American Team and named a CCHA First-Team All-Star ... Ranked 10th in the CCHA and led Michigan State underclassmen in points ... Ranked second on Spartans in goals, and was 10th in the league and third on team in assists ... 2001-02: Recorded 32 points (11g, 21a) in 37 games as a freshman at Michigan State ... Led MSU freshmen in goals, assists and points ... Ranked second on the team in assists and was fourth in points and assists ... Honored as Michigan State's Rookie of the Year ... Named to the CCHA All-Rookie Team.

INTERNATIONAL COMPETITION: Member of the United States team at the 2006 World Championships in Riga, Latvia, tallying one assist in seven games ... Played for USA at the 2002 World Junior Championships, recording five points (1g, 4a) in seven games ... Led team in assists and was third in points.

PERSONAL: Spends the off-season in Michigan and Minnesota ... His father, Bill, played defensive line for the Minnesota Vikings and New England Patroits ... Enjoys playing golf, tennis and watching movies in his spare time.

CAREER TRANSACTIONS: Selected by the Thrashers in the first round, 30th overall, of the 2002 NHL Entry Draft.

CAREER VS NHL TEAM GP PTS G ANAHEIM ATLANTA BOSTON **BUFFALO** CALGARY CAROLINA CHICAGO COLORADO COLUMBUS **DALLAS DETROIT EDMONTON** FI ORIDA LOS ANGELES MINNESOTA MONTREAL NASHVILLE **NEW JERSEY** N.Y. ISLANDERS N.Y. RANGERS OTTAWA PHILADELPHIA PHOENIX PITTSBURGH SAN JOSE ST. LOUIS TAMPA BAY TORONTO VANCOUVER WASHINGTON



CAREER HIGHLIGHTS

First NHL Game: 10/5/05 at FLA First NHL Goal: 11/9/05 vs. PIT (Caron) First NHL Assist: 11/4/05 at WSH Most Goals, Game: 2, 3/21/08 vs. WSH Most Assists, Game: 2, 12/7/07 vs. NYR

Most Points, Game: 2 (6x), last – 3/21/08 vs. WSH (2g)

Most Penalty Minutes, Game: 10 (3x), last - 3/6/09 vs. MTL

Most Shots, Game: 6, 1/1/07 at OTT

Most Time On Ice, Game: 19:27, 3/6/06 vs. FLA

Longest Point Scoring Streak: 3 games (3x), last – 1/17/09-3/3/09 (2g, 1a)
Longest Goal Scoring Streak: 2 games (4x), last – 3/1/08-3/2/08 (2g)
Longest Assist Streak: 2 games (4x), last – 12/3/08-12/6/08 (2a)

Hat Tricks: None

Multiple-Point Games: 6 (6, 2-point)

Penalty Shotsr: 1, 4/8/06 vs. CAR (Gerber) - no goal

Shootout Attempts: 1-1

		REGULAR SEASON													PL/	PLAYOFFS			
Year	Team	League	GP	G	Α	PTS	PIM	+/-	PP	SH	GW	S	ATOI	GP	G	Α	PTS	PIM	
1998-99	Cleveland	NAHL	50	13	20	33	58	-	-	-	-	-	-	2	0	0	0	2	
1999-00	Cleveland	NAHL	56	35	50	85	129	-	-	-	-	-	-	3	1	3	4	4	
2000-01	Cleveland	NAHL	48	27	37	64	122	-	-	-	-	-	-	6	6	6	12	6	
2001-02	Michigan State	CCHA	37	11	21	32	50	-	-	-	-	-	-	-	-	-	-	-	
2002-03	Michigan State	CCHA	37	18	26	44	26	-	-	-	-	-	-	-	-	-	-	-	
2003-04	Michigan State	CCHA	42	19	29	48	38	-	-	-	-	-	-	-	-	-	-	-	
2004-05	Michigan State	CCHA	41	16	32	48	30	-	-	-	-	-	-	-	-	-	-	-	
2005-06	ATLANTA	NHL	71	10	10	20	46	1	1	0	0	108	10:05	-	-			-	
	Chicago	AHL	4	0	2	2	2	-	-	-	-	-	-	-	-	-	-	-	
2006-07	ATLANTA	NHL	74	5	14	19	62	8	0	0	2	90	10:13	4	0	0	0	2	
2007-08	ATLANTA	NHL	69	8	5	13	41	-10	0	2	0	95	10:23	-				-	
	Chicago	AHL	3	0	0	0	0	-	-	-	-	-	-	-	-	-	-	-	
2008-09	ATLANTA	NHL	60	8	10	18	52	0	0	2	0	94	11:14	-	-			-	
NHL/Thra	shers Totals (4	seasons)	274	31	39	70	201	-1	1	4	2	387	10:27	4	0	0	0	2	

CHRIS THORBURN

HT: 6-3 WT: 230 BORN: June 3, 1983

SHOOTS: Right Sault Ste. Marie, Ontario

2008-09 SEASON: Played in all 82 games for Atlanta, earning 15 points (7g, 8a) ... Set new career highs for games played, goals, penalty minutes (104), shots (85) and average time on ice per game (9:35) ... Established a season-high with three shots on 10/14 vs. MIN ... Recorded his first point of the season with one assist and earned a season-high plus-2 rating on 11/9 at CAR ... Scored his first goal of the year on 11/25 at TOR ... Earned three points (2g, 1a) over a four-game stretch from 12/2-12/10 ... Set a career high with 16:38 of ice time on 12/13 at BOS ... Tallied a season-high two points (1g, 1a) on 1/20 vs. MTL ... Registered points in back-to-back games from 1/20-1/21, including goals in consecutive games, earning three points (2g, 1a) in that span ... Scored his seventh goal, the game-winner, on 3/8 vs. CGY.

PROFESSIONAL CAREER: Recorded 39 points (15g, 24a) in 196 career NHL games with Buffalo, Pittsburgh and Atlanta ... Appeared in 211 American Hockey League (AHL) games with Rochester, tallying 102 points (41g, 61a) and 398 penalty minutes ... Tallied six points (3g, 3a) in 20 AHL post-season contests ... 2007-08: Recorded 18 points (5g, 13a) in 73 games during his first season with the Thrashers ... Established new career highs in points and assists ... Took a career-high five shots on goal on two occasions ... Made his debut in a Thrashers uniform on 10/10 at OTT ... Scored his first goal of the season and first as a Thrasher on 11/9 at FLA ... Called for a careerhigh 17 penalty minutes on 1/18 at BUF ... Posted his first multiple-point game as a Thrasher with two points (1g, 1a) and earned a season-high plus-3 rating in a season-high 14:58 of ice time on 3/13 vs. CGY ... Recorded a careerhigh two assists on 3/31 at TB ... Recorded eight points (2g, 6a) in the final 11 games of the season from 3/18-4/5 ... 2006-07: Appeared in 39 games with Pittsburgh, recording five points (3g, 2a) and 69 penalty minutes ... Earned a plus or even rating in 32-out-of-39 contests and finished season with a plus-1 rating ... Recorded a season-high 10 penalty minutes on two occasions ... Took a season-high three shots on goal five times ... Averaged 7:53 of ice time in his first full NHL season ... Did not dress for 32 of Pittsburgh's final 35 regular-season games ... Scored his first-career NHL goal on 11/6 at ANA ... Tallied his first-career game-winning goal on 11/28 vs. NYI ... Skated in a season-high 13:37 of ice time on 12/1 at NJ ... Had a two-game point streak (1g, 1a) from 12/11-12/13 ... 2005-06: Set AHL career highs with 77 games played, 23 goals, 27 assists and 50 points with Rochester ... Led the Amerks with 11 power play goals and was third on the team in points ... Began the season with a three-game point streak from 10/7-10/14, recording four points (1g, 3a) during that stretch ... Established a season-high three points (2g, 1a) on 11/11 vs. Manitoba and tied it on 11/23 vs. Binghamton ... Earned his first NHL recall on 12/2 and made his NHL debut that night vs. SJ ... Tallied his first NHL point with an assist on 12/4 vs. COL ... Posted a season-high five-game point streak (2g, 6a) from 1/3-1/15, including a season-high tying three points (1g, 2a) on 1/3

at Manitoba ... Collected four points (3g, 1a) over a threegame span from 2/17-2/19 ... 2004-05: Recorded 29 points (12g, 17a) in 73 games with Rochester ... Scored the game-winning goal on 12/17 at St. John's ... Scored one goal and added one assist on 1/25 at Cleveland ... Registered two points (1g, 1a) on 1/28 vs. Binghamton ... 2003-04: Posted 22 points (6g, 16a) in 58 games during his first professional season with Rochester ... Recorded five points (3g, 2a) in 16 Calder Cup Playoff games ... Missed 21 games with a foot injury ... Scored his first professional goal, on the power play, on 12/27 at Toronto ... Recorded his first professional assist on 12/28 vs. Syracuse ... Posted two points (1g, 1a) on 2/18 vs. San Antonio for his first-career multiple-point game ... Recorded two assists on 2/29 vs. Syracuse ... Registered an assist on 3/5 vs. Binghamton for points in back-to-back games ... Recorded a point in four of Rochester's final six games ... Assisted on goals in back-to-back games on 4/2 and 4/3, both vs. Syracuse ... Had two assists on 4/9 vs. Syracuse ... Recorded his first professional post-season point (assist) on 4/21 vs. Syracuse.


AMATEUR CAREER: Tallied 203 points (79g, 124a) and 333 penalty minutes in 253 career Ontario Hockey League (OHL) games with North Bay, Saginaw and Plymouth ... 2002-03: Split the season between Saginaw and Plymouth, recording a career-high 71 points and 30 goals, and added 41 assists ... Led Saginaw with 38 points (19g, 19a) prior to being traded to Plymouth for Taylor Raszka on 1/6 ... Scored his first goal as a Whaler in a 4-2 win on 1/10 vs. Windsor ... Tallied two points (1g, 1a) on 1/11 vs. Sarnia ... Helped lead Plymouth to a West Division Title. recording 33 points (11g. 22a) in 27 games after the trade ... Ranked 13th in OHL playoff scoring with 20 points (11g, 9a) in 18 games and was named the Whalers MVP for the post season ... 2001-02: Led North Bay with 58 points (15g, 43a) in 67 games ... Recorded a career-high 112 penalty minutes ... Led team with 43 assists ... Scored his first career post-season goal ... 2000-01: Ranked fourth on North Bay with 54 points (22g, 32a) ... Scored eight power play goals ... 1999-00: Ranked 10th in scoring on North Bay with 20 points (12g, 8a) in 56 games during his rookie OHL season ... Scored three power play goals and one shorthanded goal ... 1998-99: Appeared in 40 games with Elliott Lake (NOJHA), recording 33 points (21g, 12a).

PERSONAL: He and his wife, Sara, their off-season home in Atlanta ... Lists his first NHL goal as his favorite hockey memory ... Enjoys playing golf and watching baseball and football in his spare time ... Wayne Gretzky was his favorite player growing up.

CAREER TRANSACTIONS: Selected by Buffalo in the second round, 50th overall, of the 2001 NHL Entry Draft ... Claimed off waivers by Pittsburgh from Buffalo on Oct. 3, 2006... Acquired by the Thrashers for a third-round selection (Robert Bortuzzo) in the 2007 NHL Entry Draft on June 22, 2007.

CAREER VS NHL

OMILLIN TO MIL				
TEAM	GP	G	Α	PTS
ANAHEIM	2	1	2	3
ATLANTA	1	0	0	0
BOSTON	9	0	0	0
BUFFALO	8	0	1	1
CALGARY	2	2	1	3
CAROLINA	17	1	2	3
CHICAGO	2	0	0	0
COLORADO	4	0	1	1
COLUMBUS	2	0	0	0
DALLAS	2	0	0	0
DETROIT	4	0	0	0
EDMONTON	2	0	0	0
FLORIDA	16	1	2	3
LOS ANGELES	2	0	0	0
MINNESOTA	2	0	0	0
MONTREAL	10	2	1	3
NASHVILLE	2	0	0	0
NEW JERSEY	12	0	2	2
N.Y. ISLANDERS	13	2	1	3
N.Y. RANGERS	10	0	2	2
OTTAWA	8	1	1	2
PHILADELPHIA	13	3	1	4
PHOENIX	1	0	0	0
PITTSBURGH	8	0	3	3
SAN JOSE	3	0	0	0
ST. LOUIS	3	0	0	0
TAMPA BAY	13	1	3	4
TORONTO	8	1	0	1
VANCOUVER	2	0	0	0
WASHINGTON	15	0	1	1



CAREER HIGHLIGHTS

First NHL Game: 12/2/05 vs. SJ

First NHL Goal: 11/6/06 at ANA (Giguere)
First NHL Assist: 12/4/05 at COL

Most Goals, Game: 1 (15x), last -3/17/09 at PIT

Most Assists, Game: 2, 3/31/08 at TB

Most Points, Game: 2 (4x), last – 1/20/09 vs. MTL (1g, 1a)

Most Penalty Minutes, Game: 17, 1/18/08 at BUF Most Shots, Game: 5 (2x), last -4/1/08 vs. FLA

Most Time On Ice, Game: 16:38, 12/13/08 at BOS

Longest Point Scoring Streak: 2 games (6x), last - 1/20/09-1/21/09 (2g, 1a)

Longest Goal Scoring Streak: 2 games, 1/20/09-1/21/09 (2g) Longest Assist Streak: 2 games (3x), last – 3/18/08-3/19/08 (2a)

Hat Tricks: None

Multiple-Point Games: 4 (4, 2-point)

Penalty Shots: None Shootout Attempts: 0-1

			REGULAR SEASON PLAYOFFS															
Year	Team	League	GP	G	Α	PTS	PIM	+/-	PP	SH	GW	S	ATOI	GP	G	Α	PTS	PIM
1999-00	North Bay	OHL	56	12	8	20	33	-	-	-	-	-	-	6	0	2	2	0
2000-01	North Bay	OHL	66	22	32	54	64	-	-	-	-	-	-	4	0	1	1	9
2001-02	North Bay	OHL	67	15	43	58	112	-	-	-	-	-	-	5	1	2	3	8
2002-03	Saginaw	OHL	37	19	19	38	68	-	-	-	-	-	-	-	-	-	-	-
	Plymouth	OHL	27	11	22	33	56	-	-	-	-	-	-	18	11	9	20	10
2003-04	Rochester	AHL	58	6	16	22	77	-	-	-	-	-	-	16	3	2	5	18
2004-05	Rochester	AHL	73	12	17	29	185	-	-	-	-	-	-	4	0	1	1	2
2005-06	Buffalo	NHL	2	0	1	1	7	-1	0	0	0	1	6:52	-	-		-	-
	Rochester	AHL	77	23	27	50	134	-	-	-	-	-	-	-	-	-	-	-
2006-07	Pittsburgh	NHL	39	3	2	5	69	1	0	0	1	40	7:54	-	-		-	-
	Wilkes-Barre	AHL	3	0	1	1	2	-	-	-	-	-	-	-	-	-	-	-
2007-08	ATLANTA	NHL	73	5	13	18	92	-4	0	0	1	72	8:56	-	-		-	-
2008-09	ATLANTA	NHL	82	7	8	15	104	-10	0	0	1	85	9:35	-	-		-	-
NHL Tota	NHL Totals (4 seasons)					39	272	-14	0	0	3	198	8:58	-	-	-		-
Thrasher	155	12	21	33	196	-14	0	0	2	157	9:16	-	-		-	-		



BORIS VALABIK

HT: 6-7 WT: 245 BORN: Feb. 14, 1986 SHOOTS: Left Nitra. Slovakia

2008-09 SEASON: Recorded five assists in 50 games for the Thrashers in his rookie season ... Set career-highs for games played, points and assists ... Ranked second on the Thrashers with 132 penalty minutes ... Recorded three points (1g, 2a) and a plus-8 rating in 11 AHL games with the Chicago Wolves ... Recalled by Atlanta on 11/6 ... Made his Thrashers season debut on 11/6 vs. NYI ... Earned a season-high 12 penalty minutes on 12/6 at NYI ... Tallied his first NHL point with an assist on 12/10 vs. NYR ... Earned assists in consecutive games from 12/10-12/12 ... Posted assists in three straight games from 12/10-12/12 ... Earned a season-high with a plus-2 rating on 1/20 vs. MTL ... Collected a season-high tying 12 penalty minutes on 3/14 at BUF.

PROFESSIONAL CAREER: Has recorded five assists and 174 penalty minutes in 57 NHL games with the Thrashers ... Recorded 20 points (4g, 16a), a plus-41 rating and 434 penalty minutes in 119 career AHL contests with Chicago ... Added five points (3g, 2a) and 108 penalty minutes in 32 AHL Calder Cup appearances ... 2007-08: Appeared in 58 regular-season games with Chicago (AHL), tallying eight points (1g, 7a) and 229 penalty minutes ... Ranked second on the team in penalty minutes and plus/minus with a plus-21 rating ... Registered his first career AHL multiple-point game with a career-high two assists on 11/9 vs. Syracuse ... Matched his career-high with two assists on 12/15 at lowa ... Called for a seasonhigh 16 penalty minutes on 1/25 at Rockford ... Scored his first goal of the season on 3/7 vs. lowa ... Earned a careerhigh plus-4 rating on 3/8 vs. Quad City ... Recalled by the Thrashers on 3/17 ... Made his NHL debut on 3/19 vs. CAR ... Appeared in seven games with the Thrashers during his first NHL season ... Called for a career-high 29 penalty minutes on 3/28 at CAR ... Recorded a shot in four-straight games from 3/28-4/5 ... Recorded 42 penalty minutes and averaged 16:41 of ice time with Atlanta ... Reassigned to Chicago by the Thrashers on 4/7 ... Saw action in 24 Calder Cup Playoff games with Chicago, recording four points (3g, 1a) and 71 penalty minutes ... Led the team and ranked second in the AHL in post-season penalty minutes ... Tallied a career-high two goals in the West Division Semifinals series-clinching game on 4/26 at Milwaukee ... 2006-07: Finished AHL rookie season with nine points (2g, 7a) and plus-12 rating in 50 games with Chicago (AHL) ... Second among team's rookies and fourth among team's defensemen with a plus-12 rating ... Topped Wolves with 184 penalty minutes ... Earned his first AHL assist/point on 10/7 at Peoria ... Earned four points (1g, 3a) over a 10-game span from 12/2-12/23 ... Missed 19 games with high a ankle sprain from 12/30-2/9 ... Recorded one assist in eight post-season contests ... Tied for fourth among team's defensemen with a plus-3 rating during playoffs ... Made AHL playoff debut on 4/20 vs. Milwaukee.

AMATEUR CAREER: Registered 30 points (4g, 26a) and 725 penalty minutes over three seasons with Kitchener (OHL) from 2003-04 to 2005-06... 2005-06: Recorded 10 points (1g, 9a) in 52 games with Kitchener ... Ranked third

in the league with a team-high 216 penalty minutes ... Added two assists and a team-high 14 penalty minutes in five post-season games ... Finished second in voting for best defensive defenseman and shared second for hardest in shot in 2005-06 OHL Western Conference Coaches Poll ... 2004-05: Notched four assists in 43 games with Kitchener ... Led OHL defensemen, finished third in league and second on Rangers with 231 penalty minutes ... Ranked fifth among Kitchener defensemen in assists and points ... Earned plus-or-even rating in 29 of 43 contests, including a plus rating on 10 occasions ... Missed 19 games due to injuries ... Scoreless with a team-best 56 penalty minutes in 15 post-season games ... Tallied a plus-5 rating to help the Rangers sweep Owen Sound 4-0 in Western Conference Semifinals ... 2003-04: Notched 16 points (3g, 13a) in a career-high 68 games with Kitchener ... Set junior career-highs in goals, assists and points ... Ranked second in the OHL, led league rookies and topped league's defensemen with a career-best 278 penalty minutes ... Finished third among Kitchener defensemen and eighth among OHL rookie defensemen in scoring ... Named to CHL All-Rookie Team ... Registered four points (2g, 2a) in a four-game span from 11/7-11/14, including career-high two assists/points on 11/14 vs. Saginaw ... Set career highs with a four-game assist/point streak from 3/5-3/12 (4a) ... Scoreless with eight penalty minutes in five post-season contests.

EUROPEAN CAREER: Collected 14 points (2g, 12a) and 145 penalty minutes in 46 games with Nitra of the Slovakian junior league in 2002-03.

INTERNATIONAL CAREER: Has represented Slovakia in international competition on four occasions, including the 2009 World Championships, the 2005 and 2006 World Junior Championships, and the 2004 World Under-18 Championships ... Appeared in six games for Slovakia at the 2009 World Championships in Switzerland ... Tied for first among defensemen with five assists, and was tied for second with six points at the 2006 World Junior Championships, held in British Columbia ... Member of Slovakia at 2005 World Junior Championships in Grand Forks, N.D., and Thief River Falls, Minn., recording one assist and 20 penalty minutes in six games ... Tied for the team lead and eighth among all players in penalty minutes ... Helped Slovakia finish sixth at 2004 World Under-18 Championships, recording three assists and 26 penalty minutes in six games ... Led Slovakia's defensemen and tied for fourth among all defensemen at the tournament in scoring ... Shared team lead and was tied for second among all defensemen at tourney in assists ... Led Slovakia and tied for sixth among all players in penalty minutes ... Ranked fifth on club with a plus-5 rating.

PERSONAL: Favorite players growing up in Slovakia were Peter Bondra and Chris Pronger ... Began playing hockey at age 6 ... Speaks three languages, English, Slovakian and German.

CAREER TRANSACTIONS: Selected by the Thrashers in the first round, 10th overall, of the 2004 NHL Entry Draft.

CAREER VS NHL

OAILLII VO MIL				
TEAM	GP	G	Α	PTS
ANAHEIM	-	-	-	-
ATLANTA	-	-	-	-
BOSTON	3	0	1	1
BUFFALO	2	0	0	0
CALGARY	1	0	0	0
CAROLINA	7	0	0	0
CHICAGO	-	-	-	-
COLORADO	2	0	0	0
COLUMBUS	-	-	-	-
DALLAS	1	0	0	0
DETROIT	-	-	-	-
EDMONTON	1	0	0	0
FLORIDA	6	0	0	0
LOS ANGELES	-	-	-	-
MINNESOTA	-	-	-	-
MONTREAL	3	0	0	0
NASHVILLE	1	0	0	0
NEW JERSEY	1	0	0	0
N.Y. ISLANDERS	4	0	1	1
N.Y. RANGERS	1	0	1	1
OTTAWA	3	0	0	0
PHILADELPHIA	3	0	0	0
PHOENIX	-	-	-	-
PITTSBURGH	3	0	0	0
SAN JOSE	1	0	0	0
ST. LOUIS	-	-	-	-
TAMPA BAY	5	0	1	1
TORONTO	3	0	1	1
VANCOUVER	1	0	0	0
WASHINGTON	5	0	0	0



CAREER HIGHLIGHTS

First NHL Game: 3/19/08 vs. CAR

First NHL Goal: None

First NHL Assist: 12/10/08 vs. NYR

Most Goals, Game: None

Most Assists, Game: 1 (5x), last – 12/23/08 at NYI Most Points, Game: 1 (5x), last – 12/23/08 at NYI Most Penalty Minutes, Game: 29, 3/28/08 at CAR Most Shots, Game: 2 (3x), last – 1/27/09 at DAL Most Time On Ice, Game: 19:25, 4/1/08 vs. FLA

Longest Point Scoring Streak: 3 games, 12/20/08-12/23/08 (3a)

Longest Goal Scoring Streak: None

Longest Assist Streak: 3 games, 12/20/08-12/23/08 (3a)

Hat Tricks, Career: None Multiple-Point Games: None Penalty Shots: None Shootout Attempts: None

						F	REGU	ILAR	SEAS	SON					PL/	ayof	-FS	
Year	Team	League	GP	G	Α	PTS	PIM	+/-	PP	SH	GW	S	ATOI	GP	G	Α	PTS	PIM
2002-03	Nitra	Slovakia Jr.	46	2	12	14	145	-	-	-	-	-	-	-	-	-	-	
2003-04	Kitchener	OHL	68	3	13	16	278	-	-	-	-	-	-	5	0	0	0	8
2004-05	Kitchener	OHL	43	0	4	4	231	-	-	-	-	-	-	15	0	0	0	56
2005-06	Kitchener	OHL	52	1	9	10	216	-	-	-	-	-	-	5	0	2	2	14
2006-07	Chicago	AHL	50	2	7	9	184	-	-	-	-	-	-	8	0	1	1	37
2007-08	ATLANTA	NHL	7	0	0	0	42	-2	0	0	0	5	16:41	-	-	-	-	-
	Chicago	AHL	58	1	7	8	229	-	-	-	-	-	-	24	3	1	4	71
2008-09	ATLANTA	NHL	50	0	5	5	132	-14	0	0	0	16	15:14	-	-	-	-	-
	Chicago	AHL	11	1	2	3	21	-	-	-	-	-	-	-	-	-	-	-
NHL/Thra	shers Totals	s (2 seasons)	57	0	5	5	174	-16	0	0	0	21	15:25	-	-		-	



TODD WHITE

HT: 5-10 WT: 195 BORN: May 21, 1975 SHOOTS: Left Kanata, Ontario

2008-09 SEASON: Recorded a career-high 73 points (22g, 51a), while playing in all 82 games for the Thrashers ... Set a new career-high for games played, assists and power play goals (12) ... Led the Thrashers in assists, tied for the team lead in power play goals and ranked third overall in points ... Appeared in the 500th game of his career on 11/3 vs. FLA ... Earned the 300th point of his career with one goal on 11/28 vs. NSH ... Tied his previous career-high with an eight-game point streak from 12/12-12/26, posting 11 points (5g, 6a) in that span ... Tallied a season-high three points (1g, 2a) on 1/10 at FLA ... Earned his 200th career assist on 2/8 vs. PHI ... Recorded 11 points (3g, 8a) during a seven-game point/assist streak from 2/15-2/28 ... Set a new career-high with points in nine consecutive games from 3/6-3/21, earning 10 points (3g, 7a) during that stretch ... Finished

the season with 28 points (8g, 20a) in the final 26 games.

PROFESSIONAL CAREER: Appeared in 570 career NHL games with Chicago, Philadelphia, Ottawa, Minnesota and Atlanta, tallying 353 points (133g, 220a) and a plus-32 rating ... 2007-08: Posted 37 points (14g, 23a) in 74 games during his first year in Atlanta ... Ranked fifth on the team in goals, sixth in points and sixth in assists ... Led the team with two overtime game-winning goals and tied for the team lead with four game-winning tallies overall ... Ranked third with six power play goals ... Was fourth on the Thrashers with one shorthanded goal ... Ranked sixth on the team with six multiple-point games ... Made his Thrashers debut on 10/5 vs. WSH ... Tallied his first point as a Thrasher with one assist on 10/6 at TB ... Scored his first goal of the season and added an assist on 10/18 vs. NYR ... Scored the 100th goal of his career with an overtime tally on 11/6 vs. WSH ... Posted an eight-game point/assist streak from 12/27-1/10, recording nine points (1g, 8a) in that span ... Returned to the lineup on 3/18 at PHI after missing six games with a shoulder injury from 3/7-3/16 ... 2006-07: Appeared in 77 games for Minnesota and ranked sixth on the team with 44 points (13g, 31a) ... Posted a plus-8 rating, which was good for seventh on the Wild ... Ranked fifth on the team in assists ... Scored a season-high three points (1g, 2a) on 10/25 at LA ... Played in his 400th career NHL game on 3/8 at BOS ... Appeared in four playoff games for the Wild ... 2005-06: Appeared in 61 games during his first season with the Wild and tied for fourth on the team in scoring with 40 points (19g, 21a) ... Tied for third on the Wild in goals (19) ... Posted nine multiple-point games, including four three-point games ... Scored the first-ever shootout goal in Wild history on 10/28 at CBJ ... 2004-05: Appeared in one game with Sodertalje of the Swedish Elite League and recorded one assist ... 2003-04: Recorded 29 points (9g, 20a) in 53 games during his fourth season in Ottawa ... Finished the season with a plus-12 rating and 22 penalty minutes ... Recorded five multiple-point games ... Tallied at least one point in a season-high five consecutive games from 12/22-12/30 2002-03: Set a career high in goals (25) and added 35 assists in 80 games with the Senators ... Reached the 20goal mark for the second consecutive season ... Set a career-high with a plus-19 rating and recorded a careerhigh 29 penalty minutes ... Named the NHL Player of the Month for December after recording 18 points (7g, 11a) in 15 games ... 2001-02: Appeared in a career-high 81 games during his first full season in Ottawa, recording 50 points (20g, 30a) ... Reached the 20-goal plateau and the 50-point mark for the first time in his career ... Was Ottawa's nomination for the Bill Masterton Trophy ... Scored his first-career game-winning goal on 10/3 at TOR 2000-01: Split the season between Ottawa and Grand Rapids (IHL) ... Appeared in 16 games for the Senators, recording five points (4g, 1a) ... Tallied 54 points (22g, 32a) in 64 games with the Griffins ... Selected as a starter for the 2001 IHL All-Star Game ... Added eight points (4g, 4a) in 10 IHL post-season games ... 1999-00: Saw action with Chicago and Philadelphia, as well as Cleveland (IHL) and Philadelphia (AHL) during his third professional season ... Appeared in four NHL games between the Flyers and Blackhawks and tallied one goal ... Led Cleveland and the IHL in scoring with 51 points (21g, 30a) at the time of his trade to Philadelphia on 1/26 ... Recorded 43 points (19g, 24a) in 32 games with Philadelphia (AHL) ... Added three points (2g, 1a) in five Calder Cup Playoff games with the Phantoms ... 1998-99: Split season between the Chicago Blackhawks and the Chicago Wolves (IHL) ... Appeared in 35 games with the Blackhawks, recording 13 points (5g, 8a) and 20 penalty minutes ... Added 24 points (11g, 13a) in 25 contests with the Wolves ... Tallied five points (1g, 4a) in 10 IHL playoff games ... 1997-98: Recorded one goal in seven games with Chicago ... Tallied his first NHL point (1g) on 10/31 vs. SJ ... Made his NHL debut on 10/4 at SJ ... Appeared in 65 games with Indianapolis (IHL), recording 82 points (46g, 36a) ... Was awarded with the Garry F. Longman Trophy as the IHL's Rookie of the Year ... Tied for first in the IHL in goals (46) and power play goals (21) ... Led all IHL rookies in points (82), goals (46) and assists (36) ... Recorded five points (2q, 3a) in five IHL playoff games.

AMATEUR CAREER: Tallied 197 points (90g, 107a) in 142 career games with Clarkson University (ECAC) ... 1996-97: Appeared in 37 games with Clarkson, recording a career-best 74 points (38g, 36a) ... Led the ECAC in points (74), goals (38) and assists (36) ... Was named an ECAC First-Team All-Star and NCAA East First-Team All-American ... Named a finalist for the Hobey Baker Memorial Award ... 1995-96: Recorded 72 points (29g, 43a) in 38 games ... Set career-high in assists (43) ... 1994-95: Tallied 29 points (13g, 16a) in 34 games with Clarkson ... 1993-94: Appeared in 33 games during his first season at Clarkson, recording 22 points (10g, 12a).

PERSONAL: He and his wife, Sarah, have two daughters, Avery and Taylor, and one son, Ryan ... Lists his first NHL game as his most memorable hockey moment ... Enjoys fishing and playing with his kids in his spare time.

CAREER TRANSACTIONS: Signed by Chicago as a free agent on Aug. 27, 1997 ... Acquired by Philadelphia from Chicago for future considerations on Jan. 26, 2000 ... Signed by Ottawa as a free agent on July 20, 2000 ... Acquired by Minnesota from Ottawa for a fourth-round selection (Cody Bass) in the 2005 NHL Entry Draft on July 30, 2005 ... Signed by the Thrashers as a free agent on July 1, 2007.

CAREER VS NHL

UMRELN VO MIL				
TEAM	GP	G	Α	PTS
ANAHEIM	13	3	9	12
ATLANTA	12	6	10	16
BOSTON	25	5	10	15
BUFFALO	27	11	8	19
CALGARY	17	2	8	10
CAROLINA	27	7	12	19
CHICAGO	12	1	3	4
COLORADO	23	6	7	13
COLUMBUS	11	4	4	8
DALLAS	12	2	0	2
DETROIT	16	3	3	6
EDMONTON	21	3	6	9
FLORIDA	27	8	12	20
LOS ANGELES	16	2	10	12
MINNESOTA	4	1	2	3
MONTREAL	22	1	5	6
NASHVILLE	15	5	2	7
NEW JERSEY	21	3	6	9
N.Y. ISLANDERS	26	6	7	13
N.Y. RANGERS	23	7	11	18
OTTAWA	11	4	5	9
PHILADELPHIA	20	5	6	11
PHOENIX	14	3	7	10
PITTSBURGH	21	4	9	13
SAN JOSE	15	4	6	10
ST. LOUIS	16	2	7	9
TAMPA BAY	27	7	8	15
TORONTO	30	9	12	21
VANCOUVER	22	2	11	13
WASHINGTON	24	7	14	21



CAREER HIGHLIGHTS

First NHL Game: 10/4/97 at SJ First NHL Goal: 10/31/97 vs. SJ (Vernon) First NHL Assist: 10/30/98 vs. FLA Most Goals, Game: 2 (8x), last – 11/25/08 at TOR

Most Assists, Game: 3 (2x), last – 11/25/06 at 10R Most Assists, Game: 3 (2x), last – 10/16/05 vs. ANA Most Points, Game: 3 (11x), last – 1/10/09 at FLA (1g, 2a) Most Penalty Minutes, Game: 4 (11x), last – 3/28/08 at CAR

Most Shots, Game: 8, 2/7/06 vs. COL

Most Time On Ice, Game: 24:53, 2/10/06 at EDM

Longest Point Scoring Streak: 9 games, 3/6/09-3/21/09 (3g, 7a) Longest Goal Scoring Streak: 3 games (5x), last – 2/15/08-2/21/08 (3g) Longest Assist Streak: 8 games, 12/27/07-1/10/08 (1g, 8a)

Hat Tricks: None

Multiple-Point Games: 75 (11, 3-point, 64, 2-point)

Penalty Shots, Career: 2 (0 goals), last – 10/25/06 vs. LA (Cloutier) – no goal

Shootout Attempts: 3-7, 42.9%

						F	REGU	LAR	SEAS	SON					PL/	٩YO	FFS	
Year	Team	League	GP	G	Α	PTS	PIM	+/-	PP	SH	GW	S	ATOI	GP	G	Α	PTS	PIM
1993-94	Clarkson	ECAC	33	10	12	22	28	-	-	-	-	-	-	-	-	-	-	-
1994-95	Clarkson	ECAC	34	13	16	29	44	-	-	-	-	-	-	-	-	-	-	-
1995-96	Clarkson	ECAC	38	29	43	72	36	-	-	-	-	-	-	-	-	-	-	-
1996-97	Clarkson	ECAC	37	38	36	74	22	-	-	-	-	-	-	-	-	-	-	-
1997-98	Chicago	NHL	7	1	0	1	2	0	0	0	0	3	-	-	-		-	
	Indianapolis	IHL	65	46	36	82	28	-	-	-	-	-	-	5	2	3	5	4
1998-99	Chicago	NHL	35	5	8	13	20	-1	2	0	0	43	13:39	-	-	-	-	
	Chicago	IHL	25	11	13	24	8	-	-	-	-	-	-	10	1	4	5	8
1999-00	Chicago	NHL	1	0	0	0	0	0	0	0	0	0	13:02	-	-	-	-	
	Cleveland	IHL	42	21	30	51	32	-	-	-	-	-	-	-	-	-	-	-
	Philadelphia	NHL	3	1	0	1	0	-1	0	0	0	4	10:29	-	-		-	-
	Philadelphia	AHL	32	19	24	43	12	-	-	-	-	-	-	5	2	1	3	8
2000-01	Ottawa	NHL	16	4	1	5	4	5	0	0	0	12	8:33	2	0	0	0	0
	Grand Rapids	IHL	64	22	32	54	20	-	-	-	-	-	-	10	4	4	8	10
2001-02	Ottawa	NHL	81	20	30	50	24	12	4	0	1	147	18:22	12	2	2	4	6
2002-03	Ottawa	NHL	80	25	35	60	28	19	8	1	5	144	17:58	18	5	1	6	6
2003-04	Ottawa	NHL	53	9	20	29	22	12	1	1	2	98	17:32	7	1	0	1	4
2004-05	Sodertalje SK	Sweden	1	0	1	1	4	-	-	-	-	-	-	-	-	-	-	-
2005-06	Minnesota	NHL	61	19	21	40	18	-1	5	0	0	109	17:12	-	-	-	-	
2006-07	Minnesota	NHL	77	13	31	44	24	8	6	1	1	162	17:13	4	0	0	0	0
2007-08	ATLANTA	NHL	74	14	23	37	36	-12	6	1	4	111	18:25	-	-		-	-
2008-09	ATLANTA	NHL	82	22	51	73	24	-9	12	1	0	150	18:03	-	-	-	-	-
NHL Tota	ıls (11 seasons)		570	133	220	353	202	32	44	5	13	983	17:17	43	8	3	11	16
Thrasher	s Totals (2 seas	ons)	156	36	74	110	60	-21	18	2	4	261	18:14	١.			-	-

SHOOTS: Left Sydney, Nova Scotia

2008-09 SEASON: Appeared in 40 games with the Chicago Wolves (AHL), recording 10 points (4g, 6a) and played two games with Gwinnett (ECHL), scoring one goal ... Scored his first goal with Chicago on 10/25 at Milwaukee ... Earned a career-high three assists on 12/3 vs. Peoria ... Made his season debut with the Gladiators on 3/6 vs. Charlotte, scoring one goal in that game ... Returned to Chicago's lineup on 3/14 vs. Milwaukee.

PROFESSIONAL CAREER: Recorded 16 points (6g, 10a) in 51 American Hockey League games with Chicago and 14 points (8g, 6a) in 50 ECHL games with the Gwinnett Gladiators ... Appeared in eight Kelly Cup Playoff games with Gwinnett ... 2007-08: Split his first professional season between the Chicago Wolves (AHL) and Gwinnett Gladiators (ECHL) ... Recorded six points (2g, 4a) in 11 games with Chicago and 13 points (7g, 6a) in 48 games with Gwinnett ... Made his ECHL and pro debut on 10/27 vs. Augusta ... Recorded his first professional point (1a) on 10/28 vs. Reading ... Set a season-high with two points (1g, 1a) on 12/15 at Augusta ... Scored a career-high two goals with Gwinnett on 3/4 at Charlotte ... Made his AHL debut on 3/12 vs. Hamilton ... Earned a five-game point streak with the Wolves from 3/14-3/22, recording five points (1g, 4a) in that span ... Scored his first-career AHL goal on 3/21 at Houston ... Appeared in eight Kelly Cup Playoff games with the Gladiators.

AMATEUR CAREER: Recorded 147 points (47g, 100a) and 356 penalty minutes over four seasons with Lewiston from 2003-04 to 2006-07 ... 2006-07: Ranked sixth among QMJHL defensemen and third on Lewiston with 65 points (17g, 48a) in 59 games ... Set career highs in assists and points ... Finished fifth among league defensemen and topped team in assists ... Tied for ninth on Lewiston and was tied for third among QMJHL defensemen in goals ... Led QMJHL defensemen and shared second on MAINEiacs with 11 power play tallies ... Tallied six gamewinning goals to top league defensemen, tied for 14th overall in league and rank second on Lewiston ... Finished with plus-33 rating, which ranked third on team and among QMJHL defensemen, and finish sixth in league ... Tied for fourth on team and shared second among QMJHL defensemen with two shorthanded goals ... Named QMJHL Defensive Player of the Month for September, registering nine points (2g, 7a) in six games ... Named Offensive Player of the Week for the period ending 3/11 for both the Canadian Hockey League and QMJHL, recording nine points (3g, 6a) in three games in that span ... Registered 14 multiple-point games, including a careerhigh four points on three occasions ... Named QMJHL Player of the Month for March, recording 11 points (4g, 7a) and a plus-6 rating in eight games ... Helped MAINEiacs capture QMJHL Championship, tallying 19 points (10g, 9a) and 32 penalty minutes in 17 games ... Helped lead Lewiston to the 2007 Memorial Cup Tournament ... 2005-06: Third among Lewiston defensemen and eighth overall on team with 47 points (19g, 28a) in 62 games ... Named QMJHL Defensive Player of Week for period ending 3/19, recording six points (3g, 3a) and a plus-7 rating in three games ... Tied for fourth on the team in points and was third in assists ... Finished second on MAINEiacs with a career-best 150 penalty minutes ... Set career highs in goals and games ... Led team defensemen in goals ... Tied for seventh on Lewiston and third among team's defensemen in assists ... Led the team with a plus-16 rating ... Tied for sixth on MAINEiacs and was third among defensemen with eight power play goals ... Led team defensemen and tied for fourth on the team with two shorthanded goals ... Added three assists in six post-season games ... 2004-05: Posted 26 points (8g, 18a) to rank third among Lewiston defensemen and seventh on club in points ... Shared lead among team's defensemen in postseason goals ... Third among MAINEiacs defensemen in points ... Finished third among MAINEiacs defensemen in goals and assists ... Tallied four points (2g, 2a) and 14 penalty minutes in eight playoff games ... Selected to play in CHL Top Prospects game in Vancouver, but missed it due to injury ... 2003-04: Made QMJHL debut with the MAINEiacs, recording nine points (3g, 3a) and 19 penalty minutes in 41 games ... Scoreless in seven playoff games.

PERSONAL: Born in Sydney, Nova Scotia, but grew up in Eskasoni, Nova Scotia ... Lists winning the AHL's Calder Cup with Chicago in 2008 and going to the Memorial Cup as his favorite hockey memories ... Enjoys hunting, fishing and spending time with his family in his spare time.

CAREER TRANSACTIONS: Selected by the Thrashers in the second round, 49th overall, of the 2005 NHL Entry Draft.

						F	REGU			PL/	AYOF	FS						
Year	Team	League	GP	G	Α	PTS	PIM	+/-	PP	SH	GW	S	ATOI	GP	G	Α	PTS	PIM
2003-04	Lewiston	QMJHL	41	3	6	9	19	-	-	-	-	-	-	7	0	0	0	11
2004-05	Lewiston	QMJHL	53	8	18	26	98	-	-	-	-	-	-	8	2	2	4	14
2005-06	Lewiston	QMJHL	62	19	28	47	150	-	-	-	-	-	-	6	0	3	3	10
2006-07	Lewiston	QMJHL	59	17	48	65	89	-	-	-	-	-	-	17	10	9	19	32
2007-08	Chicago	AHL	11	2	4	6	19	-	-	-	-	-	-	-	-	-	-	-
	Gwinnett	ECHL	48	7	6	13	48	-	-	-	-	-	-	8	0	0	0	12
2008-09	Chicago	AHL	40	4	6	10	24	-	-	-	-	-	-	-	-	-	-	-
	Gwinnett	ECHL	2	1	0	1	2	-	-	-	-	-	-	-	-	-	-	-



ANGELO ESPOSITO

HT: 6-1 WT: 195 BORN: Feb. 20, 1989

SHOOTS: Left Montreal, Quebec

2008-09 SEASON: Appeared in 35 games with the Montreal Juniors (QMJHL) and ranked third on the team with 42 points (24 goals, 18 assists), despite missing nearly half the season due to the World Junior Championship and a knee injury ... Led the team in power play goals (10), tied for the team lead in shorthanded goals (3) and ranked second in overall goals ... Ranked fourth overall in plus/minus rating (plus-8) ... Earned a season-high six points (2g, 4a) in the second game of the year on 10/5 at Victoriaville ... Posted a four-game point streak (4g, 3a) from 10/17-11/7, including his first hat trick of the season on 11/7 at Gatineau ... Scored his second hat trick and added an assist on 11/21 vs. Quebec ... Posted a season-high six-game point streak (6g, 4a) from 1/28-2/8 ... Missed the season's final 14 games due to a knee injury.

AMATEUR CAREER: Tallied 288 points (120g, 168a) and a plus-77 rating in 208 career games with Quebec and Montreal (QMJHL) ... Appeared in 39 QMJHL post-season contests with Quebec, recording 28 points (14g, 14a) ... 2007-08: Appeared in 56 games with the Quebec Remparts of the QMJHL, recording 69 points (30g, 39a) and 69 penalty minutes ... Ranked third on his team in points, goals and assists ... Tied for second on the team with a plus-18 rating ... Ranked third on the Remparts with nine power play goals and tied for the team lead with two shorthanded tallies ... Ranked third on the team with four game-winning goals ... Finished second on Quebec in playoff scoring with 10 points (4g, 6a) in 11 post-season contests ... Appeared in one game for the Chicago Wolves (AHL) after the conclusion of his junior season ... 2006-07: Registered 79 points (27g, 52a) in a career-high 60 games with the Remparts ... Awarded the Mike Bossy Trophy as the QMJHL's Top Professional Prospect ... Ranked third on his team in points and assists ... Finished fifth on Quebec in goals and sixth in power play goals (7) ... Tied for fourth on the team with three game-winning goals ... Recorded a career-high six points (3g, 3a) on 11/19 vs. Saint John ... Earned points in five-straight games from 11/12-11/24, recording 15 points (5g, 10a) during that stretch ... Posted a playoff-high three points (1g, 2a) on 3/24 at Drummondville ... Recorded at least one point in four-of-five playoff games ... Tallied seven points (4g, 3a) in five post-season contests ... 2005-06: Recorded a career-high 98 points (39g, 59a) in 57 games during his rookie season with Quebec ... Ranked third on the team in overall scoring, fourth in goals and third in assists ... Named to the CHL All-Star Team and the QMJHL All-Rookie Team ... Honored with the Michel Bergeron Trophy as the QMJHL's Top Offensive Rookie ... Placed fifth on the Remparts with 10 power play goals and was second with five shorthanded goals ... Ranked third on the team in game-winning tallies (7) ... Tied for the league lead among rookies in goals ... Ranked second among first-year QMJHL players in points and assists ... Led all rookies in game-winning goals ... Scored a goal in his QMJHL debut on 9/15 at Rimouski ... Registered his first-career hat trick in a five-point (3g, 2a) outing on 10/1 vs. Rouyn-Noranda Recorded a career-high six points (3g, 3a) on 1/27 vs. Victoriaville ... Recorded a career-best 26-game point streak from 10/26-2/3, posting 54 points (23g, 31a) in that span ... Ranked third among league rookies in playoff scoring with 11 points (6g, 5a) in 23 games ... Earned a playoff-high five-game point streak from 4/8-4/21, recording seven points (4g, 3a) during that stretch.

INTERNATIONAL CAREER: Played for Canada in the 2006 Under-18 World Championships, helping the team to a fourth-place finish with six points (3g, 3a) in six games ... Served as team captain ... Played for Team Quebec at the 2006 World Under-17 Hockey Challenge ... Served as team captain and helped Quebec to a Gold Medal finish ... Made his first career appearance at the World Junior Championships in 2008, recording four points (3g, 1a) in six games for Canada ... Scored the eventual game-winning goal for Canada in the Gold Medal game.

PERSONAL: Lists winning the Memorial Cup with Quebec in 2006 and winning the 2009 Gold Medal with Canada at the World Junior Championships as his favorite hockey memories ... Spends his off-seasons in Montreal ... Was a fan of Vincent Lecavalier and the Montreal Canadiens growing up ... Enjoys going to the movies in his spare time.

CAREER TRANSACTIONS: Selected by Pittsburgh in the first round, 20th overall, of the 2007 NHL Entry Draft ... Acquired by the Thrashers with Colby Armstrong, Erik Christensen and a first-round selection (Daultan Leveille) in the 2008 NHL Entry Draft for Marian Hossa and Pascal Dupuis on Feb. 26, 2008.

						F	REGU	LAR	SEAS	SON					PL	AYOI	FFS	
Year	Team	League	GP	G	Α	PTS	PIM	+/-	PP	SH	GW	S	ATOI	GP	G	Α	PTS	PIM
2004-05	S-St. Mary's	High-MN	68	31	35	66	47	-	-	-	-	-	-	-	-	-	-	
2005-06	Quebec	QMJHL	57	39	59	98	45	-	-	-	-	-	-	23	6	5	11	4
2006-07	Quebec	QMJHL	60	27	52	79	63	-	-	-	-	-	-	5	4	3	7	2
2007-08	Quebec	QMJHL	56	30	39	69	69	-	-	-	-	-	-	11	4	6	10	6
	Chicago	AHL	1	0	0	0	0	-	-	-	-	-	-	-	-	-	-	-
2008-09	Montreal	QMJHL	35	24	18	42	25	_	-	_	-	-	-	-	_	-	_	_

MICHAEL FORNEY

HT: 6-2 WT: 190 SH00TS: Right

<u>BORN: May 14,</u> 1988 Thief River Falls, Minnesota

2008-09 SEASON: Led Green Bay (USHL) with 60 points (26g, 34a) in 59 games ... Tied for second in the league in plus/minus rating (plus-33), fourth in power play goals (12), ninth in points, 13th in goals and 17th in assists ... Began the season with a five-game point streak from 10/4-10/24, posting eight points (3g, 5a) during that span ... Recorded his first hat trick of the season on 10/11 at Chicago ... Registered a season-high three assists on 11/7 at Sioux Falls ... Posted a season-high 10-game point streak (10g, 9a) from 12/31-1/30 ... Tallied his second hat trick of the year on 1/3 at Waterloo ... Collected 10 points (7g. 3a) during a six-game point streak from 2/10-2/22 ... Added 10 points (3g, 7a) in seven post-season games with the Gamblers ... Led the team in post-season points and assists ... Posted a playoff-high three points twice; 4/11 vs. Waterloo (2g, 1a) and 4/25 vs. Indiana (1g, 2a).

AMATEUR CAREER: Earned two assists in 19 games with the University of North Dakota (WCHA) ... Appeared in 62 USHL games with Des Moines and Green Bay, posting 60 points (26g, 34a) ... Recorded 177 points (75g, 102a) in 101 games with Thief River Falls High School in Minnesota from 2002-03 to 2005-06 ... 2007-08: Appeared in three games with the University of North Dakota during his sophomore season ... Earned two penalty minutes on 12/29 vs. New Hampshire ... 2006-07: Recorded two assists in 16 games for the Fighting Sioux during his freshman season ... Made his NCAA debut on 10/7 vs. Quinnipiac ... Collected his first collegiate point

with one assist on 10/28 at Minnesota State ... Earned his second assist of the season on 11/25 vs. Colorado College ... 2005-06: Appeared in three games with the Des Moines Buccaneers, earning a plus-3 rating ... Earned a seasonhigh plus-2 rating in his USHL debut on 10/21 at Green Bay ... Recorded 60 points (23g, 37a) in 21 games for Thief River Falls High School (Minn.) ... Set a career-high for assists ... Was a 2006 Minnesota All-State Selection ... 2004-05: Tallied a career-best 67 points (34g, 33a) in a career-high tying 28 games ... Set a new career-high for goals ... 2003-04: Appeared in 24 games for Thief River Falls during his sophomore season, posting 36 points (14g, 22a) ... 2002-03: Registered 14 points (4g, 10a) in 28 games as a freshman with Thief River Falls.

INTERNATIONAL CAREER: Member of the 2005 and 2006 U.S. Under-18 Team ... Scored four goals in three games at the 2005 Under-18 World Cup in Slovakia ... Also appeared at the 2006 World Under-18 Championships in Halmstad, Sweden.

PERSONAL: In high school, lettered three years in tennis and two years in football ... Earned All-Conference honors in football ... Was teammates with fellow Thrashers prospect Rylan Kaip for two seasons at the University of Noth Dakota from 2006-07 to 2007-08.

CAREER TRANSACTIONS: Selected by the Thrashers in the third round, 80th overall, of the 2006 NHL Entry Draft.

						F	REGU	LAR	SEAS	SON					PL/	AYOF	FS	
Year	Team	League	GP	G	Α	PTS	PIM	+/-	PP	SH	GW	S	ATOI	GP	G	ΑI	PTS	PIM
2002-03	Thief River Falls	High-MN	28	4	10	14	-	-	-	-	-	-	-	-	-	-	-	-
2003-04	Thief River Falls	High-MN	24	14	22	36	-	-	-	-	-	-	-	-	-	-	-	-
2004-05	Thief River Falls	High-MN	28	34	33	67	-	-	-	-	-	-	-	-	-	-	-	-
2005-06	Thief River Falls	High-MN	21	23	37	60	28	-	-	-	-	-	-	-	-	-	-	-
	Des Moines	USHL	3	0	0	0	0	-	-	-	-	-	-	-	-	-	-	-
2006-07	North Dakota	WCHA	16	0	2	2	10	-	-	-	-	-	-	-	-	-	-	-
2007-08	North Dakota	WCHA	3	0	0	0	2	-	-	-	-	-	-	-	-	-	-	-
2008-09	Green Bay	USHL	59	26	34	60	53	-	-	-	-	-	-	7	3	7	10	2



JOSH GRATTON LEFT WING HT: 6-2 WT: 215

HT: 6-2 WT BORN: Sept. 9, 1982 SHOOTS: Left Brantford, Ontario

2008-09 SEASON: Appeared in 19 NHL games with Philadelphia, posting three points (1g, 2a) ... Added six points (3g, 3a) in 21 American Hockey League games with Milwaukee and Philadelphia ... Began the season in Milwaukee, scoring a goal in his season debut on 10/11 at San Antonio ... Acquired by Philadelphia from Nashville for defenseman Tim Ramholt on 10/30 ... Earned his first NHL recall on 11/8 and made his season debut with the Flyers that night vs. TB ... Appeared in 11 games with the Flyers before returning to the Phantoms on 12/2 ... Returned to the Flyers on 12/19 ... Missed 17 games due to injury.

PROFESSIONAL CAREER: Tallied six points (3g, 3a) and 294 penalty minutes in 86 career NHL games with Philadelphia and Phoenix ... 2007-08: Appeared in one NHL game with the Phoenix Coyotes ... Tallied 14 points (5g, 9a) in 38 AHL games with San Antonio and 12 points (6g, 6a) in 20 games with the Hartford Wolf Pack ... Appeared in his only NHL game on 11/2 at DAL ... Acquired by the NY Rangers on 2/28 ... 2006-07: Spent the majority of the season in the NHL with the Phoenix Coyotes, recording two points (1g, 1a) and 188 penalty minutes in 52 games ... Appeared in three AHL games with San Antonio, posting two points (1g, 1a) ... Began the season in Phoenix, appearing in five games before being assigned to San Antonio on 11/7 ... Returned to the Coyotes on 11/13 ... Earned his first point with Phoenix (1a) on 11/25 ... Scored his only goal of the season on 1/20 at LA ... 2005-06: Scored one goal in 11 games with Phoenix and appeared in three NHL games with Philadelphia ... Earned 19 points (9g, 10a) in 53 AHL games with Philadelphia ... Earned the first NHL recall of his career on 12/15 and made his NHL debut that night vs. VAN ... Returned to the AHL the following day ... Acquired by the Phoenix Coyotes on 3/9 ... Recalled to the NHL for the fifth and final time of the season on 3/9 ... Scored his first NHL goal, and his first NHL point, on 4/11 at COL ... 2004-05: Spent most of the season with the Philadelphia Phantoms, earning 14 points (9g, 5a) and a career-high 246 penalty minutes in 57 games ... Also appeared in one ECHL game with the Trenton Titans ... 2003-04: Made his professional debut, recording 10 points (4g, 6a) and 239 penalty minutes in 30 ECHL games with San Diego and four points (2g, 2a) in 21 AHL games with Cincinnati.

AMATEUR CAREER: Tallied 111 points (50g, 61a) and 489 penalty minutes in 166 career Ontario Hockey League games with Sudbury, Kingston and Windsor from 2000-01 to 2002-03.

PERSONAL: Lists playing in his first NHL game and winning the AHL's Calder Cup with Philadelphia in 2005 as his most memorable hockey moments ... Enjoys playing video games and cooking in his spare time.

CAREER TRANSACTIONS: Signed by Philadelphia as a free agent on July 27, 2004 ... Acquired by Phoenix from Philadelphia with a second-round selection (previously acquired, later traded to Detroit – Detroit selected Cory Emerton) in the 2006 NHL Entry Draft and a second-round selection (previously acquired, later traded to Detroit – Detroit selected Shawn Matthias) in the 2006 NHL Entry Draft for Denis Gauthier on March 9, 2006 ... Acquired by the NY Rangers with David LeNeveu, Fredrik Sjostrom and a fifth-round selection (Roman Horak) in the 2009 NHL Entry Draft for Marcel Hossa and Al Montoya on Feb. 26, 2008 ... Signed by Nashville as a free agent on July 9, 2008 ... Acquired by Philadelphia from Nashville for Tim Ramholt on Oct. 30, 2008 ... Signed by the Thrashers as a free agent on July 30, 2009.

						F	REGU	LAR	SEAS	SON					PL/	AYOF	FS	
Year	Team	League	GP	G	Α	PTS	PIM	+/-	PP	SH	GW	S	ATOI	GP	G	Α	PTS	PIM
2000-01	Sudbury	OHL	44	5	13	18	110	-	-	-	-	-	-	9	1	1	2	25
2001-02	Sudbury	OHL	14	5	4	9	47	-	-	-	-	-	-	-	-	-	-	-
	Kingston	OHL	46	14	14	28	140	-	-	-	-	-	-	1	1	0	1	7
2002-03	Windsor	OHL	62	26	30	56	192	-	-	-	-	-	-	6	2	1	3	8
2003-04	Cincinnati	AHL	21	2	2	4	69	-	-	-	-	-	-	8	0	0	0	35
	San Diego	ECHL	30	4	6	10	239	-	-	-	-	-	-	-	-	-	-	-
2004-05	Philadelphia	AHL	57	9	5	14	246	-	-	-	-	-	-	21	3	3	6	78
	Trenton	ECHL	1	0	0	0	0	-	-	-	-	-	-	-	-	-	-	-
2005-06	Philadelphia	NHL	3	0	0	0	14	0	0	0	0	3	5:00	-	-		-	-
	Philadelphia	AHL	53	9	10	19	265	-	-	-	-	-	-	-	-	-	-	-
	Phoenix	NHL	11	1	0	1	30	-3	0	0	0	14	8:00	-	-		-	-
2006-07	Phoenix	NHL	52	1	1	2	188	-9	0	0	0	29	5:54	-	-		-	-
	San Antonio	AHL	3	1	1	2	8	-	-	-	-	-	-	-	-	-	-	-
2007-08	Phoenix	NHL	1	0	0	0	5	1	0	0	0	0	9:40	-	-		-	-
	San Antonio	AHL	38	5	9	14	124	-	-	-	-	-	-	-	-	-	-	-
	Hartford	AHL	20	6	6	12	72	-	-	-	-	-	-	4	0	1	1	11
2008-09	Philadelphia	NHL	19	1	2	3	57	-2	0	0	0	14	6:14	-	-	-	-	-
	Philadelphia	AHL	14	1	0	1	46	-	-	-	-	-	-	2	0	0	0	2
	Milwaukee	AHL	7	2	3	5	10	-	-	-	-	-	-	-	-	-	-	-
NHL Tota	als (4 seasons)		86	3	3	6	294	-13	0	0	0	60	6:15	-	-	-	-	

RILEY HOLZAPFEL

HT: 6-0 WT: 195 BORN: Aug. 18, 1988

SHOOTS: Left Regina, Saskatchewan

2008-09 SEASON: Recorded 32 points (13g, 19a) in 73 games during his first professional season with the Chicago Wolves (AHL) ... Tied for fifth on the team in plus/minus rating (plus-8), ranked eighth in points and goals and was 10th in assists ... Made his pro debut on 10/11 at Houston ... Recorded his first career points with two assists on 10/25 at Milwaukee ... Scored his first goal and added an assist for his second career multiple-point game on 11/1 at lowa ... Earned three points (1g, 2a) during a three-game point streak from 2/14-2/18 ... Posted a season-high five-game point streak (2g, 3a) from 3/8-3/20.

AMATEUR CAREER: Recorded 208 points (91g, 117a) and a plus-37 rating in 248 career WHL games with Moose Jaw ... Tallied 27 points (11g, 16a) and a plus-12 rating in 33 WHL post-season contests ... 2007-08: Recorded 41 points (18g, 23a) in 49 games with the Moose Jaw Warriors (WHL) ... Ranked fifth on the team in points despite playing in only 49 contests ... Tied for second on the Warriors with 10 power play goals ... Scored his first goal of the season, in his second game, on 9/26 at Saskatoon ... Recorded his first multiple-point game of the season (1g, 1a) on 10/10 vs. Kootenay ... Scored a season-high two goals and added one assist for his first threepoint game of the season on 11/2 at Regina ... Earned five points (1g, 4a) over a three-game span from 1/12-1/16 ... Recorded a season-high tying three points (1g, 2a) 1/16 vs. Prince Albert ... Posted a season-high two assists three times; 2/29, 1/22 and 1/16 ... Ended the regular season on a six-game point streak from 3/7-3/15, recording seven points (2g, 5a) during that stretch ... Recorded eight points (3g, 5a) in six WHL playoff games ... Recorded three-points on two occasions during the playoffs: 3/25 vs. Calgary (1g, 2a) and 3/28 at Calgary (3a) ... Appeared in one game for the Chicago Wolves (AHL) at the conclusion of his junior season ... 2006-07: Recorded career-highs with 82 points, 39 goals and 43 assists in a career-high 72 games with Moose Jaw ... Led the Warriors in points, goals, assists and power play goals (17) ... Ranked fourth on the team with 94 penalty minutes ... Recorded 19 multiple-point games, including a season-high four points on six occasions ... Earned six points (4g, 2a) over a threegame span from 9/23-9/29 ... Established a season-high with four points (2q, 2a) on 9/29 vs. Calgary ... Tallied six points (1g, 5a) over two games from 10/10-10/15, and tied his season-high with four points (1g, 3a) on 10/15 vs.

Regina ... Earned a season-high five-game point streak from 10/20-11/1, tallying six points (5g, 1a) in that span ... Scored a season-high three goals for his first hat trick of the season on 12/1 vs. Swift Current ... Earned nine points (3g, 6a) over a three-game span from 12/3-12/8 ... Registered a four-game point streak from 1/2-1/12, tallying six points (4g, 2a) during that stretch ... Tied his seasonhigh with a five-game point streak from 1/14-1/26, recording five points (4g, 1a) in those games ... Collected six points (2g, 4a) over a two-game span from 2/2-2/6 ... Posted a four-game point streak from 3/3-3/9, recording six points (4g, 2a) during that stretch ... 2005-06: Recorded 57 points (19g, 38a) in 64 games during his second season in Moose Jaw ... Ranked second on his team with a plus-35 rating ... Finished fifth on the Warriors in points (57) and was tied for fifth in assists (38) ... Tallied his first multiple-point game of the season (1g, 2a) on 10/2 vs. Red Deer ... Earned six points (2g, 4a) over a threegame span from 10/12-10/16 ... Registered a season-high seven-game point streak from 1/7-1/27, tallying 11 points (8g, 3a) during that span ... Earned six points (1g, 5a) over a four-game stretch from 1/31-2/8 ... Recorded a seasonhigh four points (1g, 3a) on 2/11 at Brandon ... Tied for fourth on the team in playoff scoring with 16 points (7g, 9a) in 22 games while helping the Warriors advance to the WHL finals ... 2004-05: Posted 28 points (15g, 13a) in 63 games as a rookie in Moose Jaw ... Ranked sixth on the team in points (28) ... Tallied four power play goals ... Scored a season-high two goals on 11/19 at Brandon ... Established a season-high with a three-game point streak from 12/3-12/5, tallying three points (1g, 2a) during that stretch ... Set a season-high with two assists on 1/8 at Prince George ... Tied a season-high with a three-game point streak from 2/4-2/9, recording four points (1g, 3a) in those games ... Appeared in five WHL post-season games, recording three points (1g, 2a).

PERSONAL: Lists winning the World Junior Championships with Canada in 2008 as his favorite hockey memory ... His idol growing up was Joe Sakic ... Enjoys spending time with his friends and playing golf in his spare time ... His brother, Cody, played for the WHL's Red Deer Rebels.

CAREER TRANSACTIONS: Selected by the Thrashers in the second round, 43rd overall, of the 2006 NHL Entry Draft.

						F	REGU	LAR	SEAS	SON					PL	AYOI	FFS	
Year	Team	League	GP	G	Α	PTS	PIM	+/-	PP	SH	GW	S	ATOI	GP	G	Α	PTS	PIM
2004-05	Moose Jaw	WHL	63	15	13	28	32	-	-	-	-	-	-	5	1	2	3	8
2005-06	Moose Jaw	WHL	64	19	38	57	46	-	-	-	-	-	-	22	7	9	16	20
2006-07	Moose Jaw	WHL	72	39	43	82	94	-	-	-	-	-	-	-	-	-	-	-
2007-08	Moose Jaw	WHL	49	18	23	41	43	-	-	-	-	-	-	6	3	5	8	12
	Chicago	AHL	1	0	0	0	0	-	-	-	-	-	-	-	-	-	-	-
2008-09	Chicago	AHL	73	13	19	32	38	-	-	-	-	-	-	_	-	-	-	-



SHOOTS: Left Radville, Saskatchewan

2008-09 SEASON: Made his professional debut with the Chicago Wolves of the American Hockey League, recording three points (1g, 2a) in 42 games ... Appeared in his first professional game with Chicago on 10/11 at Houston ... Recorded his first career point with one assist on 10/29 vs. Providence ... Took a season-high four shots on goal on 12/5 at Peoria ... Scored the first professional goal of his career on 12/30 at Manitoba.

AMATEUR CAREER: Appeared in 143 career games with the University of North Dakota Fighting Sioux of the WCHA over four seasons from 2004-05 to 2007-08, recording 38 points (15g, 23a) and 230 penalty minutes ... Helped lead North Dakota to the NCAA Frozen Four in each of his four seasons ... Served as team captain during his senior season in 2007-08 ... Appeared in 177 games with the Notre Dame Hounds of the Saskatchewan Junior Hockey League (SJHL) from 2000-01 to 2003-04, recording 154 points (64g, 90a) and 374 penalty minutes during his career ... 2007-08: Appeared in 42 games with the North Dakota Fighting Sioux (WCHA), recording a career-high 15 points (8g, 7a) ... Set a new career-high for goals (8) and tied his career-high for assists (7) and games played (42) ... Served as the team captain ... Recorded a teamhigh 81 penalty minutes ... Tallied one assist on the season-opening game on 10/13 vs. Michigan State ... Scored his first goal of the season on 10/20 at Northeastern ... Scored goals in back-to-back games on 11/23-11/24 vs. Minnesota-Duluth ... Established a season-high with two points (1g. 1a) on 12/7 vs. Minnesota ... Posted a seasonhigh three-game point streak from 12/27-1/5, earning four points (1g, 3a) in that stretch ... Recorded a season-high tying two points (1g, 1a) on 1/5 at St. Cloud State ... Tallied points in back-to-back games (1g, 1a) from 3/2-3/7 ... 2006-07: Tallied 12 points (5q, 7a) in 38 games during his junior season at UND ... Scored the only shorthanded goal

of his college career ... Registered one assist in the season-opening contest on 10/6 vs. Quinnipiac ... Scored his first goal of the season on 12/29 at Dartmouth ... Tallied assists in three-consecutive games from 1/26-2/9 (3a) ... Tied a season-high with a three-game point streak from 3/9-3/16, posting three points (1g, 2a) in that span ... 2005-06: Appeared in 42 games with UND, recording eight points (3g, 5a) and 76 penalty minutes ... Posted two assists over a three-game span from 2/4-2/18 ... Tallied a season-high two goals on 3/17 vs. Wisconsin ... Scored one goal in the NCAA Frozen Four Semifinals on 4/6 vs. Boston College ... 2004-05: Appeared in 22 games during his freshman season at North Dakota, recording four assists ... Tallied one assist in his first collegiate game on 10/8 at Maine ... 2003-04: Tallied 66 points (30g, 36a) in 54 games during his last season with Notre Dame ... Set a SJHL career-high for points and goals and tied his career-high for assists ... Led the Hounds in points and goals ... Ranked second on the team in penalty minutes (133) ... 2002-03: Appeared in 57 games with Notre Dame, collecting 56 points (20g, 36a) and 164 penalty minutes ... Ranked second on the team in points and assists ... Tied for third on the hounds in goals and ranked second in penalty minutes ... 2001-02: Appeared in a career-high 61 games during his first-full season with Notre Dame, recording 32 points (14g, 18a) and 77 penalty minutes ... 2000-01: Appeared in five games with Notre Dame during his rookie SJHL campaign.

PERSONAL: He and his wife, Jen, make their off-season home in Saskatchewan ... Lists getting drafted by the Thrashers as his favorite hockey moment ... Was a fan of former Avalanche forward Joe Sakic growing up.

CAREER TRANSACTIONS: Selected by the Thrashers in the ninth round, 269th overall, of the 2003 NHL Entry Draft.

						F	REGU	LAR	SEAS	SON					PL/	AYOF	FS	
Year	Team	League	GP	G	Α	PTS	PIM	+/-	PP	SH	GW	S	ATOI	GP	G	Α	PTS	PIM
2000-01	Notre Dame	SJHL	5	0	0	0	0	-	-	-	-	-	-	1	0	0	0	0
2001-02	Notre Dame	SJHL	61	14	18	32	77	-	-	-	-	-	-	-	-	-	-	-
2002-03	Notre Dame	SJHL	57	20	36	56	164	-	-	-	-	-	-	6	1	6	7	21
2003-04	Notre Dame	SJHL	54	30	36	66	133	-	-	-	-	-	-	4	1	1	2	6
2004-05	North Dakota	WCHA	22	0	4	4	20	-	-	-	-	-	-	-	-	-	-	-
2005-06	North Dakota	WCHA	42	3	5	8	76	-	-	-	-	-	-	-	-	-	-	-
2006-07	North Dakota	WCHA	38	5	7	12	55	-	-	-	-	-	-	-	-	-	-	-
2007-08	North Dakota	WCHA	42	8	7	15	81	-	-	-	-	-	-	-	-	-	-	-
2008-09	Chicago	AHL	42	1	2	3	17	-	-	-	-	-	-	-	-	-	-	-

2008-09 SEASON: Tallied 96 points (48g. 48a) and a plus-51 rating in 61 games with the Vancouver Giants of the Western Hockey League ... Set career-highs in points, goals, assists, power play goals (23) ... Led the WHL in power play goals, ranked second in goals and game-winning goals (10), and was fourth overall in points ... Was named to the WHL Western Conference First All-Star Team and appeared in the CHL Top Prospects Game ... Began the season with points in 22 consecutive games, posting 38 points (15g, 23a), including a career-high five points (3g, 2a) on 10/10 vs. Kelowna ... Tied his careerhigh for points and set a new career-high for goals with five points (4g, 1a) on 12/10 vs. Seattle ... Recorded his third hat trick of the season and added one assist on 1/21 at Kelowna ... Recorded a 10-game point streak from 2/7-2/25, earning 17 points (8g. 9a) during that span ... Tallied his fourth hat trick of the season on 2/21 at Kamloops ... Added 15 points (7g, 8a) in 17 WHL post-season games ... Finished third on the Giants in playoff scoring ... Posted a playoff high two points seven times during the playoffs.

AMATEUR CAREER: Recorded 138 points (73g, 65a) in 134 regular-season contests with the Vancouver Giants (WHL) ... Added 18 points (8g, 10a) in 32 WHL post-season games ... 2007-08: Posted 41 points (24g, 17a) in a career-high 65 games during his first full-season with the Giants ... Was nominated for the WHL Rookie of the Year Award ... Recorded two assists in his season-debut on 9/21 at Portland ... Scored his first goal of the season on 9/26 at Kelowna and earned his first-career two-goal game the next night vs. Kelowna ... Registered points in three straight games from 12/1-12/7, earning four points (3g, 1a) in that span ... Tallied a season-high three points (2g, 1a) on 12/14 at Chilliwack ... Tied his season-high with three points (2g, 1a) 3/16 vs. Chilliwack ... Added three points

(1g, 2a) in 10 WHL post-season contests ... Recorded his first-career playoff point (1a) on 3/26 at Chilliwack and scored his first-career playoff goal on 4/4 at Spokane ... 2006-07: Scored one goal in eight games with Vancouver after joining the team from the Greater Vancouver Canadians of the BC Hockey Major Midget League ... Made his WHL debut on 12/13 vs. Seattle ... Scored his first-career WHL goal on 3/18 at Chilliwack ... Appeared in five playoff games, en route to winning the 2007 Memorial Cup Championship ... Made his WHL post-season debut on 3/27 at Chilliwack.

INTERNATIONAL CAREER: Represented Canada at the 2009 World Junior Championship in Ottawa, Ontario, recording six points (2g, 4a) in six games while helping his team to a Gold Medal ... Helped lead Canada's Under-18 team to the Gold Medal at the 2008 Ivan Hlinka Memorial Tournament in Slovakia, recording four points (one goal, three assists) in four games.

PERSONAL: His father, Perry, is a former amateur boxer and played collegiate hockey at St. Francis Xavier University in Canada and his mother, Sheri, played professional volleyball ... Lists his parents as having the greatest influence on his career ... Named after boxing legend and Atlanta resident Evander Holyfield, a favorite of his father and grandfather ... Was a teammate of Thrashers prospect Spencer Machacek with the Vancouver Giants for two seasons, including the year the team captured the Canadian Hockey League's Memorial Cup Championship ... Was a fan of the Vancouver Canucks growing up ... Lists soccer as his favorite sport other than hockey.

CAREER TRANSACTIONS: Selected by the Thrashers in the first round, fourth overall, of the 2009 NHL Entry Draft.

						F	REGU	LAR	SEAS	SON					PL	AYOF	FS	
Year	Team	League	GP	G	Α	PTS	PIM	+/-	PP	SH	GW	S	ATOI	GP	G	Α	PTS	PIM
2006-07	Vancouver	WHL	8	1	0	1	11	-	-	-	-	-	-	5	0	0	0	0
2007-08	Vancouver	WHL	65	24	17	41	66	-	-	-	-	-	-	10	1	2	3	8
2008-09	Vancouver	WHI	61	48	48	96	89	_	_	_	_	_	_	17	7	8	15	45

ANDREW KOZEK LEFT WING

HT: 5-11 WT: 200 BORN: May 26, 1986 Revelst

O SHOOTS: Left Revelstoke, British Columbia

2008-09 SEASON: Tallied 20 points (8g, 12a) in 38 games for the University of North Dakota (WCHA) ... Set a careerhigh and tied for seventh on the team in assists ... Ranked ninth on the Fighting Sioux in goals ... Scored goals in back-to-back games on 10/18 and 10/31 ... Earned a season-high three points (1g, 2a) on 12/5 at Harvard ... Registered a season-high four-game point streak from 1/2-1/23, recording five points (2g, 3a) during that stretch ... Earned points in three straight games from 1/31-2/14, posting four points (2g, 2a) in those contests ... Registered his fourth multiple-point game of the season with two points (1g, 1a) on 3/1 vs. Colorado College ... Recorded one assist in his college finale on 3/28 vs. New Hampshire ... Following his collegiate season, joined the Chicago Wolves (AHL) ... Appeared in five games with the Wolves, scoring two goals ... Made his professional debut and scored both of his goals on 4/8 vs. Lake Erie.

AMATEUR CAREER: Recorded 65 points (38g, 27a) in 167 career games with the University of North Dakota Fighting Sioux ... Helped lead North Dakota to the NCAA Frozen Four in three-of-four seasons with the team ... Appeared in 118 games with Surrey of the British Columbia Hockey League, collecting 138 points (67g, 71a) ... 2007-08: Collected a season-high 21 points (18g, 3a) in 42 games with the Fighting Sioux ... Helped North Dakota to the national semifinals ... Set a new career-high and tied for the team lead in goals ... Ranked fourth on the team in power play goals (five) ... Tied for fourth on the team in game-winning goals (three) ... Scored a goal in his season debut on 10/13 vs. Michigan State ... Scored goals in three straight games (3g) from 10/20-10/27 ... Earned his first multiple-point game of the season (1g, 1a) on 1/25 vs. Alaska-Anchorage ... Collected a season-high four points (3g, 1a), including his first hat trick of the season, on

2/15 vs. Denver ... Scored two goals in the NCAA Tournament ... 2006-07: Tied for 12th on North Dakota with 11 points (5g, 6a) in 41 games ... Earned two multiple-point games ... Recorded two assists in the seasonopening game on 10/6 vs. Quinnipiac ... Scored a seasonhigh two goals on 10/28 at Minnesota State ... Earned points in back-to-back games (1g, 1a) on 1/27 and 2/9 ... Tallied assists in two consecutive games (2a) from 3/9-3/10 ... 2005-06: Ranked sixth among Fighting Sioux freshmen with 13 points (7g, 6a) in a career-high 46 games ... Ranked fourth among freshmen in goals ... Made his NCAA debut on 10/8 vs. Miami (Ohio) ... Earned his first points with two assists on 10/14 vs. Northeastern ... Scored his first goal on 12/2 at Michigan Tech and scored two goals the next night ... Earned assists in backto-back games (2a) from 12/10-12/16 ... Tied his seasonhigh with two goals on 3/4 vs. Michigan Tech ... 2004-05: Set career highs with 48 goals, 49 assists and 97 points in 60 games with the Surrey Eagles (BCHL) ... Tied for first in the BCHL in goals, ranked second in points and was sixth in assists ... Tied for first in the league in power play goals (16) ... 2003-04: Tallied 41 points (19g, 22a) in 58 games with Surrey ... Added 11 points (7g, 4a) in 13 postseason games with the Eagles.

PERSONAL: Was a fan of Ryan Smyth of the L.A. Kings growing up ... Resides in Grand Forks, North Dakota in the off-season ... Enjoys playing golf in his spare time ... Lists winning the WCHA tournament with North Dakota in his freshman season in 2006 as his most memorable hockey moment.

CAREER TRANSACTIONS: Selected by the Thrashers in the second round, 53rd overall, of the 2005 NHL Entry Draft.

						F	REGU	LAR	SEAS	SON					PL	AYO	FFS	
Year	Team	League	GP	G	Α	PTS	PIM	+/-	PP	SH	GW	S	ATOI	GP	G	Α	PTS	PIM
2003-04	South Surrey	BCHL	58	19	22	41	67	-	-	-	-	-	-	-	-	-	-	-
2004-05	South Surrey	BCHL	60	48	49	97	81	-	-	-	-	-	-	-	-	-	-	-
2005-06	North Dakota	WCHA	46	7	6	13	22	-	-	-	-	-	-	-	-	-	-	-
2006-07	North Dakota	WCHA	41	5	6	11	12	-	-	-	-	-	-	-	-	-	-	-
2007-08	North Dakota	WCHA	42	18	3	21	18	-	-	-	-	-	-	-	-	-	-	-
2008-09	North Dakota	WCHA	38	8	12	20	40	-	-	-	-	-	-	-	-	-	-	-
	Chicago	AHL	5	2	0	2	2	-	-	-	-	-	-	-	-	-	-	-

SHOOTS: Right Fernie. British Columbia

2008-09 SEASON: Recorded 86 points (30g, 56a) in 74 games with the Manitoba Moose (AHL) and scored one goal in four NHL games with Vancouver ... Led Manitoba and ranked third overall in the league in points and assists ... Led the Moose in goals, power play goals (10) and plus/minus rating (plus-25) ... Added 23 points (8g, 15a) in 22 Calder Cup Playoff games ... Led Manitoba and tied for second in the AHL in playoff points ... Ranked third in the league in playoff assists and tied for fifth in playoff goals.

PROFESSIONAL CAREER: Appeared in 202 NHL games with the NY Islanders, Anaheim, Atlanta, NY Rangers and Vancouver, recording 59 points (22g, 37a) ... 2007-08: Recorded 112 points (39g, 73a) in 80 games for the Chicago Wolves (AHL) ... Led the AHL in points, goals and assists ... Honored with the Les Cunningham Award as the AHL's Most Valuable Player ... Tallied 38 points (12g, 26a) in 24 postseason games, while leading the Wolves to the 2008 Calder Cup Championship ... Led the AHL in playoff points, assists and game-winning goals (five), and tied for the league lead in goals (12) ... Named Calder Cup MVP ... 2006-07: Split the season between three teams: Atlanta, the NY Rangers and Chicago (AHL) ... Appeared in 14 games with Atlanta, recording four points (1g, 3a) ... Finished fourth on Chicago and tied for eighth in the AHL with 80 points (26g, 54a) despite playing in only 44 games ... Added 19 points (5g, 14a) in 15 Calder Cup Playoff games ... 2005-06: Began the season with Servette Geneve of the Swiss National League before joining Vasta Frolunda of the Swedish Elite League ... 2004-05: Recorded 60 points (27g, 33a) in 48 games with EC Villacher of the Austrian League ... 2003-04: Recorded 18 points (6g, 12a) in an NHL career-high 80 games with the Anaheim Ducks ... Tied for 11th on the team in points ... 2002-03: Recorded career highs with 25 points, 10 goals and 15 assists in 67 games with Anaheim ... Helped lead the team to the Stanley Cup Finals, registering four points (3g, 1a) in 21 playoff games ... 2001-02: Played in two games with the NY Islanders ... Ranked second on Bridgeport (AHL) with 36 assists and 62 points in 64 games ... Ranked third on the team with 26 goals ... Led the Sound Tigers to the Calder Cup Finals, ranking second in the AHL in playoff points and goals ... 2000-01: Split the season between the NY Islanders, Lowell (AHL) and Springfield (AHL) ... Posted 57 points (18g, 39a) in 50 AHL games ... 1999-2000: Made his NHL debut with the NY Islanders, posting six points (2g, 4a) in 17 games ... Made his NHL debut on 12/4 vs. ATL ... Earned his first NHL point (1a) on 2/10 vs. TB ... Scored his first NHL goal on 2/13 vs. NYR.

AMATEUR CAREER: Played four seasons at the University of New Hampshire (Hockey East), recording 238 points (94g, 144a) in 152 games from 1995-96 to 1998-99 ... Was a three-time selection to the Hockey East First All-Star Team (1997, 1998, 1999) ... Was the recipient of the Hobey Baker Award Award as the nation's top college player in 1998-99.

CAREER TRANSACTIONS: Signed by the NY Islanders as a free agent on May 14, 2009 ... Signed by Anaheim as a free agent on July 17, 2002 ... Signed by the Thrashers as a free agent on July 4, 2006 ... Claimed off waivers by the NY Rangers from the Thrashers on Jan. 17, 2007 ... Claimed by the Thrashers off waivers from the NY Rangers on Feb. 27, 2007 ... Signed by Vancouver as a free agent on July 14, 2008 ... Signed by the Thrashers as a free agent on July 6, 2009.

						F	REGU	LAR	SEAS	SON					PL	AYOF	FS	
Year	Team	League	GP	G	Α	PTS	PIM	+/-	PP	SH	GW	S	ATOI	GP	G	Α	PTS	PIM
1995-96	New Hampshire	H-East	34	4	16	20	20	-	-	-	-	-	-	-	-	-	-	
1996-97	New Hampshire	H-East	39	23	44	67	28	-	-	-	-	-	-	-	-	-	-	-
1997-98	New Hampshire	H-East	38	33	33	66	44	-	-	-	-	-	-	-	-	-	-	-
1998-99	New Hampshire	H-East	41	34	51	85	38	-	-	-	-	-	-	-	-	-	-	-
1999-00	NY Islanders	NHL	17	2	4	6	6	-1	1	0	0	22	10:03	-			-	
	Lowell	AHL	45	6	21	27	22	-	-	-	-	-	-	-	-	-	-	-
	Providence	AHL	11	9	8	17	4	-	-	-	-	-	-	6	2	2	4	0
2000-01	NY Islanders	NHL	9	0	3	3	0	4	0	0	0	7	10:32	-	-	-	-	
	Lowell	AHL	26	11	16	27	6	-	-	-	-	-	-	-	-	-	-	-
	Springfield	AHL	24	7	23	30	4	-	-	-	-	-	-	-	-	-	-	-
2001-02	NY Islanders	NHL	2	0	0	0	0	0	0	0	0	13	6:40	-	-	-	-	-
	Bridgeport	AHL	64	26	36	62	12	-	-	-	-	-	-	20	10	13	23	8
2002-03	Anaheim	NHL	67	10	15	25	12	1	0	1	1	92	13:47	21	3	1	4	4
	Cincinnati	AHL	9	3	4	7	6	-	-	-	-	-	-	-	-	-	-	-
2003-04	Anaheim	NHL	80	6	12	18	16	-4	1	0	1	111	11:58	-	-	-	-	
2004-05	Villacher SV	Austria	48	27	33	60	38	-	-	-	-	-	-	3	0	1	1	4
2005-06	Geneve	Swiss	29	15	14	29	32	-	-	-	-	-	-	-	-	-	-	-
	Frolunda	Sweden	7	1	5	6	6	-	-	-	-	-	-	17	5	3	8	10
2006-07	ATLANTA	NHL	14	1	3	4	6	3	0	0	0	14	13:48	-	-	-	-	-
	NY Rangers	NHL	9	2	0	2	4	2	0	0	1	8	9:58	-	-	-	-	-
	Chicago	AHL	44	26	54	80	20	-	-	-	-	-	-	15	5	14	19	17
2007-08	Chicago	AHL	80	39	73	112	30	-	-	-	-	-	-	24	12	26	38	2
2008-09	Vancouver	NHL	4	1	0	1	0	2	1	0	0	5	10:14	-	-	-	-	-
	Manitoba	AHL	74	30	56	86	30	-	-	-	-	-	-	22	8	15	23	0
NHL Tota	ıls (7 seasons)		202	22	37	59	46	7	3	1	3	259	12:18	21	3	1	4	4
Thrasher	s Totals (1 seaso	on)	14	1	3	4	6	3	0	0	0	14	13:48	-	-	-		-



BORN: July 25, 1988

SHOOTS: Left Riga, Latvia

2008-09 SEASON: Appeared in 57 games during his first-full professional season with the Chicago Wolves (AHL), recording 15 points (1g, 14a) ... Ranked second among defensemen with a plus-7 rating ... Earned his first point of the season with one assist on 10/26 vs. Rockford ... Missed 14 games due to injury from 11/19-12/8 ... Recorded a season-high three-game point/assist streak (3a) from 12/27-12/31 ... Missed eight games due to injury from 11/11-1/30 ... Scored his first goal of the season on 1/31 vs. Houston ... Posted assists in back-to-back games on 2/6 at Grand Rapids and 2/7 vs. Milwaukee ... Tallied three assists over a two-game span from 4/5-4/8 ... Collected a season-high two assists on 4/8 vs. Lake Erie.

AMATEUR CAREER: Tallied 45 points (9g, 36a) and 170 penalty minutes in 113 career OHL games over two seasons in Peterborough from 2006-07 to 2007-08 ... 2007-08: Tallied 34 points (7g, 27a) in 55 games with the Peterborough Petes (OHL) ... Ranked second among team defensemen and seventh overall in points ... Ranked fourth on the team in assists ... Set career-highs for points, goals and assists ... Recorded an assist in his first game of the season on 10/18 vs. Saginaw ... Tallied points in his first two games of the season on 10/18 and 10/19 ... Scored goals in back-to-back games (2g) on 10/25-10/26

... Posted three points (2g, 1a) over a four-game stretch from 11/16-11/24 ... Recorded points in a season-high five-straight games (2g, 5a) from 1/1-1/10 ... Collected a season-high three points (3a) on 1/3 vs. Oshawa ... Posted assists in three-straight games (3a) from 1/17-1/19 ... Earned four assists over a two-game stretch from 2/2-2/7 ... Earned three points (3a) over two games from 2/14-2/16 ... Registered assists in three-consecutive contests (3a) from 2/24-2/29 ... Closed out the season with two assists in the final two regular-season games on 3/14 and 3/16 ... Added four points (1g, 3a) in five OHL post-season contests ... Earned his first assist of the playoffs on 3/20 vs. Belleville ... Recorded a post-season high two points (1g, 1a) on 3/22 at Belleville ... Signed by the Chicago Wolves (AHL) to an Amateur Tryout contract on 3/30 at the conclusion of his junior season ... Tallied one assist, 10 penalty minutes and a plus-3 rating in five regular-season games with the Wolves ... Earned his first professional

point with an assist on 4/12 vs. Rockford ... Recorded six points (1g, 5a) in 22 Calder Cup Playoff games with the Wolves ... Ranked third in the AHL with a plus-12 rating during the post-season ... Made his AHL playoff debut on 4/20 at Milwaukee ... Recorded his first-career AHL postseason point with a goal on 4/26 at Milwaukee ... Posted assists in back-to-back games (2a) on 5/1 and 5/3 ... Collected a post-season high two assists on 6/1 vs. Wilkes-Barre/Scranton ... Tallied one assist in the Wolves championship-clinching win on 6/10 vs. Wilkes-Barre/Scranton ... 2006-07: Made his North American debut with Peterborough, collecting 11 points (2g, 9a) in 58 games ... Finished sixth on the team with 83 penalty minutes ... Ranked third among team's defensemen and fifth among rookies in points ... Made his OHL debut on 10/5 vs. Belleville ... Recorded his first OHL point with an assist on 10/19 vs. Erie ... Scored his first-career OHL goal on 11/4 at Saginaw ... Recorded assists in back-to-back games (2a) from 12/3-12/28 ... Tallied two assists over a three-game span from 1/6-1/13 ... Earned a season-high plus-3 rating and tallied one assist on 1/13 vs. Oshawa ... Called for a season-high nine penalty minutes on 1/26 at Kingston.

EUROPEAN CAREER: Registered 17 points (5g, 12a) in 44 games with CSKA's Second Division team in Russia during the 2005-06 season.

INTERNATIONAL CAREER: Played for Latvia at the 2006 World Junior Championships, tallying one assist in six games ... Ranked second among team defensemen with an even rating ... Appeared in five games for Lativa in the 2008 World Junior Championships (Division IB), registering five points (1g, 4a).

PERSONAL: Lists winning the AHL's Calder Cup Championship with the Chicago Wolves during the 2007-08 season as his most memorable hockey moment ... Was teammates with Thrashers defenseman Zach Bogosian with Peterborough of the OHL for two seasons.

CAREER TRANSACTIONS: Selected by the Thrashers in the seventh round, 200th overall, of the 2006 NHL Entry Draft.

				REGULAR SEASON GP G A PTS PIM +/- PP SH GW S ATOI GI													FFS	
Year	Team	League	GP	P G A PTS PIM +/- PP SH GW S ATOI											G	Α	PTS	PIM
2005-06	CSKA	Russia-2	44	5	12	17	-	-	-	-	-	-	-	-	-	-	-	-
2006-07	Peterborough	OHL	58	2	9	11	83	-	-	-	-	-	-	-	-	-	-	-
2007-08	Peterborough	OHL	55	7	27	34	87	-	-	-	-	-	-	5	1	3	4	6
	Chicago	AHL	5	0	1	1	10	-	-	-	-	-	-	22	1	5	6	32
2008-09	Chicago	AHL	57	1	14	15	59	-	_	-	-	-	_	_	-	-	-	_

JORD LEFT WING HT: 6-3 BORN: May

JORDAN LAVALLEE

HT: 6-3 WT: 225 BORN: May 11, 1986 SHOOTS: Left Corvallis, Oregon

2008-09 SEASON: Recorded 31 points (19g, 21a) in 64 games with the Chicago Wolves (AHL) and appeared in two NHL games with the Thrashers last season ... Tied for the team lead in shorthanded goals (three), ranked third on the Wolves in goals and tied for ninth in points ... Established a season-high with two goals on 1/7 vs. San Antonio ... Collected five points (4g, 1a) during a three-game point streak from 2/4-2/7 ... Recalled by the Thrashers on 2/12 ... Made his season debut with the Thrashers on 2/19 at PHX ... Reassigned to Chicago on 2/25 ... Posted a season-high four-game point streak (2g, 2a) from 4/3-4/10.

PROFESSIONAL CAREER: Recorded two points (1g, 1a) in four NHL games with the Thrashers ... Tallied 107 points (55g, 52a) in 219 career AHL games with Chicago ... Added 16 points (10g, 6a) in 38 career Calder Cup Playoff contests ... 2007-08: Appeared in 76 games with the Chicago Wolves, recording a career-high 42 points (20g, 22a) ... Established new career-highs for goals (20) and assists (22) ... Recorded two points (1g, 1a) in his first two career NHL games with Atlanta ... Scored six power play goals and two shorthanded goals ... Earned his first NHL recall on 3/30 ... Made his NHL debut on 3/31 at TB ... Recorded his first NHL goal and assist on 4/1 vs. FLA ... Reassigned to Chicago on 4/2 ... Added eight points (3g, 5a) in 24 AHL playoff games while helping the Wolves to the Calder Cup Championship ... Posted a playoff high two points (1g, 1a) in Game One of the Calder Cup Finals on 5/29 vs. Wilkes-Barre/Scranton ... 2006-07: Appeared in 79 games during his rookie season in Chicago, recording 34 points (16g, 18a) and 90 penalty minutes ... Ranked 11th on Chicago and third among team's rookies in points (34) ... Ranked second among Wolves rookies in goals (16) ... Was third among team rookies in assists (18) ... Ranked fifth among team rookies in penalty minutes (90)

(16) ... Was third among team rookies in assists (18) ... Ranked fifth among team rookies in penalty minutes (90) ... Recorded his first point (1a) in his AHL debut on 10/7 at Peoria ... Scored his first AHL goal on 10/28 vs. Iowa ... Tallied eight points (7g, 1a) in 14 post-season games ... Ranked sixth on the Wolves and was second among team rookies in playoff points (8) ... Tied for first among AHL rookies in playoff goals (7).

AMATEUR CAREER: Registered 139 points (72g, 67a) and 310 penalty minutes in 225 career games over four seasons with Quebec (QMJHL) from 2002-03 to 2005-06 ... 2005-06: Collected 37 points (18g, 19a) in 37 regularseason games with Quebec ... Ranked second among team's left wings in points despite missing 33 games due to injury ... Ranked eighth on the team in goals ... Was tied for eighth on the team in power play goals (8) ... Tied for ninth on the team with two game-winning goals ... Helped the Ramparts reach the QMJHL Finals with 15 points (7g, 8a) in 23 post-season contests ... Tied for sixth on the team in playoff scoring (15) and was fourth on the team in playoff goals (7) ... Led Quebec to the Memorial Cup Championship, tallying four points (3g, 1a) in four tournament games ... 2004-05: Tallied 66 points (40g, 26a) in 64 games with Quebec ... Led the team and was tied for sixth in the league with a career-high goal total (40) ... Ranked fourth on the Ramparts in points (66) and was tied for seventh in assists (26) ... Led Quebec and was tied for 19th in the league with a career-high 12 power play goals ... Led his team and was sixth in the league with eight gamewinning goals ... Ranked second on his team and tied for sixth in the league with four shorthanded goals ... Recorded seven points (5g, 2a) in 13 post-season games Ranked second on the team in playoff goals (5). 2003-04: Ranked seventh on Quebec with 11 goals and 27

points ... Was tied for seventh on the team with 16 assists ... Played in a career-best 69 games ... Finished fourth on the team with a career-high 111 penalty minutes ... Scored two goals in five playoff games ... 2002-03: Made his QMJHL debut, tallying nine points (3g, 6a) and 54 penalty minutes in 55 games.

PERSONAL: Lists winning the AHL's 2008 Calder Cup Championship with Chicago and the 2006 Memorial Cup with Quebec as his most memorable hockey moments ... Was a teammate of Thrashers prospect Angelo Esposito with Quebec of the QMJHL during the 2005-06 Memorial Cup Championship season.

CAREER TRANSACTIONS: Selected by the Thrashers in the fourth round, 113th overall, of the 2005 NHL Entry Draft.

						F	REGU	LAR	SEAS	SON					PL/	AYOF	FFS	
Year	Team	League	GP	G	Α	PTS	PIM	+/-	PP	SH	GW	S	ATOI	GP	G	Α	PTS	PIM
2002-03	Quebec	QMJHL	55	3	6	9	54	-	-	-	-	-	-	11	0	1	1	0
2003-04	Quebec	QMJHL	69	11	16	27	111	-	-	-	-	-	-	5	2	0	2	6
2004-05	Quebec	QMJHL	64	40	26	66	108	-	-	-	-	-	-	13	5	2	7	26
2005-06	Quebec	QMJHL	37	18	19	37	34	-	-	-	-	-	-	23	7	8	15	30
2006-07	Chicago	AHL	79	16	18	34	90	-	-	-	-	-	-	14	7	1	8	8
2007-08	ATLANTA	NHL	2	1	1	2	0	2	0	0	0	1	11:27	-	-			
	Chicago	AHL	76	20	22	42	73	-	-	-	-	-	-	24	3	5	8	16
2008-09	ATLANTA	NHL	2	0	0	0	0	-1	0	0	0	1	6:39	-	-			
	Chicago	AHL	64	18	12	30	94	-	-	-	-	-	-	-	-	-	-	-
NHL/Thra	shers Totals (2 seasons)	4	1	1	2	0	1	0	0	0	2	9:03	-	-			



SCOTT LEHMAN

--- HT: 6-2 WT: 205 BORN: Jan. 6, 1986

SHOOTS: Left Fort McMurray, Alberta

2008-09 SEASON: Appeared in 50 games with the Chicago Wolves (AHL), recording five points (2g, 3a) and 86 penalty minutes ... Saw action in one NHL game with Atlanta ... Scored his first goal of the season for the Wolves on 11/7 at Providence ... Earned two points (1g, 1a) over a three-game span from 11/7-11/14 ... Earned his first career NHL recall by Atlanta on 12/18 and made his NHL debut that night vs. PIT ... Missed eight games with an upper-body injury from 12/20-1/2 ... Reassigned to Chicago on 1/3.

PROFESSIONAL CAREER: Appeared in one NHL game with the Thrashers ... Recorded 12 points (4g, 8a) and 209 penalty minutes in 93 games with Chicago (AHL) ... Registered 16 points (2g, 14a) in 78 career games with Gwinnett (ECHL) ... Appeared in four Kelly Cup Playoff games with Gwinnett ... 2007-08: Appeared in 40 games with the Chicago Wolves (AHL), recording seven points (2g, 5a) and 109 penalty minutes ... Posted his first point of the season with the Gladiators in his season debut on 11/1 at Mississippi ... Registered his second assist with Gwinnett on 12/1 at Texas ... Recorded two assists in six games with the Gwinnett Gladiators (ECHL) ... Reassigned to Chicago on 12/3 ... Posted his first point (1a) of the season on 1/12 vs. Toronto ... Earned a threegame point streak (1g, 2a) from 3/8-3/12 ... Recorded his first-career AHL goal on 3/12 vs. Hamilton ... Scored his second goal of the season on 4/6 vs. Quad City ... 2006-07: Made AHL debut at Peoria on 10/7 ... Played in three games with Wolves from 10/7-10/14, earning a plus rating in all three contests (plus-5 in that span) ... Reassigned to the Gladiators on 10/15 ... Recorded 14 points (2g, 12a) in 72 games with Gwinnett as rookie ... Among three Gladiators to play in every game ... Made ECHL debut on 10/20 vs. South Carolina ... Posted first ECHL point (1a) on 10/27 at South Carolina ... Set ECHL career highs with two assists/points on 12/8 vs. Augusta and on 11/23 vs. Charlotte ... Scored first ECHL goal on 1/19 vs. Florida ... Scoreless in four post-season games ... Made ECHL Playoffs debut on 4/14 vs. Texas ... Recalled by Chicago on 4/24 for Calder Cup Playoffs, but did not appear.

AMATEUR CAREER: Recorded 121 points (15g, 106a) and 603 penalty minutes in 244 regular-season games and had 14 points (5g, 9a) and 118 penalty minutes in 51 playoff games with Toronto St. Michael's from 2002-03 to 2005-06 ... 2005-06: Ranked fourth among OHL defensemen with 50 assists and was tied for eighth with 55 points in career-best 68 games with Toronto St. Michael's ... Ranked third on team and led Majors defensemen in assists and finished sixth in points, both career highs ... Scored five goals to tie career best ... Topped team with 175 penalty minutes ... 2004-05: Collected 21 points (2g, 19a) and career-high tying 189 penalty minutes in 57 games with Toronto St. Michael's ... Registered four points (2g, 2a) and 31 penalty minutes in 10 playoff games ... Third among team's defensemen in post-season points ... Second on club in playoff penalty minutes ... Ranked third among OHL defensemen, seventh overall in league and led Majors in penalty minutes ... Third among team defensemen in assists and points ... 2003-04: Registered 32 points (5g, 27a) and a career-best 189 penalty minutes in 66 games with Toronto St. Michael's ... Earned four points (2g, 2a) in 18 games with Majors in playoffs ... Ranked third in OHL with team-best 38 penalty minutes in postseason ... Ranked second among team defensemen in scoring ... Ranked second among club's defensemen in assists ... Topped Majors in penalty minutes ... Ranked fifth on club with a career-best plus-12 rating ... 2002-03: Recorded 13 points (3g, 10a) and 50 penalty minutes in 53 games with Toronto St. Michael's ... Named to 2002-03 OHL Second All-Rookie Team ... Tallied his first OHL goal in his debut on 9/20 vs. Oshawa ... Finished with four points (1g, 3a) in 19 playoff games with Majors ... Ranked third on club in penalty minutes in postseason.

PERSONAL: Born in Fort McMurray, Alberta, but grew up in Windsor, Ontario ... Lists winning the AHL Calder Cup with Chicago in 2008 as his most memorable hockey moment.

CAREER TRANSACTIONS: Selected by the Thrashers in the third round, 76th overall, of the 2004 NHL Entry Draft.

						F	REGU	LAR	SEAS	SON					PL/	AYOF	FS	
Year	Team	League	GP	G	Α	PTS	PIM	+/-	PP	SH	GW	S	ATOI	GP	G	Α	PTS	PIM
2002-03	St. Michael's	OHL	53	3	10	13	50	-	-	-	-	-	-	19	1	3	4	34
2003-04	St. Michael's	OHL	66	5	27	32	189	-	-	-	-	-	-	18	2	2	4	38
2004-05	St. Michael's	OHL	57	2	19	21	189	-	-	-	-	-	-	10	2	2	4	31
2005-06	St. Michael's	OHL	68	5	50	55	175	-	-	-	-	-	-	4	0	2	2	15
2006-07	Chicago	AHL	3	0	0	0	14	-	-	-	-	-	-	-	-	-	-	-
	Gwinnett	ECHL	72	2	12	14	86	-	-	-	-	-	-	4	0	0	0	11
2007-08	Chicago	AHL	40	2	5	7	109	-	-	-	-	-	-	-	-	-	-	-
	Gwinnett	ECHL	6	0	2	2	18	-	-	-	-	-	-	-	-	-	-	-
2008-09	ATLANTA	NHL	1	0	0	0	0	0	0	0	0	0	3:03	-		-		
	Chicago	AHL	50	2	3	5	86	-	-	-	-	-	-	-	-	-	-	-
NHL/Thra	shers Totals (1	season)	1	0	0	0	0	0	0	0	0	0	3:03				-	-



GRANT LEWIS

HT: 6-4 WT: 205 BORN: Jan. 20. 1985

SHOOTS: Right Pittsburgh, Pennsylvania

2008-09 SEASON: Recorded 22 assists and a plus-17 rating in 54 games with the Chicago Wolves (AHL) ... Appeared in one NHL game with Atlanta ... Ranked second overall on the Wolves in plus/minus rating and was fourth among team defensemen in assists ... Recorded his first assist of the season on 10/17 at Quad City ... Tallied assists in back-to-back games on 10/25 and 10/26 ... Earned a season-high three assists on 1/31 vs. Houston ... Recorded a season-high three game point streak (3a) from 2/27-3/6 ... Recalled by Atlanta on 3/2 ... Made his NHL debut on 3/3 vs. FLA.

PROFESSIONAL CAREER: Recorded 38 points (2g, 36a) in 97 career AHL games with Chicago ... Appeared in one NHL game with Atlanta ... 2007-08: Appeared in 43 games with the Chicago Wolves (AHL) during his first professional season, recording 16 points (2g, 14a) and 44 penalty minutes ... Made his AHL debut on 10/6 at Houston ... Registered his first-career points (2a) on 11/10 vs. Hamilton ... Scored his first professional goal, a short-handed, unassisted goal, on 2/2 vs. Rockford ... Matched a season-high with two assists on 2/27 at San Antonio ... Registered a season-high plus-3 rating on 3/14 vs. Lake Erie and 2/13 vs. Houston ... Saw action in two Calder Cup Playoff games with the Wolves.

AMATEUR CAREER: Collected 77 points (13g, 64a) and 172 penalty minutes in four seasons with Dartmouth from 2003-04 to 2006-07 ... 2006-07: Second among Dartmouth (ECAC) defensemen with one goal, 14 assists and 15 points in 24 games ... Tied for first among ECAC defensemen in assists ... Tied for sixth among league defensemen in scoring ... Tied for fifth on team with 30 penalty minutes ... Recorded 11-out-of-his-15 points over 14-game span from 1/20-3/16 (1g, 10a) ... Posted three point streaks of at least three games, including a seasonhigh four-game assist/point streak from 1/20-2/2. Registered three-game assist/point streak from 2/16-2/23 and had a three-game point streak from 3/9-3/16 (1g, 2a) Scored his lone goal of season in 5-4 loss to Clarkson in ECAC semifinals in Albany, N.Y., on 3/16 ... 2005-06: Selected to the ECAC Coaches Preseason All-League and Media Preseason teams ... Recorded 15 points (4g, 11a) in 29 games with Dartmouth ... Third among team defensemen in assists and points ... Led Big Green

defensemen with four goals, three power play tallies and two game-winning goals ... Finished with three multiplepoint games ... 2004-05: Registered 22 points (5g, 17a) and 32 penalty minutes in 33 games with Dartmouth ... Ranked third among ECAC defensemen, tied for 38th overall in the league, second among team's defensemen and sixth on his club in scoring ... Finished third among all ECAC defensemen, tied for 16th overall in the league, tied for lead among team's defensemen and was tied for third overall on the Big Green in assists ... Ranked second among Big Green defensemen with a career-high five goals ... Fourth among ECAC defensemen, tied for 19th in league, was second among team's defensemen and third overall on club with career-best five power play goals ... Matched a career high with six multiple-point games ... Collected five multiple-assist contests ... Recorded a career-high three points (1g, 2a) on 1/23 at Colgate ... Posted a three-game assist/point streak during ECAC firstround playoff series against Yale from 3/4-3/6 (6a) ... Notched a career-high three assists and matched career best with three points on 3/6 vs. Yale ... 2003-04: Named to the ECAC First All-Star Team, becoming the first freshman in over 30 years to be chosen for the squad ... Named to 2003-04 ECAC All-Rookie Team ... Recorded a career-best 25 points (3g, 22a) and 57 penalty minutes in 34 games ... Posted the second-highest season point total by defenseman in Dartmouth history ... Ranked third among ECAC defensemen, finished second among all league freshmen, topped team's defensemen and was fourth on club in scoring ... Tied for lead among ECAC defensemen, was second among league's freshmen, tied for seventh overall in ECAC and tied team lead with a career-high 22 assists ... Led Dartmouth defensemen in goals ... Was third on club and 13th in ECAC in penalty minutes ... Posted a career-best six multiple-point contests ... Made his collegiate debut on 11/1 vs. Holy Cross ... Recorded his first collegiate point (1a) on 11/7 vs. Brown and tallied his first collegiate goal on 11/23 at Yale.

PERSONAL: Born in Pittsburgh, but grew up in Upper St. Clair, Penn. ... Lives in Los Angeles in the off-season ... Lists his favorite athlete growing up as Mario Lemieux.

CAREER TRANSACTIONS: Selected by the Thrashers in the second round, 40th overall, of the 2004 NHL Entry Draft.

						F	REGU	LAR	SEAS	SON					PL/	AYOF	FS	
Year	Team	League	GP	G	Α	PTS	PIM	+/-	PP	SH	GW	S	ATOI	GP	G	ΑI	PTS	PIM
2003-04	Dartmouth	ECAC	34	3	22	25	57	-	-	-	-	-	-	-	-	-	-	
2004-05	Dartmouth	ECAC	33	5	17	22	32	-	-	-	-	-	-	-	-	-	-	-
2005-06	Dartmouth	ECAC	29	4	11	15	53	-	-	-	-	-	-	-	-	-	-	-
2006-07	Dartmouth	ECAC	24	1	14	15	30	-	-	-	-	-	-	-	-	-	-	-
2007-08	Chicago	AHL	43	2	14	16	44	-	-	-	-	-	-	2	0	0	0	2
2008-09	ATLANTA	NHL	1	0	0	0	0	0	0	0	0	1	15:29	-	-	-		
	Chicago	AHL	54	0	22	22	72	-	-	-	-	-	-	-	-	-	-	-
NHL/Thra	ashers Totals ((1 season)	1	0	0	0	0	0	0	0	0	1	15:29					



SPENGER MACHAGEK

SHOOTS: Right Lethbridge, Alberta

2008-09 SEASON: Recorded 48 points (23g, 25a) in 77 games with the Chicago Wolves (AHL) during his first professional season ... Appeared in his first two career NHL games with the Thrashers ... Led the Wolves in power play goals (13), ranked second in goals, was third in points and fourth in plus/minus rating (plus-10) ... Made his pro debut with Chicago on 10/11 at Houston ... Recorded his first point with one assist on 10/18 vs. Peoria and scored his first goal in his next game on 10/21 vs. San Antonio ... Earned his first multiple-point game with two assists on 11/1 at Iowa ... Registered a season-high seven-game point streak (5g, 5a) from 2/7-2/18 ... Tallied a seasonhigh three points (1g, 2a) on 2/14 at Peoria ... Earned his first career NHL recall on 3/16 and made his NHL debut with the Thrashers that night vs. WSH ... Reassigned to Chicago on 3/19 ... Earned three straight multiple-point games (3g, 3a) from 3/13-3/20, including a season-high two goals on 3/20 vs. Manitoba.

AMATEUR CAREER: Tallied 168 points (77g, 91a) and a plus-56 rating in 203 career WHL games over three seasons with Vancouver from 2005-06 to 2007-08 ... Added 41 points (20g, 21a) in 50 WHL post-season contests ... **2007-08:** Recorded a team-high and career-best 78 points (33g, 45a) in a career-high tying 70 games with the Vancouver Giants of the Western Hockey League ... Named Vancouver's team captain prior to the start of the season ... Honored as the Giants Most Valuable Player ... Led his team in goals and tied for the team lead in assists ... Tied for 14th overall in the WHL in goals and was 14th in points ... Was tied for seventh in the WHL in shorthanded goals (3) and ranked 11th in power play goals (14) ... Tied for fifth in the league with eight game-winning tallies ... Scored a season-high two goals on seven occasions ... Opened the season with a six-game point streak from 9/21-10/5, posting eight points (5g, 3a) in that span ... Recorded four-straight multiple-point games from 12/2-12/14, tallying eight points (2g, 6a) in those games ... Posted a season-high 10-game point streak (7g, 5a) from 12/29-1/16 ... Tallied a season-high five points (2g, 3a) on 2/6 at Portland ... Recorded points in eight-consecutive games from 2/15-2/29, posting 17 points (4g, 13a) in that stretch, including two-consecutive four-point outings on 2/17 and 2/20 ... Earned a season-high four assists on 2/17 vs. Chilliwack ... Ranked seventh on the Giants with seven points (5g, 2a) in 10 WHL playoff games ... Tied for

the team lead in post-season goals ... Scored three power play goals during the playoffs ... Recorded points (4g, 1a) in his first five post-season contests from 3/21-4/4 ... 2006-07: Recorded 45 points (23g, 22a) in 63 games with Vancouver ... Ranked third on the Giants in goals and was seventh in points ... Ranked fourth on the team with a plus-26 rating ... Scored two goals in the season-opening game on 9/23 vs. Portland ... Recorded assists in fourstraight games (4a) from 9/30-10/4 ... Registered a season-high six-game point streak from 2/17-3/3, tallying eight points (3g, 5a) during that stretch ... Added 20 points (9g, 11a) in 22 post-season contests while helping Vancouver to the 2007 Memorial Cup Championship ... Tied for second on the team in playoff points, was third in assists and fourth in goals ... Scored two goals in his first post-season game on 3/23 vs. Chilliwack ... Registered a post-season high nine-game point streak from 4/4-4/27, tallying 12 points (5g, 7a) in those games ... Recorded a post-season high four points (1g, 3a) on 4/10 vs. Seattle ... Earned points in four-straight games from 5/5-5/11, registering four points (1g, 3a) during that span ... Ranked seventh overall among Memorial Cup skaters with three points (3g) in five games ... 2005-06: Appeared in 70 games during his rookie season with the Giants, recording 45 points (23g, 22a) and 53 penalty minutes ... Tied for fourth on the team in goals, ranked sixth in points and tied for seventh in assists ... Earned a season-high four points (3g, 1a), including his first-career WHL hat trick, on 2/15 at Spokane Recorded two six-game point streaks from 2/12-2/24 (5g, 4a) and 12/9-12/27 (6g, 2a) ...Tallied 14 points (6g, 8a) in 18 post-season contests ... Posted his first-career WHL post-season points with two assists on 3/29 at Prince George ... Tallied a post-season high four points (3g, 1a) and his first-ever playoff hat trick on 4/1 vs. Prince George ... Added two assists in five Memorial Cup contests.

PERSONAL: Lists winning the 2007 Candian Hockey League's Memorial Cup Championship with the Vancouver Giants as his most memorable hockey moment ... Was teammates with Thrashers 2009 first-round selection Evander Kane for two seasons with Vancouver ... Was a fan of the Toronto Maple Leafs growing up and idolized former Leaf forward Doug Gilmour.

CAREER TRANSACTIONS: Selected by the Thrashers in the third round, 67th overall, of the 2007 NHL Entry Draft.

				REGULAR SEASON													FFS	
Year	Team	League	GP	G	Α	PTS	PIM	+/-	PP	SH	GW	S	ATOI	GP	G	Α	PTS	PIM
2004-05	Brooks	AJHL	59	16	20	36	41	-	-	-	-	-	-	-	-	-	-	-
2005-06	Vancouver	WHL	70	23	22	45	53	14	-	-	-	-	-	18	6	8	14	8
2006-07	Vancouver	WHL	63	21	24	45	32	26	-	-	-	-	-	22	9	11	20	14
2007-08	Vancouver	WHL	70	33	45	78	69	16	-	-	-	-	-	10	5	2	7	6
2008-09	ATLANTA	NHL	2	0	0	0	0	0	0	0	0	1	8:11	-	-			-
	Chicago	AHL	77	23	25	48	23	-	-	-	-	-	-	-	-	-	-	-
NHL/Thra	ashers Totals (1 season)	2	0	0	0	0	0	0	0	0	1	8:11	-	-			

DREW MAGINTYRE GOALTENDER HT: 6-2 WT: 190 BORN: June 24, 1983

CATCHES: Left Charlottetown, P.E.I.

2008-09 SEASON: Appeared in 55 games with Milwaukee (AHL), posting a 34-15-4 record with four shutouts, a 2.30 GAA and a .921 save percentage ... Led the league in wins, ranked fifth in GAA and was sixth in save percentage ... Named to the AHL's Second All-Star Team ... Earned his first shutout of the season with a 27-save performance on 11/21 at Iowa ... Posted a six-game winning streak from 12/26-1/13, registering one shutout, a 1.50 GAA and a .947 save percentage in those games ... Made 32 saves for his third shutout of the season on 1/20 vs. Quad City ... Recorded his fourth shutout of the season on 3/6 vs. lowa ... Earned a 7-4 record with one shutout, a 1.65 GAA and a .931 save percentage in 11 AHL playoff games ... Posted four straight wins to sweep Rockford in the first round, from 4/16-4/21, earning a 1.00 GAA and a .963 save percentage in those games ... Earned a shutout in Game Six of the Western Conference Semifinals on 5/11 vs. Houston.

PROFESSIONAL CAREER: Appeared in two NHL games with Vancouver, posting a 0-1-0 record with a 2.95 GAA and a .864 save percentage ... Earned a 91-49-8 record with nine shutouts, a 2.32 GAA and a .919 save percentage in 155 career AHL games with Grand Rapids, Manitoba and Milwaukee ... Posted a 15-11 record with one shutout, a 1.82 GAA and a .929 save percentage in 28 career Calder Cup Playoff games ... 2007-08: Registered a 25-18-2 record with two shutouts, a 2.32 GAA and a .921 save percentage in 46 appearances with Manitoba (AHL) ... Ranked fifth in the league in save percentage ... Named an AHL Second Team All Star ... Earned his first win of the season with a 32-save shutout on 10/16 vs. Rochester ... Earned his first career NHL recall on 12/11 and made his NHL debut with the Canucks on 12/13 at SJ ... Reassigned to Manitoba on 12/17 ... Made a season-high 47 saves on 1/13 at San Antonio ... Recalled by Vancouver for the second time on 1/28 ... Appeared in his second NHL game on 1/29 vs. DAL ... Returned to Manitoba on 1/30 ... Registered his second shutout of the season on 3/8 at Toronto ... Posted a 1-0 record in one post-season appearance with Manitoba ... 2006-07: Appeared in 41 games during his first season in Manitoba (AHL), earning ā 24-12-2 record with three shutouts, a 2.17 GAA and a .922 save percentage ... Ranked third in the AHL in GAA and fourth in save percentage ... Posted a 4-6 record with one shutout and a 1.99 GAA in 11 Calder Cup Playoff games ... 2005-06: Split season between Toledo (ECHL) and Grand Rapids (AHL) ... Earned a 24-7-2 record with two shutouts and a 2.06 GAA in 33 regular-season games with Toledo ... Appeared in six ECHL post-season games, earning a 5-1 record ... Led ECHL goaltenders in GAA (2.00) and tied for third in save percentage (.924) during the 2006 Kelly Cup Playoffs ... Posted an 8-4-0 record with a 2.91 GAA in 13 regular-season AHL games ... Went 3-1 with a 1.62 GAA in five Calder Cup Playoff games with Grand Rapids ... 2004-05: Played in 24 games with Grand Rapids (AHL), posting a 7-8-0 record with one shutout and a 2.69 GAA ... Also appeared in two ECHL games with Toledo ... 2003-04: Made his professional debut with Toledo (ECHL), earning a 6-4-0 record in 11 games ... Missed the majority of the season with a thigh injury.

AMATEUR CAREER: Earned a 73-87-13 record with seven shutouts, a 3.29 GAA and a .900 save percentage in 188 career over four QMJHL seasons with Sherbrooke from 1999-00 to 2002-03.

PERSONAL: Was a fan of current Stars assistant coach and former NHL goaltender Andy Moog growing up ... Lists appearing in his first NHL game as his most memorable hockey moment.

CAREER TRANSACTIONS: Selected by Detroit in the fourth round, 121st overall, of the 2001 NHL Entry Draft ... Acquired by Vancouver from Detroit for future considerations on Sept. 12, 2006 ... Signed by Nashville as a free agent on July 1, 2008 ... Signed by the Thrashers as a free agent on July 6, 2009.

				- 1	REGI	JLAF	SEAS	ON					PL	AYOFF	S		
Year	Team	League	GP	W	L	OT	MINS	GA	SO	GAA	GP	W	L	MINS	GΑ	SO	GAA
1999-00	Sherbrooke	QMJHL	24	10	7	2	1253	67	0	3.21	-	-	-	-	-	-	-
2000-01	Sherbrooke	QMJHL	48	17	22	3	2552	139	4	3.27	4	0	4	238	19	0	4.78
2001-02	Sherbrooke	QMJHL	55	15	34	3	3028	201	1	3.98	-	-	-	-	-	-	-
2002-03	Sherbrooke	QMJHL	61	31	24	5	3515	161	2	2.75	12	5	7	767	52	0	4.07
2003-04	Toledo	ECHL	11	6	4	0	574	25	0	2.61	-	-	-	-	-	-	-
2004-05	Grand Rapids	AHL	24	7	8	0	1049	47	1	2.69	-	-	-	-	-	-	-
	Toledo	ECHL	2	0	1	0	87	6	0	4.12	-	-	-	-	-	-	-
2005-06	Grand Rapids	AHL	13	8	4	0	681	33	0	2.91	5	3	1	260	7	0	1.62
	Toledo	ECHL	33	24	7	2	1981	68	2	2.06	6	5	1	360	12	0	2.00
2006-07	Manitoba	AHL	41	24	12	2	2290	83	3	2.17	11	4	6	633	21	1	1.99
2007-08	Vancouver	NHL	2	0	1	0	61	3	0	2.95	-	-	-		-		-
	Manitoba	AHL	46	25	18	2	2736	106	2	2.32	1	1	0	31	2	0	3.93
2008-09	Milwaukee	AHL	55	34	15	4	1419	122	4	2.30	11	7	4	655	18	1	1.65
NHL Tota	ls (1 season)		2	0	1	0	61	3	0	2.95	-		-	-		-	-

PETER MANNINO

HT: 6-1 WT: 190 BORN: Feb. 17, 1983

GOAI TENDER

CATCHES: Right Farmington Hills, Michigan

2008-09 SEASON: Earned a 1-1-0 record in his first three career NHL games with the NY Islanders ... Appeared in 34 games with Bridgeport (AHL), posting a 17-12-2 record with one shutout, a 2.94 GAA and a .900 save percentage ... Appeared in nine ECHL games with Utah, posting a 4-3-2 record with a 2.73 GAA and a .918 save percentage ... Earned his first professional victory on 10/19 vs. Philadelphia ... Recorded his first career shutout on 10/25 at Worcester ... Posted four straight wins from 10/19-11/1. registering one shutout, a 2.01 GAA and a .937 save percentage ... Made his NHL debut with the Islanders on 11/28 at BOS ... Made an AHL season-high 43 saves in a 4-3 overtime victory on 12/7 at Lowell ... Assigned to Utah (ECHL) on 2/5 and appeared in nine games with the Grizzles ... Returned to Bridgeport on 2/23 ... Posted a season-high tying four-game win streak from 3/6-3/22, earning a 3.00 GAA and a .901 save percentage in those games ... Appeared in three Calder Cup Playoff games with the Sound Tigers, earning a 1-2 record ... Collected his first professional post-season win on 4/19 at Wilkes-Barre/Scranton.

AMATEUR CAREER: Earned a 63-32-5 record with 15 shutouts, a 2.36 GAA and a .917 save percentage in 103 career games with the University of Denver (WCHA) from 2004-05 to 2007-08 ... Holds Denver's all-time shutout record, ranks second in school history in save percentage, and is third in wins and GAA ... 2007-08: Posted a 25-14-1 record with six shutouts, a 2.27 GAA and a .917 save percentage in a career-high 40 games for the Pioneers ... Tied for the NCAA Division I lead in shutouts and tied for

third in wins ... Named to the WCHA Third All-Star Team and the WCHA All-Tournament Team ... Recorded a season-high seven-game win streak from 12/7-1/11, posting one shutout with a 2.01 GAA and a .929 save percentage in those games ... 2006-07; Registered a 8-6-2 record with three shutouts, a 2.29 GAA and a .919 save percentage in 18 games ... Ranked second in the WCHA in winning percentage (.667) and third in save percentage ... 2005-06: Earned a 12-8-1 record with one shutout, a 2.71 GAA and a .904 save percentage in 22 games for Denver ... Was named a preseason Second-Team All-American by the College Hockey News ... 2004-05: Earned an 18-4-1 record with five shutouts, a 2.19 GAA and a .927 save percentage in 23 games during his freshman season ... Helped lead Denver to the 2005 NCAA National Championship ... Named the NCAA Frozen Four Most Outstanding Player after posting a 1.50 GAA and a .966 save percentage ... Set the school's all-time freshman record for shutouts.

PERSONAL: Resides in Michigan during the off-season ... Enjoys spending time with family and friends and playing tennis in his spare time ... Lists earning his first NHL victory and capturing the 2005 NCAA National Championship with Denver as his most memorable hockey moments ... If he wasn't a hockey player, would have liked to have worked in the medical field.

CAREER TRANSACTIONS: Signed by the Islanders as a free agent on July 3, 2008 ... Signed by the Thrashers as a free agent on July 6, 2008.

				- 1	REGI	JLAF	SEAS	ON				PL	AYOFF	S			
Year	Team	League	GP	W	L	OT	MINS	GA	SO	GAA	GP	W	L	MINS	GΑ	SO	GAA
2003-04	Tri-City	USHL	38	26	7	0	1988	70	5	2.11	-	-	-	-	-	-	-
2004-05	Denver	WCHA	21	16	4	1	1224	46	2	2.25	-	-	-	-	-	-	-
2005-06	Denver	WCHA	22	12	8	1	1241	56	1	2.71	-	-	-	-	-	-	-
2006-07	Denver	WCHA	18	8	6	2	1021	39	3	2.29	-	-	-	-	-	-	-
2007-08	Denver	WCHA	40	25	14	1	2302	87	6	2.27	-	-	-	-	-	-	-
2008-09	NY Islanders	NHL	3	1	1	0	133	10	0	4.51	-	-	-		-		-
	Bridgeport	AHL	34	17	12	2	1959	96	1	2.94	3	1	2	189	10	0	3.18
	Utah	ECHL	9	4	3	2	133	10	0	2.73	-	-	-	-	-	-	
NHL Tota	ıls (1 season)		3	1	1	0	133	10	0	4.51	-		-	-		-	-

TOMAS POSPISIL RIGHT WING

HT: 6-0 WT: 195 BORN: Aug. 25, 1987

SHOOTS: Right Sumperk, Czech Republic

2008-09 SEASON: Appeared in 48 American Hockey League games with Albany and Chicago, recording six points (2g, 4a) ... Also appeared in two ECHL games with Gwinnett, earning three points (2g, 7a) ... Tallied two points (1g, 1a) in 31 games with Chicago from 10/11-2/6 ... Made his season debut with the Wolves on 10/11 at Houston ... Scored his first goal of the year on 12/14 vs. San Antonio ... Reassigned to Gwinnett on 3/3 ... Made his ECHL season debut and earned two points (1g, 1a) on 3/6 vs. Charlotte ... Appeared in 17 games with the Albany River Rats from 3/13-4/11, recording four points (1g, 3a).

PROFESSIONAL CAREER: Recorded eight points (2g, 6a) in 59 AHL games with Chicago and Albany ... Earned 44 points (20g, 24a) in 56 ECHL games with Gwinnett ... Appeared in eight Kelly Cup Playoff (ECHL) games with Gwinnett, posting five points (2g, 3a) ... 2007-08: Posted two assists in 11 games with Chicago ... Made his AHL debut on 10/6 at Houston ... Earned his first-career AHL point (1a) on 10/19 vs. Rockford ... Earned 41 points (18g, 23a) in 54 games with Gwinnett during his first professional season ... Made his ECHL debut after being reassigned from Chicago (AHL) on 11/22 vs. Texas ... Registered a season-high three assists on 12/28 at Augusta ... Scored a season-high two goals on 2/2 vs. South Carolina . Matched his season-high with three points (1g, 2a) on 3/26 at Florida ... Posted five points (2g, 3a) in eight ECHL post-season contests ... Recorded his first post-season points with two points (1g, 1a) on 4/8 vs. Charlotte.

AMATEUR CAREER: Played two seasons with Sarnia (OHL), registering 122 points (54g, 68a) and 99 penalty minutes in 115 games ... 2006-07: Finished fifth on the Sting with 38 assists and 67 points in 55 games ... Tied for third on the team with 29 goals ... Finished fourth on the team in power play goals (12) ... Set career-highs in points, goals and assists ... Posted 14 multiple-point games, seven multiple-assist games and four multiple-goal games ... Set a career-high with four points (2g, 2a) on 10/28 vs. Brampton ... Matched his career-high with three assists on 11/11 at Plymouth ... Recorded a career-

high nine-game point streak (7g, 9a) from 10/20-11/11 ... Tied his career-high with four points (2g, 2a) on 3/4 vs. Windsor ... Tied for the team lead with six points (1g, 5a) in four post-season games ... Led the team in playoff assists ... 2005-06: Made his North American debut with Sarnia, registering 55 points (25g, 30a) and a career-high 61 penalty minutes in a career-best 60 games ... Ranked third on the Sting in both goals and assists ... Tied for third among OHL rookies in goals, ranked fourth in points and was sixth in assists ... Ranked second on the team in points ... Scored a team-high 16 power play goals ... Earned three multiple-goal games and three multipleassist games ... Collected 13 multiple-point games, including his first-career OHL hat trick on 9/30 vs. Windsor ... Registered a career-best five-game goal streak (6g, 2a) from 10/9-10/22.

EUROPEAN CAREER: Registered 62 points (33g, 29a) and 84 penalty minutes in 85 career games over three seasons with Trinec's junior team from 2002-03 to 2004-05 ... 2004-05: Split season between Trinec of the Czech Republic Extraleague and its junior team, going scoreless in 14 games with the Trinec ... Tallied a team-leading 37 points (19g, 18a) and 44 penalty minutes in 38 games with its junior club ... 2003-04: Earned 52 points (24, 28a) in 41 games with Trinec's Under-17 team.

INTERNATIONAL CAREER: Represented the Czech Republic in International competition twice ... Scoreless in five games for the Czech Republic at the 2007 World Junior Championships ... Helped the Czech Republic to a fourth-place finish at the 2005 Under-18 World Championships.

PERSONAL: Lists being drafted by the Thrashers as his most memorable hockey moment ... Jaromir Jagr was his favorite player growing up ... Enjoys playing soccer and spending time with his family in his spare time.

CAREER TRANSACTIONS: Selected by the Thrashers in the fifth round, 135th overall, of the 2005 NHL Entry Draft.

						F	REGU	LAR			PL	AYOF	FS					
Year	Team	League	GP	G									ATOI	GP	G	Α	PTS	PIM
2002-03	HC Trinec	Czech U-17	41	24	28	52	44	-	-	-	-	-	-	2	0	1	1	2
	HC Trinec	Czech Jr.	2	0	0	0	0	-	-	-	-	-	-	2	0	0	0	0
2003-04	HC Trinec	Czech U-17	3	3	3	6	14	-	-	-	-	-	-	5	5	2	7	26
	HC Trinec	Czech Jr.	45	14	11	25	40	-	-	-	-	-	-	2	1	1	2	0
2004-05	HC Trinec	Czech	14	0	0	0	0	-	-	-	-	-	-	-	-	-	-	-
	HC Trinec	Czech Jr.	38	19	18	37	44	-	-	-	-	-	-	5	4	1	5	27
2005-06	Sarnia	OHL	60	25	30	55	61	-	-	-	-	-	-	-	-	-	-	-
2006-07	Sarnia	OHL	55	29	38	67	38	-	-	-	-	-	-	4	1	5	6	4
2007-08	Chicago	AHL	11	0	2	2	2	-	-	-	-	-	-	-	-	-	-	-
	Gwinnett	ECHL	54	18	23	41	18	-	-	-	-	-	-	8	2	3	5	6
2008-09	Chicago	AHL	31	1	1	2	14	-	-	-	-	-	-	-	-	-	-	-
	Albany	AHL	17	1	3	4	4	-	-	-	-	-	-	-	-	-	-	-
	Gwinnett	ECHL	2	2	1	3	2	-	-	-	-	-	-	-	-	-	-	-



PAUL POSTMA

HT: 6-3 WT: 190 BORN: Feb. 22. 1989 SHOOTS: Right Red Deer, Alberta

2008-09 SEASON: Recorded 84 points (23g, 61a) in 70 games for the Calgary Hitmen (WHL) ... Set new career highs in points, goals, assists and plus/minus (plus-67) ... Led the WHL in plus/minus rating, ranked fourth in assists and tied for 11th in overall points ... Set franchise records for goals by a defenseman and plus/minus ... Nominated for the Bill Hunter Memorial Trophy, given annually to the league's top defenseman and was selected to the WHL's Eastern Conference First All-Star Team ... Established a season high with three assists on 10/4 vs. Kamloops ... Earned points in five consecutive games from 10/16-10/25, posting seven points (2g, 5a) during that stretch ... Recorded six points (2g, 4a) over a three-game stretch from 11/15-11/28 ... Earned a nine-game point streak from 12/9-1/3, collecting 11 points (4g, 7a) during that span ... Posted a career-high 14-game point streak from 1/11-2/10, earning 28 points (10g, 18a) in those games ... Scored a season-high two goals on 1/16 vs. Vancouver ... Collected a career-high tying four points (1g, 3a) on 1/25 vs. Regina ... Added 13 points (5g, 8a) in 18 WHL post-season games, while helping the Hitmen advance to the Western Conference Finals for the third consecutive season ... Scored a playoff-high two goals on 4/3 vs. Lethbridge ... Recorded a post-season high three points (1g, 2a) on 4/17 vs. Brandon.

AMATEUR CAREER: Tallied 161 points (44g, 117a) in 270 career WHL games with Swift Current and Calgary ... Added 24 points (11g, 13a) in 44 WHL post-season contests ... 2007-08: Began the season with the Swift Current Broncos and appeared in two games before being traded

to Calgary ... Earned a season-high two assists on 10/8 at Kamloops ... Posted three points (2g, 1a) on 11/16 at Moose Jaw ... Earned a season-high three assists on 12/5 vs. Prince Albert ... Collected a career-high four points (2g, 2a) on 1/4 vs. Kootenay ... Added 10 points (6g, 4a) in 16 WHL playoff games for Calgary ... Recorded three points (1g, 2a) in Calgary's first post-season game on 3/21 vs. Moose Jaw ... Scored a playoff-high two goals on 4/9 vs. Swift Current ... 2006-07: Appeared in 70 games with the Swift Current Broncos, recording 24 points (5g, 19a) ... Ranked 11th on team and third among defensemen in points ... Posted career-high four points (3g, 1a) on 3/16 vs. Moose Jaw ... Recorded seven points (3g, 4a) during a four-game point streak from 3/10-3/17 ... Added one assist in six WHL post-season contests ... 2005-06: Recorded 11 points (2g, 9a) in 58 games during his rookie season with the Broncos ... Posted a season-high two points (2a) on 2/28 vs. Lethbridge ... Registered three points (3a) in two games from 2/26-2/28 ... 2004-05: Made his WHL debut, appeared in four games with Swift Current.

PERSONAL: Lists going to the Western Hockey League Finals with Calgary in 2008 as his most memorable hockey moment ... Resides in Calgary in the off-season ... Enjoys camping and fishing in his spare time ... If he was not playing hockey, would like to be a SCUBA instructor ... Was a fan of defenseman Scott Niedermayer growing up.

CAREER TRANSACTIONS: Selected by the Thrashers in the seventh round, 205th overall, of the 2007 NHL Entry Draft.

						F	REGU			PL/	AYO	FFS						
Year	Team	League	GP	G	Α	PTS	PIM	+/-	PP	SH	GW	S	ATOI	GP	G	Α	PTS	PIM
2004-05	Red Deer	AMHL	36	6	5	11	24	-	-	-	-	-	-	-	-	-	-	-
	Swift Current	WHL	4	0	0	0	0	-	-	-	-	-	-	-	-	-	-	-
2005-06	Swift Current	WHL	58	2	9	11	6	-	-	-	-	-	-	4	0	0	0	0
2006-07	Swift Current	WHL	70	5	19	24	42	-	-	-	-	-	-	6	0	1	1	0
2007-08	Swift Current	WHL	2	0	0	0	2	-	-	-	-	-	-	-	-	-	-	-
	Calgary	WHL	66	14	28	42	30	-	-	-	-	-	-	16	6	4	10	4
2008-09	Calgary	WHL	70	23	61	84	28	-	-	-	-	-	-	18	5	8	13	10

MATT SIDDALL RIGHT WING

HT: 6-2 WT: 210 SHOOTS: Right BORN: Sept. 24, 1984 N. Vancouver, British Columbia

2008-09 SEASON: Appeared in 40 games with the Gwinnett Gladiators (ECHL), recording 37 points (17g, 20a) and 153 penalty minutes ... Earned one assist in two Kelly Cup Playoff games with Gwinnett ... Recorded one assist in 20 AHL games with the Chicago Wolves ... Ranked third on the Gladiators in goals and was fifth in points ... Made his professional debut with Chicago on 10/17 at Quad City ... Reassigned to Gwinnett on 11/10 ... Made his ECHL debut and scored his first-career goal on 11/14 vs. Charlotte ... Recorded points in three straight games from 11/19-11/22, recording four points (2g, 2a) during that span, including two goals on 11/22 vs. Mississippi ... Earned a season-high three assists on 12/7 vs. Charlotte ... Called up to Chicago on 12/11 and appeared in two games before being reassigned to Gwinnett on 12/21 ... Recorded six points (3g, 3a) over three games from 1/9-1/17 ... Returned to Chicago on 2/11 ... Recorded his first AHL point with one assist on 3/7 at Houston ... Returned to the Gladiators lineup on 3/13 at South Carolina ... Recorded his first career hat trick and a season-high four points (3g, 1a) on 3/15 vs. Florida.

AMATEUR CAREER: Tallied 76 points (32g, 44a) in 147 career games over four seasons at Northern Michigan (CCHA) from 2004-05 to 2007-08 ... Played two seasons of junior hockey in the British Columbia Hockey League (BCHL) from 2002-03 to 2003-04, posting 111 points (47g, 54a) and 325 penalty minutes in 102 games ... 2007-08: Ranked second on Northern Michigan (CCHA) with a career-high 36 points (18g, 18a) in 41 games ... Was tied for second on the Wildcats in goals and assists, and led the team with 118 penalty minutes ... Set career-highs for goals and assists ... Recorded four power play goals and two shorthanded tallies ... Tied for the team lead with four game-winning goals ... Earned four points (2g, 2a) during a five-game stretch from 11/23-12/14 ... Earned assists in three-straight games (3a) from 12/29-1/5 ... Posted points (3g, 3a) in five-consecutive games from 2/1-2/15 ... Set a season-high with two goals on 2/9 vs. Michigan State ... Posted a season-high four points (1g, 3a) on 2/22 vs. Nebraska-Omaha ... Matched his season-high with two goals on 2/23 vs. Nebraska-Omaha ...Registered a season-high seven-game point streak (7g, 5a) from 2/22-3/9 ... Collected four points (2g. 2a) over the final two regularseason contests on 3/21 and 3/22 ... 2006-07: Tied for third on Northern Michigan with 20 points (4g, 16a) in 37 games ... Ranked third on the club in assists ... Led the Wildcats with 107 penalty minutes ... Recorded a threegame point streak (3g, 3a) from 10/14-10/21 ... Tallied a season-high three points (1g, 2a) on 10/21 at Nebraska-Omaha ... Recorded three multiple-point games, which all came over a four-game span from 10/20-10/28 ... Tied his career-best with two assists on 10/28 vs. Ohio State ... Earned three assists over a four-game stretch from 2/23-3/3 ... 2005-06: Finished with 12 points (6g, 6a) in 36 games with the Wildcats ... Recorded two power play goals ... Ranked third on the team with 72 penalty minutes ... Earned assists in consecutive games from 10/21-10/22 ... Tallied two points (1g, 1a) over consecutive contests from 11/12-11/18 ... Scored two goals over a four-game span from 12/10-12/30 ... Recorded his first power play goal of the season on 1/20 vs. Notre Dame ... Set a career-high with two assists on 1/21 vs. Notre Dame ... Earned three points (1g, 2a) during a two-game span from 1/20-1/21 ... Collected three points (2g, 1a) over a fourgame stretch from 2/18-3/10 ... 2004-05: Tallied eight points (4g, 4a) and 62 penalty minutes in 33 games at Northern Michigan ... Finished fifth on the Wildcats in penalty minutes ... Ranked second among team's freshmen in games, points, goals and assists ... Made his collegiate debut on 10/15 at St. Cloud State ... Scored his first collegiate goal on 10/16 at St. Cloud State ... 2003-04: Collected 61 points (25g, 36a) and 216 penalty minutes in 45 games with Powell River (BCHL) ... Set BCHL careerhighs in points, goals, assists and penalty minutes ... Ranked third on the team in points ... Tied for second on the team in goals and was fourth in assists ... 2002-03: Posted 50 points (22g, 28a) and 109 penalty minutes in a career-best 57 games with Langley (BCHL).

PERSONAL: Lists being drafted and signed by the Thrashers as his most memorable hockey moment ... Was teammates with Thrashers defenseman Nathan Oystrick for two seasons at Northern Michigan ... Enjoys traveling, doing yoga and playing squash in his spare time.

CAREER TRANSACTIONS: Selected by the Thrashers in the ninth round, 270th overall, of the 2004 NHL Entry Draft.

						PL/	AYOF	FS										
Year	Team	League	GP	G	Α	PTS	PIM	+/-	PP	SH	GW	S	ATOI	GP	G	A F	PTS	PIM
2002-03	Langley	BCHL	57	22	28	50	109	-	-	-	-	-	-	-	-	-	-	-
2003-04	Powell River	BCHL	45	25	36	61	216	-	-	-	-	-	-	7	4	2	6	10
2004-05	Northern Mich.	CCHA	33	4	4	8	62	-	-	-	-	-	-	-	-	-	-	-
2005-06	Northern Mich.	CCHA	36	6	6	12	72	-	-	-	-	-	-	-	-	-	-	-
2006-07	Northern Mich.	CCHA	37	4	16	20	107	-	-	-	-	-	-	-	-	-	-	-
2007-08	Northern Mich.	CCHA	41	18	18	36	118	-	-	-	-	-	-	-	-	-	-	-
2008-09	Chicago	AHL	20	0	1	1	19	-	-	-	-	-	-	-	-	-	-	-
	Gwinnett	ECHL	40	17	20	37	153	-	-	-	-	-	-	2	0	1	1	6

TIM STAPLETON

HT: 5-9 WT: 160 Born: July 9, 1982

SHOOTS: Right La Grange, Illinois

2008-09 SEASON: Recorded 79 points (28g, 51a) in 70 games with the Toronto Marlies (AHL) and scored one goal in four NHL games with the Toronto Maple Leafs ... Led the Marlies in points, goals and assists and ranked second on the team with eight power play goals ... Tied for sixth in the AHL in assists and seventh in points ... Scored one goal in his season debut on 10/10 vs. Binghamton ... Earned four assists over a two-game span from 10/26-10/31 ... Posted six points (2g, 4a) over three games from 11/19-11/22 ... Collected a season-high three assists on 12/7 at Hamilton ... Registered a five-game assist streak (7a) from 1/2-1/23 ... Earned a season-high six-game point streak (7g, 4a) from 2/7-2/18 ... Scored a career-high four goals on 2/8 vs. Grand Rapids ... Earned his first NHL recall on 2/26 and made his NHL debut that night at NYI ... Scored his first NHL goal in his second game on 2/28 at OTT ... Re-assigned to the Marlies on 3/4 ... Tied his season-high with four points (2g, 2a) on 3/4 vs. Providence ... Earned six points (4g, 2a) over two games from 4/8-4/10 ... Scored two goals in six Calder Cup Playoff games with the Marlies.

PROFESSIONAL CAREER: Recorded 84 points (28g, 56a) in 79 career AHL games with Toronto and Portland ... Appeared in 10 Calder Cup Playoff games, scoring two goals ... Scored one goal in four NHL games with Toronto ... 2005-06: Made his professional debut at the conclusion of his collegiate career, recording five assists in nine regular-season games with the Portland Pirates (AHL) ... Also appeared in four post-season games with Portland.

EUROPEAN CAREER: Tallied 110 points (48g, 62a) in 111 career games with Jokerit Helsinki in Finland ...

2007-08: Appeared in 55 games with Jokerit Helsinki, recording 62 points (29g, 33a) ... Led the team in goals and ranked second in points and assists ... 2006-07: Recorded 48 points (19g, 29a) in 56 games with Jokerit Helsinki ... Tied for second on the team in goals and assists, and ranked third in points.

AMATEUR CAREER: Played four seasons of college hockey at the University of Minnesota-Duluth from 2002-03 to 2005-06, posting 152 points (63g, 89a) in 162 games ... 2005-06: His senior season at Minnesota-Duluth, recorded 30 points (14g, 16a) in 39 games ... Led the team in points, tied for first in goals and tied for second in assists ... 2004-05: In 38 games. tallied a collegiate career high 19 goals and added 20 assists ... Ranked second on the team in scoring and assists and tied for first in goals ... 2003-04: In a collegiate career high 43 games, tallied 16 goals and 25 assists for 41 points for Minnesota-Duluth ... Finished third on the team in points ... 2002-03: His freshman season at Minnesota-Duluth, set career highs with 28 assists and 42 points while adding 14 goals in 42 games ... Led the team in points and assists.

PERSONAL: Spends his off-seasons in Chicago ... Lists playing in his first NHL game as his favorite hockey memory ... Enjoys playing golf in his spare time ... Lists former Red Wings forward Steve Yzerman as his favorite player growing up ... Lists The Usual Suspects as his favorite movie.

CAREER TRANSACTIONS: Signed by Toronto as a free agent on June 6, 2008 ... Acquired by the Thrashers from Toronto with Pavel Kubina for Garnet Exelby and Colin Stuart on July 1, 2009.

						F	REGU	LAR	SEAS	SON					PL/	AYOF	FS	
Year	Team	League	GP	G	Α	PTS	PIM	+/-	PP	SH	GW	S	ATOI	GP	G	Α	PTS	PIM
2000-01	Green Bay	USHL	52	7	15	22	8	-	-	-	-	-	-	4	1	2	3	4
2001-02	Green Bay	USHL	61	24	36	60	10	-	-	-	-	-	-	7	4	7	11	0
2002-03	Minn-Duluth	WCHA	42	14	28	42	6	-	-	-	-	-	-	-	-	-	-	-
2003-04	Minn-Duluth	WCHA	43	16	25	41	18	-	-	-	-	-	-	-	-	-	-	-
2004-05	Minn-Duluth	WCHA	38	19	20	39	6	-	-	-	-	-	-	-	-	-	-	-
2005-06	Minn-Duluth	WCHA	39	14	16	30	4	-	-	-	-	-	-	-	-	-	-	-
	Portland	AHL	9	0	5	5	4	-	-	-	-	-	-	4	0	0	0	2
2006-07	Jokerit	Finland	56	19	29	48	24	-	-	-	-	-	-	10	6	4	10	8
2007-08	Jokerit	Finland	55	29	33	62	36	-	-	-	-	-	-	14	9	8	17	8
2008-09	Toronto	NHL	4	1	0	1	0	-3	0	0	0	9	15:05	-	-	-		-
	Toronto	AHL	70	28	51	79	26	-	-	-	-	-	-	6	2	0	2	2
NHL Tota	ls (1 season)		4	1	0	1	0	-3	0	0	0	9	15:05	-			-	

BRETT STERLING

HT: 5-8 WT: 175 BORN: April 24, 1984

SHOOTS: Left Los Angeles, California

2008-09 SEASON: Scored one goal in six NHL games over two stints with the Thrashers ... Recorded 39 points (16g, 23a) in 52 AHL games with the Chicago Wolves ... Tied for fourth on the Wolves in goals and ranked fifth in points ... Began the season with Atlanta and scored a goal in his season debut on 10/24 at DET ... Appeared in two games with the Thrashers before being assigned to Chicago on 11/7 ... Recalled by the Thrashers on 3/14 and appeared in three games before being sent to the Wolves on 3/19.

PROFESSIONAL CAREER: Tallied four points (2g, 2a) in 19 NHL games with Atlanta ... Recorded 207 points (110g, 97a) in 199 career AHL games with Chicago ... 2007-08: Recorded three points (1g, 2a) in 13 games over two stints with the Thrashers during his first NHL season ... Tallied 71 points (38g, 33a) in 70 regular-season contests with the Chicago Wolves (AHL) ... Ranked second on the Wolves in regular-season scoring ... Ranked second on the team and third in the AHL in goals ... Ranked second on Chicago with 15 power play goals ... Led the AHL with 10 game-winning tallies ... Named to the AHL's Second All-Star Team ... Made his NHL debut on 10/5 vs. WSH ... Recorded his first NHL point (1a) on 10/13 vs. NJ ... Scored his first NHL goal on 10/20 at TB ... Reassigned to the Wolves on 11/5 after beginning the season with the Thrashers ... Scored one goal in the 2008 AHL All-Star Classic on 1/28 ... Appeared in three games for the Thrashers after being recalled on 1/31 ... Added nine points (4g, 5a) in 16 post-season games, while helping the Wolves to the 2008 Calder Cup Championship ... 2006-07: Finished fourth in the AHL, led league rookies and ranked second on Chicago with 97 points (55g, 42a) in 77 games ... Selected as an AHL First-Team All-Star ... Selected to the AHL's All-Rookie Team ... Recipient of the Dudley "Red" Garrett Award as the AHL Rookie of the Year ... Led the AHL in goals to become the league's first rookie to do so since 1989 ... Earned the AHL's Willie Marshall Award as the league's top goal scorer ... Became the fifth rookie in AHL history to score at least 50 goals ... Led the league with 25 power play goals ... Led team with seven game-winning tallies ... Made his AHL debut on 10/7 at Peoria ... Scored his first AHL goal on 10/13 at Milwaukee ... Named the AHL Rookie of the Month for November ... Named MVP of the 2007 AHL All-Star Classic ... Recorded 12 points (7g, 5a) in 15 playoff games.

AMATEUR CAREER: Registered 184 points (108g, 76a) and 210 penalty minutes in 150 games over four seasons with Colorado College ... Was the fifth player in Colorado College history to score 100 goals ... His 56 power play goals are the most of any player in WCHA history ... 2005-06: Ranked third in the WCHA, fifth in the nation and led Colorado College with 55 points (31g, 24a) in 41 games ... Ranked third in the nation and second in the WCHA in goals ... Tied for the NCAA and WCHA lead with 17 power play goals ... Set a career-high with eight game-winning goals, which ranked second in NCAA and WCHA Recipient of the Thayer Tutt Award as the team MVP, M.B. Hopper Award as the club's top scorer and the Van Diest Award, given annually to the school's top student-athlete in the senior class ... Selected to the All-America West First Team ... 2004-05: Ranked second among all NCAA Division I players with 63 points (34g, 29a) with Colorado College ... Topped all Division I players in goals and power play goals (18) ... Earned the Tigers Tony Frasca Award as team playoff MVP ... Named Outstanding Player of the WCHA Final Five Tournament ... Named to the All-America West First Team ... Named a WCHA First-Team All-Star ... One of three finalists for the Hobey Baker Memorial Trophy 2003-04: Finished third on Colorado College with 28 points (16g, 12a) in 30 games ... Led the Tigers with 16 goals and was tied for first on the team with seven power play goals ... 2002-03: Ranked fourth among WCHA freshmen and fourth on the team with 38 points (27g, 11a) ... Named to the WCHA All-Rookie Team ... Won the Bob Johnson Award as Colorado's top freshman.

INTERNATIONAL CAREER: Led the U.S. to a Gold Medal at the 2004 World Junior Championships, tallying three goals in six games ... Helped the U.S. to a fourth-place finish at the 2003 World Junior Championships ... Helped the U.S. Under-18 team capture its first-ever Gold Medal at the 2002 Under-18 World Championships.

PERSONAL: Teammates with Thrashers prospect Joey Crabb at Colorado College ... Born in Los Angeles, but grew up in Pasadena.

CAREER TRANSACTIONS: Selected by the Thrashers in the fifth round, 145th overall, of the 2003 NHL Entry Draft.

						F	REGU	LAR	SEAS	SON					PL/	AYOR	FS	
Year	Team	League	GP	G	Α	PTS	PIM	+/-	PP	SH	GW	S	ATOI	GP	G	Α	PTS	PIM
2000-01	USNTDP	U-17	60	36	26	62	66	-	-	-	-	-	-	-	-	-	-	
2001-02	USNTDP	U-18	50	29	19	4	36	-	-	-	-	-	-	-	-	-	-	-
2002-03	Colorado Coll.	WCHA	36	27	11	38	30	-	-	-	-	-	-	-	-	-	-	-
2003-04	Colorado Coll.	WCHA	30	16	12	28	40	-	-	-	-	-	-	-	-	-	-	-
2004-05	Colorado Coll.	WCHA	43	34	29	63	74	-	-	-	-	-	-	-	-	-	-	-
2005-06	Colorado Coll.	WCHA	41	31	24	55	66	-	-	-	-	-	-	-	-	-	-	-
2006-07	Chicago	AHL	77	55	42	97	96	-	-	-	-	-	-	15	7	5	12	24
2007-08	ATLANTA	NHL	13	1	2	3	14	-2	0	0	0	14	12:23	-	-	-	-	-
	Chicago	AHL	70	38	33	71	116	-	-	-	-	-	-	16	4	5	9	18
2008-09	ATLANTA	NHL	6	1	0	1	2	-3	0	0	0	11	13:53	-	-	-	-	-
	Chicago	AHL	52	17	22	39	84	-	-	-	-	-	-	-	-	-	-	-
NHL/Thra	shers Totals (2	seasons)	19	2	2	4	16	-5	0	0	0	25	12:51	-		-	-	

ANTHONY STEWART

HT: 6-2 WT: 235 BORN: Jan. 5, 1985

SHOOTS: Right LaSalle, Quebec

2008-09 SEASON: Appeared in 59 games with the Florida Panthers, earning seven points (2g, 5a) ... Collected his first point of the season with an assist on 11/2 at ATL ... Earned his only multiple-point game of the season (1g, 1a) on 11/6 at LA ... Skated in a season-high 12:33 of ice time on 12/6 vs. BOS ... Recorded points in back-to-back games (1g, 1a) on 2/10 and 2/12 ... Scored his second goal of the year on 2/12 at CAR.

PROFESSIONAL CAREER: Recorded 12 points (4g, 8a) in 105 career NHL games with Florida ... Appeared in 130 career American Hockey League games with San Antonio and Rochester, posting 66 points (29g, 37a) ... Added two goals in six AHL post-season games ... 2007-08: Earned one assist in 26 NHL games with Florida and posted 31 points (13g, 18a) in 54 AHL games with Rochester ... Ranked seventh on Rochester in points ... Recorded a season-high three points (2g, 1a) in his season debut with the Americans on 10/5 vs. Syracuse ... Earned his first NHL recall of the season on 10/15 and made his season debut with Florida the next night at MTL ... Appeared in five games during his first stint with Florida and returned to the Amerks on 10/29 ... Recalled by Florida on 11/6 ... Returned to the AHL on 11/9 ... Collected a season-high five-game point streak (3g, 6a) from 11/16-11/30, recording two points in four of those contests ... Earned his third NHL recall on 12/1 and appeared in seven games before being re-assigned on 12/23 ... Recalled by the Panthers for the fourth time on 12/27 ... Earned his only NHL point of the season with one assist on 12/28 vs. MTL ... Returned to Rochester on 12/29 ... Was recalled by the Panthers twice more during the regular season (1/3 and 2/5) ... 2006-07: Recorded one assist in 10 NHL games with the Panthers ... Appeared in 62 AHL games with Rochester, posting 27 points (13g, 14a) ... Began the season with the Amerks, earning his first points (1g, 1a) on 10/21 at Toronto ... Earned his first NHL recall of the season on 12/19 and made his season debut with the Panthers that night at TOR ... Re-assigned to the Amerks on 12/22 ... Recalled by Florida for one game on 1/4 ... Recalled by the Panthers for the third time on 1/15 ...

Earned his only NHL point of the year (1a) 1/20 at WSH and was re-assigned to Rochester that day ... Earned one more NHL recall on 1/26 and was returned on 2/5 ... Added two goals in six post-season games with the Amerks ... 2005-06: Earned three points (2g, 1a) in 10 games during his first NHL season with the Panthers ... Added five points (2g, 3a) in four AHL games with Rochester ... Earned his first-career NHL recall on 10/18 and made his NHL debut that night at NJ, recording one assist ... Scored his first career NHL goal in his second game on 10/20 at FLA ... Scored his second NHL goal on 11/9 vs. NYR ... Missed the majority of the season with a wrist injury ... 2004-05: Appeared in 10 AHL games with San Antonio following the completion of his junior career, posting three points (1g, 2a).

AMATEUR CAREER: Recorded 238 points (118g, 120a) in 248 career Ontario Hockey League games with Kingston from 2001-02 to 2004-05 ... 2004-05: Posted 67 points (32g, 35a) in 62 games with Kingston ... Led the team in points, tied for the team lead in goals and ranked third in assists ... 2003-04: Appeared in 53 games with Kingston, earning 58 points (35g, 23a) ... Finished second on the team in goals and ranked fourth in points ... Added seven points (3g, 4a) in five post-season contests ... Ranked second on the team in post-season points ... 2002-03: Registered a career-high 70 points (32g, 38a) in 68 games ... Led the Frontenacs in points and goals, and ranked third in assists ... 2001-02; Earned 43 points (19g. 24a) in 65 games during his rookie OHL campaign ... Ranked second on the team in points, tied for second in goals and ranked third in points.

PERSONAL: Was a fan of Mario Lemieux growing up in Quebec ... Spends his off-seasons in Florida ... Lists winning the World Junior Championships with Canada in 2005 as his favorite hockey memory.

CAREER TRANSACTIONS: Selected by Florida in the first round, 25th overall, of the 2003 NHL Entry Draft ... Signed by the Thrashers as a free agent on July 13, 2009.

						F	REGU	LAR	SEAS	SON					PL/	AYOF	FS	
Year	Team	League	GP	G	Α	PTS	PIM	+/-	PP	SH	GW	S	ATOI	GP	G	Α	PTS	PIM
2001-02	Kingston	OHL	65	19	24	43	12	-	-	-	-	-	-	1	0	0	0	0
2002-03	Kingston	OHL	68	32	38	70	47	-	-	-	-	-	-	-	-	-	-	-
2003-04	Kingston	OHL	53	35	23	58	76	-	-	-	-	-	-	5	3	4	7	7
2004-05	Kingston	OHL	62	32	35	67	70	-	-	-	-	-	-	-	-	-	-	-
	San Antonio	AHL	10	1	2	3	14	-	-	-	-	-	-	-	-	-	-	-
2005-06	Florida	NHL	10	2	1	3	2	2	1	0	0	16	7:13	-	-	-	-	-
	Rochester	AHL	4	2	3	5	0	-	-	-	-	-	-	-	-	-	-	-
2006-07	Florida	NHL	10	0	1	1	2	1	0	0	0	8	6:51	-	-	-	-	-
	Rochester	AHL	62	13	14	27	64	-	-	-	-	-	-	6	2	0	2	2
2007-08	Florida	NHL	26	0	1	1	0	-1	0	0	0	21	6:08	-		-	-	
	Rochester	AHL	54	13	18	31	61	-	-	-	-	-	-	-	-	-	-	-
2008-09	Florida	NHL	59	2	5	7	34	-6	0	0	0	56	7:38	-	-			-
NHL Tota	als (4 seasons)		105	4	8	12	38	-4	1	0	0	101	7:09		-	-	-	-

MIKE VERNACE DEFENSE HT: 6-2 BORN: May 26, 1986

SHOOTS: Left Toronto, Ontario

2008-09 SEASON: Appeared in 12 NHL games with the Colorado Avalanche and recorded 17 points (3g, 14a) in 65 American Hockey League games with the Lake Erie Monsters ... Began the season in Lake Erie and earned his first point of the season (1a) in his second game on 10/12 vs. Toronto ... Posted his first multiple-point game (1g, 1a) on 11/9 vs. Hamilton ... Collected a season-high two assists on 2/7 at Grand Rapids ... Tied his season-high with two points (1g, 1a) on 2/21 at Grand Rapids ... Earned his first career NHL recall on 3/16 ... Made his NHL debut with the Avalanche on 3/17 at MIN ... Finished the season with Colorado, appearing in 12 games and averaging 19:39 of ice time.

PROFESSIONAL CAREER: Appeared in 12 games with the Colorado Avalanche ... Earned 58 points (7g, 51a) in 174 career AHL games with Albany and Lake Erie ... Tallied 14 points (3g, 11a) in 24 games with the Arizona Sundogs of the Central Hockey League ... 2007-08: Registered 29 points (3g, 26a) in 79 games with the Lake Erie Monsters during his first full AHL campaign ... Made his debut with the Monsters on 10/6 vs. Grand Rapids. recording two assists in that game ... Earned one assist in his second game with the team on 12/12 vs. Toronto ... Recorded a three-game assist streak (3a) from 11/23-11/30 ... Tallied a season-high two assists on 12/8 vs. Rockford ... Tied his season-high with two assists on 1/1 at Manitoba ... Posted points in back-to-back games (1g, 1a) from 1/9-1/11 ... Registered a two-game assist streak (2a) from 1/26-1/31 ... Earned points in a season-high tying three straight games from 2/8-2/14, tallying four points (1g, 3a) in those games ... Tied a season-high with two assists on 2/9 vs. Grand Rapids ... Matched his season-high with assists in three straight games (3a) from 3/18-3/21 ... 2006-07: Made his professional debut, appearing in 24 games with the Arizona Sundogs of the CHL, posting 14 points (3g, 11a) ... Also tallied 12 points (1g, 11a) in 30 AHL games with the Albany River Rats ... Made his AHL debut with Albany on 12/29 vs. Hershey ... Posted his first AHL points with two assists on 12/31 at Bridgeport ... Collected points in a career-high five straight games from 12/31-1/12, recording six points (1g, 5a) during those contests.

AMATEUR CAREER: Recorded 124 points (23g, 101a) in 138 career Ontario Hockey League games with the Brampton Battalion from 2003-04 to 2005-06 ... 2005-06: Set career highs with 72 points and 62 assists in 68 games with Brampton ... Scored 10 goals ... Led team defensemen and tied for second overall on the team in points ... Made his season debut with the Battalion on 9/23 vs. Barrie ... Recorded a season-high five points (1g, 4a) on 12/11 vs. Sarnia ... Registered a season-high eight-game point streak from 3/4-3/19, earning 16 points (2g, 14a) in those contests ... Added six points (1g, 5a) in 11 OHL post-season games ... Earned two assists in his second playoff game on 3/26 vs. Belleville ... Scored his first postseason goal on 3/29 ... 2004-05: Earned 50 points (12g, 38a) in 68 games with Brampton ... Led team defensemen and ranked fifth overall in points ... Ranked fourth on the team in assists ... His 12 goals marked an OHL career best ... Scored a season-high two goals on 10/8 at Sault St. Marie ... Tied his season-best with two goals on 10/17 vs. Barrie ... Earned a season-high six-game point streak (1g, 7a) from 2/3-2/17 ... Added four points (2g, 2a) in six post-season contests ... 2003-04: Appeared in his first two career OHL games with Brampton, recording two points (1g, 1a) ... Earned his first point (1a) in his OHL debut on 2/29 vs. Kingston ... Scored his first OHL goal in his next game on 3/14 vs. Belleville ... Recorded five points (2g, 3a) in 11 post-season contests with the Battalion ... Made his OHL playoff debut on 3/21 vs. Ottawa and earned one assist in that game ... Scored his first career OHL playoff goal on 3/28 vs. Ottawa.

PERSONAL: Resides in Toronto in the off-season ... In his spare time, enjoys reading, watching sports and playing golf and tennis ... Lists his favorite hockey memory as playing in his first NHL game.

CAREER TRANSACTIONS: Selected by San Jose in the sixth round, 201st overall, of the 2004 NHL Entry Draft ... Acquired by Colorado from San Jose for a sixth-round selection (Patrick Zackrisson) in the 2007 NHL Entry Draft on June 1, 2006 ... Signed by the Thrashers as a free agent on July 30, 2009.

						F	REGU	LAR	SEAS	SON					PL/	YOF	FS	
Year	Team	League	GP	G	Α	PTS	PIM	+/-	PP	SH	GW	S	ATOI	GP	G	ΑI	PTS	PIM
2003-04	Bramalea	OPJHL	33	3	12	15	16	-	-	-	-	-	-	-	-	-	-	
	Brampton	OHL	2	1	1	2	0	-	-	-	-	-	-	11	2	3	5	8
2004-05	Brampton	OHL	68	12	38	50	42	-	-	-	-	-	-	6	2	2	4	0
2005-06	Brampton	OHL	68	10	62	72	54	-	-	-	-	-	-	11	1	5	6	6
2006-07	Albany	AHL	30	1	11	12	35	-	-	-	-	-	-	-	-	-	-	-
	Arizona	CHL	24	3	11	14	20	-	-	-	-	-	-	-	-	-	-	-
2007-08	Lake Erie	AHL	79	3	26	29	59	-	-	-	-	-	-	-	-	-	-	-
2008-09	Colorado	NHL	12	0	0	0	8	-5	0	0	0	9	19:39	-		-		-
	Lake Erie	AHL	65	3	14	17	52	-	-	-	-	-	-	-	-	-	-	-
NHL Tota	ıls (1 season)		12	0	0	0	8	-5	0	0	0	9	19:39	-	-		-	



NOAH WELCH

DEFENSE HT: 6-4 WT: 220 BORN: Aug. 26, 1982

SHOOTS: Left Brighton, Massachusetts

2008-09 SEASON: Appeared in 40 NHL games with Florida and Tampa Bay, recording two points (1g, 1a) ... Also tallied three assists in seven American Hockey League games with the Rochester Americans ... Began the season in Florida, earning two points (1g, 1a) in 23 contests ... Appeared in 14 games during his first stint with the Panthers from 10/11-12/4 ... Scored his first goal of the season on 11/2 at ATL ... Assigned to Rochester on 12/4 ... Recalled by the Panthers on 12/18 ... Acquired by the Tampa Bay Lightning on 3/4 ... Made his Lightning debut on 3/6 vs. STL ... Appeared in 17 games with Tampa Bay.

PROFESSIONAL CAREER: Appeared in 73 career NHL games with Pittsburgh, Florida and Tampa Bay, recording nine points (4g, 5a) ... Tallied 59 points (16g, 43a) in 122 career AHL games with Wilkes-Barre/Scranton and Rochester ... 2007-08: Appeared in four games with the Florida Panthers before injuring his shoulder ... Missed the remainder of the regular-season with a shoulder injury ... 2006-07: Split the season among four teams: Pittsburgh (NHL), Florida (NHL), Wilkes-Barre/Scranton (AHL) and Rochester (AHL) ... Began the season in Wilkes-Barre/Scranton where he tallied 21 points (5g, 16a) in 27 games ... Recalled by Pittsburgh on 10/23 and made his season debut with the Penguins the next night on 10/24 vs. NJ ... Earned his first assist of the season on 10/28 at PHI and scored a goal in his next game on 11/1 at LA ... Returned to Wilkes-Barre/Scranton on 12/4 ... Recalled by Pittsburgh for the second time on 1/11 ... Appeared in four games before returning to the AHL on 1/21 ... Acquired by the Florida Panthers on 2/27 ... Made his season debut with Florida's AHL affiliate, the Rochester Americans, on 3/23 at Houston ... Recalled by the Panthers on 4/6 and made his debut with the team that night at TB, scoring one goal ... Returned to Rochester for the Calder Cup Playoffs. recording two assists in six games vs. the Hamilton Bulldogs ... 2005-06: Made his professional debut, earning four points (1g, 3a) in five NHL games with Pittsburgh ... Added 29 points (9g, 20a) in 77 AHL games with Wilkes-Barre/Scranton ... Appeared in his first pro game with Wilkes-Barre/Scranton on 10/5 vs. Bridgeport ... Earned his first-career NHL recall on 3/24 and made his NHL debut that night vs. NYI, recording one assist ... Scored his first career NHL goal and earned his first multiple-point game (1g, 1a) on 3/26 vs. MTL ... Collected points (1g, 3a) in his first three NHL games ... Returned to Wilkes-Barre/Scranton for the playoffs and appeared in 11 post-season games, scoring one goal.

AMATEUR CAREER: Registered 76 points (23g, 53a) in 129 games with Harvard University (ECAC) from 2001-02 to 2004-05 ... 2004-05: Appeared in 34 games with the Crimson, posting 18 points (6g, 12a) ... Named to the NCAA First All-American Team and the ECAC First All-Star Team ... Ranked second among Crimson defensemen in points, goals and assists ... 2003-04: As a junior, recorded 19 points (6g, 13a) in 34 games ... Led all Harvard defensemen in points, goals and assists ... 2002-03: Set career highs in points (28) and assists (22) in 34 games ... Scored six goals ... Led all team defensemen in points, goals and assists ... 2001-02: Recorded 11 points (5g, 6a) in 27 games as a freshman ... Ranked second among team defensemen in points, goals and assists...

PERSONAL: Resides in Boston during the off-season ... Lists his most memorable hockey moment as assisting on John LeClair's 400th NHL goal ... His cousin, Mike Welch, pitched for the Philadelphia Phillies during the 1998 season ... Lists Ray Bourgue as his favorite player growing up.

CAREER TRANSACTIONS: Selected by Pittsburgh in the second round, 54th overall, of the 2001 NHL Entry Draft ... Acquired by Florida from Pittsburgh for Gary Roberts on Feb. 27, 2007 ... Acquired by Tampa Bay from Florida with a third-round selection (later traded to Detroit – Detroit selected Andrej Nestrasil) in the 2009 NHL Entry Draft for Steve Eminger on March 4, 2009 ... Signed by the Thrashers as a free agent on July 13, 2009.

						F	REGU	LAR	SEAS	SON					PL/	AYOF	FS	
Year	Team	League	GP	G	Α	PTS	PIM	+/-	PP	SH	GW	S	ATOI	GP	G	Α	PTS	PIM
2001-02	Harvard	ECAC	27	5	6	11	56	-	-	-	-	-	-	-	-	-	-	
2002-03	Harvard	ECAC	34	6	22	28	70	-	-	-	-	-	-	-	-	-	-	-
2003-04	Harvard	ECAC	34	6	13	19	58	-	-	-	-	-	-	-	-	-	-	-
2004-05	Harvard	ECAC	34	6	12	18	86	-	-	-	-	-	-	-	-	-	-	-
2005-06	Pittsburgh	NHL	5	1	3	4	2	0	0	0	0	5	17:24	-		-	-	-
	Wikes-Barre	AHL	77	9	20	29	99	-	-	-	-	-	-	11	1	0	1	18
2006-07	Pittsburgh	NHL	22	1	1	2	22	1	0	0	0	14	13:34	-		-	-	-
	Florida	NHL	2	1	0	1	2	3	0	0	0	4	18:08	-			-	-
	Wilkes-Barre	AHL	27	5	16	21	24	-	-	-	-	-	-	-	-	-	-	-
	Rochester	AHL	11	2	4	6	21	-	-	-	-	-	-	6	0	2	2	12
2007-08	Florida	NHL	4	0	0	0	7	1	0	0	0	0	8:04	-		-	-	-
2008-09	Florida	NHL	23	1	1	2	11	-5	0	0	0	11	16:45	-	-	-	-	-
	Tampa Bay	NHL	17	0	0	0	14	-4	0	0	0	22	10:56	-			-	-
	Rochester	AHL	7	0	3	3	10	-	-	-	-	-	-	-	-	-	-	-
NHL Tota	ls (4 seasons)		73	4	5	9	58	-4	0	0	0	45	12:12	-			-	-

JIMMY BUBNICK

2009 NHL ENTRY DRAFT 6th Round, 155th Overall

GENTER

HT: 6-2 WT: 195 SHOOTS: Right BORN: Jan. 19. 1991 Esterhazy, Saskatchewan



2008-09 SEASON: Ranked fifth on the Kamloops Blazers (WHL) with 57 points (25g, 32a) in 72 games ... Ranked fourth on the team in goals ... Tallied his first points of the season with a season-high two goals on 9/20 at Chilliwack ... Set a season-high with three points (2g, 1a) on 9/27 at Kelowna ... Recorded a career-high 10-game point streak, tallying fopints (5g, 11a) during that stretch ... Posted a season-high three assists on 1/10 at Chilliwack ... Tied a season-high with three points (1g, 2a) on 1/17 at Portland ... Earned seven points (3g, 4a) over a five-game stretch from 2/27-3/8 ... Added one assist in four post-season games with the Blazers.

AMATEUR CAREER: Tallied 85 points (34g, 51a) in 138 career WHL games with the Kamloops Blazers ... Recorded one assist in eight post-season games ... 2007-08: Appeared in 64 games with Kamloops during his first-full WHL season, posting 27 points (9g, 18a) ... Scored his first career WHL goal and added an assist for his first WHL multiple-point game on 10/26 vs. Kelowna ... Tallied a season-high four points (1g, 4a) on 12/14 at Prince George ... Appeared in his first four post-season games with Kamloops ... 2006-07: Made his WHL debut, recording one assist in two games with Kamloops ... Appeared in his first WHL game on 12/29 vs. Moose Jaw and recorded an assist in that contest ... Posted 70 points (33g, 37a) in 41 games with the Saskatoon Contacts of the Saskatchewan Midget AAA Hockey League.

CAREER STATISTICS

				REGU	LAR S	EASO	N		PI	LAYO	FFS	
Year	Team	League	GP	G	Α	PTS	PIM	GP	G	Α	PTS	PIM
2006-07	Saskatoon	SMHL	41	33	37	70	32	-	-	-	-	-
	Kamloops	WHL	2	0	1	1	0	-	-	-	-	-
2007-08	Kamloops	WHL	64	9	18	27	24	4	0	0	0	4
2008-09	Kamloops	WHL	72	25	32	57	41	4	0	1	1	6

BEN CHIAROT

2009 NHL ENTRY DRAFT 4th ROUND, 120th OVERALL

DEFENSE

HT: 6-2 WT: 210 SHOOTS: Left BORN: May 9, 1991 Hamilton, Ontario



2008-09 SEASON: Appeared in 67 games with the Guelph Storm (OHL), earning 12 points (2g, 10a), a plus-11 rating and 111 penalty minutes ... Led the team in penalty minutes and ranked second in plus/minute rating ... Made his season debut with the Storm on 9/19 vs. Sault St. Marie ... Scored his first goal of the year on 10/10 vs. Niagara ... Called for a season-high seven penalty minutes on 10/23 at Windsor ... Earned a season-high plus-3 rating on 12/12 vs. Plymouth ... Recorded two assists over a three-game span from 12/12-12/14 ... Registered assists in back-to-back games on 12/30 and 1/2 ... Tied a season-high with seven penalty minutes on 2/16 vs. London ... Added three assists in four post-season games with Guelph ... Made his OHL post-season debut on 3/21 at Saginaw ... Recorded assists in each of his first three playoff games (3a) from 3/21-3/24.

AMATEUR CAREER: Earned 12 points (2g, 10a) and 125 penalty minutes in 98 career games with the Guelph Storm (OHL) ... 2007-08: Made his OHL debut, appeared in 31 games with the Storm ... Appeared in his first career OHL game on 9/21 vs. Sault St. Marie ... 2006-07: Recorded 63 points (21g, 42a) and 166 penalty minutes in 60 games with the Mississauga Reps of the Greater Toronto Hockey League (GTHL).

				REGU	LAR S	EASO	N		PI	LAYO	FFS	
Year	Team	League	GP	G	Α	PTS	PIM	GP	G	Α	PTS	PIM
2006-07	Mississauga	GTHL	60	21	42	63	166	-	-	-	-	-
2007-08	Guelph	OHL	31	0	0	0	14	-	-	-	-	-
2008-09	Guelph	OHL	67	2	10	12	111	4	0	3	3	8

CARL KLINGBERG

2009 NHL ENTRY DRAFT 2nd ROUND, 34th OVERALL

LEFT WING

HT: 6-3 WT: 205 SHOOTS: Right

BORN: Jan. 28, 1991 Goteborg, Sweden



2008-09 SEASON: Appeared in 35 games for Frolunda Jr. in Sweden, recording 26 points (13g, 13a) ... Appeared in two post-season games with the Junior team ... Added three points (2g, 1a) in 10 games with Frolunda's Swedish Elite League team ... Earned five points (4g, 1a) in three games with Frolunda's Under-18 team and tallied four points (2g, 2a) in five post-season games ... Saw action in eight games for Boras HC in Sweden's Second Division, recording six points (4g, 2a) ... Played for Sweden at the 2009 Under-18 World Championships, posting four points (2g, 2a) in six games.

EUROPEAN CAREER: Has spent the last three seasons with the Frolunda (Sweden) organization, mostly splitting time between their Under-18 team and their Junior division team ... 2007-08: Recorded 43 points (19g, 24a) in 31 games with the Frolunda Under-18 team ... Added three points (2g, 1a) in five post-season contests ... 2006-07: Made his Frolunda organization debut, splitting time between the U-18 team and the junior team ... Recorded four points (3g, 1a) in seven U-18 games and was held scoreless in two junior contests.

CAREER STATISTICS

				REGU	LAR S	EASO	N		PI	_AYO	FFS	
Year	Team	League	GP	G	Α	PTS	PIM	GP	G	Α	PTS	PIM
2006-07	Frolunda	Swe-U18	7	3	1	4	0	-	-	-	-	-
	Frolunda	Swe-Jr.	2	0	0	0	0	-	-	-	-	-
2007-08	Frolunda	Swe-U18	31	19	24	43	22	5	2	1	3	8
2008-09	Frolunda	Swe-U18	3	4	1	5	0	5	2	2	4	2
	Frolunda	Swe-Jr.	35	13	13	26	34	2	0	0	0	4
	Boras HC	Sweden-2	8	4	2	6	2	-	-	-	-	-
	Frolunda	Sweden	10	2	1	3	0		-	-	-	-

LEVKO KOPER

2009 NHL ENTRY DRAFT 7th ROUND, 185th OVERALL

LEFT WING

HT: 6-0 WT: 180 SHOOTS: Left

BORN: Oct. 5, 1990 Edmonton, Alberta



2008-09 SEASON: Earned 59 points (23g, 36a) and a plus-31 rating in 71 games with the Spokane Chiefs of the Western Hockey League ... Tied for the team lead in assists, tied for second in power play goals (eight) and ranked fourth in goals and points ... Began the season with a career-high 11-game point streak from 9/18-10/17, recording 13 points (5g, 8a) during that span ... Scored a career-high three goals on 11/1 vs. Kootenay ... Earned a season-high three assists on 1/31 vs. Kootenay ... Recorded a season-high four points (1g, 3a) on 2/14 vs. Edmonton ... Added 10 points (3g, 7a) in 12 WHL post-season contests ... Ranked second on the team in post-season assists and was third in points ... Tied for the team lead with two power play goals ... Recorded a playoff-high four points (2g, 2a) on 3/24 at Seattle.

AMATEUR CAREER: Tallied 90 points (38g, 52a) in 190 career WHL games with the Spokane Chiefs ... Added 19 points (7g, 12a) in 38 WHL post-season games, including winning the 2008 Memorial Cup Championship ... 2007-08: Recorded 26 points (12g, 14a) in 69 games during his second season in Spokane ... Added nine points (4g, 5a) in 21 post-season contests, while helping the Chiefs capture the 2009 Memorial Cup Championship ... 2006-07: Recorded five points (3g, 2a) in 50 games for Spokane during his rookie WHL campaign ... Made his WHL debut on 9/23 at Kootenay ... Recorded his first career point (1a) on 11/18 vs. Kamloops ... Scored his first goal on 2/24 vs. Portland.

				REGU	LAR S	EASO	N		P	LAYO	FFS	
Year	Team	League	GP	G	Α	PTS	PIM	GP	G	Α	PTS	PIM
2006-07	Spokane	WHL	50	3	2	5	14	5	0	0	0	0
2007-08	Spokane	WHL	69	12	14	26	45	21	4	5	9	14
2008-09	Spokane	WHL	71	23	36	59	57	12	3	7	10	6

JEREMY MORIN

2009 NHL ENTRY DRAFT 2nd ROUND, 45th OVERALL

LEFT WING

HT: 6-1 WT: 190 SHOOTS: Right

BORN: April 16, 1991 Auburn, New York



2008-09 SEASON: Appeared in 55 games with the U.S. Under-18 team, recording 59 points (33g, 26a) ... Led the team in points, goals, power play goals (13) and tied for the team lead in game-winning goals (five) ... Ranked sixth on the team in assists ... Appeared in 14 games against International Competition, posting 14 points (8g, 6a) ... Earmed 10 points (6g, 4a) in seven games with the U.S. at the Under-18 World Championships, helping to lead the team to the Gold Medal ... Led the team in tournament goals and tied for second on the team in points ... Recorded 27 points (12g, 15a) in 14 games against NAHL competition.

AMATEUR CAREER: Tallied 139 points (81g, 58a) in 120 career games with the United States National Team Development Program from 2007-08 to 2008-09 ... 2007-08: Split time between the U.S. Under-17 team and the Under-18 program ... Totaled 80 points (48g, 32a) in 65 games, including 12 points (11g, 1a) in seven games with the U-17 team and 34 points (20g, 14a) in 28 games for the U-18 program ... 2006-07: Earned 54 points (26g, 28a) in 45 games with the Syracuse Stars of the Eastern Junior Hockey League ... Named the EJHL Rookle of the Year.

CAREER STATISTICS

				REGU	LAR S	EASO	N		PI	LAYO	FFS	
Year	Team	League	GP	G	Α	PTS	PIM	GP	G	Α	PTS	PIM
2007-08	USNTDP	NAHL	30	17	17	34	26	-	-	-	-	-
	USNTDP	U-17	7	11	1	12	4	-	-	-	-	-
	USNTDP	U-18	28	20	14	34	36	-	-	-	-	-
2008-09	USNTDP	NAHL	14	12	15	27	28	-	-	-	-	-
	USNTDP	U-18	41	21	11	32	79	-	-	-	-	-

ED PASQUALE

2009 NHL ENTRY DRAFT 4th ROUND, 117th OVERALL

GOALTENDER

HT: 6-2 WT: 220 CATCHES: Left

BORN: Nov. 20, 1990 Toronto, Ontario



2008-09 SEASON: Appeared in 61 games with the Saginaw Spirit of the Ontario Hockey League, posting a 32-21-6 record with a 3.02 GAA and a .911 save percentage ... Appeared in the 2009 CHL Top Prospects Game and the 2009 OHL All-Star Classic ... Named to the OHL's Third All-Star Team ... Ranked sixth in the OHL in wins and was ninth in save percentage ... Appeared in eight post-season games, posting a 4-4 record with a 3.85 GAA and a .895 save percentage.

AMATEUR CAREER: Posted a 48-31-8 record with one shutout, a 3.08 GAA and a .908 save percentage in 91 career OHL games with Belleville and Saginaw. ... 2007-08: Split the season between Belleville and Saginaw, earning a 12-9-2 record with one shutout, a 3.25 GAA and a .894 save percentage in 23 total games ... Began the season in Belleville, posting a 4-4-2 record with one shutout, a 2.90 GAA and a .900 save percentage in 10 games ... Appeared in 13 games following a mid-season trade to Saginaw, registering an 8-5-0 record with a 3.54 GAA and a .890 save percentage ... Saw action in two post-season games with the Spirit ... 2006-07: Made his OHL debut with Belleville, posting a 4-1-0 record with a 3.10 GAA and a .917 save percentage.

				-	REG	ULAF	SEAS	ON					PL	AYOFF	S		
Year	Team	League	GP	W	L	OT	MINS	GA	SO	GAA	GP	W	L	MINS	GA	SO	GAA
2006-07	Wellington	OPJHL	18	13	3	2	1091	35	1	1.92	-	-	-	-	-	-	-
	Belleville	OHL	7	4	1	0	367	19	0	3.11	-	-	-	-	-	-	-
2007-08	Belleville	OHL	10	4	4	2	558	27	1	2.90	-	-	-	-	-	-	-
	Saginaw	OHL	13	8	5	0	661	39	0	3.54	2	0	1	97	5	0	3.09
2008-09	Saginaw	OHL	61	32	21	6	3536	178	0	3.02	8	4	4	-	34	0	3.85

JORDAN SAMUELS-THOMAS

2009 NHL ENTRY DRAFT 7th ROUND, 203rd OVERALL

I FFT WING

HT: 6-3 WT: 200

SHOOTS: Left

BORN: May 28, 1990

Hartford. Connecticut



2008-09 SEASON: Appeared in 59 games for the Waterloo Black Hawks of the United States Hockey League, earning 54 points (32g, 22a) ... Led his team in goals and ranked second in points ... Tied for third on the team in game-winning goals (four) and power play goals (seven) ... Tied for third overall in the USHL in goals and 19th in points ... Earned points in four straight games from 10/29-11/7, recording five points (2g, 3a) during that span ... Registered a season-high seven game point streak from 11/12-11/28, posting 11 points (5g, 6a) in those contests ... Tallied a season-high three points (1g, 2a) on 11/14 at Des Moines ... Posted his first hat trick of the season on 1/2 vs. Tri-City ... Tied a season-high with three points (2g, 1a) on 2/26 at Des Moines ... Matched his season-high seven-game point streak (7g, 2a) from 3/21-4/4 ... Added three points (2g, 1a) in three USHL post-season games.

AMATEUR CAREER: Tallied 65 points (40g, 25a) in 115 career USHL games with Waterloo from 2007-08 to 2008-09 ... 2007-08: Earned 11 points (8g, 3a) in 56 games during his rookie USHL campaign ... Made his USHL debut on 10/12 at Trichy, scoring one goal in that game ... Earned points in back-to-back games (1g, 1a) on 12/14 and 12/15 ... Recorded three points (2g, 1a) over a four-game span from 2/23-3/1 ... Tallied two assists in 11 post-season games with the Black Hawks ... Made his USHL playoff debut on 4/11 vs. Cedar Rapids, earning one assist

CAREER STATISTICS

				REGU	LAR S	EASO	N		PI	AYO	FFS	
Year	Team	League	GP	G	Α	PTS	PIM	GP	G	Α	PTS	PIM
2007-08	Waterloo	USHL	56	8	3	11	65	11	0	2	2	10
2008-09	Waterloo	USHL	59	32	22	54	59	3	2	1	3	2

CODY SOL

2009 NHL ENTRY DRAFT 5th ROUND, 125th OVERALL

DEFENSE

HT: 6-4 WT: 215

SHOOTS: Left

BORN: Feb. 11. 1991

Woodstock, Ontario



2008-09 SEASON: Recorded seven points (1g, 6a) and 128 penalty minutes in 66 games with the Saginaw Spirit of the Ontario Hockey League ... Earned one assist in the season-opening game on 9/17 vs. London ... Was a plus-5 during the month of November, his best rating for any single month ... Called for a season-high nine penalty minutes on 2/11 vs. Plymouth ... Scored his lone goal of the season on 2/20 vs. Erie ... Matched his season-high with nine penalty minutes on 3/1 at Windsor ... Added two assists in eight OHL playoff games ... Earned his first career post-season assist on 3/26 at Guelph.

AMATEUR CAREER: Tallied seven points (1g, 6a) and 132 penalty minutes in 78 career OHL games with the Saginaw Spirit ... 2007-08: Appeared in 12 games with Saginaw for his first OHL action ... Made his OHL debut on 9/19 vs. Sault St. Marie ... Made his only post-season appearance on 3/27 vs. Sault St. Marie.

				REGUI	LAR S	EASO	N		PI	AYO	FFS	
Year	Team	League	GP	G	Α	PTS	PIM	GP	G	Α	PTS	PIM
2007-08	St. Mary's	OJHL-B	20	2	2	4	30	-	-	-	-	-
	Saginaw	OHL	12	0	0	0	4	1	0	0	0	0
2008-09	Saginaw	OHL	66	1	6	7	128	8	0	2	2	14

2009-10 ATLANTA THRASHERS MINOR-LEAGUE AFFILIATES

CHICAGO WOLVES (AHL)

CHICAGO WOLVES

AMERICAN HOCKEY LEAGUE 2301 RAVINE WAY GLENVIEW, IL 60025 847- 724-GOAL CHICAGOWOLVES.COM ALLSTATE ARENA



Feb. 17 Feb. 19 Feb. 20 Feb. 21 Feb. 26 Feb. 27 Feb. 28 Mar. 3 Mar. 5 Mar. 6 Mar. 7 Mar. 12 Mar. 13 Mar 16 Mar. 20 Mar. 21 Mar. 24 Mar. 26 Mar. 27 Mar. 28 Mar. 31 Apr. 2 Apr. 3 Apr. 7 Apr. 9 Apr. 14

WOLVES STAFF DIRECTORY

WOLVES STAFF DIRECTORT	
Chairman of the Board/Governor	
Vice Chairman	
Director	Seth Gold
President	
Executive Vice President of Business Operations	Mike Berndt
Senior Executive Vice President	
General Manager	
Assistant General Manager	
Senior Advisor/Director of Hockey Operations	
Head Coach	
Assistant Coach	Jason Christie
Head Athletic Trainer	Kevin Kacer, A.T.C.
Head Equipment Manager	
Skating and Skills Coach	Kenny McCudden
Hockey Operations	
Hockey Operations Assistant	
Director of Media Relations	
Media Relations Coordinator	Justin Skelnik

WOLVES 2009-10 SCHEDULE

WOLVES	2009-10 SCHEDULE	
Oct. 3	Milwaukee Admirals	D
Oct. 9	at Manitoba Moose	D
Oct. 10	at Manitoba Moose	D
Oct. 14	Rockford Ice Hogs	D
Oct. 16	at Rockford Ice Hogs	D
Oct. 17	Hamilton Bulldogs	D
Oct. 23	Manitoba Bulldogs	D
Oct. 24	Abbotsford Heat	J
Oct. 28	Rockford Ice Hogs	J
Oct. 31	at Texas Stars	J
Nov. 1	Rockford Ice Hogs	J
Nov. 4	at Milwaukee Admirals	J
Nov. 6	at Grand Rapids Griffins	J
Nov. 13	at San Antonio Rampage	J
Nov. 14	at Texas Stars	J
Nov. 15	at Houston Aeros	J
Nov. 20	at Rockford Ice Hogs	J
Nov. 21	Peoria Rivermen	J
Nov. 22	Texas Stars	J
Nov. 25	Grand Rapids Griffins	J
Nov. 27	Abbotsford Heat	J
Nov. 28	Manitoba Moose	F
Dec. 2	at Rockford Ice Hogs	F
Dec. 4	Lake Erie Monsters	F
Dec. 5	Texas Stars	F
Dec. 11	at Toronto Marlies	F
Dec. 12	at Lake Erie Monsters	F

Dec. 13 Dec. 18 Dec. 19 Dec. 26 Dec. 27 Dec. 30 Dec. 31 Jan. 2 Jan. 6 Jan. 10 Jan. 13 Jan. 14 Jan. 15 Jan. 22 Jan. 23 Jan. 22 Jan. 23 Jan. 24 Jan. 27 Jan. 27 Jan. 30 Feb. 4 Feb. 5 Feb. 9 Feb. 12	at Lake Erie Monsters at Rockford Ice Hogs Milwaukee Admirals at Grand Rapids Griffins Rockford Ice Hogs Houston Aeros at Peoria Rivermen Peoria Rivermen at Hamilton Bulldogs Peoria Rivermen Toronto Marlies Milwaukee Admirals at San Antonio Rampage at San Antonio Rampage Peoria Rivermen at Milwaukee Admirals at Peoria Rivermen Grand Rapids Griffins Houston Aeros at Grand Rapids Griffins Hamilton Bulldogs at Abbotsford Heat at Abbotsford Heat Peoria Rivermen at Texas Stars
Feb. 13 Feb. 14	at Texas Stars at Texas Stars at Houston Aeros

San Antonio Rampage
at Peoria Rivermen
Houston Aeros
San Antonio Rampage
at Peoria Rivermen
at Milwaukee Admirals
Rockford Ice Hogs
at Toronto Marlies
at Hamilton Bulldogs
Milwaukee Admirals
Lake Erie Monsters
Toronto Marlies
Houston Aeros
at Milwaukee Admirals
San Antonio Rampage
San Antonio Rampage
at Peoria Rivermen
Texas Stars
at Rockford Ice Hogs
Texas Stars
at Houston Aeros
at Houston Aeros
at San Antonio Rampage
Milwaukee Admirals
at Milwaukee Admirals
Grand Rapids Griffins

WOLVES 2008-09 REGULAR SEASON STATISTICS

IND	IVIDUAL STATISTICS											
POS	. PLAYER	GP	G	Α	PTS	+/-	PIM	PP	SH	GW	SHOTS	SPCT
RW	Joe Motzko	73	29	27	56	-13	82	12	0	4	198	14.6
RW	Jeff Hamilton	50	16	37	53	-6	18	9	0	2	168	9.5
RW	Spencer Machacek	77	23	25	48	10	23	13	0	2	201	11.4
D	Clay Wilson	37	6	19	25	-3	10	2	0	2	81	7.4
	(TOTALS)	70	14	31	45	-5	16	7	0	3	174	8.0
LW	Brett Sterling	52	17	22	39	-4	84	6	0	3	153	11.1
D	Brett Skinner	37	3	20	23	-13	4	2	0	0	56	5.4
	(TOTALS)	61	4	31	35	-18	14	3	0	0	91	4.4
С	Steve Martins	55	13	20	33	-1	58	4	2	0	74	17.6
С	Riley Holzapfel	73	13	19	32	8	38	2	0	3	114	11.4
С	Matt Anderson	66	13	18	31	20	32	0	2	2	125	10.4
LW	Jordan LaVallee	64	18	12	30	-14	94	1	3	2	157	11.5
RW	Joey Crabb	42	15	14	29	13	62	6	3	2	115	13.0
D	Jamie Rivers	69	4	24	28	1	72	3	0	1	92	4.3
D	Anssi Salmela	2	0	0	0	-2	0	0	0	0	5	0.0
	(TOTALS)	40	8	16	24	-8	41	3	0	1	101	7.9
F	Josh Soares	3	0	0	0	-2	2	0	0	0	2	0.0
_	(TOTALS)	45	9	13	22	-4	32	4	0	2	71	12.7
D	Grant Lewis	54	0	22	22	17	72	0	0	0	71	0.0
C	Grant Stevenson	59	10	11	21	-6	31	2	0	2	100	10.0
LW	Colin Stuart	42	9	6	15	-9	38	2	1	1	99	9.1
D	Arturs Kulda	57	1	14	15	7	59	0	0	0	59	1.7
RW	Junior Lessard	41	6	5	11	1	10	1	0	0	97	6.2 7.7
D	Chad Denny	40	4	6	10 5	-2	24 29	2	0	0	52 47	7.7 6.4
LW	Mike Hamilton (TOTALS)	30 47	3 4	2 6	5 10	-8 -14	29 35	1	0	1	47 68	5.4 5.9
D	Alex Brooks	50	0	10	10	8	58	0	0	0	45	0.0
D	Brian Sipotz	66	2	5	7	-7	36	1	0	0	60	3.3
D	Jon Insana	19	0	4	4	4	16	0	0	0	19	0.0
	(TOTALS)	30	1	6	7	3	22	0	0	0	22	4.5
D	Tyson Marsh	29	1	5	6	8	29	0	0	1	16	6.3
D	Scott Lehman	50	2	3	5	-4	86	0	1	1	36	5.6
С	Justin Taylor	14	2	2	4	-1	7	0	0	0	15	13.3
RW	Mike Hoffman	61	2	2	4	-3	89	0	0	0	43	4.7
D	Boris Valabik	11	1	2	3	8	21	0	0	0	9	11.1
С	Rylan Kaip	42	1	2	3	-2	17	0	0	1	38	2.6
LW	Andrew Kozek	5	2	0	2	2	2	0	0	0	14	14.3
LW	Tomas Pospisil	31	1	1	2	-4	14	0	0	0	27	3.7
D	Zach Bogosian	5	1	0	1	-5	0	1	0	0	17	5.9
F	Jordan Fox	1	0	0	0	0	0	0	0	0	1	0.0
_	(TOTALS)	6	0	1	1	-1	0	0	0	0	4	0.0
D	James Sanford	7	0	1	1	-4	6	0	0	0	8	0.0
RW	Matt Siddall	20	0	1	1	-2	19	0	0	0	21	0.0
G	Ondrej Pavelec	40	0	1	1	0	4	0	0	0	0	0.0
D	Scott Marchesi	2	0	0	0	0	0	0	0	0	2	0.0
RW	Danick Paquette	4	0	0	0	2	12	0	0	0	4	0.0
G G	Brent Krahn	13	0	0	0	0	2	0	0	0	0	0.0
G	Dan Turple Robert Gherson	14 17	0	0	0	0	0	0	0	0	0	0.0
G	Nobelt Glierson	17	U	U	U	U	2	U	U	U	U	0.0

GOALTENDING

GOALIE	GP	MIN	AVG	W	L	OTL	SOL	SHO	GA	SVS	SPCT
Brent Krahn	13	738	2.11	6	6	0	2	3	26	288	.917
Ondrej Pavelec	40	2417	2.58	18	20	2	3	34	104	1101	.914
Robert Gherson	17	966	2.73	9	6	0	0	13	44	392	.899
Dan Turple	14	699	2.92	5	8	0	0	4	34	296	.897

GWINNETT GLADIATORS (ECHL)

GWINNETT GLADIATORS

ECHL
P.O. BOX 957238
DULUTH, GA 30095
770-497-5100
GWINNETTGLADIATORS.COM
THE ARENA AT GWINNETT CENTER



GLADIATORS STAFF DIRECTORY

Owners	
Governor	Toby Jeffreys
President & General Manager / Alternate Governor	Steve Chapman
CFO	Bill Davidson
Head Coach / Director of Hockey Operations	Jeff Pyle
VP of Sales	Joe Gelderman
VP of New Media Sales and Communications	Dustin Bixby
Director of Marketing	Chris Peace
Director of Merchandise	Christina Johnson
Director of Community Relations	Jim Hall
Director of Ticket Sales	
Director of Corporate Sales	
Account Executives	Tara Sipma, Jacob Russell, Keith Davis
Account Executive/Broadcaster	Bob Mills
Group Sales Executive	
Business Manager / Office Coordinator	Ashleighe Morgan-Sexton
Athletic Trainer	
Equipment Manager	Patrick "Hoops" Houlihan
Director of Transportation	Joshua "Bubba" Simmons

GLADIATORS 2009-10 SCHEDULF

GLAVIA	NK9 ZOO9-IO 9CUEDOLE				
Oct. 17	Wheeling Nailers	Dec. 18	at Kalamazoo Wings	Feb. 12	Charlotte Checkers
Oct. 18	Wheeling Nailers	Dec. 19	at Kalamazoo Wings	Feb. 13	Charlotte Checkers
Oct. 20	at South Carolina Stingrays	Dec. 26	South Carolina Stingrays	Feb. 14	Florida Everblades
Oct. 23	at South Carolina Stingrays	Dec. 27	Florida Everblades	Feb. 19	at South Carolina Stingrays
Oct. 24	at South Carolina Stingrays	Dec. 29	Florida Everblades	Feb. 20	at Charlotte Checkers
Oct. 30	Charlotte Checkers	Jan. 1	at Charlotte Checkers	Feb. 21	Florida Everblades
Nov. 1	at Charlotte Checkers	Jan. 2	Florida Everblades	Feb. 24	at Kalamazoo Wings
Nov. 6	Kalamazoo Wings	Jan. 8	South Carolina Stingrays	Feb. 26	at Kalamazoo Wings
Nov. 7	Florida Everblades	Jan. 9	South Carolina Stingrays	Feb. 27	at Toledo Walleye
Nov. 13	South Carolina Stingrays	Jan. 10	at South Carolina Stingrays	Mar. 4	at Florida Everblades
Nov. 14	at South Carolina Stingrays	Jan. 13	at Charlotte Checkers	Mar. 5	at Florida Everblades
Nov. 15	Elmira Jackals	Jan. 15	at Charlotte Checkers	Mar. 6	at Florida Everblades
Nov. 21 a	at South Carolina Stingrays	Jan. 16	South Carolina Stingrays	Mar. 8	Cincinnati Cyclones
Nov. 22 a	at South Carolina Stingrays	Jan. 18	Charlotte Checkers	Mar. 11	at Charlotte Checkers
Nov. 24	South Carolina Stingrays	Jan. 22	at Florida Everblades	Mar. 12	at Charlotte Checkers
Nov. 26	Charlotte Checkers	Jan. 23	at Florida Everblades	Mar. 13	at Charlotte Checkers
Nov. 28	Charlotte Checkers	Jan. 27	at Reading Royals	Mar. 19	Trenton Devils
Nov. 29	at Charlotte Checkers	Jan. 29	at Elmira Jackals	Mar. 20	Trenton Devils
Dec. 4	Elmira Jackals	Jan. 30	at Elmira Jackals	Mar. 24	Reading Royals
Dec. 6	Charlotte Checkers	Jan. 31	at Reading Royals	Mar. 27	Florida Everblades
Dec. 9	Trenton Devils	Feb. 5	Toledo Walleye	Mar. 28	Florida Everblades
Dec. 11	at Wheeling Nailers	Feb. 6	Toledo Walleye	Mar. 31	Charlotte Checkers
Dec. 12	at Johnstown Chiefs	Feb. 9	at Florida Everblades	Apr. 2	South Carolina Stingrays
Dec. 13	at Wheeling Nailers	Feb. 10	at Florida Everblades	Apr. 3	South Carolina Stingrays
	-				• .

GLADIATORS 2008-09 REGULAR SEASON STATISTICS

	VIDUAL STATISTICS 5. PLAYER	GP	G	Α	PTS	+/-	PIM	PP	SH	GW	SHOTS	SPCT
F	Jordan Fox	68	29	38	67	2	68	7	5	5	174	16.7
ĹW	Pat Bateman	72	24	28	52	-11	124	7	1	0	224	10.7
C	Dirk Southern	51	14	32	46	7	36	6	1	Ĭ.	164	8.5
LW	Adam Berti	39	10	24	34	2	16	4	2	1	77	13.0
	(TOTALS)	68	13	30	43	-2	44	5	2	1	129	10.1
F	Matt Siddall	40	17	20	37	-5	153	4	1	1	151	11.3
D	Jeff Mason	71	14	22	36	-6	26	7	0	0	185	7.6
F	Andy Brandt	72	10	21	31	-30	34	2	3	0	230	4.3
LW	Travis Fuller (TOTALS)	56 72	6 8	14 20	20 28	-17 -24	29 47	0 1	0	0	94 122	6.4 6.6
С	Brad Schell	27	9	18	27	-7	32	6	Ö	ĭ	116	7.8
D	Jean-Claude Sawyer	31	5	17	22	1	35	1	0	0	88	5.7
	(TOTALS)	37	6	19	25	0	41	2	0	0	109	5.5
RW	Brandon Kaleniecki	35	12	12	24	-3	22	6	1	0	92	13.0
	(TOTALS)	36	12	12	24	-2	24	6	1	0	93	12.9
LW	Tom Zanoski	31	8	13	21	-6	47	4	0	0	97	8.2
_	(TOTALS)	37	9	14	23	-10	55	4	0	0	103	8.7
F D	Daniel Sullivan	70 67	6 10	16 11	22 21	-32 -16	164 49	1	0	2	102 178	5.9 5.6
С	Scott Marchesi Bruce Graham	67 29	10	10	20	-10	49 43	3 6	0	1	1/8	5.6 9.6
C	Adam Hobson	6	2	3	5	2	7	0	1	0	104	18.2
O	(TOTALS)	32	6	13	19	3	37	1	2	1	73	8.2
D	Brennan Turner	40	1	13	14	-8	70	0	0	0	73	1.4
_	(TOTALS)	69	3	15	18	-7	157	0	0	0	97	3.1
D	Josh Engel	36	2	12	14	4	16	2	0	0	57	3.5
С	Bryson Busniuk (TOTALS)	5 47	0	0 11	0 13	-4 0	0 14	0	0	0	9 59	0.0 3.4
D	Mike Looby	35	1	3	4	-14	30	0	0	0	40	2.5
D	(TOTALS)	75	4	8	12	-13	69	1	0	0	98	4.1
С	Bryan Esner	16	3	6	9	0	0	1	1	1	47	6.4
D	Chris Cava	46	5	2	7	-10	89	2	0	0	70	7.1
F	Myles Stoesz	43	4	3	7	-14	158	0	0	1	53	7.5
D	Jeff Dunne	28	2	5	7	-3	16	0	0	0	24	8.3
D D	Ryan Mahrle	8	1	3	4	-3 1	6	1 0	0	0	14 28	7.1
RW	Jim Jorgensen Tomas Pospisil	20 2	2	1	3	3	6 2	0	0	0	28 6	3.6 33.3
D	Preston Briggs	28	1	2	3	-3	20	0	0	0	22	4.5
F	Jeff Prough	6	2	0	2	-3	2	1	0	0	22	9.1
D	Jim Jackson	3	0	2	2	0	0	Ö	0	0	6	0.0
Ď	Chad Denny	2	1	0	1	1	2	Õ	Õ	Ö	7	14.3
F	Marty Mjelleli	2	0	1	1	0	0	0	0	0	0	0.0
G	Dan Turple	8	0	1	1	0	9	0	0	0	0	0.0
	(TOTALS)	10	0	1	1	0	9	0	0	0	0	0.0
D	Brandon Gentile	13	0	1	1	-4	8	0	0	0	6	0.0
G	Charlie Effinger	2	0	0	0	0	0	0	0	0	0	0.0
G	Kevin Regan	2	0	0	0	0	0	0	0	0	0	0.0
D	Ryan Van Buskirk	2	0	0	0	0	2	0	0	0	1	0.0
D	Brian Yandle	3 11	0	0	0	1 -3	2	0	0	0	8	0.0
D G	Phil Youngclaus Kevin Nastiuk	11 17	0	0	0	-3 0	15 0	0	0	0	16 0	0.0 0.0
G	Josh Johnson	25	0	0	0	0	4	0	0	0	1	0.0
G	(TOTALS)	29	0	0	0	0	6	0	0	0	1	0.0
G	Joe Fallon	22	0	0	0	0	6	0	0	0	Ó	0.0
•	(TOTALS)	35	0	0	0	0	8	0	Ő	0	0	0.0
GO/	ALTENDING											

GOALTENDING

GOALIE	GP	MIN	AVG	W	L	OTL	SOL	SHO	GA	SVS	SPCT
Kevin Regan	2	120	2.50	1	0	0	0	0	5	47	.904
Kevin Nastiuk	17	1037	2.95	6	8	0	3	0	51	416	.891
Joe Fallon	22	1246	3.23	10	10	1	0	1	67	608	.901
Josh Johnson	25	1398	3.22	12	10	0	1	0	75	594	.888.
Dan Turple	8	441	3.81	2	4	0	1	0	28	194	.874
Charlie Effinger	1	120	5.50	0	2	0	0	0	11	59	.843

2009-10 ATLANTA THRASHERS PROSPECTS

2008-09 THRASHERS PROSPECT STATISTICS

Pos.	Player	HT	WT	Birthdate (Birthplace)	Team (League)	GP	G	Α	PTS	PIN
)	Bubnick, Jimmy	6-2	195	1/19/91 (Esterhazy, Sask.)	Kamloops (WHL)	72	25	32	57	4
)	Chiarot, Ben	6-2	210	5/9/91 (Hamilton, Ont.)	Guelph (OHL)	67	2	10	12	11
W	Koper, Levko	6-0	180	10/5/90 (Edmonton, Alb.)	Spokane (WHL)	71	23	36	59	5
)	O'Dell, Eric	6-0	175	6/21/90 (Ottawa, Ont.)	Sudbury (OHL)	65	33	30	63	5
RW	Paquette, Danick	6-0	210	7/17/90 (Montreal, QC)	Lewiston (QMJHL)	61	25	25	50	23
)	Sol, Cody	6-4	215	2/11/91 (Woodstock, Ont.)	Saginaw (OHL)	66	1	6	7	12
	LTENDERS									
os.	Player	HT	WT	Birthdate (Birthplace)	Team (League)	GP	W	L	OTL	GA
3	Carrozzi, Chris	6-3	185	3/2/90 (Ottawa, Ont.)	St. Michael's (OHL)	47	27	14	3	2.9
6	Pasquale, Ed	6-2	220	11/20/90 (Toronto, Ont.)	Saginaw (OHL)	61	32	21	6	3.0
UR	OPEAN LEAGUES									
os.	Player	HT	WT	Birthdate (Birthplace)	Team (League)	GP	G	Α	PTS	PII
)	Enlund, Jonas	6-0	185	11/3/87 (Helsinki, Finland)	Tappara Tampere (Finland)	58	11	16	27	2
.W	Klingberg, Carl	6-3	205	1/28/91 (Goteborg, Sweden)	Frolunda (Swe-U18)	3	4	1	5	
					Frolunda (Swe-Jr.)	35	13	13	26	3
					Borus HC (Sweden-2)	8	4	2	6	
					Frolunda (Sweden)	10	2	1	3	
W	Lasu, Nicklas	5-11	175	9/16/89 (Molndal, Sweden)	Boras HC (Sweden)	21	4	6	10	3
					HC Indians (Sweden)	14	3	1	4	
					Sweden (WJC)	6	2	0	2	
)	Lucenius, Niklas	6-0	190	5/3/89 (Turku, Finland)	Tappara Tampere (Finland)	46	6	5	11	3
					Finland (WJC)	6	1	2	3	
)	Nikulin, Ilja	6-3	210	3/12/82 (Moscow, Russia)	Ak Bars Kazan (Russia)	53	7	26	33	7
)	Zubarev, Andrei	6-1	190	3/3/87 (Ufa, Russia)	Mytishchi Atlant (Russia)	35	0	4	4	6
NAT	IONAL COLLEGIA	ΓE AT	HLET	IC ASSOCIATION						
Pos.	Player	HT	WT	Birthdate (Birthplace)	Team (League)	GP	G	Α	PTS	PIN
С	Albert, John	5-10	180	1/19/89 (Cleveland, Ohio)	Ohio State (CCHA)	41	11	28	39	20
0	Leveille, Daultan	5-11	165	8/10/90 (St. Catharines, Ont.)	Michigan State (CCHA)	38	9	8	17	1:
0	Martin, Jesse	5-11	170	9/7/88 (Edmonton, Alb.)	Denver (WCHA)	36	10	13	23	3
_W	Morin, Jeremy	6-1	190	4/16/91 (Auburn, N.Y.)	USNTDP (NAHL)	14	12	15	27	2
					USNTDP (U-18)	41	21	11	32	7
D	O'Neill, Will	6-0	195	4/28/88 (Boston, Mass.)	Maine (HE)	34	4	12	16	8
D	Redmond, Zach	6-2	200	7/26/88 (Houston, Tex.)	Ferris State (CCHA)	38	3	21	24	4
W	Samuels-Thomas, J.	6-3	200	5/28/90 (Hartford, Conn.)	Waterloo (USHL)	59	32	22	54	5
RW	Saponari, Vinny	6-0	180	2/15/09 (Powder Springs, Ga.)	Boston University (HE)	40	7	8	15	3
GOA	LTENDERS									
Pos.	Player	HT	WT	Birthdate (Birthplace)	Team (League)	GP	W	L	Т	GA/
G	Kangas, Alex	6-1	175	5/28/87 (Rochester, Minn.)	Minnesota (WCHA)	35	17	11	6	2.7
	TED STATES DEVE									
Pos.	Player	HT	WT	Birthdate (Birthplace)	Team (League)	GP	G	Α	PTS	PII
_W	Morin, Jeremy	6-1	190	4/16/91 (Auburn, N.Y.)	USNTDP (NAHL)	14	12	15	27	2
					USNTDP (U-18)	41	21	11	32	7
UNIT	TED STATES HOCK	(EY L		JE						
	D.	117	WT	Pirthdoto (Pirthaloso)	Toom (Loogue)	0.0	_		DTO	DII
Pos. LW	Player	HT	200	Birthdate (Birthplace) 5/28/90 (Hartford, Conn.)	Team (League)	GP 59	G 32	22	PTS 54	PIN 59



STANDINGS BY DIVISION

NORTHEAST DIVISION

EASTERN CONFERENCE

TEAM	GP	W	L	ОТ	GF	GA	PTS
Boston	82	53	19	10	274	196	116
Montreal	82	41	30	11	249	247	93
Buffalo	82	41	32	9	250	234	91
Ottawa	82	36	35	11	217	237	83
Toronto	82	34	35	13	250	293	81
ATLANTIC DIVI	SION						
TEAM	GP	W	L	OT	GF	GA	PTS
New Jersey	82	51	27	4	244	209	106
Pittsburgh	82	45	28	9	264	239	99

82 44

82 26 47

CD

82 43 30

27

238 99

95

264 11

> 201 279 61

9 210 218

SOUTHEAST	DIVISION	

Philadelphia

NY Rangers

NY Islanders

TEAM

I LAW	O.	**		01	GI	OA.	F 13
Washington	82	50	24	8	272	245	108
Carolina	82	45	30	7	239	226	97
Florida	82	41	30	11	234	231	93
Atlanta	82	35	41	6	257	280	76
Tampa Bay	82	24	40	18	210	279	66

WESTERN CONFERENCE

CENTRAL DIVISION										
TEAM	GP	W	L	OT	GF	GA	PTS			
Detroit	82	51	21	10	295	244	112			
Chicago	82	46	24	12	264	216	104			
St. Louis	82	41	31	10	233	233	92			
Columbus	82	41	31	10	226	230	92			
Nashville	82	40	34	8	213	233	88			

ON						
GP	W	L	OT	GF	GA	PTS
82	53	18	11	257	204	117
82	42	33	7	245	238	91
82	36	35	11	230	257	83
82	36	39	7	208	252	79
82	34	37	11	207	234	79
	82 82 82 82	GP W 82 53 82 42 82 36 82 36	GP W L 82 53 18 82 42 33 82 36 35 82 36 39	GP W L OT 82 53 18 11 82 42 33 7 82 36 35 11 82 36 39 7	GP W L OT GF 82 53 18 11 257 82 42 33 7 245 82 36 35 11 230 82 36 39 7 208	GP W L OT GF GA 82 53 18 11 257 204 82 42 33 7 245 238 82 36 35 11 230 257 82 36 39 7 208 252

NORTHWEST DIVISION									
TEAM	GP	W	L	OT	GF	GA	PTS		
Vancouver	82	45	27	10	246	220	100		
Calgary	82	46	30	6	254	248	98		
Minnesota	82	40	33	9	219	200	89		
Edmonton	82	38	35	9	234	248	85		
Colorado	82	32	45	5	199	257	69		

STANDINGS BY CONFERENCE

EASTERN CONFERENCE							
TEAM	GP	W	L	ОТ	GF	GA	PTS
Boston	82	53	19	10	274	196	116
Washington	82	50	24	8	272	245	108
New Jersey	82	51	27	4	244	209	106
Pittsburgh	82	45	28	9	264	239	99
Philadelphia	82	44	27	11	264	238	99
Carolina	82	45	30	7	239	226	97
NY Rangers	82	43	30	9	210	218	95
Montreal	82	41	30	11	249	247	93
Florida	82	41	30	11	234	231	93
Buffalo	82	41	32	9	250	234	91
Ottawa	82	36	35	11	217	237	83
Toronto	82	34	35	13	250	293	81
Atlanta	82	35	41	6	257	280	76
Tampa Bay	82	24	40	18	210	279	66
NY Islanders	82	26	47	9	201	279	61

WESTERN	CONFERENCE
TTEO I EIGH	

TEAM	GP	W	L	OT	GF	GA	PTS
San Jose	82	53	18	11	257	204	117
Detroit	82	51	21	10	295	244	112
Vancouver	82	45	27	10	246	220	100
Chicago	82	46	24	12	264	216	104
Calgary	82	46	30	6	254	248	98
St. Louis	82	41	31	10	233	233	92
Columbus	82	41	31	10	226	230	92
Anaheim	82	42	33	7	245	238	91
Minnesota	82	40	33	9	219	200	89
Nashville	82	40	34	8	213	233	88
Edmonton	82	38	35	9	234	248	85
Dallas	82	36	35	11	230	257	83
Phoenix	82	36	39	7	208	252	79
Los Angeles	82	34	37	11	207	234	79
Colorado	82	32	45	5	199	257	69

NHL LEADERS

INDIVIDUAL SCO PLAYER	TEAM	GP	G	Α	PTS	+/-	PIM	PP	SH	GW	S	PCTG
Evgeni Malkin	Pittsburgh	82	35	78	113	17	80	14	2	4	290	12.1
Alexander Ovechkin	Washington	79	56	54	110	8	72	19	1	10	528	10.6
Sidney Crosby	Pittsburgh	77	33	70	103	3	76	7	0	3	238	13.9
Pavel Datsyuk	Detroit	81	32	65	97	34	22	11	1	3	248	12.9
Zach Parise	New Jersey	82	45	49	94	30	24	14	0	8	364	12.4
Ilya Kovalchuk	Atlanta	79	43	48	91	-12	50	12	0	6	275	15.6
Ryan Getzlaf	Anaheim	81	25	66	91	5	121	9	0	2	227	11.0
Jarome Iginla	Calgary	82	35	54	89	-2	37	10	0	4	289	12.1
Marc Savard	Boston	82	25	63	88	25	70	9	0	5	213	11.7
Nicklas Backstrom	Washington	82	22 25	66	88 86	16	46	14	0	1	174	12.6
Joe Thornton Jeff Carter	San Jose Philadelphia	82 82	46	61 38	84	16 23	56 68	11 13	0 4	12	139 342	18.0 13.5
Mike Cammalleri	Calgary	81	39	43	82	-2	44	19	0	6	255	15.3
Daniel Sedin	Vancouver	82	31	51	82	24	36	9	0	7	285	10.9
Henrik Sedin	Vancouver	82	22	60	82	22	48	4	0	8	143	15.4
Mike Richards	Philadelphia	79	30	50	80	22	63	8	7	4	238	12.6
Martin St. Louis	Tampa Bay	82	30	50	80	4	14	7	2	3	262	11.5
Rick Nash	Columbus	78	40	39	79	11	52	6	5	5	263	15.2
Alexander Semin	Washington	62	34	45	79	25	77	8	0	8	223	15.2
Patrik Elias	New Jersey	77	31	47	78	18	32	12	2	6	247	12.6
Mike Ribeiro	Dallas	82	22	56	78	-4	52	7	0	1	163	13.5
Martin Havlat	Chicago	81	29	48	77	29	30	5	0	5	249	11.6
Ray Whitney	Carolina	82	24	53	77	2	32	7	0	2	219	11.0
Vyacheslav Kozlov	Atlanta	82	26	50	76	-14	44	12	0	3	165	15.8
Eric Staal	Carolina	82	40	35	75	15	50	14	1	8	372	10.8
DEFENCEMAN CO	CODING											
DEFENSEMAN SO PLAYER	TEAM	GP	G	Α	PTS	+/-	PIM	PP	SH	GW	s	PCTG
Mike Green	Washington	68	31	42	73	24	68	18	<u>эп</u>	4	243	12.8
Andrei Markov	Montreal	78	12	52	64	-2	36	7	0	3	165	7.3
Nicklas Lidstrom	Detroit	78	16	43	59	31	30	10	0	4	180	8.9
Scott Niedermayer	Anaheim	82	14	45	59	-8	70	9	0	2	178	7.9
Brian Rafalski	Detroit	78	10	49	59	17	20	5	0	1	141	7.1
Dan Boyle	San Jose	77	16	41	57	6	52	8	0	4	213	7.5
Mark Streit	NY Islanders	74	16	40	56	6	62	10	1	1	150	10.7
Sheldon Souray	Edmonton	81	23	30	53	1	98	12	1	5	268	8.6
Shea Weber	Nashville	81	23	30	53	1	80	10	1	4	251	9.2
Brian Campbell	Chicago	82	7	45	52	5	22	4	0	1	108	6.5
00410						OLOT						
GOALS PLAYER	TEAM	GP	G		1	SIST: AYER	5	т	EAM		GP	Α
Alexander Ovechkin	Washington	79	56	-		e Thorn	iton		an Jose		82	67
Jeff Carter	Philadelphia	82	46			vel Dat			etroit	,	82	66
Zach Parise	New Jersey	82	45			rc Sav			ston		74	63
Ilya Kovalchuk	Atlanta	79	43			nrik Se			ncouv	er.	82	61
Thomas Vanek	Buffalo	73	40			klas Li			etroit		76	60
Marian Hossa	Detroit	74	40			geni Ma			ttsburg	h	82	59
Rick Nash	Columbus	78	40			son Spe			tawa		76	58
Eric Staal	Carolina	82	40			an Get		Ar	naheim		77	58
POWER PLAY GO	MIC				CL	IODTI	HANDE	0.00	ALC.			
PLAYER	TEAM	GP	PPG			AYER	TANDE		EAM		GP	SHG
Thomas Vanek	Buffalo	73	20			ke Rich	ordo		niladelp	hio	79	7
Alexander Ovechkin	Washington	73 79	19			trick Ma			ınaden an Jose		79 76	5
Mike Cammalleri	Calgary	79 81	19			k Nash			olumbu		78	5
Mike Green	Washington	68	18				i genheim		Y Islan		70 59	4
Teemu Selanne	Anaheim	6516	10			s Verst			r isiani nicago	1010	78	4
Brad Boyes	St. Louis	82	16			non Ga			niladelp	hia	79	4
	Ottawa	82	15			kko Koi			innesot		79	4
		04	10		IVIII	WO IVUI	* U	IVI	1110301	ч		
Dany Heatley					Ra	dek Dv	orak	FI	orida		81	Λ
рапу пеацеу						dek Dv	orak Burrows		orida incouv	er	81 82	4

2008-09 SEASON-IN-REVIEW NHL LEADERS

NHL LEADERS

POWER PLAY ASSISTS								
PLAYER	TEAM	GP	PPA					
Sidney Crosby	Pittsburgh	77	33					
Andrei Markov	Montreal	78	32					
Vyacheslav Kozlov	Atlanta	82	31					

POWER PLAY POINTS

PLAYER	TEAM	GP	PPP
Alexander Ovechkin	Washington	79	46
Vyacheslav Kozlov	Atlanta	82	43
Nicklas Backstrom	Washington	82	42
Evgeni Malkin	Pittsburgh	82	41
Sidney Crosby	Pittsburgh	77	40
Andrei Markov	Montreal	78	39
Mike Green	Washington	68	38
Ryan Getzlaf	Anaheim	81	37
Ilya Kovalchuk	Atlanta	79	36
Pavel Datsyuk	Detroit	81	36

GAME-WINNING GOALS

PLAYER	TEAM	GP	GWG
Jeff Carter	Philadelphia	82	12
Brad Boyes	St. Louis	82	11
Petr Sykora	Pittsburgh	76	10
Patrick Marleau	San Jose	76	10
Alexander Ovechkin	Washington	79	10

SHORTHANDED ASSISTS	IANDED ASSISTS	STS	ASSIS	ED	ND	ΙAΙ	łΤ	OR	H	S
---------------------	----------------	-----	-------	----	----	-----	----	----	---	---

PLAYER	TEAM	GP	SHA
Marty Reasoner	Atlanta	79	5
Simon Gagne	Philadelphia	79	4
Scott Niedermayer	Anaheim	82	4

SHORTHANDED POINTS

OHORHIANDED	1 011110		
PLAYER	TEAM	GP	SHP
Mike Richards	Philadelphia	79	9
Simon Gagne	Philadelphia	79	8
Patrick Marleau	San Jose	76	7
Kris Versteeg	Chicago	78	7
Rick Nash	Columbus	78	6
Marty Reasoner	Atlanta	79	6
Mikko Koivu	Minnesota	79	6
Matt Cullen	Carolina	69	5
Patrik Elias	New Jersey	77	5
Alexandre Burrows	Vancouver	82	5

SHOTS

PLAYER	TEAM	GP	S
Alexander Ovechkin	Washington	79	528
Eric Staal	Carolina	82	372
Zach Parise	New Jersey	82	364
Jeff Carter	Philadelphia	82	342
Henrik Zetterberg	Detroit	77	309

GOALTENDING LEADERS

GOALTENDER	TEAM	GP	W
Miikka Kiprusoff	Calgary	76	45
Evgeni Nabokov	San Jose	62	41
Cam Ward	Carolina	68	39
Henrik Lundqvist	NY Rangers	70	38
Niklas Backstrom	Minnesota	71	37

SHUTOUTS

GOALTENDER	TEAM	GP	so
Steve Mason	Columbus	61	10
Roberto Luongo	Vancouver	54	9
Nicklas Backstrom	Minnesota	71	8
Pekka Rinne	Nashville	52	7
Evgeni Nabokov	San Jose	62	7

GOALS-AGAINST AVERAGE

GOALTENDER	TEAM	GPI	MINS	GA	GAA
Tim Thomas	Boston	54	3259	114	2.10
Steve Mason	Columbus	61	3664	140	2.29
Niklas Backstrom	Minnesota	71	4088	159	2.33
Nikolai Khabibulin	Chicago	42	2467	96	2.33
Roberto Luongo	Vancouver	54	3181	124	2 34

SAVE PERCENTAGE

GOALTENDER	TEAM	GPI	MINS	GA	SA	SPCTG
Tim Thomas	Boston	54	3259	114	1694	.933
Tomas Vokoun	Florida	59	3324	138	1856	.926
Craig Anderson	Florida	31	1636	74	977	.924
Niklas Backstrom	Minnesota	71	4088	159	2059	.923
Roberto Luongo	Vancouver	54	3181	124	1542	.920

INDIVIDUAL SCORING

POS	NO	PLAYER	GP	ATOI	G	Α	PTS	+/-	PIM	PP	SH	GW	s	PCTG
LW	17	Ilya Kovalchuk	79	21:48	43	48	91	-12	50	12	0	6	275	15.6
LW	13	Vyacheslav Kozlov	82	17:14	26	50	76	-14	44	12	0	3	165	15.8
С	12	Todd White	82	18:03	22	51	73	-9	24	12	1	0	150	14.7
RW	10	Bryan Little	79	16:55	31	20	51	-5	24	12	0	4	172	18.0
С	47	Rich Peverley	39	18:49	13	22	35	16	18	2	1	5	75	17.3
		(NSH)	27	12:07	2	7	9	-3	15	0	0	0	42	4.8
		(TOT)	66	16:05	15	29	44	13	33	2	1	5	117	12.8
RW	20	Colby Armstrong	82	15:09	22	18	40	5	75	3	0	2	141	15.6
D	6	Ron Hainsey	81	22:22	6	33	39	-16	32	4	0	0	148	4.1
D	39	Tobias Enstrom	82	23:31	5	27	32	14	52	2	1	1	86	5.8
С	19	Marty Reasoner	79	15:18	14	16	30	11	36	0	1	2	131	10.7
С	11	Eric Perrin	78	14:10	7	16	23	-2	36	1	1	0	109	6.4
D	4	Zach Bogosian*	47	18:06	9	10	19	11	47	2	1	1	90	10.0
С	23	Jim Slater	60	11:14	8	10	18	0	52	0	2	0	94	8.5
RW	27	Chris Thorburn	82	9:35	7	8	15	-10	104	0	0	1	85	8.2
LW	36	Eric Boulton	76	7:32	3	10	13	-3	176	0	0	0	71	4.2
D	7	Nathan Oystrick*	53	15:44	4	8	12	-2	50	0	0	0	43	9.3
RW	42	Joey Crabb*	29	12:12	4	5	9	-2	28	0	1	1	33	12.1
LW	49	Colin Stuart	33	12:28	5	3	8	3	18	0	3	0	54	9.3
D	2	Garnet Exelby	59	16:43	0	7	7	-2	120	0	0	0	42	.0
D	25	Anssi Salmela*	9	17:31	1	2	3	0	2	1	0	0	8	12.5
		(NJ)	17	15:10	0	3	3	1	6	0	0	0	33	.0
		(TOT)	26	15:58	1	5	6	1	8	1	0	0	41	2.4
D	48	Boris Valabik*	50	15:14	0	5	5	-14	132	0	0	0	16	.0
RW	41	Joe Motzko	6	11:39	1	0	1	1	0	0	0	0	8	12.5
LW	21	Brett Sterling*	6	13:53	1	0	1	-3	2	0	0	0	11	9.1
D	40	Clay Wilson*	2	15:54	0	0	0	-1	0	0	0	0	4	.0
		(CBJ)	5	9:25	0	1	1	-2	0	0	0	0	9	.0
		(TOT)	7	11:16	0	1	1	-3	0	0	0	0	13	.0
G	32	Kari Lehtonen	46	57:02	0	1	1	0	6	0	0	0	0	.0
D	38	Grant Lewis*	1	15:29	0	0	0	0	0	0	0	0	1	.0
D	51	Scott Lehman*	1	3:03	0	0	0	0	0	0	0	0	0	.0
LW	50	Jordan LaVallee*	2	6:39	0	0	0	-1	0	0	0	0	1	.0
RW	46	Spencer Machacek*	2	8:11	0	0	0	0	0	0	0	0	1	.0
G	31	Ondrej Pavelec*	12	49:57	0	0	0	0	0	0	0	0	0	.0
G	1	Johan Hedberg	33	52:01	0	0	0	0	2	0	0	0	0	.0

GOALTENDING

NO	GOALIE	GPI	MINS	AVG	W	L	Т	EN	so	GA	SA	SV%	G	Α	PIM
32	Kari Lehtonen	46	2624	3.06	19	22	3	4	3	134	1498	.911	0	1	6
1	Johan Hedberg	33	1717	3.49	13	12	3	3	0	100	875	.886	0	0	2
21	Ondroi Pavoloc*	12	500	3 61	3	7	Λ	2	Λ	36	301	980	Λ	Λ	Λ

TRADED PLAYERS

POS	NO	PLAYER	GP	ATOI	G	Α	PTS	+/-	PIM	PP	SH	GW	S	PCTG
С	9	Erik Christensen	47	14:16	5	14	19	-7	14	1	0	0	90	5.6
RW	14	Jason Williams	41	16:04	7	11	18	-9	8	4	0	2	79	8.9
D	28	Niclas Havelid	63	20:54	2	13	15	4	42	0	1	0	41	4.9
D	18	Mathieu Schneider	44	21:02	4	11	15	-10	50	1	0	0	82	4.9

^{* -} Indicates rookie status

2008-09 SEASON-IN-REVIEW TEAM GAME-BY-GAME RESULTS

	-		D 11	DTO	0 " ()	01110		PP	DI.	SF	-	0.5	-	
No 1	Date 10/10	vs. WSH	Result 7-4 Win	PTS 2	Goalie(s) Lehtonen	GW Goal Little	Record 1-0-0	3-9	PK 5-7	31	SA 43	GF 7	GA 4	Attend. 18,545
2	10/11	@ FLA	2-3 OTL	3	Lehtonen/Hedberg	Booth	1-0-1	3-14	10-12	64	82	9	7	18,401
3	10/14	vs. MIN	2-4 Loss	3	Lehtonen	Miettinen	1-1-1	3-18	14-17	90	108	11	11	11,843
4	10/16	vs. NJ	0-1 Loss	3	Lehtonen	Rolston	1-2-1	3-23	16-20	115	143	11	12	11,293
5	10/18	vs. BUF	3-2 SOW	5	Lehtonen	-	2-2-1	3-29	21-26	152	173	14	14	14,091
6 7	10/21 10/24	@ TB @ DET	2-3 OTL 3-5 Loss	6 6	Lehtonen Lehtonen	Lecavalier Zetterberg	2-2-2 2-3-2	3-32 4-39	25-31 28-35	185 218	211 257	16 19	17 22	13,922 20,066
8	10/24	@ BOS	4-5 Loss	6	Hedberg	Lucic	2-3-2	7-43	31-40	250	290	23	27	16,044
9	10/28	vs. PHI	0-7 Loss	6	Lehtonen	Lupul	2-5-2	7-47	33-45	274	321	23	34	13,207
10	10/30	@ NYR	2-3 Loss	6	Lehtonen	Girardi	2-6-2	8-51	38-51	303	354	25	37	18,200
11	11/1	@ NJ	1-6 Loss	6	Hedberg/Pavelec	Elias	2-7-2	8-53	42-56	323	386	26	43	14,958
12 13	11/2 11/6	vs. FLA vs. NYI	5-3 Win 4-3 Win	8 10	Pavelec Pavelec	Little	3-7-2 4-7-2	9-57 10-61	44-59 48-64	354 381	407 434	31 35	46 49	10,584 14,122
14	11/6	@ BUF	5-4 OTW	12	Hedberg	Enstrom Williams	4-7-2 5-7-2	12-64	48-64	407	434	35 40	53	18,466
15	11/9	@ CAR	5-2 Win	14	Hedberg	Williams	6-7-2	13-67	53-71	429	503	45	55	12.398
16	11/14	vs. CAR	3-2 Win	16	Hedberg	Kozlov	7-7-2	14-74	57-77	454	532	48	57	16,128
17	11/16	@ PHI	3-4 Loss	16	Hedberg	Lupul	7-8-2	14-76	59-80	486	564	51	61	19,437
18 19	11/20 11/22	vs. PIT vs. CBJ	2-3 Loss 0-2 Loss	16 16	Pavelec	Sykora	7-9-2 7-10-2	15-80 15-82	62-84 65-87	509 524	595 626	53 53	64 66	13,391 15,561
20	11/25	@ TOR	6-3 Win	18	Pavelec Hedberg	Nash Kovalchuk	8-10-2	16-86	69-92	554	661	59	69	19,297
21	11/26	@ WSH	3-5 Loss	18	Pavelec	Ovechkin	8-11-2	18-89	71-96	572	694	62	74	18,277
22	11/28	vs. NSH	3-4 OTL	19	Hedberg	Suter	8-11-3	18-93	74-99	597	720	65	78	15,022
23	11/30	vs. STL	2-4 Loss	19	Pavelec	Boyes	8-12-2	18-95	76-103	627	767	67	82	14,078
24	12/2	@ MTL	4-5 Loss	19	Hedberg	Lang	8-13-3	19-98	78-106	653	800	71	87	21,273
25 26	12/3 12/6	@ OTT @ NYI	1-5 Loss 5-1 Win	19 21	Pavelec Hedberg	Spezza Kovalchuk	8-14-3 9-14-3	19-104 20-113	79-109 83-114	676 693	834 863	72 77	92 93	17,215 14,174
27	12/10	vs. NYR	2-3 OTL	22	Hedberg	Gomez	9-14-3	20-113	84-115	722	896	79	96	13,704
28	12/12	vs. BOS	3-7 Loss	22	Pavelec/Hedberg	Ryder	9-15-4	22-121	85-118	755	921	82	103	15,818
29	12/13	@ BOS	2-4 Loss	22	Hedberg	Wideman	9-16-4	22-123	88-123	777	950	84	107	17,565
30	12/16	@ OTT	4-1 Win	24	Pavelec	Armstrong	10-16-4	25-129	92-127	802	979	88	108	18,746
31	12/18	vs. PIT	3-6 Loss	24	Pavelec/Hedberg	Satan	10-17-4	26-134	93-130	833	999	91	114	15,124
32 33	12/20 12/22	vs. TB vs. TOR	4-3 Win 2-6 Loss	26 26	Lehtonen Lehtonen	Crabb Stajan	11-17-4 11-18-4	27-138 27-140	97-136 101-141	863 884	1038 1076	95 97	117 123	14,395 16,413
34	12/23	@ NYI	4-2 Win	28	Hedberg	Little	12-18-4	28-143	104-144	911	1101	101	125	14,227
35	12/26	vs. CAR	4-5 Loss	28	Hedberg	Staal	12-19-4	31-146	107-148	942	1140	105	130	16,012
36	12/28	vs. BOS	1-2 Loss	28	Lehtonen	Ryder	12-20-4	31-151	112-153	975	1168	106	132	16,835
37	12/30	@ TOR	3-4 OTL	29	Hedberg	Kubina	12-20-5	33-155	114-156	1007	1215	109	136	19,260
38 39	12/31 1/2	@ CAR vs. VAN	1-3 Loss 4-3 SOW	29 31	Lehtonen Lehtonen	Samsonov	12-21-5 13-21-5	34-159 35-164	117-160 119-163	1028 1065	1243 1281	110 114	139 142	18,137 14,902
40	1/4	vs. VAIN	1-4 Loss	31	Lehtonen	St. Louis	13-21-5	35-166	121-167	1003	1316	115	146	10.750
41	1/6	@ PIT	1-3 Loss	31	Lehtonen	Sykora	13-23-5	36-170	125-173	1121	1345	116	149	16,975
42	1/8	@ NJ	4-0 Win	33	Lehtonen	Armstrong	14-23-5	37-175	132-180	1145	1374	120	149	16,489
43	1/10	@ FLA	4-8 Loss	33	Lehtonen/Hedberg	Stillman	14-24-5	38-180	136-184	1177	1403	124	157	14,323
44 45	1/14 1/16	vs. OTT vs. TOR	2-3 Loss 4-3 OTW	33 35	Lehtonen Hedberg/Lehtonen	McAmmond Peverley	14-25-5 15-25-5	39-182 39-186	139-189 142-193	1208 1246	1433 1450	126 130	160 163	14,163 15,619
46	1/17	@ NSH	7-2 Win	37	Lehtonen	Kovalchuk	16-25-5	39-188	147-199	1278	1483	137	165	17,113
47	1/20	vs. MTL	4-2 Win	39	Lehtonen	Peverley	17-25-5	39-191	148-201	1302	1519	141	167	13,076
48	1/21	@ PHI	3-5 Loss	39	Lehtonen	Knuble	17-26-5	39-195	152-205	1333	1552	144	172	19,766
49	1/27	@ DAL	0-2 Loss	39	Lehtonen	Lehtinen	17-27-5	39-197	157-210	1358	1585	144	174	16,726
50 51	1/29 1/31	vs. NYI @ CAR	4-5 Loss 0-2 Loss	39 39	Lehtonen/Hedberg Lehtonen	Okposo Cullen	17-28-5 17-29-5	40-201 40-204	160-213 162-215	1395 1414	1618 1658	148 148	179 181	15,200 16,215
52	2/3	@ NYR	2-1 SOW	41	Lehtonen		18-29-5	40-204	164-217	1436	1698	150	182	18,200
53	2/6	vs. NJ	1-5 Loss	41	Lehtonen/Hedberg	Madden	18-30-5	40-214	169-223	1468	1729	151	187	17,069
54	2/8	vs. PHI	2-3 Loss	41	Hedberg	Carter	18-31-5	42-220	172-227	1499	1752	153	190	14,175
55	2/10	@ TB	3-1 Win	43	Lehtonen	Kozlov	19-31-5	42-223	177-232	1523	1793	156	191	13,490
56 57	2/11 2/15	vs. CHI @ ANA	1-3 Loss 8-4 Win	43 45	Lehtonen Lehtonen	Toews Kovalchuk	19-32-5 20-32-5	43-227 45-233	178-235 181-238	1560 1603	1821 1856	157 165	194 198	14,029 17,228
58	2/16	@ LA	7-6 SOW	47	Hedberg		21-32-5	47-236	185-246	1630	1901	172	204	18,118
59	2/19	@ PHX	3-4 SOL	48	Lehtonen		21-32-6	48-237	188-250	1652	1941	175	208	15,341
60	2/21	@ SJ	1-3 Loss	48	Lehtonen	Cheechoo	21-33-6	49-242	189-253	1675	1972	176	211	17,496
61	2/24	vs. COL	4-3 Win	50	Lehtonen	Peverley	22-33-6	49-247	194-259	1701	2005	180	214	12,101
62 63	2/26 2/28	@ WSH vs. CAR	3-4 Loss 5-3 Win	50 52	Lehtonen	Fehr	22-34-6 23-34-6	50-252 51-255	199-267 202-271	1725 1757	2045 2080	183 188	218 221	18,277 17,796
64	3/3	vs. CAR vs. FLA	3-4 Loss	52 52	Lehtonen Lehtonen	Peverley Zednik	23-34-6	51-255	202-271	1787	2114	191	225	10,329
65	3/6	vs. MTL	2-0 Win	54	Lehtonen	Little	24-35-6	52-265	210-279	1815	2139	193	225	14.813
66	3/8	vs. CGY	5-2 Win	56	Lehtonen	Thorburn	25-35-6	53-273	215-284	1835	2168	198	227	13,469
67	3/10	@ COL	3-0 Win	58	Lehtonen	Bogosian	26-35-6	54-277	217-286	1871	2203	201	227	13,608
68 69	3/12 3/14	@ EDM	4-3 OTW 4-3 SOW	60	Hedberg	Reasoner	27-35-6 28-35-6	55-281 56-287	220-290 223-293	1904 1936	2235 2272	205 209	230	16,839
70	3/14	@ BUF vs. WSH	4-3 SOW 5-1 Win	62 64	Lehtonen Lehtonen	Kozlov	29-35-6	59-291	223-293	1936	2322	214	234	18,690 13,336
71	3/17	@ PIT	2-6 Loss	64	Hedbera	Staal	29-36-6	59-298	231-304	1981	2353	216	240	17,088
72	3/20	vs. DET	3-6 Loss	64	Lehtonen	Franzen	29-37-6	61-304	234-308	2015	2391	219	246	18,545
73	3/21	@ TB	4-3 SOW	66	Hedberg		30-37-6	63-310	237-313	2051	2420	223	249	15,391
74	3/24	@ MTL	3-6 Loss	66	Lehtonen	Tanguay	30-38-6	64-316	240-319	2076	2442	226	255	21,273
75 76	3/26 3/28	vs. NYR vs. OTT	5-4 SOW 6-3 Win	68 70	Lehtonen/Hedberg Hedberg	 Reasoner	31-38-6 32-38-6	64-319 66-327	248-329 252-335	2106 2138	2469 2490	231 237	259 262	13,157 17,053
77	4/1	vs. BUF	3-2 OTW	72	Hedberg	Kovalchuk	33-38-6	66-330	256-341	2168	2522	240	264	15,038
78	4/3	@ FLA	3-1 Win	74	Hedberg	Peverley	34-38-6	66-333	260-345	2200	2558	243	265	15,945
79	4/5	@ WSH	4-6 Loss	74	Hedberg	Semin	34-39-6	66-339	266-352	2224	2591	247	271	18,277
80	4/7	vs. WSH	2-4 Loss	74	Pavelec	Semin	34-40-6	66-345	267-353	2255	2617	249	275	16,027
81 82	4/9 4/11	vs. FLA vs. TB	2-3 Loss 6-2 Win	74 76	Hedberg Lehtonen	Booth Kovalchuk	34-41-6 35-41-6	67-350 69-357	274-361 278-366	2280 2306	2648 2683	251 257	278 280	15,738 17,122
UZ	7/11	vo. 1D	O-Z WILL	10	CONTONION	NOVAIGIUN	JJ-4 I*U	00-001	210-300	2000	2000	201	200	17,122

2008-09 SEASON-IN-REVIEW TEAM HOME & ROAD GAME-BY-GAME RESULTS

110	ME	- Charles				the same	-	-						
HO No	Date	Oppopopt	Result	PTS	Goalie(s)	GW Goal	Record	PP	PK	SF	SA	GF	GA	Attend.
1	10/10	Opponent WSH	7-4 Win	2	Lehtonen	Little	1-0-0	3-9	5-7	31	43	7	4	18,545
2	10/14	MIN	2-4 Loss	2	Lehtonen	Miettinen	1-1-0	3-13	9-12	57	69	9	8	11,843
3 4	10/16 10/18	NJ BUF	0-1 Loss 3-2 SOW	2	Lehtonen Lehtonen	Rolston	1-2-0 2-2-0	3-18 3-24	11-15 16-21	82 119	104 134	9 12	9 11	11,293 14,091
5	10/28	PHI	0-7 Loss	4	Lehtonen	Lupul	2-3-0	3-28	18-26	143	165	12	18	13,207
6	11/2	FLA	5-3 Win	6	Pavelec	Little	3-3-0	4-32	20-29	174	186	17	21	10,584
7 8	11/6 11/14	NYI CAR	4-3 Win 3-2 Win	8 10	Pavelec Hedberg	Enstrom Kozlov	4-3-0 5-3-0	5-36 6-43	24-34 28-40	201 226	213 242	21 24	24 26	14,122 16,128
9	11/20	PIT	2-3 Loss	10	Pavelec	Sykora	5-4-0	7-47	31-44	249	273	26	29	13,391
10	11/22	CBJ	0-2 Loss	10	Pavelec	Nash	5-5-0	7-49	34-47	264	304	26	31	15,561
11 12	11/28 11/30	NSH STL	3-4 OTL 2-4 Loss	11 11	Hedberg Pavelec	Suter Boves	5-5-1 5-6-1	7-53 7-55	37-50 39-54	289 319	330 377	29 31	35 39	15,022 14,078
13	12/10	NYR	2-4 LOSS 2-3 OTL	12	Hedberg	Gomez	5-6-2	7-59	40-55	348	410	33	42	13.704
14	12/12	BOS	3-7 Loss	12	Pavelec/Hedberg	Ryder	5-7-2	9-63	41-58	381	435	36	49	15,818
15 16	12/18 12/20	PIT TB	3-6 Loss 4-3 Win	12 14	Pavelec/Hedberg Lehtonen	Satan Crabb	5-8-2 6-8-2	10-68 11-72	42-61 46-67	412 442	455 494	39 43	55 58	15,124 14.395
17	12/22	TOR	2-6 Loss	14	Lehtonen	Stajan	6-9-2	11-74	50-72	463	532	45	64	16,413
18	12/26	CAR	4-5 Loss	14	Hedberg	Staal	6-10-2	14-77	53-76	494	571	49	69	16,012
19 20	12/28 1/2	BOS VAN	1-2 Loss 4-3 SOW	14 16	Lehtonen Lehtonen	Ryder	6-11-2 7-11-2	14-82 15-87	58-81 60-84	527 564	599 637	50 54	71 74	16,835 14,902
21	1/4	TB	1-4 Loss	16	Lehtonen	St. Louis	7-11-2	15-89	62-88	592	672	55	78	10,750
22	1/14	OTT	2-3 Loss	16	Lehtonen	McAmmond	7-13-2	16-91	65-93	623	702	57	81	14,163
23 24	1/16 1/20	TOR MTL	4-3 OTW 4-2 Win	18 20	Hedberg/Lehtonen Lehtonen	Peverley Peverley	8-13-2 9-13-2	16-95 16-98	68-97 69-99	661 685	719 755	61 65	84 86	15,619 13,076
25	1/20	NYI	4-2 VVIII 4-5 Loss	20	Lehtonen/Hedberg	Okposo	9-13-2	17-102	72-102	722	788	69	91	15,200
26	2/6	NJ	1-5 Loss	20	Lehtonen/Hedberg	Madden	9-15-2	17-109	77-108	754	819	70	96	17,069
27	2/8	PHI	2-3 Loss	20	Hedberg	Carter	9-16-2	19-115	80-112	785	842	72	99	14,175
28 29	2/11 2/24	CHI COL	1-3 Loss 4-3 Win	20 22	Lehtonen Lehtonen	Toews Peverley	9-17-2 10-17-2	20-119 20-124	81-115 86-121	822 848	870 903	73 77	102 105	14,029 12,101
30	2/28	CAR	5-3 Win	24	Lehtonen	Peverley	11-17-2	21-127	89-125	880	938	82	108	17,796
31	3/3	FLA	3-4 Loss	24	Lehtonen	Zednik	11-18-2	21-129	92-128	910	972	85	112	10,329
32 33	3/6 3/8	MTL CGY	2-0 Win 5-2 Win	26 28	Lehtonen Lehtonen	Little Thorburn	12-18-2 13-18-2	22-137 23-145	97-133 102-138	938 958	997 1026	87 92	112 114	14,813 13,469
34	3/16	WSH	5-2 Win	30	Lehtonen	Kozlov	14-18-2	26-149	102-130	983	1076	92 97	115	13,469
35	3/20	DET	3-6 Loss	30	Lehtonen	Franzen	14-19-2	28-155	109-146	1017	1114	100	121	18,545
36	3/26	NYR	5-4 SOW	32	Lehtonen/Hedberg		15-19-2	28-158	117-156	1047	1141	105	125	13,157
37 38	3/28 4/1	OTT BUF	6-3 Win 3-2 OTW	34 36	Hedberg Hedberg	Reasoner Kovlachuk	16-19-2 17-19-2	30-166 30-169	121-162 125-168	1079 1109	1162 1194	111 114	128 130	17,053 15,038
39	4/7	WSH	2-4 Loss	36	Pavelec	Semin	17-20-2	30-175	126-169	1140	1220	116	134	16,027
40	4/9	FLA	2-3 Loss	36	Hedberg	Booth	17-21-2	31-180	133-177	1165	1251	118	137	15,738
41	4/11	TB	6-2 Win	38	Lehtonen	Kovalchuk	18-21-2	33-187	137-182	1191	1286	124	139	17,122
	AD	0	Decult	пте	Caslis(s)	CW Cool	Dagard	DD.	DΙ	er.	64	CE	C 4	Attand
No 1	Date	Opponent	Result	PTS 1	Goalie(s)	GW Goal	Record	PP 0-5	PK 5-5	SF	SA	GF 2	GA 3	Attend. 18 401
No 1 2	Date 10/11 10/21	@ FLA @ TB	2-3 OTL 2-3 OTL	1 2	Goalie(s) Lehtonen/Hedberg Lehtonen	Booth Lecavalier	0-0-1 0-0-2	0-5 0-8	5-5 9-10	33 66	39 77	2	3 6	18,401 13,922
No 1 2 3	Date 10/11 10/21 10/24	@ FLA @ TB @ DET	2-3 OTL 2-3 OTL 3-5 Loss	1 2 2	Lehtonen/Hedberg Lehtonen Lehtonen	Booth Lecavalier Zetterberg	0-0-1 0-0-2 0-1-2	0-5 0-8 1-15	5-5 9-10 12-14	33 66 99	39 77 123	2 4 7	3 6 11	18,401 13,922 20,066
No 1 2 3 4	10/11 10/21 10/24 10/25	@ FLA @ TB @ DET @ BOS	2-3 OTL 2-3 OTL 3-5 Loss 4-5 Loss	1 2 2 2	Lehtonen/Hedberg Lehtonen Lehtonen Hedberg	Booth Lecavalier Zetterberg Lucic	0-0-1 0-0-2 0-1-2 0-2-2	0-5 0-8 1-15 4-19	5-5 9-10 12-14 15-19	33 66 99 131	39 77 123 156	2 4 7 11	3 6 11 16	18,401 13,922 20,066 16,044
No 1 2 3	Date 10/11 10/21 10/24	@ FLA @ TB @ DET @ BOS @ NYR @ NJ	2-3 OTL 2-3 OTL 3-5 Loss	1 2 2	Lehtonen/Hedberg Lehtonen Lehtonen Hedberg Lehtonen	Booth Lecavalier Zetterberg	0-0-1 0-0-2 0-1-2	0-5 0-8 1-15	5-5 9-10 12-14	33 66 99	39 77 123	2 4 7 11 13 14	3 6 11 16 19 25	18,401 13,922 20,066 16,044 18,200 14,958
No 1 2 3 4 5 6 7	Date 10/11 10/21 10/24 10/25 10/30 11/1 11/7	@ FLA @ TB @ DET @ BOS @ NYR @ NJ @ BUF	2-3 OTL 2-3 OTL 3-5 Loss 4-5 Loss 2-3 Loss 1-6 Loss 5-4 OTW	1 2 2 2 2 2 2 4	Lehtonen/Hedberg Lehtonen Lehtonen Hedberg Lehtonen Hedberg/Pavelec Hedberg	Booth Lecavalier Zetterberg Lucic Girardi Elias Williams	0-0-1 0-0-2 0-1-2 0-2-2 0-3-2 0-4-2 1-4-2	0-5 0-8 1-15 4-19 5-23 5-25 7-28	5-5 9-10 12-14 15-19 20-25 24-30 25-33	33 66 99 131 160 180 206	39 77 123 156 189 221 253	2 4 7 11 13 14	3 6 11 16 19 25 29	18,401 13,922 20,066 16,044 18,200 14,958 18,466
No 1 2 3 4 5 6 7 8	Date 10/11 10/21 10/24 10/25 10/30 11/1 11/7 11/9	@ FLA @ TB @ DET @ BOS @ NYR @ NJ @ BUF @ CAR	2-3 OTL 2-3 OTL 3-5 Loss 4-5 Loss 2-3 Loss 1-6 Loss 5-4 OTW 5-2 Win	1 2 2 2 2 2 2 4 6	Lehtonen/Hedberg Lehtonen Lehtonen Hedberg Lehtonen Hedberg/Pavelec Hedberg Hedberg	Booth Lecavalier Zetterberg Lucic Girardi Elias Williams Williams	0-0-1 0-0-2 0-1-2 0-2-2 0-3-2 0-4-2 1-4-2 2-4-2	0-5 0-8 1-15 4-19 5-23 5-25 7-28 8-31	5-5 9-10 12-14 15-19 20-25 24-30 25-33 29-37	33 66 99 131 160 180 206 228	39 77 123 156 189 221 253 290	2 4 7 11 13 14 19 24	3 6 11 16 19 25 29 31	18,401 13,922 20,066 16,044 18,200 14,958 18,466 12,398
No 1 2 3 4 5 6 7	Date 10/11 10/21 10/24 10/25 10/30 11/1 11/7	@ FLA @ TB @ DET @ BOS @ NYR @ NJ @ BUF @ CAR @ PHI	2-3 OTL 2-3 OTL 3-5 Loss 4-5 Loss 2-3 Loss 1-6 Loss 5-4 OTW	1 2 2 2 2 2 2 4	Lehtonen/Hedberg Lehtonen Lehtonen Hedberg Lehtonen Hedberg/Pavelec Hedberg	Booth Lecavalier Zetterberg Lucic Girardi Elias Williams	0-0-1 0-0-2 0-1-2 0-2-2 0-3-2 0-4-2 1-4-2 2-4-2 2-5-2	0-5 0-8 1-15 4-19 5-23 5-25 7-28	5-5 9-10 12-14 15-19 20-25 24-30 25-33	33 66 99 131 160 180 206	39 77 123 156 189 221 253	2 4 7 11 13 14	3 6 11 16 19 25 29	18,401 13,922 20,066 16,044 18,200 14,958 18,466
No 1 2 3 4 5 6 7 8 9 10	Date 10/11 10/21 10/24 10/25 10/30 11/1 11/7 11/9 11/16 11/25 11/26	@ FLA @ TB @ DET @ BOS @ NYR @ NJ @ BUF @ CAR @ PHI @ TOR @ WSH	2-3 OTL 2-3 OTL 3-5 Loss 4-5 Loss 2-3 Loss 1-6 Loss 5-4 OTW 5-2 Win 3-4 Loss 6-3 Win 3-5 Loss	1 2 2 2 2 2 2 4 6 6 8 8	Lehtonen/Hedberg Lehtonen Lehtonen Hedberg Lehtonen Hedberg/Pavelec Hedberg Hedberg Hedberg Hedberg Pavelec	Booth Lecavalier Zetterberg Lucic Girardi Elias Williams Williams Lupul Kovalchuk Ovechkin	0-0-1 0-0-2 0-1-2 0-2-2 0-3-2 0-4-2 1-4-2 2-4-2 2-5-2 3-5-2 3-6-2	0-5 0-8 1-15 4-19 5-23 5-25 7-28 8-31 8-33 9-37 11-40	5-5 9-10 12-14 15-19 20-25 24-30 25-33 29-37 31-40 35-45 37-49	33 66 99 131 160 180 206 228 260 290 308	39 77 123 156 189 221 253 290 322 357 390	2 4 7 11 13 14 19 24 27 33 36	3 6 11 16 19 25 29 31 35 38 43	18,401 13,922 20,066 16,044 18,200 14,958 18,466 12,398 19,437 19,297 18,277
No 1 2 3 4 5 6 7 8 9 10 11 12	Date 10/11 10/21 10/24 10/25 10/30 11/1 11/7 11/9 11/16 11/25 11/26 12/2	@ FLA @ TB @ DET @ BOS @ NYR @ NJ @ BUF @ CAR @ PHI @ TOR @ WSH @ MTL	2-3 OTL 2-3 OTL 3-5 Loss 4-5 Loss 2-3 Loss 1-6 Loss 5-4 OTW 5-2 Win 3-4 Loss 6-3 Win 3-5 Loss 4-5 Loss	1 2 2 2 2 2 2 2 4 6 6 8 8 8	Lehtonen/Hedberg Lehtonen Lehtonen Hedberg Lehtonen Hedberg/Pavelec Hedberg	Booth Lecavalier Zetterberg Lucic Girardi Elias Williams Williams Lupul Kovalchuk Ovechkin Lang	0-0-1 0-0-2 0-1-2 0-2-2 0-3-2 0-4-2 1-4-2 2-4-2 2-5-2 3-5-2 3-6-2 3-7-2	0-5 0-8 1-15 4-19 5-23 5-25 7-28 8-31 8-33 9-37 11-40 12-43	5-5 9-10 12-14 15-19 20-25 24-30 25-33 29-37 31-40 35-45 37-49 39-52	33 66 99 131 160 180 206 228 260 290 308 334	39 77 123 156 189 221 253 290 322 357 390 423	2 4 7 11 13 14 19 24 27 33 36 40	3 6 11 16 19 25 29 31 35 38 43 48	18,401 13,922 20,066 16,044 18,200 14,958 18,466 12,398 19,437 19,297 18,277 21,273
No 1 2 3 4 5 6 7 8 9 10 11 12 13	Date 10/11 10/21 10/24 10/25 10/30 11/1 11/7 11/9 11/16 11/25 11/26 12/2 12/3	@ FLA @ TB @ DET @ BOS @ NYR @ NJ @ BUF @ CAR @ PHI @ TOR @ WSH @ MTL @ OTT	2-3 OTL 2-3 OTL 3-5 Loss 4-5 Loss 2-3 Loss 1-6 Loss 5-4 OTW 5-2 Win 3-4 Loss 6-3 Win 3-5 Loss 1-5 Loss	1 2 2 2 2 2 2 2 4 6 6 8 8 8 8	Lehtonen/Hedberg Lehtonen Lehtonen Hedberg Lehtonen Hedberg/Pavelec Hedberg/Pavelec Hedberg Hedberg Hedberg Hedberg Pavelec Hedberg Pavelec Pavelec	Booth Lecavalier Zetterberg Lucic Girardi Elias Williams Williams Lupul Kovalchuk Ovechkin	0-0-1 0-0-2 0-1-2 0-2-2 0-3-2 0-4-2 1-4-2 2-4-2 2-5-2 3-6-2 3-7-2 3-8-2	0-5 0-8 1-15 4-19 5-23 5-25 7-28 8-31 8-33 9-37 11-40 12-43 12-49	5-5 9-10 12-14 15-19 20-25 24-30 25-33 29-37 31-40 35-45 37-49 39-52 40-55	33 66 99 131 160 180 206 228 260 290 308 334 357	39 77 123 156 189 221 253 290 322 357 390 423 457	2 4 7 11 13 14 19 24 27 33 36 40 41	3 6 11 16 19 25 29 31 35 38 43 48 53	18,401 13,922 20,066 16,044 18,200 14,958 18,466 12,398 19,437 19,297 18,277 21,273 17,215
No 1 2 3 4 5 6 7 8 9 10 11 12 13 14 15	Date 10/11 10/21 10/24 10/25 10/30 11/1 11/7 11/9 11/16 11/25 11/26 12/2 12/3 12/6 12/13	@ FLA @ TB @ BOS @ NYR @ NJ @ BUF @ CAR @ TOR @ WSH @ OTT @ WSH @ OTT ONYI @ BOS	2-3 OTL 2-3 OTL 3-5 Loss 4-5 Loss 2-3 Loss 1-6 Loss 5-4 OTW 5-2 Win 3-4 Loss 4-5 Loss 4-5 Loss 1-5 Loss 1-5 Loss 1-5 Loss 1-5 Loss 2-4 Loss	1 2 2 2 2 2 4 6 6 8 8 8 8 10	Lehtonen/Hedberg Lehtonen Lehtonen Hedberg Lehtonen Hedberg/Pavelec Hedberg Hedberg Hedberg Pavelec Hedberg Pavelec Hedberg Pavelec Hedberg	Booth Lecavalier Zetterberg Lucic Girardi Elias Williams Williams Lupul Kovalchuk Ovechkin Lang Spezza Kovalchuk Wideman	0-0-1 0-0-2 0-1-2 0-2-2 0-3-2 0-4-2 1-4-2 2-4-2 2-5-2 3-5-2 3-6-2 3-7-2 3-8-2 4-9-2	0-5 0-8 1-15 4-19 5-23 5-25 7-28 8-31 8-33 9-37 11-40 12-43 13-58 13-60	5-5 9-10 12-14 15-19 20-25 24-30 25-33 29-37 31-40 35-45 37-49 39-52 40-55 44-60 47-65	33 66 99 131 160 180 206 228 260 290 308 334 357 374 396	39 77 123 156 189 221 253 290 322 357 390 423 457 486 515	2 4 7 11 13 14 19 24 27 33 36 40 41 46 48	3 6 11 16 19 25 29 31 35 38 43 48 53 54 58	18,401 13,922 20,066 16,044 18,200 14,958 18,466 12,398 19,437 19,297 21,273 17,215 14,174 17,565
No 1 2 3 4 5 6 7 8 9 10 11 12 13 14 15 16	Date 10/11 10/21 10/24 10/25 10/30 11/1 11/7 11/9 11/16 11/25 11/26 12/2 12/3 12/16	@ FLA @ TB @ BOS NYR @ NJ @ BUF @ CAR @ PHI R WSH MTL NYI @ OTT WSH @ OTT @ OTT @ OTT	2-3 OTL 2-3 OTL 3-5 Loss 4-5 Loss 4-5 Loss 5-4 OTW 5-2 Win 3-4 Loss 6-3 Win 3-5 Loss 4-5 Loss 1-5 Loss 4-5 Loss 4-5 Loss 4-7 Loss 4-8 Loss 4-9 Loss	1 2 2 2 2 2 2 4 6 6 8 8 8 8 10 10	Lehtonen/Hedberg Lehtonen Lehtonen Hedberg Lehtonen Hedberg/Pavelec Hedberg Hedberg Hedberg Hedberg Hedberg Pavelec Hedberg Pavelec Hedberg Pavelec Hedberg Pavelec Hedberg Pavelec Hedberg Hedberg Pavelec	Booth Lecavalier Zetterberg Lucic Girardi Elias Williams Williams Lupul Kovalchuk Ovechkin Lang Spezza Kovalchuk Wideman Armstrong	0-0-1 0-0-2 0-1-2 0-2-2 0-3-2 0-4-2 1-4-2 2-5-2 3-6-2 3-7-2 3-8-2 4-9-2 5-9-2	0-5 0-8 1-15 4-19 5-23 5-25 7-28 8-31 8-33 11-40 12-43 12-49 13-58 13-60 16-66	5-5 9-10 12-14 15-19 20-25 24-30 25-33 29-37 31-40 35-45 37-49 39-52 40-55 44-60 47-65 51-69	33 66 99 131 160 206 228 260 290 308 334 357 374 396 421	39 77 123 156 189 221 253 290 322 357 390 423 457 486 515 544	2 4 7 11 13 14 19 24 27 33 36 40 41 46 48 52	3 6 11 16 19 25 29 31 35 38 43 48 53 54 58 59	18,401 13,922 20,066 16,044 18,200 14,958 18,466 12,398 19,437 19,297 18,277 21,273 17,215 14,174 17,565 18,746
No 1 2 3 4 5 6 7 8 9 10 11 12 13 14 15 16 17	Date 10/11 10/21 10/24 10/24 10/25 10/30 11/1 11/7 11/9 11/16 11/25 12/2 12/3 12/16 12/13 12/16 12/23	@ FLA @ TB @ DET @ DET @ BOS @ NYJ @ BUF CAR @ PHO @ CAR @ PHO @ WSH @ MTL @ NYI @ BOS @ OTT @ NYI	2-3 OTL 2-3 OTL 3-5 Loss 1-6 Loss 5-4 OTW 5-2 Uss 6-3 Win 3-4 Loss 4-5 Loss 1-5 Loss 1-5 Loss 5-1 Win 2-4 Loss 4-1 Win 4-2 Win	1 2 2 2 2 2 2 4 6 6 8 8 8 8 10 11 12 14	Lehtonen/Hedberg Lehtonen Lehtonen Hedberg Lehtonen Hedberg/Pavelec Hedberg Hedberg Hedberg Hedberg Pavelec Hedberg Pavelec Hedberg Pavelec Hedberg Pavelec Hedberg Hedberg Pavelec Hedberg Hedberg Hedberg Hedberg Hedberg	Booth Lecavalier Zetterberg Lucic Girardi Elias Williams Williams Lupul Kovalchuk Ovechkin Lang Spezza Kovalchuk Wideman	0-0-1 0-0-2 0-1-2 0-2-2 0-3-2 0-4-2 1-4-2 2-5-2 3-5-2 3-7-2 3-8-2 4-9-2 5-9-2 6-9-2	0-5 0-8 1-15 4-19 5-23 5-25 7-28 8-31 8-33 9-37 11-40 12-49 13-58 13-60 16-66 17-69	5-5 9-10 12-14 15-19 20-25 24-30 25-33 29-37 31-40 35-45 37-49 39-52 40-55 44-60 47-65 51-69 54-72	33 66 99 131 160 206 228 260 290 308 334 357 374 396 421 448	39 77 123 156 189 221 253 290 322 357 390 423 457 486 515 544 569	2 4 7 11 13 14 19 24 27 33 36 40 41 46 48 52 56	3 6 11 16 19 25 29 31 35 38 43 48 53 54 58 59 61	18,401 13,922 20,066 16,044 18,200 14,958 18,466 12,398 19,437 19,297 21,273 17,215 14,174 17,565 18,746 14,227
No 1 2 3 4 5 6 7 8 9 10 11 12 13 14 15 16 17 18 19	Date 10/11 10/24 10/25 10/30 11/1 11/7 11/9 11/16 11/25 11/26 12/2 12/3 12/16 12/13 12/16 12/23 12/13 12/16 12/23 12/30 12/31	@ FLA	2-3 OTL 2-3 OTL 3-5 Loss 4-5 Loss 4-5 Loss 1-6 Loss 5-4 OTW 5-2 Win 3-4 Loss 6-3 Win 2-4 Loss 4-5 Loss 4-5 Loss 4-1 Win 4-2 Win 3-4 OTL 1-3 Loss 4-1 Loss 4-	1 2 2 2 2 2 4 6 6 8 8 8 10 10 12 14 15 15	Lehtonen/Hedberg Lehtonen Lehtonen Hedberg Lehtonen Hedberg/Pavelec Hedberg Hedberg Hedberg Hedberg Hedberg Pavelec Hedberg Pavelec Hedberg Pavelec Hedberg Pavelec Hedberg Hedberg Hedberg Hedberg Lehtonen	Booth Lecavalier Lecavalier Zetterberg Lucic Girardi Elilas Williams Williams Lupul Kovalchuk Ovechkin Lang Spezza Kovalchuk Wideman Armstrong Little Kubina Samsonov	0-0-1 0-0-2 0-1-2 0-2-2 0-3-2 0-4-2 1-4-2 2-5-2 3-5-2 3-7-2 3-8-2 4-8-2 5-9-2 6-9-3 6-10-3	0-5 0-8 1-15 4-19 5-23 5-25 7-28 8-31 8-33 9-37 11-40 12-43 12-49 13-58 13-60 16-66 17-69 19-73 20-77	5-5 9-10 12-14 15-19 20-25 24-30 25-33 29-37 31-40 35-45 37-49 39-55 44-60 47-65 51-69 54-72 56-75 59-79	33 66 99 131 160 180 206 228 260 290 308 334 357 374 396 421 448 480 501	39 77 123 156 189 221 253 290 322 357 390 423 457 486 515 544 569 616 644	2 4 7 11 13 14 19 24 27 33 36 40 41 46 48 52 56 59 60	3 6 11 16 19 25 29 31 35 38 43 48 53 54 58 59 61 65 68	18,401 13,922 20,066 16,044 18,200 14,958 18,466 12,398 19,437 19,297 21,273 17,215 14,174 14,227 19,260 18,137
No 1 2 3 4 5 6 7 8 9 10 11 12 13 14 15 16 17 18 19 20	Date 10/11 10/24 10/25 10/30 11/1 11/7 11/16 11/25 11/26 12/2 12/3 12/6 12/13 12/16 12/23 12/31 12/31	@ FLA B TET	2-3 OTL 2-3 OTL 3-5 Loss 4-5 Loss 2-3 Loss 5-4 OTW 5-2 Win 3-4 Loss 4-5 Loss 5-1 Win 2-4 Loss 5-1 Win 4-2 Win 4-1 Win 4-2 Win 4-3 Loss 1-3 Loss 1-4 Loss 1-5 Loss 1-5 Loss 1-5 Loss 1-5 Loss 1-5 Loss 1-5 Loss 1-7 Loss 1-7 Loss 1-7 Loss 1-8	1 2 2 2 2 4 6 6 8 8 8 10 10 12 14 15 15	Lehtonen/Hedberg Lehtonen Lehtonen Hedberg Lehtonen Hedberg/Pavelec Hedberg Hedberg Hedberg Pavelec Hedberg Pavelec Hedberg Pavelec Hedberg Pavelec Hedberg Hedberg Pavelec Hedberg Hedberg Lehtonen Lehtonen	Booth Lecavalier Lecavalier Zetterberg Lucic Girardi Elilas Williams Williams Lupul Kovalchuk Ovechkin Lang Spezza Kovalchuk Wideman Armstrong Little Kubina Samsonov Sykora	0-0-1 0-0-2 0-1-2 0-2-2 0-3-2 0-4-2 1-4-2 2-5-2 3-5-2 3-6-2 4-8-2 4-9-2 6-9-3 6-10-3	0-5 0-8 1-15 4-19 5-23 5-25 7-28 8-31 8-33 11-40 12-43 13-58 13-60 16-66 17-69 19-73 20-77 21-81	5-5 9-10 12-14 15-19 20-25 24-30 25-33 31-40 35-45 37-49 39-52 40-55 41-65 51-69 54-72 56-75 59-79 63-85	33 66 99 131 160 180 206 228 260 290 308 334 357 374 396 421 448 480 501 529	39 777 123 156 189 221 253 290 322 357 390 423 457 486 515 544 569 616 644 673	2 4 7 11 13 14 19 24 27 33 36 40 41 46 48 52 56 59 60 61	3 6 11 16 19 25 29 31 35 38 43 48 53 54 58 59 61 65 68 71	18,401 13,922 20,066 16,044 18,200 14,958 18,466 12,398 19,437 19,297 18,277 21,273 17,215 14,174 17,565 14,227 19,260 18,137 16,975
No 1 2 3 4 5 6 6 7 8 9 10 11 12 13 14 15 16 17 18 19 19 20 20 21	Date 10/11 10/24 10/25 10/30 11/1 11/7 11/16 11/25 11/26 12/23 12/16 12/13 12/16 12/23 12/30 12/31 1/6 11/8	@ FLA @ TB BOS R NYR B BUF R OP TOR B TOR B OTTI B OF TOR B OTTI B OT	2-3 OTL 2-3 OTL 3-5 Loss 4-5 Loss 4-5 Loss 5-4 OTW 5-2 Win 3-4 Loss 6-3 Win 3-5 Loss 4-1 Win 4-2 Win 2-4 Loss 4-1 Usin 4-2 Win 3-4 OSS 4-1 Usin 4-2 Win 3-4 OSS 4-1 Usin 4-2 Win 4-2 Win 4-2 Win 4-2 Win 4-3 Loss 4-1 Usin 4-2 Win 4-3 Loss 4-1 Usin 4-2 Win 4-2 Win 4-3 Loss 4-1 Usin 4-2 Win 4-2 Win 4-3 Loss 4-1 Usin 4-2 Win 4-2 Win 4-3 Loss 4-1 Usin 4-2 Win 4-3 Loss 4-1 Usin 4-2 Win 4-3 Loss 4-1 Usin 4-2 Win 4-3 Loss 4-1 Usin 4-2 Win 4-2 Win 4-3 Loss 4-1 Usin 4-2 Win 4-3 Usin 4-4 Usin 4-4 Win 4-4 W	1 2 2 2 2 2 4 6 6 8 8 8 10 11 12 14 15 15 17	Lehtonen/Hedberg Lehtonen Lehtonen Hedberg Lehtonen Hedberg/Pavelec Hedberg Hedberg Hedberg Hedberg Hedberg Hedberg Pavelec Hedberg Pavelec Hedberg Pavelec Hedberg Hedberg Hedberg Hedberg Hedberg Lebtonen Lehtonen Lehtonen	Booth Lecavalier Zetterberg Lucic Girardi Elias Williams Lupul Kovalchuk Ovechkin Lang Spezza Kovalchuk Wideman Armstrong Little Kubina Samsonov Sykora	0-0-1 0-0-2 0-1-2 0-2-2 0-3-2 1-4-2 2-4-2 2-5-2 3-6-2 3-7-2 4-9-2 6-9-3 6-10-3 6-11-3 7-11-3	0-5 0-8 1-15 4-19 5-23 5-25 7-28 8-31 8-33 9-37 11-40 12-43 12-43 13-58 13-60 16-66 17-69 19-73 20-77 21-81 22-86	5-5 9-10 12-14 15-19 20-25 24-30 25-33 29-37 31-40 35-45 37-49 40-55 44-65 51-69 54-75 56-75 59-79 63-85 70-92	33 66 99 131 160 180 206 228 260 290 308 334 357 374 396 421 448 480 501 529 553	39 777 123 156 189 221 253 290 322 357 390 423 457 486 515 544 569 616 644 673 702	2 4 7 11 13 14 19 24 27 33 36 40 41 46 48 52 56 59 60 61 65	3 6 11 16 19 25 29 31 35 38 43 48 53 54 58 59 61 65 68 71 71	18,401 13,922 20,066 16,044 18,200 14,958 19,437 19,297 18,277 21,273 17,215 14,174 17,565 18,746 14,227 19,260 18,137 16,975 16,489
No 1 2 3 4 5 6 7 8 9 10 11 12 13 14 15 16 17 18 19 20 21 22 22 23	Date 10/11 10/24 10/24 10/25 10/30 11/1 11/7 11/9 11/16 11/26 12/23 12/16 12/23 12/16 12/23 12/30 12/30 12/31 1/6 1/8 1/10 1/17	@ FIA	2-3 OTL 2-3 OTL 3-5 Loss 4-5 Loss 4-5 Loss 5-4 OTW 5-4 OTW 3-4 Loss 4-5 Loss 4-5 Loss 4-1 Win 2-4 Loss 4-1 Win 3-4 OTL 1-3 Loss 4-0 Win 4-8 Loss 4-0 Win 4-8 Loss 4-0 Win 4-8 Loss 4-0 Win 4-8 Loss 4-0 Win 4-8 Loss 4-7 Vin 3-7 Vin 3-7 Vin 3-7 Vin 3-7 Vin 3-8 Loss 4-1 Vin 3-8 Loss 4-1 Vin 3-8 Loss 4-1 Vin 3-8 Loss 4-1 Vin 3-8 Loss 4-1 Vin 3-8 Loss 4-0 Vin 3-8 Loss 4-1 Vin 3-8 Loss 4-0 Vin 4-8 Loss 4-0 Vin 4-0 Vin	1 2 2 2 2 2 4 6 6 8 8 8 10 12 14 15 15 17 17	Lehtonen/Hedberg Lehtonen Lehtonen Hedberg Lehtonen Hedberg/Pavelec Hedberg Hedberg Hedberg Pavelec Hedberg Pavelec Hedberg Pavelec Hedberg Pavelec Hedberg Hedberg Pavelec Hedberg Hedberg Lehtonen Lehtonen	Booth Lecavalier Lecavalier Zetterberg Lucic Girardi Elilas Williams Williams Lupul Kovalchuk Ovechkin Lang Spezza Kovalchuk Wideman Armstrong Little Kubina Samsonov Sykora	0-0-1 0-0-2 0-1-2 0-2-2 0-3-2 1-4-2 2-4-2 2-5-2 3-6-2 3-7-2 4-8-2 4-9-2 6-9-3 6-10-3 7-11-3 7-11-3 7-12-3	0-5 0-8 1-15 4-19 5-25 7-28 8-31 13-40 12-43 12-49 13-58 13-60 16-66 17-69 19-73 20-77 21-81 22-86 23-91 23-93	5-5 9-10 12-14 15-19 20-25 24-30 25-33 31-40 35-45 35-45 40-65 44-60 47-65 51-69 54-75 56-75 59-79 63-85 70-92 74-96	33 66 99 131 160 180 206 228 260 290 308 334 357 374 448 480 501 529 553 585 617	39 777 123 156 189 221 253 290 322 357 390 423 457 486 515 544 569 616 644 673 702 731 764	2 4 7 11 13 14 19 24 27 33 36 40 41 46 48 52 56 59 60 61 65 69 76	3 6 11 16 19 25 29 31 35 38 43 48 53 54 59 61 65 68 71 71 79 81	18,401 13,922 20,066 16,044 18,200 14,958 18,466 12,398 19,297 18,277 21,273 17,215 14,174 17,565 18,746 18,297 19,290 18,137 16,975 16,489 14,323 17,113
No 1 2 3 4 5 6 7 8 9 10 11 12 13 14 15 16 17 18 19 20 21 22 23 24 24 25 26 26 27 27 27 28 28 29 20 20 20 20 20 20 20 20 20 20 20 20 20	Date 10/11 10/24 10/24 10/25 10/30 11/17 11/9 11/16 11/26 12/2 12/3 12/6 12/13 12/16 12/23 12/30 12/31 1/6 1/8 1/10 1/17	@ FLA	2-3 OTL 2-3 OTL 3-5 Loss 4-5 Loss 2-3 Loss 1-6 Loss 5-4 OTW 5-5-2 Win 3-4 Loss 6-3 Loss 5-1 Win 2-4 Loss 5-1 Win 4-2 Win 3-4 Loss 5-1 Loss 1-3 Loss 4-5 Loss 1-3 Loss 4-5 Loss 5-1 Win 4-2 Win 3-4 Loss 6-3 Win 4-2 Win 4-3 Loss 4-5 Loss 5-1 Loss 5-1 Loss 5-1 Loss 5-1 Loss 5-1 Win 4-2 Win 4-2 Win 4-2 Win 4-2 Win 4-2 Win 4-3 Loss 6-3	1 2 2 2 2 2 4 6 6 8 8 8 10 12 14 15 15 17 17 17 19 19	Lehtonen/Hedberg Lehtonen Lehtonen Hedberg Lehtonen Hedberg/Pavelec Hedberg Hedberg Hedberg Hedberg Hedberg Pavelec Hedberg Pavelec Hedberg Hedberg Pavelec Hedberg Lehtonen Lehtonen Lehtonen Lehtonen Lehtonen Lehtonen	Booth Lecavalier Zetterberg Lucic Girardi Elias Williams Lupul Kovalchuk Ovechkin Lang Spezza Kovalchuk Wideman Armstrong Little Kubina Samsonov Sykora Armstrong Stillman Kovalchuk Kovalchuk Kovalchuk Kovalchuk Kukina	0-0-1 0-0-2 0-1-2 0-2-2 0-3-2 1-4-2 2-4-2 2-5-2 3-5-2 3-7-2 3-8-2 4-9-2 5-9-2 6-9-3 6-10-3 6-11-3 7-11-3 7-12-3 8-12-3 8-13-3	0-5 0-8 1-15 4-19 5-25 7-28 8-31 12-49 13-58 13-60 16-66 17-69 19-73 20-77 21-81 22-86 23-91 23-93 23-97	9-10 12-14 15-19 20-25 24-30 25-33 29-37 31-40 35-25 40-55 44-60 47-69 54-72 56-75 59-79 63-85 70-92 74-96 79-102 83-106	33 66 99 131 160 206 228 260 308 334 357 374 396 421 448 480 501 529 553 585 617 648	39 777 123 156 189 221 253 290 322 357 390 423 457 486 515 544 569 616 644 673 702 731 764 797	2 4 7 11 13 14 19 24 27 33 36 40 41 46 48 52 56 59 60 61 65 69 79	3 6 11 16 19 25 29 31 35 38 43 48 53 54 58 59 61 71 71 71 71 81 86	18,401 13,922 20,066 16,044 18,200 14,958 18,466 12,398 19,437 19,297 18,277 21,273 17,215 14,174 17,565 18,746 14,227 16,459 16,459 14,323 17,113 19,766
No 1 2 3 4 5 6 7 8 9 10 11 12 13 14 15 16 17 18 19 20 21 22 22 23 24 25 25 26 27 27 28 28 29 20 20 21 21 22 22 23 24 24 25 26 26 27 27 28 27 28 27 28 27 28 27 28 27 28 28 28 28 28 28 28 28 28 28 28 28 28	Date 10/11 10/21 10/24 10/24 10/25 10/30 11/17 11/7 11/9 11/16 11/25 11/26 12/23 12/16 12/23 12/16 12/23 12/16 12/23 12/16 12/23 12/31 1/6 18 1/10 1/17 1/27	@ FLA FLA FLB	2-3 OTL 2-3 OTL 3-5 Loss 4-5 Loss 2-3 Loss 2-3 Loss 5-4 OTW 3-4 Loss 4-5 Loss 4-5 Loss 4-5 Loss 4-5 Loss 4-5 Loss 4-5 Loss 4-1 Win 4-2 Win 4-2 Win 4-2 Win 4-2 Win 4-2 Win 4-2 Win 4-2 Loss 4-3 Loss 1-3 Loss 7-2 Win 2-4 Loss 4-5 Loss 1-3 Loss 1-3 Loss 1-4 Loss 1-5 Loss 1-7 Loss 1-8 Loss 1-8 Loss 1-8 Loss 1-9 L	1 2 2 2 2 2 2 2 4 6 6 8 8 8 8 10 10 11 15 15 15 17 17 17 19 19 19 19 19 19 19 19 19 19 19 19 19	Lehtonen/Hedberg Lehtonen Lehtonen Lehtonen Hedberg Lehtonen Hedberg/Pavelec Hedberg Hedberg Hedberg Hedberg Hedberg Pavelec Hedberg Pavelec Hedberg Pavelec Hedberg Lehtonen	Booth Lecavalier Zetterberg Lucic Girardi Girardi Elias Williams Williams Lupul Kovalchuk Ovechkin Lang Spezza Kovalchuk Wideman Armstrong Stillman Kovalchuk Samsonov Sykora Armstrong Stillman Krovalchuk Knuble Lehtinen	0-0-1 0-0-2 0-1-2 0-1-2 0-2-2 0-4-2 1-4-2 2-5-2 3-5-2 3-5-2 3-7-2 3-8-2 4-9-2 6-9-3 6-10-3 6-11-3 7-11-3 7-12-3 8-12-3 8-13-3	0-5 0-8 1-15 4-19 5-23 5-25 7-28 8-31 18-33 9-37 11-40 12-43 12-49 13-58 13-60 16-66 17-69 19-73 20-77 21-81 22-86 23-91 23-91 23-93 23-97 23-99	5-5 9-10 12-14 15-19 20-25 24-30 25-33 29-37 31-40 35-45 37-49 39-52 40-55 51-69 54-75 59-79 63-85 70-92 74-96 79-102 83-106 88-111	33 66 99 131 160 206 228 260 290 308 334 357 374 396 421 448 480 501 525 585 617 648 673	39 77 123 156 189 221 253 290 322 357 390 423 457 486 515 544 664 673 702 731 764 797 830	2 4 7 7 11 13 14 19 24 27 33 36 40 41 46 48 52 56 60 61 65 69 76 79	3 6 11 16 19 25 29 31 35 38 43 48 53 54 65 68 71 71 79 86 88	18,401 13,922 20,066 16,044 18,200 14,958 18,466 12,398 19,437 19,297 21,273 17,215 14,174 17,565 18,746 14,227 19,260 16,975 16,493 17,113 19,766 16,726
No 1 2 3 4 5 6 7 8 9 10 11 12 13 14 15 16 17 18 19 20 21 22 23 24 24 25 26 26 27 27 27 28 28 29 20 20 20 20 20 20 20 20 20 20 20 20 20	Date 10/11 10/24 10/24 10/25 10/30 11/17 11/9 11/16 11/26 12/2 12/3 12/6 12/13 12/16 12/23 12/30 12/31 1/6 1/8 1/10 1/17	@ FIA FIA FIB	2-3 OTL 2-3 OTL 3-5 Loss 4-5 Loss 2-3 Loss 1-6 Loss 5-4 OTW 5-5-2 Win 3-4 Loss 6-3 Loss 5-1 Win 2-4 Loss 5-1 Win 4-2 Win 3-4 Loss 5-1 Loss 1-3 Loss 4-5 Loss 1-3 Loss 4-5 Loss 5-1 Win 4-2 Win 3-4 Loss 6-3 Win 4-2 Win 4-3 Loss 4-5 Loss 5-1 Loss 5-1 Loss 5-1 Loss 5-1 Loss 5-1 Win 4-2 Win 4-2 Win 4-2 Win 4-2 Win 4-2 Win 4-3 Loss 6-3	1 2 2 2 2 2 4 6 6 8 8 8 10 12 14 15 15 17 17 17 19 19	Lehtonen/Hedberg Lehtonen Lehtonen Hedberg Lehtonen Hedberg/Pavelec Hedberg Hedberg Hedberg Hedberg Hedberg Pavelec Hedberg Pavelec Hedberg Hedberg Pavelec Hedberg Lehtonen Lehtonen Lehtonen Lehtonen Lehtonen Lehtonen	Booth Lecavalier Zetterberg Lucic Girardi Elias Williams Lupul Kovalchuk Ovechkin Lang Spezza Kovalchuk Wideman Armstrong Little Kubina Samsonov Sykora Armstrong Stillman Kovalchuk Kovalchuk Kovalchuk Kovalchuk Kukina	0-0-1 0-0-2 0-1-2 0-2-2 0-3-2 1-4-2 2-4-2 2-5-2 3-5-2 3-7-2 3-8-2 4-9-2 5-9-2 6-9-3 6-10-3 6-11-3 7-11-3 7-12-3 8-12-3 8-13-3	0-5 0-8 1-15 4-19 5-25 7-28 8-31 12-49 13-58 13-60 16-66 17-69 19-73 20-77 21-81 22-86 23-91 23-93 23-97	9-10 12-14 15-19 20-25 24-30 25-33 29-37 31-40 35-25 40-55 44-60 47-69 54-72 56-75 59-79 63-85 70-92 74-96 79-102 83-106	33 66 99 131 160 206 228 260 308 334 357 374 396 421 448 480 501 529 553 585 617 648	39 777 123 156 189 221 253 290 322 357 390 423 457 486 515 544 569 616 644 673 702 731 764 797	2 4 7 11 13 14 19 24 27 33 36 40 41 46 48 52 56 59 60 61 65 69 79	3 6 11 16 19 25 29 31 35 38 43 48 53 54 58 59 61 71 71 71 71 81 86	18,401 13,922 20,066 16,044 18,200 14,958 18,466 12,398 19,437 19,297 18,277 21,273 17,215 14,174 17,565 18,746 14,227 16,459 16,459 14,323 17,113 19,766
No 1 2 3 4 5 6 6 7 8 9 10 11 12 13 14 15 16 17 18 19 20 21 22 22 23 24 25 26 26 27 27 28 28 29 20 20 20 20 20 20 20 20 20 20 20 20 20	Date 10/11 10/24 10/24 10/25 10/26 10/27 10/24 10/26 10/26 11/26 11/26 11/26 11/26 12/2 12/26 12/16 12/13 12/3 12/3 12/3 12/3 1/6 1/8 11/17 1/21 1/31 1/31 1/31 1/31 1/31 1/31 1/31	@ FIA FIA BET STATE OF THE STAT	2-3 OTL 2-3 OTL 3-5 Loss 3-5 Loss 4-5 Loss 5-4 OTW 5-5-2 Win 3-4 Loss 6-3 Win 3-5 Loss 4-1 Win 3-5 Loss 4-1 Win 4-2 Win 1-3 Loss 4-1 Usi 1-3 Loss 4-0 Win 4-8 Loss 4-0 Win 4-8 Loss 4-0 Usi 2-4 Loss 4-0 Usi 3-3 Loss 4-1 Usi 3-3 Loss 4-1 Usi 3-3 Loss 4-2 Usi 3-3 Loss 4-3 Usi 3-3 Loss 4-3 Usi 3-3 Loss 4-3 Usi 3-3 Loss 3-3 Usi 3-3 Loss 3-3 Usi 3-3 Loss 3-3 Usi 3-3 Loss 3-4 Loss 3-4 Loss 3-4 Loss 3-4 Loss 3-4 Loss 3-5 Loss 3-5 Loss 3-5 Loss 3-6 Loss 3-7 L	1 2 2 2 2 2 4 6 6 8 8 8 8 8 10 10 12 14 15 15 15 15 17 19 19 19 19 19 19 19 19 19 19 19 19 19	Lehtonen/Hedberg Lehtonen Lehtonen Hedberg Lehtonen Hedberg/Pavelec Hedberg Hedberg Hedberg Hedberg Hedberg Pavelec Hedberg Pavelec Hedberg Pavelec Hedberg Lehtonen	Booth Lecavalier Zetlerberg Lucic Girardi Elias Williams Williams Lupul Kovalchuk Ovechkin Lang Spezza Kovalchuk Wideman Armstrong Little Kubina Armstrong Silliman Kovalchuk Knuble Lehtlinen Cullen Kozolov	0-0-1 0-0-2 0-1-2 0-1-2 0-1-2 0-4-2 1-4-2 2-5-2 3-6-2 3-8-2 4-8-2 4-9-2 6-9-3 6-11-3 7-11-3 7-12-3 8-13-3 8-15-3 9-15-3 10-15-3	0-5 0-8 1-15 4-19 5-23 5-25 7-28 8-31 8-33 9-37 11-40 12-49 13-58 13-60 17-69 19-73 20-77 21-81 22-86 23-91 23-93 23-97 23-99 23-102 23-105 23-108	9-10 9-10 12-14 15-19 20-25 24-30 25-33 29-37 31-40 35-45 37-49 39-52 40-55 44-60 47-65 51-69 63-85 70-92 74-96 88-111 90-113 92-115 97-120	33 66 99 131 160 206 228 260 290 308 357 374 448 480 551 553 565 617 648 673 692 714	39 77 123 156 189 221 253 290 357 390 423 457 486 644 673 702 731 764 773 797 910 951	2 4 7 11 13 14 19 24 27 33 36 40 41 46 48 52 56 60 61 65 79 79 79 79 81 84	3 6 11 16 19 25 29 31 35 38 43 48 53 54 55 66 67 71 71 79 86 88 90 91 92	18,401 13,922 20,066 16,044 18,200 14,958 18,468 12,398 19,437 19,297 18,277 21,273 14,174 14,174 14,270 18,137 16,975 16,489 14,323 11,113 19,766 16,215 18,200 13,490
No 1 2 3 4 5 6 7 8 9 10 11 12 13 14 15 16 17 18 19 20 21 22 23 24 25 26 27 28 29 20 20 21 22 22 23 24 25 26 26 27 27 28 28 28 29 29 20 20 20 20 20 20 20 20 20 20 20 20 20	Date 10/11 10/21 10/24 10/24 10/24 10/20 11/20 11/20 11/20 11/20 11/20 11/20 11/20 11/20 11/20 12/20 12/21 12/31 12/31 12/31 12/31 12/31 12/31 12/31 12/31 12/31 12/31 12/31 12/31 12/31 12/31 12/31 12/31 12/31 12/31 12/31 12/31 12/31 12/31 12/31 12/31 12/31 12/31 12/31 12/31 12/31 12/31 12/31 12/31 12/31 12/31 12/31 12/31 12/31 12/31 12/31 12/31 12/31 12/31 12/31 12/31 12/31 12/31 12/31 12/31 12/31 12/31 12/31 12/31 12/31 12/31 12/31 12/31 12/31 12/31 12/31 12/31 12/31 12/31 12/31 12/31 12/31 12/31 12/31 12/31 12/31 12/31 12/31 12/31 12/31 12/31 12/31 12/31 12/31 12/31 12/31 12/31 12/31 12/31 12/31 12/31 12/31 12/31 12/31 12/31 12/31 12/31 12/31 12/31 12/31 12/31 12/31 12/31 12/31 12/31 12/31 12/31 12/31 12/31 12/31 12/31 12/31 12/31 12/31 12/31 12/31 12/31 12/31 12/31 12/31 12/31 12/31 12/31 12/31 12/31 12/31 12/31 12/31 12/31 12/31 12/31 12/31 12/31 12/31 12/31 12/31 12/31 12/31 12/31 12/31 12/31 12/31 12/31 12/31 12/31 12/31 12/31 12/31 12/31 12/31 12/31 12/31 12/31 12/31 12/31 12/31 12/31 12/31 12/31 12/31 12/31 12/31 12/31 12/31 12/31 12/31 12/31 12/31 12/31 12/31 12/31 12/31 12/31 12/31 12/31 12/31 12/31 12/31 12/31	@ FIA @ TB @ DBTS @ DBTS B NYR	2-3 OTL 2-3 OTL 2-3 OTL 3-5 Loss 4-5 Loss 1-6 Loss 5-4 OTW 5-2 Win 3-5 Loss 4-5 Loss 1-5 Loss 1-3 Loss	1 2 2 2 2 2 2 4 4 6 6 8 8 8 8 8 10 10 11 11 15 15 17 17 17 17 17 17 17 17 17 17 17 17 17	Lehtonen/Hedberg Lehtonen Lehtonen Hedberg Lehtonen Hedberg/Pavelec Hedberg Hedberg Hedberg Hedberg Pavelec Hedberg Pavelec Hedberg Pavelec Hedberg Hedberg Hedberg Hedberg Hedberg Hedberg Lehtonen	Booth Lecavalier Zetterberg Lucic Girardi Elias Girardi Elias Williams Lupul Kovalchuk Ovechkin Lang Spezza Kovalchuk Wideman Armstrong Little Kubina Sumasonov Sykora Armstrong Little Kubina Kovalchuk Kubina Cullen ———————————————————————————————————	0-0-1 0-0-2 0-1-2 0-3-2 0-4-2 1-4-2 2-5-2 3-6-2 3-7-2 4-9-2 6-9-2 6-9-2 6-10-3 6-11-3 7-12-3 8-12-3 8-13-3 8-14-3 9-15-3 10-15-3 10-15-3	0-5 0-8 1-15 4-19 5-23 5-25 7-28 8-31 8-33 12-49 13-58 13-60 16-69 19-73 20-77 21-81 22-91 23-93 23-97 23-99 23-102 23-108 23-118 23-108	9-10 12-14 15-19 20-25 24-30 25-33 35-45 37-49 39-52 40-55 44-60 51-69 54-75 56-75 56-75 56-79 63-85 70-91 83-106 88-111 90-113 97-120	33 366 99 131 160 206 228 260 290 334 4357 374 448 480 501 529 553 585 617 648 673 2714 738 781	39 77 123 156 189 221 253 322 357 322 357 322 357 423 457 569 616 644 797 830 951 951 951 966	2 4 7 11 13 14 19 24 27 33 36 40 41 46 48 48 52 59 60 61 65 69 79 79 79 81 81 82	3 6 11 16 19 25 29 31 35 38 43 48 53 48 59 61 65 68 71 71 77 81 88 88 90 91 92 96	18,401 13,922 20,066 16,044 18,200 14,958 18,466 12,398 19,437 19,297 21,273 11,273 11,273 14,174 17,565 14,127 19,260 18,137 16,975 16,489 14,323 17,113 19,766 16,726 16,215 18,200 13,490
No 1 2 3 4 5 6 6 7 8 9 10 11 12 13 14 15 16 17 18 19 20 21 22 22 23 24 25 26 26 27 27 28 28 29 20 20 20 20 20 20 20 20 20 20 20 20 20	Date 10/11 10/24 10/24 10/25 10/26 10/27 10/24 10/26 10/26 11/26 11/26 11/26 11/26 12/2 12/26 12/16 12/13 12/3 12/3 12/3 12/3 1/6 1/8 11/17 1/21 1/31 1/31 1/31 1/31 1/31 1/31 1/31	@ FIA FIA BET SHAPE SHAP	2-3 OTL 2-3 OTL 3-5 Loss 3-5 Loss 4-5 Loss 5-4 OTW 5-5-2 Win 3-4 Loss 6-3 Win 3-5 Loss 4-1 Win 3-5 Loss 4-1 Win 4-2 Win 1-3 Loss 4-1 Usi 1-3 Loss 4-0 Win 4-8 Loss 4-0 Win 4-8 Loss 4-0 Usi 2-4 Loss 4-0 Usi 3-3 Loss 4-1 Usi 3-3 Loss 4-1 Usi 3-3 Loss 4-2 Usi 3-3 Loss 4-3 Usi 3-3 Loss 4-3 Usi 3-3 Loss 4-3 Usi 3-3 Loss 3-3 Usi 3-3 Loss 3-3 Usi 3-3 Loss 3-3 Usi 3-3 Loss 3-4 Loss 3-4 Loss 3-4 Loss 3-4 Loss 3-4 Loss 3-5 Loss 3-5 Loss 3-5 Loss 3-6 Loss 3-7 L	1 2 2 2 2 2 4 6 6 8 8 8 8 8 10 10 12 14 15 15 15 15 17 19 19 19 19 19 19 19 19 19 19 19 19 19	Lehtonen/Hedberg Lehtonen Lehtonen Hedberg Lehtonen Hedberg/Pavelec Hedberg Lehtonen	Booth Lecavalier Zetlerberg Lucic Girardi Elias Williams Williams Lupul Kovalchuk Ovechkin Lang Spezza Kovalchuk Wideman Armstrong Little Kubina Armstrong Silliman Kovalchuk Knuble Lehtlinen Cullen Kozolov	0-0-1 0-0-2 0-1-2 0-1-2 0-1-2 0-4-2 1-4-2 2-5-2 3-6-2 3-8-2 4-8-2 4-9-2 6-9-3 6-11-3 7-11-3 7-12-3 8-13-3 8-15-3 9-15-3 10-15-3	0-5 0-8 1-15 4-19 5-23 5-25 7-28 8-31 8-33 9-37 11-40 12-49 13-58 13-60 17-69 19-73 20-77 21-81 22-86 23-91 23-93 23-97 23-99 23-102 23-105 23-108	9-10 9-10 12-14 15-19 20-25 24-30 25-33 29-37 31-40 35-45 37-49 39-52 40-55 44-60 47-65 51-69 63-85 70-92 74-96 88-111 90-113 92-115 97-120	33 66 99 131 160 206 228 260 290 308 357 374 448 480 551 553 565 617 648 673 692 714	39 77 123 156 189 221 253 290 357 390 423 457 486 644 673 702 731 764 773 797 910 951	2 4 7 11 13 14 19 24 27 33 36 40 41 46 48 52 56 60 61 65 79 79 79 79 81 84	3 6 11 16 19 25 29 31 35 38 43 48 53 54 55 66 67 71 71 79 86 88 90 91 92	18,401 13,922 20,066 16,044 18,200 14,958 18,466 12,398 19,437 18,277 21,273 17,215 14,174 17,565 18,746 14,227 16,975 16,489 14,323 17,113 19,766 16,726 16,215 18,200 13,490 17,228
No 1 2 3 4 5 6 7 8 9 10 11 12 13 14 15 16 17 18 19 20 21 22 22 3 24 25 26 27 28 29 30 31 31 31 31 32 32 32 32 32 32 32 32 32 32 32 32 32	Date 10/11 10/21 10/21 10/24 10/25 10/30 11/1 11/7 11/9 11/25 11/26 12/13 12/16 12/13 12/16 12/13 12/16 12/13 12/16 12/13 12/10 12/13 12/10 12/13 12/10 12/13 12/10 12/13 12/10 12/13 12/10 12/13 12/10 12/13 12/10 12/13 12/10 12/13 12/10 12/13 12/10 12/13 12/10 12/13 12/10 12/13 12/10 12/13 12/10 12/13 12/10 12/13 12/10 12/13 12/10 12/13 12/10 12/13 12/10 12/13 12/10 12/13 12/10 12/13 12/10 12/13 12/10 12/13 12/10 12/13 12/10 12/13 12/10 12/13 12/10 12/13 12/10 12/13 12/10 12/13 12/10 12/13 12/10 12/13 12/10 12/13 12/10 12/13 12/10 12/13 12/10 12/13 12/10 12/13 12/10 12/13 12/10 12/13 12/10 12/13 12/10 12/13 12/10 12/13 12/10 12/13 12/10 12/13 12/10 12/13 12/10 12/13 12/10 12/13 12/13 12/10 12/13 12/10 12/13 12/13 12/13 12/13 12/13 12/13 12/13 12/13 12/13 12/13 12/13 12/13 12/13 12/13 12/13 12/13 12/13 12/13 12/13 12/13 12/13 12/13 12/13 12/13 12/13 12/13 12/13 12/13 12/13 12/13 12/13 12/13 12/13 12/13 12/13 12/13 12/13 12/13 12/13 12/13 12/13 12/13 12/13 12/13 12/13 12/13 12/13 12/13 12/13 12/13 12/13 12/13 12/13 12/13 12/13 12/13 12/13 12/13 12/13 12/13 12/13 12/13 12/13 12/13 12/13 12/13 12/13 12/13 12/13 12/13 12/13 12/13 12/13 12/13 12/13 12/13 12/13 12/13 12/13 12/13 12/13 12/13 12/13 12/13 12/13 12/13 12/13 12/13 12/13 12/13 12/13 12/13 12/13 12/13 12/13 12/13 12/13 12/13 12/13 12/13 12/13 12/13 12/13 12/13 12/13 12/13 12/13 12/13 12/13 12/13 12/13 12/13 12/13 12/13 12/13 12/13 12/13 12/13 12/13 12/13 12/13 12/13 12/13 12/13 12/13 12/13 12/13 12/13 12/13 12/13 12/13 12/13 12/13 12/13 12/13 12/13 12/13 12/13 12/13 12/13 12/13 12/13 12/13 12/13 12/13 12/13 12/13 12/13 12/13 12/13 12/13 12/13 12/13 12/13 12/13 12/13 12/13 12/13 12/13 12/13 12/13 12/13 12/13 12/13 12/13 12/13 12/13 12/13 12/13 12/13 12/13 12/13 12/13 12/13 12/13 12/13 12/13 12/13 12/13 12/13 12/13 12/13 12/13 12/13 12/13 12/13 12/13 12/13 12/13 12/13 12/13 12/13 12/13 12/13 12/13 12/13 12/13 12/13 12/13 12/13 12/13 12/13 12/13 12/13 12/13 12/13 12/13 12/13 12/13 12/13 12/13 12/13 12/13 12/13 12/13 12/13 12/13 12/13 12/13 12/13 12/13 12/13 12/1	@ FIB DET S RY NJ US C C C C C C C C C C C C C C C C C C	2-3 OTL 2-3 OTL 3-5 Loss 4-5 Loss 4-5 Loss 1-6 Loss 5-4 OTW 5-2 Win 3-4 Loss 4-5 Loss 4-5 Loss 4-5 Loss 4-5 Loss 4-1 Sus 4-1 Win 4-2 Win 3-4 OTL 1-3 Loss 4-1 Win 4-2 Win 3-4 OTL 1-3 Loss 6-3 Win 4-2 Win 4-2 Win 4-1 Win 4-1 Win 4-1 Win 3-4 SOL 3-4 SOL 3-4 SOL 3-1	1 2 2 2 2 2 4 6 6 8 8 8 8 8 10 11 12 14 15 15 17 17 17 17 19 19 19 19 19 19 19 19 19 19 19 19 19	Lehtonen/Hedberg Lehtonen Lehtonen Hedberg Lehtonen Hedberg/Pavelec Hedberg Hedberg Hedberg Hedberg Pavelec Hedberg Pavelec Hedberg Pavelec Hedberg Pavelec Hedberg Lehtonen	Booth Lecavalier Zetterberg Lucic Girardi Elias Williams Williams Lupul Kovalchuk Ovechkin Lang Spezza Kovalchuk Wideman Armstrong Stillman Kovalchuk Samsonov Sykora Armstrong Stillman Kroulchuk Cullen ———————————————————————————————————	0-0-1 0-0-2 0-1-2 0-1-2 0-1-2 0-1-2 0-1-2 0-1-2 0-1-2 0-1-2 0-1-2 0-1-2 0-1-2 0-1-2 0-1-2 0-1-2 0-1-2 0-1-2 0-1-2 0-1-2 0-1-2 0-1-2 0-1-2 0-1-2 0-1-2 0-1-2 0-1-2 0-1-2 0-1-2 0-1-2 0-1-2 0-1-2 0-1-2 0-1-2 0-1-2 0-1-2 0-1-2 0-1-2 0-1-2 0-1-2 0-1-2 0-1-2 0-1-2 0-1-2 0-1-2 0-1-2 0-1-2 0-1-2 0-1-2 0-1-2 0-1-2 0-1-2 0-1-2 0-1-2 0-1-2 0-1-2 0-1-2 0-1-2 0-1-2 0-1-2 0-1-2 0-1-2 0-1-2 0-1-2 0-1-2 0-1-2 0-1-2 0-1-2 0-1-2 0-1-2 0-1-2 0-1-2 0-1-2 0-1-2 0-1-2 0-1-2 0-1-2 0-1-2 0-1-2 0-1-2 0-1-2 0-1-2 0-1-2 0-1-2 0-1-2 0-1-2 0-1-2 0-1-2 0-1-2 0-1-2 0-1-2 0-1-2 0-1-2 0-1-2 0-1-2 0-1-2 0-1-2 0-1-2 0-1-2 0-1-2 0-1-2 0-1-2 0-1-2 0-1-2 0-1-2 0-1-2 0-1-2 0-1-2 0-1-2 0-1-2 0-1-2 0-1-2 0-1-2 0-1-2 0-1-2 0-1-2 0-1-2 0-1-2 0-1-2 0-1-2 0-1-2 0-1-2 0-1-2 0-1-2 0-1-2 0-1-2 0-1-2 0-1-2 0-1-2 0-1-2 0-1-2 0-1-2 0-1-2 0-1-2 0-1-2 0-1-2 0-1-2 0-1-2 0-1-2 0-1-2 0-1-2 0-1-2 0-1-2 0-1-2 0-1-2 0-1-2 0-1-2 0-1-2 0-1-2 0-1-2 0-1-2 0-1-2 0-1-2 0-1-2 0-1-2 0-1-2 0-1-2 0-1-2 0-1-2 0-1-2 0-1-2 0-1-2 0-1-2 0-1-2 0-1-2 0-1-2 0-1-2 0-1-2 0-1-2 0-1-2 0-1-2 0-1-2 0-1-2 0-1-2 0-1-2 0-1-2 0-1-2 0-1-2 0-1-2 0-1-2 0-1-2 0-1-2 0-1-2 0-1-2 0-1-2 0-1-2 0-1-2 0-1-2 0-1-2 0-1-2 0-1-2 0-1-2 0-1-2 0-1-2 0-1-2 0-1-2 0-1-2 0-1-2 0-1-2 0-1-2 0-1-2 0-1-2 0-1-2 0-1-2 0-1-2 0-1-2 0-1-2 0-1-2 0-1-2 0-1-2 0-1-2 0-1-2 0-1-2 0-1-2 0-1-2 0-1-2 0-1-2 0-1-2 0-1-2 0-1-2 0-1-2 0-1-2 0-1-2 0-1-2 0-1-2 0-1-2 0-1-2 0-1-2 0-1-2 0-1-2 0-1-2 0-1-2 0-1-2 0-1-2 0-1-2 0-1-2 0-1-2 0-1-2 0-1-2 0-1-2 0-1-2 0-1-2 0-1-2 0-1-2 0-1-2 0-1-2 0-1-2 0-1-2 0-1-2 0-1-2 0-1-2 0-1-2 0-1-2 0-1-2 0-1-2 0-1-2 0-1-2 0-1-2 0-1-2 0-1-2 0-1-2 0-1-2 0-1-2 0-1-2 0-1-2 0-1-2 0-1-2 0-1-2 0-1-2 0-1-2 0-1-2 0-1-2 0-1-2 0-1-2 0-1-2 0-1-2 0-1-2 0-1-2 0-1-2 0-1-2 0-1-2 0-1-2 0-1-2 0-1-2 0-1-2 0-1-2 0-1-2 0-1-2 0-1-2 0-1-2 0-1-2 0-1-2 0-1-2 0-1-2 0-1-2 0-1-2 0-1-2 0-1-2 0-1-2 0-1-2 0-1-2 0-1-2 0-1-2 0-1-2 0-1-2 0-1-2 0-1-2 0-1-2 0-1-2 0-1-2 0-1-2 0-1-2 0-1-2 0-1-2 0-1-2 0-1-2 0-1-2 0-1-2 0-1-2 0-1-2 0-1-2 0-1-2 0-1-2 0-1-2 0-1-2 0-1-2 0-1-2 0-1-2 0-1-2 0-1-2 0-1-2 0-1-2 0-1-2 0-1-2 0-1-2 0-1-2 0-1-2 0-1-2 0-1-2 0-1-2 0-1-2	0-5 0-8 1-15 4-19 5-23 5-25 7-28 8-31 8-33 9-37 11-40 12-43 12-49 13-58 13-60 16-66 17-69 19-73 20-77 21-81 22-86 23-91 23-93 23-97 23-97 23-97 23-90 23-105 23-105 23-105 23-105 23-107 28-114 28-114 28-114 28-114 28-114 28-114 28-114 28-114 28-114 28-114 28-114 28-114 28-114 28-114 28-114 28-114 28-114 28-114 28-114 28-114 28-114 28-114 28-114 28-114 28-114 28-114 28-114 28-114 28-114 28-114 28-114 28-114 28-114 28-114 28-114 28-114 28-114 28-114 28-114 28-114 28-114 28-114 28-114 28-114 28-114 28-114 28-114 28-114 28-114 28-114 28-114 28-114 28-114 28-114 28-114 28-114 28-114 28-114 28-114 28-114 28-114 28-114 28-114 28-114 28-114 28-114 28-114 28-114 28-114 28-114 28-114 28-114 28-114 28-114 28-114 28-114 28-114 28-114 28-114 28-114 28-114 28-114 28-114 28-114 28-114 28-114 28-114 28-114 28-114 28-114 28-114 28-114 28-114 28-114 28-114 28-114 28-114 28-114 28-114 28-114 28-114 28-114 28-114 28-114 28-114 28-114 28-114 28-114 28-114 28-114 28-114 28-114 28-114 28-114 28-114 28-114 28-114 28-114 28-114 28-114 28-114 28-114 28-114 28-114 28-114 28-114 28-114 28-114 28-114 28-114 28-114 28-114 28-114 28-114 28-114 28-114 28-114 28-114 28-114 28-114 28-114 28-114 28-114 28-114 28-114 28-114 28-114 28-114 28-114 28-114 28-114 28-114 28-114 28-114 28-114 28-114 28-114 28-114 28-114 28-114 28-114 28-114 28-114 28-114 28-114 28-114 28-114 28-114 28-114 28-114 28-114 28-114 28-114 28-114 28-114 28-114 28-114 28-114 28-114 28-114 28-114 28-114 28-114 28-114 28-114 28-114 28-114 28-114 28-114 28-114 28-114 28-114 28-114 28-114 28-114 28-114 28-114 28-114 28-114 28-114 28-114 28-114 28-114 28-114 28-114 28-114 28-114 28-114 28-114 28-114 28-114 28-114 28-114 28-114 28-114 28-114 28-114 28-114 28-114 28-114 28-114 28-114 28-114 28-114 28-114 28-114 28-114 28-114 28-114 28-114 28-114 28-114 28-114 28-114 28-114 28-114 28-114 28-114 28-114 28-114 28-114 28-114 28-114 28-114 28-114 28-114 28-114 28-114 28-114 28-114 28-114 28-114 28-114 28-114 28-114 28-114 28-114 28-114 28-114 28-114 28-114 28-114 28-114 28-114 28-114 28-114	5-5 9-10 12-14 15-19 20-25 24-30 25-33 29-37 31-40 39-52 40-55 44-60 47-65 51-69 54-72 56-75 59-79 63-85 70-92 74-96 88-111 90-113 92-115 104-131 107-135	33 66 99 131 160 206 228 228 228 228 228 334 448 480 501 550 553 585 617 73 648 673 692 714 738 830 830 830 830 831 841 842 843 8448 845 847 847 847 847 847 847 847 847 847 847	39 777 123 156 221 253 390 423 390 423 390 443 486 515 544 486 673 702 731 704 702 731 709 709 701 951 1031 1071 1071	2 4 7 7 11 13 14 19 24 27 33 36 40 41 46 48 59 60 61 65 69 79 79 79 79 79 79 102 102 102 102 102 103 104 105 105 105 105 105 105 105 105 105 105	3 6 11 11 16 19 25 29 31 35 33 43 43 43 45 53 54 59 61 65 88 88 90 91 102 102 109 109	18,401 13,922 20,066 16,044 18,200 14,958 18,466 12,398 19,437 19,297 18,277 17,215 14,174 17,565 18,746 14,227 19,137 16,975 16,459 14,323 17,113 19,766 16,215 18,200 17,218 18,200 17,218 18,200 17,218 18,200 17,218 18,200 17,218 18,200 17,218 18,200 17,218 18,200 17,218 18,200 17,218 18,200 17,218 18,200 17,218 18,200 17,218 18,200 17,218 18,200 17,218 18,218 18,200 17,218 18,218 18,200 17,218 18,200 17,218 18,218 18,218 18,218 18,218 18,200 17,218 18,218 18,218 18,218 18,218 18,218 18,218 18,218 18,218 18,218 18,218 18,218 18,218 18,218 18,218 18,218 18,218 18,218 18,218 18,218 18,218 18,218 18,218 18,218 18,218 18,218 18,218 18,218 18,218 18,218 18,218 18,218 18,218 18,218 18,218 18,218 18,218 18,218 18,218 18,218 18,218 18,218 18,218 18,218 18,218 18,218 18,218 18,218 18,218 18,218 18,218 18,218 18,218 18,218 18,218 18,218 18,218 18,218 18,218 18,218 18,218 18,218 18,218 18,218 18,218 18,218 18,218 18,218 18,218 18,218 18,218 18,218 18,218 18,218 18,218 18,218 18,218 18,218 18,218 18,218 18,218 18,218 18,218 18,218 18,218 18,218 18,218 18,218 18,218 18,218 18,218 18,218 18,218 18,218 18,218 18,218 18,218 18,218 18,218 18,218 18,218 18,218 18,218 18,218 18,218 18,218 18,218 18,218 18,218 18,218 18,218 18,218 18,218 18,218 18,218 18,218 18,218 18,218 18,218 18,218 18,218 18,218 18,218 18,218 18,218 18,218 18,218 18,218 18,218 18,218 18,218 18,218 18,218 18,218 18,218 18,218 18,218 18,218 18,218 18,218 18,218 18,218 18,218 18,218 18,218 18,218 18,218 18,218 18,218 18,218 18,218 18,218 18,218 18,218 18,218 18,218 18,218 18,218 18,218 18,218 18,218 18,218 18,218 18,218 18,218 18,218 18,218 18,218 18,218 18,218 18,218 18,218 18,218 18,218 18,218 18,218 18,218 18,218 18,218 18,218 18,218 18,218 18,218 18,218 18,218 18,218 18,218 18,218 18,218 18,218 18,218 18,218 18,218 18,218 18,218 18,218 18,218 18,218 18,218 18,218 18,218 18,218 18,218 18,218 18,218 18,218 18,218 18,218 18,218 18,218 18,218 18,218 18,218 18,218 18,218 18,218 18,218 18,218 18,218 18,218 18,218 18,218 18,218 18,218 18,218 18,218 18,218 18,218 18
No 1 2 3 4 5 6 7 8 9 10 11 11 12 13 14 15 16 17 18 19 20 21 22 23 24 25 26 27 28 28 29 20 30 31 31 31 31 31 31 31 31 31 31 31 31 31	Date 10/11 10/21 10/21 10/24 10/25 10/20 10/25 10/30 11/17 11/9 11/7 11/9 11/26 12/23 12/31 12/31 1/6 11/25 12/31 12/31 1/6 11/27 1/21 1/23 12/31 1/6 1/10 1/27 1/21 1/21 1/21 1/21 1/21 1/21 1/21	@ FIB DET S NJ BUT S	2-3 OTL 2-3 OTL 3-5 Loss 4-5 Loss 4-5 Loss 1-6 Loss 5-4 OTW 5-2 Win 3-5 Loss 6-3 Win 3-5 Loss 6-3 Win 3-5 Loss 6-3 Win 3-5 Loss 6-3 Win 3-6 Loss 6-3 Win 3-7 Loss 6-3 Win 4-1 Win 4-2 Win 4-2 Win 4-2 Win 4-2 Win 4-2 Win 4-8 Loss 6-3 Loss 6-4 Usi 6	1 2 2 2 2 2 4 6 6 6 8 8 8 8 8 10 10 12 14 4 15 15 17 17 19 19 19 12 12 23 25 27 28 28 28 28	Lehtonen/Hedberg Lehtonen Lehtonen Hedberg Lehtonen Hedberg/Pavelec Hedberg Hedberg Hedberg Hedberg Hedberg Pavelec Hedberg Pavelec Hedberg Pavelec Hedberg Pavelec Hedberg Hedberg Hedberg Hedberg Hedberg Lehtonen	Booth Lecavalier Zetterberg Lucic Girardi Elias Williams Lupul Kovalchuk Ovechkin Lang Spezza Kovalchuk Wideman Armstrong Little Kubina Kubina Armstrong Little Kubina Cullen	00-1 00-2 00-2 00-2 00-3 00-3 00-4 00-4 00-3 00-4 00-3 00-3	0-5 0-8 1-15 4-19 5-23 5-25 7-28 8-31 8-33 12-49 13-58 13-60 16-66 17-69 19-73 20-77 21-81 22-91 23-97 23-92 23-105 23-105 23-108 25-114 27-117 28-118 29-123 30-128	5-5 9-10 12-14 15-19 20-25 24-30 25-33 32-9-37 31-40 35-45 37-49 39-52 40-55 44-60 47-65 51-69 54-72 56-75 70-92 74-96 88-111 90-113 90-113 90-113 90-113 104-131 107-135 108-138	33 66 99 131 160 180 206 228 260 308 334 421 448 480 551 553 585 567 673 692 714 808 808 833 883 883 883 883 883 883 883	39 777 123 1566 189 221 253 390 423 3457 486 515 544 486 673 702 731 764 797 880 870 9951 9961 1031 1071 1102	2 4 7 7 11 13 31 4 19 24 27 33 36 40 41 46 48 55 60 61 65 79 79 79 79 79 79 102 103 103 103 103 103 103 103 103 103 103	3 6 11 16 19 25 29 31 35 38 43 48 43 45 59 61 65 68 71 71 71 71 86 88 89 90 91 92 102 106 109 109 109 109 109 109 109 109 109 109	18.401 13.922 20,066 16,044 18,200 14,958 18,200 14,958 18,200 14,958 18,200 14,958 18,200 14,958 18,200 14,958 18,200 14,958 18,200 18,200 18,200 18,200 18,200 18,200 18,200 18,200 18,200 18,200 18,200 18,200 18,200 18,200 18,200 18,200 18,200 18,200 18,200 18,200 18,200 18,200 18,200 18,200 18,200 18,200 18,200 18,200 18,200 18,200 18,200 18,200 18,200 18,200 18,200 18,200 18,200 18,200 18,200 18,200 18,200 18,200 18,200 18,200 18,200 18,200 18,200 18,200 18,200 18,200 18,200 18,200 18,200 18,200 18,200 18,200 18,200 18,200 18,200 18,200 18,200 18,200 18,200 18,200 18,200 18,200 18,200 18,200 18,200 18,200 18,200 18,200 18,200 18,200 18,200 18,200 18,200 18,200 18,200 18,200 18,200 18,200 18,200 18,200 18,200 18,200 18,200 18,200 18,200 18,200 18,200 18,200 18,200 18,200 18,200 18,200 18,200 18,200 18,200 18,200 18,200 18,200 18,200 18,200 18,200 18,200 18,200 18,200 18,200 18,200 18,200 18,200 18,200 18,200 18,200 18,200 18,200 18,200 18,200 18,200 18,200 18,200 18,200 18,200 18,200 18,200 18,200 18,200 18,200 18,200 18,200 18,200 18,200 18,200 18,200 18,200 18,200 18,200 18,200 18,200 18,200 18,200 18,200 18,200 18,200 18,200 18,200 18,200 18,200 18,200 18,200 18,200 18,200 18,200 18,200 18,200 18,200 18,200 18,200 18,200 18,200 18,200 18,200 18,200 18,200 18,200 18,200 18,200 18,200 18,200 18,200 18,200 18,200 18,200 18,200 18,200 18,200 18,200 18,200 18,200 18,200 18,200 18,200 18,200 18,200 18,200 18,200 18,200 18,200 18,200 18,200 18,200 18,200 18,200 18,200 18,200 18,200 18,200 18,200 18,200 18,200 18,200 18,200 18,200 18,200 18,200 18,200 18,200 18,200 18,200 18,200 18,200 18,200 18,200 18,200 18,200 18,200 18,200 18,200 18,200 18,200 18,200 18,200 18,200 18,200 18,200 18,200 18,200 18,200 18,200 18,200 18,200 18,200 18,200 18,200 18,200 18,200 18,200 18,200 18,200 18,200 18,200 18,200 18,200 18,200 18,200 18,200 18,200 18,200 18,200 18,200 18,200 18,200 18,200 18,200 18,200 18,200 18,200 18,200 18,200 18,200 18,200 18,200 18,200 18,200 18,200 18,200 18,200 18,200 18,200 18,200 18,200 18,200 18,200 18
No 1 2 3 4 5 6 7 8 9 10 11 12 13 14 15 16 17 18 19 20 21 22 22 23 24 25 26 27 28 29 30 31 31 31 31 31 31 31 31 31 31 31 31 31	Date 10/11 10/21 10/21 10/24 10/25 10/30 11/1 11/7 11/9 11/25 11/26 12/13 12/21 12/3 12/3 12/3 1/6 11/17 11/9 12/21 12/3 12/3 1/6 11/17 12/3 12/3 1/6 12/13 12/3 1/6 12/13 12/3 1/6 12/13 12/3 1/6 12/13 12/23 12/30 12/30 12/30 12/30 12/30 12/30 12/30 12/30 12/30 12/30 12/30 12/30 12/30 12/30 12/30 12/30 12/30 12/30 12/30 12/30 12/30 12/30 12/30 12/30 12/30 12/30 12/30 12/30 12/30 12/30 12/30 12/30 12/30 12/30 12/30 12/30 12/30 12/30 12/30 12/30 12/30 12/30 12/30 12/30 12/30 12/30 12/30 12/30 12/30 12/30 12/30 12/30 12/30 12/30 12/30 12/30 12/30 12/30 12/30 12/30 12/30 12/30 12/30 12/30 12/30 12/30 12/30 12/30 12/30 12/30 12/30 12/30 12/30 12/30 12/30 12/30 12/30 12/30 12/30 12/30 12/30 12/30 12/30 12/30 12/30 12/30 12/30 12/30 12/30 12/30 12/30 12/30 12/30 12/30 12/30 12/30 12/30 12/30 12/30 12/30 12/30 12/30 12/30 12/30 12/30 12/30 12/30 12/30 12/30 12/30 12/30 12/30 12/30 12/30 12/30 12/30 12/30 12/30 12/30 12/30 12/30 12/30 12/30 12/30 12/30 12/30 12/30 12/30 12/30 12/30 12/30 12/30 12/30 12/30 12/30 12/30 12/30 12/30 12/30 12/30 12/30 12/30 12/30 12/30 12/30 12/30 12/30 12/30 12/30 12/30 12/30 12/30 12/30 12/30 12/30 12/30 12/30 12/30 12/30 12/30 12/30 12/30 12/30 12/30 12/30 12/30 12/30 12/30 12/30 12/30 12/30 12/30 12/30 12/30 12/30 12/30 12/30 12/30 12/30 12/30 12/30 12/30 12/30 12/30 12/30 12/30 12/30 12/30 12/30 12/30 12/30 12/30 12/30 12/30 12/30 12/30 12/30 12/30 12/30 12/30 12/30 12/30 12/30 12/30 12/30 12/30 12/30 12/30 12/30 12/30 12/30 12/30 12/30 12/30 12/30 12/30 12/30 12/30 12/30 12/30 12/30 12/30 12/30 12/30 12/30 12/30 12/30 12/30 12/30 12/30 12/30 12/30 12/30 12/30 12/30 12/30 12/30 12/30 12/30 12/30 12/30 12/30 12/30 12/30 12/30 12/30 12/30 12/30 12/30 12/30 12/30 12/30 12/30 12/30 12/30 12/30 12/30 12/30 12/30 12/30 12/30 12/30 12/30 12/30 12/30 12/30 12/30 12/30 12/30 12/30 12/30 12/30 12/30 12/30 12/30 12/30 12/30 12/30 12/30 12/30 12/30 12/30 12/30 12/30 12/30 12/30 12/30 12/30 12/30 12/30 12/30 12/30 12/30 12/30 12/30 12/30 12/30 12/30 12/30 12/30 12/30 12/30 12/30 12/30 12/30 12/30 12/	@ FIB THE PRINCE OF THE PRINCE	2-3 OTL 2-3 OTL 2-3 OTL 3-5 Loss 4-5 Loss 4-5 Loss 1-6 Loss 5-4 OTW 5-2 Win 3-4 Loss 4-5 Loss 4-5 Loss 4-5 Loss 4-5 Loss 4-6 Loss 4-1 Win 4-2 Win 3-4 OTL 1-3 Loss 4-1 Win 4-8 Loss 4-1 Win 4-8 Loss 4-1 Win 4-8 Loss 4-1 Win 4-8 Loss 4-1 Sos 4-1 Sos 4-1 Loss 4-1 Loss	1 2 2 2 2 2 4 6 6 8 8 8 8 8 8 10 100 12 14 15 15 17 17 17 19 19 19 21 22 25 27 28 28 28 28 28 30	Lehtonen/Hedberg Lehtonen Lehtonen Hedberg Lehtonen Hedberg/Pavelec Hedberg Hedberg Hedberg Hedberg Hedberg Pavelec Hedberg Pavelec Hedberg Pavelec Hedberg Hedberg Hedberg Hedberg Lehtonen	Booth Lecavalier Zetterberg Lucic Girardi Elias Girardi Elias Williams Williams Lupul Kovalchuk Ovechkin Lang Spezza Kovalchuk Wideman Armstrong Stillman Kovalchuk Samsonov Sykora Armstrong Stillman Kovalchuk Knuble Lehtinen Cullen Kozlov Kovalchuk Cheechoo Fehr Elias Bogosian	0-01 0-12 0-12 0-22 0-32 0-42 1-42 2-44-2 2-52 3-52 3-52 3-52 3-6-93 3-6-10-3 6-10-3 6-10-3 6-10-3 6-10-3 12-15-4 12-15-3 12-15-3 12-15-3 12-15-3 12-15-3 12-15-3 12-15-3 12-15-3 12-15-3 12-15-3 12-15-3 12-15-3 12-15-3 12-15-3 12-15-3 12-15-3 12-15-3 12-15-3 12-15-3 12-15-3 12-15-3 12-15-3 12-15-3 12-15-3 12-15-3 12-15-3 12-15-3 12-15-3 12-15-3 12-15-3 12-15-3 12-15-3 12-15-3 12-15-3 12-15-3 12-15-3 12-15-3 12-15-3 12-15-3 12-15-3 12-15-3 12-15-3 12-15-3 12-15-3 12-15-3 12-15-3 12-15-3 12-15-3 12-15-3 12-15-3 12-15-3 12-15-3 12-15-3 12-15-3 12-15-3 12-15-3 12-15-3 12-15-3 12-15-3 12-15-3 12-15-3 12-15-3 12-15-3 12-15-3 12-15-3 12-15-3 12-15-3 12-15-3 12-15-3 12-15-3 12-15-3 12-15-3 12-15-3 12-15-3 12-15-3 12-15-3 12-15-3 12-15-3 12-15-3 12-15-3 12-15-3 12-15-3 12-15-3 12-15-3 12-15-3 12-15-3 12-15-3 12-15-3 12-15-3 12-15-3 12-15-3 12-15-3 12-15-3 12-15-3 12-15-3 12-15-3 12-15-3 12-15-3 12-15-3 12-15-3 12-15-3 12-15-3 12-15-3 12-15-3 12-15-3 12-15-3 12-15-3 12-15-3 12-15-3 12-15-3 12-15-3 12-15-3 12-15-3 12-15-3 12-15-3 12-15-3 12-15-3 12-15-3 12-15-3 12-15-3 12-15-3 12-15-3 12-15-3 12-15-3 12-15-3 12-15-3 12-15-3 12-15-3 12-15-3 12-15-3 12-15-3 12-15-3 12-15-3 12-15-3 12-15-3 12-15-3 12-15-3 12-15-3 12-15-3 12-15-3 12-15-3 12-15-3 12-15-3 12-15-3 12-15-3 12-15-3 12-15-3 12-15-3 12-15-3 12-15-3 12-15-3 12-15-3 12-15-3 12-15-3 12-15-3 12-15-3 12-15-3 12-15-3 12-15-3 12-15-3 12-15-3 12-15-3 12-15-3 12-15-3 12-15-3 12-15-3 12-15-3 12-15-3 12-15-3 12-15-3 12-15-3 12-15-3 12-15-3 12-15-3 12-15-3 12-15-3 12-15-3 12-15-3 12-15-3 12-15-3 12-15-3 12-15-3 12-15-3 12-15-3 12-15-3 12-15-3 12-15-3 12-15-3 12-15-3 12-15-3 12-15-3 12-15-3 12-15-3 12-15-3 12-15-3 12-15-3 12-15-3 12-15-3 12-15-3 12-15-3 12-15-3 12-15-3 12-15-3 12-15-3 12-15-3 12-15-3 12-15-3 12-15-3 12-15-3 12-15-3 12-15-3 12-15-3 12-15-3 12-15-3 12-15-3 12-15-3 12-15-3 12-15-3 12-15-3 12-15-3 12-15-3 12-15-3 12-15-3 12-15-3 12-15-3 12-15-3 12-15-3 12-15-3 12-15-3 12-15-3 12-15-3 12-15-3 12-15-3 12-15-3 12-15-3 12-15-3 12-15-3 12-15-3 12-15-3 12-15-3 12-15-3 12-1	0-5 0-8 1-15 4-19 5-23 5-25 7-28 8-31 8-33 9-37 11-40 12-43 13-58 13-60 16-66 17-69 19-73 20-77 21-81 23-93 23-97 23-99 23-105 23-105 23-105 23-107 28-118 29-123 30-128 31-132 31-132	5-5 9-10 12-14 15-19 20-25 24-30 25-33 29-37 31-40 35-45 37-49 44-60 47-65 51-69 54-72 56-75 59-79 63-85 79-102 74-90 83-106 88-111 90-113 92-115 97-120 100-123 104-131 107-135 113-148	333 666 999 1311 1600 1800 206 228 2600 308 334 357 374 421 448 480 501 553 555 561 774 738 672 744 738 744 888 830 833 877	39 777 123 156 221 253 322 290 322 290 322 457 486 515 544 569 616 644 673 779 787 870 910 951 1071 1102 1112 1117	2 4 7 7 11 13 14 19 24 27 33 36 40 40 41 46 48 48 52 56 69 60 61 65 69 79 79 81 81 82 92 92 92 92 92 92 92 92 92 92 92 92 92	3 6 11 16 19 25 25 29 31 35 33 43 48 43 54 48 58 59 61 65 68 71 77 79 81 86 88 90 91 92 96 102 102 103 104 104 105 106 106 106 107 107 107 107 107 107 107 107 107 107	18.401 13.922 20.066 16.044 18.200 14.958 18.200 14.958 18.200 14.958 18.200 14.958 18.200 14.958 18.200 14.958 18.200 14.958 18.200 18.200 18.200 18.200 18.200 18.200 18.200 18.200 18.200 18.200 18.200 18.200 18.200 18.200 18.200 18.200 18.200 18.200 18.200 18.200 18.200 18.200 18.200 18.200 18.200 18.200 18.200 18.200 18.200 18.200 18.200 18.200 18.200 18.200 18.200 18.200 18.200 18.200 18.200 18.200 18.200 18.200 18.200 18.200 18.200 18.200 18.200 18.200 18.200 18.200 18.200 18.200 18.200 18.200 18.200 18.200 18.200 18.200 18.200 18.200 18.200 18.200 18.200 18.200 18.200 18.200 18.200 18.200 18.200 18.200 18.200 18.200 18.200 18.200 18.200 18.200 18.200 18.200 18.200 18.200 18.200 18.200 18.200 18.200 18.200 18.200 18.200 18.200 18.200 18.200 18.200 18.200 18.200 18.200 18.200 18.200 18.200 18.200 18.200 18.200 18.200 18.200 18.200 18.200 18.200 18.200 18.200 18.200 18.200 18.200 18.200 18.200 18.200 18.200 18.200 18.200 18.200 18.200 18.200 18.200 18.200 18.200 18.200 18.200 18.200 18.200 18.200 18.200 18.200 18.200 18.200 18.200 18.200 18.200 18.200 18.200 18.200 18.200 18.200 18.200 18.200 18.200 18.200 18.200 18.200 18.200 18.200 18.200 18.200 18.200 18.200 18.200 18.200 18.200 18.200 18.200 18.200 18.200 18.200 18.200 18.200 18.200 18.200 18.200 18.200 18.200 18.200 18.200 18.200 18.200 18.200 18.200 18.200 18.200 18.200 18.200 18.200 18.200 18.200 18.200 18.200 18.200 18.200 18.200 18.200 18.200 18.200 18.200 18.200 18.200 18.200 18.200 18.200 18.200 18.200 18.200 18.200 18.200 18.200 18.200 18.200 18.200 18.200 18.200 18.200 18.200 18.200 18.200 18.200 18.200 18.200 18.200 18.200 18.200 18.200 18.200 18.200 18.200 18.200 18.200 18.200 18.200 18.200 18.200 18.200 18.200 18.200 18.200 18.200 18.200 18.200 18.200 18.200 18.200 18.200 18.200 18.200 18.200 18.200 18.200 18.200 18.200 18.200 18.200 18.200 18.200 18.200 18.200 18.200 18.200 18.200 18.200 18.200 18.200 18.200 18.200 18.200 18.200 18.200 18.200 18.200 18.200 18.200 18.200 18.200 18.200 18.200 18.200 18.200 18.200 18.200 18.200 18.200 18.200 18
No 1 2 3 4 5 6 6 7 8 9 10 11 12 13 13 14 15 16 17 18 19 20 21 22 23 24 25 26 26 27 28 29 30 31 31 31 31 31 31 31 31 31 31 31 31 31	Date 10/11 10/21 10/21 10/24 10/25 10/20 10/20 10/20 10/20 10/20 10/20 10/20 10/20 10/20 10/20 10/20 11/11 11/7 11/16 11/20 11/20 12/20 12/21 12/30 12/31 12/13 12/16 18 18 11/20 11/20 11/20 11/20 11/20 11/20 11/20 11/20 11/20 11/20 11/20 11/20 11/20 11/20 11/20 11/20 11/20 11/20 11/20 11/20 11/20 11/20 11/20 11/20 11/20 11/20 11/20 11/20 11/20 11/20 11/20 11/20 11/20 11/20 11/20 11/20 11/20 11/20 11/20 11/20 11/20 11/20 11/20 11/20 11/20 11/20 11/20 11/20 11/20 11/20 11/20 11/20 11/20 11/20 11/20 11/20 11/20 11/20 11/20 11/20 11/20 11/20 11/20 11/20 11/20 11/20 11/20 11/20 11/20 11/20 11/20 11/20 11/20 11/20 11/20 11/20 11/20 11/20 11/20 11/20 11/20 11/20 11/20 11/20 11/20 11/20 11/20 11/20 11/20 11/20 11/20 11/20 11/20 11/20 11/20 11/20 11/20 11/20 11/20 11/20 11/20 11/20 11/20 11/20 11/20 11/20 11/20 11/20 11/20 11/20 11/20 11/20 11/20 11/20 11/20 11/20 11/20 11/20 11/20 11/20 11/20 11/20 11/20 11/20 11/20 11/20 11/20 11/20 11/20 11/20 11/20 11/20 11/20 11/20 11/20 11/20 11/20 11/20 11/20 11/20 11/20 11/20 11/20 11/20 11/20 11/20 11/20 11/20 11/20 11/20 11/20 11/20 11/20 11/20 11/20 11/20 11/20 11/20 11/20 11/20 11/20 11/20 11/20 11/20 11/20 11/20 11/20 11/20 11/20 11/20 11/20 11/20 11/20 11/20 11/20 11/20 11/20 11/20 11/20 11/20 11/20 11/20 11/20 11/20 11/20 11/20 11/20 11/20 11/20 11/20 11/20 11/20 11/20 11/20 11/20 11/20 11/20 11/20 11/20 11/20 11/20 11/20 11/20 11/20 11/20 11/20 11/20 11/20 11/20 11/20 11/20 11/20 11/20 11/20 11/20 11/20 11/20 11/20 11/20 11/20 11/20 11/20 11/20 11/20 11/20 11/20 11/20 11/20 11/20 11/20 11/20 11/20 11/20 11/20 11/20 11/20 11/20 11/20 11/20 11/20 11/20 11/20 11/20 11/20 11/20 11/20 11/20 11/20 11/20 11/20 11/20 11/20 11/20 11/20 11/20 11/20 11/20 11/20 11/20 11/20 11/20 11/20 11/20 11/20 11/20 11/20 11/20 11/20 11/20 11/20 11/20 11/20 11/20 11/20 11/20 11/20 11/20 11/20 11/20 11/20 11/20 11/20 11/20 11/20 11/20 11/20 11/20 11/20 11/20 11/20 11/20 11/20 11/20 11/20 11/20 11/20 11/20 11/20 11/20 11/20 11/20 11/20 11/20 11/20 11/20 11/20 11/20 11/20 11/20 11/20 11/20 11/20 11	@ FIB DET S NJ BUT S	2-3 OTL 2-3 OTL 3-5 Loss 4-5 Loss 4-5 Loss 1-6 Loss 5-4 OTW 5-2 Win 3-5 Loss 6-3 Win 3-5 Loss 6-3 Win 3-5 Loss 6-3 Win 3-5 Loss 6-3 Win 3-6 Loss 6-3 Win 3-7 Loss 6-3 Win 4-1 Win 4-2 Win 4-2 Win 4-2 Win 4-2 Win 4-2 Win 4-8 Loss 6-3 Loss 6-4 Usi 6	1 2 2 2 2 2 4 6 6 6 8 8 8 8 8 10 10 12 14 15 15 15 15 17 17 19 19 21 22 22 28 28 28 28 30 32 34	Lehtonen/Hedberg Lehtonen Lehtonen Hedberg Lehtonen Hedberg/Pavelec Hedberg Hedberg Hedberg Hedberg Hedberg Pavelec Hedberg Pavelec Hedberg Pavelec Hedberg Pavelec Hedberg Hedberg Hedberg Hedberg Hedberg Lehtonen	Booth Lecavalier Zetterberg Lucic Girardi Elias Williams Lupul Kovalchuk Ovechkin Lang Spezza Kovalchuk Wideman Armstrong Little Kubina Kubina Armstrong Little Kubina Cullen	00-1 00-2 00-2 00-2 00-3 00-3 00-4 00-4 00-3 00-4 00-3 00-3	0-5 0-8 1-15 4-19 5-23 5-25 7-28 8-31 8-33 12-49 13-58 13-60 16-66 17-69 19-73 20-77 21-81 22-91 23-97 23-92 23-105 23-105 23-108 25-114 27-117 28-118 29-123 30-128	5-5 9-10 12-14 15-19 20-25 24-30 25-33 32-9-37 31-40 35-45 37-49 39-52 40-55 44-60 47-65 51-69 54-72 56-75 70-92 74-96 88-111 90-113 90-113 90-113 90-113 104-131 107-135 108-138	33 66 99 131 160 180 206 228 260 308 334 421 448 480 551 553 585 567 673 692 714 808 808 833 883 883 883 883 883 883 883	39 777 123 1566 189 221 253 390 423 3457 486 515 544 486 673 702 731 764 797 880 870 9951 9961 1031 1071 1102	2 4 7 7 11 13 31 4 19 24 27 33 36 40 41 46 48 55 60 61 65 79 79 79 79 79 79 102 103 103 103 103 103 103 103 103 103 103	3 6 11 16 19 25 29 31 35 38 43 48 43 45 59 61 65 68 71 71 71 71 86 88 89 90 91 92 102 106 109 109 109 109 109 109 109 109 109 109	18.401 13.922 20,066 16,044 18,200 14,958 18,200 14,958 18,200 14,958 18,200 14,958 18,200 14,958 18,200 14,958 18,200 14,958 18,200 18,200 18,200 18,200 18,200 18,200 18,200 18,200 18,200 18,200 18,200 18,200 18,200 18,200 18,200 18,200 18,200 18,200 18,200 18,200 18,200 18,200 18,200 18,200 18,200 18,200 18,200 18,200 18,200 18,200 18,200 18,200 18,200 18,200 18,200 18,200 18,200 18,200 18,200 18,200 18,200 18,200 18,200 18,200 18,200 18,200 18,200 18,200 18,200 18,200 18,200 18,200 18,200 18,200 18,200 18,200 18,200 18,200 18,200 18,200 18,200 18,200 18,200 18,200 18,200 18,200 18,200 18,200 18,200 18,200 18,200 18,200 18,200 18,200 18,200 18,200 18,200 18,200 18,200 18,200 18,200 18,200 18,200 18,200 18,200 18,200 18,200 18,200 18,200 18,200 18,200 18,200 18,200 18,200 18,200 18,200 18,200 18,200 18,200 18,200 18,200 18,200 18,200 18,200 18,200 18,200 18,200 18,200 18,200 18,200 18,200 18,200 18,200 18,200 18,200 18,200 18,200 18,200 18,200 18,200 18,200 18,200 18,200 18,200 18,200 18,200 18,200 18,200 18,200 18,200 18,200 18,200 18,200 18,200 18,200 18,200 18,200 18,200 18,200 18,200 18,200 18,200 18,200 18,200 18,200 18,200 18,200 18,200 18,200 18,200 18,200 18,200 18,200 18,200 18,200 18,200 18,200 18,200 18,200 18,200 18,200 18,200 18,200 18,200 18,200 18,200 18,200 18,200 18,200 18,200 18,200 18,200 18,200 18,200 18,200 18,200 18,200 18,200 18,200 18,200 18,200 18,200 18,200 18,200 18,200 18,200 18,200 18,200 18,200 18,200 18,200 18,200 18,200 18,200 18,200 18,200 18,200 18,200 18,200 18,200 18,200 18,200 18,200 18,200 18,200 18,200 18,200 18,200 18,200 18,200 18,200 18,200 18,200 18,200 18,200 18,200 18,200 18,200 18,200 18,200 18,200 18,200 18,200 18,200 18,200 18,200 18,200 18,200 18,200 18,200 18,200 18,200 18,200 18,200 18,200 18,200 18,200 18,200 18,200 18,200 18,200 18,200 18,200 18,200 18,200 18,200 18,200 18,200 18,200 18,200 18,200 18,200 18,200 18,200 18,200 18,200 18,200 18,200 18,200 18,200 18,200 18,200 18,200 18,200 18,200 18,200 18,200 18,200 18,200 18,200 18,200 18,200 18,200 18,200 18
No 1 2 3 4 5 6 6 7 8 9 9 10 11 12 13 14 15 16 17 18 19 20 12 21 22 23 23 24 25 26 27 27 28 29 30 30 31 31 31 31 31 31 31 31 31 31 31 31 31	Date 10/11 10/21 10/21 10/24 10/25 10/20 10/25 10/30 10/25 10/30 11/11 11/7 11/9 11/16 11/25 12/2 12/3 12/36 12/31 12/31 12/31 12/31 12/31 12/31 12/31 12/31 12/31 12/31 12/31 12/31 12/31 12/31 12/31 12/31 12/31 12/31 12/31 12/31 12/31 12/31 12/31 12/31 12/31 13/31 12/31 13/31 13/31 13/31 13/31 13/31 13/31 13/31 13/31 13/31 13/31 13/31 13/31 13/31 13/31 13/31 13/31 13/31 13/31 13/31	@ 1 BET S R N J J F R N J J F R N J J F R N J J F R N J J F R N J J F R N J J F R N J J F R N J J F R N J J F R N J J F R N J J F R N J J F R N J J F R N J J F R N J J F R N J J F R N J J F R N J J F R N J J F R N J J F R N J J F R N J J F R N J J F R N J J F R N J J F R N J J F R N J J F R N J J F R N J J F R N J J F R N J F R N J F R N J F R N J F R N J F R N J F R N J F R N J F R N J F R N J F R N J F R N J F R N J F R N J F R N J F R N J F R N J F R N J F R N J F R N J F R N J F R N J F R N J F R N J F R N J F R N J F R N J F R N J F R N J F R N J F R N J F R N J F R N J F R N J F R N J F R N J F R N J F R N J F R N J F R N J F R N J F R N J F R N J F R N J F R N J F R N J F R N J F R N J F R N J F R N J F R N J F R N J F R N J F R N J F R N J F R N J F R N J F R N J F R N J F R N J F R N J F R N J F R N J F R N J F R N J F R N J F R N J F R N J F R N J F R N J F R N J F R N J F R N J F R N J F R N J F R N J F R N J F R N J F R N J F R N J F R N J F R N J F R N J F R N J F R N J F R N J F R N J F R N J F R N J F R N J F R N J F R N J F R N J F R N J F R N J F R N J F R N J F R N J F R N J F R N J F R N J F R N J F R N J F R N J F R N J F R N J F R N J F R N J F R N J F R N J F R N J F R N J F R N J F R N J F R N J F R N J F R N J F R N J F R N J F R N J F R N J F R N J F R N J F R N J F R N J F R N J F R N J F R N J F R N J F R N J F R N J F R N J F R N J F R N J F R N J F R N J F R N J F R N J F R N J F R N J F R N J F R N J F R N J F R N J F R N J F R N J F R N J F R N J F R N J F R N J F R N J F R N J F R N J F R N J F R N J F R N J F R N J F R N J F R N J F R N J F R N J F R N J F R N J F R N J F R N J F R N J F R N J F R N J F R N J F R N J F R N J F R N J F R N J F R N J F R N J F R N J F R N J F R N J F R N J F R N J F R N J F R N J F R N J F R N J F R N J F R N J F R N J F R N J F R N J F R N J F R N J F R N J F R N J F R N J F R N J F R N J F R N J F R N J F R N J F R N J F R N J F R N J F R N J F R N J F R N J F R N J F R N J F R N J F R N J F R N J F R N J F R N J F R N J F R N J F R N J F R N J	2-3 OTL 2-3 OTL 2-3 OTL 3-5 Loss 4-5 Loss 4-5 Loss 1-6 Loss 5-4 OTW 5-2 Win 3-4 Loss 6-3 Win 3-5 Loss 6-3 Win 3-5 Loss 6-3 Win 3-5 Loss 6-3 Uss 6-3 Us	1 2 2 2 2 2 4 6 6 6 8 8 8 8 8 10 10 12 14 15 15 15 17 17 19 19 19 121 23 25 27 28 28 28 28 30 32 23 34 34	Lehtonen/Hedberg Lehtonen Lehtonen Hedberg Lehtonen Hedberg/Pavelec Hedberg Lehtonen Lehto	Booth Lecavalier Zetterberg Lucic Girardi Elias Girardi Elias Williams Williams Lupul Kovalchuk Ovechkin Lang Spezza Kovalchuk Wideman Armstrong Stillman Kovalchuk Samsonov Sykora Armstrong Stillman Kovalchuk Knuble Lehtinen Cullen Kozlov Kovalchuk Cheechoo Fehr Elias Bogosian	00-1 00-2 00-2 00-2 00-2 00-3 00-3 00-3 00-3	0-5 0-8 1-15 4-19 5-23 5-25 7-28 8-31 8-33 9-37 11-40 12-43 12-49 13-58 13-60 16-66 17-69 19-73 20-77 21-81 22-86 23-91 22-99 23-102 23-105 23-105 23-114 27-117 28-118 29-123 30-128 31-132 33-142	9-10 12-14 15-19 20-25 24-30 25-33 29-37 31-40 35-45 37-49 40-55 44-60 47-65 51-69 54-72 56-75 59-79 63-85 77-910 88-111 90-113 92-115 97-120 100-123 104-131 107-135 108-138 113-146 115-146 115-146 115-152 121-155	333 666 99 1311 160 180 206 229 260 290 308 334 4357 421 448 480 529 714 448 673 692 714 738 781 853 853 853 853 857 913 994 898	393 777 123 156 189 221 1253 2290 322 290 332 290 3457 486 616 644 457 702 731 764 797 731 764 797 731 1071 1102 1142 1109 1246	2 4 7 7 113 144 19 24 27 33 366 40 41 46 48 52 59 60 61 65 59 79 79 79 79 79 102 103 106 109 113 117 119 119 119 119 119 119 119 119 119	3 6 11 16 125 225 231 335 348 43 448 53 54 65 68 71 71 71 71 72 96 102 109 113 116 119 119 1116 119 1116	18.401 13.922 20.066 16.044 18.200 14.958 18.200 14.958 18.200 14.958 19.200 14.958 19.200 14.958 19.200 14.958 19.200 14.958 18.200 18.200 18.200 18.200 18.200 18.200 18.200 18.200 18.200 18.200 18.200 18.200 18.200 18.200 18.200 18.200 18.200 18.200 18.200 18.200 18.200 18.200 18.200 18.200 18.200 18.200 18.200 18.200 18.200 18.200 18.200 18.200 18.200 18.200 18.200 18.200 18.200 18.200 18.200 18.200 18.200 18.200 18.200 18.200 18.200 18.200 18.200 18.200 18.200 18.200 18.200 18.200 18.200 18.200 18.200 18.200 18.200 18.200 18.200 18.200 18.200 18.200 18.200 18.200 18.200 18.200 18.200 18.200 18.200 18.200 18.200 18.200 18.200 18.200 18.200 18.200 18.200 18.200 18.200 18.200 18.200 18.200 18.200 18.200 18.200 18.200 18.200 18.200 18.200 18.200 18.200 18.200 18.200 18.200 18.200 18.200 18.200 18.200 18.200 18.200 18.200 18.200 18.200 18.200 18.200 18.200 18.200 18.200 18.200 18.200 18.200 18.200 18.200 18.200 18.200 18.200 18.200 18.200 18.200 18.200 18.200 18.200 18.200 18.200 18.200 18.200 18.200 18.200 18.200 18.200 18.200 18.200 18.200 18.200 18.200 18.200 18.200 18.200 18.200 18.200 18.200 18.200 18.200 18.200 18.200 18.200 18.200 18.200 18.200 18.200 18.200 18.200 18.200 18.200 18.200 18.200 18.200 18.200 18.200 18.200 18.200 18.200 18.200 18.200 18.200 18.200 18.200 18.200 18.200 18.200 18.200 18.200 18.200 18.200 18.200 18.200 18.200 18.200 18.200 18.200 18.200 18.200 18.200 18.200 18.200 18.200 18.200 18.200 18.200 18.200 18.200 18.200 18.200 18.200 18.200 18.200 18.200 18.200 18.200 18.200 18.200 18.200 18.200 18.200 18.200 18.200 18.200 18.200 18.200 18.200 18.200 18.200 18.200 18.200 18.200 18.200 18.200 18.200 18.200 18.200 18.200 18.200 18.200 18.200 18.200 18.200 18.200 18.200 18.200 18.200 18.200 18.200 18.200 18.200 18.200 18.200 18.200 18.200 18.200 18.200 18.200 18.200 18.200 18.200 18.200 18.200 18.200 18.200 18.200 18.200 18.200 18.200 18.200 18.200 18.200 18.200 18.200 18.200 18.200 18.200 18.200 18.200 18.200 18.200 18.200 18.200 18.200 18.200 18.200 18.200 18.200 18.200 18.200 18.200 18
No 1 2 3 4 5 6 6 7 8 9 9 10 11 12 13 14 14 15 16 17 18 19 20 21 22 23 24 22 25 26 26 27 28 28 29 20 20 30 30 30 30 30 30 30 30 30 30 30 30 30	Date 10/11 10/21 10/21 10/24 10/25 10/20 10/20 10/20 10/20 10/20 10/20 10/20 10/20 10/20 10/20 10/20 11/21 11/20 11/20 11/20 12/20 12/20 12/20 12/20 12/20 12/20 12/20 12/20 12/20 12/20 12/20 12/20 12/20 12/20 12/20 12/20 12/20 12/20 12/20 12/20 12/20 12/20 12/20 12/20 12/20 12/20 12/20 12/20 12/20 12/20 12/20 12/20 12/20 12/20 12/20 12/20 12/20 12/20 12/20 12/20 12/20 12/20 12/20 12/20 12/20 12/20 12/20 12/20 12/20 12/20 12/20 12/20 12/20 12/20 12/20 12/20 12/20 12/20 12/20 12/20 12/20 12/20 12/20 12/20 12/20 12/20 12/20 12/20 12/20 12/20 12/20 12/20 12/20 12/20 12/20 12/20 12/20 12/20 12/20 12/20 12/20 12/20 12/20 12/20 12/20 12/20 12/20 12/20 12/20 12/20 12/20 12/20 12/20 12/20 12/20 12/20 12/20 12/20 12/20 12/20 12/20 12/20 12/20 12/20 12/20 12/20 12/20 12/20 12/20 12/20 12/20 12/20 12/20 12/20 12/20 12/20 12/20 12/20 12/20 12/20 12/20 12/20 12/20 12/20 12/20 12/20 12/20 12/20 12/20 12/20 12/20 12/20 12/20 12/20 12/20 12/20 12/20 12/20 12/20 12/20 12/20 12/20 12/20 12/20 12/20 12/20 12/20 12/20 12/20 12/20 12/20 12/20 12/20 12/20 12/20 12/20 12/20 12/20 12/20 12/20 12/20 12/20 12/20 12/20 12/20 12/20 12/20 12/20 12/20 12/20 12/20 12/20 12/20 12/20 12/20 12/20 12/20 12/20 12/20 12/20 12/20 12/20 12/20 12/20 12/20 12/20 12/20 12/20 12/20 12/20 12/20 12/20 12/20 12/20 12/20 12/20 12/20 12/20 12/20 12/20 12/20 12/20 12/20 12/20 12/20 12/20 12/20 12/20 12/20 12/20 12/20 12/20 12/20 12/20 12/20 12/20 12/20 12/20 12/20 12/20 12/20 12/20 12/20 12/20 12/20 12/20 12/20 12/20 12/20 12/20 12/20 12/20 12/20 12/20 12/20 12/20 12/20 12/20 12/20 12/20 12/20 12/20 12/20 12/20 12/20 12/20 12/20 12/20 12/20 12/20 12/20 12/20 12/20 12/20 12/20 12/20 12/20 12/20 12/20 12/20 12/20 12/20 12/20 12/20 12/20 12/20 12/20 12/20 12/20 12/20 12/20 12/20 12/20 12/20 12/20 12/20 12/20 12/20 12/20 12/20 12/20 12/20 12/20 12/20 12/20 12/20 12/20 12/20 12/20 12/20 12/20 12/20 12/20 12/20 12/20 12/20 12/20 12/20 12/20 12/20 12/20 12/20 12/20 12/20 12/20 12/20 12/20 12/20 12/20 12/20 12/20 12/20 12/20 12/20 12/20 12/20 12/20 12/20 12/20 12/20 1	@ FIA	2-3 OTL 2-3 OTL 3-5 Loss 4-5 Loss 4-5 Loss 1-6 Loss 1-6 Loss 5-4 OTW 5-2 Win 3-4 Loss 4-5 Loss 4-1 Win 2-4 Loss 4-1 Win 4-8 Loss 4-1 Win 4-3 SOW	1 2 2 2 2 2 4 4 6 6 6 8 8 8 8 10 10 12 14 15 15 15 17 17 17 17 19 19 19 19 21 3 25 27 28 28 30 2 33 4 33 4 34 36	Lehtonen/Hedberg Lehtonen Lehtonen Hedberg Lehtonen Hedberg/Pavelec Hedberg Hedberg Hedberg Hedberg Hedberg Pavelec Hedberg Pavelec Hedberg Lehtonen Leht	Booth Lecavalier Zetterberg Lucic Girardi Elias Williams Lupul Kovalchuk Ovechkin Lang Spezza Kovalchuk Little Kubina Armstrong Little Kubina Armstrong Little Kubina Kovalchuk Wideman Armstrong Little Kubina Cutlen Cohechoo Fehr Bogosian Reasoner Staal	0-0-1 0-12 0-12 0-12 0-12 0-12 0-12 0-14 12 12-12 13-12 13-12 13-12 13-12 13-12 13-12 13-12 13-12 13-12 13-12 13-12 13-12 13-12 13-12 13-12 13-12 13-12 13-12 13-12 13-12 13-12 13-12 13-12 13-12 13-12 13-12 13-12 13-12 13-12 13-12 13-12 13-12 13-12 13-12 13-12 13-12 13-12 13-12 13-12 13-12 13-12 13-12 13-12 13-12 13-12 13-12 13-12 13-12 13-12 13-12 13-12 13-12 13-12 13-12 13-12 13-12 13-12 13-12 13-12 13-12 13-12 13-12 13-12 13-12 13-12 13-12 13-12 13-12 13-12 13-12 13-12 13-12 13-12 13-12 13-12 13-12 13-12 13-12 13-12 13-12 13-12 13-12 13-12 13-12 13-12 13-12 13-12 13-12 13-12 13-12 13-12 13-12 13-12 13-12 13-12 13-12 13-12 13-12 13-12 13-12 13-12 13-12 13-12 13-12 13-12 13-12 13-12 13-12 13-12 13-12 13-12 13-12 13-12 13-12 13-12 13-12 13-12 13-12 13-12 13-12 13-12 13-12 13-12 13-12 13-12 13-12 13-12 13-12 13-12 13-12 13-12 13-12 13-12 13-12 13-12 13-12 13-12 13-12 13-12 13-12 13-12 13-12 13-12 13-12 13-12 13-12 13-12 13-12 13-12 13-12 13-12 13-12 13-12 13-12 13-12 13-12 13-12 13-12 13-12 13-12 13-12 13-12 13-12 13-12 13-12 13-12 13-12 13-12 13-12 13-12 13-12 13-12 13-12 13-12 13-12 13-12 13-12 13-12 13-12 13-12 13-12 13-12 13-12 13-12 13-12 13-12 13-12 13-12 13-12 13-12 13-12 13-12 13-12 13-12 13-12 13-12 13-12 13-12 13-12 13-12 13-12 13-12 13-12 13-12 13-12 13-12 13-12 13-12 13-12 13-12 13-12 13-12 13-12 13-12 13-12 13-12 13-12 13-12 13-12 13-12 13-12 13-12 13-12 13-12 13-12 13-12 13-12 13-12 13-12 13-12 13-12 13-12 13-12 13-12 13-12 13-12 13-12 13-12 13-12 13-12 13-12 13-12 13-12 13-12 13-12 13-12 13-12 13-12 13-12 13-12 13-12 13-12 13-12 13-12 13-12 13-12 13-12 13-12 13-12 13-12 13-12 13-12 13-12 13-12 13-12 13-12 13-12 13-12 13-12 13-12 13-12 13-12 13-12 13-12 13-12 13-12 13-12 13-12 13-12 13-12 13-12 13-12 13-12 13-12 13-12 13-12 13-12 13-12 13-12 13-12 13-12 13-12 13-12 13-12 13-12 13-12 13-12 13-12 13-12 13-12 13-12 13-12 13-12 13-12 13-12 13-12 13-12 13-12 13-12 13-12 13-12 13-12 13-12 13-12 13-12 13-12 13-12 13-12 13-12 13-12 13-12 13-12 13-12 13-12 13-12 13-12 13-12 13-12 13-12 13-12 13-12 13-12 13-1	0-5 0-8 1-15 4-19 5-23 5-25 7-28 8-31 8-33 9-37 11-40 12-49 13-58 13-60 16-66 17-69 19-73 20-77 21-81 22-86 23-91 23-92 23-105 23-105 23-105 23-105 23-105 23-114 27-117 28-118 29-123 30-128 31-132 33-142 33-143 33-142	9-10 9-10 12-14 15-19 20-25 24-30 25-33 29-37 31-49 35-45 37-49 39-52 40-55 44-60 47-65 51-69 54-72 56-75 59-79 63-85 70-92 74-96 88-111 90-113 90-113 90-113 104-131 107-135 108-138 113-148 113-148 113-148 113-148 113-148 113-148 113-155 125-162	333 666 999 1311 1600 1800 2066 228 2600 308 334 4357 374 4396 421 529 553 585 617 731 808 830 853 877 978 998	393 777 123 156 159 221 189 221 253 329 337 390 457 390 457 77 486 644 673 702 7731 7797 7830 910 951 11071 11071 11071 11071 11071 11071 11071 11071 11071 11071 11071 11071 11071 11071 11071 11071 11071 11071 11071 11071 11071 11071 11071 11071 11071 11071 11071 11071 11071 11071 11071 11071 11071 11071 11071 11071 11071 11071 11071 11071 11071 11071 11071 11071 11071 11071 11071 11071 11071 11071 11071 11071 11071 11071 11071 11071 11071 11071 11071 11071 11071 11071 11071 11071 11071 11071 11071 11071 11071 11071 11071 11071 11071 11071 11071 11071 11071 11071 11071 11071 11071 11071 11071 11071 11071 11071 11071 11071 11071 11071 11071 11071 11071 11071 11071 11071 11071 11071 11071 11071 11071 11071 11071 11071 11071 11071 11071 11071 11071 11071 11071 11071 11071 11071 11071 11071 11071 11071 11071 11071 11071 11071 11071 11071 11071 11071 11071 11071 11071 11071 11071 11071 11071 11071 11071 11071 11071 11071 11071 11071 11071 11071 11071 11071 11071 11071 11071 11071 11071 11071 11071 11071 11071 11071 11071 11071 11071 11071 11071 11071 11071 11071 11071 11071 11071 11071 11071 11071 11071 11071 11071 11071 11071 11071 11071 11071 11071 11071 11071 11071 11071 11071 11071 11071 11071 11071 11071 11071 11071 11071 11071 11071 11071 11071 11071 11071 11071 11071 11071 11071 11071 11071 11071 11071 11071 11071 11071 11071 11071 11071 11071 11071 11071 11071 11071 11071 11071 11071 11071 11071 11071 11071 11071 11071 11071 11071 11071 11071 11071 11071 11071 11071 11071 11071 11071 11071 11071 11071 11071 11071 11071 11071 11071 11071 11071 11071 11071 11071 11071 11071 11071 11071 11071 11071 11071 11071 11071 11071 11071 11071 11071 11071 11071 11071 11071 11071 11071 11071 11071 11071 11071 11071 11071 11071 11071 11071 11071 11071 11071 11071 11071 11071 11071 11071 11071 11071 11071 11071 11071 11071 11071 11071 11071 11071 11071 11071 11071 11071 11071 11071 11071 11071 11071 11071 11071 11071 11071 11071 11071 11071 11071 11071 11071 11071 11071 11071 11071 11071 11071 11071 11071 11071 11071 11071	2 4 7 113 13 14 19 24 27 33 36 40 41 46 48 55 56 69 76 67 79 79 79 79 81 18 84 92 99 91 102 103 103 103 103 103 103 103 103 103 103	3 6 11 16 19 25 29 31 35 33 48 53 54 54 58 59 61 65 68 71 71 77 98 81 102 106 109 113 113 116 119 119 119 119 119 119 119 119 119	18.401 13.922 20,066 16,044 18,200 14,958 18,200 14,958 19,437 19,287 18,277 19,260 18,277 19,260 18,766 18,766 18,766 18,766 18,766 18,766 18,766 18,766 18,766 18,766 18,766 18,766 18,766 18,766 18,766 18,766 18,766 18,766 18,766 18,766 18,766 18,766 18,766 18,766 18,766 18,766 18,767 18,767 18,767 18,767 18,767 18,767 18,767 18,767 18,767 18,767 18,767 18,767 18,767 18,767 18,767 18,767 18,767 18,767 18,767 18,767 18,767 18,767 18,767 18,767 18,767 18,767 18,767 18,767 18,767 18,767 18,767 18,767 18,767 18,767 18,767 18,767 18,767 18,767 18,767 18,767 18,767 18,767 18,767 18,767 18,767 18,767 18,767 18,767 18,767 18,767 18,767 18,767 18,767 18,767 18,767 18,767 18,767 18,767 18,767 18,767 18,767 18,767 18,767 18,767 18,767 18,767 18,767 18,767 18,767 18,767 18,767 18,767 18,767 18,767 18,767 18,767 18,767 18,767 18,767 18,767 18,767 18,767 18,767 18,767 18,767 18,767 18,767 18,767 18,767 18,767 18,767 18,767 18,767 18,767 18,767 18,767 18,767 18,767 18,767 18,767 18,767 18,767 18,767 18,767 18,767 18,767 18,767 18,767 18,767 18,767 18,767 18,767 18,767 18,767 18,767 18,767 18,767 18,767 18,767 18,767 18,767 18,767 18,767 18,767 18,767 18,767 18,767 18,767 18,767 18,767 18,767 18,767 18,767 18,767 18,767 18,767 18,767 18,767 18,767 18,767 18,767 18,767 18,767 18,767 18,767 18,767 18,767 18,767 18,767 18,767 18,767 18,767 18,767 18,767 18,767 18,767 18,767 18,767 18,767 18,767 18,767 18,767 18,767 18,767 18,767 18,767 18,767 18,767 18,767 18,767 18,767 18,767 18,767 18,767 18,767 18,767 18,767 18,767 18,767 18,767 18,767 18,767 18,767 18,767 18,767 18,767 18,767 18,767 18,767 18,767 18,767 18,767 18,767 18,767 18,767 18,767 18,767 18,767 18,767 18,767 18,767 18,767 18,767 18,767 18,767 18,767 18,767 18,767 18,767 18,767 18,767 18,767 18,767 18,767 18,767 18,767 18,767 18,767 18,767 18,767 18,767 18,767 18,767 18,767 18,767 18,767 18,767 18,767 18,767 18,767 18,767 18,767 18,767 18,767 18,767 18,767 18,767 18,767 18,767 18,767 18,767 18,767 18,767 18,767 18,767 18,767 18,767 18,767 18,767 18,767 18,767 18,767 18
No 1 2 3 4 5 6 6 7 8 9 9 10 11 12 13 14 15 16 17 18 19 20 12 21 22 23 23 24 25 26 27 27 28 29 30 30 31 31 31 31 31 31 31 31 31 31 31 31 31	Date 10/11 10/21 10/21 10/24 10/25 10/20 10/25 10/30 10/25 10/30 11/11 11/7 11/9 11/16 11/25 12/2 12/3 12/36 12/31 12/31 12/31 12/31 12/31 12/31 12/31 12/31 12/31 12/31 12/31 12/31 12/31 12/31 12/31 12/31 12/31 12/31 12/31 12/31 12/31 12/31 12/31 12/31 12/31 13/31 12/31 13/31 13/31 13/31 13/31 13/31 13/31 13/31 13/31 13/31 13/31 13/31 13/31 13/31 13/31 13/31 13/31 13/31 13/31 13/31	@ FIB DET S RY NJ UF RANGE OF THE RESEARCH OF	2-3 OTL 2-3 OTL 2-3 OTL 3-5 Loss 4-5 Loss 4-5 Loss 1-6 Loss 5-4 OTW 5-2 Win 3-4 Loss 6-3 Win 3-5 Loss 6-3 Win 3-5 Loss 6-3 Win 3-5 Loss 6-3 Uss 6-3 Us	1 2 2 2 2 2 4 6 6 6 8 8 8 8 8 10 10 12 14 15 15 15 17 17 19 19 19 121 23 25 27 28 28 28 28 30 32 23 34 34	Lehtonen/Hedberg Lehtonen Lehtonen Hedberg Lehtonen Hedberg/Pavelec Hedberg Hedberg Hedberg Pavelec Hedberg Pavelec Hedberg Pavelec Hedberg Lehtonen	Booth Lecavalier Zetterberg Lucic Girardi Elias Williams Williams Lupul Kovalchuk Ovechkin Lang Spezza Kovalchuk Wideman Armstrong Stillman Kovalchuk Kubina Samsonov Sykora Kubina Cullen	00-1 00-2 00-2 00-2 00-2 00-3 00-3 00-3 00-3	0-5 0-8 1-15 4-19 5-23 5-25 7-28 8-31 8-33 9-37 11-40 12-43 12-49 13-58 13-60 16-66 17-69 19-73 20-77 21-81 22-86 23-91 22-99 23-102 23-105 23-105 23-114 27-117 28-118 29-123 30-128 31-132 33-142	9-10 12-14 15-19 20-25 24-30 25-33 29-37 31-40 35-45 37-49 40-55 44-60 47-65 51-69 54-72 56-75 59-79 63-85 77-910 88-111 90-113 92-115 97-120 100-123 104-131 107-135 108-138 113-146 115-146 115-146 115-152 121-155	333 666 99 1311 160 180 206 229 260 290 308 334 4357 421 448 480 450 1553 585 567 781 648 830 830 853 883 883 885 885 885 885 885 885 885	393 777 123 156 189 221 1253 2290 322 290 332 290 3457 486 616 644 457 702 731 764 797 731 764 797 731 1071 1102 1142 1109 1246	2 4 7 7 113 144 19 24 27 33 366 40 41 46 48 52 59 60 61 65 59 79 79 79 79 79 102 103 106 109 113 117 119 119 119 119 119 119 119 119 119	3 6 11 16 125 225 231 335 348 43 448 53 54 65 68 71 71 71 71 72 96 102 109 113 116 119 119 1116 119 1116	18.401 13.922 20.066 16.044 14.958 14.958 14.958 17.215 19.437 19.287 17.215 18.277 17.215 18.277 17.215 18.277 17.215 18.277 18.277 17.215 18.277 17.215 18.277 17.215 18.277 17.215 18.277 17.215 18.277 17.215 18.277 17.215 18.277 17.215 18.277 17.215 18.277 17.215 18.277 17.215 18.277 17.215 18.277 17.215 18.277 17.215 18.277 17.215 18.277 17.215 18.277 17.215 18.277 17.215 18.277 17.215 18.277 17.215 18.277 17.215 18.277 17.215 18.277 17.215 18.277 17.215 18.277 17.215 18.277 17.215 18.277 17.215 18.277 17.215 18.277 17.215 18.277 17.215 18.277 17.215 18.277 17.215 18.277 17.215 18.277 17.215 18.277 17.215 18.277 17.215 18.277 17.215 18.277 17.215 18.277 17.215 18.277 17.215 18.277 17.215 18.277 17.215 18.277 17.215 18.277 17.215 18.277 17.215 18.277 17.215 18.277 17.215 17.215 17.215 17.215 17.215 17.215 17.215 17.215 17.215 17.215 17.215 17.215 17.215 17.215 17.215 17.215 17.215 17.215 17.215 17.215 17.215 17.215 17.215 17.215 17.215 17.215 17.215 17.215 17.215 17.215 17.215 17.215 17.215 17.215 17.215 17.215 17.215 17.215 17.215 17.215 17.215 17.215 17.215 17.215 17.215 17.215 17.215 17.215 17.215 17.215 17.215 17.215 17.215 17.215 17.215 17.215 17.215 17.215 17.215 17.215 17.215 17.215 17.215 17.215 17.215 17.215 17.215 17.215 17.215 17.215 17.215 17.215 17.215 17.215 17.215 17.215 17.215 17.215 17.215 17.215 17.215 17.215 17.215 17.215 17.215 17.215 17.215 17.215 17.215 17.215 17.215 17.215 17.215 17.215 17.215 17.215 17.215 17.215 17.215 17.215 17.215 17.215 17.215 17.215 17.215 17.215 17.215 17.215 17.215 17.215 17.215 17.215 17.215 17.215 17.215 17.215 17.215 17.215 17.215 17.215 17.215 17.215 17.215 17.215 17.215 17.215 17.215 17.215 17.215 17.215 17.215 17.215 17.215 17.215 17.215 17.215 17.215 17.215 17.215 17.215 17.215 17.215 17.215 17.215 17.215 17.215 17.215 17.215 17.215 17.215 17.215 17.215 17.215 17.215 17.215 17.215 17.215 17.215 17.215 17.215 17.215 17.215 17.215 17.215 17.215 17.215 17.215 17.215 17.215 17.215 17.215 17.215 17.215 17.215 17.215 17.215 17.215 17.215 17.215 17.215 17.215 17
No 1 2 2 3 4 5 6 6 7 8 9 9 10 11 12 13 14 15 16 16 17 18 19 20 21 22 23 24 25 26 27 28 29 30 31 31 31 31 31 31 31 31 31 31 31 31 31	Date 10/11 10/21 10/21 10/24 10/25 10/20 10/20 10/20 10/20 10/20 10/20 10/20 10/20 10/20 10/20 10/20 10/20 10/20 11/20 11/20 11/20 11/20 11/20 11/20 11/20 11/20 11/20 11/20 11/20 11/20 11/20 11/20 11/20 11/20 11/20 11/20 11/20 11/20 11/20 11/20 11/20 11/20 11/20 11/20 11/20 11/20 11/20 11/20 11/20 11/20 11/20 11/20 11/20 11/20 11/20 11/20 11/20 11/20 11/20 11/20 11/20 11/20 11/20 11/20 11/20 11/20 11/20 11/20 11/20 11/20 11/20 11/20 11/20 11/20 11/20 11/20 11/20 11/20 11/20 11/20 11/20 11/20 11/20 11/20 11/20 11/20 11/20 11/20 11/20 11/20 11/20 11/20 11/20 11/20 11/20 11/20 11/20 11/20 11/20 11/20 11/20 11/20 11/20 11/20 11/20 11/20 11/20 11/20 11/20 11/20 11/20 11/20 11/20 11/20 11/20 11/20 11/20 11/20 11/20 11/20 11/20 11/20 11/20 11/20 11/20 11/20 11/20 11/20 11/20 11/20 11/20 11/20 11/20 11/20 11/20 11/20 11/20 11/20 11/20 11/20 11/20 11/20 11/20 11/20 11/20 11/20 11/20 11/20 11/20 11/20 11/20 11/20 11/20 11/20 11/20 11/20 11/20 11/20 11/20 11/20 11/20 11/20 11/20 11/20 11/20 11/20 11/20 11/20 11/20 11/20 11/20 11/20 11/20 11/20 11/20 11/20 11/20 11/20 11/20 11/20 11/20 11/20 11/20 11/20 11/20 11/20 11/20 11/20 11/20 11/20 11/20 11/20 11/20 11/20 11/20 11/20 11/20 11/20 11/20 11/20 11/20 11/20 11/20 11/20 11/20 11/20 11/20 11/20 11/20 11/20 11/20 11/20 11/20 11/20 11/20 11/20 11/20 11/20 11/20 11/20 11/20 11/20 11/20 11/20 11/20 11/20 11/20 11/20 11/20 11/20 11/20 11/20 11/20 11/20 11/20 11/20 11/20 11/20 11/20 11/20 11/20 11/20 11/20 11/20 11/20 11/20 11/20 11/20 11/20 11/20 11/20 11/20 11/20 11/20 11/20 11/20 11/20 11/20 11/20 11/20 11/20 11/20 11/20 11/20 11/20 11/20 11/20 11/20 11/20 11/20 11/20 11/20 11/20 11/20 11/20 11/20 11/20 11/20 11/20 11/20 11/20 11/20 11/20 11/20 11/20 11/20 11/20 11/20 11/20 11/20 11/20 11/20 11/20 11/20 11/20 11/20 11/20 11/20 11/20 11/20 11/20 11/20 11/20 11/20 11/20 11/20 11/20 11/20 11/20 11/20 11/20 11/20 11/20 11/20 11/20 11/20 11/20 11/20 11/20 11/20 11/20 11/20 11/20 11/20 11/20 11/20 11/20 11/20 11/20 11/20 11/20 11/20 11/20 11/20 11/20 11/20 11/20 11/20 11/20 11/20 1	@ FIA	2-3 OTL 2-3 OTL 2-3 OTL 2-3 OTL 2-3 OTL 2-3 OTL 2-3 OTS 2-3 OTS 2-3 OTS 2-3 OTS 2-3 OTS 2-4 OT	1 2 2 2 2 2 2 4 4 6 6 6 8 8 8 8 10 10 12 14 15 15 17 17 19 19 19 19 19 19 21 23 25 27 28 28 28 30 32 4 33 6 36 36	Lehtonen/Hedberg Lehtonen Lehtonen Hedberg Lehtonen Hedberg/Pavelec Hedberg Hedberg Hedberg Hedberg Hedberg Pavelec Hedberg Pavelec Hedberg Lehtonen Leht	Booth Lecavalier Zetterberg Lucic Girardi Elias Williams Lupul Kovalchuk Ovechkin Lang Spezza Kovalchuk Little Kubina Armstrong Little Kubina Armstrong Little Kubina Kovalchuk Wideman Armstrong Little Kubina Cutlen Cohechoo Fehr Bogosian Reasoner Staal	0-01 0-12 0-12 0-12 0-12 0-12 0-12 0-14 2-14 2-14 2-14 2-14 2-14 2-14 2-14 3-16 3-16 3-16 3-16 3-16 3-16 3-16 3-16	0-5 0-8 1-15 4-19 5-23 5-25 7-28 8-31 8-33 9-37 11-40 12-49 13-58 13-60 16-66 17-69 19-73 20-77 21-81 23-91 23-91 23-91 23-91 23-91 23-91 23-91 23-105 23-105 23-114 23-105 23-105 23-105 23-105 23-105 23-105 23-105 23-104 23-105 23-105 23-105 23-105 23-105 23-105 23-105 23-105 23-105 23-105 23-105 23-105 23-105 23-105 23-105 23-105 23-105 23-105 23-105 23-105 23-105 23-105 23-105 23-105 23-105 23-105 23-105 23-105 23-105 23-105 23-105 23-105 23-105 23-105 23-105 23-105 23-105 23-105 23-105 23-105 23-105 23-105 23-105 23-105 23-105 23-105 23-105 23-105 23-105 23-105 23-105 23-105 23-105 23-105 23-105 23-105 23-105 23-105 23-105 23-105 23-105 23-105 23-105 23-105 23-105 23-105 23-105 23-105 23-105 23-105 23-105 23-105 23-105 23-105 23-105 23-105 23-105 23-105 23-105 23-105 23-105 23-105 23-105 23-105 23-105 23-105 23-105 23-105 23-105 23-105 23-105 23-105 23-105 23-105 23-105 23-105 23-105 23-105 23-105 23-105 23-105 23-105 23-105 23-105 23-105 23-105 23-105 23-105 23-105 23-105 23-105 23-105 23-105 23-105 23-105 23-105 23-105 23-105 23-105 23-105 23-105 23-105 23-105 23-105 23-105 23-105 23-105 23-105 23-105 23-105 23-105 23-105 23-105 23-105 23-105 23-105 23-105 23-105 23-105 23-105 23-105 23-105 23-105 23-105 23-105 23-105 23-105 23-105 23-105 23-105 23-105 23-105 23-105 23-105 23-105 23-105 23-105 23-105 23-105 23-105 23-105 23-105 23-105 23-105 23-105 23-105 23-105 23-105 23-105 23-105 23-105 23-105 23-105 23-105 23-105 23-105 23-105 23-105 23-105 23-105 23-105 23-105 23-105 23-105 23-105 23-105 23-105 23-105 23-105 23-105 23-105 23-105 23-105 23-105 23-105 23-105 23-105 23-105 23-105 23-105 23-105 23-105 23-105 23-105 23-105 23-105 23-105 23-105 23-105 23-105 23-105 23-105 23-105 23-105 23-105 23-105 23-105 23-105 23-105 23-105 23-105 23-105 23-105 23-1	9-10 9-10 12-14 15-19 20-25 24-30 32-23 31-40 31-40 39-52 40-55 44-60 47-65 51-69 54-72 56-75 70-92 74-96 88-111 90-113 92-115 97-120 100-123 100-123 100-123 100-123 101-135 108-138 113-146 115-146 115-162 125-162 128-167	333 666 999 1311 1600 1800 2906 2900 3008 3344 3357 374 4480 4211 4480 4501 5533 5855 5855 617 648 8300 7714 7738 877 913 946 978 998 9099 998 91039	393 777 123 156 189 221 253 322 253 357 390 423 457 486 616 644 673 702 7731 764 797 830 870 951 102 1142 1177 1209 1142 1177 1209 1177 1209 1246 1277 1306	2 4 7 7 113 149 19 24 27 33 366 60 40 41 46 48 48 55 66 69 76 79 79 79 79 79 103 106 109 1103 1109 1109 1109 1109 1109 1109	3 6 11 16 19 25 29 31 35 33 48 43 43 45 59 61 65 68 71 79 91 92 96 102 109 113 116 119 125 128 129 129 129 129 129 129 129 129 129 129	18.401 13.922 20,066 16,044 18,200 14,958 18,200 14,958 19,437 19,287 18,277 19,260 18,277 19,260 18,766 18,766 18,766 18,766 18,766 18,766 18,766 18,766 18,766 18,766 18,766 18,766 18,766 18,766 18,766 18,766 18,766 18,766 18,766 18,766 18,766 18,766 18,766 18,766 18,766 18,766 18,767 18,767 18,767 18,767 18,767 18,767 18,767 18,767 18,767 18,767 18,767 18,767 18,767 18,767 18,767 18,767 18,767 18,767 18,767 18,767 18,767 18,767 18,767 18,767 18,767 18,767 18,767 18,767 18,767 18,767 18,767 18,767 18,767 18,767 18,767 18,767 18,767 18,767 18,767 18,767 18,767 18,767 18,767 18,767 18,767 18,767 18,767 18,767 18,767 18,767 18,767 18,767 18,767 18,767 18,767 18,767 18,767 18,767 18,767 18,767 18,767 18,767 18,767 18,767 18,767 18,767 18,767 18,767 18,767 18,767 18,767 18,767 18,767 18,767 18,767 18,767 18,767 18,767 18,767 18,767 18,767 18,767 18,767 18,767 18,767 18,767 18,767 18,767 18,767 18,767 18,767 18,767 18,767 18,767 18,767 18,767 18,767 18,767 18,767 18,767 18,767 18,767 18,767 18,767 18,767 18,767 18,767 18,767 18,767 18,767 18,767 18,767 18,767 18,767 18,767 18,767 18,767 18,767 18,767 18,767 18,767 18,767 18,767 18,767 18,767 18,767 18,767 18,767 18,767 18,767 18,767 18,767 18,767 18,767 18,767 18,767 18,767 18,767 18,767 18,767 18,767 18,767 18,767 18,767 18,767 18,767 18,767 18,767 18,767 18,767 18,767 18,767 18,767 18,767 18,767 18,767 18,767 18,767 18,767 18,767 18,767 18,767 18,767 18,767 18,767 18,767 18,767 18,767 18,767 18,767 18,767 18,767 18,767 18,767 18,767 18,767 18,767 18,767 18,767 18,767 18,767 18,767 18,767 18,767 18,767 18,767 18,767 18,767 18,767 18,767 18,767 18,767 18,767 18,767 18,767 18,767 18,767 18,767 18,767 18,767 18,767 18,767 18,767 18,767 18,767 18,767 18,767 18,767 18,767 18,767 18,767 18,767 18,767 18,767 18,767 18,767 18,767 18,767 18,767 18,767 18,767 18,767 18,767 18,767 18,767 18,767 18,767 18,767 18,767 18,767 18,767 18,767 18,767 18,767 18,767 18,767 18,767 18,767 18,767 18,767 18,767 18,767 18,767 18,767 18,767 18,767 18,767 18,767 18,767 18,767 18,767 18,767 18

2008-09 SEASON-IN-REVIEW HOME & ROAD STATISTICS

HOME & ROAD SCORING

	(VERAL	.L		HOME			ROAD)
PLAYER	G	Α	PTS	G	Α	PTS	G	Α	PTS
Ilya Kovalchuk	43	48	91	22	22	44	21	26	47
Vyacheslav Kozlov	26	50	76	15	21	36	11	29	40
Todd White	22	51	73	10	24	34	12	27	39
Bryan Little	31	20	51	15	8	23	16	12	28
Colby Armstrong	22	18	40	11	8	19	11	10	21
Ron Hainsey	6	33	39	2	17	19	4	16	20
Rich Peverley	13	22	35	8	12	20	5	10	15
Tobias Enstrom	5	27	32	5	16	21	0	11	11
Marty Reasoner	14	16	30	7	6	13	7	10	17
Eric Perrin	7	16	23	4	9	13	3	7	10
Zach Bogosian	9	10	19	5	5	10	4	5	9
Erik Christensen*	5	14	19	2	7	9	3	7	10
Jim Slater	8	10	18	2	5	7	6	5	11
Jason Williams*	7	11	18	1	7	8	6	4	10
Chris Thorburn	7	8	15	3	4	7	4	4	8
Mathieu Schneider*	4	11	15	0	6	6	4	5	9
Niclas Havelid*	2	13	15	1	7	8	1	6	7
Eric Boulton	3	10	13	0	8	8	3	2	5
Nathan Oystrick	4	8	12	2	2	4	2	6	8
Joey Crabb	4	5	9	3	1	4	1	4	5
Colin Stuart	5	3	8	2	1	3	3	2	5
Garnet Exelby	0	7	7	0	3	3	0	4	4
Boris Valabik	0	5	5	0	4	4	0	1	1
Anssi Salmela	1	2	3	1	2	3	0	0	0
Brett Sterling	1	0	1	0	0	0	1	0	1
Joe Motzko	1	0	1	0	0	0	1	0	1
Kari Lehtonen	0	1	1	0	0	0	0	1	1

HOME & ROAD GOALTENDING

				Н	OME						
GP	W	L	OT	GA	EN	MINS	AVG	so	SH	SV	Sv%
14	4	5	2	36	1	696	3.10	0	310	274	.884
25	12	11	0	73	2	1366	3.21	1	772	699	.905
8	2	5	0	25	2	401	3.74	0	199	174	.874
				R	OAD						
GP	W	L	OT	GA	EN	MINS	AVG	so	SH	SV	Sv%
21	7	11	3	61	2	1258	2.91	2	726	665	.916
4	1	2	0	11	0	198	3.33	0	102	91	.892
19	9	7	1	64	2	1020	3.76	0	565	501	.887
	14 25 8 GP 21 4	14 4 25 12 8 2 GP W 21 7 4 1	14 4 5 25 12 11 8 2 5 GP W L 21 7 11 4 1 2	14 4 5 2 25 12 11 0 8 2 5 0 GP W L OT 21 7 11 3 4 1 2 0	GP W L OT GA 14 4 5 2 36 25 12 11 0 73 8 2 5 0 25 R GP W L OT GA 21 7 11 3 61 4 1 2 0 11	14 4 5 2 36 1 25 12 11 0 73 2 8 2 5 0 25 2 ROAD GP W L OT GA EN 21 7 11 3 61 2 4 1 2 0 11 0	GP W L OT GA EN MINS 14 4 5 2 36 1 696 25 12 11 0 73 2 1366 8 2 5 0 25 2 401 RDAD GP W L OT GA EN MINS 21 7 11 3 61 2 1258 4 1 2 0 11 0 198	GP W L OT GA EN MINS AVG 14 4 5 2 36 1 696 3.10 25 12 11 0 73 2 1366 3.21 8 2 5 0 25 2 401 3.74 RD D GP W L OT GA EN MINS AVG 21 7 11 3 61 2 1258 2.91 4 1 2 0 11 0 198 3.33	GP W L OT GA EN MINS AVG SO 14 4 5 2 36 1 696 3.10 0 25 12 11 0 73 2 1366 3.21 1 8 2 5 0 25 2 401 3.74 0 CPU W L OT GA EN MINS AVG SO 21 7 11 3 61 2 1258 2.91 2 4 1 2 0 11 0 198 3.33 0	GP W L OT GA EN MINS AVG SO SH 14 4 5 2 36 1 696 3.10 0 310 25 12 11 0 73 2 1366 3.21 1 772 8 2 5 0 25 2 401 3.74 0 199 RD D GP W L OT GA EN MINS AVG SO SH 21 7 11 3 61 2 1258 2.91 2 726 4 1 2 0 11 0 198 3.33 0 102	GP W L OT GA EN MINS AVG SO SH SV 14 4 5 2 36 1 696 3.10 0 310 274 25 12 11 0 73 2 1366 3.21 1 772 699 8 2 5 0 25 2 401 3.74 0 199 174 ROW L OT GA EN MINS AVG SO SH SV 21 7 11 3 61 2 1258 2.91 2 726 665 4 1 2 0 11 0 198 3.33 0 102 91

^{* -} Traded/Waived Player

EVEN-STRENGTH SCORING

		OVERALI	<u>_</u>		HOME			ROAD	
PLAYER	G	Α	PTS	G	Α	PTS	G	Α	PTS
Ilya Kovalchuk	31	23	54	19	10	29	12	13	25
Todd White	9	29	38	5	13	18	4	16	20
Colby Armstrong	19	17	36	10	8	18	9	9	18
Vyacheslav Kozlov	14	19	33	6	7	13	8	12	20
Bryan Little	19	12	31	9	6	15	10	6	16
Rich Peverley	10	18	28	5	11	16	5	7	12
Marty Reasoner	13	11	24	7	3	10	6	8	14
Ron Hainsey	2	19	21	0	12	12	2	7	9
Eric Perrin	5	12	17	3	8	11	2	4	6
Jim Slater	6	10	16	2	5	7	4	5	9
Erik Christensen*	4	11	15	2	6	8	2	5	7
Tobias Enstrom	2	13	15	2	7	9	0	6	6
Chris Thorburn	7	8	15	3	4	7	4	4	8
Zach Bogosian	6	7	13	3	4	7	3	3	6
Eric Boulton	3	10	13	0	8	8	3	2	5
Jason Williams*	3	9	12	0	6	6	3	3	6
Niclas Havelid*	1	10	11	1	4	5	0	6	6
Nathan Oystrick	4	6	10	2	2	4	2	4	6
Mathieu Schneider*	3	7	10	0	4	4	3	3	6
Joey Crabb	3	5	8	2	1	3	1	4	5
Garnet Exelby	0	6	6	0	2	2	0	4	4
Boris Valabik	0	5	5	0	4	4	0	1	1
Colin Stuart	2	2	4	2	1	3	0	1	1
Anssi Salmela	0	2	2	0	2	2	0	0	0
Brett Sterling	1	0	1	0	0	0	1	0	1
Joe Motzko	1	0	1	0	0	0	1	0	1

POWER PLAY SCORING

	(OVERALI	_		HOME			ROAD		
PLAYER	G	Α	PTS	G	Α	PTS	G	Α	PTS	
Vyacheslav Kozlov	12	31	43	9	14	23	3	17	20	
Ilya Kovalchuk	12	24	36	3	12	15	9	12	21	
Todd White	12	22	34	5	11	16	7	11	18	
Bryan Little	12	8	20	6	2	8	6	6	12	
Ron Hainsey	4	14	18	2	5	7	2	9	11	
Tobias Enstrom	2	12	14	2	8	10	0	4	4	
Jason Williams*	4	2	6	1	1	2	3	1	4	
Zach Bogosian	2	3	5	1	1	2	1	2	3	
Rich Peverley	2	3	5	2	1	3	0	2	2	
Colby Armstrong	3	1	4	1	0	1	2	1	3	
Erik Christensen*	1	3	4	0	Ĭ.	1	1	2	3	
Mathieu Schneider*	1	3	4	0	2	2	1	1	2	
Niclas Havelid*	0	2	2	0	2	2	0	0	0	
Nathan Oystrick	Ö	2	2	Ö	0	0	0	2	2	
Eric Perrin	1	1	2	0	0	0	1	1	2	
Anssi Salmela	1	0	1	1	0	1	0	0	0	

SHORTHANDED SCORING

	C	VERAL	<u>_</u>		HOME			ROAD	
PLAYER	G	Α	PTS	G	Α	PTS	G	Α	PTS
Marty Reasoner	1	5	6	0	3	3	1	2	3
Eric Perrin	1	3	4	1	1	2	0	2	2
Colin Stuart	3	1	4	0	0	0	3	1	4
Tobias Enstrom	1	2	3	1	1	2	0	1	1
Niclas Havelid*	1	1	2	0	1	1	1	0	1
Rich Peverley	1	1	2	1	0	1	0	1	1
Jim Slater	2	0	2	0	0	0	2	0	2
Zach Bogosian	1	0	1	1	0	1	0	0	0
Joey Crabb	1	0	1	1	0	1	0	0	0
Garnet Exelby	0	1	1	0	1	1	0	0	0
Ilya Kovalchuk	0	1	1	0	0	0	0	1	1
Kari Lehtonen	0	1	1	0	0	0	0	1	1
Mathieu Schneider*	0	1	1	0	0	0	0	1	1
Todd White	1	0	1	0	0	0	1	0	1

2008-09 SEASON-IN-REVIEW STATISTICS VS. DIVISION

SCORING VS. EASTERN CONFERENCE TEAMS

ATLANTIC PLAYER G A PTS			TIC	N	ORTHE	AST	so	DUTHE	AST	CO	NFERE	NCE
PLAYER	G	Α	PTS	G	Α	PTS	G	Α	PTS	G	Α	PTS
Colby Armstrong	5	5	10	6	7	13	8	4	12	19	16	35
Zach Bogosian	1	0	1	3	2	5	2	3	5	6	5	11
Eric Boulton	2	1	3	1	4	5	0	4	4	3	9	12
Erik Christensen*	1	0	1	1	4	5	2	6	8	4	10	14
Joey Crabb	1	2	3	1	2	3	1	0	1	3	4	7
Tobias Enstrom	1	5	6	1	7	8	1	10	11	3	22	25
Garnet Exelby	0	2	2	0	2	2	0	2	2	0	6	6
Ron Hainsey	0	2	2	2	11	13	3	11	14	5	24	29
Niclas Havelid*	0	0	0	0	4	4	0	7	7	0	11	11
Ilya Kovalchuk	8	13	21	9	14	23	13	12	25	30	39	69
Vyacheslav Kozlov	8	10	18	6	12	18	10	15	25	24	37	61
Kari Lehtonen	0	0	0	0	0	0	0	0	0	0	0	0
Bryan Little	7	2	9	7	4	11	7	8	15	21	14	35
Joe Motzko	1	0	1	0	0	0	0	0	0	1	0	1
Nathan Oystrick	0	2	2	2	3	5	1	1	2	3	6	9
Eric Perrin	2	3	5	0	5	5	4	5	9	6	13	19
Rich Peverley	1	5	6	3	5	8	6	5	11	10	15	25
Marty Reasoner	3	3	6	3	4	7	5	5	10	11	12	23
Anssi Salmela	0	2	2	0	0	0	1	0	1	1	2	3
Mathieu Schneider*	1	4	5	2	2	4	0	3	3	3	9	12
Jim Slater	2	1	3	1	3	4	2	5	7	5	9	14
Brett Sterling	0	0	0	0	0	0	0	0	0	0	0	0
Colin Stuart	0	0	0	0	1	1	2	1	3	2	2	4
Chris Thorburn	2	4	6	4	1	5	0	2	2	6	7	13
Boris Valabik	0	2	2	0	2	2	0	1	1	0	5	5
Todd White	1	12	13	8	10	18	10	15	25	19	37	56
Jason Williams*	1	2	3	4	1	5	2	4	6	7	7	14

GOALTENDING VS. EASTERN CONFERENCE TEAMS

					ATLAN	TIC						
GOALTENDER	GP	W	L	OT	GA	EN	MINS	AVG	SO	SH	SV	SV%
Johan Hedberg	11	3	5	1	29	1	550	3.16	0	247	218	.883
Kari Lehtonen	10	2	6	0	29	0	482	3.61	1	278	249	.896
Ondrej Pavelec	4	1	2	0	11	0	167	3.95	0	77	66	.857
					NORTHE	AST						
GOALTENDER	GP	W	L	OT	GA	EN	MINS	AVG	SO	SH	SV	SV%
Johan Hedberg	9	4	4	1	33	1	524	3.78	0	281	248	.883
Kari Lehtonen	9	5	4	0	25	1	531	2.82	1	254	231	.909
Ondrej Pavelec	4	2	1	0	12	0	197	3.65	0	89	77	.865
				5	SOUTHE	AST						
GOALTENDER	GP	W	L	OT	GA	EN	MINS	AVG	SO	SH	SV	SV%
Johan Hedberg	9	4	3	0	22	1	432	3.06	0	236	214	.907
Kari Lehtonen	14	6	6	2	44	0	828	3.19	0	523	467	.893
Ondrej Pavelec	2	0	2	0	9	0	116	4.66	0	59	50	.847
				(CONFER	ENCE						
GOALTENDER	GP	W	L	ОТ	GA	EN	MINS	AVG	SO	SH	SV	SV%
Johan Hedberg	29	11	12	2	84	3	1506	3.35	0	764	680	.890
Kari Lehtonen	33	13	16	2	98	1	1841	3.19	2	1055	947	.898
Ondrej Pavelec	10	3	5	0	32	0	480	4.00	0	225	193	.858

SCORING VS. WESTERN CONFERENCE TEAMS

	C	ENTR	AL	NC.	DRTHW	EST		PACIFI	С	CO	NFERE	NCE
PLAYER	G	Α	PTS	G	Α	PTS	G	Α	PTS	G	Α	PTS
Colby Armstrong	2	1	3	0	1	1	1	0	1	3	2	5
Zach Bogosian	1	2	3	2	0	2	0	3	3	3	5	8
Eric Boulton	0	0	0	0	1	1	0	0	0	0	1	1
Erik Christensen*	0	2	2	0	1	1	1	1	2	1	4	5
Joey Crabb	0	1	1	1	0	1	0	0	0	1	1	2
Tobias Enstrom	0	2	2	2	2	4	0	1	1	2	5	7
Garnet Exelby	0	0	0	0	1	1	0	0	0	0	1	1
Ron Hainsey	1	2	3	0	3	3	0	4	4	1	9	10
Niclas Havelid*	1	0	1	0	2	2	1	0	1	2	2	4
Ilya Kovalchuk	3	2	5	4	4	8	6	3	9	13	9	22
Vyacheslav Kozlov	1	4	5	1	5	6	0	4	4	2	13	15
Kari Lehtonen	0	0	0	0	0	0	0	1	1	0	1	1
Bryan Little	2	1	3	4	2	6	4	3	7	10	6	16
Joe Motzko	0	0	0	0	0	0	0	0	0	0	0	0
Nathan Oystrick	1	1	2	0	1	1	0	0	0	1	2	3
Eric Perrin	1	1	2	0	2	2	0	0	0	1	3	4
Rich Peverley	0	3	3	2	2	4	1	2	3	3	7	10
Marty Reasoner	0	1	1	2	1	3	1	2	3	3	4	7
Anssi Salmela	0	0	0	0	0	0	0	0	0	0	0	0
Mathieu Schneider*	1	0	1	0	1	1	0	1	1	1	2	3
Jim Slater	2	0	2	1	1	2	0	0	0	3	1	4
Brett Sterling	1	0	1	0	0	0	0	0	0	1	0	1
Colin Stuart	1	0	1	0	0	0	2	1	3	3	1	4
Chris Thorburn	0	0	0	1	0	1	0	1	1	1	1	2
Boris Valabik	0	0	0	0	0	0	0	0	0	0	0	0
Todd White	1	4	5	1	5	6	1	5	6	3	14	17
Jason Williams*	0	3	3	0	1	1	0	0	0	0	4	4

GOALTENDING VS. WESTERN CONFERENCE TEAMS

					CENTR	RAL						
GOALTENDER	GP	W	L	OT	GA	EN	MINS	AVG	SO	SH	SV	SV%
Johan Hedberg	1	0	1	0	4	0	62	3.87	0	26	22	.846
Kari Lehtonen	4	1	3	0	14	2	239	3.51	0	143	129	.902
Ondrej Pavelec	2	0	2	0	4	2	118	2.03	0	76	72	.947
					NORTHV	VEST						
GOALTENDER	GP	W	L	OT	GA	EN	MINS	AVG	SO	SH	SV	SV%
Johan Hedberg	1	1	0	0	3	0	64	2.81	0	32	29	.906
Kari Lehtonen	5	4	1	0	12	0	303	2.38	1	161	149	.925
Ondrej Pavelec	-	-	-	-	-	-	-	-	-	-	-	-
					PACIF	IC .						
GOALTENDER	GP	W	L	OT	GA	EN	MINS	AVG	SO	SH	SV	SV%
Johan Hedberg	1	1	0	0	6	0	65	5.54	0	45	39	.867
Kari Lehtonen	4	1	2	1	12	0	243	2.96	0	139	127	.914
Ondrej Pavelec	-	-	-	-	-	-	-	-	-	-	-	-
					CONFER	ENCE						
GOALTENDER	GP	W	L	ОТ	GA	EN	MINS	AVG	SO	SH	SV	SV%
Johan Hedberg	GP 3	W 2	<u>L</u>				MINS 191	AVG 4.08	SO	SH 103	SV 90	SV% .874
				ОТ	GA	EN						

2008-09 SEASON-IN-REVIEW RESULTS BY OPPONENT

THRASHERS VS. EASTERN CONFERENCE

ATLANTIC DIVISION

NEW JERSEY			NY ISLANDERS			NY RANGERS		PHILADELPHIA			PITTSBURGH			
W	L	OT	W	L	OT	W	L	OT	W	L	OT	W	L	OT
1	3	0	3	1	0	2	1	1	0	4	0	0	4	0
10/16	Н	(0-1)	11/6	Н	(4-3)	10/30	Α	(2-3)	10/28	Н	(0-7)	11/20	Н	(2-3)
11/1	Α	(1-6)	12/6	Α	(5-1)	12/10	Н	(3-2*)	11/16	Α	(3-4)	12/18	Н	(3-6)
1/8	Α	(4-0)	12/23	Α	(4-2)	2/3	Α	(2-1**)	1/21	Α	(3-5)	1/6	Α	(1-3)
2/6	Н	(1-5)	1/29	Н	(4-5)	3/26	Н	(5-4**)	2/8	Н	(2-3)	3/17	Α	(2-6)

NORTHEAST DIVISION

BOSTON			BUFFALO			MONTREAL		OTTAWA			TORONTO			
W	L	OT	W	L	OT	W	L	OT	W	L	ОТ	W	L	OT
0	4	0	4	0	0	2	2	0	2	2	0	2	1	1
10/25	Α	(4-5)	10/18	Н	(3-2**)	12/2	Α	(4-5)	12/3	Α	(1-5)	11/25	Α	(6-3)
12/12	Н	(3-7)	11/7	Α	(5-4*)	1/20	Н	(4-2)	12/16	Α	(4-1)	12/22	Н	(2-6)
12/13	Α	(2-4)	3/14	Α	(4-3**)	3/6	Н	(2-0)	1/14	Н	(2-3)	12/30	Α	(3-4*)
12/28	Н	(1-2)	4/1	Н	(3-2*)	3/24	Α	(3-6)	3/28	Н	(6-3)	1/16	Н	(4-3*)

SOUTHEAST DIVISION

CAROLINA			FLO	FLORIDA			TAMPA BAY				WASHINGTON			
W	L	OT	W	L	OT	W	L	OT	W	L	OT			
3	3	0	2	3	1	4	1	1	2	4	0			
11/9	Α	(5-2)	10/11	Α	(2-3*)	10/21	Α	(2-3*)	10/10	Н	(7-4)			
11/14	Н	(3-2)	11/2	Н	(5-3)	12/20	Н	(4-3)	11/26	Α	(3-5)			
12/26	Н	(4-5)	1/10	Α	(4-8)	1/4	Н	(1-4)	2/26	Α	(3-4)			
12/31	Α	(1-3)	3/3	Н	(3-4)	2/10	Α	(3-1)	3/16	Н	(5-1)			
1/31	Α	(0-2)	4/3	Α	(3-1)	3/21	Α	(4-3**)	4/5	Α	(4-6)			
2/28	Н	(5-3)	4/9	Н	(2-3)	4/11	Н	(6-2)	4/7	Н	(2-4)			

THRASHERS VS. WESTERN CONFERENCE

CENTRAL DIVISION

СНІ	CAG	GO	COL	UM	BUS	DET	RO	IT	NAS	HV	ILLE	ST. I	_OL	JIS
W	L	OT	W	L	OT	W	L	OT	W	L	OT	W	L	OT
0	1	0	0	1	0	0	2	0	1	0	1	0	1	0
2/11	Н	(1-3)	11/22	Н	(0-2)	10/24	Α	(3-5)	11/28	Н	(3-4*)	11/30	Н	(2-4)
						3/20	Н	(3-6)	1/17	Α	(7-2)			

NORTHWEST DIVISION

CAI	LGAI	RY	COL	OR.	ADO	EDN	1ON	TON	MIN	NES	ATO	VAN	ICO	UVER
W	L	OT	W	L	OT	W	L	OT	W	L	OT	W	L	OT
1	0	0	2	0	0	1	0	0	0	1	0	1	0	0
3/8	Н	(5-2)	2/24 3/10	H A	(4-3) (3-0)	3/12	Α	(4-3*)	10/14	Н (2-4)	1/2	Н	(4-3**)

PACIFIC DIVISION

ANA	HEII	M	DAL	LAS	;	LOS	AN	GELES	PHC	ENI	Χ	SAN	J0	SE
W	L	OT	W	L	OT	W	L	OT	W	L	OT	W	L	OT
1	0	0	0	1	0	1	0	0	0	0	1	0	1	0
2/15	Α	(8-4)	1/27	Α	(0-2)	2/16	Α	(7-6**)	2/19	Α	(3-4**)	2/21	Α	(1-3)

^{*}Overtime Game, ** Shootout

MISCELLANEOUS STATISTICS

MIGOLLEANLOOD STATISTICS	
TEAM RECORDS	
Overall record	35-41-6
Home record	18-21-2
Road record	17-20-4
1-goal games	15-20
2-goal games	7-15
3-goal games	13-12
Scoring first	26-10-3
Opponent scoring first	9-31-3
Leading after 1 period	20-5-1
Trailing after 1 period	4-26-1
Tied after 1 period	11-10-4
Leading after 2 periods	22-2-0
Trailing after 2 periods	6-30-3
Tied after 2 periods	7-9-3
Overtime Record - This Season	11-6
Overtime Record - Franchise	68-53-45
Outshooting opponent	11-11-0
Outshot by opponent	23-28-6
Even shots	1-2-0
vs. Northeast	10-9-1
vs. Atlantic	6-13-1
vs. Southeast	11-11-2
vs. EASTERN CONFERENCE	24-33-4
vs. Central	1-5-1
vs. Pacific	2-2-1
vs. Northwest	5-1-0

MONTH BY MONTH RECORD

vs. WESTERN CONFERENCE

	W-L-OT	Points
October	2-6-2	6
November	6-6-1	13
December	4-9-2	10
January	5-8-0	10
February	6-5-1	13
March	9-4-0	18
April	3-3-0	6
Totals	35-41-6	76

GOA			

	1	2	3	OT	T	Avg
Thrashers	79	73	94	4	250	3.0
Opponents	91	97	86	5	279	3.4

SHOTS BY PERIOD

	1	2	3	OT	Т	Avg
Thrashers	760	772	739	35	2306	28.1
Opponents	899	922	829	33	2683	32.7

POWER PLAY

	G	Att	Pct (Rank)
Overall	69	357	19.3 (T-11th NHL)
Home	33	187	17.6 (20th NHL)
Road	36	170	21.2 (7th NHL)

10 SHORTHANDED GOALS ALLOWED (23rd NHL)

PENALTY KILLING

	G	Att	Pct (Rank)
Overall	88	366	76.0 (29th NHL)
Home	45	182	75.3 (28th NHL)
Road	43	184	76.6 (28th NHL)

13 SHORTHANDED GOALS SCORED (2nd NHL)

PENALTIES

8-8-2

GP	Minutes	Avg. (Rank)
82	1256	15.3 (25th NHL)

SITUATIONAL GOALS

	For	Against
5 on 5	154	162
5 on 4	61	9
5 on 3	6	0
4 on 4	7	10
4 on 3	2	0
3 on 3	0	0
3 on 4	0	3
3 on 5	0	6
4 on 5	12	79
Empty Net	8	9
Penalty Shot	0	1
Totals	250	279

2008-09 SEASON-IN-REVIEW TEAM LEADERS, HAT TRICKS & PENALTY SHOTS

TEAM LEADERS

 Minutes played:
 Lehtonen, 2,624

 Goals-against average:
 Lehtonen, 3,06

 Shots faced:
 Lehtonen, 1,498

 Saves:
 Lehtonen, 1,364

 Save percentage:
 Lehtonen, 911

HAT TRICKS & PENALTY SHOTS

HAT TRICKS

HAT TRICKS FOR					
Date/Opp.	Player	Goals	Result		
Dec. 26 vs. CAR	Bryan Little	3	L 4-5		
Feb. 15 @ ANA	Ilya Kovalchuk	3	W 8-4		

HAT TRICKS AGAINST					
Date/Opp.	Player	Goals	Result		
Oct. 25 @ BOS	Milan Lucic	3	L 4-5		
Dec. 26 vs. CAR	Eric Staal	3	L 4-5		

PENALTY SHOTS

PENALTY SHO	TS FOR		
Date/Opp.	Player	Goaltender	Result
None			

	•		
Date/Opp.	Player	Goaltender	Result
Oct. 10 vs. WSH	Alex Ovechkin	Kari Lehtonen	No Goal
Oct. 28 vs. PHI	Mike Richards	Kari Lehtonen	No Goal
Jan. 10 @FLA	Michael Frolik	Kari Lehtonen	Goal
Feb. 10 @ TB	Steven Stamkos	Kari Lehtonen	No Goal
Mar. 17 at PIT	Evgeni Malkin	Johan Hedberg	No Goal

PENALTY SHOTS AGAINST

OVERTIME & SHOOTOUT SUMMARY

TEAM SUMMARY							
	GP	W	L	OTW	sow	OTL	SOL
Overall	17	11	6	4	7	5	1
Home	7	5	2	2	3	2	0
Road	10	6	4	2	4	3	1

GP-Games Played, W-Wins, L-Losses, OTW-Overtime Wins, SOW-Shootout Wins, OTL-Overtime Losses, SOL-Shootout Losses

OVERTIME SUMMARY

TEAM SUMMARY				
	GP	W	L	ND
Overall	17	4	5	8
Home	7	2	2	3
Road	10	2	3	5

GP-Games Played, W-Wins, L-Losses, ND-No Decision (Shootout)

OVERTIME COMEST OR					
Date/Opp.	Goal Scorer	Time	Score		
Nov. 7 @ BUF	Jason Williams	0:48	5-4		
Jan. 16 vs. TOR	Rich Peverley	3:51	4-3		
Mar. 12 @ EDM	Marty Reasoner	4:10	4-3		
Apr. 1 vs. BUF	Ilya Kovalchuk	4:30	3-2		

OVERTIME GOALS FOR

OVERTIME SCORING SUMMARY Player Α PTS 2 Ilya Kovalchuk 1 3 2 2 Ron Hainsey 0 1 0 Jason Williams 1 Rich Peverley 1 0 1 Marty Reasoner 1 0 1 0 Eric Perrin 1

OVERTIME GOALS AGAINST					
Date/Opp.	Goal Scorer	Time	Score		
Oct. 11 @ FLA	David Booth	3:54	2-3		
Oct. 21 @ TB	Vincent Lecavalier	1:41	2-3		
Nov. 28 vs. NSH	Ryan Suter	1:44	3-4		
Dec. 10 vs. NYR	Scott Gomez	0:18	2-3		
Dec. 30 @ TOR	Pavel Kubina	0:33	3-4		

SHOOTOUT SUMMARY

TEAM SUMMARY

1 = / (111 0 0 111)	1111/11/1								
	GP	W	L	G	S	S%	SA	GA	SV%
Overall	8	7	1	12	33	36.4	35	6	.829
Home	3	3	0	5	13	38.5	13	2	.846
Road	5	4	1	7	20	35.0	22	4	.818

W- Wins, L- Losses, G- Goals, S-Shots, S%- Shooting Percentage, SA- Shots Against, GA- Goals Against, SV%- Save Percentage.

SHOOTER SUMMARY	Y			
Player	S	G	S%	GDG
Vyacheslav Kozlov	8	6	75.0	3
Erik Christensen	4	2	50.0	2
Todd White	2	1	50.0	1
Brett Sterling	1	1	100.0	1
Ilya Kovalchuk	5	1	20.0	0
Bryan Little	7	1	14.2	0
Rich Peverley	3	0	0.0	0
Eric Perrin	2	0	0.0	0
Colby Armstrong	1	0	0.0	0

GOALTENDER S	SUMMA	RY			
Goalie	W	L	SA	GA	SV %
Kari Lehtonen	4	1	22	5	.772
Johan Hedberg	3	0	13	1	.923

W-Wins, L-Losses, SA-Shots Against, GA-Goals Against, Sv%-Save Percentage

S-Shots, G-Goals, S%-Shooting Percentage, GDG-Game-Deciding Goals

SHOOTOUT WINS

SHOOTOOT WINS				
Date/Opp.	Deciding Goal	Goaltender	Shootout	Score
Oct. 18 vs. BUF	Vyacheslav Kozlov	Patrick Lalime	2-1	3-2
Jan. 2 vs. VAN	Erik Christensen	Jason LaBarbera	2-1	4-3
Feb. 3 @ NYR	Vyacheslav Kozlov	Henrik Lundqvist	2-1	2-1
Feb. 16 @LAK	Erik Christensen	Erik Ersberg	2-1	7-6
Mar. 14 @ BUF	Brett Sterling	Patrick Lalime	1-0	4-3
Mar. 21 @TB	Vyacheslav Kozlov	Karri Ramo	1-0	4-3
Mar. 26 vs. NYR	Todd White	Stephen Valiquette	1-0	5-4

2008-09 SEASON-IN-REVIEW MULTIPLE POINT, GOAL & ASSIST GAMES

MULTIPLE-POINT GAMES

Player	Total	5-point	4-Point	3-Point	2-Point	Last Multiple-Point Game
Ilya Kovalchuk	27	1	1	6	19	1-1-2 vs. Buffalo on 4/1/09
Todd White	20	-	-	1	19	0-2-2 vs. Ottawa on 3/28/09
Vyacheslav Kozlov	16	-	1	2	13	1-1-2 at Washington on 4/5/09
Bryan Little	11	-	-	3	8	2-0-2 vs. Calgary on 3/8/09
Rich Peverley	8	-	-	3	5	0-2-2 vs. Tampa Bay on 4/11/09
Ron Hainsey	7	-	-	1	6	1-1-2 vs. Tampa Bay on 4/11/09
Tobias Enstrom	7	-	-	2	5	1-2-3 vs. Ottawa on 3/28/09
Colby Armstrong	6	-	-	-	6	2-0-2 vs. Tampa Bay on 4/11/09
Jason Williams*	3	-	-	-	3	0-2-2 vs. Nashville on 11/28/08
Marty Reasoner	3	-	-	-	3	0-2-2 vs. Tampa Bay on 4/11/09
Zach Bogosian	3	-	-	1	2	0-3-3 at Los Angeles on 2/16/09
Nathan Oystrick	2	-	-	-	2	1-1-2 at Boston on 12/13/08
Eric Perrin	2	-	-	-	2	0-2-2 vs. Ottawa on 3/28/09
Erik Christensen*	2	-	-	-	2	0-2-2 vs. Florida on 3/3/09
Niclas Havelid*	1	-	-	1	-	0-3-3 vs. Washington on 10/10/08
Mathieu Schneider*	1	-	-	-	1	1-1-2 at Boston on 10/25/08
Chris Thorburn	1	-	-	-	1	1-1-2 vs. Montreal on 1/20/09
Eric Boulton	1	-	-	-	1	0-2-2 vs. Montreal on 1/20/09
Colin Stuart	1	-	-	-	1	1-1-2 at Anaheim on 2/15/09
Anssi Salmela	1	-	-	-	1	0-2-2 vs. NY Rangers on 3/26/09

MULTIPLE-GOAL GAMES

Player	Total	4-Goal	3-Goal	2-Goal	Last Multiple-Goal Game
Bryan Little	5	-	1	4	2-0-2 vs. Calgary on 3/8/09
Ilya Kovalchuk	5	-	1	4	2-3-5 vs. Carolina on 2/28/09
Colby Armstrong	2	-	-	2	2-0-2 vs. Tampa Bay on 4/11/09
Rich Peverley	2	-	-	2	2-0-2 at Florida on 4/3/09
Vyacheslav Kozlov	1	-	-	1	2-0-2 vs. NY Islanders on 11/6/08
Jason Williams*	1	-	-	1	2-0-2 at Buffalo on 11/7/08
Marty Reasoner	1	-	-	1	2-0-2 at Carolina on 11/9/08
Todd White	1	-	-	1	2-0-2 at Toronto on 11/25/08
Ron Hainsey	1	_	_	1	2-1-3 at Montreal on 12/2/08

MULTIPLE-ASSIST GAMES

Player	Total	4-Assist	3-Assist	2-Assist	Last Multiple-Assist Game
Ilya Kovalchuk	11	-	1	10	0-2-2 vs. NY Rangers on 3/26/09
Todd White	8	-	1	7	0-2-2 vs. Ottawa on 3/28/09
Vyacheslav Kozlov	8	1	1	6	0-2-2 vs. Ottawa on 3/28/09
Rich Peverley	5	-	1	4	0-2-2 vs. Tampa Bay on 4/11/09
Tobias Enstrom	4	-	-	4	1-2-3 vs. Ottawa on 3/28/09
Ron Hainsey	3	-	-	3	0-2-2 at Anaheim on 2/15/09
Eric Perrin	2	-	-	2	0-2-2 vs. Ottawa on 3/28/09
Colby Armstrong	2	-	-	2	0-2-2 at Florida on 4/3/09
Erik Christensen*	2	-	-	2	0-2-2 vs. Florida on 3/3/09
Zach Bogosian	1	-	1	-	0-3-3 at Los Angeles on 2/16/09
Niclas Havelid*	1	-	1	-	0-3-3 vs. Washington on 10/10/08
Bryan Little	1	-	-	1	0-2-2 vs. NY Islanders on 11/6/08
Jason Williams*	1	-	-	1	0-2-2 vs. Nashville on 11/28/08
Eric Boulton	1	-	-	1	0-2-2 vs. Montreal on 1/20/09
Anssi Salmela	1	-	-	1	0-2-2 vs. NY Rangers on 3/26/09
Marty Reasoner	1	-	-	1	0-2-2 vs. Tampa Bay on 4/11/09

^{* -} Traded/Waived Player

POINT-SCORING STREAKS

Player	Length	Dates	Total Points (Goals, Assists)
Todd White	9	3/6-3/21	10 (3 goals, 7 assists)
	8	12/12-12/28	11 (5 goals, 6 assists)
	7	2/15-2/28	11 (3 goal, 8 assists)
	5	1/8-1/20	8 (2 goals, 6 assists)
	4	11/25-11/30	6 (3 goals, 3 assists)
Vyacheslav Kozlov	8	3/8-3/21	12 (4 goals, 8 assists)
	5	2/8-2/16	7 (2 goals, 5 assists)
	5	10/30-11/7	9 (5 goals, 4 assists)
	5	3/26-4/5	8 (4 goals, 4 assists)
	4	2/21-2/28	4 (4 assists)
Ilya Kovalchuk	7	2/24-3/12	15 (6 goals, 9 assists)
	6	3/20-4/1	11 (5 goals, 6 assists)
	6	2/8-2/19	13 (9 goals, 4 assists)
	4	11/2-11/9	8 (3 goals, 5 assists)
Colby Armstrong	7	3/21-4/5	10 (3 goals, 7 assists)
Bryan Little	6	11/2-11/16	9 (4 goals, 5 assists)
	5	12/23-12/31	8 (7 goals, 1 assist)
	4	2/15-2/24	7 (4 goals, 3 assists)
	4	3/6-3/12	5 (4 goals, 1 assist)
Ron Hainsey	4	11/7-11/16	5 (1 goal, 4 assists)
-	4	2/11-2/21	5 (5 assists)
Rich Peverley	4	1/16-1/27	8 (2 goals, 6 assists)
Jason Williams*	4	11/2-11/9	6 (4 goals, 2 assists)
Zach Bogosian	4	3/10-3/16	4 (2 goals, 2 assists)

Minimum Four Games

GOAL-SCORING STREAKS

Player	Length	Dates	Total Goals
Ilya Kovalchuk	6	2/8-2/19	9
•	5	3/21-4/1	5
	4	2/24-3/3	5
	3	12/6-12/12	3
Vyacheslav Kozlo	v 4	10/30-11/6	5
•	3	11/14-11/20	3
	3	3/26-4/1	3
Bryan Little	4	12/23-12/30	7
•	4	2/15-2/21	4
Rich Peverley	3	2/24-2/28	4
Jason Williams*	3	11/6-11/9	3

Minimum Three Games

ASSIST STREAKS

Player	Length	Dates	Total Assists
Todd White	7	2/15-2/28	8
	4	12/12-12/18	4
	4	3/16-3/21	4
	3	10/18-10/24	4
	3	12/30-1/2	3
Colby Armstrong	6	3/21-4/3	7
Ron Hainsey	4	2/11-2/19	5
•	4	11/7-11/16	4
	3	10/10-10/14	3
Ilya Kovalchuk	4	11/2-11/9	5
•	3	12/16-12/20	3
	3	3/6-3/10	5
Bryan Little	4	11/6-11/14	5
Vyacheslav Kozlov	/ 4	2/21-2/28	4
•	4	3/16-3/21	4
	3	12/22-12/26	7
	3	3/8-3/12	4
Tobias Enstrom	3	11/2-11/7	4
	3	3/12-3/16	4
	3	4/7-4/11	3
Rich Peverley	3	3/24-3/28	4
Jason Williams*	3	12/20-12/23	3
Mathieu Schneider	r* 3	2/6-2/10	3

Minimum Three Games

^{* -} Traded/Waived Player

^{* -} Traded/Waived Player

^{* -} Traded/Waived Player

1001 1001 1001 1001 1001 1001 1001 1001 1001 1001 1001 1001 1001 1001 1001 1001 1001 1001 1001 1001 1001 1001 1001 1001 1001 1001 1001 1001 1001 1001 1001 1001 1001 1001 1001 1001 1001 1001 1001 1001 1001 1001 1001 1001 1001 1001 1001 1001 1001 1001 1001 1001 1001 1001 1001 1001 1001 1001 1001 1001 1001 1001 1001 1001 1001 1001 1001 1001 1001 1001 1001 1001 1001 1001 1001 1001 1001 1001 1001 1001 1001 1001 1001 1001 1001 1001 1001 1001 1001 1001 1001 1001 1001 1001 1001 1001 1001 1001 1001 1001 1001 1001 1001 1001 1001 1001 1001 1001 1001 1001 1001 1001 1001 1001 1001 1001 1001 1001 1001 1001 1001 1001 1001 1001 1001 1001 1001 1001 1001 1001 1001 1001 1001 1001 1001 1001 1001 1001 1001 1001 1001 1001 1001 1001 1001 1001 1001 1001 1001 1001 1001 1001 1001 1001 1001 1001 1001 1001 1001 1001 1001 1001 1001 1001 1001 1001 1001 1001 1001 1001 1001 1001 1001 1001 1001 1001 1001 1001 1001 1001 1001 1001 1001 1001 1001 1001 1001 1001 1001 1001 1001 1001 1001 1001 1001 1001 1001 1001 1001 1001 1001 1001 1001 1001 1001 1001 1001 1001 1001 1001 1001 1001 1001 1001 1001 1001 1001 1001 1001 1001 1001 1001 1001 1001 1001 1001 1001 1001 1001 1001 1001 1001 1001 1001 1001 1001 1001 1001 1001 1001 1001 1001 1001 1001 1001 1001 1001 1001 1001 1001 1001 1001 1001 1001 1001 1001 1001 1001 1001 1001 1001 1001 1001 1001 1001 1001 1001 1001 1001 1001 1001 1001 1001 1001 1001 1001 1001 1001 1001 1001 1001 1001 1001 1001 1001 1001 1001 1001 1001 1001 1001 1001	Date/Opp.	#2 EXELBY	#4 Bogosian	#6 HAINSEY	#7 OYSTRICK	# 9 CHRISTENSEN	#10 LITTLE	#11 PERRIN
1011 e FLA 0.0 11 1948 0.0 10 12 20 0.0 13 22 14 0.0 0.0 0.0 4.1 18.5 0.0 0.0 1.1 5.2 10.0 1.0 1.0 1.0 1.0 1.0 1.0 1.0 1.0 1.0 1.0 1.0 1.0 1.0 1.0 1.0 1.0 1.0 1.0 1.0 1.0 1.0 1.0 1.0 1.0 1.0 1.0 1.0 1.0 1.0 1.0 1.0 1.0 1.0 1.0 1.0 1.0 1.0 1.0 1.0 1.0 1.0 1.0 1.0 1.0 1.0 1.0 1.0 1.0 1.0 1.0 1.0 1.0 1.0 1.0 1.0 1.0 1.0 1.0 1.0 1.0 1.0 1.0 1.0 1.0 1.0 1.0 1.0 1.0 1.0 1.0 1.0 1.0 1.0 1.0 1.0 1.0 1.0 1.0 1.0 1.0 1.0 1.0 1.0 1.0 1.0 1.0 1.0 1.0 1.0 1.0 1.0 1.0 1.0 1.0 1.0 1.0 1.0 1.0 1.0 1.0 1.0 1.0 1.0 1.0 1.0 1.0 1.0 1.0 1.0 1.0 1.0 1.0 1.0 1.0 1.0 1.0 1.0 1.0 1.0 1.0 1.0 1.0 1.0 1.0 1.0 1.0 1.0 1.0 1.0 1.0 1.0 1.0 1.0 1.0 1.0 1.0 1.0 1.0 1.0 1.0 1.0 1.0 1.0 1.0 1.0 1.0 1.0 1.0 1.0 1.0 1.0 1.0 1.0 1.0 1.0 1.0 1.0 1.0 1.0 1.0 1.0 1.0 1.0 1.0 1.0 1.0 1.0 1.0 1.0 1.0 1.0 1.0 1.0 1.0 1.0 1.0 1.0 1.0 1.0 1.0 1.0 1.0 1.0 1.0 1.0 1.0 1.0 1.0 1.0 1.0 1.0 1.0 1.0 1.0 1.0 1.0 1.0 1.0 1.0 1.0 1.0 1.0 1.0 1.0 1.0 1.0 1.0 1.0 1.0 1.0 1.0 1.0 1.0 1.0 1.0 1.0 1.0 1.0 1.0 1.0 1.0 1.0 1.0 1.0 1.0 1.0 1.0 1.0 1.0 1.0 1.0 1.0 1.0 1.0 1.0 1.0 1.0 1.0 1.0 1.0 1.0 1.0 1.0 1.0 1.0 1.0 1.0 1.0 1.0 1.0 1.0 1.0 1.0 1.0 1.0 1.0 1.0 1.0 1.0 1.0 1.0 1.0 1.0 1.0 1.0 1.0 1.0 1.0 1.0 1.0 1.0 1.0 1.0 1.0 1.0 1.0 1.0 1.0 1.0 1.0 1.0 1.0 1.0 1.0 1.0 1.0 1.0 1.0 1.0 1.0 1.0 1.0 1.0 1.0 1.0 1.0 1.0 1.0 1.0 1.0 1.0 1.0 1.0 1.0 1.0 1.0 1.0 1.0 1.0 1.0 1.0 1.0 1.0 1.0 1.0 1.0 1.0 1.0 1.0								
10.14 s. MIN					DND			
1001	10/14 vs. MIN	0-0 2/1 16:04	DND	0-1 3/1 21:28	0-0 0/-1 12:29			0-0 0/0 12:44
1021 078								
10/26 OP OF OP 1/11/15/36 OP 2/21/24/66 OP 3/21/25/36 OP								
1022 & BOS								
10/28 kp. Phil							0-0 1/-1 16:28	
11.11 @ N				0-0 2/-1 25:15	DND	0-0 1/-1 14:56	0-0 3/-2 17:00	
11/12 No. FLA 11/16 Va. MT 11/1		0-0 0/-1 16:15						
11/16 & NM				0-0 1/-1 21:49				
117.6 BUF 117.6 CP 14 117.6 CP								
11/19 20 ABR 0-10 0-11 7-14 NJ 0-150 25-40 0-0 21-11 7-150 0-10 1-14 1-150 1-150 1-150 1-150 1-150 1-150 1-150 1-150 1-150 1-150 1-150 1-150 1-150 1-150 1-150 1-150 1-150 1-150 1-150 1-150 1-150 1-150 1-150 1-150 1-150 1-150 1-150 1-150 1-150 1-150 1-150 1-150 1-150 1-150 1-150 1-150 1-150 1-150 1-150 1-150 1-150 1-150 1-150 1-150 1-150 1-150 1-150 1-150 1-150 1-150 1-150 1-150 1-150 1-150 1-150 1-150 1-150 1-150 1-150 1-150 1-150 1-150 1-150 1-150 1-150 1-150 1-150 1-150 1-150 1-150 1-150 1-150 1-150 1-150 1-150 1-150 1-150 1-150 1-150 1-150 1-150 1-150 1-150 1-150 1-150 1-150 1-150 1-150 1-150 1-150 1-150 1-150 1-150 1-150 1-150 1-150 1-150 1-150 1-150 1-150 1-150 1-150 1-150 1-150 1-150 1-150 1-150 1-150 1-150 1-150 1-150 1-150 1-150 1-150 1-150 1-150 1-150 1-150 1-150 1-150 1-150 1-150 1-150 1-150 1-150 1-150 1-150 1-150 1-150 1-150 1-150 1-150 1-150 1-150 1-150 1-150 1-150 1-150 1-150 1-150 1-150 1-150 1-150 1-150 1-150 1-150 1-150 1-150 1-150 1-150 1-150 1-150 1-150 1-150 1-150 1-150 1-150 1-150 1-150 1-150 1-150 1-150 1-150 1-150 1-150 1-150 1-150 1-150 1-150 1-150 1-150 1-150 1-150 1-150 1-150 1-150 1-150 1-150 1-150 1-150 1-150 1-150 1-150 1-150 1-150 1-150 1-150 1-150 1-150 1-150 1-150 1-150 1-150 1-150 1-150 1-150 1-150 1-150 1-150 1-150 1-150 1-150 1-150 1-150 1-150 1-150 1-150 1-150 1-150 1-150 1-150 1-150 1-150 1-150 1-150 1-150 1-150 1-150 1-150 1-150 1-150 1-150 1-150 1-150 1-150 1-150 1-150 1-150 1-150 1-150 1-150 1-150 1-150 1-150 1-150 1-150 1-150 1-150 1-150 1-150 1-150 1-150 1-150 1-150		0-0 2/-1 10:39						
11/14 (a) Chi 0-1 0/1 1654 N.J 0-1 5/2 2407 0-0 4/1 1502 0-1 0/1 248 0-1 20/1 424 0-1 0/1 1439 0-1 0/1 1439 N.J 0-1 0/1 2353 0-1 0/1 5/2 0/1 0-1 0/1 1439 0-1 0/1 1439 N.J 0-1 0/1 2353 0-1 0/1 5/2 0/1 0-1 0/1 1439 0-1 0/1 1439 0-1 0/1 1439 0-1 0/1 1439 0-1 0/1 1439 0-1 0/1 1439 0-1 0/1 1439 0-1 0/1 1439 0-1 0/1 1439 0-1 0/1 1439 0-1 0/1 1439 0-1 0/1 1439 0-1 0/1 1439 0-1 0/1 1439 0-1 0/1 1439 0-1 0/1 1439 0-1 0/1 1439 0-1 0/1 1439 0-1 0/1 1439 0-1 0/1 1439 0-1 0/1 1439 0-1 0/1 1439 0-1 0/1 1439 0-1 0/1 1439 0-1 0/1 1439 0-1 0/1 1439 0-1 0/1 1439 0-1 0/1 1439 0-1 0/1 1439 0-1 0/1 1439 0-1 0/1 1439 0-1 0/1 1439 0-1 0/1 1439 0-1 0/1 1439 0-1 0/1 1439 0-1 0/1 1439 0-1 0/1 1439 0-1 0/1 1439 0-1 0/1 1439 0-1 0/1 1439 0-1 0/1 1439 0-1 0/1 1439 0-1 0/1 1439 0-1 0/1 1439 0-1 0/1 1439 0-1 0/1 1439 0-1 0/1 1439 0-1 0/1 1439 0-1 0/1 1439 0-1 0/1 1439 0-1 0/1 1439 0-1 0/1 1439 0-1 0/1 1439 0-1 0/1 1439 0-1 0/1 1439 0-1 0/1 1439 0-1 0/1 1439 0-1 0/1 1439 0-1 0/1 1439 0-1 0/1 1439 0-1 0/1 1439 0-1 0/1 1439 0-1 0/1 1439 0-1 0/1 1439 0-1 0/1 1439 0-1 0/1 1439 0-1 0/1 1439 0-1 0/1 1439 0-1 0/1 1439 0-1 0/1 1439 0-1 0/1 1439 0-1 0/1 1439 0-1 0/1 1439 0-1 0/1 1439 0-1 0/1 1439 0-1 0/1 1439 0-1 0/1 1439 0-1 0/1 1439 0-1 0/1 1439 0-1 0/1 1439 0-1 0/1 1439 0-1 0/1 1439 0-1 0/1 1439 0-1 0/1 1439 0-1 0/1 1439 0-1 0/1 1439 0-1 0/1 1439 0-1 0/1 1439 0-1 0/1 1439 0-1 0/1 1439 0-1 0/1 1439 0-1 0/1 1439 0-1 0/1 1439 0-1 0/1 1439 0-1 0/1 1439 0-1 0/1 1439 0-1 0/1 1439 0-1 0/1 1439 0-1 0/1 1439 0-1 0/1 1439 0-1 0/1 1439 0-1 0/1 1439 0-1 0/1 1439 0-1 0/1 1439 0-1 0/1 1439 0-1 0/1 1439 0-1 0/1 1439 0-1 0/1 1439 0-1 0/1 1439 0-1 0/1 1439 0-1 0/1 1439 0-1 0/1 1439 0-1 0/1 1439 0-1 0/1 1439 0-1 0/1 1439 0-1 0/1 1439 0-1 0/1 1439 0-1 0/1 1439 0-1 0/1 1439 0-1 0/1 1439 0-1 0/1 1439 0		0-0 0/-1 17:46						0-1 1/0 13:17
11/22 w. S.PT	11/14 vs. CAR	0-0 1/0 17:08		0-1 5/0 25:40	0-0 0/1 15:42	0-0 1/0 14:48	0-1 2/0 14:24	1-0 1/1 14:50
11/126 et NPSH 11/26 et NPSH 1								
11/126 B WSH								
11/28 e WISH								
11/28 w. NSH 1/20 w. STR 1/20								
1/30 vs. STL			INJ					
12/26 @ OTT	11/30 vs. STL			0-1 5/0 23:42				
12/16 M							0-1 2/-1 16:21	
12/12 (s. 8, DR)								
12/12 (w. BOS								
12/16 to OTT						INJ	0-0 2/-1 14:04	
12/18 (S. PIT N.J. N.J. O-0 1/-1 2/55 O-0 4/-1 27-10 DND 1-0 1/-3 15:57 O-0 2/0 16:37 1-12/22 (S. TOR N.J. N.J. N.J. O-0 1/-1 19:10 O-0 1/-3 17:39 DND O-0 1/-1 15:40 O-0 2/1 15:26 O-0 2/1 15:26 O-0 1/-2 18:31 DND O-0 1/-1 15:40 O-0 1/-2 18:31 DND O-0 1/-1 15:40 O-0 1/-2 18:31 DND O-0 1/-1 15:40 O-0 1/-2 18:31 DND O-0 1/-2 18:31 O-0 1/-2								
12/22 vs. TB 12/23 vs. TB 12/23 vs. TB 12/23 vs. CB 12/24 vs. CB 12/26 vs. MB 12/26				0-1 0/0 18:32				
12/22 \(\) \(\) \(\) \(\) \(\) \(\) \(\) \(\) \(\) \(\) \(\) \(\) \(\) \(\) \(\) \(\) \(\) \(\) \(\) \(\) \(\) \(\) \(\) \(\) \(\) \(\) \(\) \(\) \(\) \(\) \(\) \(\) \(\) \(\) \(\) \(\) \(\) \(\) \(\) \(\) \(\) \(\) \(\) \(\) \(\) \(\) \(\) \(\) \(\) \(\) \(\) \(\) \(\) \(\) \(\) \(\) \(\) \(\) \(\) \(\) \(\) \(\) \(\) \(\) \(\) \(\) \(\) \(\) \(\) \(\) \(\) \(\) \(\) \(\) \(\) \(\) \(\) \(\) \(\) \(\) \(\) \(\) \(\) \(\) \(\) \(\) \(\) \(\) \(\) \(\) \(\) \(\) \(\) \(\) \(\) \(\) \(\) \(\) \(\) \(\) \(\) \(\) \(\) \(\) \(\) \(\) \(\) \(\) \(\) \(\) \(\) \(\) \(\) \(\) \(\) \(\) \(\) \(\) \(\) \(\) \(\) \(\) \(\) \(\) \(\) \(\) \(\) \(\) \(\) \(\) \(\) \(\) \(\) \(\) \(\) \(\) \(\) \(\) \(\) \(\) \(\) \(\) \(\) \(\) \(\) \(\) \(\) \(\) \(\) \(\) \(\) \(\) \(\) \(\) \(\) \(\) \(\) \(\) \(\) \(\) \(\) \(\) \(\) \(\) \(\) \(\) \(\) \(\) \(\) \(\) \(\) \(\) \(\) \(\) \(\) \(\) \(\) \(\) \(\) \(\) \(\) \(\) \(\) \(\) \(\) \(\) \(\) \(\) \(\) \(\) \(\) \(\) \(\) \(\) \(\) \(\) \(\) \(\) \(\) \(\) \(\) \(\) \(\) \(\) \(\) \(\) \(\) \(\) \(\) \(\) \(\) \(\) \(\) \(\) \(\) \(\) \(\) \(\) \(\) \(\) \(\) \(\) \(\) \(\) \(\) \(\) \(\) \(\) \(\) \(\) \(\) \(\) \(\) \(\) \(\) \(\) \(\) \(\) \(\) \(\) \(\) \(\) \(\) \(\) \(\) \(\) \(\) \(\) \(\) \(\) \(\) \(\) \(\) \(\) \(\) \(\) \(\) \(\) \(\) \(\) \(\) \(\) \(\) \(\) \(\) \(\) \(\) \(\) \(\) \(\) \(\) \(\) \(\) \(\) \(\) \(\) \(\) \(\) \(\) \(\) \(\) \(\) \(\) \(\) \(\) \(\) \(\) \(\) \(\) \(\) \(\) \(\) \(\) \(\) \(\) \(\) \(\) \(\) \(\) \(\) \(\) \(\) \(\) \(\) \(\) \(\) \(\) \(\) \(\) \(\) \(\) \(\) \(\) \(\) \(\) \(\) \(\) \(\) \(\) \(\) \(\) \(\) \(\) \(\) \(\) \(\) \(\) \(\) \(\) \(\) \(\) \(\) \(\) \(\) \(\) \(\) \(\) \(\) \(\) \(\)								
12/28 ws CAR 12/28 ws CAR 12/28 ws BOS 10/21 ws BOS 10/21 ws CAR 11/28 ws BOS 10/21 ws CAR 11/28 ws BOS 10/21 ws CAR 11/28 ws BOS 10/21 ws CAR 10/21								
12/28 vs. CAR 1/28 vs. CAR 1/29		INJ	INJ	0-0 3/-1 22:56		DND		
12/31 @ CAR	12/26 vs. CAR							
123								
1/2 vs. VMN								
1/4 vs. TB								
1/6 @ PIT NJ MIN O-0 1/1 (21:03 O-0 0/0 15:30 O-0 1/1 16:34 NJ O-0 4/0 15:06	1/4 vs. TB							
1/10 @ FLA N.J N.J O-0 3/0 17:12 O-0 1/0 23:53 DND O-1 1/1 9:50 O-0 4/1 17:51 O-1 2/1 17:16 O-1 1/1 17:51 O-1 2/1 17:16 O-0 1/1 17:51 O-1 2/1 17:16 O-0 1/1 17:16	1/6 @ PIT							
1/14 vs. OTT NJ								
1/16 (NS, TOR)							INJ 0-0 4/-1 17·51	
1.17 @ NSH NJ							1-0 2/-1 17:16	
1/27 @ DAL NJ	1/17 @ NSH			0-0 0/1 17:14	DND		1-0 4/1 12:49	
1729 VS. NYI								
1/29 \(\) NN NN NN NN NN NN NN N								
1/31 @ CAR				0-0 0/-1 21:46		0-0 2/0 12.20		
2/3 @ NYR DND D-0 0/0 15:36 0-0 2/1 25:42 0-0 0/1 12:08 DND D-0 1/1:24 0-0 0/0 9:33 2/10 @ TB 0-0 1/1 15:16 0-0 1/0 15:16 0-0 1/0 16:30 0-0 2/0 23:42 DND 0-0 2/0 15:30 0-0 2/0 15:30 0-0 2/0 15:30 0-0 2/0 15:30 0-0 2/0 15:30 0-0 2/0 15:30 0-0 2/0 15:30 0-0 2/0 15:30 0-0 2/0 15:30 0-0 2/0 15:30 0-0 2/0 15:30 0-0 2/0 15:30 0-0 2/0 15:30 0-0 2/0 15:30 0-0 2/0 15:30 0-0 2/0 15:30 0-0 2/0 15:30 0-0 2/0 15:30 0-0 2/0 15:30 0-0 2/0 15:30 0-0 2/0 15:30 0-0 2/0 15:30 0-0 2/0 15:30 0-0 2/0 15:30 0-0 2/0 15:30 0-0 2/0 15:30 0-0 2/0 15:30 0-0 2/0 15:30 0-0 2/0 15:30 0-0 2/0 15:30 0-0 2/0 15:30 0-0 2/0 15:30 0-0 2/0 15:30 0-0 2/0 15:30 0-0 2/0 15:30 0-0 2/0 15:30 0-0 2/0 15:30 0-0 2/0 15:30 0-0 2/0 15:30 0-0 2/0 15:30 0-0 2/0 15:30 0-0 2/0 15:30 0-0 2/0 15:30 0-0 2/0 15:30 0-0 2/0 15:30 0-0 2/0 15:30 0-0 2/0 15:30 0-0 2/0 15:30 0-0 2/0 15:30 0-0 2/0 15:30 0-0 2/0 15:30 0-0 2/0 15:30 0-0 2/0 15:30 0-0 2/0 15:30 0-0 2/0 15:30 0-0 2/0 15:30 0-0 2/0 15:30 0-0 2/0 15:30 0-0 2/0 15:30 0-0 2/0 15:30 0-0 2/0 15:30 0-0 2/0 15:30 0-0 2/0 15:30 0-0 2/0 15:30 0-0 2/0 15:30 0-0 2/0 15:30 0-0 2/0 15:30 0-0 2/0 15:30 0-0 2/0 15:30 0-0 2/0 15:30 0-0 2/0 15:30 0-0 2/0 15:30 0-0 2/0 15:30 0-0 2/0 15:30 0-0 2/0 15:30 0-0 2/0 15:30 0-0 2/0 15:30 0-0 2/0 15:30 0-0 2/0 15:30 0-0 2/0 15:30 0-0 2/0 15:30 0-0 2/0 17:30 0-0 2/0 17:30 0-0 2/0 17:30 0-0 2/0 17:30 0-0 2/0 17:30 0-0 2/0 17:30 0-0 2/0 17:30 0-0 2/0 17:30 0-0 2/0 17:30 0-0 2/0 17:30 0-0 2/					0-0 2/0 12:59		0-0 0/-1 16:57	
2/8 vs. PHI		5145						
2/10 @TB				0-0 2/-1 20:50				
2/11 ws. CHI								
2716 @ IA								
2/19 @ PHX						0-1 4/0 15:49	1-1 2/0 17:43	
224 vs. COL								
2/24 ws. COL 2/26 @ WSH 0-0 0/-1 15:32 0-0 0/10 5:04 0-0 1/0 12:42 0-0 3/1 2:13 0-0 0/1 12:43 0-0 0/1 16:43 0-0 0/1 16:43 0-0 0/1 16:43 0-0 0/1 12:23 0-0 0/1 22:13 0-0 0/1 23:13 0-0 0/1 22:13 0-0 0/1 23:13 0-0 0/1								
226 w SCAR								
2/28 US, CAR								
3/8 vs. CGY 0-1 1/1 14:38 0-0 1/2 21:57 0-1 0/00 12:43 0-0 0/01 12:23 Traded to ANA 1-0 4/0 20:10 0-0 0/0 8:08 3/10 @ COL 0-0 0/0 17:36 1-0 4/2 19:08 0-0 3/0 19:49 0-0 3/0 16:16 0-0 1/1 17:15 0-0 2/0 14:05 3/10 @ COL 0-0 0/0 17:36 1-0 4/2 19:08 0-0 3/0 19:49 0-0 3/0 16:16 0-1 2/1 17:15 0-0 2/0 14:05 3/14 @ BUF 0-0 0/0 13:49 0-1 6/1 28:32 0-1 3/2 24:34 DND 0-0 0/0 12:042 0-1 4/0 25:12 0-1 3/2 24:34 DND 0-0 0/0 17:04 1-1 17:05 0-1 1/0 16:17 3/20 vs. DET 0-0 1/1 17:15 0-0 2/0 15:16 NJ 0-0 1/1 19:06 0-1 0/0 17:05 0-1 0/0 17:05 0-1 0/0 17:05 0-1 0/0 17:05 0-1 0/0 17:05 0-1 0/0 17:05 0-1 0/0 17:05 0-1 0/0 17:05 0-1 0/0 17:05 0-1 0/0 17:05 0-1 0/0 17:05 0-1 0/0 17:05 0-1 0/0 17:05 0-1 0/0 17:05 0-1 0/0 17:05 0-1 0/0 17:05 0-1 0/0 17:05 0-1 0/0 17:05 0-1 0/0 17:05 0-1 0/0 17:05 0-1 0/0 17:05 0-1 0/0 17:05 0-1 0/0 17:05 0-1 0/0 17:05 0-1 0/0 17:05 0-1 0/0 17:05 0-1 0/0 17:05 0-1 0/0 17:05 0-1 0/0 17:05 0-1 0/0 17:05 0-1 0/0 17:05 0-1 0/0 17:05 0-1 0/0 17:05 0-1 0/0 17:05 0-1 0/0 17:05 0-1 0/0 17:05 0-1 0/0 17:05 0-1 0/0 17:05 0-1 0/0 17:05 0-1 0/0 17:05 0-1 0/0 17:05 0-1 0/0 17:05 0-1 0/0 17:05 0-1 0/0 17:05 0-1 0/0 17:05 0-1 0/0 17:05 0-1 0/0 17:05 0-1 0/0 17:05 0-1 0/0 17:05 0-1 0/0 17:05 0-1 0/0 17:05 0-1 0/0 17:05 0-1 0/0 17:05 0-1 0/0 17:05 0-1 0/0 17:05 0-1 0/0 17:05 0-1 0/0 17:05 0-1 0/0 17:05 0-1 0/0 17:05 0-1 0/0 17:05 0-1 0/0 17:05 0-1 0/0 17:05 0-1 0/0 17:05 0-1 0/0 17:05 0-1 0/0 17:05 0-1 0/0 17:05 0-1 0/0 17:05 0-1 0/0 17:05 0-1 0/0 17:05 0-1 0/0 17:05 0-1 0/0 17:05 0-1 0/0 17:05 0-1 0/0 17:05 0-1 0/0 17:05 0-1 0/0 17:05 0-1 0/0 17:05 0-1 0/0 17:05 0-1 0/0 17:05 0-1 0/0 17:05 0-1 0/0 17:05 0-1 0/0 17:05 0-1 0/0 17:05 0-1 0/0 17:05 0-1 0/0 17:05 0-1 0/0 17:05 0-1 0/0 17:05 0-1 0/0 17:05 0-1 0/0 17:05 0-1 0/0 17:05 0-1 0/0 17:05 0-1 0/0 17:05 0-1 0/0 17:05 0-1 0/0 17:05 0-1 0/0 17:05 0-1 0/0 17:05 0-1 0/0 17:05 0-1 0/0 17:05 0-1 0/0 17:05 0-1 0/0 17:05 0-1 0/0 17:05 0-1 0/0 17:05 0-1 0/0 17:05 0-1 0/0 17:05 0-1 0/0 17:05 0-1 0/0 17:05 0-1 0/0 17:05 0-1 0/0 17:05 0-1 0/0 17:05 0-1 0/0 17:05 0-1 0/0 17:05 0-1 0		0-0 1/1 14:33	0-0 2/1 16:07	0-1 0/2 17:22	DND	0-0 1/0 12:22		0-0 0/-1 12:49
3/8 vs. CGY 0-1 1/1 14:38 0-0 1/2 21:57 0-1 0/0 21:45 0-0 0/1 14:03 - 2-0 2/1 16:52 0-0 0/0 14:05 3/12 @ EDM 0-0 0/2 16:26 1-0 4/-1 22:16 0-1 4/-1 22:16 0-1 4/-1 22:17 0-1 2/3 20:36 - 1-0 1/1 17:15 0-0 2/0 14:05 3/16 vs. WSH 0-0 0/1 20:42 0-1 4/0 25:12 0-1 2/3 20:36 - 1-0 1/1 17:46 0-1 1/0 16:17 3/14 @ BUF 3/16 vs. WSH 0-0 0/1 20:42 0-1 4/0 25:12 0-0 0-1 1/0 17:18 0-0 1/0 17:16 0-1 1/0 18:22 0-0 0/1 19:06 0-0 0/1 19:06 0-1 0/1 17:20 0-1 1/0 11:09 3/2 0:05 0-1 0/1 17:26 0-1 1/0 18:22 0-1 2/3 0:05 0-0 0/1 19:06 0-1 0/1 17:26 0-1 1/0 15:10 0-1 0/1 18:22 0-1 0/1 0/1 18:24 0-1 0/1 16:27 0-1 0/1 16:27 0-1 0/1 16:27 0-1 0/1 16:27 0-1 0/1 17:37 0-0 0/2 25:13 0-0 0/1 19:15 0-0 0/1 14:35 0-1 0/1 17:37 0-0 0/2 25:14 0-0 0/1 13:15 0-0 0/1 13:15 0-0 0/1 13:15 0-0 0/1 13:15 0-0 0/1 13:15 0-0 0/1 13:15 0-0 0/1 13:15 0-0 0/1 13:15 0-0 0/1 13:15 0-0 0/1 13:15 0-0 0/1 13:15 0-0 0/1 13:15 0-0 0/1 13:15 0-0 0/1 13:15 0-0 0/1 13:15 0-0 0/1 13:15 0-0 0/1 13:15 0-0 0/1 13:15 0-0 0/1 13:15 0-0 0/1 13:15 0-0 0/1 13:15 0-0 0/1 13:15 0-0 0/1 13:15 0-0 0/1 13:15 0-0 0/1 13:15 0-0 0/1 13:15 0-0 0/1 13:15 0-0 0/1 13:15 0-0 0/1 13:15 0-0 0/1 13:15 0-0 0/1 13:15 0-0 0/1 13:15 0-0 0/1 13:15 0-0 0/1 13:15 0-0 0/1 13:15 0-0 0/1 13:15 0-0 0/1 13:15 0-0 0/1 13:15 0-0 0/1 13:15 0-0 0/1 13:15 0-0 0/1 13:15 0-0 0/1 13:15 0-0 0/1 13:15 0-0 0/1 13:15 0-0 0/1 13:15 0-0 0/1 13:15 0-0 0/1 13:15 0-0 0/1 13:15 0-0 0/1 13:15 0-0 0/1 13:15 0-0 0/1 13:15 0-0 0/1 13:15 0-0 0/1 13:15 0-0 0/1 13:15 0-0 0/1 13:15 0-0 0/1 13:15 0-0 0/1 13:15 0-0 0/1 13:15 0-0 0/1 13:15 0-0 0/1 13:15 0-0 0/1 13:15 0-0 0/1 13:15 0-0 0/1 13:15 0-0 0/1 13:15 0-0 0/1 13:15 0-0 0/1 13:15 0-0 0/1 13:15 0-0 0/1 13:15 0-0 0/1 13:15 0-0 0/1 13:15 0-0 0/1 13:15 0-0 0/1 13:15 0-0 0/1 13:15 0-0 0/1 13:15 0-0 0/1 13:15 0-0 0/1 13:15 0-0 0/1 13:15 0-0 0/1 13:15 0-0 0/1 13:15 0-0 0/1 13:15 0-0 0/1 13:15 0-0 0/1 13:15 0-0 0/1 13:15 0-0 0/1 13:15 0-0 0/1 13:15 0-0 0/1 13:15 0-0 0/1 13:15 0-0 0/1 13:15 0-0 0/1 13:15 0-0 0/1 13:15 0-0 0/1 13:15 0-0 0/1 13:15 0-0 0/1 13:15 0-0 0/1 13:15 0-0 0/1 13:15 0	3/3 vs. FLA							DND
3/10 @ DOL						Iraded to ANA		
3/14 @ BUF 0-0 0/2 16:26								
3/16 vs. WSH				0-1 4/-1 24:27		-	1-0 1/1 17:46	
3/16 \text{ NS WSH} 0-0 0/1 20-2 0-1 4/0 25-12 0-0 10 11 8 5 NT \q	3/14 @ BUF	0-0 0/0 13:49	0-1 6/1 28:32	0-1 3/-2 24:34	DND	-	0-0 2/-1 20:35	0-0 1/0 13:20
\$\frac{320}{20}\$ \text{ NS.DET}\$ \$\begin{array}{cccccccccccccccccccccccccccccccccccc	3/16 vs. WSH	0-0 0/1 20:42				-		1-0 4/1 15:59
3/21 @ TB								
3/24 @MTL 0-1 0/1 16:20 1-0 3/0 18:34 0-0 1/1 19:07 0-0 1/1 14:33 - 0-0 2/-1 17:08 0-1 2/1 14:11 3/26 vs. NYR 0-0 2/-1 17:37 0-0 0/0 28:01 0-0 0/1 20:33 0-0 0/0 14:51 - 0-0 3/0 16:35 0-0 1/0 14:20 3/28 vs. OTT 0-0 0/1 15:51 0-0 3/1 17:13 0-0 2/0 20:38 1-0 2/2 11:35 - 0-0 0/0 19:27 0-0 1/0 23:19 1-0 3/2 22:20 0-1 3/1 24:31 0-0 1/1 18:42 - 0-1 3/1 18:58 0-0 0/0 14:27 3/3 @FLA 0-0 2/1 16:57 0-0 1/1 22:02 0-0 1/0 20:34 0-1 2/1 14:57 - 0-0 0/0 17:53 0-0 2/0 14:58 4/5 @ WSH 0-0 2/0 13:45 0-0 2/1 19:48 0-0 0/2 22:13 0-0 0/-1 11:42 - 0-1 1/-1 19:09 0-1 2/-1 14:04 4/7 vs. WSH 0-0 1/0 13:48 0-1 2/-2 21:51 0-1 3/1 22:52 0-0 3/-2 20:58 0 DND - 0-0 0/-1 19:11 0-0 0/1 19:11 0-0 0/-1 11:11 0-0 0/-1 19:11 0-0 0/-1 11:11 0-0 0/-1 19:11 0-0 0/-1 11:11 0-0 0/-1 19:11 0-0 0/-1 11:11 0-0 0/-1 19:11 0-0 0/-1 11:11 0-0 0/-1 19:11 0-0 0/-1 11:11 0-0 0/-1 11:11 0-0 0/-1 11:11 0-0 0/-1 11:11 0-0 0/-1 11:11 0-0 0/-1 11:11 0-0 0/-1 11:11 0-0 0/-1 11:11 0-0 0/-1 11:11 0-0 0/-1 11:11 0-0 0/-1 11:11 0-0 0/-1 11:11 0-0 0/-1 11:11 0-0 0/-1 11:11 0-0 0/-1 11:11 0-0 0/-1 11:11 0-0 0/-1 11:11 0-0 0/-1 11:11 0-0 0/-1 11:11 0-0 0/-1 11:11 0-0 0/-1 11:11 0-0 0/-1 11:11 0-0 0/-1 11:11 0-0 0/-1 11:11 0-0 0/-1 11:11 0-0 0/-1 11:11 0-0 0/-1 11:11 0-0 0/-1 11:11 0-0 0/-1 11:11 0-0 0/-1 11:11 0-0 0/-1 11:11 0-0 0/-1 11:11 0-0 0/-1 11:11 0-0 0/-1 11:11 0-0 0/-1 11:11 0-0 0/-1 11:11 0-0 0/-1 11:11 0-0 0/-1 11:11 0-0 0/-1 11:11 0-0 0/-1 11:11 0-0 0/-1 11:11 0-0 0/-1 11:11 0-0 0/-1 11:11 0-0 0/-1 11:11 0-0 0/-1 11:11 0-0 0/-1 11:11 0-0 0/-1 11:11 0-0 0/-1 11:11 0-0 0/-1 11:11 0-0 0/-1 11:11 0-0 0/-1 11:11 0-0 0/-1 11:11 0-0 0/-1 11:11 0-0 0/-1 11:11 0-0 0/-1 11:11 0-0 0/-1 11:11 0-0 0/-1 11:11 0-0 0/-1 11:11 0-0 0/-1 11:11 0-0 0/-1 11:11 0-0 0/-1 11:11 0-0 0/-1 11:11 0-0 0/-1 11:11 0-0 0/-1 11:11 0-0 0/-1 11:11 0-0 0/-1 11:11 0-0 0/-1 11:11 0-0 0/-1 11:11 0-0 0/-1 11:11 0-0 0/-1 11:11 0-0 0/-1 11:11 0-0 0/-1 11:11 0-0 0/-1 11:11 0-0 0/-1 11:11 0-0 0/-1 11:11 0-0 0/-1 11:11 0-0 0/-1 11:11 0-0 0/-1 11:11 0-0 0/-1 11:11 0-0 0/-1 11:11 0-0 0/-1 11:11 0-0 0/-1 11:								
3/26 vs. NYR			1-0 3/0 18:34	0-0 1/-1 19:07	0-0 1/1 14:33	-	0-0 2/-1 17:08	
3/28 vs. 0TT 0-0 0/1 15:51 0-0 3/1 17:13 0-0 2/0 20:38 1-0 2/2 11:35 - 0-0 0/0 19:27 0-2 1/2 16:34 4/1 vs. BUF 0-0 1/0 23:19 1-0 3/2 22:20 0-1 3/1 24:31 0-0 1/1 18:42 - 0-1 3/1 18:58 0-0 0/0 17:53 0-0 0/0 17:53 0-0 2/0 14:58 4/5 @ WSH 0-0 2/1 13:45 0-0 2/1 18:48 0-0 0/2 22:13 0-0 0/1 11:42 - 0-1 1/1 19:09 0-1 2/1 14:58 4/7 vs. WSH 0-0 1/0 13:48 0-1 2/2 22:51 0-1 3/1 22:52 DND - 0-0 3/1 15:34 0-0 0/0 13:42 4/9 vs. FLA 0-0 0/0 14:53 2-0 3/1 21:22 0-0 3/2 20:58 DND - 0-0 0/-1 19:11 0-0 4/1 14:13	3/26 vs. NYR	0-0 2/-1 17:37	0-0 0/0 28:01	0-0 0/1 20:33	0-0 0/0 14:51	-	0-0 3/0 16:35	0-0 1/0 14:20
4/3 @ FIA 0-0 2/1 16:57 0-0 1/1 22:02 0-0 1/0 20:34 0-1 2/1 14:57 - 0-0 0/0 17:53 0-0 2/0 14:58 4/5 @ WSH 0-0 2/0 13:45 0-0 2/1 19:48 0-0 0/2 22:13 0-0 0/-1 11:42 - 0-1 1/-1 19:09 0-1 2/-1 14:06 4/7 vs. WSH 0-0 1/0 13:48 0-1 2/-2 21:51 0-1 3/1 22:52 DND - 0-0 3/-1 15:34 0-0 0/0 13:42 4/9 vs. FLA 0-0 0/0 14:53 2-0 3/1 21:22 0-0 3/-2 20:58 DND - 0-0 0/-1 19:11 0-0 4/1 14:13	3/28 vs. OTT		0-0 3/1 17:13			-		
4/5 @ WSH 0-0 2/0 13:45 0-0 2/1 19:48 0-0 0/2 22:13 0-0 0/1 11:42 - 0-1 1/-1 19:09 0-1 2/-1 14:06 4/7 vs. WSH 0-0 1/0 13:48 0-1 2/-2 21:51 0-1 3/1 22:52 DND - 0-0 3/-1 15:34 0-0 0/0 13:42 4/9 vs. FLA 0-0 0/0 14:53 2-0 3/1 21:22 0-0 3/-2 20:88 DND - 0-0 0/-1 19:11 0-0 4/1 14:13								
4/7 vs. WSH 0-0 1/0 13:48 0-1 2/-2 21:51 0-1 3/1 22:52 DND - 0-0 3/-1 15:34 0-0 0/0 13:42 4/9 vs. FLA 0-0 0/0 14:53 2-0 3/1 21:22 0-0 3/-2 20:58 DND - 0-0 0/-1 19:11 0-0 4/1 14:13								
4/9 vs. FLA 0-0 0/0 14:53 2-0 3/1 21:22 0-0 3/2 20:58 DND - 0-0 0/-1 19:11 0-0 4/1 14:13		0-0 1/0 13:48	0-1 2/-2 21:51	0-1 3/1 22:52	DND	-	0-0 3/-1 15:34	
4/11 vs. TB 0-1 1/1 18:42 0-1 4/1 23:57 1-1 1/2 19:48 0-0 0/0 14:50 - 0-0 3/1 16:13 1-0 3/2 19:20	4/9 vs. FLA	0-0 0/0 14:53	2-0 3/1 21:22	0-0 3/-2 20:58	DND	-		0-0 4/1 14:13
	4/11 vs. TB	U-1 1/1 18:42	U-1 4/1 23:57	1-1 1/2 19:48	U-0 0/0 14:50	-	U-U 3/1 16:13	1-0 3/2 19:20

Goals-Assists Shots-Plus/Minus Time-On-Ice, DND-Did Not Dress, INJ-Injured, MIN-Minor Leagues

1-19 11 11 12 12 13 14 15 15 15 15 15 15 15	D-t- /0	#12	#13 KOZLOV	#14	#17	#18 SCHNEIDER	#19 REASONER	#20
10014 w. MI 1016 w. MI 1017 w. MI 1018 w. MI	Date/Opp.	WHITE	KOZLOV	WILLIAMS	KOVALCHUK			ARMSTRONG
1016 to M. M. 1016 to M. 1016								
10018 to BUT 0 - 02 101718 0-0 101550 0-0 201817 0-0 101829 0-0 201817 0-0 101829 0-0 201818 0-0 201829 0-0 201818 0-0 201829 0-0 201829 0-0 201829 0-0 201829 0-0 201829 0-0 201829 0-0 201829 0-0 201829 0-0 201829 0-0 201829 0-0 201829 0-0 201829 0-0 201829 0-0 201829 0-0 201829 0-0 201829 0-0 201829 0-0 201829 0-0 201829 0-0 201829 0-0 201829 0-0 201829 0-0 201829 0-0 201829 0-0 201829 0-0 201829 0-0 201829 0-0 201829 0-0 201829 0-0 201829 0-0 201829 0-0 201829 0-0 201829 0-0 201829 0-0 201829 0-0 201829 0-0 201829 0-0 201829 0-0 201829 0-0 201829 0-0 201829 0-0 201829 0-0 201829 0-0 201829 0-0 201829 0-0 201829 0-0 201829 0-0 201829 0-0 201829 0-0 201829 0-0 201829 0-0 201829 0-0 201829 0-0 201829 0-0 201829 0-0 201829 0-0 201829 0-0 201829 0-0 201829 0-0 201829 0-0 201829 0-0 201829 0-0 201829 0-0 201829 0-0 201829 0-0 201829 0-0 201829 0-0 201829 0-0 201829 0-0 201829 0-0 201829 0-0 201829 0-0 201829 0-0 201829 0-0 201829 0-0 201829 0-0 201829 0-0 201829 0-0 201829 0-0 201829 0-0 201829 0-0 201829 0-0 201829 0-0 201829 0-0 201829 0-0 201829 0-0 201829 0-0 201829 0-0 201829 0-0 201829 0-0 201829 0-0 201829 0-0 201829 0-0 201829 0-0 201829 0-0 201829 0-0 201829 0-0 201829 0-0 201829 0-0 201829 0-0 201829 0-0 201829 0-0 201829 0-0 201829 0-0 201829 0-0 201829 0-0 201829 0-0 201829 0-0 201829 0-0 201829 0-0 201829 0-0 201829 0-0 201829 0-0 201829 0-0 201829 0-0 201829 0-0 201829 0-0 201829 0-0 201829 0-0 201829 0-0 201829 0-0 201829 0-0 201829 0-0 201829 0-0 201829 0-0 201829 0-0 201829 0-0 201829 0-0 201829 0-0 201829 0-0 201829 0-0 201829 0-0 201829 0-0 201829 0-0 201829 0-0 201829 0-0 201829 0-0 201829 0-0 201829 0-0 201829 0-0 201829 0-0 201829 0-0 201829 0-0 201829 0-0 201829 0-0 201829 0-0 201829 0-						0-1 3/-2 26:10		
1001 to BT 1-22133 0-0 01546 0-0 401135 0-0 201623 0-0 1/2334 0-0 1/2335 0-0 1/2335 0-0 1/2335 0-0 1/2335 0-0 1/2335 0-0 1/2335 0-0 1/2335 0-0 1/2335 0-0 1/2335 0-0 1/2335 0-0 1/2335 0-0 1/2335 0-0 1/2335 0-0 1/2335 0-0 1/2335 0-0 1/2335 0-0 1/2335 0-0 1/2335 0-0 1/2335 0-0 1/2335 0-0 1/2335 0-0 1/2335 0-0 1/2335 0-0 1/2335 0-0 1/2335 0-0 1/2335 0-0 1/2335 0-0 1/2335 0-0 1/2335 0-0 1/2335 0-0 1/2335 0-0 1/2335 0-0 1/2335 0-0 1/2335 0-0 1/2335 0-0 1/2335 0-0 1/2335 0-0 1/2335 0-0 1/2335 0-0 1/2335 0-0 1/2335 0-0 1/2335 0-0 1/2335 0-0 1/2335 0-0 1/2335 0-0 1/2335 0-0 1/2335 0-0 1/2335 0-0 1/2335 0-0 1/2335 0-0 1/2335 0-0 1/2335 0-0 1/2335 0-0 1/2335 0-0 1/2335 0-0 1/2335 0-0 1/2335 0-0 1/2335 0-0 1/2335 0-0 1/2335 0-0 1/2335 0-0 1/2335 0-0 1/2335 0-0 1/2335 0-0 1/2335 0-0 1/2335 0-0 1/2335 0-0 1/2335 0-0 1/2335 0-0 1/2335 0-0 1/2335 0-0 1/2335 0-0 1/2335 0-0 1/2335 0-0 1/2335 0-0 1/2335 0-0 1/2335 0-0 1/2335 0-0 1/2335 0-0 1/2335 0-0 1/2335 0-0 1/2335 0-0 1/2335 0-0 1/2335 0-0 1/2335 0-0 1/2335 0-0 1/2335 0-0 1/2335 0-0 1/2335 0-0 1/2335 0-0 1/2335 0-0 1/2335 0-0 1/2335 0-0 1/2335 0-0 1/2335 0-0 1/2335 0-0 1/2335 0-0 1/2335 0-0 1/2335 0-0 1/2335 0-0 1/2335 0-0 1/2335 0-0 1/2335 0-0 1/2335 0-0 1/2335 0-0 1/2335 0-0 1/2335 0-0 1/2335 0-0 1/2335 0-0 1/2335 0-0 1/2335 0-0 1/2335 0-0 1/2335 0-0 1/2335 0-0 1/2335 0-0 1/2335 0-0 1/2335 0-0 1/2335 0-0 1/2335 0-0 1/2335 0-0 1/2335 0-0 1/2335 0-0 1/2335 0-0 1/2335 0-0 1/2335 0-0 1/2335 0-0 1/2335 0-0 1/2335 0-0 1/2335 0-0 1/2335 0-0 1/2335 0-0 1/2335 0-0 1/2335 0-0 1/2335 0-0 1/2335 0-0 1/2335 0-0 1/2335 0-0 1/2335 0-0 1/2335 0-0 1/2335 0-0 1/2335 0-0 1/2335 0-0 1/2335 0-0 1/2335 0-0 1/2335 0-0 1/2335 0-0 1/2335 0-0 1/2335 0-0 1/2335 0-0 1/2335 0-0 1/2335 0-0 1/2335 0-0 1/2335 0-0 1/2335 0-0 1/2335 0-0 1/2335 0-0 1/2335 0-0 1/2335 0-0 1/2335 0-0 1/2335 0-0 1/2335 0-0 1/2335 0-0 1/2335 0-0 1/2335 0-0 1/2335 0-0 1/2335 0-0 1/2335 0-0 1/2335 0-0 1/2335 0-0 1/2335 0-0 1/2335 0-0 1/2335 0-0 1/2335 0-0 1/2335 0-0 1/2335 0-0 1/2335 0-0 1/2335 0-0 1/2335 0-0 1/2335 0-0 1/2335 0-0								
1026 9 BOT			0-0 0/0 15:46		1-0 5/2 22:18			
1028 s. PM								
10/28 m. Phi					0-0 1/-2 23:47			
10.00 m/s								
1112 N. B.M. 1-1021550 1-04-11536 0-2171331 0-03-121507 0-09-218507 0-09-21850 0-09-21850 1-04-11536 1-04-11536 1-04-11536 1-04-11536 1-04-11536 1-04-11536 1-04-11536 1-04-11536 1-04-11536 1-04-11536 1-04-11536 1-04-11536 1-04-11536 1-04-11536 1-04-11536 1-04-11536 1-04-11536 1-04-11536 1-04-11536 1-04-11536 1-04-11536 1-04-11536 1-04-11536 1-04-11536 1-04-11536 1-04-11536 1-04-11536 1-04-11536 1-04-11536 1-04-11536 1-04-11536 1-04-11536 1-04-11536 1-04-11536 1-04-11536 1-04-11536 1-04-11536 1-04-11536 1-04-11536 1-04-11536 1-04-11536 1-04-11536 1-04-11536 1-04-11536 1-04-11536 1-04-11536 1-04-11536 1-04-11536 1-04-11536 1-04-11536 1-04-11536 1-04-11536 1-04-11536 1-04-11536 1-04-11536 1-04-11536 1-04-11536 1-04-11536 1-04-11536 1-04-11536 1-04-11536 1-04-11536 1-04-11536 1-04-11536 1-04-11536 1-04-11536 1-04-11536 1-04-11536 1-04-11536 1-04-11536 1-04-11536 1-04-11536 1-04-11536 1-04-11536 1-04-11536 1-04-11536 1-04-11536 1-04-11536 1-04-11536 1-04-11536 1-04-11536 1-04-11536 1-04-11536 1-04-11536 1-04-11536 1-04-11536 1-04-11536 1-04-11536 1-04-11536 1-04-11536 1-04-11536 1-04-11536 1-04-11536 1-04-11536 1-04-11536 1-04-11536 1-04-11536 1-04-11536 1-04-11536 1-04-11536 1-04-11536 1-04-11536 1-04-11536 1-04-11536 1-04-11536 1-04-11536 1-04-11536 1-04-11536 1-04-11536 1-04-11536 1-04-11536 1-04-11536 1-04-11536 1-04-11536 1-04-11536 1-04-11536 1-04-11536 1-04-11536 1-04-11536 1-04-11536 1-04-11536 1-04-11536 1-04-11536 1-04-11536 1-04-11536 1-04-11536 1-04-11536 1-04-11536 1-04-11536 1-04-11536 1-04-11536 1-04-11536 1-04-11536 1-04-11536 1-04-11536 1-04-11536 1-04-11536 1-04-11536 1-04-11536 1-04-11536 1-04-11536 1-04-11536 1-04-11536 1-04-11536 1-04-11536 1-04-11536 1-04-11536 1-04-11536 1-04-11536 1-04-11536 1-04-11536 1-04-11536 1-04-11536 1-04-11536 1-04-11536 1-04-11536 1-04-11536 1-04-11536 1-04-11536 1-04-11536 1-04-11536 1-04-11536 1-04-11536 1-04-11536 1-04-11536 1-04-11536 1-04-11536 1-04-11536 1-04-11536 1-04-11536 1-04-11536 1-04-11536 1-04-11536 1-04-11536 1-04-11536 1-04-11536 1-04-11536 1-04-1153			1-1 2/1 15:20					
11/2 ks. R.A.			1-0 1/0 17:01					
1176 @ CH			1-0 4/-1 15:58		2-1 4/2 19:54			
11/14 SCAR								
11/14 (a) CAR								0-0 0/-1 13:33
111/26 W SH								
11/20 Ns. PIT 11/22 Ns. PIT 11/22 Ns. PIT 11/26 W NFT 12/26 W NTT								
11/26 @ WRI. 11/26 W MI. 10-01 11/21/31 0-12/11/209 0-00 1/10/21/209 0-02/12/2016 0-02/12/2016 0-02/12/2016 0-02/12/2016 0-02/12/2016 0-02/12/2016 0-02/12/2016 0-02/12/2016 0-02/12/2016 0-02/12/2016 0-02/12/2016 0-02/12/2016 0-02/12/2016 0-02/12/2016 0-02/12/2016 0-02/12/2016 0-02/12/2016 0-02/12/2016 0-02/12/2016 0-02/12/2016 0-02/12/2016 0-02/12/2016 0-02/12/2016 0-02/12/2016 0-02/12/2016 0-02/12/2016 0-02/12/2016 0-02/12/2016 0-02/12/2016 0-02/12/2016 0-02/12/2016 0-02/12/2016 0-02/12/2016 0-02/12/2016 0-02/12/2016 0-02/12/2016 0-02/12/2016 0-02/12/2016 0-02/12/2016 0-02/12/2016 0-02/12/2016 0-02/12/2016 0-02/12/2016 0-02/12/2016 0-02/12/2016 0-02/12/2016 0-02/12/2016 0-02/12/2016 0-02/12/2016 0-02/12/2016 0-02/12/2016 0-02/12/2016 0-02/12/2016 0-02/12/2016 0-02/12/2016 0-02/12/2016 0-02/12/2016 0-02/12/2016 0-02/12/2016 0-02/12/2016 0-02/12/2016 0-02/12/2016 0-02/12/2016 0-02/12/2016 0-02/12/2016 0-02/12/2016 0-02/12/2016 0-02/12/2016 0-02/12/2016 0-02/12/2016 0-02/12/2016 0-02/12/2016 0-02/12/2016 0-02/12/2016 0-02/12/2016 0-02/12/2016 0-02/12/2016 0-02/12/2016 0-02/12/2016 0-02/12/2016 0-02/12/2016 0-02/12/2016 0-02/12/2016 0-02/12/2016 0-02/12/2016 0-02/12/2016 0-02/12/2016 0-02/12/2016 0-02/12/2016 0-02/12/2016 0-02/12/2016 0-02/12/2016 0-02/12/2016 0-02/12/2016 0-02/12/2016 0-02/12/2016 0-02/12/2016 0-02/12/2016 0-02/12/2016 0-02/12/2016 0-02/12/2016 0-02/12/2016 0-02/12/2016 0-02/12/2016 0-02/12/2016 0-02/12/2016 0-02/12/2016 0-02/12/2016 0-02/12/2016 0-02/12/2016 0-02/12/2016 0-02/12/2016 0-02/12/2016 0-02/12/2016 0-02/12/2016 0-02/12/2016 0-02/12/2016 0-02/12/2016 0-02/12/2016 0-02/12/2016 0-02/12/2016 0-02/12/2016 0-02/12/2016 0-02/12/2016 0-02/12/2016 0-02/12/2016 0-02/12/2016 0-02/12/2016 0-02/12/2016 0-02/12/2016 0-02/12/2016 0-02/12/2016 0-02/12/2016 0-02/12/2016 0-02/12/2016 0-02/12/2016 0-02/12/2016 0-02/12/2016 0-02/12/2016 0-02/12/2016 0-02/12/2016 0-02/12/2016								
11/28 w. SM								
11/28 vs. NSH 1-0.20 17:21 0-0 4/-11/33 1/20 vs. NSH 1-0.20 17:21 1/26 vs. MTL 1/27 vs. MTL 1/28 vs. MTL 1/29								
1120 ew STL								
1272 @ MTL								
12/10 to N/M	12/2 @ MTL							
12/10 NS, MPR	12/3 @ OTT	0-0 3/0 21:02	0-0 1/0 19:28	0-0 0/-1 14:13	0-0 3/-1 25:25			0-0 0/-1 13:51
12172 W.S. BOS							0-1 1/2 16:59	
12/13 @ BOS								
12/18 ws. PT 1-13/01 8:17 1-12/18 vs. TB 1-12/17 vs. TS 1-12/17 vs					0-0 0/-1 23:45			
12/18 ws. PIT								
12/22 N. TOR			0-1 0/-3 15:41	0-0 2/0 15:34	0-1 5/0 25:25	INJ	1-0 4/1 15:37	1-0 2/0 11:30
12/28 \								
12/28 vs. CAR								
12/28 W. B. BOS		1-1 4/1 18:18						
12/31 @ CAR		0-0 2/0 20:10						
1/2 vs. VMN		0-1 1/-1 19:15						1-0 3/0 15:27
14 ks TB			0-0 4/0 16:45					
16@ PIT								
178	1/4 VS. 1D 1/6 @ PIT					0-0 3/-1 21.43		
1/14 vs. OTT								
11/16 11/16 11/16 11/16 11/16 11/16 11/16 11/16 11/16 11/16 11/16 11/16 11/16 11/16 11/16 11/16 11/16 11/16 11/16 11/16 11/16 11/16 11/16 11/16 11/16 11/16 11/16 11/16 11/16 11/16 11/16 11/16 11/16 11/16 11/16 11/16 11/16 11/16 11/16 11/16 11/16 11/16 11/16 11/16 11/16 11/16 11/16 11/16 11/16 11/16 11/16 11/16 11/16 11/16 11/16 11/16 11/16 11/16 11/16 11/16 11/16 11/16 11/16 11/16 11/16 11/16 11/16 11/16 11/16 11/16 11/16 11/16 11/16 11/16 11/16 11/16 11/16 11/16 11/16 11/16 11/16 11/16 11/16 11/16 11/16 11/16 11/16 11/16 11/16 11/16 11/16 11/16 11/16 11/16 11/16 11/16 11/16 11/16 11/16 11/16 11/16 11/16 11/16 11/16 11/16 11/16 11/16 11/16 11/16 11/16 11/16 11/16 11/16 11/16 11/16 11/16 11/16 11/16 11/16 11/16 11/16 11/16 11/16 11/16 11/16 11/16 11/16 11/16 11/16 11/16 11/16 11/16 11/16 11/16 11/16 11/16 11/16 11/16 11/16 11/16 11/16 11/16 11/16 11/16 11/16 11/16 11/16 11/16 11/16 11/16 11/16 11/16 11/16 11/16 11/16 11/16 11/16 11/16 11/16 11/16 11/16 11/16 11/16 11/16 11/16 11/16 11/16 11/16 11/16 11/16 11/16 11/16 11/16 11/16 11/16 11/16 11/16 11/16 11/16 11/16 11/16 11/16 11/16 11/16 11/16 11/16 11/16 11/16 11/16 11/16 11/16 11/16 11/16 11/16 11/16 11/16 11/16 11/16 11/16 11/16 11/16 11/16 11/16 11/16 11/16 11/16 11/16 11/16 11/16 11/16 11/16 11/16 11/16 11/16 11/16 11/16 11/16 11/16 11/16 11/16 11/16 11/16 11/16 11/16 11/16 11/16 11/16 11/16 11/16 11/16 11/16 11/16 11/16 11/16 11/16 11/16 11/16 11/16 11/16 11/16 11/16 11/16 11/16 11/16 11/16 11/16 11/16 11/16 11/16 11/16 11/16 11/16 11/16 11/16 11/16 11/1								
1/17 @ NSH			0-1 2/-1 17:48	Traded to CBJ				
1/20 vs. MTL 0-0 1/0 18:17 0-0 1/0 17:26 - 0-0 2/1 20:20 0-0 0/1 21:00 0-1 4/0 16:26 0-1 1/1 19:08 1/27 @ DAL 0-0 0/0 17:12 0-0 0/2 17:56 - 1-0 7/1 22:34 0-0 5/2 18:47 0-0 3/1 5/3						1-0 1/4 20:37		
1/27 @ DAL 0-0 0/0 17:12 0-0 1/0 15:51 - 0-0 5/-2 20:01 0-0 0/0 21:16 0-0 4/-2 17:36 1-0 17:15:14 1-0 17:15:14 1-0 17:15:14 1-0 17:15:14 1-0 17:15:14 1-0 17:15:14 1-0 17:15:14 1-0 17:15:14 1-0 17:15:14 1-0 17:15:14 1-0 17:15:14 1-0 17:15:14 1-0 17:15:14 1-0 17:15:14 1-0 17:15:14 1-0 17:15:14 1-0 17:15:14 1-0 17:15:14 1-0 17:15:14 1-0 17:15:14 1-0 17:15:14 1-0 17:15:14 1-0 17:15:14 1-0 17:15:14 1-0 17:15:14 1-0 17:15:14 1-0 17:15:15 1-0 17:15:15 1-0 17:15:14 1-0 17:15:15 1-0 17:15:14 1-0 17:15:15 1-0 17:15:15 1-0 17:15:15 1-0 17:15:15 1-0 17:15:15 1-0 17:15:15 1-0 17:15:15 1-0 17:15:15 1-0 17:15:15 1-0 17:15:15 1-0 17:15:15 1-0 17:15:15 1-0 17:15:15 1-0 17:15:15 1-0 17:15:15 1-0 17:15:15 1-0 17:15:15 1-0 17:15:15 1-0 17:15:15 1-0 17:15:15 1-0 17:15:15 1-0 17:15:15 1-0 17:15:15 1-0 17:15:15 1-0 17:15:15 1-0 17:15:15 1-0 17:15:15 1-0 17:15:15 1-0 17:15:15 1-0 17:15:15 1-0 17:15:15 1-0 17:15:15 1-0 17:15:15 1-0 17:15:15 1-0 17:15:15 1-0 17:15:15 1-0 17:15:15 1-0 17:15:15 1-0 17:15:15 1-0 17:15:15 1-0 17:15:15 1-0 17:15:15 1-0 17:15:15 1-0 17:15:15 1-0 17:15:15 1-0 17:15:15 1-0 17:15:15 1-0 17:15:15 1-0 17:15:15 1-0 17:15:15 1-0 17:15:15 1-0 17:15:15 1-0 17:15:15 1-0 17:15:15 1-0 17:15:15 1-0 17:15:15 1-0 17:15:15 1-0 17:15:15 1-0 17:15:15 1-0 17:15:15 1-0 17:15:15 1-0 17:15:15 1-0 17:15:15 1-0 17:15:15 1-0 17:15:15 1-0 17:15:15 1-0 17:15:15 1-0 17:15:15 1-0 17:15:15 1-0 17:15:15 1-0 17:15:15 1-0 17:15:15 1-0 17:15:15 1-0 17:15:15 1-0 17:15:15 1-0 17:15:15 1-0 17:15:15 1-0 17:15:15 1-0 17:15:15 1-0 17:15:15 1-0 17:15:15 1-0 17:15:15 1-0 17:15:15 1-0 17:15:15 1-0 17:15:15 1-0 17:15:15 1-0 17:15:15 1-0 17:15:15 1-0 17:15:15 1-0 17:15:15 1-0 17:15:15 1-0 17:15:15 1-0 17:15:15 1-0 17:15:15 1-0 17:15:15 1-0 17:15:15 1-0 17:15:15 1-0 17:15:15 1-0 17:15:15			0-0 1/0 17:26	-				
1.72 1.72 1.72 1.72 1.72 1.72 1.72 1.72 1.72 1.72 1.72 1.72 1.72 1.72 1.72 1.72 1.72 1.72 1.72 1.72 1.72 1.72 1.72 1.72 1.72 1.72 1.72 1.72 1.72 1.72 1.72 1.72 1.72 1.72 1.72 1.72 1.72 1.72 1.72 1.72 1.72 1.72 1.72 1.72 1.72 1.72 1.72 1.72 1.72 1.72 1.72 1.72 1.72 1.72 1.72 1.72 1.72 1.72 1.72 1.72 1.72 1.72 1.72 1.72 1.72 1.72 1.72 1.72 1.72 1.72 1.72 1.72 1.72 1.72 1.72 1.72 1.72 1.72 1.72 1.72 1.72 1.72 1.72 1.72 1.72 1.72 1.72 1.72 1.72 1.72 1.72 1.72 1.72 1.72 1.72 1.72 1.72 1.72 1.72 1.72 1.72 1.72 1.72 1.72 1.72 1.72 1.72 1.72 1.72 1.72 1.72 1.72 1.72 1.72 1.72 1.72 1.72 1.72 1.72 1.72 1.72 1.72 1.72 1.72 1.72 1.72 1.72 1.72 1.72 1.72 1.72 1.72 1.72 1.72 1.72 1.72 1.72 1.72 1.72 1.72 1.72 1.72 1.72 1.72 1.72 1.72 1.72 1.72 1.72 1.72 1.72 1.72 1.72 1.72 1.72 1.72 1.72 1.72 1.72 1.72 1.72 1.72 1.72 1.72 1.72 1.72 1.72 1.72 1.72 1.72 1.72 1.72 1.72 1.72 1.72 1.72 1.72 1.72 1.72 1.72 1.72 1.72 1.72 1.72 1.72 1.72 1.72 1.72 1.72 1.72 1.72 1.72 1.72 1.72 1.72 1.72 1.72 1.72 1.72 1.72 1.72 1.72 1.72 1.72 1.72 1.72 1.72 1.72 1.72 1.72 1.72 1.72 1.72 1.72 1.72 1.72 1.72 1.72 1.72 1.72 1.72 1.72 1.72 1.72 1.72 1.72 1.72 1.72 1.72 1.72 1.72 1.72 1.72 1.72 1.72 1.72 1.72 1.72 1.72 1.72 1.72 1.72 1.72 1.72 1.72 1.72 1.72 1.72 1.72 1.72 1.72 1.72 1.72 1.72 1.72 1.72 1.72 1.72 1.72 1.72 1.72 1.72 1.72 1.72 1.72 1.72 1.72 1.72 1.72 1.72 1.72 1.72 1.72 1.72 1.72 1.72 1.72 1.72 1.72 1.72 1.72 1.72 1.72 1.72 1.72 1.72 1.72 1.72 1.72 1.72 1.72 1.72				-				
1/31 @ CAR 0-0 0/0 14:58 0-0 0/-1 13:27 0-0 03/-2 26:10 0-0 3/-2 21:28 0-0 17-1 19:20 0-1 17-1 19:20 0-1 17-1 19:20 0-1 17-1 19:20 0-1 17-1 19:31 0-0 10 02:326 0-1 17-1 19:33 0-1 17-1 19:35 0-1 17-1 19:35 0-1 17-1 19:35 0-1 17-1 19:35 0-1 17-1 19:35 0-1 17-1 19:35 0-1 17-1 19:35 0-1 17-1 19:35 0-1 17-1 19:35 0-1 17-1 19:35 0-1 17-1 19:35 0-1 17-1 19:35 0-1 17-1 19:35 0-1 17-1 19:35 0-1 17-1 19:35 0-1 17-1 19:35 0-1 17-1 19:35 0-1 17-1 19:35 0-1 17-1 19:35 0-1 17-1 19:35 0-1 17-1 19:35 0-1 17-1 19:35 0-1 17-1 19:35 0-1 17-1 19:35 0-1 17-1 19:35 0-1 17-1 19:35 0-1 17-1 19:35 0-1 17-1 19:35 0-1 17-1 19:35 0-1 17-1 19:35 0-1 17-1 19:35 0-1 17-1 19:35 0-1 17-1 19:35 0-1 17-1 19:35 0-1 17-1 19:35 0-1 17-1 19:35 0-1 17-1 19:35 0-1 17-1 19:35 0-1 17-1 19:35 0-1 17-1 19:35 0-1 17-1 19:35 0-1 17-1 19:35 0-1 17-1 19:35 0-1 17-1 19:35 0-1 17-1 19:35 0-1 17-1 19:35 0-1 17-1 19:35 0-1 17-1 19:35 0-1 17-1 19:35 0-1 17-1 19:35 0-1 17-1 19:35 0-1 17-1 19:35 0-1 17-1 19:35 0-1 17-1 19:35 0-1 17-1 19:35 0-1 17-1 19:35 0-1 17-1 19:35 0-1 17-1 19:35 0-1 17-1 19:35 0-1 17-1 19:35 0-1 17-1 19:35 0-1 17-1 19:35 0-1 17-1 19:35 0-1 17-1 19:35 0-1 17-1 19:35 0-1 17-1 19:35 0-1 17-1 19:35 0-1 17-1 19:35 0-1 17-1 19:35 0-1 17-1 19:35 0-1 17-1 19:35 0-1 17-1 19:35 0-1 17-1 19:35 0-1 17-1 19:35 0-1 17-1 19:35 0-1 17-1 19:35 0-1 17-1 19:35 0-1 17-1 19:35 0-1 17-1 19:35 0-1 17-1 19:35 0-1 17-1 19:35 0-1 17-1 19:35 0-1 17-1 19:35 0-1 17-1 19:35 0-1 17-1 19:35 0-1 17-1 19:35 0-1 17-1 19:35 0-1 17-1 19:35 0-1 17-1 19:35 0-1 17-1 19:35 0-1 17-1 19:35 0-1 17-1 19:35 0-1 17-1 19:35 0-1 17-1 19:35 0-1 17-1 19:35 0-1 17-1 19:35 0-1 17-1 19:35 0-1 17-1 19:35 0-1 17-1 19:35 0-1 17-1 19:35 0-1 17-1 19:35 0-1 17-1 19:35 0-1 17-1 19:35 0-1 17-1 19:35 0-1 17-1 19:35 0-1 17-1 19:35 0-1 17-1 19:35 0-1 17-1 19:35 0-1 17-1				-				
2/3 @ NVR			0-1 2/-1 15:21	-				
26 vs. NI				_				
2/10 @ TB		0-0 2/0 16:24	0-0 0/0 17:24	-	0-0 6/-1 25:07			
211 W. CHI 215 @ MA 217 0.0 6/-1 20:11 217 0.0 13/-1 18:19 218 0.0 20:12 18:19 219 @ PHX 219 @ PHX 219 0.1 2/1 18:00 219 @ PHX 210 11/-1 19:04 219 0.1 2/1 18:05 219 @ PHX 210 11/-1 19:04 210 0.1 1/-1 19:04 210 0.1 1/-1 19:04 210 0.1 1/-1 19:04 210 0.1 1/-1 19:04 210 0.1 1/-1 19:04 210 0.1 1/-1 19:04 210 0.1 1/-1 19:04 210 0.1 1/-1 19:04 210 0.1 1/-1 19:04 210 0.1 1/-1 19:04 210 0.1 1/-1 19:04 210 0.1 1/-1 19:04 210 0.1 1/-1 19:04 210 0.1 1/-1 19:04 210 0.1 1/-1 19:04 210 0.1 1/-1 19:04 210 0.1 1/-1 19:04 210 0.1 1/-1 19:04 210 0.1 1/-1 19:04 210 0.1 1/-1 19:04 210 0.1 1/-1 19:04 210 0.1 1/-1 19:04 210 0.1 1/-1 19:04 210 0.1 1/-1 19:04 210 0.1 1/-1 19:04 210 0.1 1/-1 19:04 210 0.1 1/-1 19:04 210 0.1 1/-1 19:04 210 0.1 1/-1 19:04 210 0.1 1/-1 19:04 210 0.1 1/-1 19:04 210 0.1 1/-1 19:04 210 0.1 1/-1 19:04 210 0.1 1/-1 19:04 210 0.1 1/-1 19:04 210 0.1 1/-1 19:04 210 0.1 1/-1 19:04 210 0.1 1/-1 19:04 210 0.1 1/-1 19:04 210 0.1 1/-1 19:04 210 0.1 1/-1 19:04 210 0.1 1/-1 19:04 210 0.1 1/-1 19:04 210 0.1 1/-1 19:04 210 0.1 1/-1 19:04 210 0.1 1/-1 19:04 210 0.1 1/-1 19:04 210 0.1 1/-1 19:04 210 0.1 1/-1 19:04 210 0.1 1/-1 19:04 210 0.1 1/-1 19:04 210 0.1 1/-1 19:04 210 0.1 1/-1 19:04 210 0.1 1/-1 19:04 210 0.1 1/-1 19:04 210 0.1 1/-1 19:04 210 0.1 1/-1 19:04 210 0.1 1/-1 19:04 210 0.1 1/-1 19:04 210 0.1 1/-1 19:04 210 0.1 1/-1 19:04 210 0.1 1/-1 19:04 210 0.1 1/-1 19:04 210 0.1 1/-1 19:04 210 0.1 1/-1 19:04 210 0.1 1/-1 19:04 210 0.1 1/-1 19:04 210 0.1 1/-1 19:04 210 0.1 1/-1 19:04 210 0.1 1/-1 19:04 210 0.1 1/-1 19:04 210 0.1 1/-1 19:04 210 0.1 1/-1 19:06 210 0.1 1/-1 19:06 210 0.1 1/-1 19:06 210 0.1 1/-1 19:06 210 0.1 1/-1 19:06 210 0.1 1/-1 19:06 210 0.1 1/-1 19:06 210 0.1 1/-1 19:06 210 0.1 1/-1 19:06 210 0.1 1/-1 19:06 210 0.1 1/-1 19:06 210 0.1 1/-1 19:06 210 0.1 1/-1 19:06 210 0.1 1/-1 19:06 210 0.1 1/-1 19:06 210 0.1 1/-1 19:06 210 0.1 1/-1 19:06 210 0.1 1/-1 19:06 210 0.1 1/-1 19:06 210 0.1 1/-1 19:06 210 0.1 1/-1 19:06 210 0.1 1/-1 19:06 210 0.1 1/-1 19:06 210 0.1 1/-1 19:06 210 0.1 1/-1 19:06 210 0.1 1/-1 19:				-				
2/16 @ LA								
2/16 @ LA								
2/19 @ PHX				-				
2224 vs. COL						-		0-0 0/0 16:46
228 e WSH 1-12/0 19:25						-		
2/28 vs. CAR 1-1 4/2 19:30 0-1 2/0 16:36 - 2.3 6/3 21:48 - 0-1 2/1 15:26 0-0 0/0 12:39 3/3 vs. FLA 0-0 4/-2 16:24 0-0 1/-1 19:37 - 1-0 5/-2 19:54 - 0-0 0/0 18:16 1-0 4/1 13:47 0/3 /6 vs. MTL 0-1 2/1 21:48 0-0 5/0 21:48 - 0-2 1/1 27:34 - 0-0 2/0 11:37 0-0 1/0 14:39 3/8 vs. GCY 0-1 0/0 19:55 0-1 0/0 17:53 - 1-1 4/0 22:14 - 0-0 1/0 16:15 0-1 2/1 14:34 /7 0/2 COL 1-0 4/2 17:48 0-1 4/0 17:20 - 0-2 4/2 20:49 - 0-0 1/0 12:89 0-0 1/0 17:33 3/12 @ EDM 0-1 1/1 19:22 0-2 1/1 21:07 - 0-0 1/0 0:46 - 1-0 4/1 15:40 0-0 1/0 17:33 3/12 @ EDM 0-1 1/1 19:22 0-2 1/1 21:07 - 0-0 1/0 0:46 - 1-0 4/1 15:40 0-0 1/0 19:58 0-0 1/0 17:33 3/12 @ EDM 0-1 5/0 17:11 1-1 3/0 17:18 1 NJ 1-0 1/0 17:15 0-0 0/0 20:23 3/16 vs. WSH 0-1 5/0 17:11 1-1 3/0 17:18 1 NJ 1-0 0/0 1/1 13:12 0-0 1/0 15:11 1/1 17:47 1-1 3/2 15:49 10-1 4/-2 21:27 0-0 4/0 15:14 0-0 3/2 13:50 3/24 @ MTL 0-0 2/2 19:30 0-3 0/1 4/3 17:10 1-1 3/1 19:11 1-1 3/1 13:11 1-1 3/2 15:49 10-1 4/2 22:23 1-1 2/1 13:16 1-1 2/1 22:22 23:43 10-0 0/1 1/1 12:31 13/2 13:43 13/28 vs. NTR 1-1 3/3 18:06 1-0 2/1 15:11 1-1 2/2 2/2 23:43 10-0 0/1 14:12 1-1 1/1 12:33 13:28 vs. OTT 0-2 3/0 19:31 1-2 2/1 17:56 1-1 1/2 17:56 1-1 1/1 3/2 13:43 4/5 @ WSH 0-1 2/1 10:01 1-1 2/1 19:09 1-1 3/1 19:18 0-0 4/1 12:58 1-1 1/1 17:19 1-1 1/1 17:12 1/1 17:19 1-1 1/1 17:19 1-1 1/1 17:19 1-1 1/1 17:19 1-1 1/1 17:19 1-1 1/1 17:19 1-1 1/1 17:19 1-1 1/1 17:19 1-1 1/1 17:19 1-1 1/1 17:19 1-1 1/1 17:19 1-1 1/1 17:19 1-1 1/1 17:19 1-1 1/1 17:19 1-1 1/1 17:19 1-1 1/1 17:19 1-1 1/1 17:19 1-1 1/1 17:19 1-1 1/1 17:19 1-1 1/1 17:19 1-1 1/1 17:19 1-1 1/1 17:19 1-1 1/1 17:19 1-1 1/1 17:19 1-1 1/1 17:19 1-1 1/1 17:19 1-1 1/1 17:19 1-1 1/1 17:19 1-1 1/1 17:19 1-1 1/1 17:19 1-1 1/1 17:19 1-1 1/1 17:19 1-1 1/1 17:19 1-1 1/1 17:19 1-1 1/1 17:19 1-1 1/1 17:19 1-1 1/1 17:19 1-1 1/1 17:19 1-1 1/1 17:19 1-1 1/1 17:19 1-1 1/1 17:19 1-1 1/1 17:19 1-1 1/1 17:19 1-1 1/1 17:19 1-1 1/1 17:19 1-1 1/1 17:19 1-1 1/1 17:19 1-1 1/1 17:19 1-1 1/1 17:19 1-1 1/1 17:19 1-1 1/1 17:19 1-1 1/1 17:19 1-1 1/1 17:19 1-1 1/1 17:19 1-1 1/1 17:19 1-1 1/1 17:11 13/1 17:1								
3/3 vs. FLA						-		
3/8 vs. CGY 0-1 0/0 19:55 0-1 0/1 7:53 0-1 1/1 4/0 22:14 0-0 1/0 16:15 0-1 2/1 14:34 0-1 4/0 17:20 0-2 4/2 20:49 0-0 1/0 16:15 0-1 2/1 14:34 0-1 4/0 17:20 0-2 4/2 20:49 0-0 1/0 12:58 0-1 1/0 17:33 3/12 @ EDM 0-1 1/1 19:22 0-2 1/1 21:07 0-0 1/0 0/46 0-1 1-0 4/1 15:40 0-0 1/0 17:33 3/16 vs. WSH 0-1 5/0 17:11 1-1 3/0 17:18 0-1 INJ 0-1 0-1 0/1 15:10 0-0 0/0 20:23 3/20 vs. DET 0-1 0/1 19:17 0-1 1/1 20:16 INJ 0-0 0/1 0/1 3/41 1-1 0/1 0/1 5:11 0-0 0/2 0/2 3/20 vs. DET 0-1 4/-1 17:47 1-1 3/-1 5/-39 0-0 1/1 12:24 0-1 INJ 0-0 0/2 0/2 3/20 vs. DET 0-1 4/-1 17:47 1-1 3/-1 5/-39 0-0 1/-1 1/-1 22:46 0-0 1/0 15:14 0-0 3/-2 13:50 3/24 w MTL 0-0 2/-2 19:30 0-0 3/0 14:43 0-1 0/3 1/-2 26:29 0-0 1/-1 14:12 0-1 1/1 12:34 3/24 w MTL 0-0 2/-2 19:30 0-0 3/0 14:43 0-1 0/-2 2/-2 3/-3 0-0 0/-2 10:34 0-0 1/-1 13:16 0-0 3/-2 3/-2 w NYR 1-1 3/-3 18:06 1-0 2/1 15:11 1-2 1/-2 1/-2 3/-4 3/-2 w NTL 0-2 3/0 19:31 1-2 2/1 17:56 1-1 6/0 24:33 0-0 0/-2 0/1 3/-2 13:50 0-0 1/-1 14:12 0/-2 1/-3 1/-2 1/-2 1/-2 3/-3 4/-5 w NSH 0-1 2/-1 20:00 1-1/-2 17:09 0-0 4/0 22:65 0-0 0/-2 10:65 0-1 2/-1 13:16 0-1 2/-1 13:16 0-1 2/-1 13:16 0-1 2/-1 13:16 0-1 2/-1 13:16 0-1 2/-1 13:16 0-1 2/-1 13:16 0-1 2/-1 13:16 0-1 2/-1 13:16 0-1 2/-1 13:16 0-1 2/-1 13:16 0-1 2/-1 13:16 0-1 2/-1 13:16 0-1 2/-1 13:16 0-1 2/-1 13:16 0-1 2/-1 13:16 0-1 2/-1 13:16 0-1 2/-1 13:16 0-1 2/-1 13:16 0-1 2/-1 13:16 0-1 2/-1 13:16 0-1 2/-1 13:16 0-1 2/-1 13:16 0-1 2/-1 13:16 0-1 2/-1 13:16 0-1 2/-1 13:16 0-1 2/-1 13:16 0-1 2/-1 13:16 0-1 2/-1 13:16 0-1 2/-1 13:16 0-1 2/-1 13:16 0-1 2/-1 13:16 0-1 2/-1 13:16 0-1 2/-1 13:16 0-1 2/-1 13:16 0-1 2/-1 13:16 0-1 2/-1 13:16 0-1 2/-1 13:16 0-1 2/-1 13:16 0-1 2/-1 13:16 0-1 2/-1 13:16 0-1 2/-1 13:16 0-1 2/-1 13:16 0-1 2/-1 13:16 0-1 2/-1 13:16 0-1 2/-1 13:16 0-1 2/-1 13:16 0-1 2/-1 13:16 0-1 2/-1 13:16 0-1 2/-1 13:16 0-1 2/-1 13:16 0-1 2/-1 13:16 0-1 2/-1 13:16 0-1 2/-1 13:16 0-1 2/-1 13:16 0-1 2/-1 13:16 0-1 2/-1 13:16 0-1 2/-1 13:16 0-1 2/-1 13:16 0-1 2/-1 13:16 0-1 2/-1 13:16 0-1 2/-1 13:16 0-1 2/-1 13:16 0-1 2/-1 13:16 0-1 2/-1 13:16 0-1 2/-1 13:16	3/3 vs. FLA			-	1-0 5/-2 19:54	-		
3/10 @ CDL 1-0 4/2 17/48 0-1 4/0 17/20 - 0-2 4/2 20.49 - 0-0 1/0 12/58 0-0 1/0 17/20 3/14 @ BDM 0-1 1/1 19:22 0-2 1/1 21:07 - 0-0 1/0 0.046 - 1-0 4/1 15:40 0-0 1/0 19:46 3/14 @ BUF 1-0 3/-2 22:13 1-0 3/-1 21/24 - INJ 1-0 2/1 15:10 0-0 0/0 20:23 3/16 vs. WSH 0-1 5/0 17:11 1-1 3/0 17:18 1NJ 1-0 0-0 0/0 13:41 1-0 1/0 15:11 1-0 1/0 15:11 1-0 1/0 15:11 1-0 1/0 20:53 3/20 vs. DET 0-1 4/-1 17/-47 1-1 3/-2 15:49 0-0 1/-2 12:26 0-0 0/-0 2/-1 13:12 0-0 1/0 20:53 3/20 vs. DET 0-1 4/-1 17/-47 1-1 3/-2 15:49 0-0 1/-1 2/-2 12:07 0-0 4/0 15:14 0-0 3/-2 13:50 3/24 @ MTL 0-0 2/-2 19:30 0-0 3/0 14:43 1-0 3/-2 26:29 0-0 1/-1 14:12 0-1 1/1 12:33 3/26 vs. NYR 1-1 3/3 18:06 1-0 2/1 15:11 1-2 2/2 23:43 0-0 0-0 2/0 13:47 1-1 3/2 13:43 3/26 vs. NYR 1-1 3/3 18:06 1-0 2/1 15:11 1-2 2/2 23:43 0-0 0-0 2/0 13:47 1-1 3/2 13:43 3/26 vs. NYR 1-1 3/0 19:31 1-2 2/1 17:56 1-1 16/0 24:33 1-1 0/-1 1/-1 1/-1 1/-1 1/-1 1/-1 1/-1				-		-		
3/12 @ EDM				-		-		
3/14 @ BUF 1-0 3/-2 22:13 1-0 3/-1 21:24 3/16 w. WSH 0-15/0 17:11 1-13/0 17:18 1 1-13/0 17:18 1 1-13/0 17:18 1 1-13/0 17:18 1 1-13/0 17:18 1 1-13/0 17:18 1 1-13/0 17:18 1 1-13/0 17:18 1 1-13/0 17:18 1 1-13/0 17:18 1 1-13/0 17:18 1 1-13/0 17:18 1 1-13/0 17:18 1 1-13/0 17:18 1 1-13/0 17:19 1 1-13/0 17:19 1 1-13/0 17:19 1 1-13/0 17:19 1 1-13/0 17:19 1 1-13/0 17:19 1 1-13/0 17:19 1 1-13/0 17:19 1 1-13/0 17:19 1 1-13/0 17:19 1 1-13/0 17:19 1 1-13/0 17:19 1 1-13/0 17:19 1 1-13/0 17:19 1 1-13/0 17:19 1 1-13/0 17:19 1 1-13/0 17:19 1 1-13/0 17:19 1 1-13/0 17:19 1 1-13/0 17:19 1 1-13/0 17:19 1 1-13/0 17:19 1 1-13/0 17:19 1 1-13/0 17:19 1 1-13/0 17:19 1 1-13/0 17:19 1 1-13/0 17:19 1 1-13/0 17:19 1 1-13/0 17:19 1 1-13/0 17:19 1 1-13/0 17:19 1 1-13/0 17:19 1 1-13/0 17:19 1 1-13/0 17:19 1 1-13/0 17:19 1 1-13/0 17:19 1 1-13/0 17:19 1 1-13/0 17:19 1 1-13/0 17:19 1 1-13/0 17:19 1 1-13/0 17:19 1 1-13/0 17:19 1 1-13/0 17:19 1 1-13/0 17:19 1 1-13/0 17:19 1 1-13/0 17:19 1 1-13/0 17:19 1 1-13/0 17:19 1 1-13/0 17:19 1 1-13/0 17:19 1 1-13/0 17:19 1 1-13/0 17:19 1 1-13/0 17:19 1 1-13/0 17:19 1 1-13/0 17:19 1 1-13/0 17:19 1 1-13/0 17:19 1 1-13/0 17:19 1 1-13/0 17:19 1 1-13/0 17:19 1 1-13/0 17:19 1 1-13/0 17:19 1 1-13/0 17:19 1 1-13/0 17:19 1 1-13/0 17:19 1 1-13/0 17:19 1 1-13/0 17:19 1 1-13/0 17:19 1 1-13/0 17:19 1 1-13/0 17:19 1 1-13/0 17:19 1 1-13/0 17:19 1 1-13/0 17:19 1 1-13/0 17:19 1 1-13/0 17:19 1 1-13/0 17:19 1 1-13/0 17:19 1 1-13/0 17:19 1 1-13/0 17:19 1 1-13/0 17:19 1 1-13/0 17:19 1 1-13/0 17:19 1 1-13/0 17:19 1 1-13/0 17:19 1 1-13/0 17:19 1 1-13/0 17:19 1 1-13/0 17:19 1 1-13/0 17:19 1 1-13/0 17:19 1 1-13/0 17:19 1 1-13/0 17:19 1 1-13/0 17:19 1 1-13/0 17:19 1 1-13/0 17:19 1 1-13/0 17:19 1 1-13/0 17:19 1 1-13/0 17:19 1 1-13/0 17:19 1 1-13/0 17:19 1 1-13/0 17:19 1 1-13/0 17:19 1 1-13/0 17:19 1 1-13/0 17:19 1 1-13/0 17:19 1 1-13/0 17:19 1 1-13/0 17:19 1 1-13/0 17:19 1 1-13/0 17:19 1 1-13/0 17:19 1 1-13/0 17:19 1 1-13/0 17:19 1 1-13/0 17:19 1 1-13/0 17:19 1 1-13/0 17:19 1 1-13/0 17:19 1 1-13/0 17:19 1 1-13/0 17:19 1 1-13/0 17:19 1					0-2 4/2 20:49			
3/16 vs. WSH 0-1 5/0 17:11 1-1 3/0 17:18 -				-		-		
3/20 vs. DET 0-1 4/-1 17-47 1-1 3/-2 15-49 - 0-1 4/-2 21:27 - 0-0 4/0 15:14 0-0 3/-2 13:50 3/21 @ TB 1-1 2/-1 21:09 1-1 3/1 19:11 - 1-1 7/-1 22:46 - 0-0 1/0 15:34 0-1 2/1 13:16 3/24 @ MTL 0-0 2/-2 19:30 0-0 3/0 14:43 - 1-0 3/-2 86:29 - 0-0 1/-1 14:12 0-1 1/1 12:33 3/28 vs. NYR 1-1 3/3 18:06 1-0 2/1 15:11 - 1-2 2/2 23:43 - 0-0 2/0 13:47 1-1 3/2 13:43 3/28 vs. NYR 1-1 3/3 18:06 1-0 2/1 15:11 - 1-2 2/2 23:43 - 0-0 2/0 13:47 1-1 3/2 13:43 4/1 vs. BUF 0-0 1/1 19:22 1-0 6/1 14:42 1-1 3/2 24:49 - 0-0 2/0 13:51 0-1 2/1 13:27 4/3 @ FLA 1-0 3/0 18:04 0-1 1/2 17:99 - 0-0 4/0 22:6 0-0 1/0 16:53 0-2 3/2 15:33 4/5 @ WSH 0-1 2/-1 20:01 1-1 2/1 19:09 1-0 4/-2 24:52 - 0-0 2/-2 14:41 1-0 1/1 15:12 4/7 vs. WSH 0-0 2/-1 18:18 0-0 6/-1 19:18 0-0 4/-1 27:58 - 1-0 1/0 11:04 0-0 2/-1 20:53 4/9 vs. ELA 0-0 1/-1 19:57 0-1 1/-2 19:06 - 0-0 4/0 18:38 - 0-1 1/1 14:19 0-0 1/-1 11:39				-		-		1-0 1/0 15:11
3/21@ TB						-		
3/24 @ MTL		1-1 2/-1 21-00	1-1 3/-2 15:49	_				
3/26 vs. NYR		0-0 2/-2 19:30		-		-		
3/28 vs. OTT	3/26 vs. NYR	1-1 3/3 18:06	1-0 2/1 15:11		1-2 2/2 23:43	-	0-0 2/0 13:47	1-1 3/2 13:43
4/3 @ FLA 1-0 3/0 18:04 0-1 1/2 17:09 - 0-0 4/0 22:26 - 0-0 1/0 16:35 0-2 3/2 15:33 4/5 @ WSH 0-1 2/-1 20:01 1-1 2/1 19:09 - 1-0 4/-2 24:52 - 0-0 2/-2 14:41 1-0 1/1 15:12 4/7 vs. WSH 0-0 2/-1 18:18 0-0 6/-1 19:18 - 0-0 4/-1 27:58 - 1-0 1/0 11:04 0-0 2/-1 20:53 4/9 vs. FLA 0-0 1/-1 19:57 0-1 1/-2 19:06 - 0-0 4/0 18:38 - 0-1 1/1 14:19 0-0 1/-1 11:36	3/28 vs. 0TT			-		-		
4/5 @ WSH				-				
4/7 vs.WSH 0-0 2/-1 18:18 0-0 6/-1 19:18 - 0-0 4/-1 27:58 - 1-0 1/0 11:04 0-0 2/-1 20:53 4/9 vs. FLA 0-0 1/-1 19:57 0-1 1/-2 19:06 - 0-0 4/0 18:38 - 0-1 1/1 14:19 0-0 1/-1 11:36				_				
4/9 vs. FLA 0-0 1/-1 19:57 0-1 1/-2 19:06 - 0-0 4/0 18:38 - 0-1 1/1 14:19 0-0 1/-1 11:36		0-0 2/-1 18:18	0-0 6/-1 19:18	-	0-0 4/-1 27:58	-	1-0 1/0 11:04	0-0 2/-1 20:53
4/11 vs. TB 0-1 0/1 17:04 0-1 0/0 18:25 - 1-0 2/1 19:02 - 0-2 1/2 15:40 2-0 7/0 15:15		0-0 1/-1 19:57	0-1 1/-2 19:06	-	0-0 4/0 18:38	-		0-0 1/-1 11:36
	4/11 vs. TB	U-1 U/1 1/:04	U-1 U/U 18:25	-	1-0 2/1 19:02	-	U-Z 1/Z 15:40	2-0 //0 15:15

Goals-Assists Shots-Plus/Minus Time-On-Ice, DND-Did Not Dress, INJ-Injured, MIN-Minor Leagues

	#21	#23	#25	#27	#28	#36	#38
Date/Opp.	STERLING	SLATER	SALMELA	THORBURN	HAVELID	BOULTON	LEWIS
10/10 vs. WSH 10/11 @ FLA	DND DND	0-0 1/0 9:18 0-1 1/1 11:10	-	0-0 0/0 6:16 0-0 2/1 6:36	0-3 1/1 22:37 0-1 2/-1 20:30	0-0 0/0 6:40 0-0 0/0 4:46	MIN MIN
10/14 vs. MIN	DND	0-0 0/0 10:01	-	0-0 3/0 7:47	0-0 2/1 22:18	0-0 2/0 7:14	MIN
10/16 vs. NJ	DND	0-0 1/0 8:57	-	0-0 1/0 7:27	0-0 0/0 15:15	0-0 0/0 6:55	MIN
10/18 vs. BUF 10/21 @ TB	DND DND	0-0 1/-1 13:41 0-0 1/-1 12:08	-	0-0 1/0 6:39 0-0 1/-1 8:12	0-0 3/0 24:04 0-0 2/-1 22:11	0-0 1/-1 7:34 0-0 1/-1 6:08	MIN MIN
10/24 @ DET	1-0 2/0 10:59	1-0 1/0 10:36	-	0-0 1/0 9:15	0-0 0/2 21:24	DND	MIN
10/25 @ BOS	0-0 2/-1 7:28 DND	0-0 3/-1 12:35	-	0-0 0/0 8:26 0-0 1/-1 9:07	0-0 0/0 19:38 0-0 0/-3 18:37	DND 0-0 0/0 7:29	MIN
10/28 vs. PHI 10/30 @ NYR	DND	0-0 2/0 10:24	-	0-0 1/-1 9:07	0-0 0/0 18:25	0-0 0/0 7:29	MIN
11/1 @ NJ	0-0 2/-1 14:35	0-0 0/0 11:46	-	0-0 1/-2 12:05	0-0 2/-1 21:31	0-0 0/-1 8:31	MIN
11/2 vs. FLA 11/6 vs. NYI	DND	0-0 0/-1 9:47 0-0 2/-1 11:05	-	0-0 1/0 12:19 0-0 1/0 10:57	0-0 0/2 20:11 0-0 1/3 24:03	0-0 1/0 5:12 0-0 0/-1 5:12	MIN
11/7 @ BUF	MIN	0-0 1/-1 11:18	-	0-0 0/-1 12:11	0-1 2/2 23:51	0-0 0/-1 9:54	MIN
11/9 @ CAR 11/14 vs. CAR	MIN	0-0 2/0 11:09 0-1 1/1 10:46	-	0-1 2/2 13:12 0-0 1/1 8:31	0-0 0/0 22:43 0-0 1/1 21:57	0-0 0/0 7:47 0-1 0/1 5:19	MIN
11/14 VS. CAN 11/16 @ PHI	MIN	0-0 3/1 13:05	-	0-0 1/-1 8:57	0-0 0/-1 21:38	0-0 1/0 9:53	MIN
11/20 vs. PIT	MIN	1-0 1/1 9:08	-	0-0 1/-2 11:09	0-0 1/0 15:28	0-0 0/1 6:18	MIN
11/22 vs. CBJ 11/25 @ TOR	MIN	0-0 0/0 8:18 0-1 2/1 11:58	-	0-0 0/0 6:05 1-0 3/1 7:45	0-0 0/0 20:35	0-0 1/0 5:26 0-1 0/1 7:12	MIN
11/26 @ WSH	MIN	0-0 1/-1 10:58	-	0-0 0/-1 6:08	0-0 0/0 19:11	0-0 0/-1 7:40	MIN
11/28 vs. NSH 11/30 vs. STL	MIN	0-0 0/0 10:24 0-0 0/0 11:56	-	0-0 0/0 9:58 0-0 0/0 11:44	0-0 0/-1 18:47 1-0 2/1 23:15	0-0 0/0 6:20 0-0 1/0 6:56	MIN
12/2 @ MTL	MIN	0-0 1/-1 13:34	-	1-0 3/1 14:15	0-0 1/-1 22:45	DND	MIN
12/3 @ OTT	MIN	0-1 1/0 7:58	-	0-0 1/-1 12:27	0-0 0/-1 18:22	1-0 2/0 7:49	MIN
12/6 @ NYI 12/10 vs. NYR	MIN	0-1 3/1 11:18 0-0 2/1 12:37	-	1-0 1/2 11:42 0-1 1/1 10:20	0-0 0/0 17:33 0-0 1/0 20:59	1-0 2/1 6:40 0-0 1/1 8:01	MIN
12/12 vs. BOS	MIN	0-0 2/-3 15:24	-	0-0 2/0 12:00	0-0 1/-3 20:44	0-0 1/0 8:39	MIN
12/13 @ BOS	MIN	0-0 1/0 11:21	-	0-0 2/0 16:38	0-0 0/0 22:06 0-1 0/0 23:04	0-0 0/0 8:10 0-0 0/0 9:11	MIN MIN
12/16 @ 0TT 12/18 vs. PIT	MIN	0-0 2/0 13:25	-	0-1 3/1 13:25	0-0 1/1 22:42	0-0 0/0 9:51	MIN
12/20 vs. TB	MIN	0-1 0/1 11:09	-	0-0 3/0 11:46	0-0 0/1 22:29	0-1 1/0 7:16	MIN
12/22 vs. TOR 12/23 @ NYI	MIN	0-0 1/0 10:44 0-0 1/1 11:55	-	0-0 1/-3 14:26 0-0 0/-1 13:29	0-1 0/0 22:08 0-0 0/1 23:23	0-0 1/0 7:47 0-1 0/1 10:26	MIN
12/26 vs. CAR	MIN	0-0 2/-1 13:06	-	0-0 2/-1 13:26	0-1 0/0 20:25	0-0 0/-1 8:00	MIN
12/28 vs. BOS 12/30 @ TOR	MIN	0-0 3/0 12:37 1-0 3/1 10:44	-	0-0 2/-1 11:20 0-0 1/-1 14:00	0-0 0/0 18:15	0-0 2/0 7:12 0-0 2/1 7:37	MIN
12/30 @ TOR 12/31 @ CAR	MIN	DND	-	0-0 1/-1 14.00	0-0 1/0 21:13	0-0 1/-2 7:45	MIN
1/2 vs. VAN	MIN	0-0 2/0 12:51	-	0-0 3/0 9:44	0-1 1/1 20:27	0-0 2/0 7:31	MIN
1/4 vs. TB 1/6 @ PIT	MIN	0-1 2/1 12:53 0-0 0/0 12:29	-	0-0 2/-1 14:47 0-0 1/0 7:52	0-0 0/0 22:40 0-0 2/0 20:28	0-1 1/1 10:30 0-0 0/0 7:04	MIN
1/8 @ NJ	MIN	1-0 2/1 12:51	-	0-1 2/1 8:23	0-0 0/2 23:31	0-0 1/0 4:17	MIN
1/10 @ FLA 1/14 vs. OTT	MIN	0-1 3/-1 14:22 0-0 4/0 13:05	-	0-0 0/0 8:59 1-0 1/1 8:10	0-0 0/0 19:14 0-0 2/0 18:23	0-0 1/0 9:00 DND	MIN MIN
1/16 vs. TOR	MIN	0-0 3/0 11:24	-	0-0 0/0 9:47	0-0 1/1 22:31	0-0 2/0 7:50	MIN
1/17 @ NSH	MIN	1-0 2/1 14:20 0-1 0/1 2:05	-	0-0 0/0 10:14	0-0 2/0 20:41	0-0 2/0 10:06 0-2 1/2 8:13	MIN
1/20 vs. MTL 1/21 @ PHI	MIN	INJ	-	1-0 1/1 5:36	0-0 0/-3 21:07	0-0 1/1 6:08	MIN
1/27 @ DAL	MIN	INJ	-	0-0 0/0 7:33	0-0 0/-1 18:55	0-0 0/0 7:38	MIN
1/29 vs. NYI 1/31 @ CAR	MIN	INJ INJ	-	0-0 2/-1 9:35 0-0 1/0 13:14	0-0 1/1 18:00 0-0 0/0 19:05	0-0 3/0 7:06 0-0 0/0 9:34	MIN
2/3 @ NYR	MIN	INJ	-	0-0 2/0 16:03	0-0 1/-1 23:10	0-0 2/0 6:18	MIN
2/6 vs. NJ 2/8 vs. PHI	MIN	INJ INJ	-	0-0 2/0 8:16 0-0 1/0 6:28	0-0 0/-2 15:58 0-0 1/-1 20:46	0-0 0/-2 5:38 0-0 2/0 7:36	MIN
2/10 @ TB	MIN	INJ	-	0-0 1/0 8:19	0-1 1/0 23:15	0-0 3/0 8:49	MIN
2/11 vs. CHI 2/15 @ ANA	MIN	INJ INJ	-	0-0 1/0 9:18 0-1 0/0 8:31	0-0 1/0 19:33 1-0 1/1 22:34	0-0 0/0 8:36 0-0 1/-1 7:17	MIN
2/16 @ LA	MIN	INJ	-	0-0 0/0 8:10	0-0 1/-1 22:32	0-0 3/0 7:54	MIN
2/19 @ PHX	MIN	INJ	-	0-0 2/-1 8:39 0-0 0/0 7:04	0-0 0/0 25:34 0-0 0/-1 17:58	DND	MIN
2/21 @ SJ 2/24 vs. COL	MIN	INJ INJ	-	0-0 0/0 7:04	0-1 0/2 20:10	0-0 1/0 6:42	MIN
2/26 @ WSH	MIN	INJ	-	0-0 0/0 5:38	0-1 1/2 19:12	0-0 1/0 5:30	MIN
2/28 vs. CAR 3/3 vs. FLA	MIN	DND 1-0 2/0 9:41	MIN	0-0 2/-1 10:01 0-1 1/0 8:44	0-0 1/0 22:51 Traded to N.J	0-0 1/-1 9:29 0-1 3/0 8:45	MIN 0-0 1/0 15:29
3/6 vs. MTL	MIN	0-0 2/0 8:49	MIN	0-0 0/0 6:32	-	0-0 0/0 5:54	MIN
3/8 vs. CGY 3/10 @ COL	MIN	0-1 1/1 9:22 0-0 1/0 11:10	MIN DND	1-0 1/1 6:52 0-0 0/0 9:44	:	0-1 1/1 6:12 0-0 2/0 8:59	MIN MIN
3/12 @ EDM	MIN	1-0 3/0 12:19	DND	0-0 2/-1 10:44	-	0-0 0/-1 9:14	MIN
3/14 @ BUF	0-0 2/0 18:02	0-0 1/0 2:58	0-0 2/0 19:00	0-0 1/-1 6:58	-	0-0 1/0 6:30	MIN
3/16 vs. WSH 3/17 @ PIT	0-0 1/-1 14:34 0-0 2/0 17:41	INJ INJ	1-0 2/2 21:50 0-0 0/0 20:39	0-0 0/1 11:07 0-1 2/-1 7:37	-	0-0 0/0 11:15 1-0 2/-1 6:22	MIN
3/20 vs. DET	MIN	INJ	0-0 1/-2 19:47	0-0 1/0 9:13	-	0-0 1/0 8:52	MIN
3/21 @ TB 3/24 @ MTI	MIN	INJ INJ	0-0 1/-1 18:57 0-0 0/-2 15:05	0-0 0/0 8:09 0-0 1/0 7:58	-	0-0 2/0 7:41 0-0 1/0 8:13	MIN
3/26 vs. NYR	MIN	0-0 5/-1 12:35	0-2 1/2 18:43	0-0 1/-1 7:11	-	0-0 1/-1 6:56	MIN
3/28 vs. 0TT 4/1 vs. BUF	MIN	0-0 0/0 13:16 0-0 2/0 15:13	0-0 1/1 16:36 0-0 0/0 7:03	0-0 1/0 8:41 0-0 0/0 12:53	-	0-1 0/1 8:18 0-0 2/0 10:10	MIN
4/1 VS. BUF 4/3 @ FLA	MIN	0-0 3/0 9:29	INJ	0-0 1/0 5:32		0-0 2/0 5:39	MIN
4/5 @ WSH	MIN	1-0 2/1 11:17	INJ INJ	0-0 0/0 6:48	-	0-0 0/0 6:06	MIN
4/7 vs. WSH 4/9 vs. FLA	MIN MIN	0-0 2/0 10:00 0-0 2/0 12:16	INJ INJ	0-0 0/0 8:44] [0-0 2/0 7:45 0-0 1/0 6:33	MIN
4/11 vs. TB	MIN	0-0 0/0 11:35	INJ	0-0 0/0 8:08	-	0-0 1/0 7:28	MIN

Goals-Assists Shots-Plus/Minus Time-On-Ice, DND-Did Not Dress, INJ-Injured, SUS-Suspended, MIN-Minor Leagues

Data (Our	#39 ENSTROM	#40 WILSON	#41 MOTZKO	#42 CRABB	#46 MACHACEK	#47 PEVERLEY	#48 VALABIK
Date/Opp. 10/10 vs. WSH	0-1 1/0 21:46	MIN	MIN	MIN	MIN	FEVERLET	MIN
10/11 @ FLA	0-0 1/-2 20:26	MIN	MIN	MIN	MIN	-	MIN
10/14 vs. MIN	0-0 1/-2 21:57	MIN	MIN	MIN	MIN	-	MIN
10/16 vs. NJ	0-0 0/0 19:47	MIN	MIN	MIN	MIN	-	MIN
10/18 vs. BUF	0-0 2/1 25:49	MIN	MIN	MIN	MIN	-	MIN MIN
10/21 @ TB 10/24 @ DET	0-0 1/-1 23:27 0-0 4/2 20:50	MIN	MIN	MIN	MIN	-	MIN
10/25 @ BOS	0-0 0/0 21:56	MIN	MIN	MIN	MIN	-	MIN
10/28 vs. PHI	0-0 0/-1 25:06	MIN	MIN	MIN	MIN	-	MIN
10/30 @ NYR	0-0 1/0 24:41	MIN	MIN	MIN	MIN	-	MIN
11/1 @ NJ 11/2 vs. FLA	0-0 0/-1 21:58 0-1 0/-1 25:45	MIN	MIN	MIN	MIN MIN	-	MIN
11/6 vs. NYI	1-2 1/2 28:07	MIN	MIN	MIN	MIN	_	0-0 0/-1 9:10
11/7 @ BUF	0-1 0/1 21:40	MIN	MIN	MIN	MIN	-	0-0 1/0 12:54
11/9 @ CAR	0-0 2/2 23:02	MIN	MIN	MIN	MIN	-	0-0 0/1 15:19
11/14 vs. CAR 11/16 @ PHI	0-0 0/1 23:41 0-0 2/-1 26:32	MIN MIN	MIN MIN	MIN	MIN MIN	-	0-0 0/1 12:27 0-0 0/0 14:22
11/16 @ PHI 11/20 vs. PIT	0-0 2/-1 26:32	MIN	MIN	MIN	MIN	-	DND
11/22 vs. CBJ	0-0 1/0 24:21	MIN	MIN	DND	MIN	-	DND
11/25 @ TOR	0-0 2/1 20:32	MIN	MIN	DND	MIN	-	DND
11/26 @ WSH	0-0 1/0 22:50	MIN	MIN	DND	MIN	-	DND
11/28 vs. NSH 11/30 vs. STL	0-0 3/-2 24:49 0-0 2/0 23:12	MIN MIN	MIN	0-0 3/0 9:21 0-0 1/1 10:25	MIN MIN	-	DND
12/2 @ MTL	0-0 2/0 23.12	MIN	MIN	0-0 0/0 11:42	MIN	_	0-0 0/0 12:40
12/3 @ OTT	0-0 2/0 22:31	MIN	MIN	0-1 1/0 8:50	MIN	-	0-0 0/0 11:28
12/6 @ NYI	0-0 1/3 21:31	MIN	MIN	0-1 0/1 12:59	MIN	-	0-0 0/0 14:17
12/10 vs. NYR	0-0 0/-1 21:50	MIN	MIN	1-0 1/1 13:08	MIN	-	0-1 0/1 14:39
12/12 vs. BOS 12/13 @ BOS	0-0 0/0 20:36	MIN	MIN	0-0 2/-2 9:51 0-0 1/0 11:10	MIN	-	0-1 1/-3 17:24 0-0 0/0 12:59
12/16 @ OTT	0-1 0/2 22:26 0-1 1/0 23:46	MIN	MIN	0-0 1/0 11:10	MIN	_	0-0 0/0 12:33
12/18 vs. PIT	0-0 0/-2 23:24	MIN	MIN	0-0 1/0 15:15	MIN	-	0-0 0/-1 16:20
12/20 vs. TB	0-0 1/1 23:48	MIN	MIN	1-0 3/0 11:45	MIN	-	0-1 1/2 11:36
12/22 vs. TOR	0-0 1/0 20:02	MIN	MIN	0-0 1/0 10:42 0-0 0/1 14:10	MIN	-	0-1 2/0 17:03
12/23 @ NYI 12/26 vs. CAR	0-0 0/1 21:34	MIN	MIN	0-0 0/1 14:10 0-0 1/-1 11:09	MIN MIN		0-1 2/0 13:28 0-0 0/-1 16:20
12/28 vs. BOS	0-0 0/0 21:33	MIN	MIN	0-0 3/0 12:48	MIN	-	0-0 0/-1 18:04
12/30 @ TOR	0-0 0/0 19:46	MIN	MIN	0-1 0/1 9:07	MIN	-	0-0 0/1 12:27
12/31 @ CAR	0-0 1/0 23:06	MIN	MIN	0-0 2/0 14:34	MIN	-	0-0 0/-1 15:47
1/2 vs. VAN 1/4 vs. TB	0-0 0/0 25:38 0-0 2/1 22:00	MIN MIN	MIN	1-0 1/-1 13:56 0-0 0/-1 13:18	MIN MIN	-	0-0 1/0 14:43
1/4 VS. 1B 1/6 @ PIT	0-0 2/1 22:00	MIN	MIN	0-0 1/0 15:39	MIN	_	0-0 2/-1 13:17
1/8 @ NJ	0-0 0/3 23:44	MIN	MIN	0-1 3/1 15:10	MIN	-	0-0 0/0 16:44
1/10 @ FLA	0-0 1/-1 21:11	MIN	MIN	0-0 1/-3 13:36	MIN	DND	0-0 0/-1 16:23
1/14 vs. OTT	0-0 1/0 19:27	MIN	MIN	0-0 0/0 12:16 DND	MIN MIN	0-0 1/0 18:53 1-2 4/2 20:28	0-0 0/0 15:33 0-0 0/0 16:02
1/16 vs. TOR 1/17 @ NSH	0-0 1/1 25:20 0-1 1/1 19:37	MIN	MIN	DND	MIN	0-3 3/3 17:52	0-0 0/0 16:02
1/20 vs. MTL	0-0 1/0 21:26	MIN	MIN	DND	MIN	1-0 2/1 21:27	0-0 0/2 14:47
1/21 @ PHI	0-0 2/-3 24:01	MIN	MIN	0-0 1/0 12:25	MIN	0-1 3/0 19:03	0-0 0/0 12:49
1/27 @ DAL	0-0 2/-1 21:57	MIN	MIN MIN	0-0 1/0 11:28	MIN MIN	0-0 1/-2 18:42 1-2 3/-2 21:10	0-0 2/-1 15:55 0-0 0/-2 13:05
1/29 vs. NYI 1/31 @ CAR	0-1 1/0 24:39 0-0 0/0 23:21	MIN MIN	0-0 1/0 10:07	0-0 1/0 9:27 MIN	MIN	0-0 1/-2 20:29	DND
2/3 @ NYR	0-0 0/0 23.21	MIN	1-0 3/1 13:06	MIN	MIN	0-0 0/-1 20:35	DND
2/6 vs. NJ	0-0 3/-1 21:36	MIN	0-0 0/-1 11:50	MIN	MIN	0-1 1/-1 20:28	DND
2/8 vs. PHI	0-0 0/-1 23:22	MIN	0-0 3/0 13:23	MIN	MIN	0-0 4/0 19:18	0-0 0/0 12:57
2/10 @ TB 2/11 vs. CHI	0-0 0/0 24:57 0-0 5/0 19:20	MIN	0-0 0/1 8:20 0-0 1/0 13:09	MIN MIN	MIN MIN	0-1 3/2 17:27 0-0 1/-1 18:26	DND DND
2/15 @ ANA	0-0 3/0 19.20	MIN	MIN	MIN	MIN	1-0 4/2 17:32	DND
2/16 @ LA	0-1 1/0 25:38	MIN	MIN	MIN	MIN	0-1 1/0 19:24	DND
2/19 @ PHX	0-0 2/1 27:10	MIN	MIN	MIN	MIN	0-1 2/1 19:44	DND
2/21 @ SJ	0-0 0/-1 21:00	MIN	MIN	MIN	MIN	0-0 2/0 16:56	0-0 0/0 13:54 0-0 1/1 14:42
2/24 vs. COL 2/26 @ WSH	1-1 2/1 25:48 0-1 1/2 25:46	MIN MIN	MIN MIN	MIN MIN	MIN MIN	1-1 1/2 19:32 1-0 1/1 19:16	0-0 0/-1 13:55
2/28 vs. CAR	0-0 0/0 27:49	MIN	MIN	MIN	MIN	2-0 5/2 17:07	0-0 0/0 15:47
3/3 vs. FLA	0-1 2/-1 24:00	MIN	MIN	MIN	MIN	0-0 3/0 20:20	0-0 0/0 19:18
3/6 vs. MTL	0-0 2/1 27:48	MIN	MIN	MIN	MIN	1-0 2/1 21:29	0-0 1/0 17:20
3/8 vs. CGY 3/10 @ COL	1-0 2/1 25:16	MIN	MIN	MIN	MIN MIN	0-1 1/1 17:17 1-0 2/1 19:27	0-0 1/-1 15:24
3/12 @ EDM	0-0 1/2 21:58 0-1 2/0 25:28	MIN	MIN	MIN	MIN	0-0 5/-1 20:29	0-0 0/-1 19:24
3/14 @ BUF	0-2 2/2 26:55	MIN	MIN	MIN	MIN	0-0 0/1 23:09	0-0 0/-3 17:10
3/16 vs. WSH	1-1 2/-1 24:03	MIN	MIN	MIN	0-0 0/0 7:21	0-1 1/0 18:45	0-0 0/0 17:05
3/17 @ PIT	0-0 1/1 27:58	MIN	MIN	MIN	0-0 1/0 9:02	0-0 1/0 20:07	0-0 0/-2 15:58
3/20 vs. DET 3/21 @ TB	0-1 3/-2 23:13 0-2 2/1 26:32	MIN MIN	MIN	0-1 0/0 11:35 0-0 1/0 11:45	MIN MIN	0-0 3/-2 17:02 0-0 2/1 16:44	INJ INJ
3/24 @ MTL	0-2 2/1 26:32	MIN	MIN	1-0 2/0 13:38	MIN	0-2 0/2 16:59	INJ
3/26 vs. NYR	0-1 2/2 27:18	MIN	MIN	MIN	MIN	0-1 1/0 18:27	INJ
3/28 vs. 0TT	1-2 1/1 26:12	MIN	MIN	MIN	MIN	0-1 0/2 15:00	INJ
4/1 vs. BUF	0-0 0/2 27:52	MIN	MIN	MIN	MIN MIN	0-0 1/2 15:17 2-0 6/2 18:24	INJ 0-0 0/0 16:43
4/3 @ FLA 4/5 @ WSH	0-0 0/1 23:19	MIN	MIN	MIN MIN	MIN	0-1 2/1 16:59	0-0 0/-2 17:12
4/7 vs. WSH	0-1 0/-3 22:29	0-0 2/0 14:51	MIN	MIN	MIN	1-0 1/-1 21:44	0-0 0/0 17:21
4/9 vs. FLA	0-1 0/1 24:20	0-0 2/-1 16:58	MIN	MIN	MIN	0-0 0/-1 15:08	0-0 0/-1 15:56
4/11 vs. TB	0-1 0/2 19:03	MIN	MIN	MIN	MIN	0-2 1/0 17:24	0-0 0/0 17:26

Goals-Assists Shots-Plus/Minus Time-On-Ice, DND-Did Not Dress, INJ-Injured, MIN-Minor Leagues

Date/Opp.	#49 STUART	#50 LAVALLEE	#51 LEHMAN	#1 HEDBERG	#30 TURPLE	#31 PAVELEC	#32 LEHTONEN
10/10 vs. WSH	MIN	MIN	MIN	DNP	MIN	MIN	4-43 W 60
10/11 @ FLA	MIN	MIN	MIN	0/1 4	MIN	MIN	3-38 0 60
10/14 vs. MIN	MIN	MIN	MIN	DNP	MIN	MIN	4-26 L 58
10/16 vs. NJ	MIN	MIN	MIN	DNP	MIN	MIN	1-35 L 59
10/18 vs. BUF	MIN	MIN	MIN	DNP DNP	MIN	MIN	2-30 W 65
10/21 @ TB 10/24 @ DET	MIN	MIN	MIN	DNP	MIN	MIN	3-38 0 61 4-45 L 60
10/24 @ DE1 10/25 @ BOS	MIN	MIN	MIN	5-33 L 59	MIN	MIN	DNP
10/28 vs. PHI	MIN	MIN	MIN	DNP	MIN	MIN	7-31 L 60
10/30 @ NYR	MIN	MIN	MIN	DNP	MIN	MIN	3-33 L 58
11/1 @ NJ	MIN	MIN	MIN	6-26 L 40	MIN	0/6 20	INJ
11/2 vs. FLA	MIN	MIN	MIN	DNP	MIN	3-21 W 60	INJ
11/6 vs. NYI	MIN	MIN	MIN	DNP 4-32 W 61	MIN	3-27 W 60	INJ
11/7 @ BUF 11/9 @ CAR	MIN	MIN	MIN MIN	2-37 W 60	MIN MIN	DNP DNP	INJ INJ
11/14 vs. CAR	MIN	MIN	MIN	2-29 W 60	MIN	DNP	INJ
11/16 @ PHI	MIN	MIN	MIN	4-32 L 59	MIN	DNP	INJ
11/20 vs. PIT	MIN	MIN	MIN	DNP	MIN	3-31 L 59	INJ
11/22 vs. CBJ	MIN	MIN	MIN	DNP	MIN	1-30 L 59	INJ
11/25 @ TOR	MIN	MIN	MIN	3-35 W 60	MIN	DNP	INJ
11/26 @ WSH	MIN	MIN	MIN	DNP	MIN	5-33 L 58	INJ
11/28 vs. NSH 11/30 vs. STL	MIN	MIN	MIN MIN	4-26 0 62 DNP	MIN MIN	DNP 3-46 L 59	INJ INJ
11/30 VS. STL 12/2 @ MTL	MIN	MIN	MIN	4-32 I 59	MIN	3-46 L 59 DNP	INJ INJ
12/3 @ OTT	MIN	MIN	MIN	DNP	MIN	5-34 L 60	INJ
12/6 @ NYI	MIN	MIN	MIN	1-29 W 60	MIN	DNP	INJ
12/10 vs. NYR	MIN	MIN	MIN	3-33 0 60	MIN	DNP	INJ
12/12 vs. BOS	DND	MIN	MIN	4-20 L 43	MIN	3/5 17	INJ
12/13 @ BOS	0-0 2/1 8:39	MIN	MIN	4-29 L 58	MIN	DNP	INJ
12/16 @ OTT	MIN	MIN	MIN 0-0 0/0 3:03	DNP 0/6 31	MIN	1-29 W 60	INJ
12/18 vs. PIT 12/20 vs. TB	MIN	MIN	IN.I	DNP	MIN	5-13 L 28 MIN	INJ 3-39 W 60
12/20 VS. 1B 12/22 VS. TOR	MIN	MIN	INJ	DNP	MIN	MIN	5-37 L 59
12/22 V3. TOTT	MIN	MIN	INJ	2-25 W 60	MIN	MIN	DNP
12/26 vs. CAR	MIN	MIN	INJ	5-39 L 59	MIN	MIN	DNP
12/28 vs. BOS	MIN	MIN	INJ	DNP	MIN	MIN	2-28 L 59
12/30 @ TOR	MIN	MIN	INJ	4-47 0 60	MIN	MIN	DNP
12/31 @ CAR	MIN	MIN	INJ	DNP	MIN	MIN	3-28 L 59
1/2 vs. VAN	MIN	MIN	INJ MIN	DNP DNP	MIN MIN	MIN	3-38 W 65 4-35 L 60
1/4 vs. TB 1/6 @ PIT	MIN	MIN	MIN	DNP	MIN	MIN	3-29 59
1/8 @ NJ	MIN	MIN	MIN	DNP	MIN	MIN	0-29 W 60
1/10 @ FLA	MIN	MIN	MIN	1/2 8	MIN	MIN	7-27 L 52
1/14 vs. 0TT	MIN	MIN	MIN	DNP	MIN	MIN	3-30 L 59
1/16 vs. TOR	MIN	MIN	MIN	3/8 20	MIN	MIN	0-9 W 44
1/17 @ NSH	MIN	MIN	MIN	DNP	MIN	MIN	2-33 W 60
1/20 vs. MTL 1/21 @ PHI	MIN	MIN	MIN	DNP DNP	MIN	MIN	2-36 W 60 4-32 L 59
1/27 @ DAL	MIN	MIN	MIN	DNP	MIN	MIN	2-33 L 59
1/29 vs. NYI	MIN	MIN	MIN	1-18 L 45	MIN	MIN	4-15 13
1/31 @ CAR	0-0 3/0 11:53	MIN	MIN	DNP	MIN	MIN	2-40 L 60
2/3 @ NYR	0-0 0/0 11:18	MIN	MIN	DNP	MIN	MIN	1-40 W 65
2/6 vs. NJ	0-0 2/-2 11:08	MIN	MIN	0/7 31	MIN	MIN	5-24 L 28
2/8 vs. PHI	0-0 2/0 13:11	MIN	MIN	3-23 L 58 DNP	MIN	MIN	DNP
2/10 @ TB 2/11 vs. CHI	1-0 2/0 13:12 0-0 2/0 11:59	MIN	MIN MIN	DNP	MIN MIN	MIN	1-41 W 60 2-27 L 59
2/11 VS. CHI 2/15 @ ANA	1-1 5/2 13:36	DND	MIN	DNP	MIN	MIN	4-35 W 60
2/16 @ LA	1-0 4/0 13:35	DND	MIN	6-45 W 65	MIN	MIN	DNP
2/19 @ PHX	0-0 2/0 14:15	0-0 0/-1 6:55	MIN	DNP	MIN	MIN	3-40 0 64
2/21 @ SJ	0-0 1/0 14:29	0-0 1/0 6:24	MIN	DNP	MIN	MIN	3-31 L 59
2/24 vs. COL	0-0 1/-1 10:19	DND	MIN	DNP	MIN	MIN	3-33 W 60
2/26 @ WSH 2/28 vs. CAR	0-0 1/0 12:03 0-0 1/0 12:58	MIN	MIN MIN	DNP DNP	MIN MIN	MIN MIN	4-40 L 59 3-35 W 60
3/3 vs. FLA	0-0 1/0 12:56	MIN	MIN	DNP	MIN	MIN	4-34 59
3/6 vs. MTL	0-0 2/0 8:22	MIN	MIN	DNP	MIN	MIN	0-25 W 60
3/8 vs. CGY	0-0 2/0 13:27	MIN	MIN	DNP	MIN	MIN	2-29 W 60
3/10 @ COL	0-0 2/0 13:29	MIN	MIN	DNP	MIN	MIN	0-35 W 60
3/12 @ EDM	0-0 1/1 14:46	MIN	MIN	3-32 W 64	MIN	MIN	DNP
3/14 @ BUF	0-1 3/0 14:31	MIN	MIN	DNP	MIN	MIN	3-37 W 64
3/16 vs. WSH	0-0 1/2 11:49	MIN	MIN MIN	DNP 6-31 L 60	MIN	MIN	1-50 W 60
3/17 @ PIT 3/20 vs. DET	0-0 1/-1 11:37 1-0 1/0 13:49	MIN	MIN	DNP	MIN	MIN	DNP 6-38 L 60
3/20 VS. DE1 3/21 @ TB	0-0 2/0 13:59	MIN	MIN	3-29 W 65	MIN	MIN	DNP
3/24 @ MTL	0-0 2/0 13:33	MIN	MIN	DNP	MIN	MIN	6-22 L 60
3/26 vs. NYR	0-0 1/0 11:55	MIN	MIN	3-17 W 45	MIN	MIN	1-10 20
3/28 vs. 0TT	0-0 2/0 10:27	MIN	MIN	3-21 W 60	DNP	MIN	INJ
4/1 vs. BUF	0-0 1/0 11:03	MIN	MIN	2-32 W 64	DNP	MIN	INJ
4/3 @ FLA	0-0 0/0 15:46	MIN	MIN	1-36 W 60	DNP	MIN	INJ
4/5 @ WSH 4/7 vs. WSH	0-0 0/-1 10:29 0-0 0/0 11:18	MIN	MIN	5-32 L 59 DNP	MIN MIN	DNP 4-26 L 59	INJ INJ
4/7 vs. wsh 4/9 vs. FLA	0-0 0/0 11:18	MIN	MIN	3-31 L 58	MIN	4-26 L 59 DND	DNP
4/11 vs. TB	1-0 2/1 12:10	MIN	MIN	DNP	MIN	DND	2-35 W 59

Goals-Assists Shots-Plus/Minus Time-On-Ice, DND-Did Not Dress, INJ-Injured, SUS-Suspended, MIN-Minor Leagues; Goalies: Goals Allowed-Shots Decision Minutes

GAME-BY-GAME ATTENDANCE

		ATTENUANGE				
NO.	DAY	DATE	OPPONENT	ATTENDANCE	TOTAL	SELLOUT
1	Fri.	Oct. 10	Washington	18,545	18,545	1
2	Tues.	Oct. 14	Minnesota	11,843	30,388	
3	Thurs.	Oct. 16	New Jersey	11,293	41,681	
4	Sat.	Oct. 18	Buffalo	14,091	55,772	
5	Tues.	Oct. 28	Philadelphia	13,207	68,979	
6	Sun.	Nov. 2	Florida	10,584	79,563	
7	Thurs.	Nov. 6	NY Islanders	14,122	93,685	
8	Fri.	Nov. 14	Carolina	16,128	109,813	
9	Thurs.	Nov. 20	Pittsburgh	13,391	123,204	
10	Sat.	Nov. 22	Columbus	15,561	138,765	
11	Fri.	Nov. 28	Nashville	15,022	153,787	
12	Sun.	Nov. 30	St. Louis	14,078	167,865	
13	Wed.	Dec. 10	NY Rangers	13,704	181,569	
14	Fri.	Dec. 12	Boston	15,818	197,387	
15	Thurs.	Dec. 18	Pittsburgh	15,124	212,511	
16	Sat.	Dec. 20	Tampa Bay	14,395	226,906	
17	Mon.	Dec. 22	Toronto	16,413	243,319	
18	Fri.	Dec. 26	Carolina	16,012	259,331	
19	Sun.	Dec. 28	Boston	16,835	276,166	
20	Fri.	Jan. 2	Vancouver	14,902	291,068	
21	Sun.	Jan. 4	Tampa Bay	10,750	301,818	
22	Wed.	Jan. 14	Ottawa	14,163	315,981	
23	Fri.	Jan. 16	Toronto	15,619	331,600	
24	Tues.	Jan. 20	Montreal	13,076	344,676	
25	Thurs.	Jan. 29	NY Islanders	15,200	359,876	
26	Fri.	Feb. 6	New Jersey	17,069	376,945	
27	Sun.	Feb. 8	Philadelphia	14,175	391,120	
28	Wed.	Feb. 11	Chicago	14,029	405,149	
29	Tues.	Feb. 24	Colorado	12,101	417,250	
30	Sat.	Feb. 28	Carolina	17,796	435,046	
31	Tues.	Mar. 3	Florida	10,329	445,375	
32	Fri.	Mar. 6	Montreal	14,813	460,188	
33	Sun.	Mar. 8	Calgary	13,469	473,657	
34	Mon.	Mar. 16	Washington	13,336	486,993	
35	Fri.	Mar. 20	Detroit	18,545	505,538	2
36	Thurs.	Mar. 26	NY Rangers	13,157	518,695	
37	Sat.	Mar. 28	Ottawa	17,053	535,748	
38	Wed.	Apr. 1	Buffalo	15,038	550,786	
39	Tues.	Apr. 7	Washington	16,027	566,813	
40	Thurs.	Apr. 9	Florida	15,738	582,551	
41	Sat.	Apr. 11	Tampa Bay	17,122	599,673	

Avg. 14,626

2008-09 SEASON-IN-REVIEW GOALS & SHOTS BY PERIOD

	THRASHERS GOALS	OPPONENTS GOALS	THRASHERS SHOTS	OPPONENTS SHOTS
Game/Date/Opp. 1 10/10 WSH	1 2 3 OT T	1 2 3 OT T 1 3 0 - 4	1 2 3 OT T	1 2 3 OT T
2 10/11 @ FLA	1 1 0 0 2	1 1 0 1 3	16 12 5 0 33	8 9 18 4 39
3 10/14 MIN 4 10/16 NJ	0 1 1 - 2 0	1 0 3 - 4 0 1 0 - 1	9 7 10 - 26 8 7 10 - 25	6 15 5 - 26 7 21 7 - 35
5 10/18 BUF	2 0 0 0 3	0 1 1 0 2	19 11 4 3 37	6 13 9 2 30
6 10/21 @ TB 7 10/24 @ DET	0 0 2 0 2 1 0 2 - 3	1 1 0 1 3 2 2 1 - 5	5 13 15 0 33 11 10 12 - 33	18 10 8 2 38 12 17 17 - 46
8 10/25 @ BOS	2 1 1 - 4	0 3 2 - 5	16 6 10 - 32	7 18 8 - 33
9 10/28 PHI 10 10/30 @ NYR	0 0 0 - 0 1 0 1 - 2	1 2 4 - 7 1 0 2 - 3	6 9 9 - 24 8 9 12 - 29	4 13 14 0 31 10 14 9 33
11 11/1 @ NJ	0 0 1 - 1	1 5 0 - 6	4 6 10 - 20	12 14 6 - 32
12 11/2 FLA 13 11/6 NYI	1 3 1 - 5 1 0 3 - 4	0 2 1 - 3 1 2 0 - 3	15 9 7 - 31 9 6 12 - 27	4 11 6 - 21 11 7 9 - 27
14 11/7 @ BUF	1 2 1 1 5	2 2 0 0 4	7 12 4 3 26	12 12 8 0 32
15 11/9 @ CAR 16 11/14 CAR	0 4 1 - 5 1 1 1 1 - 3	0 2 0 - 2 0 1 1 - 2	10 9 3 - 22 8 9 8 - 25	15 11 11 - 37 11 8 10 - 29
17 11/16 @ PHI 18 11/20 PIT	0 1 2 - 3 1 1 0 - 2	2 1 1 - 4 1 1 - 3	4 7 21 - 32 5 6 12 - 23	18 10 4 - 32 8 16 7 - 31
19 11/22 CBJ	0 0 0 - 0	1 0 1 - 2	4 5 6 - 15	7 13 11 - 31
20 11/25 @ TOR 21 11/26 @ WSH	1 3 2 - 6 1 1 1 - 3	0 1 2 - 3 3 1 1 - 5	13 10 7 - 30 4 9 5 - 18	12 13 10 - 35 11 12 10 - 33
22 11/28 NSH	1 1 1 - 3	1 1 1 1 4	10 8 7 0 25	4 7 13 2 26
23 11/30 STL 24 12/2 @ MTL	2 0 0 - 2 0 0 4 - 4	1 1 2 - 4 1 2 2 - 5	12 7 11 - 30 6 8 12 - 26	15 14 18 - 47 12 9 12 - 33
25 12/3 @ OTT	1 0 0 - 1	3 1 1 - 5	8 10 5 - 23	19 8 7 - 34
26 12/6 @ NYI 27 12/10 NYR	1 2 2 - 5 0 1 1 0 2	0 1 1 1 3	6 6 5 - 17 9 12 8 0 29	11 13 8 1 33
28 12/12 BOS 29 12/13 @ BOS	1 0 2 - 3 1 0 1 - 2	4 0 3 - 7 2 1 1 - 4	10 13 10 - 33 7 5 10 - 22	8 11 6 - 25 14 7 8 - 29
30 12/16 @ OTT	1 0 3 - 4	0 0 1 - 1	7 8 10 - 25	10 11 8 - 29
31 12/18 PIT 32 12/20 TB	1 1 1 - 3 3	2 3 1 - 6 2 0 1 - 3	9 10 12 - 31 11 13 6 - 30	6 9 5 - 20 7 8 24 - 39
33 12/22 TOR	0 1 1 - 2	2 1 3 - 6	6 6 9 - 21	18 12 8 - 38
34 12/23 @ NYI 35 12/26 CAR	1 1 2 - 4 1 2 1 - 4	0 1 1 - 2 1 1 1 3 - 5	5 14 8 - 27 9 17 5 - 31	10 7 8 - 25 14 10 15 - 39
36 12/28 BOS 37 12/30 @ TOR	1 0 0 - 1 2 0 1 0 3	0 1 1 - 2 1 2 0 1 4	10 11 12 - 33 8 13 11 0 32	14 10 4 - 28 16 18 12 1 47
38 12/31 @ CAR	1 0 0 - 1	1 1 1 - 3	5 8 8 - 21	10 12 6 - 28
39 1/2 VAN 40 1/4 TB	1 1 1 0 4 0 0 1 - 1	1 1 1 0 3 1 1 1 2 - 4	6 14 13 4 37 7 11 10 - 28	11 15 11 1 38 13 10 12 - 35
41 1/6 @ PIT	0 0 1 - 1	1 2 0 - 3	5 9 14 - 28	14 8 7 - 29
42 1/8 @ NJ 43 1/10 @ FLA	0 3 1 - 4 1 1 2 1 - 4	0 0 0 - 0 3 0 5 - 8	9 10 5 - 24 12 12 8 - 32	6 13 10 - 29 11 8 10 - 29
44 1/14 OTT 45 1/16 TOR	2 0 0 - 2 0 2 1 1 4	2 1 0 - 3 3 0 0 0 3	11 12 8 - 31 8 17 9 4 38	16 5 9 - 30 8 3 6 0 17
46 1/17 @ NSH	4 1 2 - 7	0 1 1 - 2	13 9 10 - 32	10 12 11 - 33
47 1/20 MTL 48 1/21 @ PHI	2 1 1 - 4 0 0 3 - 3	0 2 0 - 2 2 1 2 - 5	11 7 6 - 24 9 12 10 - 31	9 9 18 - 36 14 9 10 - 33
49 1/27 @ DAL	0 0 0 - 0	1 1 0 - 2	6 6 13 - 25	11 14 8 - 33
50 1/29 NYI 51 1/31 @ CAR	0 0 4 - 4 0 0 - 0	4 0 1 - 5 2 0 0 - 2	8 14 15 - 37 4 11 4 - 19	20 10 3 - 33 21 11 8 - 40
52 2/3 @ NYR 53 2/6 NJ	0 0 1 0 2	0 0 1 0 1 3 2 0 - 5	6 6 9 1 22 4 10 18 - 32	13 8 17 2 40
54 2/8 PHI	0 0 2 - 2	1 1 1 - 3	12 9 10 - 31	12 5 6 - 23
55 2/10 @ TB 56 2/11 CHI	1 1 1 - 3 0 1 0 - 1	1 0 0 - 1 0 2 1 - 3	6 11 7 - 24 7 14 16 - 37	11 13 17 - 41 7 13 8 - 28
57 2/15 @ ANA	2 4 2 - 8	1 1 2 - 4	19 16 8 - 43	11 6 18 - 35
58 2/16 @ LA 59 2/19 @ PHX	4 1 1 0 7 1 1 1 0 3	2 1 3 0 6 1 2 0 0 4	12 9 4 2 27 3 10 7 2 22	9 15 19 2 45 9 17 8 6 40
60 2/21 @ SJ 61 2/24 COL	0 0 1 - 1 3 1 0 - 4	0 0 3 - 3 1 1 1 - 3	5 7 11 - 23 10 12 4 - 26	7 12 12 - 31 14 10 9 - 33
62 2/26 @ WSH	1 1 1 - 3	2 1 1 - 4	10 7 7 - 24	12 18 10 - 40
63 2/28 ČAR 64 3/3 FLA	0 1 4 - 5 2 0 1 - 3	2 0 1 - 3 1 3 0 - 4	6 11 15 - 32 12 7 11 - 30	12 11 12 - 35 10 18 6 - 34
65 3/6 MTL	1 0 1 - 2	0 0 0 - 0	11 9 8 - 28	8 5 12 - 25
66 3/8 CGY 67 3/10 @ COL	2 1 2 - 5 0 2 1 - 3	1 0 1 - 2 0 0 0 - 0	4 9 7 - 20 11 13 12 - 36	9 6 14 - 29 9 10 16 - 35
68 3/12 @ EDM	2 1 0 1 4	1 2 0 0 3	17 6 7 3 33	14 9 7 2 32
69 3/14 @ BUF 70 3/16 WSH	1 0 2 0 4 2 2 1 - 5	0 3 0 0 3 0 0 1 - 1	10 7 13 2 32 12 9 4 - 25	10 11 13 3 37 14 16 20 - 50
71 3/17 @ PIT 72 3/20 DET	1 1 0 - 2 0 0 3 - 3	2 3 1 - 6 1 2 3 - 6	10 4 6 - 20 11 8 15 - 34	14 14 3 - 31 17 13 8 - 38
73 3/21 @ TB	2 1 0 0 4	0 3 0 0 3	19 3 10 4 36	7 12 9 1 29
74 3/24 @ MTL 75 3/26 NYR	1 1 1 - 3 0 2 2 0 5	1 4 1 - 6 1 3 0 0 4	10 9 6 - 25 14 7 8 1 30	4 10 8 - 22 10 10 4 3 27
76 3/28 OTT	2 3 1 - 6	2 0 1 - 3	11 13 8 - 32	5 7 9 - 21
77 4/1 BUF 78 4/3 @ FLA	1 1 0 1 3 0 1 2 - 3	1 1 0 0 2 0 1 0 - 1	9 9 6 6 30 18 10 4 - 32	8 14 9 1 32 14 11 11 - 36
79 4/5 @ WSH	1 2 1 - 4	1 1 4 - 6	10 7 7 - 24	6 12 15 - 33
80 4/7 WSH 81 4/9 FLA	1 0 1 - 2	0 1 2 - 3	13 6 6 - 25	8 12 11 - 31
82 4/11 TB	2 3 1 - 6	1 0 1 - 2	7 9 10 - 26	13 9 13 - 35

	POWE	R PLAY	PENALTY KI	
Game/Date/Opp.	GF	ATT	GA	ATT
1 10/10 WSH	3	9	2	7
2 10/11 @ FLA	0	5	0	5
3 10/14 MIN	0	4	1	5
4 10/16 NJ	0	5	1	3
5 10/18 BUF	0	6	1	6
6 10/21 @ TB	0	3	1	5
7 10/24 @ DET	1	7	1	4
8 10/25 @ BOS	3	4	2 3 1	5
9 10/28 PHI 10 10/30 @ NYR	0 1	4	3	5 6
10 10/30 @ NTR 11 11/1 @ NJ	0	2	1	5
12 11/2 FLA	1	4	i	3
13 11/6 NYI	i	4	i	5
14 11/7 @ BUF	2	3	2	5 3
15 11/9 @ CAR	1	3	2 0	4
16 11/14 CAR	1	7	2	6
17 11/16 @ PHI	0	2	2 1	3
18 11/20 PIT	1	4	1	4
19 11/22 CBJ	0	2	0	3
20 11/25 @ TOR 21 11/26 @ WSH	1	4	1	5 4
21 11/26 @ WSH	2	3	2	4
22 11/28 NSH	0	4	0	3 4
23 11/30 STL	0	2	2	4
24 12/2 @ MTL 25 12/3 @ OTT	1	3 6	1 2	3
25 12/3 @ OTT 26 12/6 @ NYI	0 1	9	1	2
27 12/10 NYR	Ó	4	Ó	5 1
28 12/12 BOS	2	4	2	3
29 12/13 @ BOS	2	2	2 2 0	3 5
30 12/16 @ OTT	3	6	0	4
31 12/18 PIT	1	5	2	3
32 12/20 TB	1	4	2 2 1	6
32 12/20 TB 33 12/22 TOR	0	2	1	6 5
34 12/23 @ NYI	1	3	0	3
35 12/26 CAR	3	3	1	4
36 12/28 BOS	0 2	5	0 1	5 3
37 12/30 @ TOR	2	4	1	3
38 12/31 @ CAR	1	4	1	4
39 1/2 VAN	1	5	1	3
40 1/4 TB	0	2 4	2 2 0	4
41 1/6 @ PIT 42 1/8 @ NJ	1	5	2	6 7
42 1/8 @ NJ 43 1/10 @ FLA	1	5	0	4
45 1/10 @ PLA 44 1/14 OTT	1	5 2	0 2 1	5
45 1/16 TOR	Ó	4	1	4
46 1/17 @ NSH	0	2	i i	6
47 1/20 MTL	0	3	i i	2
48 1/21 @ PHI	Ö	4	Ö	4
49 1/27 @ DAL	0	2	0	5
50 1/29 NYI	1	4	0	3 2 2
51 1/31 @ CAR	0	3	0	2
52 2/3 @ NYR	0	3	0	2
53 2/6 NJ	0	7	1	6
54 2/8 PHI	2	6	1	4
55 2/10 @ TB	0	3	0 2 0	5 3
56 2/11 ČHI 57 2/15 @ ANA	1	4	2	3
57 2/15 @ ANA 58 2/16 @ LA	2 2	6 3		3 8
59 2/19 @ PHX	1	1	4 1 2	4
60 2/21 @ SJ	i	5	2	4
61 2/24 COL	Ö	5	1	6
62 2/26 @ WSH	ĭ	5 5 3 2		8
63 2/28 CAR	1	3	3 1	4
64 3/3 FLA	0	2	0	3
65 3/6 MTL	1	8	0	5
66 3/8 CGY	1	8	0	5 2
67 3/10 @ COL	1	4	0	2
68 3/12 @ EDM	1	4	1	4
69 3/14 @ BUF	1	6	0	3
70 3/16 WSH	3	4 7	0	4 7
71 3/17 @ PIT	0 2		3 1	4
72 3/20 DET 73 3/21 @ TB	2	6 6	1	5
73 3/21 @ 1B 74 3/24 @ MTL	2	6	2	6
75 3/26 NYR	ó	3	2	10
76 3/28 OTT	0 2	8	2	6
77 4/1 BUF	0	3	2 3 2 2 2 2 0	6
78 4/3 @ FLA	0	3	0	4
79 4/5 @ WSH	ő	6		4 7
80 4/7 WSH	0	6	0	1
81 4/9 FLA	1	5 7	1	8
82 4/11 TB	2	7	1	5

2008-09 SEASON-IN-REVIEW PLAYER TRANSACTIONS

-	-	TRAMO	TOTIONS.
ZIIII	_IIU	IDANG	ACTIONS
ZUUU	-03	INANO	MULIUNG

ZUUO-UU IKAI	19ag i lung
Oct. 9, 2008:	Placed RW Mike Hoffman on Injured Reserve
Oct. 28, 2008:	Activated RW Mike Hoffman from Injured Reserve and assigned him to Chicago (AHL)
Oct. 29, 2008: Nov. 1, 2008:	Placed D Zach Bogosian on Injured Reserve Recalled G Ondrej Pavelec from Chicago (AHL)
Nov. 6, 2008:	Recalled D Boris Valabik from Chicago (AHL)
Nov. 7, 2008:	Assigned LW Brett Sterling to Chicago
Nov. 10, 2008:	Reassigned G Ondrej Pavelec to Chicago (AHL)
Nov. 12, 2008:	Recalled G Ondrej Pavelec from Chicago (AHL)
Nov. 21, 2008:	Recalled RW Joey Crabb from Chicago (AHL); Placed G Kari Lehtonen on Injured Reserve
	retroactive to Oct. 31
Dec. 11, 2008:	Recalled LW Colin Stuart from Chicago (AHL)
Dec. 14, 2008:	Reassigned LW Colin Stuart to Chicago (AHL)
Dec. 18, 2008: Dec. 19, 2008:	Recalled D Scott Lehman from Chicago (AHL) Activated G Kari Lehtonen from Injured Reserve; Reassigned G Ondrej Pavelec to Chicago
Dec. 15, 2006. Dec. 26, 2008:	Activated D Zach Bogosian from Injured Reserve; Placed D Garnet Exelby on Injured Reserve
Jan. 3, 2009:	Assigned D Zach Bogosian to Chicago (AHL) for conditioning; Reassigned D Scott Lehman to Chicago (AHL)
Jan. 10, 2009:	Claimed C Rich Peverley off waivers from Nashville
Jan. 11, 2009:	Named LW Ilya Kovalchuk team captain
Jan. 13, 2009:	Recalled D Zach Bogosian from Chicago; Acquired D Brett Skinner from the NY Islanders for RW Junior Lessard.
Jan. 14, 2009:	Acquired D Clay Wilson and a sixth-round selection in the 2009 NHL Entry Draft from Columbus for RW Jason Williams
Jan. 30, 2009:	Recalled RW Joe Motzko and LW Colin Stuart from Chicago; Reassigned RW Joey Crabb to Chicago (AHL)
Feb. 2, 2009:	Activated D Garnet Exelby from Injured Reserve; Placed C Jim Slater on Injured Reserve
Feb. 12, 2009:	Recalled LW Jordan LaVallee from Chicago (AHL); Reassigned RW Joe Motzko to Chicago (AHL)
Feb. 16, 2009: Feb. 25, 2009:	Acquired a second-round selection in the 2009 NHL Entry Draft and a third-round selection in the 2010 NHL Entry Draft from Montreal for D Mathieu Schneider and a conditional draft choice in 2009 Reassigned LW Jordan LaVallee to Chicago (AHL)
Feb. 27, 2009:	Activated C Jim Slater from Injured Reserve
Mar. 2, 2009:	Acquired D Anssi Salmela from New Jersey for D Niclas Havelid and RW Myles Stoesz; Recalled D Grant Lewis from Chicago (AHL)
Mar. 4, 2009:	Acquired the rights to C Eric O'Dell from Anaheim for C Erik Christensen; Reassigned D Grant Lewis to Chicago (AHL)
Mar. 9, 2009:	Recalled D Anssi Salmela from Chicago (AHL)
Mar. 14, 2009:	Recalled LW Brett Sterling from Chicago (AHL)
Mar. 16, 2009:	Recalled RW Spencer Machacek from Chicago (AHL)
Mar. 19, 2009:	Recalled RW Joey Crabb from Chicago Wolves (AHL); Reassigned RW Spencer Machacek and
Mar. 25, 2009:	LW Brett Sterling to Chicago (AHL) Reassigned RW Joey Crabb to Chicago (AHL)
Mar. 27, 2009:	Recalled G Dan Turple from Chicago (AHL)
April 5, 2009:	Recalled G Ondrej Pavelec from Chicago (AHL); Reassigned G Dan Turple to Chicago (AHL)
April 6, 2009:	Recalled D Clay Wilson from Chicago (AHL)
April 10, 2009:	Reassigned D Clay Wilson to Chicago (AHL)
	ISON TRANSACTIONS
June 4, 2009:	Re-signed D Anssi Salmela
June 8, 2009: June 9, 2009:	Re-signed C Marty Reasoner Signed RW Andrew Kozek
July 1, 2009:	Acquired D Pavel Kubina and C Tim Stepleton from Toronto for D Garnet Exelby and LW Colin Stuar
July 2, 2009:	Signed unrestricted free agent RW Nik Antropov; Re-signed RW Chris Thorburn
July 6, 2009:	Signed unrestricted free agent C Jason Krog; Signed unrestricted free agent G Drew MacIntyre; Signed unrestricted free agent G Peter Mannino
July 7, 2009:	Re-signed D Nathan Oystrick; Re-signed RW Joey Crabb
July 8, 2009:	Re-signed C Jim Slater
July 13, 2009:	Signed unrestricted free agent RW Anthony Stewart; Signed unrestricted free agent D Noah Welch
July 15, 2009:	Re-signed G Kari Lehtonen
July 16, 2009: July 17, 2009:	Re-signed RW Colby Armstrong Re-signed C Tim Stapleton; Re-signed D Grant Lewis; Re-signed D Scott Lehman
July 20, 2009:	Signed LW Evander Kane
July 21, 2009:	Re-Signed D Boris Valabik
July 27, 2009:	Signed LW Michael Forney
July 30, 2009:	Signed unrestricted free agent LW Josh Gratton; Signed unrestricted D Mike Vernace

MAN-GAMES LOST DUE TO INJURY

PLAYER	INJURY	DATES MISSED	GAMES MISSED
Zach Bogosian	Fibula	10/30-12/30	28
Erik Christensen*	Shoulder	12/3-13	5
Garnet Exelby	Leg	12/18-1/31	21
Ron Hainsey	Lower Body	3/17	1
Mike Hoffman	Hand	10/10-25	8
Ilya Kovalchuk	Upper Body	3/14-17	3
Scott Lehman	Upper Body	12/20-1/2	8
Kari Lehtonen	Illness Back Upper Body	11/1-2 11/6-12/18 3/28-4/5	2 19 5
Bryan Little	Ribs	1/6-10	3
Anssi Salmela	Upper Body	4/3-11	5
Mathieu Schneider*	Hip Flexor Shoulder	11/6-16 12/2-18	5 8
Jim Slater	Shoulder Upper Body	1/21-2/26 3/16-24	15 5
Boris Valabik	Upper Body	3/20-4/9	9

Team Total: 150

^{*-} Traded/Waived Player

The Official Home of Your Atlanta Thrashers



Listen To Dur All-Star Coverage

Drive to Work

The Rude Awakening
with Christopher Rude, Perry Laurentino & Leo Mazzone

At Lunch Chuck & Chernoff

Drive Home Buck & Kincade

Thrasher Pre-Game 30 Minutes Prior to Puck Drop

Taco Mac Post Game

Immediately following every home game!

Tuxedo Road

JEZEBEL



2009-10 ATLANTA THRASHERS ELC

OPPONENTS





ATLANTA THRASHERS vs. **ANAHEIM DUCKS**

2008-09 RECORD: 1-0-0

200	8-09	RES	III TS

AT ATLANTA (0-0-0)			AT ANAHEIM (1-0-0)			
DATE/OPP.	RESULT	GWG	DATE/OPP.	RESULT	GWG	
No Games			Feb. 15 @ ANA	W 8-4	Kovalchuk	

INDIVIDUAL STATISTICS

THRASHERS PLAYER	GP	G	Α	PTS	+/-	PIM	PP	SH
Ilya Kovalchuk	1	3	1	4	1	0	:	0
Bryan Little	1	1	1	2	0	0	1	0
Colin Stuart	1	1	1	2	2	0	0	1
Ron Hainsey	1	0	2	2	0	0	0	0
Todd White	1	0	2	2	1	0	0	0
Colby Armstrong	1	1	0	1	0	0	0	0
Niclas Havelid	1	1	0	1	1	0	0	1
Rich Peverley	1	1	0	1	2	0	0	0
Erik Christensen	1	0	1	1	0	0	0	0
Vyacheslav Kozlov	1	0	1	1	0	0	0	0
Marty Reasoner	1	0	1	1	0	0	0	0
Mathieu Schneider	1	0	1	1	2	2	0	0
Chris Thorburn	1	0	1	1	0	5	0	0
Zach Bogosian	1	0	0	0	1	0	0	0
Eric Boulton	1	0	0	0	-1	0	0	0
Tobias Enstrom	1	0	0	0	0	2	0	0
Garnet Exelby	1	0	0	0	0	0	0	0
Eric Perrin	1	0	0	0	-1	0	0	0

GOALIE	GP	MINS	W-L-OT	GA	SA	SV	GAA	SV%
Kari Lehtonen	1	60	1-0-0	4	35	31	4.00	.886

DUCKS	
PLAYER	

DUCKS								
PLAYER	GP	G	Α	PTS	+/-	PIM	PP	SH
Teemu Selanne	1	2	1	3	1	2	0	0
Andrew Ebbett	1	1	2	3	3	2	0	0
Bobby Ryan	1	1	1	2	-1	0	0	0
Brett Festerling	1	0	2	2	1	0	0	0
Steve Montador	1	0	1	1	3	0	0	0
Brendan Morrison	1	0	1	1	0	0	0	0
Sheldon Brookbank	1	0	0	0	0	0	0	0
Mike Brown	1	0	0	0	-1	5	0	0
Ryan Getzlaf	1	0	0	0	-2	0	0	0
Bret Hedican	1	0	0	0	-2	2	0	0
Chris Kunitz	1	0	0	0	0	0	0	0
Todd Marchant	1	0	0	0	-2	0	0	0
Travis Moen	1	0	0	0	-1	0	0	0
Rob Niedermayer	1	0	0	0	-2	0	0	0
Scott Niedermayer	1	0	0	0	-4	0	0	0
George Parros	1	0	0	0	-1	0	0	0
Corey Perry	1	0	0	0	-1	2	0	0
Chris Pronger	1	0	0	0	-2	4	0	0

GOALIE	GP	MINS	W-L-OT	GA	SA	SV	GAA	SV%
Jonas Hiller	1	31	0-0-0	2	17	15	3.84	.882
J.S. Giguere	1	28	0-1-0	5	25	20	10.84	.800

TEAM STATISTICS

T	Н	R	A	S	Н	E	R	S
_								

POWER PLAY: 2-6 (33.3%)PENALTY KILLING: 3-3 (100.0%)

GOALS BY PERIOD

1st	2nd	3rd	OT	TOTAL
2	4	2	0	8

SHOTS BY PERIOD

		_		
1st	2nd	3rd	OT	TOTAL
19	16	8	0	43

	C	

POWER PLAY: 0-3 (0.0%)PENALTY KILLING: (66.7%)

GOALS BY PERIOD

1st	2nd	3rd	OT	TOTAL
1	1	2	0	4

SHOTS BY PERIOD

1st	2nd	3rd	OT	TOTAL
11	6	18	0	35



ATLANTA THRASHERS vs. BOSTON BRUINS

2008-09 RECORD: 0-4-0

	RESI	

AT ATLANTA (0-	2-0)		AT BOSTON (0-2-0)			
DATE/OPP.	RESULT	GWG	DATE/OPP.	RESULT	GWG	
Dec. 12 vs. BOS	L 3-7	Ryder	Oct. 25 @ BOS	L 4-5	Lucic	
Dec. 28 vs. BOS	L 1-2	Ryder	Dec. 13 @ BOS	L 2-4	Wideman	

INDIVIDUAL STATISTICS

THRASHERS									BRUINS								
PLAYER	GP	G	Α	PTS	+/-	PIM	PP	SH	PLAYER	GP	G	Α	PTS	+/-	PIM	PP	SH
Ilya Kovalchuk	4	2	3	5	-4	4	1	0	David Krejci	4	1	6	7	2	0	1	0
Vyacheslav Kozlov	4	2	1	3	0	4	1	0	Milan Lucic	4	4	2	6	3	5	1	0
Todd White	4	1	2	3	-3	2	1	0	Michael Ryder	4	4	2	6	6	2	1	0
Marty Reasoner	4	1	1	2	1	6	0	0	Phil Kessel	4	3	3	6	2	0	2	0
Nathan Oystrick	3	1	1	2	0	0	0	0	Dennis Wideman	4	1	4	5	4	0	1	0
Mathieu Schneider	2	1	1	2	-2	2	1	0	Marc Savard	4	0	5	5	4	0	0	0
Colby Armstrong	4	0	2	2	2	4	0	0	Matt Hunwick	3	0	4	4	2	0	0	0
Ron Hainsey	4	0	2	2	-4	0	0	0	Mark Stuart	4	2	1	3	5	2	0	0
Bryan Little	4	1	0	1	-2	2	0	0	Blake Wheeler	4	0	3	3	3	4	0	0
Jason Williams	3	1	0	1	-1	0	1	0	Stephane Yelle	4	2	0	2	4	0	0	0
Tobias Enstrom	4	0	1	1	2	2	0	0	Zdeno Chara	4	1	0	1	1	26	0	0
Boris Valabik	3	0	1	1	-4	16	0	0	Shawn Thornton	4	0	1	1	0	14	0	0
Erik Christensen	2	0	1	1	-1	0	0	0	Patrice Bergeron	2	0	1	1	-1	2	0	0
Niclas Havelid	4	0	0	0	-3	6	0	0	Petteri Nokelainen	2	0	1	1	2	0	0	0
Jim Slater	4	0	0	0	-4	0	0	0	Andrew Ference	1	0	1	1	0	2	0	0
Chris Thorburn	4	0	0	0	-1	7	0	0	P. J. Axelsson	4	0	0	0	-1	0	0	0
Eric Boulton	3	0	0	0	0	10	0	0	Shane Hnidy	4	0	0	0	1	2	0	0
Joey Crabb	3	0	0	0	-2	15	0	0	Chuck Kobasew	3	0	0	0	1	10	0	0
Garnet Exelby	3	0	0	0	-2	0	0	0	Aaron Ward	3	0	0	0	0	0	0	0
Eric Perrin	3	0	0	0	-4	0	0	0	Vladimir Sobotka	2	0	0	0	-3	2	0	0
Zach Bogosian	1	0	0	0	-2	0	0	0	Martins Karsums	1	0	0	0	-1	0	0	0
Brett Sterling	1	0	0	0	-1	0	0	0	Matt Lashoff	1	0	0	0	0	0	0	0
Colin Stuart	1	0	0	0	1	0	0	0	Martin St. Pierre	1	0	0	0	0	2	0	0
									Marco Sturm	1	0	0	0	0	0	0	0

GUALIE	G٢	MINS	W-L-OI	GA	SA	S۷	GAA	SV%
Kari Lehtonen	1	59	0-1-0	2	28	26	2.03	.929
Johan Hedberg	3	160	0-3-0	13	82	69	4.88	.841
Ondrej Pavelec	1	17	0-0-0	3	5	2	10.31	.400

GOALIE	GP	MINS	W-L-OT	GA	SA	SV	GAA	SV%
Manny Fernand	ez 3	179	3-0-0	7	87	80	2.34	.920
Tim Thomas	1	60	1-0-0	3	33	30	3.00	.909

TEAM STATISTICS

		Α			

POWER PLAY: 5-15 (33.3%) PENALTY KILLING: 12-18 (66.7%)

GOALS BY PERIOD

1st	2nd	3rd	OT	TOTAL
5	1	4	0	10

SHOTS BY PERIOD

1st	2nd	3rd	OT	TOTAL
43	35	42	0	120

BRUINS

POWER PLAY: 6-18 (33.3%) PENALTY KILLING: 10-15 (66.7%)

GOALS BY PERIOD

 1st
 2nd
 3rd
 OT
 TOTAL

 6
 5
 7
 0
 18

SHOTS BY PERIOD

1st	2nd	3rd	OT	TOTAL
43	46	26	0	115



ATLANTA THRASHERS vs. BUFFALO SABRES

2008-09 RECORD: 4-0-0



2008-09 RESULTS

AT ATLANTA (2	-0-0)		AT BUFFALO (2-0-0)					
DATE/OPP.	RESULT	GWG	DATE/OPP.	RESULT	GWG			
Oct. 18 vs. BUF	W 3-2 (SO)	Kozlov	Nov. 7 @ BUF	W 5-4 (OT)	Williams			
Apr. 1 vs. BUF	W 3-2 (OT)	Kovalchuk	Mar. 14 @ BUF	W 4-3 (SO)	Sterling			

INDIVIDUAL STATISTICS

THRASHERS	0.0	_		DTO	.,	DIM	-	011	SABRES	0.0	_		DTO	.,	DIM	-	011
PLAYER	GP	G	Α	PTS	+/-	PIM	PP	SH	PLAYER	GP	G	A	PTS	+/-	PIM	PP	SH
Bryan Little	4	3	2	5	4	0	0	0	Derek Roy	4	1	5	6	-1	2	0	0
Vyacheslav Kozlov	4	2	3	5	2	2	1	0	Thomas Vanek	4	4	1	5	-4	4	4	0
Ilya Kovalchuk	3	2	3	5	5	2	0	0	Jason Pominville	4	1	2	3	-3	2	0	0
Todd White	4	2	2	4	2	0	1	0	Maxim Afinogenov	3	2	0	2	3	2	0	0
Tobias Enstrom	4	0	3	3	6	2	0	0	Ales Kotalik	2	1	1	2	-2	0	1	0
Ron Hainsey	4	0	3	3	-2	0	0	0	Tim Connolly	3	0	2	2	-3	2	0	0
Jason Williams	2	2	0	2	1	0	1	0	Daniel Paille	4	1	0	1	1	0	0	0
Zach Bogosian	3	1	1	2	4	4	0	0	Clarke MacArthur	3	1	0	1	0	4	0	0
Marty Reasoner	4	1	0	1	0	0	0	1	Jaroslav Spacek	4	0	1	1	-1	2	0	0
Colby Armstrong	4	0	1	1	-1	8	0	0	Henrik Tallinder	4	0	1	1	-2	2	0	0
Erik Christensen	2	0	1	1	1	0	0	0	Teppo Numminen	3	0	1	1	-3	2	0	0
Niclas Havelid	2	0	1	1	2	4	0	0	Drew Stafford	3	0	1	1	-1	0	0	0
Colin Stuart	2	0	1	1	0	0	0	0	Patrick Kaleta	4	0	0	0	0	7	0	0
Eric Boulton	4	0	0	0	-2	8	0	0	Toni Lydman	4	0	0	0	-1	4	0	0
Garnet Exelby	4	0	0	0	-1	2	0	0	Adam Mair	4	0	0	0	1	2	0	0
Eric Perrin	4	0	0	0	-1	14	0	0	Craig Rivet	4	0	0	0	-1	4	0	0
Jim Slater	4	0	0	0	-2	0	0	0	Paul Gaustad	3	0	0	0	0	2	0	0
Chris Thorburn	4	0	0	0	-2	5	0	0	Jochen Hecht	3	0	0	0	0	0	0	0
Nathan Oystrick	2	0	0	0	2	0	0	0	Andrej Sekera	3	0	0	0	0	0	0	0
Rich Peverley	2	0	0	0	3	0	0	0	Chris Butler	2	0	0	0	1	0	0	0
Anssi Salmela	2	0	0	0	0	0	0	0	Dominic Moore	2	0	0	0	-2	2	0	0
Boris Valabik	2	0	0	0	-3	12	0	0	Matt Ellis	1	0	0	0	0	0	0	0
Mathieu Schneider	1	0	0	0	0	2	0	0	Andrew Peters	1	0	0	0	0	2	0	0
Brett Sterling	1	0	0	0	0	0	0	0		•	·	·	•	·	-	•	·

GOALIE	GP	MINS	W-L-OT	GA	SA	SV	GAA	SV%	GO
Kari Lehtonen	2	129	2-0-0	5	67	62	2.33	.925	Rya
Johan Hedberg	2	125	2-0-0	6	64	58	2.88	.906	Joc

GOALIE	G٢	MINS	W-L-OI	GA	SA	SV	GAA	SV%
Ryan Miller	4	218	2-1-0	7	93	86	1.92	.925
Jocelyn Thibault	1	25	0-0-1	2	9	7	4.82	.778

TEAM STATISTICS

THRASHERS		
POWER PLAY:	3-18	(16.7%)
PENALTY KILLING:	13-18	(72.2%)

GOALS	BY PERIOD		
1st	2nd	3rd	OT

1st	2nd	3rd	OT	TOTAL
5	3	3	2	13

SHOTS	BY PERIO	D		
1st	2nd	3rd	OT	TOTAL
45	39	27	14	125

SABRES

POWER PLAY:	5-18	(27.8%)
PENALTY KILLING:	15-18	(83.3%)

GOALS BY PERIOD

ist	zna	3ra	UI	IUIAL
3	7	1	0	11

SHOTS BY PERIOD

		-			
1st	2nd	3rd	OT	TOTAL	
36	50	39	6	131	



ATLANTA THRASHERS vs. CALGARY FLAMES

2008-09 RECORD: 1-0-0



2008-09 RESULTS

AT ATLANTA (1	-0-0)		AT CALGARY (0-0-0)				
DATE/OPP.	RESULT	GWG	DATE/OPP.	RESULT	GWG		
Mar. 8 vs. CGY	W 5-2	Thorburn	No Games				

INDIVIDUAL STATISTICS

THRASHERS									FLAMES								
PLAYER	GP	G	Α	PTS	+/-	PIM	PP	SH	PLAYER	GP	G	Α	PTS	+/-	PIM	PP	SH
Bryan Little	1	2	0	2	1	0	1	0	Craig Conroy	1	1	0	1	1	0	0	0
Ilya Kovalchuk	1	1	1	2	0	2	0	0	Jarome Iginla	1	1	0	1	-2	2	0	0
Tobias Enstrom	1	1	0	1	1	2	0	0	Dustin Boyd	1	0	1	1	0	0	0	0
Chris Thorburn	1	1	0	1	1	0	0	0	Curtis Glencross	1	0	1	1	1	0	0	0
Colby Armstrong	1	0	1	1	1	2	0	0	Jamie Lundmark	1	0	1	1	0	4	0	0
Eric Boulton	1	0	1	1	1	5	0	0	David Van Der Gulik	1	0	1	1	1	0	0	0
Garnet Exelby	1	0	1	1	1	0	0	0	Adrian Aucoin	1	0	0	0	0	0	0	0
Ron Hainsey	1	0	1	1	0	0	0	0	Mike Cammalleri	1	0	0	0	-3	4	0	0
Vyacheslav Kozlov	1	0	1	1	0	0	0	0	Olli Jokinen	1	0	0	0	-3	2	0	0
Rich Peverley	1	0	1	1	1	0	0	0	Jordan Leopold	1	0	0	0	-3	0	0	0
Jim Slater	1	0	1	1	1	2	0	0	Eric Nystrom	1	0	0	0	0	5	0	0
Todd White	1	0	1	1	0	0	0	0	Warren Peters	1	0	0	0	0	0	0	0
Zach Bogosian	1	0	0	0	2	0	0	0	Dion Phaneuf	1	0	0	0	-2	0	0	0
Nathan Öystrick	1	0	0	0	1	7	0	0	Robyn Regehr	1	0	0	0	1	0	0	0
Eric Perrin	1	0	0	0	0	0	0	0	Andre Roy	1	0	0	0	0	0	0	0
Marty Reasoner	1	0	0	0	0	2	0	0	Cory Sarich	1	0	0	0	0	16	0	0
Colin Stuart	1	0	0	0	0	0	0	0	Brett Sutter	1	0	0	0	-1	0	0	0
Boris Valabik	1	0	0	0	-1	2	0	0	James Vandermeer	1	0	0	0	0	7	0	0
GOALIE GP	MINS	W-L-C	T G	A S	Α :	SV C	BAA	SV%	GOALIE GP	MINS	W-L-O	T G	A S	Α :	SV G	AΑ	SV%
Kari Lehtonen 1	60	1-0-0) 2	2 29	9	27 2	2.00	.931	Miikka Kiprusoff 1	60	0-1-0) 5	20)	15 5	.01	.750

TEAM STATISTICS THRASHERS

POWER PLAY: PENALTY KILLING:			1-8 5-5		POWER	PLAY: Ty Killing:	0- 7-		(0.0%) (87.5%)	
GOALS 1st 2	BY PERIOI 2nd 1	3rd 2	OT	TOTAL 5	GOALS 1st	BY PERIO 2nd 0	3rd 1	OT 0	TOTAL 2	_

FLAMES

SHOTS BY PERIOD						SHOTS	BY PERIO	D		
1st	2nd	3rd	OT	TOTAL		1st	2nd	3rd	OT	TOTAL
4	9	7	0	20		9	6	14	0	29



ATLANTA THRASHERS vs. CAROLINA HURRICANES



0

2008-09 RECORD: 3-3-0

		ILTS	

AT ATLANTA (2-	1-0)		AT CAROLINA (1-2-0)					
DATE/OPP.	RESULT	GWG	DATE/OPP.	RESULT	GWG			
Nov. 14 vs. CAR	W 3-2	Kozlov	Nov. 9 @ CAR	W 5-2	Williams			
Dec. 26 vs. CAR	L 4-5	Staal	Dec. 31 @ CAR	L 3-1	Samsonov			
Feb. 28 vs. CAR	W 5-3	Peverley	Jan. 31 @ CAR	L 0-2	Cullen			

INDIVIDUAL STATISTICS

THRASHERS PLAYER	GP	G	Α	PTS	+/-	PIM	PP	SH	HURRICANES PLAYER	GP	G	Α	PTS	+/-	PIM	PP	SH
Ilya Kovalchuk	6	4	4	8	1	0	1	0	Eric Staal	6	3	4	7	2	4	1	0
Bryan Little	6	3	4	7	1	4	2	0	Ray Whitney	6	2	4	6	3	0	0	0
Ron Hainsey	6	1	5	6	1	2	0	0	Sergei Samsonov	6	3	2	5	-2	8	0	0
Vyacheslav Kozlov	6	1	5	6	0	2	1	0	Tuomo Ruutu	6	2	3	5	3	8	1	0
Todd White	6	2	3	5	3	0	1	0	Anton Babchuk	6	1	2	3	2	0	1	0
Marty Reasoner	6	3	1	4	4	2	0	0	Joe Corvo	6	1	2	3	3	2	1	0
Rich Peverley	2	2	0	2	0	2	1	0	Rod Brind'Amour	6	2	0	2	-4	0	1	0
Eric Perrin	6	1	1	2	-5	2	0	0	Chad Larose	6	1	1	2	-2	2	0	0
Jason Williams	4	1	1	2	-3	0	1	0	Matt Cullen	5	1	1	2	2	0	0	1
Colby Armstrong	6	0	1	1	0	0	0	0	Patrick Eaves	4	1	1	2	0	2	0	0
Eric Boulton	6	0	1	1	-3	7	0	0	Ryan Bayda	6	0	1	1	-1	0	0	0
Niclas Havelid	6	0	1	1	1	6	0	0	Joni Pitkanen	5	0	1	1	0	4	0	0
Chris Thorburn	6	0	1	1	-1	4	0	0	Frantisek Kaberle	4	0	1	1	2	0	0	0
Erik Christensen	4	0	1	1	0	4	0	0	Dennis Seidenberg	4	0	1	1	-4	2	0	0
Jim Slater	3	0	1	1	0	2	0	0	Brandon Sutter	4	0	1	1	0	2	0	0
Tobias Enstrom	6	0	0	0	3	6	0	0	Jussi Jokinen	1	0	1	1	1	0	0	0
Boris Valabik	5	0	0	0	0	8	0	0	Tim Gleason	6	0	0	0	3	6	0	0
Nathan Oystrick	4	0	0	0	0	0	0	0	Scott Walker	4	0	0	0	-2	4	0	0
Zach Bogosian	3	0	0	0	-1	0	0	0	Wade Brookbank	3	0	0	0	0	5	0	0
Garnet Exelby	3	0	0	0	0	0	0	0	Michael Ryan	3	0	0	0	0	0	0	0
Mathieu Schneider	3	0	0	0	-5	2	0	0	Justin Williams	3	0	0	0	1	0	0	0
Joey Crabb	2	0	0	0	-1	2	0	0	Patrick Dwyer	2	0	0	0	0	0	0	0
Colin Stuart	2	0	0	0	0	0	0	0	Niclas Wallin	2	0	0	0	-3	2	0	0
Joe Motzko	1	0	0	0	0	0	0	0	Tim Conboy	1	0	0	0	0	0	0	0
									Dwight Helminen	1	0	0	0	0	0	0	0
									Josef Melichar	1	Ω	Ω	Ω	-1	Ο	Ω	0

GOALIE	GP	MINS	W-L-OT	GA	SA	SV	GAA	SV%	GOALIE	GP	MINS	W-L-OT	GA	SA	SV	GAA	SV%
Johan Hedberg	3	179	2-1-0	9	105	96	3.02	.914	Cam Ward	6	357	3-3-0	17	149	132	2.86	.886
Kari Lehtonen	3	179	1-2-0	8	103	95	2.68	.922									

Bryan Rodney

HURRICANES

1st

83

2nd

3rd

ОТ

TOTAL

208

TEAM STATISTICS

2nd

65

3rd

43

POWER PENALT			-23 9-24	(30.4%) (79.2%)	POWER	PLAY: Y KILLING:	-	-24 6-23	(20.8%) (69.6%)
GOALS 1st	BY PERIO 2nd	D 3rd	ОТ	TOTAL	GOALS 1st	BY PERIO 2nd	D 3rd	ОТ	TOTAL
3	8	7	0	18	6	5	6	0	17
SHOTS	BY PERIO	D			SHOTS	BY PERIO	D		

1st

42

OT

TOTAL



ATLANTA THRASHERS vs. CHICAGO BLACKHAWKS

2008-09 RECORD: 0-1-0

AT ATLANTA (0	-1-0)		AT CHICAGO	(0-0-0)	
DATE/OPP.	RESULT	GWG	DATE/OPP.	RESULT	GWG
Feb. 11 vs. CHI	L 1-3	Toews	No Games		

INDIVIDUAL STATISTICS

THRASHERS									BLACKHAWKS								
PLAYER	GP	G	Α	PTS	+/-	PIM	PP		PLAYER	GP	G	Α	PTS	+/-	PIM		
Ilya Kovalchuk	1	1	0	1	-1	0	1	0	Cameron Barker	1	0	2	2	0	0	0	0
Ron Hainsey	1	0	1	1	-1	2	0	0	Dave Bolland	1	1	0	1	1	0	0	1
Vyacheslav Kozlov	1	0	1	1	-1	2	0	0	Patrick Sharp	1	1	0	1	0	2	1	0
Colby Armstrong	1	0	0	0	0	0	0	0	Jonathan Toews	1	1	0	1	0	0	1	0
Zach Bogosian	1	0	0	0	0	0	0	0	Brian Campbell	1	0	1	1	0	0	0	0
Eric Boulton	1	0	0	0	0	0	0	0	Patrick Kane	1	0	1	1	0	0	0	0
Erik Christensen	1	0	0	0	0	0	0	0	Kris Versteeg	1	0	1	1	1	0	0	0
Tobias Enstrom	1	0	0	0	0	0	0	0	Craig Adams	1	0	0	0	0	2	0	0
Garnet Exelby	1	0	0	0	0	0	0	0	Troy Brouwer	1	0	0	0	0	0	0	0
Niclas Havelid	1	0	0	0	0	2	0	0	Adam Burish	1	0	0	0	0	2	0	0
Bryan Little	1	0	0	0	-1	0	0	0	Ben Eager	1	0	0	0	0	0	0	0
Joe Motzko	1	0	0	0	0	0	0	0	Colin Fraser	1	0	0	0	0	0	0	0
Eric Perrin	1	0	0	0	0	0	0	0	Martin Havlat	1	0	0	0	0	0	0	0
Rich Peverley	1	0	0	0	-1	0	0	0	Aaron Johnson	1	0	0	0	0	0	0	0
Mathieu Schneider	1	0	0	0	0	0	0	0	Duncan Keith	1	0	0	0	1	2	0	0
Colin Stuart	1	0	0	0	0	0	0	0	Andrew Ladd	1	0	0	0	0	0	0	0
Chris Thorburn	1	0	0	0	0	0	0	0	Brent Seabrook	1	0	0	0	1	0	0	0
Todd White	1	0	0	0	-1	0	0	0	Matt Walker	1	0	0	0	0	0	0	0
GOALIE GP	MINS	W-L-	от с	GA S	Α :	SV C	SAA	SV%	GOALIE GP	MINS	W-L-O	T G	A S	Α :	SV G	βAA	SV%
Kari Lehtonen 1	59	0-1-	-0	2 2	7	25 2	2.04	.926	Nikolai Khabibulin 1	60	1-0-0)	1 3	7	36 1	.00	.973

TEAM STATISTICS

1-4

THRASHERS

POWER PLAY:

PENALT	Y KILLING:	1-	3	(33.3%)	PENALT	Y KILLING:	3-	4	(75.0%)	
GOALS	BY PERIO	D			GOALS	BY PERIO	D			
1st	2nd	3rd	OT	TOTAL	1st	2nd	3rd	OT	TOTAL	
0	1	0	0	1	0	2	1	0	3	

(25.0%)

BLACKHAWKS POWER PLAY:

SHOTS	BY PERIO	D			s	HOTS	BY PERIO	D		
1st	2nd	3rd	OT	TOTAL		1st	2nd	3rd	OT	TOTAL
7	14	16	0	37		7	13	8	0	28

2-3

(66.7%)



ATLANTA THRASHERS vs. **COLORADO AVALANCHE**

2008-09 RECORD: 2-0-0



2008-09 RESULTS

AT ATLANTA (1-	-0-0)		AT COLORADO	(1-0-0)	
DATE/OPP.	RESULT	GWG	DATE/OPP.	RESULT	GWG
Feb. 24 vs. COL	W 4-3	Peverley	Mar. 10 @ COL	W 3-0	Bogosian

INDIVIDUAL STATISTICS

THRASHERS PLAYER	GP	G	Α	PTS	+/-	PIM	PP	SH	AVALANCHE PLAYER	GP	G	Α	PTS	+/-	PIM	PP	SH
Rich Peverley	2	2	1	3	3	0	0	1	Milan Hejduk	2	2	0	2	-2	0	1	0
Ilya Kovalchuk	2	1	2	3	2	0	0	0	Chris Stewart	2	1	0	1	-1	2	0	0
Tobias Enstrom	2	1	1	2	3	0	0	1	Scott Hannan	2	0	1	1	2	0	0	0
Todd White	2	1	1	2	2	4	1	0	Ryan Smyth	2	0	1	1	-4	0	0	0
Vyacheslav Kozlov	2	0	2	2	1	2	0	0	Paul Stastny	2	0	1	1	-4	0	0	0
Zach Bogosian	2	1	0	1	3	0	0	0	Jordan Leopold	1	0	1	1	-1	0	0	0
Marty Reasoner	2	1	0	1	2	0	0	0	Cody McLeod	1	0	1	1	1	0	0	0
Bryan Little	2	0	1	1	1	0	0	0	Brett Clark	2	0	0	0	-2	2	0	0
Eric Perrin	2	0	1	1	2	2	0	0	Adam Foote	2	0	0	0	-2	0	0	0
Niclas Havelid	1	0	1	1	2	0	0	0	Ben Guite	2	0	0	0	0	4	0	0
Colby Armstrong	2	0	0	0	-1	0	0	0	lan Laperriere	2	0	0	0	0	2	0	0
Eric Boulton	2	0	0	0	0	0	0	0	Ruslan Salei	2	0	0	0	-2	0	0	0
Garnet Exelby	2	0	0	0	-1	2	0	0	Marek Svatos	2	0	0	0	-2	2	0	0
Ron Hainsey	2	0	0	0	0	4	0	0	Daniel Tjarnqvist	2	0	0	0	-1	0	0	0
Colin Stuart	2	0	0	0	-1	2	0	0	Darcy Tucker	2	0	0	0	-1	4	0	0
Chris Thorburn	2	0	0	0	0	0	0	0	Wojtek Wolski	2	0	0	0	0	0	0	0
Boris Valabik	2	0	0	0	1	0	0	0	Tyler Arnason	1	0	0	0	0	0	0	0
Erik Christensen	1	0	0	0	-1	0	0	0	Matt Hendricks	1	0	0	0	0	2	0	0
Nathan Oystrick	1	0	0	0	0	0	0	0	T.J. Hensick	1	0	0	0	0	0	0	0
Jim Slater	1	0	0	0	0	2	0	0	John-Michael Liles	1	0	0	0	-1	0	0	0
									Cody McCormick	1	0	0	0	0	0	0	0
									Brian Willsie	1	0	0	0	0	0	0	0

GUALIE	GΡ	MINS	W-L-OI	GΑ	SA	SV	GAA	5 V%
Kari Lehtonen	2	120	2-0-0	3	68	65	1.50	.956

GOALIE	GP	MINS	W-L-OT	GΑ	SA	SV	GAA	SV%
Peter Budaj	2	118	0-2-0	6	61	55	3.06	.902

TEAM STATISTICS **THRASHERS**

POWER PLAY: PENALTY KILLING:		1-	9	(11.1%)	POWER	PLAY:	1-	8	(12.
		7-	8	(87.5%)	PENALTY KILLING:		8-	8-9	
GOALS	BY PERIO	D			GOALS	BY PERIO	D		
1st	2nd	3rd	OT	TOTAL	1st	2nd	3rd	OT	TOTA
3	3	1	0	7	1	1	1	0	3
SHOTS	BY PERIO	D			SHOTS BY PERIOD				
1st	2nd	3rd	OT	TOTAL	1st	2nd	3rd	OT	TOTA
21	25	16	0	62	23	20	25	0	68

AVALANCHE



ATLANTA THRASHERS vs. COLUMBUS BLUE JACKETS



2008-09 RECORD: 0-1-0

2008-09 KESULIS	008-09 RESULTS
-----------------	----------------

AT ATLANTA (0-	-1-0)		AT COLUMBU		
DATE/OPP.	RESULT	GWG	DATE/OPP.	RESULT	GWG
Nov. 22 vs. CBJ	L 0-2	Nash	No Games		

INDIVIDUAL STATISTICS

THRASHERS											BLUE JACKET	TS									
PLAYER		GP	G			PTS	+/-	PIN	/ PI	SH	PLAYER		GP	G		PTS	+/-			P	SH
Colby Armstrong		1	0	-	0	0	-1	2	0	0	Rick Nash		1	1	1	2	2	2	0		0
Eric Boulton		1	0	-	0	0	0	0	0	0	R.J. Umberger		1	1	0	1	1	0	0		0
Erik Christensen		1	0	(0	0	-1	0	0	0	Kristian Huselius		1	0	1	1	1	0	0		0
Tobias Enstrom		1	0	(0	0	0	0	0	0	Ole-Kristian Tollefs	ser	1	0	1	1	1	0	0		0
Garnet Exelby		1	0	(0	0	-1	5	0	0	Christian Backman	n	1	0	0	0	1	0	0		0
Ron Hainsey		1	0	(0	0	-2	0	0	0	Jared Boll		1	0	0	0	0	5	0		0
Niclas Havelid		1	0	(0	0	0	0	0	0	Derick Brassard		1	0	0	0	1	0	0		0
Ilya Kovalchuk		1	0	(0	0	-1	0	0	0	Jason Chimera		1	0	0	0	0	0	0		0
Vyacheslav Kozlov		1	0	(0	0	-1	4	0	0	Mike Commodore		1	0	0	0	1	0	0		0
Bryan Little		1	0	(0	0	-1	0	0	0	Derek Dorsett		1	0	0	0	0	2	0		0
Nathan Oystrick		1	0	(0	0	0	0	0	0	Jan Hejda		1	0	0	0	1	2	0		0
Eric Perrin		1	0	(0	0	0	0	0	0	Manny Malhotra		1	0	0	0	1	0	0		0
Marty Reasoner		1	0	(0	0	-1	2	0	0	Marc Methot		1	0	0	0	0	0	0		0
Mathieu Schneider		1	0	(0	0	-1	0	0	0	Fredrik Modin		1	0	0	0	0	0	0		0
Jim Slater		1	0	(0	0	0	0	0	0	Michael Peca		1	0	0	0	0	0	0		0
Chris Thorburn		1	0	(0	0	0	0	0	0	Raffi Torres		1	0	0	0	0	0	0		0
Todd White		1	0	(0	0	-1	0	0	0	Fedor Tyutin		1	0	0	0	0	0	0		0
Jason Williams		1	0	(0	0	0	0	0	0	Jakub Voracek		1	0	0	0	0	0	0		0
GOALIE GP	1	MINS	W-	L-OT	G	A SA	4	SV	GAA	SV%	GOALIE GF	Р	MINS	W-L-O	T G	A S	Α	SV	GAA	S	٧%
Ondrei Pavelec 1		59	0-	1-0	1	30)	29	1.01	.967	Steve Mason 1		60	1-0-0	(1	5	15	0.00	11	000

TEAM STATISTICS THRASHERS

POWER F	PLAY: / KILLING:	0-2 3-3		(0.0%) (100.0%)	POWER F	PLAY: / KILLING:	0-: 2-:		(0.0%) (100.0%
GOALS F	BY PERIO	D			GOALS	BY PERIO	D		
1st	2nd	3rd	OT	TOTAL	1st	2nd	3rd	OT	TOTAL
0	0	0	0	0	1	0	1	0	2
SHOTS F	BY PERIO	D			SHOTS F	BY PERIO	D		
1st	2nd	3rd	OT	TOTAL	1st	2nd	3rd	OT	TOTAL
				15	_	13	11		31

BLUE JACKETS



ATLANTA THRASHERS vs. DALLAS STARS



2008-09 RECORD: 0-1-0

200	0 00	RESU	I TC
ZUU	0-UJ	UEOU	LIO

AT ATLANTA	(0-0-0)		AT DALLAS (0-1-0)							
DATE/OPP.	RESULT	GWG	DATE/OPP.	RESULT	GWG					
No Games			Jan. 27 @ DAL	L 0-2	Lehtinen					

INDIVIDUAL STATISTICS

INDIVIDUAL STA	11911	เเช															
THRASHERS PLAYER	GP	G	Α	PTS	+/-	PIM	PP	SH	STARS PLAYER	GP	G	Α	PTS	+/-	PIM	l PP	SH
Colby Armstrong	1	0	0	0	-2	2	0	0	Steve Ott	1	1	1	2	2	0	0	0
Zach Bogosian	1	0	0	0	0	0	0	0	Mike Ribeiro	1	0	2	2	2	0	0	0
Eric Boulton	1	0	0	0	0	0	0	0	Jere Lehtinen	1	1	0	1	2	0	0	0
Erik Christensen	1	0	0	0	0	0	0	0	Trevor Daley	1	0	1	1	2	2	0	0
Joey Crabb	1	0	0	0	0	0	0	0	Krystofer Barch	1	0	0	0	0	2	0	0
Tobias Enstrom	1	0	0	0	-1	2	0	0	Chris Conner	1	0	0	0	0	0	0	0
Ron Hainsey	1	0	0	0	-1	0	0	0	Loui Eriksson	1	0	0	0	0	0	0	0
Niclas Havelid	1	0	0	0	-1	2	0	0	Nicklas Grossman	1	0	0	0	0	0	0	0
Ilya Kovalchuk	1	0	0	0	-2	0	0	0	Andrew Hutchinson	1	0	0	0	0	0	0	0
Vyacheslav Kozlov	1	0	0	0	0	0	0	0	Joel Lundqvist	1	0	0	0	0	0	0	0
Bryan Little	1	0	0	0	0	0	0	0	Mike Modano	1	0	0	0	0	0	0	0
Eric Perrin	1	0	0	0	0	0	0	0	James Neal	1	0	0	0	0	0	0	0
Rich Peverley	1	0	0	0	-2	0	0	0	Matt Niskanen	1	0	0	0	0	0	0	0
Marty Reasoner	1	0	0	0	0	0	0	0	Toby Petersen	1	0	0	0	0	0	0	0
Mathieu Schneider	1	0	0	0	0	0	0	0	Brad Richards	1	0	0	0	0	0	0	0
Chris Thorburn	1	0	0	0	0	0	0	0	Stephane Robidas	1	0	0	0	2	0	0	0
Boris Valabik	1	0	0	0	-1	4	0	0	Brian Sutherby	1	0	0	0	0	0	0	0
Todd White	1	0	0	0	0	0	0	0	Darryl Sydor	1	0	0	0	0	0	0	0
GOALIE GP	MINS	W-L-C	T G	A S	Α :	SV G	BAA	SV%	GOALIE GP	MINS	W-L-O	T G	A S	Α :	SV (GAA	SV%
Kari Lehtonen 1	59	0-1-0) 2	2 33	3 ;	31 2	2.03	.939	Marty Turco 1	60	1-0-0	() 2	5	25 (0.00	1.000

TEAM STATISTICS

THRAS POWER PENALT		0- 5-		(0.0%) (100.0%)	STARS POWER PENALT		0- 2-		(0.0%) (100.0°
GOALS	BY PERIO	D			GOALS	BY PERIO)D		
1st	2nd	3rd	OT	TOTAL	1st	2nd	3rd	OT	TOTAL
0	0	0	0	0	_ 1	1	0	0	2
SHOTS	BY PERIO	D			SHOTS	BY PERIO	D		
1st	2nd	3rd	OT	TOTAL	1st	2nd	3rd	OT	TOTAL
6	6	13	Ω	25		14	8	n	33



ATLANTA THRASHERS vs. DETROIT RED WINGS

2008-09 RECORD: 0-2-0



2008-09 RESULTS

AT ATLANTA (0-	-1-0)		AT DETROIT (0-		
DATE/OPP.	RESULT	GWG	DATE/OPP.	RESULT	GWG
Mar. 20 vs. DET	L 3-6	Franzen	Oct. 24 @ DET	L 3-5	Zetterberg

INDIVIDUAL STATISTICS

THRASHERS PLAYER	GP	G	Α	PTS	+/-	PIM	PP	SH	RED WINGS PLAYER	GP	G	Α	PTS	+/-	PIM	PP	SH
Vyacheslav Kozlov	2	1	1	2	-3	0	1	0	Henrik Zetterberg	2		4	6	3	6	1	0
Bryan Little	2	1	1	2	-3	0	1	0	Marian Hossa	2	3	2	5	5	4	0	0
Todd White	2	0	2	2	-3	0	0	0	Johan Franzen	2	1	3	4	2	2	1	0
Ron Hainsey	2	1	0	1	-2	0	1	0	Brian Rafalski	2	1	2	3	5	0	0	0
Jim Slater	1	1	0	1	0	0	0	0	Daniel Cleary	2	2	0	2	2	2	0	0
Brett Sterling	1	1	0	1	0	0	0	0	Pavel Datsyuk	2	1	1	2	5	0	0	0
Colin Stuart	1	1	0	1	0	2	0	0	Jiri Hudler	2	1	1	2	0	0	0	0
Colby Armstrong	2	0	1	1	-2	6	0	0	Niklas Kronwall	2		2	2	2	2	0	0
Zach Bogosian	2	0	1	1	-4	0	0	0	Nicklas Lidstrom	2	0	2	2	5	0	0	0
Tobias Enstrom	2	0	1	1	0	2	0	0	Brett Lebda	2	0	1	1	-1	0	0	0
Ilya Kovalchuk	2	0	1	1	-4	0	0	0	Mikael Samuelsson	2	0	1	1	1	8	0	0
Erik Christensen	1	0	1	1	0	0	0	0	Brad Stuart	2	0	1	1	1	4	0	0
Joey Crabb	1	0	1	1	0	0	0	0	Tomas Holmstrom	1	0	1	1	2	0	0	0
Jason Williams	1	0	1	1	0	0	0	0	Kris Draper	2	0	0	0	-1	4	0	0
Garnet Exelby	2	0	0	0	-2	16	0	0	Valtteri Filppula	2	0	0	0	0	0	0	0
Eric Perrin	2	0	0	0	0	0	0	0	Tomas Kopecky	2	0	0	0	-2	0	0	0
Marty Reasoner	2	0	0	0	0	0	0	0	Kirk Maltby	2	0	0	0	-1	0	0	0
Chris Thorburn	2	0	0	0	0	0	0	0	Derek Meech	2	0	0	0	-1	0	0	0
Eric Boulton	1	0	0	0	0	0	0	0	Jonathan Ericsson	1	0	0	0	1	0	0	0
Niclas Havelid	1	0	0	0	2	0	0	0									
Nathan Oystrick	1	0	0	0	-1	4	0	0									
Rich Peverley	1	0	0	0	-2	0	0	0									
Anssi Salmela	1	0	0	0	-2	0	0	0									
Mathieu Schneider	1	0	0	0	-3	0	0	0									
GOALIE GP	MINS	W-L-C	от о	A S	Δ :	SV G	AA	SV%	GOALIE GP	MINS	W-L-01	ГО	SA S	Α :	SV G	iΑΑ	SV%
Kari Lehtonen 2	119	0-2-0) 1	0 8	3	73 5	.02	.880	Chris Osgood 2	120	2-0-0		6 6	7	61 3	.01	.910

TEAM STATISTICS

		6-	13 8	(23.1%) (75.0%)				.8)-13	(25.0%) (76.9%)
1st	2nd	3rd	OT	TOTAL	1st	2nd	3rd	OT	TOTAL
1	0	5	0	6	3	4	4	0	11
SHOTS	BY PERIO	ס			SHOTS	BY PERIO	D		
1st	2nd	3rd	OT	TOTAL	1st	2nd	3rd	OT	TOTAL
22	18	27	0	67	29	30	25	0	84



ATLANTA THRASHERS vs. **EDMONTON OILERS**

2008-09 RECORD: 1-0-0

200	0 00	RESU	I TC
ZUU	0-UJ	UEOU	LIO

AT ATLANTA	(0-0-0)		AT EDMONTON	l (1-0-0)	
DATE/OPP.	RESULT	GWG	DATE/OPP.	RESULT	GWG
No Games			Mar. 12 @ EDM	W 4-3 (OT)	Reasoner

INDIVIDUAL STA	MIST	CS															
THRASHERS PLAYER	GP	G	A	PTS	+/-	PIM	PP	SH	OILERS PLAYER	GP	G	Α Ι	PTS	+/-	PIM	PP	SH
Vyacheslav Kozlov		0	2	2	1	()	0	0	Shawn Horcoff	1		0	1	0	0	1	0
Zach Bogosian	1	1	0	1	-1	0	1	0	Robert Nilsson	1		0	1	1	2	0	•
	1	1	-	1		-	1	-		1		-	1	1	_	-	-
Bryan Little	1	1	0	1	1	0	0	0	Patrick O'Sullivan	1		0	1	-1	0	0	
Marty Reasoner	1	1	0	1	1	2	0	0	Sam Gagner	1	0	1	1	1	0	0	
Jim Slater	1	1	0	1	0	0	0	0	Denis Grebeshkov	1	0	1	1	0	0	0	0
Tobias Enstrom	1	0	1	1	0	2	0	0	Ales Hemsky	1	0	1	1	0	0	0	0
Ron Hainsey	1	0	1	1	-1	0	0	0	Fernando Pisani	1	0	1	1	1	4	0	0
Nathan Oystrick	1	0	1	1	3	0	0	0	Marc-Antoine Poulio	t 1	0	1	1	0	0	0	0
Eric Perrin	1	0	1	1	0	0	0	0	Steve Staios	1	0	1	1	1	0	0	0
Todd White	1	0	1	1	1	0	0	0	Kyle Brodziak	1	0	0	0	-1	0	0	0
Colby Armstrong	1	0	0	0	0	0	0	0	Andrew Cogliano	1	0	0	0	-1	0	0	0
Eric Boulton	1	0	0	0	-1	0	0	0	Tom Gilbert	1	0	0	0	0	0	0	0
Garnet Exelby	1	0	0	0	2	7	0	0	Ales Kotalik	1	0	0	0	0	0	0	0
Ilya Kovalchuk	1	0	0	0	0	0	0	0	Ethan Moreau	1	0	0	0	-1	0	0	0
Rich Peverley	1	0	0	0	-1	0	0	0	Dustin Penner	1	0	0	0	-1	19	0	0
Colin Stuart	1	0	0	0	1	0	0	0	Ladislav Smid	1	0	0	0	-2	0	0	0
Chris Thorburn	1	0	0	0	-1	2	0	0	Sheldon Souray	1	0	0	0	1	2	0	0
Boris Valabik	1	0	0	0	-1	4	0	0	Jason Strudwick	1	0	0	0	-2	0	0	0
GOALIE GF	MINS	W-L-0	T GA	\ S	Α :	SV G	BAA	SV%	GOALIE GP	MINS	W-L-0	ΓG/	A S	Α :	SV G	AA	SV%
Johan Hedberg 1	64	1-0-0	3	32	2 :	29 2	2.81	.906	Dwayne Roloson 1	64	0-0-1	4	3	3 :	29 3	.74	.879

TEAM STATISTICS

POWER PENALT	Y KILLING:	1 3		(25.0%) (75.0%)		PLAY: / KILLING:			(25.0° (75.0°
GOALS 1st	BY PERIO	D 3rd	ОТ	TOTAL	GOALS 1st	BY PERIO 2nd	D 3rd	ОТ	TOTA
2	1	0	1	4	1	2	0	0	3
SHOTS	BY PERIO)			SHOTS	BY PERIO	D		
1st	2nd	3rd	OT	ΤΟΤΔΙ	1et	2nd	3rd	OT	TOTA



ATLANTA THRASHERS vs. FLORIDA PANTHERS

2008-09 RECORD: 2-3-1



2008-09 RESULTS

AT ATLANTA (1	-2-0)		AT FLORIDA (1		
DATE/OPP.	RESULT	GWG	DATE/OPP.	RESULT	GWG
Nov. 2 vs. FLA	W 5-3	Little	Oct. 11 @ FLA	L 2-3 (OT)	Booth
Mar. 3 vs. FLA	L 3-4	Zednik	Jan. 10 @ FLA	L 4-8	Stillman
Apr. 9 vs. FLA	L 2-3	Booth	Apr. 3 @ FLA	W 3-1	Peverley

INDIVIDUAL STATISTICS

INDIAIDOUR 21	AIIQII	ijδ																
THRASHERS									PANTHERS									
PLAYER	GP	G		PTS	+/-	PIM		SH	PLAYER		βP				+/-	PIM	PP	SH
Ilya Kovalchuk	6	4	2	6	-2	7	1	0	Stephen Weiss		5		-	7	7	2	0	0
Todd White	6	3	3	6	-3	0	1	0	David Booth		5			6	3	6	1	0
Vyacheslav Kozlo	v 6	2	4	6	-4	2	0	0	Nathan Horton		6				-2	6	1	0
Erik Christensen	4	1	4	5	2	2	0	0	Richard Zednik		6			6	1	10	0	0
Colby Armstrong	6	2	2	4	2	2	0	0	Gregory Campbel		5		-	6	4	0	0	0
Jim Slater	6	1	2	3	-1	4	0	0	Michael Frolik		6		1	4	0	2	0	0
Tobias Enstrom	6	0	3	3	-3	8	0	0	Cory Stillman		6			4	3	4	0	0
Zach Bogosian	4	2	0	2	1	6	1	1	Jay Bouwmeester		6		3	4	0	2	0	0
Rich Peverley	3	2	0	2	1	2	0	0	Ville Peltonen		6	_	1	_	-1	0	0	0
Jason Williams	3	1	1	2	-1	0	0	0	Radek Dvorak		6		2		-2	0	0	1
Ron Hainsey	6	0	2	2	-5	0	0	0	Karlis Skrastins		5			3	5	2	0	0
Bryan Little	5	1	0	1	-1	0	0	0	Keith Ballard		6		2		-2	6	0	0
Eric Boulton	6	0	1	1	0	21	0	0	Jassen Cullimore		5		2	2	3	0	0	0
Marty Reasoner	6	0	1	1	1	4	0	0	Noah Welch		3		0	1	1	0	0	0
Chris Thorburn	6	0	1	1	1	9	0	0	Brett McLean		6	•	1		-3	6	0	0
Garnet Exelby	5	0	1	1	5	2	0	0	Bryan McCabe		4	0	1		-1	5	0	0
Niclas Havelid	3	0	1	1	1	2	0	0	Rostislav Olesz		4	•	1	1	0	2	0	0
Nathan Oystrick	3	0	1	1	0	2	0	0	Anthony Stewart		4	0	1	1	1	5	0	0
Colin Stuart	3	0	1	1	1	0	0	0	Nick Boynton		5	-	-	0	0	5	0	0
Eric Perrin	5	0	0	0	-1	0	0	0	Kamil Kreps		4	0	0	0	-3	2	0	0
Boris Valabik	4	0	0	0	-2	2	0	0	Bryan Allen		1	-	-	0	0	0	0	0
Mathieu Schneide	r 3	0	0	0	-2	6	0	0	Wade Belak		1	0	0	0	1	2	0	0
Joey Crabb	1	0	0	0	-3	0	0	0	Shawn Matthias		1	0	0	0	-1	0	0	0
Grant Lewis	1	0	0	0	0	0	0	0	Cory Murphy		1	0	0	0	0	0	0	0
Clay Wilson	1	0	0	0	-1	0	0	0	Nick Tarnasky		1	0	0	0	0	0	0	0
GOALIE G	P MINS	W-L-C	OT G	A S	A :	SV (AA	SV%	GOALIE G	P MI	NS	W-L-OT	GA	SA	. 8	V G	AA :	SV%
Johan Hedberg 4	130	1-1-	0 5	7	0	65 2	2.31	.929	Tomas Vokoun 5	5 30)2	4-1-0	15	150	1:	35 2	.98	.900
Ondrej Pavelec 1	l 60	1-0-0	0 3	3 2	1	18 3	3.01	.857	Craig Anderson 1	1 5	9	0-1-0	3	32	2	9 3	.04	.906
Kari Lehtonen 3	3 172	0-2-	1 14	4 9	9	85 4	1.89	.859										

TEAM STATISTICS

THE		CLI	0
TH	KA	ОП	O

POWER PLAY: 3-24 (12.5%) **PENALTY KILLING:** 25-27 (92.6%)

GOALS BY PERIOD

1st	2nd	3rd	OT	TOTAL
6	7	6	0	19

SHOTS BY PERIOD

1st	2nd	3rd	OT	TOTAL
86	56	41	0	183

PANTHERS

POWER PLAY: 2-27 (7.4%) **PENALTY KILLING:** 21-24 (87.5%)

GOALS BY PERIOD

 1st
 2nd
 3rd
 OT
 TOTAL

 5
 8
 8
 1
 22

1st	2nd	3rd	OT	TOTAL
55	69	62	4	190



ATLANTA THRASHERS vs. LOS ANGELES KINGS

2008-09 RECORD: 1-0-0



2008-09 RESULTS

AT ATLANTA	(0-0-0)		AT LOS ANGE	LES (1-0-0)	
DATE/OPP.	RESULT	GWG	DATE/OPP.	RESULT	GWG
No Games			Feb. 16 @ LA	W 7-6 (SO)	Christensen

INDIVIDUAL STATISTICS

THRASHERS PLAYER	GP	G	Α	PTS	+/-	PIM	PP	SH	KINGS PLAYER	GP	G	Α	PTS	+/-	PIM	PP	SH
Ilya Kovalchuk	1	2	1	3	2	0	1	0	Anze Kopitar	1	2	2	4	0	0	2	0
Zach Bogosian	1	0	3	3	2	0	0	0	Alexander Frolov	1	1	2	3	1	0	0	0
Bryan Little	1	1	1	2	2	2	0	0	Jack Johnson	1	1	1	2	-2	0	1	0
Marty Reasoner	1	1	1	2	1	0	0	0	Dustin Brown	1	0	2	2	0	0	0	0
Todd White	1	1	1	2	2	0	1	0	Drew Doughty	1	0	2	2	-3	0	0	0
Vyacheslav Kozlov	1	0	2	2	0	0	0	0	Patrick O'Sullivan	1	0	2	2	-1	0	0	0
Colin Stuart	1	1	0	1	0	2	0	1	Denis Gauthier	1	1	0	1	2	2	0	0
Tobias Enstrom	1	0	1	1	0	0	0	0	Jarret Stoll	1	1	0	1	-1	0	1	0
Ron Hainsey	1	0	1	1	1	4	0	0	Michal Handzus	1	0	1	1	-1	0	0	0
Rich Peverley	1	0	1	1	0	2	0	0	Derek Armstrong	1	0	0	0	0	7	0	0
Colby Armstrong	1	0	0	0	-1	2	0	0	Kyle Calder	1	0	0	0	-2	0	0	0
Eric Boulton	1	0	0	0	0	4	0	0	Matt Greene	1	0	0	0	-1	0	0	0
Erik Christensen	1	0	0	0	-1	0	0	0	Peter Harrold	1	0	0	0	0	0	0	0
Garnet Exelby	1	0	0	0	0	5	0	0	Raitis Ivanans	1	0	0	0	0	0	0	0
Niclas Havelid	1	0	0	0	-1	0	0	0	Sean O'Donnell	1	0	0	0	-1	0	0	0
Nathan Oystrick	1	0	0	0	2	0	0	0	Kyle Quincey	1	0	0	0	1	0	0	0
Eric Perrin	1	0	0	0	0	0	0	0	Brad Richardson	1	0	0	0	-1	2	0	0
Chris Thorburn	1	0	0	0	0	0	0	0	Wayne Simmonds	1	0	0	0	-1	0	0	0

KINGS POWER PLAY:

15

GOALIE GP MINS W-L-OT GA SA SV GAA SV% Johan Hedberg 1 65 1-0-0 6 45 39 5.55 .867

GOALIE	GP	MINS	W-L-OT	GA	SA	SV	GAA	SV%
Erik Ersberg	1	56	0-0-1	3	20	17	3.24	.850
Jonathan Quick	1	8	0-0-0	3	7	4	23.43	.571

4-8

(50.0%)

45

TEAM STATISTICS

THRASHERS		
POWER PLAY:	2-3	(66.7%)
PENALTY KILLING:	4-8	(50.0%)

GOALS	BY PERIO	D		
1st	2nd	3rd	OT	TOTAL

SHOTS	BY PERIO	D		
1st	2nd	3rd	OT	TOTAL
12	9	4	2	27

PENALT	Y KILLING:	1-	3	(33.3%)	
GOALS 1st	BY PERIOD	3rd	ОТ	TOTAL	
2	1	3	0	6	
SHOTS	BY PERIOD	3rd	ОТ	TOTAL	

19



ATLANTA THRASHERS vs. MINNESOTA WILD

2008-09 RECORD: 0-1-0



2008-09 RESULTS

AT ATLANTA (0	-1-0)		AT MINNESOTA (0-0-0)					
DATE/OPP.	RESULT	GWG	DATE/OPP.	RESULT	GWG			
Oct. 14 vs. MIN	L 2-4	Miettinen	No Games					

INDIVIDUAL STATISTICS

IMPIAINANT SIN	1101	เบง															
THRASHERS									WILD								
PLAYER	GP	G	Α	PTS	+/-	PIM	PP	SH	PLAYER	GP	G	Α	PTS	+/-	PIM	PP	SH
Bryan Little	1	1	1	2	1	0	0	0	Antti Miettinen	1	2	1	3	1	4	0	0
Ilya Kovalchuk	1	1	0	1	1	0	0	0	Andrew Brunette	1	1	1	2	2	0	1	0
Ron Hainsey	1	0	1	1	1	0	0	0	Mikko Koivu	1	0	2	2	3	0	0	0
Mathieu Schneider	1	0	1	1	-2	4	0	0	Marian Gaborik	1	1	0	1	0	0	0	0
Todd White	1	0	1	1	0	0	0	0	Brent Burns	1	0	1	1	1	0	0	0
Colby Armstrong	1	0	0	0	0	0	0	0	Eric Belanger	1	0	0	0	0	0	0	0
Eric Boulton	1	0	0	0	0	0	0	0	Marc-Andre Bergeror	1 1	0	0	0	-1	0	0	0
Erik Christensen	1	0	0	0	-1	0	0	0	Derek Boogaard	1	0	0	0	0	0	0	0
Tobias Enstrom	1	0	0	0	-2	2	0	0	Colton Gillies	1	0	0	0	0	0	0	0
Garnet Exelby	1	0	0	0	1	0	0	0	Kim Johnsson	1	0	0	0	2	0	0	0
Niclas Havelid	1	0	0	0	1	4	0	0	Owen Nolan	1	0	0	0	0	0	0	0
Vyacheslav Kozlov	1	0	0	0	-2	0	0	0	Benoit Pouliot	1	0	0	0	0	2	0	0
Nathan Oystrick	1	0	0	0	-1	0	0	0	Erik Reitz	1	0	0	0	0	0	0	0
Eric Perrin	1	0	0	0	0	0	0	0	Nick Schultz	1	0	0	0	0	0	0	0
Marty Reasoner	1	0	0	0	0	0	0	0	James Sheppard	1	0	0	0	-2	2	0	0
Jim Ślater	1	0	0	0	0	0	0	0	Martin Skoula	1	0	0	0	0	0	0	0
Chris Thorburn	1	0	0	0	0	0	0	0	Stephane Veilleux	1	0	0	0	-1	0	0	0
Jason Williams	1	0	0	0	-2	0	0	0	Craig Weller	1	0	0	0	0	0	0	0
GOALIE GP	MINS	W-L-(от с	SA S	Α :	SV G	iΑΑ	SV%	GOALIE GP I	MINS	W-L-O	T G	A S	A	sv d	AA	SV%
Kari Lehtonen 1	58	0-1-	ο.	4 26	ñ '	22 4	14	846	Niklas Backstrom 1	60	1-0-0	2	2	ŝ	24 2	00	923

TEAM STATISTICS THRASHERS

POWER F	PLAY:	0-	4	(0.0%)	POWER	PLAY:	1-	5	(
PENALTY	KILLING:	4-	5	(80.0%)	PENALT	Y KILLING:	4-	4	
GOALS F	BY PERIO	D			GOALS	BY PERIO	D		
1st	2nd	3rd	OT	TOTAL	1st	2nd	3rd	OT	
0	1	1	0	2	1	0	3	0	
SHOTS E	BY PERIO	D			SHOTS	BY PERIO	D		
1st	2nd	3rd	OT	TOTAL	1st	2nd	3rd	OT	
9	7	10	0	26	6	15	5	0	

WII D



ATLANTA THRASHERS vs. MONTREAL CANADIENS

2008-09 RECORD: 2-2-0



2008-09 RESULTS

AT ATLANTA (2-	-0-0)		AT MONTREAL	AT MONTREAL (0-2-0)					
DATE/OPP.	RESULT	GWG	DATE/OPP.	RESULT	GWG				
Jan. 20 vs. MTL	W 4-2	Peverley	Dec. 2 @ MTL	L 4-5	Lang				
Mar. 6 vs. MTL	W 2-0	Little	Mar. 24 @ MTL	L 3-6	Tanguay				

INDIVIDUAL STATISTICS

THRASHERS									CANADIENS	
PLAYER	GP	G	Α	PTS	+/-	PIM	PP	SH	PLAYER	GP
Ron Hainsey	4	2	3	5	1	2	1	0	Alex Kovalev	4
Ilya Kovalchuk	4	1	4	5	1	0	1	0	Alex Tanguay	3
Rich Peverley	3	2	2	4	4	0	0	0	Andrei Markov	4
Chris Thorburn	4	2	1	3	3	9	0	0	Saku Koivu	3
Zach Bogosian	3	2	1	3	1	9	0	0	Andrei Kostitsyn	4
Bryan Little	4	1	1	2	-1	8	1	0	Robert Lang	2
Colby Armstrong	4	0	2	2	1	2	0	0	Josh Gorges	4
Marty Reasoner	4	0	2	2	0	2	0	0	Tomas Plekanec	4
Eric Boulton	3	0	2	2	2	12	0	0	Steve Begin	2
Garnet Exelby	3	0	2	2	1	12	0	0	Matt D'Agostini	2
Erik Christensen	2	1	0	1	-1	0	0	0	Glen Metropolit	2
Joey Crabb	2	1	0	1	0	0	0	0	Max Pacioretty	2
Jason Williams	1	1	0	1	0	0	0	0	Patrice Brisebois	3
Vyacheslav Kozlov	4	0	1	1	-1	0	0	0	Christopher Higgins	3
Eric Perrin	4	0	1	1	1	2	0	0	Francis Bouillon	2
Todd White	4	0	1	1	-1	0	0	0	Mathieu Schneider	2
Jim Slater	3	0	1	1	0	12	0	0	Roman Hamrlik	4
Tobias Enstrom	4	0	0	0	0	0	0	0	Tom Kostopoulos	4
Nathan Oystrick	3	0	0	0	0	0	0	0	Maxim Lapierre	4
Boris Valabik	3	0	0	0	2	6	0	0	Mathieu Dandenault	3
Niclas Havelid	2	0	0	0	-1	0	0	0	Mike Komisarek	3
Colin Stuart	2	0	0	0	0	4	0	0	Sergei Kostitsyn	2
Anssi Salmela	1	0	0	0	-2	0	0	0	Guillaume Latendresse	e 2
Mathieu Schneider	1	0	0	0	1	0	0	0	Gregory Stewart	2
									Georges Laraque	1

GOALIE	GP	MINS	W-L-OT	GΑ	SA	SV	GAA	SV%
Kari Lehtonen	3	180	2-1-0	8	83	75	2.67	.904
Johan Hedberg	1	59	0-1-0	4	32	28	4.08	.875

CANADIENS								
PLAYER	GP	G	Α	PT:	S +/-	PIN	/ PP	SH
Alex Kovalev	4	2	3	5	2	4	2	0
Alex Tanguay	3	2	3	5	2	6	1	0
Andrei Markov	4	1	4	5	0	2	1	0
Saku Koivu	3	1	4	5	1	4	0	0
Andrei Kostitsyn	4	1	2	3	-2	0	0	0
Robert Lang	2	1	1	2	-2	4	0	0
Josh Gorges	4	0	2	2	-3	0	0	0
Tomas Plekanec	4	1	0	1	-1	2	0	0
Steve Begin	2	1	0	1	-1	0	0	0
Matt D'Agostini	2	1	0	1	2	0	0	0
Glen Metropolit	2	1	0	1	1	4	0	0
Max Pacioretty	2	1	0	1	0	4	1	0
Patrice Brisebois	3	0	1	1	-1	0	0	0
Christopher Higgin		0	1	1	2	4	0	0
Francis Bouillon	2	0	1	1	-1	0	0	0
Mathieu Schneider		0	1	1	-1	0	0	0
Roman Hamrlik	4	0	0	0	-1	0	0	0
Tom Kostopoulos	4	0	0	0	-3	8	0	0
Maxim Lapierre	4	0	0	0	-4	12	-	0
Mathieu Dandenau		0	0	0	3	0	0	0
Mike Komisarek	3	0	0	0	1	4	0	0
Sergei Kostitsyn	2	0	0	0	-3	0	0	0
Guillaume Latendre		0	0	0	-3	0	0	0
Gregory Stewart	2	0	0	0	1	5	0	0
Georges Laraque	1	0	0	0	0	0	0	0
Ryan O'Byrne	1	0	0	0	0	7	0	0
GOALIE GI	P MINS	W-L-	от (GA	SA	SV	GAA	SV%
Carey Price 2	125	1-0-	1	3	60	57	1.44	.950
Cristobal Huet 2	130	1-0-	1	4	52	48	1.85	.923

TEAM STATISTICS

THRASHERS

POWER PLAY: 3-20 (15.0%) **PENALTY KILLING:** 11-16 (68.8%)

GOALS BY PERIOD

1st	2nd	3rd	OT	TOTAL
4	2	7	0	13

SHOTS BY PERIOD

1st	2nd	3rd	ОТ	TOTAL
38	33	32	0	103

CANADIENS

POWER PLAY: 5-16 (31.2%) **PENALTY KILLING:** 17-20 (85.0%)

GOALS BY PERIOD

1st 2nd 3rd OT TOTAL
2 8 3 0 13

1st	2nd	3rd	OT	TOTAL
33	33	50	0	116



ATLANTA THRASHERS vs. **NASHVILLE PREDATORS**

-4

-1

-2 0

> 0 0

-2 0

SH

2008-09 REGORD: 1-0-1

2008-09 RESULTS

AT ATLANTA (0-	-0-1)		AT NASHVILLE (1-0-0)				
DATE/OPP.	RESULT	GWG	DATE/OPP.	RESULT	GWG		
Nov. 28 vs. NSH	L 3-4 (OT)	Suter	Jan. 17 @ NSH	W 7-4	Kovalchuk		

INDIVIDUAL STATISTICS

THRASHERS PLAYER	GP	G	Α	PTS	+/-	PIM	PP	SH	PREDATORS PLAYER	GP	G	Α	PTS	+/-	PIM	PP
Ilya Kovalchuk	2	2	1	3	2	0	0	0	Jason Arnott	2	1	2	3	-1	0	0
Rich Peverley	1	0	3	3	3	2	0	0	Dan Hamhuis	2	1	1	2	-4	4	0
Eric Perrin	2	1	1	2	2	0	0	0	Jordin Tootoo	2	1	1	2	-1	0	0
Todd White	2	1	1	2	1	2	0	0	Shea Weber	2	1	1	2	2	0	1
Zach Bogosian	1	1	1	2	4	0	0	0	Scott Nichol	1	1	1	2	2	0	0
Nathan Öystrick	1	1	1	2	0	0	0	0	Ryan Suter	2	1	0	1	0	0	0
Jason Williams	1	0	2	2	0	0	0	0	Martin Erat	2	0	1	1	0	2	0
Colby Armstrong	2	1	0	1	2	0	0	0	Vernon Fiddler	2	0	1	1	0	0	0
Bryan Little	2	1	0	1	0	0	0	0	Jerred Smithson	2	0	1	1	-4	0	0
Mathieu Schneider	2	1	0	1	5	0	0	0	Steve Sullivan	1	0	1	1	-2	0	0
Jim Slater	2	1	0	1	1	2	0	1	Wade Belak	2	0	0	0	0	0	0
Tobias Enstrom	2	0	1	1	-1	0	0	0	Radek Bonk	2	0	0	0	-2	4	0
Vyacheslav Kozlov	2	0	1	1	0	0	0	0	J.P. Dumont	2	0	0	0	-2	0	0
Marty Reasoner	2	0	1	1	2	2	0	0	Ville Koistinen	2	0	0	0	-3	0	0
Erik Christensen	1	0	1	1	2	0	0	0	David Legwand	2	0	0	0	-2	0	0
Eric Boulton	2	0	0	0	0	0	0	0	Joel Ward	2	0	0	0	-3	2	0
Ron Hainsey	2	0	0	0	1	0	0	0	Greg Zanon	2	0	0	0	-2	0	0
Niclas Havelid	2	0	0	0	-1	4	0	0	Greg de Vries	1	0	0	0	0	0	0
Chris Thorburn	2	0	0	0	0	0	0	0	Kevin Klein	1	0	0	0	-2	0	0
Joey Crabb	1	0	0	0	0	0	0	0	Antti Pihlstrom	1	0	0	0	0	0	0
Garnet Exelby	1	0	0	0	0	2	0	0	Michael Santorelli	1	0	0	0	-3	0	0
Boris Valabik	1	0	0	0	2	0	0	0								

GOALIE	GP	MINS	W-L-OT	GA	SA	SV	GAA	SV%	GOALIE	GP	MINS	W-L-OT	GA	SA	SV	GAA	SV%
Kari Lehtonen	1	60	1-0-0	2	33	31	2.00	.939	Pekka Rinne	2	111	1-0-0	7	53	46	3.79	.868
Johan Hedberg	1	62	0-0-1	4	26	22	3.89	.846	Dan Ellis	1	11	0-1-0	3	4	1	16.67	.250

TEAM STATISTICS THRASHERS

TITLE TOTAL		
POWER PLAY:	0-6	(0.0%)
PENALTY KILLING:	8-9	(88.9%)

GOALS BY PERIOD

1st	2nd	3rd	OT	TOTAL
5	2	3	0	10

SHOTS BY PERIOD

1st	2nd	3rd	OT	TOTAL
23	17	17	0	57

PREDATORS

POWER PLAY:	1-9	(11.1%)
DENVITA KILLING:	6-6	(100.0%)

GOALS BY PERIOD

1st	2nd	3rd	OT	TOTAL
			-	

1st	2nd	3rd	OT	TOTAL
14	19	24	2	59



ATLANTA THRASHERS vs. NEW JERSEY DEVILS

2008-09 RECORD: 1-3-0



2008-09 RESULTS

AT ATLANTA (0)-2-0)		AT NEW JERS	EY (1-1-0)	
DATE/OPP.	RESULT	GWG	DATE/OPP.	RESULT	GWG
Oct. 16 vs. NJ	L 0-1	Madden	Nov. 1 @ NJ	L 1-6	Elias
Feb. 6 vs. NJ	L 1-5	Rolston	Jan. 8 @ NJ	W 4-0	Armstrong

INDIVIDUAL STATISTICS

THRASHERS									DEVILS								
PLAYER	GP	G	Α	PTS	+/-	PIM	PP	SH	PLAYER	GP	G	Α	PTS	+/-	PIM	PP	SH
Colby Armstrong	4	2	1	3	-1	0	0	0	Zach Parise	4	3	1	4	2	0	2	0
Ilya Kovalchuk	4	1	1	2	-2	2	1	0	Patrik Elias	4	1	3	4	3	4	0	0
Vyacheslav Kozlov	4	1	1	2	1	8	0	0	Brian Gionta	4	2	1	3	3	0	0	1
Marty Reasoner	4	1	1	2	0	0	0	0	John Madden	4	1	2	3	1	2	0	1
Todd White	4	0	2	2	-1	0	0	0	Johnny Oduya	4	0	3	3	4	0	0	0
Jim Slater	3	1	0	1	1	0	0	0	Dainius Zubrus	4	0	3	3	3	4	0	0
Ron Hainsey	4	0	1	1	-1	2	0	0	Travis Zajac	4	1	1	2	2	8	0	0
Mathieu Schneider	4	0	1	1	-3	4	0	0	Brian Rolston	3	1	1	2	1	0	1	0
Chris Thorburn	4	0	1	1	-1	7	0	0	Jamie Langenbrunner	r 4	0	2	2	1	0	0	0
Joey Crabb	1	0	1	1	1	0	0	0	Paul Martin	4	0	2	2	1	4	0	0
Rich Peverley	1	0	1	1	-1	0	0	0	David Clarkson	4	1	0	1	0	7	0	0
Eric Boulton	4	0	0	0	-3	35	0	0	Jay Pandolfo	3	1	0	1	-1	2	0	0
Tobias Enstrom	4	0	0	0	1	4	0	0	Nicklas Bergfors	1	1	0	1	0	0	0	0
Niclas Havelid	4	0	0	0	-1	0	0	0	Mike Mottau	4	0	1	1	3	0	0	0
Eric Perrin	4	0	0	0	-1	0	0	0	Michael Rupp	4	0	1	1	-2	14	0	0
Bryan Little	3	0	0	0	-1	0	0	0	Colin White	4	0	1	1	2	2	0	0
Nathan Oystrick	3	0	0	0	-2	2	0	0	Bryce Salvador	4	0	0	0	-1	2	0	0
Jason Williams	3	0	0	0	-1	0	0	0	Andy Greene	3	0	0	0	-1	0	0	0
Zach Bogosian	2	0	0	0	-1	0	0	0	Bobby Holik	3	0	0	0	-2	4	0	0
Erik Christensen	2	0	0	0	0	0	0	0	Sheldon Brookbank	1	0	0	0	0	5	0	0
Garnet Exelby	2	0	0	0	0	23	0	0	Brendan Shanahan	1	0	0	0	0	5	0	0
Joe Motzko	1	0	0	0	-1	0	0	0	Petr Vrana	1	0	0	0	-1	0	0	0
Brett Sterling	1	0	0	0	-1	0	0	0									
Colin Stuart	1	0	0	0	-2	0	0	0									
Boris Valabik	1	0	0	0	0	2	0	0									
GOALIE GP	MINS	W-L-	от с	GA S	Α :	SV G	AA S	SV%	GOALIE GP N	/INS	W-L-	от о	GA S	Α :	SV G	AA :	SV%

Kari Lehtonen	3	147	1-2-0	6	88	82	2.46	.932
Ondrej Pavelec	1	20	0-0-0	0	6	6	0.00	1.000
Johan Hedberg	2	71	0-1-0	6	33	27	5.04	.818

GOALIE	GP	MINS	W-L-OT	GA	SA	SV	GAA	SV%
Martin Brodeur	2	87	2-0-0	0	30	30	0.00	1.000
Kevin Weekes	3	113	1-0-0	3	52	49	1.59	.942
Scott Clemmense	n 1	40	0-1-0	3	19	16	4.50	.842

TEAM STATISTICS

THRASHERS	

POWER PLAY: 1-19 (5.3%) **PENALTY KILLING:** 18-21 (85.7%)

GOALS BY PERIOD

1st	2nd	3rd	OT	TOTAL
0	4	2	0	6

SHOTS BY PERIOD

1st	2nd	3rd	OT	TOTAL
25	33	43	0	101

DEVILS

POWER PLAY: 3-21 (14.3%) **PENALTY KILLING:** 18-19 (94.7%)

GOALS BY PERIOD

 1st
 2nd
 3rd
 OT
 TOTAL

 4
 8
 0
 0
 12

1st	2nd	3rd	OT	TOTAL
43	58	26	0	127



ATLANTA THRASHERS vs. NEW YORK ISLANDERS

2008-09 RECORD: 3-1-0

	RESU	

AT ATLANTA (1-	-1-0)		AT NY ISLANDE	ERS (2-0-0)	
DATE/OPP.	RESULT	GWG	DATE/OPP.	RESULT	GWG
Nov. 6 vs. NYI	W 4-3	Enstrom	Dec. 6 @ NYI	W 5-1	Kovalchuk
Jan. 29 vs. NYI	L 4-5	Okposo	Dec. 23 @ NYI	W 4-2	Little

INDIVIDUAL STATISTICS

THRASHERS	CD.	_		DTC	.,	DIM	DD.	CII	ISLANDERS	CD	_		DTC	.,	DIM	DD.	CII
PLAYER Ilya Kovalchuk	GP 4	G	A 5	PTS 7	+/- -2	PIM 2	PP	SH	PLAYER Mark Streit	GP 4	G	A 6	PTS 6	+/- 2	PIM 6	PP	SH 0
Vyacheslav Kozlov	4	2	4	6	3	0	0	0	Trent Hunter	4	2	1	3	0	6	0	0
Bryan Little	4	3	2	5	6	0	1	0	Doug Weight	3	1	2	3	-2	2	0	0
Tobias Enstrom	4	1	3	4	6	4	0	0	Kyle Okposo	3	2	0	2	1	0	0	0
Jason Williams	3	1	2	3	0	2	1	0	Bill Guerin	1	1	1	2	-3	4	1	0
Rich Peverlev	1	1	2	3	-2	0	1	0	Andy Hilbert	4	1	1	2	0	2	0	0
Todd White	1	0	3	3	3	0	0	0	Frans Nielsen	2	1	1	2	0	0	0	0
Colby Armstrong	4	1	1	2	2	0	0	0	Joshua Bailey	3	0	2	2	0	0	0	0
Eric Boulton	4	1	1	2	1	10	0	0	Tim Jackman	3	1	0	1	-1	22	0	0
Eric Perrin	4	1	1	2	0	0	1	0	Sean Bergenheim	2	1	0	1	0	2	0	1
Marty Reasoner	4	1	1	2	2	0	0	0	Jon Sim	2	1	0	1	-1	0	1	0
Mathieu Schneider	2	1	1	2	1	4	0	0	Richard Park	4	0	1	1	0	4	0	0
Chris Thorburn	4	1	0	1	0	12	0	0	Blake Comeau	3	0	1	1	-1	0	0	0
Zach Bogosian	1	1	0	1	0	0	0	0	Mike Comrie	3	0	1	1	-2	2	0	0
Boris Valabik	4	Ó	1	1	-3	16	0	0	Brendan Witt	3	0	1	1	-2	0	0	0
Joey Crabb	3	0	1	1	2	7	0	0	Bruno Gervais	2	0	1	1	1	0	0	0
Nathan Oystrick	3	0	1	1	1	0	0	0	Chris Campoli	4	0	0	0	-5	15	0	0
Jim Slater	3	0	1	1	1	2	0	0	Thomas Pock	á	0	0	0	-4	0	0	0
Garnet Exelby	2	0	1	1	1	2	0	0	Nate Thompson	3	0	0	0	-2	0	0	0
Ron Hainsey	4	0	0	0	-2	0	0	0	Freddy Meyer	2	0	0	0	-1	0	0	0
Niclas Havelid	4	0	0	0	5	2	0	0	Andy Sutton	2	0	0	0	1	8	0	0
Erik Christensen	2	0	0	0	-4	0	0	0	Jeff Tambellini	2	0	0	0	-2	0	0	0
	_	-	-	-		-	-	-	Joe Callahan	1	0	0	0	1	0	0	0
									Mitchell Fritz	1	0	0	0	0	0	0	0
									Radek Martinek	1	0	0	0	-1	0	0	0
									Mike Sillinger	1	0	0	0	-1	0	0	0
									Brett Skinner	1	0	0	0	0	0	0	0
									Ben Walter	1	0	0	0	0	0	0	0
COVIDE CD	DAINE	\A/ I	$\alpha r \alpha$	24 6	۸ ۱	ev c	A A C	21/0/									

GOALIE	GP	MINS	W-L-OT	GΑ	SA	SV	GAA	SV%
Johan Hedberg	3	165	2-1-0	4	72	68	1.45	.944
Ondrej Pavelec	1	60	1-0-0	3	27	24	3.00	.889
Kari Lehtonen	1	13	0-0-0	4	15	11	18.07	.733

GOALIE	GP	MINS	W-L-OT	GA	SA	SV	GAA	SV%
Yann Danis	1	60	1-0-0	4	37	33	4.00	.892
Joey MacDonald	3	178	0-3-0	12	70	58	4.04	.829

TEAM STATISTICS

				S

POWER PLAY:	4-20	(20.0%)
PENALTY KILLING:	14-16	(87.5%)

GOALS BY PERIOD

1st	2nd	3rd	OT	TOTAL
3	3	11	0	17

SHOTS BY PERIOD

011010	D L	_		
1st	2nd	3rd	OT	TOTAL
28	40	40	0	108

ISLANDERS

POWER PLAY: 2-16 (12.5%)
PENALTY KILLING: 16-20 (80.0%)

GOALS BY PERIOD

1st	2nd	3rd	OT	TOTAL	
6	3	2	0	11	

		-			
1st	2nd	3rd	OT	TOTAL	
50	37	27	Λ	114	



ATLANTA THRASHERS vs. NEW YORK RANGERS

2008-09 REGORD: 2-1-1

•



2008-09 RESULTS

AT ATLANTA (1	-0-1)		AT NY RANGEI	RS (1-1-0)	
DATE/OPP.	RESULT	GWG	DATE/OPP.	RESÚLT	GWG
Dec. 10 vs. NYR	L 2-3 (OT)	Gomez	Oct. 30 @ NYR	L 2-3	Girardi
Mar. 26 vs. NYR	W 5-4 (SO)	White	Feb. 3 @ NYR	W 2-1 (SO)	Kozlov

INDIVIDUAL STATISTICS

THRASHERS									RANGERS								
PLAYER	GP	G	Α	PTS	+/-	PIM	PP	SH	PLAYER	GP	G	Α	PTS	+/-	PIM	PP	SH
Ilya Kovalchuk	4	2	2	4	-1	10	0	0	Markus Naslund	4	3	1	4	3	4	0	0
Todd White	4	1	3	4	3	2	0	0	Chris Drury	4	1	3	4	0	4	1	0
Vyacheslav Kozlov	4	2	1	3	0	4	0	0	Nikolai Zherdev	4	2	1	3	3	2	1	0
Colby Armstrong	4	1	2	3	1	0	0	0	Brandon Dubinsky	4	0	3	3	1	8	0	0
Anssi Salmela	1	0	2	2	2	0	0	0	Wade Redden	4	0	3	3	6	0	0	0
Bryan Little	4	1	0	1	0	2	1	0	Scott Gomez	4	1	1	2	2	6	0	0
Joey Crabb	1	1	0	1	1	0	0	0	Paul Mara	4	0	2	2	1	2	0	0
Joe Motzko	1	1	0	1	1	0	0	0	Derek Morris	1	0	2	2	1	0	0	0
Tobias Enstrom	4	0	1	1	0	0	0	0	Ryan Callahan	4	1	0	1	0	2	0	1
Nathan Oystrick	4	0	1	1	1	7	0	0	Daniel Girardi	4	1	0	1	0	2	0	0
Marty Reasoner	4	0	1	1	2	6	0	0	Colton Orr	4	1	0	1	-1	7	0	0
Chris Thorburn	4	0	1	1	0	0	0	0	Nik Antropov	1	1	0	1	-1	0	1	0
Rich Peverley	2	0	1	1	-1	0	0	0	Fredrik Sjostrom	4	0	1	1	-1	0	0	0
Boris Valabik	1	0	1	1	1	0	0	0	Marc Staal	4	0	1	1	-4	0	0	0
Eric Boulton	4	0	0	0	0	5	0	0	Aaron Voros	3	0	1	1	0	2	0	0
Ron Hainsey	4	0	0	0	0	4	0	0	Dmitri Kalinin	2	0	1	1	-3	0	0	0
Eric Perrin	4	0	0	0	-1	2	0	0	Blair Betts	4	0	0	0	-2	0	0	0
Garnet Exelby	3	0	0	0	-2	4	0	0	Lauri Korpikoski	3	0	0	0	-2	2	0	0
Niclas Havelid	3	0	0	0	-1	0	0	0	Michal Rozsival	3	0	0	0	-2	0	0	0
Jim Slater	3	0	0	0	-1	4	0	0	Nigel Dawes	2	0	0	0	-1	0	0	0
Zach Bogosian	2	0	0	0	0	0	0	0	Artem Anisimov	1	0	0	0	0	0	0	0
Mathieu Schneider	2	0	0	0	0	4	0	0	Sean Avery	1	0	0	0	0	2	0	0
Colin Stuart	2	0	0	0	0	2	0	0	Dan Fritsche	1	0	0	0	-1	0	0	0
Jason Williams	2	0	0	0	-4	0	0	0	Erik Reitz	1	0	0	0	0	5	0	0
Erik Christensen	1	0	0	0	-1	0	0	0	Michael Sauer	1	0	0	0	1	0	0	0

GOALIE	GP	MINS	W-L-OT	GA	SA	SV	GAA	SV%
Johan Hedberg	2	105	1-0-1	6	50	44	3.42	.880
Kari Lehtonen	3	143	1-1-0	5	83	78	2.09	.940

 GOALIE
 GP MINS
 W-L-OT
 GA
 SA
 SV
 GAA
 SV%

 Henrik Lundqvist
 2
 124
 1-0-1
 3
 51
 48
 1,45
 ,941

 Stephen Valiquette
 2
 125
 1-0-1
 6
 59
 53
 2,87
 ,898

TEAM STATISTICS THRASHERS

TITLU TOTTE TO		
POWER PLAY:	1-14	(7.1%)
PENALTY KILLING:	16-19	(84.2%)

GOALS BY PERIOD

1st	2nd	3rd	OT	TOTAL
1	3	5	0	9

SHOTS BY PER	RIOD
--------------	------

1st	2nd	3rd	OT	TOTAL
37	34	37	2	110

RANGERS

POWER PLAY: 3-19 (15.8%)
PENALTY KILLING: 13-14 (92.9%)

GOALS BY PERIOD

1st	2nd	3rd	OT	TOTAL	
2	4	4	1	11	

1st	2nd	3rd	OT	TOTAL
44	45	38	6	133



ATLANTA THRASHERS vs. OTTAWA SENATORS

2008-09 RECORD: 2-2-0



0

2008-09 RESULTS

AT ATLANTA (1-	-1-0)		AT OTTAWA (1-	1-0)	
DATE/OPP.	RESULT	GWG	DATE/OPP.	RESULT	GWG
Jan. 14 vs. OTT	L 2-3	McAmmond	Dec. 3 @ OTT	L 1-5	Spezza
Mar. 28 vs. OTT	W 6-2	Reasoner	Dec. 16 @ OTT	W 4-1	Armstrong

INDIVIDUAL STATISTICS

THRASHERS									SENATORS								
PLAYER	GP	G	Α	PTS	+/-	PIM	PP	SH	PLAYER	GP	G	Α	PTS	+/-	PIM	PP	SH
Vyacheslav Kozlov	4	2	3	5	0	0	2	0	Jason Spezza	4	4	2	6	0	2	3	0
Todd White	4	2	3	5	-1	4	2	0	Daniel Alfredsson	4	2	2	4	0	0	1	0
Colby Armstrong	4	3	1	4	2	0	1	0	Brendan Bell	3	1	3	4	0	2	1	0
Tobias Enstrom	4	1	3	4	1	2	1	0	Filip Kuba	4	0	4	4	1	2	0	0
Eric Perrin	4	0	4	4	3	0	0	0	Dany Heatley	4	1	2	3	-1	18	0	0
Ilya Kovalchuk	4	1	2	3	-2	2	0	0	Ryan Shannon	2	1	2	3	-2	0	1	0
Eric Boulton	3	1	1	2	1	4	0	0	Mike Fisher	4	0	2	2	-1	12	0	0
Nathan Oystrick	3	1	1	2	2	16	0	0	Jarkko Ruutu	4	0	2	2	0	9	0	0
Marty Reasoner	4	1	0	1	0	0	0	0	Chris Kelly	4	1	0	1	-1	6	0	0
Chris Thorburn	4	1	0	1	0	6	0	0	Shean Donovan	3	1	0	1	2	0	0	0
Ron Hainsey	4	0	1	1	-1	2	0	0	Dean McAmmond	1	1	0	1	1	2	0	0
Jim Slater	4	0	1	1	-1	10	0	0	Nick Foligno	4	0	1	1	0	9	0	0
Joey Crabb	3	0	1	1	0	0	0	0	Chris Phillips	4	0	1	1	-2	2	0	0
Niclas Havelid	3	0	1	1	-1	2	0	0	Brian Lee	3	0	1	1	-2	2	0	0
Rich Peverley	2	0	1	1	2	0	0	0	Christoph Schubert	3	0	1	1	2	2	0	0
Erik Christensen	1	0	1	1	1	0	0	0	Jesse Winchester	4	0	0	0	0	10	0	0
Bryan Little	4	0	0	0	-1	2	0	0	Chris Neil	3	0	0	0	-2	2	0	0
Garnet Exelby	3	0	0	0	-1	4	0	0	Jason Smith	3	0	0	0	1	2	0	0
Boris Valabik	3	0	0	0	0	13	0	0	Antoine Vermette	3	0	0	0	1	0	0	0
Zach Bogosian	2	0	0	0	1	2	0	0	Alexandre Picard	2	0	0	0	0	0	0	0
Jason Williams	2	0	0	0	0	0	0	0	Anton Volchenkov	2	0	0	0	-2	0	0	0
Anssi Salmela	1	0	0	0	1	0	0	0	Cody Bass	1	0	0	0	0	5	0	0
Mathieu Schneider	1	0	0	0	0	2	0	0	Chris Campoli	1	0	0	0	0	2	0	0
Colin Stuart	1	0	0	0	0	0	0	0	Mike Comrie	1	0	0	0	-1	0	0	0

GOALIE	GP	MINS	W-L-OT	GA	SA	SV	GAA	SV%
Ondrej Pavelec	2	120	1-1-0	6	63	57	3.00	.905
Johan Hedberg	1	60	1-0-0	3	21	18	3.00	.857
Kari Lehtonen	1	59	0-1-0	3	30	27	3.06	.900

GOALIE	GP	MINS	W-L-OT	GA	SA	SV	GAA	SV%
Alex Auld	2	86	1-0-0	3	34	31	2.10	.912
Brian Elliott	2	94	1-1-0	6	52	46	3.82	.885
Martin Gerber	1	60	0-1-0	3	24	21	3.02	.875

TEAM STATISTICS

TH				

(27.3%) POWER PLAY: 6-22 PENALTY KILLING: 12-18 (66.7%)

GOALS BY PERIOD

1st	2nd	3rd	OT	TOTAL
6	3	4	0	13

SHOTS BY PERIOD

CHOTO DI I ENIOD									
	1st	2nd	3rd	OT	TOTAL				
	37	43	31	0	111				

SENATORS

Ilja Zubov

POWER PLAY: 6-18 (33.3%)PENALTY KILLING: 16-22 (72.7%)

GOALS BY PERIOD

1st	2nd	3rd	OT	TOTAL	
7	2	3	0	12	

1st	2nd	3rd	OT	TOTAL
50	31	33	0	114



ATLANTA THRASHERS vs. PHILADELPHIA FLYERS

PTS +/- PIM PP

> 2 0 4 2

> 0 0

0 4

-1 -1 -1

-1

-1

-2

SH

2008-09 RECORD: 0-4-0

2008-	N9	RESUL	TS.
7000	UU	ILLUUL	ıv

AT ATLANTA (0	-2-0)		AT PHILADELPHIA (0-2-0)					
DATE/OPP.	RESULT	GWG	DATE/OPP.	RESULT	GWG			
Oct. 28 vs. PHI	L 0-7	Lupul	Nov. 16 @ PHI	L 3-4	Lupul			
Feb. 8 vs. PHI	L 2-3	Carter	Jan. 21 @ PHI	L 3-5	Knuble			

INDIVIDUAL STATISTICS

THRASHERS									FLYERS				
PLAYER	GP	G	Α	PTS	+/-	PIM	PP	SH	PLAYER	GP	G	Α	-
Ilya Kovalchuk	4	2	3	5	-2	6	1	0	Simon Gagne	4	3	6	
Vyacheslav Kozlov	4	2	1	3	-3	6	1	0	Mike Knuble	4	5	1	
Erik Christensen	4	1	0	1	-2	0	0	0	Jeff Carter	4	2	4	
Bryan Little	4	1	0	1	-6	0	0	0	Joffrey Lupul	4	4	1	
Eric Perrin	4	1	0	1	-2	2	0	0	Glen Metropolit	4	1	3	
Chris Thorburn	4	1	0	1	-1	5	0	0	Scott Hartnell	4	1	2	
Colby Armstrong	4	0	1	1	-3	8	0	0	Braydon Coburn	4	0	3	
Ron Hainsey	4	0	1	1	0	0	0	0	Mike Richards	3	0	3	
Todd White	4	0	1	1	-6	0	0	0	Luca Sbisa	2	0	2	
Garnet Exelby	3	0	1	1	-1	6	0	0	Kimmo Timonen	4	1	0	
Mathieu Schneider	3	0	1	1	-1	2	0	0	Darroll Powe	3	1	0	
Rich Peverley	2	0	1	1	0	0	0	0	Randy Jones	2	1	0	
Eric Boulton	4	0	0	0	1	12	0	0	Andrew Alberts	4	0	1	
Tobias Enstrom	4	0	0	0	-6	0	0	0	Matt Carle	3	0	1	
Niclas Havelid	4	0	0	0	-8	0	0	0	Scottie Upshall	3	0	1	
Marty Reasoner	3	0	0	0	-2	2	0	0	Claude Giroux	2	0	1	
Boris Valabik	3	0	0	0	0	13	0	0	Arron Asham	4	0	0	
Zach Bogosian	2	0	0	0	1	0	0	0	Riley Cote	3	0	0	
Jim Slater	2	0	0	0	1	2	0	0	Ossi Vaananen	3	0	0	
Jason Williams	2	0	0	0	0	2	0	0	Andreas Nodl	2	0	0	
Joey Crabb	1	0	0	0	0	0	0	0	Jared Ross	2	0	0	
Joe Motzko	1	0	0	0	0	0	0	0	Steve Eminger	1	0	0	
Nathan Oystrick	1	0	0	0	-1	0	0	0	Josh Gratton	1	0	0	
Colin Stuart	1	0	0	0	0	0	0	0	Lasse Kukkonen	1	0	0	
									Ryan Parent	1	0	0	

GOALIE	GP	MINS	W-L-OT	GΑ	SA	SV	GAA	SV%
Johan Hedberg	2	117	0-2-0	7	55	48	3.59	.873
Kari Lehtonen	2	119	0-2-0	11	63	52	5.57	.825

GOALIE GP MINS W-L-OT GA SA SV GAA SV% Antero Niittymaki 4 240 4-0-0 8 118 110 2.00 .932

TEAM STATISTICS

THRASHERS		
POWER PLAY:	2-16	(12.5%)
PENALTY KILLING:	11-16	(68.8%)
GOALS BY PERIOD		

1st	2nd	3rd	OT	TOTAL
0	1	7	0	8

SHOTS	BY PERIO	D		
1st	2nd	3rd	OT	TOTAL
31	37	50	0	118

POWER PENALT	_	-	16 I-16	(31.2%) (87.5%)
GOALS 1st	BY PERIOD 2nd	3rd	ОТ	TOTAL
6	5	8	0	19
SHOTS	BY PERIOD			
1st	2nd	3rd	OT	TOTAL



ATLANTA THRASHERS vs. PHOENIX COYOTES

2008-09 RECORD: 0-0-1

200	0 00	RESU	I TC
ZUU	0-UJ	UEOU	LIO

AT ATLANTA (0-0-0)		AT PHOENIX (0-0-1)					
DATE/OPP.	RESULT	GWG	DATE/OPP.	RESULT	GWG			
No Games			Feb. 19 @ PHX	L 3-4 (SO)	Carcillo			

INDIVIDUAL STATISTICS

INDIVIDUAL STA	11211	บีจิ															
THRASHERS	O D	•		DT0	.,	DIM			COYOTES	0.0	_		DT0	.,	DIM		011
PLAYER	GP	G		PTS	+/-	PIM			PLAYER	GP	G		PTS	+/-	PIM	PP	SH
Ilya Kovalchuk	1	1	1	2	1	2	0	0	Steven Goertzen	1	1	0	1	1	0	0	0
Bryan Little	1	1	1	2	1	0	0	0	Joakim Lindstrom	1	1	0	1	-1	0	1	0
Erik Christensen	1	1	0	1	0	2	1	0	Viktor Tikhonov	1	1	0	1	1	0	0	0
Ron Hainsey	1	0	1	1	1	0	0	0	Daniel Carcillo	1	0	1	1	1	7	0	0
Rich Peverley	1	0	1	1	1	0	0	0	Shane Doan	1	0	1	1	-1	2	0	0
Todd White	1	0	1	1	1	2	0	0	Todd Fedoruk	1	0	1	1	1	0	0	0
Colby Armstrong	1	0	0	0	0	0	0	0	Olli Jokinen	1	0	1	1	1	0	0	0
Zach Bogosian	1	0	0	0	-1	0	0	0	Zbynek Michalek	1	0	1	1	-1	0	0	0
Tobias Enstrom	1	0	0	0	1	0	0	0	Keith Yandle	1	0	1	1	1	0	0	0
Garnet Exelby	1	0	0	0	0	9	0	0	Mikkel Boedker	1	0	0	0	-1	0	0	0
Niclas Havelid	1	0	0	0	0	0	0	0	Martin Hanzal	1	0	0	0	-2	0	0	0
Vyacheslav Kozlov	1	0	0	0	0	0	0	0	Ed Jovanovski	1	0	0	0	0	5	0	0
Jordan LaVallee	1	0	0	0	-1	0	0	0	Ken Klee	1	0	0	0	1	0	0	0
Nathan Oystrick	1	0	0	0	-1	0	0	0	Derek Morris	1	0	0	0	0	0	0	0
Eric Perrin	1	0	0	0	-1	0	0	0	Peter Mueller	1	0	0	0	-1	0	0	0
Marty Reasoner	1	0	0	0	0	0	0	0	Steven Reinprecht	1	0	0	0	0	0	0	0
Colin Stuart	1	0	0	0	0	0	0	0	Kurt Sauer	1	0	0	0	-1	0	0	0
Chris Thorburn	1	0	0	0	-1	5	0	0	Daniel Winnik	1	0	0	0	1	0	0	0
GOALIE GP	MINS	W-L-0	T GA	A SA	Α :	sv o	GAA	SV%	GOALIE GP	MINS	W-L-C	T G/	A S	Α :	SV G	iΑΑ	SV%
Kari Lehtonen 1	6/	0.0.1	3	40	١ .	37	70	025	Mikaal Tallaviet 1	65	100	1 2	2	2	10 2	77	064

TEAM STATISTICS

THRASHERS		
POWER PLAY:	1-1	(100%)
PENALTY KILLING:	3-4	(75.0%)

		IOD

1st	2nd	3rd	OT	TOTAL
1	1	1	n	3

SHOTS BY PERIOD

1st	2nd	3rd	ОТ	TOTAL
3	10	7	2	22

COYOTES

POWER PLAY:	1-4	(25.0%)
PENALTY KILLING:	0-1	(0.0%)

GOALS BY PERIOD

1St	2na	3ra	OI	IUIAL
1	2	0	0	3

		-		
1st	2nd	3rd	OT	TOTAL
9	17	8	6	40



ATLANTA THRASHERS vs. PITTSBURGH PENGUINS

2008-09 RECORD: 0-4-0



2008-09 RESULTS

AT ATLANTA (0	-2-0)		AT PITTSBURG	iH (0-2-0)	
DATE/OPP.	RESULT	GWG	DATE/OPP.	RESULT	GWG
Nov. 20 vs. PIT	L 2-3	Sykora	Jan. 6 @ PIT	L 1-3	Sykora
Dec. 18 vs. PIT	L 3-6	Satan	Mar. 17 @ PIT	L 2-6	Staal

INDIVIDUAL STATISTICS

THRASHERS									PENGUINS								
PLAYER	GP	G	Α	PTS	+/-	PIM	PP	SH	PLAYER	GP	G	Α	PTS	+/-	PIM	PP	SH
Vyacheslav Kozlov	4	1	3	4	-3	2	1	0	Evgeni Malkin	4	4	9	13	5	2	1	0
Ilya Kovalchuk	3	1	2	3	-1	0	1	0	Sidney Crosby	4	2	6	8	1	8	1	0
Todd White	4	0	3	3	-3	2	0	0	Petr Sykora	4	3	2	5	3	0	2	0
Bryan Little	3	2	0	2	-2	0	1	0	Sergei Gonchar	1	1	3	4	2	0	1	0
Eric Perrin	4	0	2	2	0	0	0	0	Jordan Staal	4	2	1	3	3	0	1	0
Chris Thorburn	4	0	2	2	-2	12	0	0	Miroslav Satan	3	2	0	2	0	0	1	0
Colby Armstrong	4	1	0	1	-1	19	0	0	Kristopher Letang	4	0	2	2	1	2	0	0
Eric Boulton	4	1	0	1	0	12	0	0	Tyler Kennedy	3	0	2	2	2	2	0	0
Marty Reasoner	4	1	0	1	-1	2	0	0	Ryan Whitney	1	0	2	2	1	2	0	0
Jim Slater	3	1	0	1	1	2	0	0	Matt Cooke	4	1	0	1	2	6	0	0
Tobias Enstrom	4	0	1	1	-2	0	0	0	Philippe Boucher	3	1	0	1	3	4	0	0
Mathieu Schneider	2	0	1	1	0	2	0	0	Mark Eaton	3	1	0	1	1	6	0	0
Nathan Oystrick	4	0	0	0	0	2	0	0	Chris Kunitz	1	1	0	1	0	0	1	0
Ron Hainsey	3	0	0	0	-3	0	0	0	Pascal Dupuis	4	0	1	1	0	2	0	0
Niclas Havelid	3	0	0	0	1	4	0	0	Ruslan Fedotenko	4	0	1	1	-1	7	0	0
Boris Valabik	3	0	0	0	-4	13	0	0	Rob Scuderi	4	0	1	1	0	0	0	0
Jason Williams	3	0	0	0	-1	0	0	0	Bill Guerin	1	0	1	1	1	2	0	0
Erik Christensen	2	0	0	0	-1	0	0	0	Jeff Taffe	1	0	1	1	-1	0	0	0
Joey Crabb	2	0	0	0	0	2	0	0	Tim Wallace	1	0	1	1	1	0	0	0
Garnet Exelby	2	0	0	0	-2	2	0	0	Eric Godard	4	0	0	0	-2	15	0	0
Zach Bogosian	1	0	0	0	0	0	0	0	Brooks Orpik	4	0	0	0	2	2	0	0
Scott Lehman	1	0	0	0	0	0	0	0	Maxime Talbot	3	0	0	0	-1	12	0	0
Spencer Machacek	1	0	0	0	0	0	0	0	Hal Gill	2	0	0	0	-2	2	0	0
Rich Peverley	1	0	0	0	0	4	0	0	Alex Goligoski	2	0	0	0	3	0	0	0
Anssi Salmela	1	0	0	0	0	0	0	0	Dustin Jeffrey	1	0	0	0	0	0	0	0
Brett Sterling	1	0	0	0	0	2	0	0	Ryan Stone	1	0	0	0	1	0	0	0
Colin Stuart	1	0	0	0	-1	2	0	0	Michael Zigomanis	1	0	0	0	-1	0	0	0

GOALIE	GP	MINS	W-L-OT	GΑ	SA	SV	GAA	SV%
Kari Lehtonen	1	59	0-1-0	3	29	26	3.04	.897
Johan Hedberg	2	91	0-1-0	6	37	31	3.97	.838
Ondrej Pavelec	2	87	0-2-0	8	44	36	5.51	.818

GOALIE	GP	MINS	W-L-OT	GA	SA	SV	GAA	SV%
Marc-Andre Fleur	у 3	180	3-0-0	6	79	73	2.00	.924
Dany Sabourin	1	60	1-0-0	2	23	21	2.00	.913

TEAM STATISTICS

THRASHERS		
POWER PLAY:	3-20	(15.0%)
PENALTY KILLING:	12-20	(60.0%)

GOALS BY PERIOD

1st	2nd	3rd	OT	TOTAL
3	3	2	0	8

SHOTS BY PERIOD

1st	2nd	3rd	OT	TOTAL
29	29	44	0	102

PENGUINS

POWER PLAY: 8-20 (40.0%) **PENALTY KILLING:** 17-20 (85.0%)

GOALS BY PERIOD

 1st
 2nd
 3rd
 OT
 TOTAL

 6
 9
 3
 0
 18

SHOTS BY PERIOD

 1st
 2nd
 3rd
 OT
 TOTAL

 42
 47
 22
 0
 111



ATLANTA THRASHERS vs. ST. LOUIS BLUES

2008-09 RECORD: 0-1-0



2008-09 RESULTS

AT ATLANTA (0	-1-0)		AT ST. LOUIS		
DATE/OPP.	RESULT	GWG	DATE/OPP.	RESULT	GWG
Nov. 30 vs. STL	L 2-4	Boyes	No Games		

INDIVIDUAL STATISTICS

THRASHERS									BLUES								
PLAYER	GP	G	Α	PTS	+/-	PIM	PP	SH	PLAYER	GP	G	Α	PTS	+/-	PIM	PP	SH
Colby Armstrong	1	1	0	1	1	0	0	0	Brad Boyes	1	1	1	2	-1	0	1	0
Niclas Havelid	1	1	0	1	1	0	0	0	Jeff Woywitka	1	0	2	2	1	0	0	0
Ron Hainsey	1	0	1	1	0	4	0	0	David Backes	1	1	0	1	1	0	0	0
Vyacheslav Kozlov	1	0	1	1	-1	0	0	0	Jay McClement	1	1	0	1	2	0	0	0
Todd White	1	0	1	1	-1	2	0	0	Keith Tkachuk	1	1	0	1	0	0	1	0
Eric Boulton	1	0	0	0	0	5	0	0	Patrik Berglund	1	0	1	1	0	0	0	0
Joey Crabb	1	0	0	0	1	0	0	0	Eric Brewer	1	0	1	1	0	0	0	0
Tobias Enstrom	1	0	0	0	0	0	0	0	Carlo Colaiacovo	1	0	1	1	-1	2	0	0
Garnet Exelby	1	0	0	0	0	0	0	0	Brandon Crombeen	1	0	1	1	1	5	0	0
Ilya Kovalchuk	1	0	0	0	-1	0	0	0	Barret Jackman	1	0	0	0	2	0	0	0
Bryan Little	1	0	0	0	-1	0	0	0	Jay McKee	1	0	0	0	-1	0	0	0
Nathan Oystrick	1	0	0	0	-1	2	0	0	Cam Paddock	1	0	0	0	-1	0	0	0
Eric Perrin	1	0	0	0	0	0	0	0	David Perron	1	0	0	0	0	2	0	0
Marty Reasoner	1	0	0	0	1	0	0	0	Roman Polak	1	0	0	0	-1	0	0	0
Mathieu Schneider	1	0	0	0	0	0	0	0	Steve Regier	1	0	0	0	0	0	0	0
Jim Slater	1	0	0	0	0	0	0	0	Yan Stastny	1	0	0	0	0	0	0	0
Chris Thorburn	1	0	0	0	0	0	0	0	Alexander Steen	1	0	0	0	-1	0	0	0
Jason Williams	1	0	0	0	0	0	0	0	Brad Winchester	1	0	0	0	-1	0	0	0
GOALIE GP	MINS	W-L-	от с	GA S	Α :	SV C	BAA	SV%	GOALIE GP	MINS	W-L-	от с	GA S	Α :	SV G	AA:	SV%

TEAM STATISTICS THRASHERS

Ondrej Pavelec 1 59 0-1-0 3 46 43 3.05 .935

POWER PENALT	PLAY: Y KILLING:	0-: 2-		(0.0%) (50.0%)	POWER I	PLAY: / Killing:	2-		(50.0%) (100.0%
GOALS	BY PERIO	D			GOALS	BY PERIC	D		
1st	2nd	3rd	OT	TOTAL	1st	2nd	3rd	OT	TOTAL
2	0	0	0	2	1	1	2	0	4
SHOTS	BY PERIO	D			SHOTS	BY PERIO	D		
1st	2nd	3rd	OT	TOTAL	1st	2nd	3rd	OT	TOTAL
12	7	11	0	30	15	14	18	0	47

Chris Mason

BLUES

1 60 1-0-0 2 30

28 2.01 .933



ATLANTA THRASHERS vs. SAN JOSE SHARKS

2008-09 RECORD: 0-1-0

200	18-09	RESU	TS

AT ATLANTA	(0-0-0)		AT SAN JOSE		
DATE/OPP.	RESULT	GWG	DATE/OPP.	RESULT	GWG
No Games			Feb. 21 @ SJ	L 1-3	Cheechoo

INDIVIDUAL STATISTICS

THRASHERS									SHARKS							
PLAYER	GP	G	Α	PTS	+/-	PIM	PP	SH	PLAYER	GP	G	Α	PTS	+/-	PIM	
Bryan Little	1	1	0	1	-1	0	1	0	Jonathan Cheechoo	1	1	0	1	0	0	
Vyacheslav Kozlov	1	0	1	1	0	0	0	0	Ryane Clowe	1	1	0	1	1	0	
Todd White	1	0	1	1	-1	0	0	0	Joe Thornton	1	1	0	1	0	2	
Colby Armstrong	1	0	0	0	0	0	0	0	Rob Blake	1	0	1	1	1	2	
Zach Bogosian	1	0	0	0	0	0	0	0	Dan Boyle	1	0	1	1	0	0	
Erik Christensen	1	0	0	0	0	0	0	0	Milan Michalek	1	0	1	1	1	0	
Tobias Enstrom	1	0	0	0	-1	0	0	0	Joe Pavelski	1	0	1	1	1	0	
Garnet Exelby	1	0	0	0	0	0	0	0	Jeremy Roenick	1	0	1	1	0	0	
Ron Hainsey	1	0	0	0	0	0	0	0	Devin Setoguchi	1	0	1	1	0	0	
Niclas Havelid	1	0	0	0	-1	2	0	0	Christian Ehrhoff	1	0	0	0	0	0	
Ilya Kovalchuk	1	0	0	0	-1	0	0	0	Mike Grier	1	0	0	0	0	2	
Jordan LaVallee	1	0	0	0	0	0	0	0	Claude Lemieux	1	0	0	0	0	2	
Eric Perrin	1	0	0	0	0	0	0	0	Patrick Marleau	1	0	0	0	0	0	
Rich Peverley	1	0	0	0	0	0	0	0	Douglas Murray	1	0	0	0	0	0	
Marty Reasoner	1	0	0	0	0	0	0	0	Tomas Plihal	1	0	0	0	0	0	
Colin Stuart	1	0	0	0	0	0	0	0	Alexei Semenov	1	0	0	0	0	0	
Chris Thorburn	1	0	0	0	0	0	0	0	Jody Shelley	1	0	0	0	0	5	
Boris Valabik	1	0	0	0	0	9	0	0	Marc-Edouard Vlasic	1	0	0	0	1	2	

GOALIE	GP	MINS	W-L-OT	GΑ	SA	SV	GAA	SV%
Kari Lehtonen	1	59	0-1-0	3	31	28	3.06	.903

_IE	GP	MINS	W-L-OT	GA	SA	SV	GAA	SV%	GOALIE	GP	MINS	W-L-OT	GA	SA	SV	GAA	SV%
ehtonen	1	59	0-1-0	3	31	28	3.06	.903	Evgeni Nabokov	1	60	1-0-0	1	23	22	1.00	.957

TEAM STATISTICS

THRASHERS		
POWER PLAY:	1-5	(20.0%)
PENALTY KILLING:	1-3	(33.3%)

GOALS	BY	PERIOD

1st	2nd	3rd	OT	TOTAL
0	0	1	0	1

SHOTS BY PERIOD

1st	2nd	3rd	OT	TOTAL
5	7	11	0	23

SHARKS

POWER PLAY:	2-3	(66.7%)
PENALTY KILLING:	4-5	(80.0%)

GOALS BY PERIOD

1st	2nd	3rd	OT	TOTAL
0	Λ	3	Λ	3

		-		
1st	2nd	3rd	OT	TOTAL
7	12	12	0	31



ATLANTA THRASHERS vs. TAMPA BAY LIGHTNING

2008-09 RECORD: 4-1-1

AT TAMPA BAY (2-0-1)

2008-09	RESULTS	
AT ATLA	NTA (2-1-0)	

DATE/OPP.	ĺ	RESU	JLT			GWG	;		DATE/OPP.	` I	RESI	JLT			GWG	ì	
Dec. 20 vs. TB		W 4	-3			Crab	b		Oct. 21 @ TB	L	2-3	OT)			Leca	valier	
Jan. 4 vs. TB		L 1-	4			St. Lo	ouis		Feb. 10 @ TB		W 3	-1 ´			Kozlo	٥V	
Apr. 11 vs. TB		W 6	-2			Kova	lchuk		Mar. 21 @ TB	W	4-3	(SO)			Kozlo	V	
INDIVIDUAL STA	TISTI	CS															
THRASHERS									LIGHTNING								
PLAYER	GP	G	Α	PTS	+/-	PIM	PP	SH	PLAYER	GP	G	Α	PTS	+/-	PIM	PP	SH
Todd White	6	3	3	6	1	2	2	0	Martin St. Louis	6	4	3	7	-1	2	3	0
Ilya Kovalchuk	6	3	2	5	1	0	1	0	Steven Stamkos	6	3	2	5	0	4	1	Ŏ
Vyacheslav Kozlov	6	3	2	5	2	2	0	0	Vaclav Prospal Vincent Lecavalier	6	2	2	4	-3 -3	4	1	0
Colby Armstrong	6	3	1	4	1	4	1	0	Adam Hall	5	1	ĭ	2	-3	Ö	Ó	ŏ
Erio Porrin	5	2	4	2	Б	4	Λ	1	Ryan Malone	5	1	1	2	1	2	ñ	Ô

vyaciiesiav Kuziuv	U	J		J			U	U
Colby Armstrong	6	3	1	4	1	4	1	0
Eric Perrin	5	2	1	3	5	4	0	1
Ron Hainsey	6	1	2	3	6	4	1	0
Tobias Enstrom	6	0	3	3	4	6	0	0
Rich Peverley	3	0	3	3	3	4	0	0
Colin Stuart	3	2	0	2	1	2	0	1
Eric Boulton	6	0	2	2	0	7	0	0
Marty Reasoner	5	0	2	2	2	0	0	0
Mathieu Schneider	4	0	2	2	2	6	0	0
Jim Slater	4	0	2	2	1	2	0	0
Erik Christensen	3	1	0	1	-2	0	0	0
Joey Crabb	3	1	0	1	-1	0	0	0
Bryan Little	6	0	1	1	2	4	0	0
Zach Bogosian	4	0	1	1	2	11	0	0
Garnet Exelby	4	0	1	1	0	4	0	0
Niclas Havelid	4	0	1	1	0	2	0	0
Boris Valabik	3	0	1	1	1	6	0	0
Jason Williams	3	0	1	1	2	0	0	0
Chris Thorburn	6	0	0	0	-2	11	0	0

,	•	_			- 1			•••
Martin St. Louis Steven Stamkos Vaclav Prospal Vincent Lecavalier Adam Hall Ryan Malone Mark Recchi Steve Eminger Jeff Halpern Lukas Krajicek Jussi Jokinen Matt Pettinger Gary Roberts Ryan Craig Matt Lashoff Vladimir Mihalik Paul Ranger Steve Downie Mike Lundin Janne Niskala Kevin Quick Radim Vrbata Evgeny Artyukhin Matt Smaby David Koci Marek Malik Andrej Meszaros Paul Szczechura Martins Karsums Josef Melichar Brandon Bochenski Matthew Carle Chris Gratton Jamie Heward Zenon Konopka Cory Murphy Richard Pettot Noah Welch	666555435535242221111154333332211111111	4321111100011000000000000000000000000000	322311111222001111111111000000000000000	75444222222111111111110000000000000000000	70333111113220410001111102421100110101	24440200240110222060000074222200200007060	311100001000000000000000000000000000000	000000000000000000000000000000000000000

GOALIE	GP	MINS	W-L-OT	GA	SA	SV	GAA	SV%
Kari Lehtonen	5	300	3-1-1	13	188	175	2.60	.931
Johan Hedberg	1	65	1-0-0	3	29	26	2.77	.897

1 0 0 0

-2

0 0

0 0

GOALIE	GP	MINS	W-L-OT	GA	SA	SV	GAA	SV%
Mike Smith	3	180	2-1-0	7	91	84	2.33	.923
Karri Ramo	2	91	0-0-1	5	47	42	3.30	.894
Mike McKenna	2	93	0-2-0	6	38	32	3.86	.842

TEAM STATISTICS

Nathan Oystrick

Joe Motzko

Anssi Salmela

THRASHERS	
POWER PLAY:	5-25

 POWER PLAY:
 5-25
 (20.0%)

 PENALTY KILLING:
 23-30
 (73.3%)

GOALS BY PERIOD

1st	2nd	3rd	OT	TOTAL
8	5	6	0	19

SHOTS BY PERIOD

1st	2nd	3rd	OT	TOTAL
55	60	58	4	177

LIGHTNING

POWER PLAY: 8-31 (25.8%) **PENALTY KILLING:** 19-23 (82.6%)

GOALS BY PERIOD

1st 2nd 3rd OT TOTAL 6 5 4 1 16

1st	2nd	3rd	ОТ	TOTAL	
69	62	83	3	217	



ATLANTA THRASHERS vs. TORONTO MAPLE LEAFS



2008-09 RECORD: 2-1-1

-			DEALL	
7111	IX_II	ш	RESU	116
200	JU-U		ILLUU	LIU

AT ATLANTA (1	-1-0)		AT TORONTO (1-0-1)				
DATE/OPP.	RESULT	GWG	DATE/OPP.	RESULT	GWG		
Dec. 22 vs. TOR	L 2-6	Stajan	Nov. 25 @ TOR	W 6-3	Kovalchuk		
Jan. 16 vs. TOR	W 4-3 (OT)	Peverley	Dec. 30 @ TOR	L 3-4 (OT)	Kubina		

INDIVIDUAL STATISTICS

THRASHERS									MAPLE LEAFS								
PLAYER	GP	G	Α	PTS	+/-	PIM	PP	SH	PLAYER	GP	G	Α	PTS	+/-	PIM	PP	SH
Ilya Kovalchuk	4	3	2	5	-1	9	0	0	Dominic Moore	4	2	4	6	0	4	1	0
Todd White	4	3	2	5	-2	0	1	0	Nik Antropov	4	1	5	6	-1	2	0	0
Colby Armstrong	4	3	1	4	4	6	1	0	Niklas Hagman	4	3	1	4	-2	0	1	0
Vyacheslav Kozlov	4	0	4	4	-4	4	0	0	Matt Stajan	3	2	2	4	1	0	0	0
Bryan Little	4	2	1	3	-3	0	1	0	Alexei Ponikarovsky	4	1	3	4	2	2	0	0
Rich Peverley	1	1	2	3	2	0	0	0	Lee Stempniak	4	2	1	3	1	0	1	0
Mathieu Schneider	4	1	1	2	-1	2	0	0	Pavel Kubina	4	1	2	3	0	8	1	0
Jim Slater	4	1	1	2	2	4	0	0	Jason Blake	4	1	1	2	0	0	0	0
Ron Hainsey	4	0	2	2	0	0	0	0	Jeremy Williams	2	1	1	2	1	0	0	0
Niclas Havelid	4	0	2	2	2	0	0	0	Mikhail Grabovski	4	0	2	2	-1	2	0	0
Chris Thorburn	4	1	0	1	-3	0	0	0	Tomas Kaberle	4	0	2	2	1	0	0	0
Eric Boulton	4	0	1	1	2	2	0	0	Jonas Frogren	3	0	2	2	2	4	0	0
Marty Reasoner	4	0	1	1	-4	0	0	0	Jeff Finger	3	1	0	1	1	4	0	0
Erik Christensen	3	0	1	1	2	4	0	0	Nikolai Kulemin	3	1	0	1	1	0	0	0
Nathan Oystrick	3	0	1	1	-5	2	0	0	John Mitchell	4	0	1	1	-1	0	0	0
Boris Valabik	3	0	1	1	1	0	0	0	Ryan Hollweg	2	0	1	1	0	0	0	0
Joey Crabb	2	0	1	1	1	2	0	0	Luke Schenn	2	0	1	1	-1	2	0	0
Jason Williams	2	0	1	1	1	2	0	0	Anton Stralman	2	0	1	1	-2	2	0	0
Tobias Enstrom	4	0	0	0	2	2	0	0	Jiri Tlusty	1	0	1	1	0	0	0	0
Eric Perrin	4	0	0	0	1	2	0	0	lan White	4	0	0	0	0	7	0	0
Zach Bogosian	1	0	0	0	0	2	0	0	Jamal Mayers	3	0	0	0	1	5	0	0
Garnet Exelby	1	0	0	0	0	7	0	0	Jaime Sifers	2	0	0	0	-1	2	0	0
•									Andre Deveaux	1	0	0	0	0	2	0	0
									Brad May	1	0	0	0	0	0	0	0

GOALIE	GP	MINS	W-L-OT	GA	SA	SV	GAA	SV%
Johan Hedberg	3	140	1-0-1	10	90	80	4.27	.889
Kari Lehtonen	2	103	1-1-0	5	46	41	2.90	.891

GOALIE	GP	MINS	W-L-OT	GΑ	SA	SV	GAA	SV%
Justin Pogge	1	60	1-0-0	2	21	19	2.00	.905
Curtis Joseph	2	120	1-1-0	9	62	53	4.49	.855
Vesa Toskala	1	64	0-0-1	4	38	34	3.77	.895

TEAM STATISTICS

THRASHERS		
POWER PLAY:	3-14	(21.4%)
PENALTY KILLING:	13-17	(76.5%)

GOALS BY PERIOD

1st	2nd	3rd	OT	TOTAL
3	6	5	1	15

SHOTS BY PERIOD

1st	2nd	3rd	OT	TOTAL		
35	46	36	4	121		

MAPLE LEAFS

POWER PLAY:	4-17	(23.5%)
PENALTY KILLING:	11-14	(78.6%)

GOALS BY PERIOD

1st	2nd	3rd	OT	TOTAL
6	4	5	1	16

1st	2nd	3rd	OT	TOTAL
54	46	36	1	137



ATLANTA THRASHERS vs. VANCOUVER CANUCKS

2008-09 RECORD: 1-0-0



SH

0

2008-09 RESULTS

AT ATLANTA (1	1-0-0)		AT VANCOUVER (0-0-0)				
DATE/OPP.	RESULT	GWG	DATE/OPP.	RESULT	GWG		
Jan. 2 vs. VAN	W 4-3 (SO)	Christensen	No Games				

INDIVIDUAL STATISTICS

THRASHERS PLAYER	GP	G	Α	PTS	+/-	PIM	PP	SH	CANUCKS PLAYER	GP	G	Α	PTS	+/-	PIN
Ilya Kovalchuk	1	1	1	2	1	2	0	0	Henrik Sedin	1	2	1	3	1	0
Joey Crabb	1	1	0	1	-1	0	0	1	Daniel Sedin	1	1	2	3	0	0
Vyacheslav Kozlov	1	1	0	1	0	0	1	0	Pavol Demitra	1	0	2	2	0	2
Erik Christensen	1	0	1	1	1	0	0	0	Kevin Bieksa	1	0	1	1	0	0
Niclas Havelid	1	0	1	1	1	0	0	0	Steve Bernier	1	0	0	0	0	0
Marty Reasoner	1	0	1	1	-1	0	0	0	Mike Brown	1	0	0	0	0	9
Todd White	1	0	1	1	0	0	0	0	Alex Burrows	1	0	0	0	0	0
Jason Williams	1	0	1	1	1	0	0	0	Rob Davison	1	0	0	0	0	4
Colby Armstrong	1	0	0	0	-2	2	0	0	Alexander Edler	1	0	0	0	0	0
Eric Boulton	1	0	0	0	0	5	0	0	Jannik Hansen	1	0	0	0	0	0
Tobias Enstrom	1	0	0	0	0	0	0	0	Darcy Hordichuk	1	0	0	0	0	0
Ron Hainsey	1	0	0	0	0	0	0	0	Jason Jaffray	1	0	0	0	-1	0
Bryan Little	1	0	0	0	0	0	0	0	Ryan Kesler	1	0	0	0	-1	0
Nathan Oystrick	1	0	0	0	0	0	0	0	Willie Mitchell	1	0	0	0	0	0
Mathieu Schneider	1	0	0	0	-1	2	0	0	Shane O'Brien	1	0	0	0	2	0
Jim Slater	1	0	0	0	0	2	0	0	Mattias Ohlund	1	0	0	0	-1	0
Chris Thorburn	1	0	0	0	0	0	0	0	Mason Raymond	1	0	0	0	0	0
Boris Valabik	1	0	0	0	0	0	0	0	Kyle Wellwood	1	0	0	0	0	0

Boris Valabik		1	0 (0	0	0	0 0	0	Kyle Wellwood		1	0 ()	0	0	0 0	0
GOALIE	GP	MINS	W-L-OT	GA	SA	SV	GAA	SV%	GOALIE	GP	MINS	W-L-OT	GA	SA	SV	GAA	SV%
Kari Lehtonen	1	65	1_0_0	3	38	35	2 77	921	Jason LaBarbera	1	65	0_0_1	3	37	3/1	2 77	919

TEAM STATISTICS

THRASHERS		
POWER PLAY:	1-5	(20.0%)
PENALTY KILLING:	2-3	(66.7%)

GOALS BY PERIOD

1st	2nd	3rd	OT	TOTAL
1	1	1	0	3

SHOTS BY PERIOD

1st	2nd	3rd	OT	TOTAL
6	14	13	4	37

CANUCKS

POWER PLAY:	1-3	(33.3%)
PENALTY KILLING:	4-5	(80.0%)

GOALS BY PERIOD

1st	2nd	3rd	OT	TOTAL
-1	- 1	- 1	٥	2

0.1010	D 1 1 E 1 (10	_		
1st	2nd	3rd	OT	TOTAL
11	15	11	1	38



ATLANTA THRASHERS vs. WASHINGTON CAPITALS

2008-09 RECORD: 2-4-0



2008-09 RESULTS

AT ATLANTA (2-	1-0)		AT WASHINGTON (0-3-0)			
DATE/OPP.	RESULT	GWG	DATE/OPP.	RESULT	GWG	
Oct. 10 vs. WSH	W 7-4	Little	Nov. 26 @ WSH	L 3-5	Ovechkin	
Mar. 16 vs. WSH	W 5-1	Kozlov	Feb. 26 @ WSH	L 3-4	Fehr	
Apr. 7 vs. WSH	L 2-4	Semin	Apr. 5 @ WSH	L 4-6	Semin	

INDIVIDUAL STATISTICS

THRASHERS									CAPITALS								
PLAYER	GP	G	Α	PTS	+/-	PIM	PP	SH	PLAYER	GP	G	Α	PTS	+/-	PIM	PP	SH
Vyacheslav Kozlov	6	4	4	8	-1	0	3	0	Alexander Semin	5	4	5	9	-1	2	1	0
Todd White	6	2	6	8	-2	2	1	1	Alex Ovechkin	6	3	6	9	-3	6	2	0
Bryan Little	6	3	3	6	-1	0	1	0	Tomas Fleischmann	6	2	4	6	3	0	0	0
Ilya Kovalchuk	5	2	4	6	-3	0	1	0	Eric Fehr	5	4	1	5	5	2	0	0
Tobias Enstrom	6	1	4	5	0	4	1	0	Mike Green	4	3	2	5	-1	4	3	0
Rich Peverley	4	2	2	4	1	2	0	0	Viktor Kozlov	6	2	3	5	-2	4	0	0
Eric Perrin	6	1	3	4	1	6	0	0	Nicklas Backstrom	6	0	5	5	0	2	0	0
Niclas Havelid	3	0	4	4	3	0	0	0	Brooks Laich	6	2	2	4	2	4	1	0
Colby Armstrong	6	3	0	3	1	6	0	0	Michael Nylander	5	1	3	4	2	2	0	0
Marty Reasoner	6	2	1	3	1	4	0	0	Sergei Fedorov	4	1	2	3	-1	6	0	0
Ron Hainsey	6	1	2	3	-3	2	1	0	Keith Aucoin	3	1	2	3	2	2	1	0
Zach Bogosian	5	0	2	2	-1	13	0	0	David Steckel	6	1	1	2	-1	2	0	1
Jim Slater	4	1	0	1	0	0	0	1	Tom Poti	5	0	2	2	-3	2	0	0
Nathan Oystrick	2	1	0	1	0	2	0	0	Milan Jurcina	6	0	1	1	1	8	0	0
Anssi Salmela	1	1	0	1	2	2	1	0	Shaone Morrisonn	6	0	1	1	2	4	0	0
Erik Christensen	3	0	1	1	0	2	0	0	Jeff Schultz	5	0	1	1	0	2	0	0
Mathieu Schneider	2	0	1	1	0	4	0	0	Brian Pothier	2	0	1	1	2	2	0	0
Jason Williams	2	0	1	1	-1	2	0	0	Sami Lepisto	1	0	1	1	1	0	0	0
Eric Boulton	6	0	0	0	-1	12	0	0	Tyler Sloan	1	0	1	1	1	0	0	0
Garnet Exelby	6	0	0	0	0	6	0	0	Matt Bradley	6	0	0	0	-2	11	0	0
Chris Thorburn	6	0	0	0	0	5	0	0	John Erskine	5	0	0	0	1	9	0	0
Colin Stuart	4	0	0	0	1	2	0	0	Donald Brashear	3	0	0	0	-1	12	0	0
Boris Valabik	4	0	0	0	-3	6	0	0	Boyd Gordon	2	0	0	0	-1	2	0	0
Spencer Machacek	1	0	0	0	0	0	0	0	Karl Alzner	1	0	0	0	0	0	0	0
Brett Sterling	1	0	0	0	-1	0	0	0	Christopher Bourque	1	0	0	0	-1	0	0	0
Clay Wilson	1	0	0	0	0	0	0	0	Chris Clark	1	0	0	0	-1	0	0	0

GOALIE	GP	MINS	W-L-OT	GΑ	SA	SV	GAA	SV%
Kari Lehtonen	3	179	2-1-0	9	133	124	3.02	.932
Ondrej Pavelec	2	117	0-2-0	9	59	50	4.62	.847
Johan Hedberg	1	59	0-1-0	5	32	27	5.09	.844

GOALIE	GP	MINS	W-L-OT	GA	SA	SV	GAA	SV%
Jose Theodore	4	182	2-1-0	15	78	63	4.93	.808
Simeon Varlamo	v 2	87	1-0-0	3	37	34	2.07	.919
Michal Neuvirth	1	60	1-0-0	3	24	21	3.01	.875
Brent Johnson	1	30	0-1-0	3	14	11	5.90	.786

TEAM STATISTICS

				S

POWER PLAY:	9-33	(27.3%)
PENALTY KILLING:	23-31	(74.2%)

GOALS BY PERIOD

00,10	D 1 1 E1(10	_		
1st	2nd	3rd	OT	TOTAL
Q	8	7	n	24

SHOTS BY PERIOD

1st	2nd	3rd	OT	TOTAL
59	52	42	0	153

CAPITALS

Graham Mink

POWER PLAY:	8-31	(25.8%)
PENALTY KILLING:	24-33	(72.7%)

GOALS BY PERIOD

1st	2nd	3rd	OT	TOTAL
10	6	8	0	24

1st	2nd	3rd	OT	TOTAL
67	80	78	0	225



2009-10 ATLANTA THRASHERS &

NHL & MISC



NHL & MISCELLANEOUS INFORMATION NATIONAL HOCKEY LEAGUE & CRITICAL DATES

NHL New York

1185 Avenue of the Americas New York, NY 10036 212-789-2000. Fax: 212-789-2020

Executive



NHL Toronto

50 Bay Street, 11th Floor Toronto, Ontario, M5J 2X8 416-359-7900. Fax: 416-981-2779

0 0 0 "

NATIONAL HOCKEY LEAGUE

Commissioner	Gary B. Bettman
Commissioner Deputy Commissioner	
Chief Operating Officer	John Collins
Senior Executive Vice President of Hockey Operations	Colin Campbell
Communications	
Senior Vice President, Public Relations & Media (Toronto)	Gary Meagher
Senior Vice President, Corporate Communications	Bernadette Mansur
Group Vice President, Public Relations	Frank Brown
Vice President, Public Relations & Player Development	Jamey Horan
Statistician and Information Officer (Toronto)	Benny Ercolani
Senior Director, News Services Director, Media Relations	Greg Inglis
Director, Media Relations	John Dellapina
Director, Public Relations (Toronto)	Julie Young
Senior Publicist, Corporate Communications	Kerry McGovern
Senior Manager, Public Relations (Toronto)	David Keon
Manager, Public Relations	Schuyler Baehman
Manager, Public Relations (Toronto)	Jennifer Raimondi
Assistant, Public Relations	Celeste Velasco

2009-10 CRITICAL DATES

Oct 2: NHI Premiere - Chicago vs. Florida (Helsi)	
	nki)

Oct. 2: NHL Premiere - Detroit vs. St. Louis (Stockholm)

Oct. 3: NHL Premiere - Chicago vs. Florida (Helsinki)

Oct. 3: NHL Premiere - Detroit vs. St. Louis (Stockholm)

Oct. 3: All 30 teams in action

Nov. 4-7: U20 4 Nations Cup

Nov. 9: Hockey Hall of Fame Induction Ceremony (Toronto)

Dec. 1: Signing deadline for Group 2 free agents

Dec. 19-27: Holiday Roster Freeze in effect.

Dec. 24-25: No scheduled practices.

Dec. 26-Jan. 5: IIHF World U20 Championship (Canada)

Jan. 1: NHL Winter Classic - Philadelphia at Boston

Jan. 29-31: Hockey Weekend Across America (USA Hockey)

Feb. 14: Last NHL games before Olympic break

April 11: Last day of 2009-2010 regular season

March 3: Trade deadline (3:00 p.m. ET)

April 8-10: NCAA Frozen Four (Ford Field, Detroit)

April 13-23: IIHF U18 World Championship (Belarus)

April 14: Stanley Cup Playoffs begin

May 7-23: IIHF World Championship (Germany)

May 14-23: 2010 Mastercard Memorial Cup (Brandon, MB)

Feb. 15-23:2010 Winter Olympic Break: No scheduled practices

Feb. 16: Olympic Hockey tournament begins (Vancouver) March 1: NHL Regular season resumes after Olympic break

May 24-29: NHL Combine (Toronto, ON)

June 18: Last possible day for 2009 Stanley Cup Final

TBA: NHL Entry Draft

July 1: Free Agency Perios begins

SCHEDULE FORMAT

Eastern and Western Conference clubs will play other teams in its division a total of six times and play four games against each of the 10 non-division clubs in its conference. Each club will also play 18 inter-conference games, playing every team at least once with three sets of home and road series against the Western Conference.

The 30 National Hockey League clubs remain aligned into two conferences, each consisting of three divisions (Eastern Conference: Atlantic, Northeast and Southeast, and Western Conference: Central, Northwest and Pacific).

NHL & MISCELLANEOUS INFORMATION NHL DIVISIONAL ALIGNMENT

EASTERN CONFERENCE

Atlantic Division

New Jersey Devils



New York Islanders



New York Rangers



Philadelphia Flyers



Pittsburgh Penguins





Boston Bruins



Buffalo Sabres



Montreal Canadiens



Ottawa Senators



Toronto Maple Leafs

Southeast Division

Atlanta Thrashers



Carolina Hurricanes



Florida Panthers



Tampa Bay Lightning



Washington Capitals

WESTERN CONFERENCE

Central Division



Columbus Blue Jackets



Chicago Blackhawks



Detroit Red Wings



Nashville Predators



St. Louis Blues

Northwest Division



Calgary Flames



Colorado Avalanche



Edmonton Oilers



Minnesota Wild



Vancouver Canucks

Pacific Division



Anaheim Ducks



Dallas Stars



Los Angeles Kings



Phoenix Coyotes



San Jose Sharks

NHL & MISCELLANEOUS INFORMATION HOCKEY OPERATIONS

Order of Selection for 2010 Entry Draft

The NHL's annual Draft Drawing is a weighted lottery system to determine the order of selection for the first 14 picks of the 2010 Entry Draft. The 14 teams that did not qualify for the Stanley Cup Playoffs, or clubs that acquired those clubs' 2010 first-round draft picks, participate in the Drawing.

The Club selected in the drawing may not move up more than four positions in the draft order, thus only the five Clubs with the fewest regular-season points have the opportunity to receive the first overall selection. No Club can move down more than one position as a result of the Draft Drawing.

In the first round of the 2010 Entry Draft, the order of selection is as follows:

- a) The first 14 selections, as determined by the Draft Drawing (see above);
- Clubs eliminated in the first two rounds of the 2010 Stanley Cup Playoffs, regular-season division winners excluded, in inverse order of points;
- Regular-season division winning clubs eliminated in the first two rounds of the 2010 Stanley Cup Playoffs, in inverse order of points;
- d) Clubs eliminated in the 2010 Conference Finals, in inverse order of points;
- e) Stanley Cup finalist
- f) Stanley Cup champion

In the second and subsequent rounds the order of selection is as follows:

- a) Non-playoff clubs in inverse order of points:
- Clubs eliminated in the first two rounds of the 2010 Stanley Cup Playoffs, regular-season division winners excluded, in inverse order of points;
- Regular-season division winning clubs eliminated in the first two rounds of the 2010 Stanley Cup Playoffs, in inverse order of points;
- d) Clubs eliminated in the 2010 Conference Finals, in inverse order of points:
- e) Stanley Cup finalist
 - f) Stanley Cup champion

Eligibility for Claim

- a) All Players age 18 or older are eligible for claim in the Entry Draft, except:
 - i. a Player on the Reserve List of a Club, other than as a try-out;
 - ii. a Player who has been claimed in two prior Entry Drafts;
 - iii. a Player who previously played in the League and became a Free Agent pursuant to this Agreement;
 - a Player age 21 or older who: (A) has not been selected in a previous Entry Draft and (B) played hock ey for at least one season in North America when he was age 18, 19, or 20 and shall be eligible to enter the League as an Unrestricted Free Agent pursuant to Article 10.1(d); and 18
 - a Player age 22 or older who has not been selected in a previous Entry Draft and shall be eligible to
 enter the League as an Unrestricted Free Agent pursuant to Article 10.1(d).

Unsigned Draft Choices

- a) A player aged 18 or 19 who was selected in the first three rounds of the Entry Draft and who was not signed by his NHL Club may not be retained by the Club and must be returned to his junior Club no later than the day orior to the opening of the NHL regular season.
- b) A player aged 18 or 19 who was selected in the fourth or subsequent rounds who has not been signed by his NHL Club may not be retained by his Club and must be returned to his junior Club no later than the fourth day prior to the opening of the NHL regular season.

Entry Level Players

- 1. Players 18 through 21 years of age when signing their first contract must remain in the entry-level system for a period of three years; players age 22 and 23 when signing their first contract are in the entry level system for two years; while those age 24 when signing their first contract are in the entry level system for one year. Age is defined as the player's age on September 15 of the calendar year in which he signs the contract, regardless of his actual age on the date he signs such contract.
- In the event that a signed 18 or 19-year-old player does not play a minimum of 10 NHL games (regular sea son and/or playoffs) in his first season under contract, the term of his player contract and his number of years in the entry level system will be extended for a period of one year. The exception to this is a 19-year-old play er who turns 20 years of age between September 16 and December 31 in his first contract year.
- 3. In the event that a player signs his first contract at age 18 and has had his Player Contract extended for one season already, and such player does not play at least 10 NHL games (regular season and/or playoffs) in the second season under that player's Player Contract, then the term of his Player Contract and his number of years in the Entry Level System shall be extended for one additional year.

23-Man Roster

There may be a maximum of 23 players on each Club's playing roster at any one time from the commencement of the NHL regular season through the trade deadline. Prior to the start of the season, each Club must submit to the NHL its "Opening Day Playing Roster" which shall be comprised of not more than 23 players. Each Club must have a roster of at least 20 players, composed of 18 skaters and two goaltenders. Players on Injured Reserve do not count in the 23-Man Roster limit.

Injured Reserve List

In the event that a player is injured and a Club wishes to place him on the Injured Reserve List, the Club must follow these procedures.

- 1 A Club may place a player on the injured reserve list if such player is injured, disabled or ill and unable to per form his duties as a hockey player after having passed the Club's initial physical examination in that season.
- A player who has an injury that renders him physically unable to play for a minimum of seven days after that date of the injury can be placed on the Club's Injured Reserve List. Once a player is placed on the injured reserve, the Club may replace said player on its NHL roster with another player. All determinations that a player has suffered an injury warranting injured reserve status must be made by the Club's medical staff and in accordance with the Club's medical standards.
- A player placed on Injured Reserve is ineligible to compete in NHL games for a period of not less than seven days from the date of injury.
- Players on Injured Reserve may attend Club meetings and meals, travel with the Club and participate in 4. practice sessions.
- Players on Injured Reserve are prohibited from appearing in games, participating in pre-game warm-ups with 5. their Clubs, or dressing in game uniforms on game days.

Regular Season Waivers

For purposes of Regular Waivers and Re-Entry Waivers, the five (5) year exemption for an 18 year old skater and the four (4) year exemption for a 19 year old skater shall both be reduced to three (3) years commencing the first season that the 18 or 19 year old skater plays in eleven (11) NHL Games or more. The next two (2) seasons, regardless of whether the skater plays any NHL Games in either season, shall count as the second and third years toward satisfying the exemption. For purposes of Regular Waivers and Re-Entry Waivers, the six (6) year exemption for an 18 year old goalie and the five (5) year exemption for a 19 year old goalie shall both be reduced to four (4) years commencing the first season that the 18 or 19 year old goalie plays in eleven (11) NHL Games or more. The next three (3) seasons, regardless of whether the goalie plays any NHL Games in any of those three (3) seasons, shall count as the next three (3) years toward satisfying the exemption. The first season in which a Player who is age 20 or older plays in one (1) or more Professional Games shall constitute the first year for calculating the number of years he is exempt from Regular Waivers and Re-Entry Waivers. A Player 25 years old or older who plays in one (1) or more Professional Games in any season shall be exempt from Regular Waivers and Re-Entry Waivers for the remainder of that season.

Tie-Breaking Procedures

At the conclusion of the regular season, the standing of the teams in each Conference shall be determined in accordance with the following priorities in the order listed:

- First place in each of the three (3) divisions seeded 1, 2, and 3.
- b) The higher number of points earned by the Club.
- c) The greater number of games won by the Club.
- d) The higher number of points earned in games against each other among two (2) or more Clubs having equal standing under priority (b) and (c) **
- The greater differential between goals scored for and against by Clubs having equal standing under priority (d). e)

** NOTE: For the purpose of determining standing under priority (d) for two or more tied Clubs that have not played an even number of games with one or more of the other tied Clubs, the first game played in the city that has the extra game (the "odd game") shall not be included. When more than two Clubs are tied, the percentage of available points earned in games among each other (and not including any "odd games") shall be used to determine standing.

Hockey Operations Critical Dates

Sept. 27	18 and 19 year old unsigned draft choices claimed in fourth or subsequent rounds of the NHL Entry Draft
	and unclaimed unsigned players must be returned to their Junior clubs

Sept. 30 Opening Day Playing Rosters set (3:00 p.m. ET)

Sept. 30 18 and 19 year old unsigned draft choices claimed in the first three (3) rounds of the NHL Entry Draft must be returned to their Junior clubs

Signing deadline for Group 2 free agents (5:00 p.m. ET) Dec. 1

Dec. 19-27 Holiday Roster Freeze in effect. For all players on an NHL active roster, injured reserve, or players with

non-roster and injured non-roster status as of midnight, local time, December 19, a roster freeze shall apply through midnight local time December 27, with respect to waivers, trades and loans, subject to the excep tions provided for in CBA Article 16.10.

Dec. 24-25 No scheduled practices - dressing rooms closed

Feb. 15-23 Olympic Break - No scheduled practices or mandatory team events - dressing rooms closed

March 3 Trade deadline (3:00 p.m. ET)

Deadline for making Bona Fide Offers to prior year's NHL Entry Draft picks (5:00 p.m. ET) June 1

TBA Deadline for first club-elected salary arbitration (later of June 15 or 48 hours after the conclusion of the

Stanley Cup Final, 5:00 p.m. ET)

July 1 Free Agency period begins July 5 Deadline for player-elected salary arbitration (5:00 p.m. ET) July 6 Deadline for club-elected salary arbitration (5:00 p.m. ET) Qualifying offers expire automatically (5:00 pm. ET)

July 15 July 20 - Aug.4 Salary arbitration hearings held

Aug. 6 Deadline for salary arbitration decisions to be rendered

NHL & MISCELLANEOUS INFORMATION HOW TO FIGURE

Assist An assist is awarded to the player or players (maximum of two) who touched the puck prior

to the goal, provided no defender plays or possesses the puck in between.

Game Played A player receives credit for playing in a game if: i) he steps on the ice during time played

or; ii) serves any penalty.

Game-Winning Goal After the final score has been determined, the goal which leaves the winning Club one goal

ahead of its opponent is the game-winning goal (example: if Team A beats Team B 8-3, the player scoring the fourth goal for Team A receives credit for the game-winning goal).

Goal A goal is awarded to the last player on the scoring Club to touch the puck prior to the puck

entering the net.

Goals-Against Average Multiply goals allowed (GA) by 60 and divide by minutes played (MINS).

Goaltender A goaltender receives a "W" for a win in regulation, overtime or shootout; an "L" for a loss

in regulation; or an "OT" for a loss in overtime or shootout.

Penalty-Killing Pct. Subtract total number of power-play goals allowed from total number of shorthanded situa-

tions to get total number of power-plays killed. Divide the total number of power-plays

killed by the total number of shorthanded situations.

Plus-Minus

A player receives a "plus" if he is on the ice when his Club scores an even-strength or shorthand goal. He receives a "minus" if he is on the ice for an even-strength or shorthand goal scored by the opposing Club. The difference in these numbers is considered the play-

er's plus-minus statistic.

Power-Play Goal A goal scored by a Club while it has a manpower advantage due to an opponent's penalty.

Following are some examples of what is and is not considered a power-play goal:

if a Club has an advantage on a minor penalty starting at 2:02 of the period and it

scores at 4:02, the goal is not a power-play goal.

if a Club scores on a delayed penalty, the goal is not a power-play goal.

 if a Club has an advantage due to a five-minute major or match penalty, that Club is always credited with having one more advantage than the number of power-play goals it scores during that advantage, because the penalty does not expire. A new advantage begins after each power-play goal. For example, if Team A scores three goals during a major penalty, it is credited with four advantages.

• if a Club is on a power-play for any length of time, it is considered to have had an

advantage.

 if a minor penalty is incurred by a Club on a power-play due to a major penalty, a new advantage is given to that Club when its minor penalty expires, provided the opponent's

major penalty is still in effect.

Power-Play Percentage Total number of power-play goals divided by total number of power-play opportunities.

Save Percentage Subtract goals allowed (GA) from shots against (SA) to determine saves. Then divide

saves by shots-against.

Shooting Percentage Divide the number of goals scored by the number of shots taken.

Shorthand Goal A goal scored by a Club while it is at a manpower disadvantage. The same cases apply

for shorthand as for power-play goals, but in the opposite manner.

Shot on Goal If a player shoots the puck with the intention of scoring and if that shot would have gone in

the net had the goaltender not stopped it, the shot is recorded as a "shot on goal".

Shutout If two goaltenders combine for a shutout, neither receives credit for the shutout. Instead it

is recorded as a Club shutout.

Tenths of a Second If a penalty or goal occurs in the last minute, the time is rounded off to the previous second

(ex: if a penalty is called with 12.4 seconds left in a period, the time is indicated as 19:47

and not 19:48.)

Coaches Record A coach receives a "W" for a win in regulation, overtime or shootout; an "L" for a loss in

regulation; or an "OT" for a loss in overtime or shootout.

^{**} NOTE: No individual skater/goaltender statistics apply for the shootout

NHL & MISCELLANEOUS INFORMATION ON-ICE OFFICIALS

REFEREES LINESMEN Name No. Name No. AUGER, Stephane AMELL, Derek 75 15 59 BANFIELD, David 44 BARTON, Steve 46 96 CHARRON, Frances BRISEBOIS, David CIAMAGA, Chris 41 CAMERON, Lonnie 74 10 67 DEVORSKI, Paul CHAMPOUX, Pierre DWYER, Gord 19 50 CHERREY, Scott FRASER, Kerry 2 CORMIER, Michel 76 FURLATT, Eric 27 CVIK, Mike 88 54 30 HASENFRATZ, Mike DEVORSKI, Greg HEBERT, Ghislain DRISCOLL, Scott 68 49 JACKSON, Dave 8 GALLOWAY, Ryan 82 JOANNETTE, Marc 25 GIBBS, Darren 66 18 HENDERSON, Don 91 KIMMERLY, Greq KOWAL, Tom 32 HEYER, Shane 55 KOZARI, Steve 40 KOVACHIK, Brad 71 L'ECUYER. Frederick 48 LAZAROWICH, Brad 86 LARUE, Dennis 14 MACH. Brian 78 LEE, Chris 28 McELMAN, Andy 90 LEGGO, Mike 3 MILLER, Steve 89 MAROUELLI, Dan 6 MORIN. Jean 97 93 26 MARTELL, Rob MURPHY, Brian MCCAULEY, Wes 4 MURRAY, Jonny 95 McCREARY, Bill 7 NANSEN, Derek 70 MEIER, Brad 34 NELSON, Thor 80 77 NOWAK, Tim MORTON, Dean 36 94 PANCICH, Bryan O'HALLORAN, Dan 13 O'ROURKE, Dan 9 PARÉ, Mark 79 PEEL, Tim 20 RACICOT, Pierre 65 RODY, Vaughan 73 POCHMARA, Brian 43 POLLOCK, Kevin 33 SCHACHTE, Dan 52 REHMAN, Kyle 37 61 SEITZ, Lyle ROONEY, Chris 5 SERICOLO, Anthony 84 ST. LAURENT, Francois 57 38 SHARRERS, Jay ST. PIERRE, Justin 45 92 SHEWCHYK, Mark SUTHERLAND, Kelly WHELER, Mark 56 11 VAN MASSENHOVEN, Don 21 WALSH, lan 29 WATSON, Brad 23

NHL & MISCELLANEOUS INFORMATION LEAGUE AWARDS

THE STANLEY CUP



The Stanley Cup, the oldest trophy competed for by professional athletes in North America, was donated by Frederick Arthur, Lord Stanley of Preston and son of the Earl of Derby, in 1893. Lord Stanley purchased the trophy for 10 guineas (\$50 at the time) for presentation to the amateur hockey champions of Canada. Since 1910, when the National Hockey Association took possession of the Stanley Cup, the trophy has been the symbol of professional hockey supremacy. It has been competed for only by NHL teams since 1926 and has been under the exclusive control of the NHL since 1946.

2008-09 Winner: Pittsburgh Penguins

PRINCE OF WALES TROPHY



The club which advances to the Stanley Cup Finals as the winner of the Eastern Conference Championship is presented with this trophy.

2008-09 Winner: Pittsburgh Penguins

CLARENCE S. CAMPBELL BOWL



The club which advances to the Stanley Cup Finals as the winner of the Western Conference Championsip is presented with this trophy.

2008-09 Winner: Detroit Red Wings

PRESIDENTS TROPHY



An annual award to the club finishing the regular season with the best overall record.

2008-09 Winner: San Jose Sharks

HART MEMORIAL TROPHY



An annual award "to the player judged to be the most valuable to his team." Winner selected in poll by Professional Hockey Writers' Association in the 30 NHL cities at the end of the regular schedule.

2008-09 Winner: Alexander Ovechkin, Washington Capitals

ART ROSS TROPHY



An annual award "to the player who leads the league in scoring points at the end of the regular season."

2008-09 Winner: Evgeni Malkin, Pittsburgh Penguins

JAMES NORRIS MEMORIAL TROPHY



An annual award "to the defensive player who demonstrated throughout the season the greatest all-round ability in the position." Winner selected in poll by Professional Hockey Writers' Association in the 30 NHL cities at the end of the regular season schedule.

2008-09 Winner: Zdeno Chara, Boston Bruins

MAURICE ROCKET RICHARD TROPHY



The annual award to the league's top goal scorer, awarded for the first time in 1999-2000.

2008-09 Winner: Alexander Ovechkin, Washington Capitals

LESTER PATRICK TROPHY



An annual award "for outstanding service to hockey in the U.S." Eligible recipients are players, officials, coaches, executives and referees. Winner selected by the President of the NHL, an NHL Governor, a representative of the New York Rangers, a member of the Hockey Hall of Fame Builder's section, a member of the Hockey Hall of Fame Player's section, a member of the U.S. Hockey Hall of Fame, a member of the NHL Broadcasters' Assoc. and a member of the Professional Hockey Writers' Assoc. Each except the League President is rotated annually.

VEZINA TROPHY



An annual award "to the goalkeeper judged to be the best at his position" as voted by the general managers of each of the 30 National Hockey League clubs.

208-09 Winner: Tim Thomas, Boston Bruins

NHL & MISCELLANEOUS INFORMATION

CALDER MEMORIAL TROPHY



An annual award "to the player selected as the most proficient in his first year of competition in the National Hockey League." Winner selected in poll by Professional Hockey Writers' Association in the 30 NHL cities at the end of the regular season schedule.

2008-09 Winner: Steve Mason, Columbus Blue Jackets

CONN SMYTHE TROPHY



An annual award "to the most valuable player for his team in the playoffs." Winner selected by the Professional Hockey Writers' Association at the conclusion of the final game in the Stanley Cup Finals.

2008-09 Winner: Evgeni Malkin, Pittsburgh Penguins

LADY BYNG MEMORIAL TROPHY



An annual award "to the player judged to have exhibited the best type of sportsmanship and gentlemanly conduct combined with a high standard of playing ability." Winner selected in poll by the Professional Hockey Writers' Association in the 30 NHL cities at the end of the regular season schedule.

2008-09 Winner: Pavel Datsyuk, Detroit Red Wings

FRANK J. SELKE TROPHY



An annual award "to the forward who best excels in the defensive aspects of the game." Winner selected in poll by Professional Hockey Writers' Association in the 30 NHL cities at the end of the regular season schedule.

2008-09 Winner: Pavel Datsyuk, Detroit Red Wings

WILLIAM JENNINGS TROPHY



An annual award "to the goalkeeper(s) having played a minimum of 25 games for the team with the fewest goals scored against it." Winners selected on regular season play.

2008-09 Winner: Tim Thomas, Manny Fernandez, Boston Bruins

JACK ADAMS AWARD



An annual award presented by the National Hockey League Broadcasters' Association to "the NHL coach judged to have contributed the most to his team's success." Winner selected by poll among members of the NHL Broadcasters' Association at the end of the regular season.

2008-09 Winner: Claude Julien, Boston Bruins

BILL MASTERTON MEMORIAL TROPHY



An annual award under the trusteeship of the Professional Hockey Writers' Association to "the National Hockey League player who best exemplifies the qualities of perseverance, sportsmanship and dedication to hockey." Winner selected by poll among 30 chapters of the PHWA at the end of the regular season.

2008-09 Winner: Steve Sullivan, Nashville Predators

KING CLANCY MEMORIAL TROPHY



An annual award "to the player who best exemplifies leadership qualities on and off the ice and has made a noteworthy humanitarian contribution in his community."

2008-09 Winner: Ethan Moreau, Edmonton Oilers

LESTER B. PEARSON AWARD



An annual award presented to the NHL's outstanding player as selected by the members of the National Hockey League Players' Association.

2008-09 Winner: Alexander Ovechkin, Washington Capitals

NHL PLUS-MINUS AWARD



An annual award "to the player, having played a minimum of six games, who leads the league in plus/minus statistics" at the end of the regular season.

2008-09 Winner: David Krejci, Boston Bruins



The Atlanta Thrashers Foundation

The Atlanta Thrashers take pride in giving back to the community where our team lives, works and plays. Each year, Thrashers players, coaches and staff participate in a wide variety of events, activities and fundraisers that help to support local organizations that are committed to improving the lives of area children through health, education and the game of hockey.

Since its inception in 1999, the Thrashers Foundation has awarded more than \$4 million in charitable grants and donations to more than 2,000 charities and organizations throughout the state of Georgia. For more information about the Thrashers Foundation, please visit the Community Page on atlantathrashers.com.

FUNDRAISERS

The Thrashers Foundation hosts a variety of fundraisers each season that give fans a chance to participate. The Foundation conducts a silent auction and 50/50 Raffle at each home game, while specialty auctions and sales, such as the Valentine's Day Puck Surprise and St. Patrick's Day Jersey Auction, provide our fans an opportunity to bid on one-of-a-kind Thrasher collectables. For more information on these and other team fundraisers, visit the Community Page on atlantathrashers.com.

CASINO NIGHT

The highlight of the Foundation calendar is the annual Casino Night, which gives fans a chance to mix and mingle for an evening with their favorite Thrashers players and coaches. The event features casino games, silent and live auctions, raffle prizes, cocktails and a dinner buffet with assorted cuisine. The ninth annual Atlanta Thrashers Casino Night fundraiser raised more than \$135,000 for the Atlanta Thrashers Foundation. Be sure to visit atlantathrashers.com for information on this season's event.



COMMUNITY DEVELOPMENT PROGRAMS

PLAYER PROGRAMS



Many Thrashers players spearhead programs that partner with local organizations to help give back to their adopted community of Atlanta. Whether through Kovy's Krew (Ilya Kovalchuk) outings to Jillian's at Discover Mills or through Hockey & Hammers, where players, UPS and Habitat for Humanity build homes and help improve living arrangements for those with sub-standard housing, Thrashers players are out in the community like never before. For a complete listing of Thrasher Player Programs, please visit the Community Page on atlantathrashers.com.

HOLIDAY EVENTS

The holidays are a special time for the Thrashers to bring cheer to the community. Each season the entire team and coaching staff visit the campuses of Children's Healthcare of Atlanta to hand out toys and sign autographs. Adopt-a-Family and Toys for Tots drives along with fundraisers hosted by the Thrasher Ladies are highlights on the December calendar.



SCORE FOR SCHOOLS

Imagine teaching geometry through hockey rink dimensions or applying Newton's Laws of Motion to a hockey puck, teaching the basic skills and strategies needed to play hockey and examining phase changes of water through the eyes of a Zamboni.



Presented by Philips, Score for Schools curriculum uses elements of hockey to teach aspects of physical education, math, and science in fourth, fifth and sixth grades, with bonus sections in geography, history, world cultures and language arts. This program offers lessons tied to Georgia's Performance Standards and is endorsed by the Georgia Department of Education, For more information about Score for Schools, please visit thrashersscoreforschools.com.

SCHOOL ASSEMBLIES

The Atlanta Thrashers and Hawks joined forces to create an exciting assembly program that focuses on the importance of reading, healthy eating habits and staying active! Targeting elementary schools in the Metro Atlanta area, the 45-minute program features Hawks and Thrashers staff, Blue Crew or A-Town Dancers and mascots. This high-energy program uses fun examples and exciting visual aids to teach students these important concepts. For participating in the program, schools receive 50 books for their media center and other great incentives. For more information on the School Assembly Program, please visit the Community Page on atlantathrashers.com.

HOCKEY IS FOR EVERYONE

Each February, member clubs in the NHL, AHL, CHL, ECHL and UHL support Hockey Is For Everyone, an initiative that recognizes diverse youth hockey players and strives to expose these children of all backgrounds to the sport of hockey. The Thrashers celebrate the month by taking hockey to the streets – giving kids from all backgrounds an opportunity participate in special hockey clinics and develop a love for the game.

GREEN WEEK

As part of Philips Arena's Inaugural Green Week last season, Thrashers alumni and employees joined members of the Atlanta Hawks, The Home Depot and a team of Atlanta Spirit employees for a special community project. Working with Park Pride the group planted trees, installed bollards and built a community bulletin board in Vine City Park, an area hard hit by the tornado of 2007. Check the Community Page on atlantathrashers.com periodically for more information on this year's greening efforts.

(Opposite Page) Colby Armstrong deals Blackjack at the 2009 Atlanta Thrashers Casino Night.. (Opposite Page Bottom) Ilya Kovalchuk hosts area children during a "Kovy's Krew Event." (Top) Eric Boulton and Chris Thorburn visit with pateients during the annual Holiday Hospital Visit (Bottom) Thrash visits with local students during a Thrashers School Assembly

NHL & MISCELLANEOUS INFORMATION HOCKEY DEVELOPMENT



HOCKEY DEVELOPMENT MISSION

Provide as many opportunities for on and off-ice hockey participation, training and education as economically feasible. In addition, work with the National Hockey League and USA Hockey to teach the importance of sportsmanship, teamwork and diversity.

Atlanta Thrashers Street Tour

• Sponsored by Atlanta Thrashers. • What: This interactive fan tour showcases our off-ice Hockey Interactive Games that focus on fun and being active through the sport of hockey. This traveling Street Tour visits communities across the Metro Atlanta Area and is a must see for all new and experienced hockey enthusiasts! Fun for all ages, go to atlantathrashers.com for more information or to request a stop at your next school or town event!

Junior Thrashers Program

 Sponsored by Atlanta Thrashers.
 What: The concept of Junior Thrashers has been developed by the Thrashers, in conjunction with the IceForum, and various inline communities, to incorporate USA Hockey formats that will help standardize developmental techniques and expand the competitive level of play in all age groups.

Thrashers Hockey Development Clinic Series

• Sponsored by Atlanta Thrashers. • **What**: The focus of this program is to assist in growing the skill level of players and teams. Our Hockey Development team will conduct ice, roller and street clinics around Atlanta during the hockey season. Each clinic consists of a team meeting and a skills development session tailored to the group's level of play and area of skill development that has been requested. • **Who**: Offered to any team (from Mites to Adult Teams). • **Where**: Open to any local hockey (inline and ice) facilities.

Atlanta Thrashers Street Dashers

• Sponsored by Atlanta Thrashers and the NHL. • What: This program provides an opportunity to play the sport of hockey in a safe and nurturing environment. Here in Atlanta the program centers are provided with free street hockey equipment that includes sticks, pucks, balls, nets and goaltending equipment. More importantly, the Thrashers offer program support in the form of clinics for participants and administrators, by Thrashers players and staff visits. • Who: Offered to schools and community organizations that run programs for children ages 6-16. • Where: This program is offered throughout the metro Atlanta area and implemented throughout all NHL cities and select minor league cities.

Atlanta Thrashers Cross Ice Program

Sponsored by Atlanta Thrashers Foundation.
 What: This USA Hockey-based Cross-lce Program, is designed to accommodate the Mini-Mite level (ages 5-8) by modifying their playing environment and allowing coaches to more effectively teach them game of hockey. Each year all participants will also be invited to the annual Cross Ice Jamboree hosted at Philips Arena prior to a Thrashers game.
 Where: Duluth IceForum, Kennesaw IceForum

Hockey Initiation Program

and the MIC.

Sponsored by Atlanta Thrashers Foundation • What: The Hockey Initiation Program, is designed to accommodate a wide variety of players of different ages, backgrounds, and skill levels. Who: The program is open to players between the ages of 9-14 with little or no prior experience in the sport. Where: Duluth IceForum, Kennesaw IceForum and the MIC.



"Pond Hockey with a Purpose" - Weekend Clinics

• Sponsored by Atlanta Thrashers. • What: This program provides local youth hockey players an opportunity to learn new techniques and try out new skills. The concept is based on creating a pond hockey atmosphere with a purpose. • Who: Local youth hockey players of all ages and skill levels. • Where: Duluth leeForum

Atlanta Thrashers /USA Hockey Coaching Education Program

• Sponsored by USA Hockey and the Atlanta Thrashers. • What: This clinic series is designed to meet the needs of our local coaching community while utilizing the resources of our Coaching / Hockey Operations Staff. This season the Thrashers have teamed up with USA Hockey to offer two weekend series that will provide local coaches the opportunity to get their Level 1, 2, and 3 certifications. These clinics will take place in September and December and will consist of both on-ice and off-ice elements. • Where: Philips Arena/Local Youth Rinks

Summer Hockey Camp Series

What: This hockey camp series features skilled instruction designed by the Thrashers Organization. Returning as Hockey Camp Director is Darren Eliot, a former NHL goaltender, Television Analyst for the Thrashers and Hockey Development Liaison for the Thrashers Organization. Atlanta Thrashers players and coaches are featured guest instructors throughout the two camps! The series consist of two week long camps (one for goalies only). On and off-ice, our camp promotes Teamwork, Discipline, Leadership and Progressive Skill Training. Who: The camp is for youth players ages 6-14. Where: The Duluth IceForum

Future All-Stars

• Sponsored by the Atlanta Thrashers. • What: This program provides Mite-age ice hockey teams in the metro Atlanta area an opportunity to play a mini-game on the ice during an intermission of a Thrashers game. • Who: Mite age (6-8 years old) hockey teams. • Where: Philips Arena.

Youth Player of the Night

• Sponsored by the Atlanta Thrashers. • What: An opportunity for our local mite and squirt players to stand with the Thrashers during the National Anthem during each home game. • Who: Offered to local youth hockey players.



Atlanta Thrashers Girls / Women's Hockey Showcase Weekend

• Sponsored by the Atlanta Thrashers. • What: This event, now in it's fifth year, is to augment the participation rates and awareness of girls hockey in our Southeast region. In addition to being hosted by our Hockey Development Team & guest coaches from the Thrashers, we also feature players from the US Women's Olympic Team. From elite players to those who have never laced up their skates, this showcase weekend provides events and clinics for all levels!

Atlanta Thrashers GSHL Senior Showcase

• Sponsored by the Atlanta Thrashers & Georgia Student Hockey League (GSHL) • What: The Atlanta Thrashers have teamed up with the Georgia Student Hockey League to present an Annual Atlanta Thrashers Senior Showcase Game, that takes place immediately following a designated Thrashers home game at Philips Arena. This annual game honors all GSHL players who are in their senior year of High School. This game is also dedicated to raising funds for the GSHL in support of the league's commitment to provide an exceptional athletic opportunity in the sport of hockey for our local student athletes.

Hockey Development Resource Center

The Hockey Development Resource Center helps us achieve our ongoing commitment to elevating the level and knowledge of hockey in the Atlanta area. This online resource center provides manuals, articles, downloads, interactive drills, links and more all in one easy to navigate site. • Who: Available to all hockey enthusiasts (players, coaches, parents, fans) • Where: Atlantathrashers.com

Hockey Development Team

This Hockey Development team is compiled of highly experienced hockey players / coaches who are dedicated to giving back to the hockey community. Our Hockey Development Staff is lead by the Atlanta Thrashers Hockey Development Liaison Darren Eliot. The Hockey Development Team hosts and executes all Hockey community programs.

FOR MORE INFORMATION ON ANY HOCKEY DEVELOPMENT PROGRAMS: Call: 404-878-3923 or go to: atlantathrashers.com (local hockey page)



THRASH

Thrash returns for his 10th season as the mascot for the Atlanta Thrashers.

He has become an Atlanta icon and synonymous with the sport of hockey over the years through the teams continued outreach programs in the Atlanta community. He can be seen at schools, birthday parties, fundraisers, festivals and at ALL Thrashers home games.

He has appeared regularly on the national scene at the NHL All-Star Game, Mascot Olympics in Orlando, FL and Toronto as well as other mascot birthday's in the NHL, MLB, NBA and NFL.

Bird type:	Georgia Brown Thrasher
Height:	6-3
Weight:	Light as a feather
Hatchdate:	Sept. 4, 1999
Nesting place:	Philips Arena
Years pro:	10
Most frequent penalty:	Pecking
Favorite team:	The Thrashers
Favorite team:	The Thrashers

SCHEDULING INFORMATION

"Thrash," is available for special appearances at birthday parties, community events, or corporate functions. Special birthday packages for kids are also available. Mascot appearance requests are filled on a first-come, first-served basis, and Mascot is not available during Thrashers home games.

Thrash must be provided the following accommodations:

- · Private dressing room (please no restrooms).
- One assigned person to oversee the safety of the mascot and any additional details of the appearance.
- A 20-minute break every hour due to the nature of the costume.
- Ample cold fluids (water/PowerAde) provided in the private dressing room.
- * Appearance fees may apply.

FOR MORE INFORMATION ABOUT THRASH:

VISIT THRASHERSKIDSCLUB.COM, E-MAIL THRASH@ATLANTASPIRIT.COM OR CALL (404) 878-3769



THE ICEFORUM

The IceForum, located at 2300 Satellite Boulevard in Duluth, Ga., has served as the practice home for the Thrashers since the beginning of the team's 1999-2000 Inaugural Season. It consists of two sheets of ice, with one designated surface for the Thrashers that is attached to their training facility.

This 16,000-square-foot complex houses the main locker room, a weight room, medical area, players lounge, staff offices and conference rooms. In addition to the Thrashers needs, the IceForum handles more than 175,000 skaters annually. The IceForum is one of owner Jack Burton's skating facilities but most popular for its ties with the Thrashers.

BREAKAWAY GRILL

On June 10, 2000, the Breakaway Grill opened its doors high above the Thrashers' practice rink inside the IceForum in Duluth, Ga. In addition to enjoying an excellent meal, patrons of this upscale sports bar and restaurant are treated to a behind-the-scenes look at how hard the Thrashers train in order to give the fans the best on-ice results. From its perch above the playing surface, the Breakaway Grill has successfully created a combination of traditional sports pub and restaurant. Along with its unique menu, the Grill has a global selection of beer and wine, a separate bar and dining area and a healthy course of sports-tuned televisions to complete the experience. The restaurant is open 11 a.m. until 10 p.m. Sunday through Thursday, and remains open until 11 p.m. on Friday and Saturday.

DIRECTIONS

From downtown, take I-85 North. Continue past I-285 and follow I-85 North. Take exit 105 (Duluth/Lawrenceville). Follow exit and take Hwy. 120 West, which crosses over I-85. Go to second stop light and turn right onto Satellite Blvd. IceForum entrance is immediately on your right. Follow driveway behind office building and the IceForum (public facility will be in front of you), the Thrashers practice facility will be on your left. Media parking and the Media Entrance will be around the back left-hand side of the facility.

From I-85 South, take Sugarloaf Parkway exit. Turn left onto Sugarloaf Parkway. Go to second traffic light and turn left onto Satellite Boulevard. Turn left onto Satellite Road and make your next right into the IceForum parking area.

For further information about the IceForum, please call (770) 813-1010. To reach the Breakaway Grill, call (770) 813-1103.



NHL & MISCELLANEOUS INFORMATION PHILIPS ARENA



PHILIPS ARENA

Considered one of the best dual-sport, multi-purpose facilities in the world, Philips Arena offers a guest experience unmatched in the industry. Home of the NBA's Atlanta Hawks, NHL's Atlanta Thrashers and the WNBA's Atlanta Dream, Philips Arena hosts close to 2 million fans and 200 events annually.

Ranked consistently among North America's Top-10 arenas based on attendance by Billboard and Pollstar, the arena recently ranked as the No. 1 concert and events venue in the U.S. according to Pollstar for the first half of 2009. In addition, Philips Arena ranked No. 3 in the United States and No. 8 in the world in Pollstar's end-of-year rankings for 2007 and 2008, and was one of six venues in the U.S. nominated for "Venue of the Year' by the magazine in 2007.

In October 2007, Philips Arena received the Ticketmaster Platinum Ticket Award for exceeding more than 535,000 tickets through Ticketmaster channels for 2006.

The venue completed its tenth season with several world-class events under its belt, including the 2008 NHL All-Star Game, 2004 U.S. Figure Skating Championships and the 2003 NBA All-Star events. Philips Arena delivers top-ranked concert tours, professional and college sports, family shows and conferences in a world-class setting with unparalleled customer service.

In April 2005, USA Today ranked Philips Arena the No. 7 fan-friendliest NBA venue out of 29 arenas and No. 4 in the Eastern Conference. In this survey of the fan experience, it finished No. 1 in the concessions category and its main concourse ranked second in atmosphere.

The 20,000-seat sports and entertainment venue has hosted more than 16 million patrons since opening in September 1999.

The venue adjoins world news hub CNN Center and sits within yards of the Georgia World Congress Center, the Georgia Dome, and Centennial Olympic Park. The building is an official stop on the MARTA rail system, and its grand entrance celebrates the city, literally spelling "ATLANTA" in 65-foot high letters illuminated with fiber-optic lighting.

VENUE SCORES WITH CRITICS, PERFORMERS AND FANS

In the venue's first ten seasons, Philips Arena, named for sponsor Philips, earned numerous industry, media and public accolades for its design, acoustics, amenities and spectrum of events.

In April, 2009, Philips Arena achieved LEED for Existing Building: Operations and Maintenance (LEED-EB: O&M) certification as specified by the United States Green Building Council (USGBC). LEED stands for "Leadership in Energy and Environmental Design," and represents independent, third-party verification that Philips Arena has met green building operating standards and performance measures. Philips Arena was the first NBA or NHL arena in the world to achieve this certification for an existing facility.

In 2002, Philips Arena was one of only four U.S. arenas to earn an "A" grade among venue naming rights deals ranked by Advertising Age magazine. Philips Arena captured Tour Guide Magazine's Top Dog Award as selected by tour industry professionals in 2006 for Best Large Venue, and also earned Facilities and Event Management Prime Site Award in 2001 and 2002 through votes cast by promoters and arena peers.

Philips Arena's video production and the Hawks and Thrashers have been recognized for excellence with multiple Golden Matrix Awards for video production at the IDEA Conference, including awards in 2002 and 2005 for best overall video display for basketball and in 2004 for best overall video display for hockey.

ATLANTA'S SPORTS AND ENTERTAINMENT CENTER

Philips Arena's sports attendance record of 20,425 was set on May 2, 2008 during the Hawks' thrilling NBA Playoffs win over the Boston Celtics, in game six of their first round series. The venue hosts a variety of other sports/entertainment events annually including Harlem Globetrotters, Disney On Ice, Ringling Bros. and Barnum & Bailey Circus and Sesame Street Live.

Philips Arena replaced the Omni Coliseum when it was imploded in 1997. The Omni was home to the NBA Atlanta Hawks beginning with the 1968-69 season when they moved from St. Louis, and from 1972-1980, was home to the NHI Atlanta Flames

MUSIC AND CONCERTS

Philips Arena's vertical suite design featuring all 92 luxury suites "stacked" in opera house style brought the upper rows of seats closer to the floor than any venue built in decades. This design - with input from R.E.M.'s Michael Mills - has proven to be a hit both with concert performers and their audiences.

CAPACITY AND ACCESSIBILITY

Maximum seating capacity of Philips Arena is (numbers are approximate):

18,545 seats for hockey 18,729 seats for basketball 21,000 for concerts

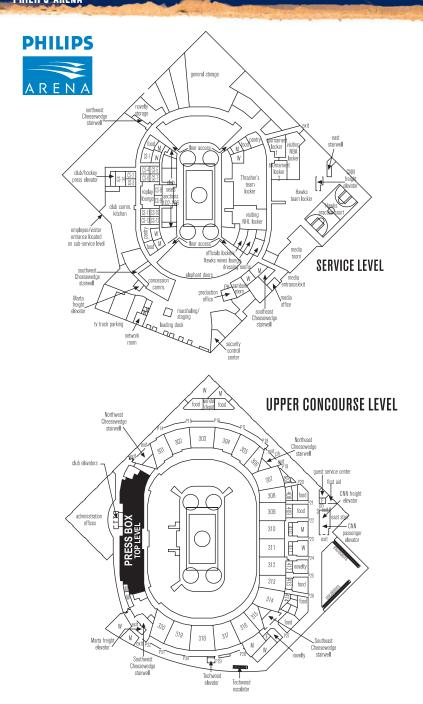
Philips Arena meets all standards for accessibility by persons with disabilities. Disabled seating areas are accessible by wheelchairs and provide views of the arena floor equal to the sightlines for standing spectators.

Visit www.PhilipsArena.com for an up-to-date schedule of events at Philips Arena, which is operated by Atlanta Spirit LLC.









HOCKEY

2009-10 ATLANTA THRASHERS &

TEAM HISTORY



THRASHERS TEAM HISTORY ALL-TIME RECORD BY OPPONENT

OVERALL RECORD BY OPPONENT

THRASHERS VS.	GP	W	L	OT	GF	GA	PTS
Florida Panthers	56	29	16	11	178	152	69
Tampa Bay Lightning	56	27	19	10	166	174	64
Washington Capitals	56	23	23	10	166	182	56
Carolina Hurricanes	56	17	29	10	159	185	44
Buffalo Sabres	36	20	13	3	111	133	43
New York Rangers	36	18	15	3	105	110	39
Boston Bruins	36	14	17	5	116	118	33
New York Islanders	36	15	18	3	104	130	33
New Jersey Devils	36	13	19	4	79	117	30
Toronto Maple Leafs	34	12	19	3	78	125	27
Ottawa Senators	36	13	21	2	111	148	28
Pittsburgh Penguins	36	10	22	4	98	132	24
Montreal Canadiens	36	11	21	4	76	109	26
Philadelphia Flyers	36	4	26	6	86	143	14
Nashville Predators	11	5	3	3	32	34	13
Columbus Blue Jackets	10	5	4	1	21	24	11
Colorado Avalanche	12	6	4	2	32	36	14
Calgary Flames	10	5	4	1	26	29	11
Chicago Blackhawks	9	3	5	1	22	26	7
St. Louis Blues	10	3	6	1	22	33	7
Vancouver Canucks	9	3	5	1	23	30	7
Anaheim Ducks	11	4	7	0	29	36	8
Detroit Red Wings	11	2	7	2	33	54	6
Los Angeles Kings	11	4	7	0	35	50	8
Edmonton Oilers	10	3	6	1	21	34	7
Phoenix Coyotes	12	1	8	3	22	42	5
San Jose Sharks	11	1	8	2	19	40	4
Dallas Stars	11	1	9	1	21	34	3
Minnesota Wild	8	1	6	1	17	29	3
Totals	738	273	367	98	2008	2489	644

HOME RECORD BY OPPONENT

THRASHERS VS.	GP	w	L	ОТ	PTS
Tampa Bay Lightning	28	17	6	5	39
Florida Panthers	28	15	7	6	36
Washington Capitals	28	15	9	4	34
Buffalo Sabres	18	12	3	3	27
Carolina Hurricanes	28	7	15	6	20
Boston Bruins	18	8	10	0	16
New York Islanders	18	6	9	3	15
New York Rangers	18	8	9	1	17
Pittsburgh Penguins	18	6	10	2	14
Ottawa Senators	18	7	10	1	15
Montreal Canadiens	18	6	9	3	15
Toronto Maple Leafs	17	6	10	1	13
New Jersey Devils	18	5	11	2	12
Calgary Flames	6	5	0	1	11
Nashville Predators	6	3	0	3	9
Philadelphia Flyers	18	2	13	3	7
Columbus Blue Jackets	5	3	2	0	6
Chicago Blackhawks	6	2	3	1	5
St. Louis Blues	6	2	3	1	5
Colorado Avalanche	6	2	2	2	6
Los Angeles Kings	5	2	3	0	4
Vancouver Canucks	5	2	3	0	4
Phoenix Coyotes	5	1	3	1	3
San Jose Sharks	5	1	3	1	3
Anaheim Ducks	5	1	4	0	2
Detroit Red Wings	5	1	4	0	2
Edmonton Oilers	4	1	3	0	2
Minnesota Wild	4	1	3	0	2
Dallas Stars	5	0	4	1	1
Totals	369	147	171	51	345

ROAD RECORD BY OPPONENT

THRASHERS VS.	GP	w	L	ОТ	PTS
Florida Panthers	28	14	9	5	33
Carolina Hurricanes	28	10	14	4	24
Washington Capitals	28	8	14	6	22
Tampa Bay Lightning	28	10	13	5	25
New York Rangers	18	10	6	2	22
New Jersey Devils	18	8	8	2	18
New York Islanders	18	9	9	0	18
Boston Bruins	18	6	7	5	17
Toronto Maple Leafs	17	6	9	2	14
Buffalo Sabres	18	8	10	0	16
Ottawa Senators	18	6	11	1	13
Montreal Canadiens	18	5	12	1	11
Pittsburgh Penguins	18	4	12	2	10
Philadelphia Flyers	18	2	13	3	7
Colorado Avalanche	6	4	2	0	8
Nashville Predators	5	2	3	0	4
Columbus Blue Jackets	5	2	2	1	5
Anaheim Ducks	6	3	3	0	6
Detroit Red Wings	6	1	3	2	4
Edmonton Oilers	6	2	3	1	5
Vancouver Canucks	4	1	2	1	3
Chicago Blackhawks	3	1	2	0	2
Dallas Stars	6	1	5	0	2
Los Angeles Kings	6	2	4	0	4
St. Louis Blues	4	1	3	0	2
Minnesota Wild	4	0	3	1	1
Phoenix Coyotes	7	0	5	2	2
San Jose Sharks	6	0	5	1	1
Calgary Flames	4	0	4	0	0
Totals	369	126	196	47	299

OT - Includes Ties (1999-00 to 2003-04), Regulation Ties (1999-00) and Overtime Losses (2000-01 to 2003-04)

ALL-TIME SCORING LEADERS - TOP 50

	PLAYER	GP	G	Α	PTS	PIM
1.	Ilya Kovalchuk	545	297	260	557	384
2.	Vyacheslav Kozlov	482	137	253	390	279
3.	Marian Hossa	222	108	140	248	146
4.	Marc Savard	184	63	133	196	262
5.	Dany Heatley	190	80	101	181	132
6.	Patrik Stefan	414	59	118	177	148
7.	Ray Ferraro	223	56	91	147	245
8.	Todd White	156	36	74	110	60
9.	Andrew Brunette	158	38	71	109	56
10.	Yannick Tremblay	300	33	74	107	144
11.	Frantisek Kaberle	272	20	82	102	110
12.	Bobby Holik	228	41	55	96	255
13.	Andy Sutton	273	21	66	87	474
14.	Donald Audette	78	39	43	82	76
	Niclas Havelid	303	10	72	82	157
16.	Shawn McEachern	128	27	54	81	104
17.	Scott Mellanby	140	24	46	70	118
	Tony Hrkac	160	27	43	70	26
	Tobias Enstrom	164	10	60	70	94
	Jim Slater	274	31	39	70	201
21.	Eric Perrin	159	19	49	68	62
22.	Bryan Little	127	37	30	67	42
23.	Hnat Domenichelli	130	29	32	61	56
24.	Greg de Vries	164	10	49	59	142
25.	Daniel Tjarngvist	218	10	43	53	60
26.	Colby Armstrong	100	26	25	51	81
	Tomi Kallio	121	22	29	51	38
	Ronald Petrovicky	138	24	27	51	185
	Per Svartvadet	247	17	34	51	58
30.	Chris Tamer	339	12	38	50	503
31.	Serge Aubin	140	17	32	49	152
32.	Shean Donovan	144	22	24	46	105
	J.P. Vigier	213	23	23	46	97
	Garnet Exelby	357	6	40	46	511
35.	Lubos Bartecko	108	20	23	43	38
36.	Steve Guolla	83	16	25	41	27
37.	Mark Recchi	53	12	28	40	20
38.	Peter Bondra	60	21	18	39	40
	Ron Hainsey	81	6	33	39	32
40.	Jaroslav Modry	79	7	31	38	76
	Andreas Karlsson	154	11	27	38	50
	Eric Boulton	246	14	24	38	439
43.	Randy Robitaille	69	11	26	37	20
	Todd White	74	14	23	37	36
	Dean Sylvester	95	21	16	37	32
	Jeff Cowan	162	16	21	37	233
47.	Rich Peverley	39	13	22	35	18
48.	Nelson Emerson	58	14	19	33	47
	Pascal Rheaume	98	15	18	33	49
	Steve McCarthy	117	12	21	33	80
	Chris Thorburn	155	12	21	33	196

THRASHERS TEAM HISTORY ALL-TIME LEADERS

GORY

A	LL-TIME LEADERS BY CATE
1. 2. 3. 4. 5. 6. 7. 8. 9.	Ilya Kovalchuk 545 Vyacheslav Kozlov 482 Patrik Stefan 414 Garnet Exelby 357 Chris Tamer 339 Niclas Havelid 303 Yannick Tremblay 300 Jim Slater 274 Andy Sutton 273 I. Frantisek Kaberle 272
1. 2. 3. 4. 5. 6. 7. 8. 9.	enalty Minutes Jeff Odgers .532 Garnet Exelby .511 Chris Tamer .503 Andy Sutton .474 Eric Boulton .439 Denny Lambert .434 Ilya Kovalchuk .384 Vyacheslav Kozlov .279 Francis Lessard .268 . Marc Savard .262
M 1. 2. 3. 4. 5. 6.	ultiple-Point Games Ilya Kovalchuk .138 Vyacheslav Kozlov .89 Marian Hossa .74 Marc Savard .49 Dany Heatley .43 Ray Ferraro .31 Patrik Stefan .31 Todd White .26 Andrew Brunette .26 Donald Audette .22
1. 2. 3. 4. 5. 6. 7. 8.	Ower Play Points Ilya Kovalchuk
1. 2. 3. 4. 5. 6. 7. 8.	ven-Strength Points Ilya Kovalchuk
\$1 1. 3 4.	horthanded Points Eric Perrin 14 Marian Hossa 14 Patrik Stefan 10 Marty Reasoner 6 Ilya Kovalchuk 6 Shawn McEachern 6 Brad Larsen 6 J.P. Vigier 6

Go	pals	Δς	sists
1.	Ilya Kovalchuk297		Ilya Kovalchuk .
2.	Vyacheslav Kozlov137	2.	Vyacheslav Kozlo
3.	Marian Hossa108		Marian Hossa
	Dany Heatley80		Marc Savard
	Marc Savard63		Patrik Stefan
	Patrik Stefan59		Dany Heatley
7.		7.	Ray Ferraro
8.	Ray Ferraro56 Bobby Holik41		Frantisek Kaberle
9.	Donald Audette39	9.	Todd White
	Andrew Brunette38	0.	Yannick Tremblay
Ga	me-Winning Goals	Sh	ots
1.	Ilya Kovalchuk37	1.	Ilya Kovalchuk .
2.	Vyacheslav Kozlov19	2.	Vyacheslav Kozlo
3.	Dany Heatley13	3.	Marian Hossa
4.	Marian Hossa12	4.	Patrik Stefan
5.	Marc Savard11	5.	Yannick Tremblay
6.	Patrik Stefan8	6.	Dany Heatley
7.	Andrew Brunette6	7.	Bobby Holik
	Yannick Tremblay6	8.	Marc Savard
9	Rich Peverley5		Frantisek Kaberle
	Bryan Little5	10.	Ray Ferraro
	Bryan Little5 Ray Ferraro5		
	Scott Mellanby5		Itiple-Assist G
			Vyacheslav Kozlo
	ıltiple-Goal Games		Ilya Kovalchuk .
1.	Ilya Kovalchuk40	3.	Marc Savard
2.	Marian Hossa21		Marian Hossa
3.	Dany Heatley13		Ray Ferraro
4.	Vyacheslav Kozlov12	6.	Dany Heatley Patrik Stefan
5.	Patrik Stefan6		Patrik Stefan
6.	Bryan Little5	8.	Shawn McEacher
	Donald Audette5		Eric Perrin
	Marc Savard5	10.	Andrew Brunette
9	Ray Ferraro4 Andy Sutton4		Donald Audette .
		D.	Dlav Assis
	Ronald Petrovicky4	1	wer Play Assis
Da	war Blay Cools	1.	Vyacheslav Kozlo
1.	wer Play Goals	2. 3.	Ilya Kovalchuk . Marian Hossa
2.	Ilya Kovalchuk 105 Vyacheslav Kozlov 48		
3.			Marc Savard Yannick Tremblay
4.	Marian Hossa		Frantisek Kaberle
5.	Marc Savard 26		
6.		8.	Dany Heatley
7.	Ray Ferraro 23 Todd White	9.	Tobias Enstrom . Andrew Brunette
8.	Andrew Brunette 15		Todd White
9.	Bryan Little 14	10.	TOUG WITHE
υ.	Donald Audette 14	Fv	en-Strength As
	Dollaid Addelle14		Ilya Kovalchuk
Εv	en-Strength Goals	2.	Vyacheslav Kozlo
1.	Ilya Kovalchuk189		Patrik Stefan
2.	Vyacheslav Kozlov88		Marc Savard
3.	Marian Hossa57		Marian Hossa
4.	Dany Heatley48		Dany Heatley
5.	Patrik Stefan47		Ray Ferraro
	Marc Savard35		Andy Sutton
	Ray Ferraro33		Niclas Havelid
	Bobby Holik30		Todd White
9.	Jim Slater26	10.	TOUG THING
	Hnat Domenichelli24	Sh	orthanded Ass
10.	Donald Audette24		Eric Perrin
	T	2	Patrik Stefan
Sh	orthanded Goals	3.	Marty Reasoner
	Marian Hossa12		Vyacheslav Kozlo
	Brad Larsen5		Steve Guolla

As	sists
1. 2. 3. 4. 5. 6. 7.	Ilya Kovalchuk
9.	Todd White74 Yannick Tremblay74
	ots
1. 2. 3. 4. 5. 6. 7. 8. 9.	Ilya Kovalchuk 1999 Vyacheslav Kozlov 1098 Marian Hossa 910 Patrik Stefan .564 Yannick Tremblay .554 Dany Heatley .537 Bobby Holik .481 Marc Savard .472 Frantisek Kaberle .421 Ray Ferraro .414
Mu	Itiple-Assist Games
1. 2. 3. 4. 5. 6.	Vyacheslav Kozlov 47 Ilya Kovalchuk 43 Marc Savard 34 Marian Hossa 25 Ray Ferraro 18 Dany Heatley 15 Patrik Stefan 15 Shawn McEachern 10 Eric Perrin 10 Andrew Brunette 9 Donald Audette 9
	wer Play Assists
1. 2. 3. 4. 5. 6. 7. 8. 9.	Vyacheslav Kozlov .121 Ilya Kovalchuk .119 Marian Hossa .70 Marc Savard .62 Yannick Tremblay .42 Frantisek Kaberle .40 Dany Heatley .38 Tobias Enstrom .34 Andrew Brunette .28 Todd White .27
	en-Strength Assists
1. 2. 3. 4. 5. 6. 7. 8. 9.	Ilya Kovalchuk
	orthanded Assists
1. 2. 3. 4.	Eric Perrin 11 Patrik Stefan 7 Marty Reasoner 5 Vyacheslav Kozlov 4 Steve Guolla 4 Shawn McEachern 4

3. Colin Stuart4 Jim Slater4 Andy Sutton4

ALL-TIME LEADERS BY CATEGORY

Points Per Game*	Goals Per Game*	Assists Per Game*
1. Marian Hossa1.12	1. Ilya Kovalchuk0.55	1. Marc Savard0.72
2. Marc Savard1.07	2. Marian Hossa0.49	2. Marian Hossa0.63
3. Ilya Kovalchuk1.02	3. Dany Heatley0.42	3. Dany Heatley0.53
4. Dany Heatley0.95	4. Marc Savard0.34	Vyacheslav Kozlov0.53
5. Vyacheslav Kozlov0.81	5. Bryan Little0.29	 Ilya Kovalchuk0.48
6. Todd White0.71	Vyacheslav Kozlov0.28	6. Todd White0.47
7. Andrew Brunette0.69	7. Colby Armstrong0.26	 Andrew Brunette0.45
8. Ray Ferraro0.66	8. Ray Ferraro0.25	8. Shawn McEachern0.42
9. Shawn McEachern0.63	9. Andrew Brunette0.24	Ray Ferraro0.41
10. Bryan Little0.53	10. Todd White0.23	10. Tobias Enstrom0.37
Faceoff Wins	Shifts	Average Time On Ice
1. Patrik Stefan2,583	1. Ilya Kovalchuk11,791	1. Tobias Enstrom24:00
2. Bobby Holik2,468	Vyacheslav Kozlov10,750	2. Niclas Havelid22:52
3. Ray Ferraro1,966	3. Garnet Exelby8,764	Frantisek Kaberle22:25
4. Marc Savard1,964	4. Patrik Stefan8,484	Greg de Vries22:07
5. Todd White1,216	5. Niclas Havelid8,444	5. Daniel Tjarnqvist21:53
*minimum of 100 games		
ALL-TIME LEADERS BY CATEGOI	RY - DEFENSEMEN	
Points	Goals	Assists
Yannick Tremblay107	Yannick Tremblay33	1. Frantisek Kaberle82
2. Frantisek Kaberle102	2. Andy Sutton21	Yannick Tremblay74
3. Andy Sutton87	Frantisek Kaberle20	3. Niclas Havelid72
Niclas Havelid82	4. Steve McCarthy12	4. Andy Sutton66
5. Tobias Enstrom70	Chris Tamer12	5. Tobias Enstrom60
6. Greg DeVries59	6. Steve Staois11	6. Greg DeVries49
7. Daniel Tjarnqvist53	7. Tobias Enstrom10	7. Daniel Tjarnqvist43
8. Chris Tamer50	Greg DeVries10	8. Garnet Exelby40
9. Garnet Exelby46	Daniel Tjarnqvist10	9. Chris Tamer38
10. Ron Hainsey39	Niclas Havelid10	10. Ron Hainsey33
Games	Penalty Minutes	
1. Garnet Exelby357	1. Garnet Exelby511	
2. Chris Tamer339	2. Chris Tamer503	
3. Niclas Havelid303	3. Andy Sutton474	
4. Yannick Tremblay300	4. Steve Staois203	
5. Andy Sutton273	 Niclas Havelid184 	
6. Frantisek Kaberle272	6. Boris Valabik174	
7. Daniel Tjarnqvist218	7. Yannick Tremblay144	
8. Tobias Enstrom164	8. Greg DeVries142	
Greg DeVries164	9. David Harlock116	
10. Shane Hnidy138	10. Frantisek Kaberle110	
ALL-TIME GOALTENDING LEADEI	38	
Games	Wins	Ties
1. Kari Lehtonen204	1. Kari Lehtonen94	1. Milan Hnilicka13
2. Pasi Nurminen125	2. Pasi Nurminen48	Pasi Nurminen12
3. Milan Hnilicka117	3. Johan Hedberg36	3. Damian Rhodes11
4. Johan Hedberg90	4. Milan Hnilicka25	4. Norm Maracle5
5. Damian Rhodes81	5. Damian Rhodes14	5. Scott Fankhouser2
6. Norm Maracle46	6. Michael Garnett10	Scott Langkow2
7. Byron Dafoe35	7. Byron Dafoe9	Byron Dafoe2
B. Michael Garnett24	8. Mike Dunham8	
Goals-Against Average	Save Percentage	Shutouts
1. Mike Dunham2.77	1. Kari Lehtonen912	1. Kari Lehtonen14
2. Kari Lehtonen2.87	2. Pasi Nurminen905	2. Milan Hnilicka5
Pasi Nurminen2.87	Ondrej Pavelec905	Pasi Nurminen5
4. Milan Hnilicka3.30	4. Milan Hnilicka901	4. Michael Garnett2
5. Scott Fankhouser3.31	5. Johan Hedberg894	5. Johan Hedberg1
6. Johan Hedberg3.34	Scott Fankhouser894	

THRASHERS TEAM HISTORY ALL-TIME LEADERS

LONGEST POINT-SCORING STREAKS

Player	Games	Season	Dates	Total Points (Goals, Assists)
Marian Hossa	11	2006-07	2/17-3/12	18 (7 goals, 11 assists)
Ilya Kovalchuk	10	2007-08	12/27-1/15	16 (8 goals, 8 assists)
Marc Savard	9	2005-06	12/26-1/11	14 (5 goals, 9 assists)
Vyacheslav Kozlov	9	2005-06	10/25-11/12	14 (3 goals, 11 assists)
Todd White	9	2008-09	3/6-3/21	10 (3 goals, 7 assists)
Ilya Kovalchuk	8	2005-06	12/30-1/13	18 (11 goals, 7 assists)
Ilya Kovalchuk	8	2006-07	10/14-10/30	15 (9 goals, 6 assists)
Marian Hossa	8	2006-07	11/1-11/7	14 (6 goals, 8 assists)
Peter Bondra	8	2005-06	11/1-11/18	14 (7 goals, 7 assists)
Marc Savard	8	2002-03	3/22-4/5	14 (5 goals, 9 assists)
Vyacheslav Kozlov	8	2008-09	3/8-3/21	12 (4 goals, 8 assists)
Todd White	8	2008-09	12/12-12/28	11 (5 goals, 6 assists)
Marc Savard	8	2005-06	3/30-4/13	11 (2 goals, 9 assists)
Ilya Kovalchuk	8	2003-04	11/25-12/10	8 (3 goals, 5 assists)
Dany Heatley	7	2002-03	3/26-4/6	16 (7 goals, 9 assists)
Ilya Kovalchuk	7	2008-09	2/24-3/12	15 (6 goals, 9 assists)
Donald Audette	7	2000-01	10/7-10/25	14 (7 goals, 7 assists)
Ilya Kovalchuk	7	2005-06	11/18-11/29	14 (6 goals, 8 assists)
Ilya Kovalchuk	7	2003-04	10/18-10/31	13 (9 goals, 4 assists)
Ilya Kovalchuk	7	2005-06	4/1-4/13	12 (7 goals, 5 assists)
Marc Savard	7	2003-04	10/18-10/31	12 (4 goals, 8 assists)
Todd White	7	2008-09	2/15-2/28	11 (3 goals, 8 assists)
Vyacheslav Kozlov	7	2003-04	11/29-12/12	11 (6 goals, 5 assists)
Ilya Kovalchuk	7	2005-06	12/6-12/22	11 (5 goals, 6 assists)
Marc Savard	7	2005-06	12/6-12/22	11 (4 goals, 7 assists)
Colby Armstrong	7	2008-09	3/21-4/5	10 (3 goals, 7 assists)
Ilya Kovalchuk	7	2003-04	3/12-3/24	10 (3 goals, 7 assists)
Dany Heatley	7	2003-04	2/12-3/6	8 (4 goals, 4 assists)
Donald Audette	7	2000-01	1/29-2/13	8 (4 goals, 4 assists)
Ray Ferraro	7	2000-01	11/2-11/13	7 (2 goals, 5 assists)

LONGEST GOAL-SCORING STREAKS

Player	Games	Season	Dates Go	als
Ilya Kovalchuk	7	2005-06	1/1-1/13	11
Ilya Kovalchuk	6	2008-09	2/8-2/19	9
Ilya Kovalchuk	6	2006-07	10/21-10/30	8
Ilya Kovalchuk	5	2005-06	4/1-4/8	6
Ilya Kovalchuk	5	2008-09	3/21-4/1	5
Vyacheslav Kozlov	/ 5	2003-04	12/3-12/12	5
Ilya Kovalchuk	4	2007-08	11/1-11/9	8
Ilya Kovalchuk	4	2003-04	10/18-10/25	8
Bryan Little	4	2008-09	12/23-12/30	7
Marian Hossa	4	2007-08	11/9-11/16	6
Marian Hossa	4	2006-07	10/14-10/23	6
Ilya Kovalchuk	4	2006-07	1/20-1/30	6
Ilya Kovalchuk	4	2008-09	2/24-3/3	5
Vyacheslav Kozlov	4	2008-09	10/30-11/6	5
Ilya Kovalchuk	4	2007-08	11/29-12/5	5
Ilya Kovalchuk	4	2007-08	11/13-11/21	5
Marc Savard	4	2005-06	11/24-11/29	5
Bryan Little	4	2008-09	2/15-2/21	4
Ilya Kovalchuk	4	2007-08	1/6-1/12	4
Slava Kozlov	4	2006-07	12/21-12/27	4
Ilya Kovalchuk	4	2006-07	3/31-4/7	4
Peter Bondra	4	2005-06	11/1-11/19	4
Marian Hossa	4	2005-06	11/5-11/12	4
J.P. Vigier	4	2003-04	11/29-12/5	4
Ilya Kovalchuk	4	2003-04	2/16-2/21	4
Ilya Kovalchuk	4	2001-02	10/23-10-30	4
Ilya Kovalchuk	4	2001-02	1/13-1/19	4

LONGEST ASSIST STREAKS

Player	Games	Season	Dates Assi	sts
Todd White	8	2007-08	12/27-1/10	8
Vyacheslav Kozlov	7	2005-06	10/29-11/12	10
Todd White	7	2008-09	2/15-2/28	8
Marc Savard	6	2005-06	11/9-11/19	14
Vyacheslav Kozlov	/ 6	2002-03	3/28-4/6	10
Dany Heatley	6	2002-03	11/23-12/6	9
Colby Armstrong	6	2008-09	3/21-4/3	7
Donald Audette	6	2000-01	10/7-10/21	7
Marc Savard	6	2003-04	12/1-12/12	7
Marian Hossa	5	2006-07	11/3-11/10	8
Marian Hossa	5	2005-06	1/2-1/11	8
Marc Savard	5	2005-06	1/1-1/7	8
Vyacheslav Kozlov	/ 5	2002-03	11/19-11/28	7
Andrew Brunette	5	2000-01	12/2-12/9	7
Shawn McEacherr	n 5	2003-04	2/27-3/5	6
Keith Tkachuk	5	2006-07	3/29-4/7	5
Andrew Brunette	5	2000-01	10/11-10/21	5
Dany Heatley	5	2002-03	10/11-10/19	5
Serge Aubin	5	2003-04	11/2-1/11	5

SINGLE SEASON LEADERS BY CATEGORY

n · ·	EGORY	
Points	Goals	Assists
1. Marian Hossa100 (2006-07)	1. Ilya Kovalchuk52 (2007-08)	1. Marc Savard69 (2005-06
2. Ilya Kovalchuk98 (2005-06)	Ilya Kovalchuk52 (2005-06)	2. Marian Hossa57 (2006-07
 Marc Savard97 (2005-06) 	3. Ilya Kovalchuk43 (2008-09)	3. Marian Hossa53 (2005-06
 Marian Hossa92 (2005-06) 	Marian Hossa43 (2006-07)	4. Vyacheslav Kozlov52 (2006-07
5. Ilya Kovalchuk91 (2008-09)	5. Ilya Kovalchuk42 (2006-07)	5. Todd White51 (2008-09
Penalty Minutes	Shots	Shooting Percentage**
 Jeff Odgers226 (2000-01) 	1. Ilya Kovalchuk341 (2005-06)	Andrew Brunette21.5 (1999-00)
Denny Lambert219 (1999-00)	Ilya Kovalchuk341 (2003-04)	2. Ilya Kovalchuk18.4 (2007-08
Denny Lambert215 (2000-01)	3. Marian Hossa340 (2006-07)	3. Bryan Little18.0 (2008-09
 Francis Lessard181 (2003-04) 	4. Ilya Kovalchuk336 (2006-07)	4. Tony Hrkac17.8 (2001-02
5. Eric Boulton176 (2008-09)	5. Ilya Kovalchuk323 (2005-06)	5. Ray Ferraro16.9 (2000-01
Average Ice Time*	Plus/Minus Rating	Game-Winning Goals
1. Niclas Havelid25:16 (2006-07)	1. Marian Hossa+18 (2006-07)	1. Vyacheslav Kozlov8 (2006-07
2. Tobias Enstrom24:28 (2007-08)	2. Marian Hossa+17 (2005-06)	2. Ilya Kovalchuk
3. Niclas Havelid24:25 (2005-06)	3. Rich Peverley+16 (2008-09)	Ilya Kovalchuk7 (2005-06
4. Ilya Kovalchuk23:41 (2003-04)	4. Tobias Enstrom+14 (2008-09)	Marian Hossa7 (2005-06
5. Tobias Enstrom23:31 (2008-09)	Vyacheslav Kozlov+14 (2005-06)	5. Ilya Kovalchuk
3. TODIAS ETISTIOTIT23.31 (2000-09)	Vyacriesiav Roziov 14 (2005-00)	Ilya Kovalchuk
		Dany Heatley6 (2002-03
Multiple-Point Games	Multiple-Goal Games	Multiple-Assist Games
1. Marian Hossa32 (2006-07)	1. Marian Hossa10 (2006-07)	1. Marc Savard21 (2005-06
Ilya Kovalchuk27 (2008-09)	Ilya Kovalchuk10 (2005-06)	2. Marian Hossa13 (2005-06
Ilya Kovalchuk26 (2005-06)	Dany Heatley10 (2002-03)	3. Marian Hossa12 (2006-07
Marc Savard26 (2005-06)	4. Ilya Kovalchuk8 (2007-08)	Vyacheslav Kozlov12 (2006-07
 Marian Hossa25 (2005-06) 	5. Marian Hossa7 (2005-06)	Vyacheslav Kozlov12 (2002-03
Dany Heatley25 (2002-03)	,	,
Power Play Points	Power Play Goals	Power Play Assists
1. Ilya Kovalchuk56 (2005-06)	1. Ilya Kovalchuk27 (2005-06)	1. Marc Savard36 (2005-06
2. Marc Savard48 (2005-06)	2. Dany Heatley19 (2002-03)	2. Vyacheslav Kozlov31 (2008-09
3. Marian Hossa44 (2006-07)	3. Ilya Kovalchuk18 (2006-07)	3. Vyacheslav Kozlov29 (2006-07
4. Vyacheslav Kozlov43 (2008-09)	4. Marian Hossa17 (2006-07)	Ilya Kovalchuk29 (2005-06
5. Marian Hossa39 (2005-06)	5. Ilya Kovalchuk	5. Marian Hossa27 (2006-07
5. Wallall 110334	Ilya Kovalchuk16 (2003-04)	5. Wallall 11035a27 (2000-07
Even-Strength Points	Even-Strength Goals	Even-Strength Assists
1. Ilya Kovalchuk55 (2007-08)	1. Ilya Kovalchuk34 (2007-08)	1. Marc Savard31 (2005-06
Ilya Kovalchuk54 (2008-09) Ilya Kovalchuk54		2. Ray Ferraro30 (2000-01
		3. Todd White29 (2008-09
3. Marian Hossa52 (2006-07)	0ya 110 talonak	
4. Ilya Kovalchuk52 (2003-04)	4. Ilya Kovalchuk25 (2005-06)	Marian Hossa29 (2006-07
Dany Heatley49 (2002-03)	5. Ilya Kovalchuk24 (2006-07)	Vyacheslav Kozlov29 (2005-06
	Ilya Kovalchuk24 (2003-04)	Dany Heatley29 (2001-02
Shorthanded Points	Shorthanded Goals	Shorthanded Assists
 Eric Perrin10 (2007-08) 	1. Marian Hossa	1. Eric Perrin
Marian Hossa8 (2005-06)	2. Colin Stuart	2. Marty Reasoner 5 (2008-09
 Marty Reasoner	Pascal Dupuis	3. Shawn McEachern4 (2003-04
4. Shawn McEachern	Marian Hossa	4. Steve Guolla3 (2000-01
4. Chawn Mozachem (2000 04)	Brad Larsen	4. Otovo Odolia (2000 01
	Shean Donovan3 (2000-01)	
SINGLE SEASON GOALTENDING LE	ANERS RY CATECORY	
		Shutouts
Games Played	Wins 34 (2006 07)	
1. Kari Lehtonen	1. Kari Lehtonen34 (2006-07)	1. Kari Lehtonen
Pasi Nurminen64 (2003-04)	2. Pasi Nurminen25 (2003-04)	Kari Lehtonen4 (2006-07
	3. Pasi Nurninen21 (2002-03)	3. Kari Lehtonen3 (2008-09
3. Milan Hnilicka60 (2001-02)		Pasi Nurminen
3. Milan Hnilicka60 (2001-02)	4. Kari Lehtonen20 (2005-06)	
3. Milan Hnilicka60 (2001-02)	4. Kari Lehtonen20 (2005-06)	Milan Hnilicka3 (2001-02
Milan Hnilicka	4. Kari Lehtonen20 (2005-06) Goals-Against Average*	
Milan Hnilicka	Goals-Against Average*	Milan Hnilicka3 (2001-02
3. Milan Hnilicka	Goals-Against Average* 1. Pasi Nurminen2.77 (2003-04)	Milan Hnilicka
Minutes 1. Kari Lehtonen	Goals-Against Average* 1. Pasi Nurminen2.77 (2003-04) 2. Kari Lehtonen2.79 (2006-07)	Milan Hnilicka
3. Milan Hnilicka	Goals-Against Average* 1. Pasi Nurminen	Milan Hnilicka

^{*} Minimum 20 games

^{**} Minimum 100 shots

THRASHERS TEAM HISTORY ALL-TIME HAT TRICKS

ALL-TIME HAT TRICKS

ALL-TIME HAT TRICKS					
THRASHE	RS (30)				
Date	Player	Opponent	Points	Result	All-Time Record
2/15/09	Ilya Kovalchuk	at Anaheim	3-1-4	W 8-4	24-3-3
12/26/08	Bryan Little	Carolina	3-0-3	L 4-5	23-3-3
3/13/08	Ilya Kovalchuk	Calgary	3-1-4	W 6-4	23-2-3
1/15/08	Marian Hossa	at Detroit	3-0-3	W 5-1	22-2-3
11/3/07	Ilya Kovalchuk	at Tampa Bay	3-1-4	W 6-4	21-2-3
11/1/07 1/16/07	Ilya Kovalchuk Marian Hossa	at Ottawa	3-0-3 3-0-3	L 4-6 W 6-2	20-2-3 20-1-3
1/10/07	Marian Hossa	Los Angeles Toronto	3-0-3 3-1-4	W 5-0	20-1-3 19-1-3
11/8/06	Vyacheslav Kozlov	Ottawa	3-0-3	W 5-4	18-1-3
11/6/06	Ilya Kovalchuk	Boston	3-1-4	W 5-3	17-1-3
10/23/06	Ilya Kovalchuk	at Florida	3-1-4	W 6-3	16-1-3
1/6/06	Ilya Kovalchuk	Pittsburgh	3-0-3	W 6-4	15-1-3
1/2/06	Slava Kozlov	Ottawa	3-1-4	W 8-3	14-1-3
12/9/05	Ronald Petrovicky	Columbus	3-0-3	W 5-2	13-1-3
11/11/05	Ilya Kovalchuk	Tampa Bay	4-0-4	W 5-2	12-1-3
10/23/03	Ilya Kovalchuk	Nashville	3-0-3	W 4-2	11-1-3
10/18/03	Ilya Kovalchuk	Chicago	3-0-3	W 7-2	10-1-3
4/6/03	Kamil Piros	Tampa Bay	3-1-4	W 6-2	9-1-3
1/25/03	Dany Heatley	at NY Rangers	3-0-3	W 4-1	8-1-3
1/13/03	Dany Heatley	at Philadelphia	3-0-3	W 7-4	7-1-3
12/6/02	Ilya Kovalchuk	at Washington	3-2-5	OTL 6-7	6-1-3
10/12/02	Shawn McEachern	Florida	3-0-3	OTL 4-5	6-1-2
1/19/02 2/13/01	Pascal Rheaume	at Florida Buffalo	4-1-5	W 6-1 W 5-4	6-1-1
12/9/00	Ray Ferraro Donald Audette	at NY Islanders	3-0-3 3-1-4	W 5-4 W 5-2	5-1-1 4-1-1
12/4/00	Ray Ferraro	Boston	3-1-4	W 5-4	3-1-1
11/29/00	Shean Donovan	Detroit	3-0-3	L 4-6	2-1-1
11/4/00	Tomi Kallio	at Boston	3-1-4	W 8-3	2-0-1
10/21/00	Donald Audette	at Ottawa	3-1-4	T 6-6	1-0-1
11/22/99	Dean Sylvester	Vancouver	3-1-4	W 6-3	1-0-0
OPPONEN	•				
	· /	0	Dainta	Desults	All Time Decord
Date 12/26/08	Player Eric Staal	Opponent Carolina	Points 3-0-0	Results L 5-4	All-Time Record 0-27-2
10/25/08	Milan Lucic	at Boston	3-1-4	L 5-4	0-27-2
1/18/08	Drew Stafford	at Buffalo	3-2-5	L 10-1	0-25-2
1/18/08	Derek Rov	at Buffalo	3-1-4	L 10-1	0-24-2
3/23/07	Jonathan Cheechoo	San Jose	3-1-4	L 5-1	0-23-2
12/15/07	Alexander Ovechkin	Washington	3-0-3	L 3-2	0-22-2
12/7/06	Vincent Lecavalier	at Tampa Bay	3-2-5	L 8-0	0-21-2
1/19/06	Luc Robitaille	at Los Angeles	3-0-3	L 8-6	0-20-2
11/5/05	Simon Gagne	at Philadelphia	3-1-4	L 4-3	0-19-2
10/14/05	Jeff O'Neill	Toronto	3-1-4	L 9-1	0-18-2
2/16/04	Miroslav Satan	at Buffalo	4-0-4	L 7-2	0-17-2
1/16/04	Jeff O'Neill	Carolina	3-0-3	L 4-3	0-16-2
11/7/03	David Vyborny	at Columbus	3-0-3	L 4-2	0-15-2
1/11/03	Jason Blake	at NY Islanders	3-1-4 4-1-5	L 7-3	0-14-2
1/2/03 12/23/02	Marian Hossa Alexander Mogilny	at Ottawa at Toronto	4-1-5 3-1-4	L 8-1 L 5-1	0-13-2 0-12-2
4/3/02	Steve Reinprecht	at Colorado	3-1-4	L 5-1	0-12-2 0-11-2
1/8/02	Jiri Dopita	at Philadelphia	4-1-5	L 7-4	0-10-2
12/21/01	Erik Cole	at Carolina	3-0-3	OTL 5-4	0-9-2
11/18/01	Eric Lindros	at NY Rangers	3-1-4	L 6-2	0-9-1
11/13/01	Marian Gaborik	at Minnesota	3-0-3	L 4-2	0-8-1
3/16/01	Tyler Wright	Columbus	3-0-3	L 3-0	0-7-1
3/14/01		at Ottawa	3-1-4	L 8-1	0-6-1
3/14/01	Martin Havlat	at Ottawa			
2/21/01	Shane Willis	at Carolina	3-0-3	L 6-3	0-5-1
2/21/01 2/10/01	Shane Willis Pavel Bure	at Carolina Florida	3-0-3 4-1-5	L 7-3	0-5-1 0-4-1
2/21/01 2/10/01 12/15/00	Shane Willis Pavel Bure Pierre Turgeon	at Carolina Florida St. Louis	3-0-3 4-1-5 3-0-3	L 7-3 L 6-3	0-5-1 0-4-1 0-3-1
2/21/01 2/10/01 12/15/00 10/21/00	Shane Willis Pavel Bure Pierre Turgeon Andreas Dackell	at Carolina Florida St. Louis at Ottawa	3-0-3 4-1-5 3-0-3 3-0-3	L 7-3 L 6-3 T 6-6	0-5-1 0-4-1 0-3-1 0-2-1
2/21/01 2/10/01 12/15/00	Shane Willis Pavel Bure Pierre Turgeon	at Carolina Florida St. Louis	3-0-3 4-1-5 3-0-3	L 7-3 L 6-3	0-5-1 0-4-1 0-3-1

ALL-TIME SHUTOUTS

THRASHERS (31)

Date	Player	Opponent	Saves	Score
3/10/09	Kari Lehtonen	at Colorado	35	3-0
3/6/09	Kari Lehtonen	Montreal	25	2-0
1/8/09	Kari Lehtonen	at New Jersey	29	4-0
3/31/08	Kari Lehtonen	at Tampa Bay	36	2-0
2/2/08	Kari Lehtonen	at Washington	36	2-0
12/29/07	Kari Lehtonen	Boston	26	5-0
12/1/07	Kari Lehtonen	at NY Islanders	33	4-0
11/16/07	Johan Hedberg	at Carolina	31	3-0
11/30/06	Kari Lehtonen	Toronto	36	5-0
11/25/06	Kari Lehtonen	Florida	37	1-0
10/9/06	Kari Lehtonen	at Tampa Bay	34	1-0
10/7/06	Kari Lehtonen	Florida	36	5-0
3/20/06	Kari Lehtonen	Buffalo	20	5-0
1/13/06	Kari Lehtonen	St. Louis	37	2-0
12/26/05	Michael Garnett	Montreal	36	4-0
12/23/05	Michael Garnett	at New Jersey	29	1-0
11/12/05	Dunham/Berkhoel	at Carolina	5/14	9-0
11/9/05	Mike Dunham	Pittsburgh	26	5-0
3/27/04	Kari Lehtonen	at Florida	30	3-0
3/15/04	Pasi Nurminen	Carolina	31	1-0
11/23/03	Pasi Nurminen	Phoenix	21	1-0
10/16/03	Pasi Nurminen	at NY Rangers	29	0-0
1/15/03	Pasi Nurminen	Montreal	23	1-0
12/16/02	Pasi Nurminen	Toronto	30	1-0
3/12/02	Milan Hnilicka	Colorado	23	2-0
1/11/02	Milan Hnilicka	Calgary	37	1-0
10/26/01	Milan Hnilicka	Washington	37	1-0
3/22/01	Milan Hnilicka	at Tampa Bay	29	2-0
11/15/00	Milan Hnilicka	Nashville	37	1-0
1/14/00	Norm Maracle	Philadelphia	26	1-0
10/14/99	Damian Rhodes	at NY Islanders	20	2-0

OPPONENTS (62)

OI I ONLIN	13 (02)			
Date	Player	Opponent	Saves	Score
1/31/09	Cam Ward	at Carolina	19	2-0
1/27/09	Marty Turco	at Dallas	25	2-0
11/22/08	Steve Mason	Columbus	15	2-0
10/28/08	Antero Niittymaki	Philadelphia	24	7-0
10/16/08	Martin Brodeur	New Jersey	25	1-0
1/22/08	Henrik Lundqvist	at NY Rangers	14	4-0
12/26/07	Pascal Leclaire	at Columbus	21	2-0
12/14/07	Vesa Toskala	Toronto	24	4-0
11/24/07	Marc-Andre Fleury	at Pittsburgh	28	5-0
11/23/07	Martin Brodeur	New Jersey	22	3-0
10/25/07	Dan Ellis	at Nashville	20	3-0
10/16/07	Martin Biron	at Philadelphia	31	4-0
10/11/07	Ryan Miller	at Buffalo	20	6-0
12/16/06	Rick DiPietro	at NY Islanders	37	6-0
12/7/06	Marc Denis	at Tampa Bay	21	8-0
1/21/06	John Grahame	Tampa Bay	20	2-0
12/1/05	Mikael Tellqvist	Toronto	28	4-0
10/20/05	John Grahame	Tampa Bay	15	6-0
10/12/05	Yann Danis	Montreal	32	2-0
10/5/05	Roberto Luongo	at Florida	34	2-0
3/26/04	Scott Clemmensen	New Jersey	18	5-0
3/9/04	Mike Dunham	NY Rangers	25	2-0
1/24/04	Rick DiPietro	NY Islanders	25	3-0
12/16/03	Maxime Ouellet	Washington	37	5-0
12/18/03	Martin Brodeur	New Jersey	15	3-0
11/15/03	Jeff Hackett	at Philadelphia	24	4-0
10/16/03	Mike Dunham	at NY Rangers	30	0-0
2/25/03	Dan Cloutier	at Vancouver	23	8-0

THRASHERS TEAM HISTORY ALL-TIME SHUTOUTS & PENALTY SHOTS

ALL-TIME SHUTOUTS (CONT.)

Date	Player	Opponent	Saves	Score
2/19/03	John Grahame	at Tampa Bay	27	2-0
12/28/02	John Grahame	Boston	29	1-0
12/14/02	Brent Johnson	at St. Louis	32	4-0
12/8/02	Tommy Salo	Edmonton	15	3-0
11/7/02	Jocelyn Thibault	at Chicago	17	5-0
10/29/02	Felix Potvin	Los Angeles	25	4-0
4/3/02	Patrick Roy	at Colorado	24	6-0
3/8/02	Byron Dafoe	Boston	21	3-0
2/12/02	Brent Johnson	at St. Louis	11	3-0
1/30/02	Curtis Joseph	Toronto	17	6-0
1/22/02	Olie Kolzig	Washington	27	3-0
11/10/01	Olie Kolzig	at Washington	34	3-0
11/8/01	Martin Biron	at Buffalo	16	8-0
11/4/01	J-S Giguere	at Anaheim	24	5-0
4/5/01	Manny Legace	at Detroit	16	4-0
3/30/01	Dominik Hasek	at Buffalo	30	4-0
3/26/01	Dominik Hasek	Buffalo	19	4-0
3/16/01	Ron Tugnutt	at Columbus	34	3-0
2/23/01	Jocelyn Thibault	at Chicago	27	1-0
1/12/01	Mathieu Garon	Montreal	24	3-0
12/11/00	Martin Brodeur	at New Jersey	19	4-0
11/23/00	Mathieu Garon	Montreal	25	6-0
3/31/00	Martin Brodeur	at New Jersey	22	6-0
3/13/00	Tommy Salo	at Edmonton	24	3-0
3/10/00	Martin Brodeur	New Jersey	19	9-0
2/29/00	Glenn Healy	Toronto	14	4-0
2/11/00	Steve Shields	San Jose	24	3-0
1/8/00	Olie Kolzig	Washington	20	3-0
12/30/99	Tomas Vokoun	at Nashville	25	6-0
12/15/99	Olie Kolzig	at Washington	18	4-0
12/8/99	Jamie Storr	at Los Angeles	21	4-0
11/27/99	Trevor Kidd	at Florida	24	3-0
11/19/99	Martin Biron	Buffalo	18	4-0
10/27/99	Curtis Joseph	at Toronto	16	4-0

ALL-TIME PENALTY SHOTS

THRASHERS (18 chances/7 goals)

	ito (10 chances/1 go	, ·		
Date	Player	Opponent	Goaltender	Results
3/1/08	Ilya Kovalchuk	at Boston	Tim Thomas	Goal
2/28/08	Eric Perrin	NY Islanders	Rick DiPietro	Goal
2/1/07	Marian Hossa	NY Islanders	Mike Dunham	No Goal
1/20/07	Marian Hossa	at NY Rangers	Henrik Lundqvist	No Goal
1/6/07	J.P. Vigier	at Washington	Olie Kolzig	No Goal
10/21/06	Marian Hossa	Florida	Alex Auld	Goal
4/15/06	Marc Savard	Boston	Tim Thomas	No Goal
4/8/06	Jim Slater	Carolina	Martin Gerber	No Goal
4/1/06	Marc Savard	Carolina	Cam Ward	Goal
1/13/06	Marian Hossa	St. Louis	Curtis Sanford	No Goal
12/17/05	Marian Hossa	Florida	Roberto Luongo	No Goal
12/15/05	Marian Hossa	at New Jersey	Martin Brodeur	No Goal
10/25/05	Patrik Stefan	at NY Islanders	Rick DiPietro	No Goal
11/5/03	Patrik Stefan	at Buffalo	Martin Biron	Goal
3/29/03	Dany Heatley	at Nashville	Tomas Vokoun	No Goal
4/12/02	Tony Hrkac	at Columbus	Marc Denis	Goal
1/11/02	Jeff Cowan	Calgary	Roman Turek	No Goal
2/21/01	Ray Ferraro	at Carolina	Arturs Irbe	Goal

ALL-TIME PENALTY SHOTS (CONT.)

OPPONENTS (21 chances/7 goals)

Date	Player	Team	Goaltender	Results
3/17/09	Evgeni Malkin	at Pittsburgh	Johan Hedberg	No Goal
2/10/09	Steven Stamkos	at Tampa Bay	Kari Lehtonen	No Goal
1/10/09	Michael Frolik	at Florida	Kari Lehtonen	Goal
10/28/08	Mike Richards	Philadelphia	Kari Lehtonen	No Goal
10/10/08	Alex Ovechkin	Washington	Kari Lehtonen	No Goal
12/2/06	Greg Campbell	at Florida	Kari Lehtonen	No Goal
11/11/06	Martin St. Louis	at Tampa Bay	Kari Lehtonen	No Goal
4/3/04	Vincent Lecavalier	at Tampa Bay	Kari Lehtonen	No Goal
2/21/04	Simon Gagne	at Philadelphia	Pasi Nurminen	Goal
2/13/04	Jarkko Ruutu	at Vancouver	Pasi Nurminen	No Goal
1/24/04	Jason Blake	NY Islanders	Pasi Nurminen	No Goal
2/19/03	Vincent Lecavalier	at Tampa Bay	Milan Hnilicka	No Goal
4/2/02	Scott Nichol	at Calgary	Milan Hnilicka	Goal
3/4/02	Mike Ribeiro	at Montreal	Milan Hnilicka	No Goal
11/4/01	Matt Cullen	at Anaheim	Milan Hnilicka	No Goal
3/18/01	Andrew Cassels	Vancouver	Norm Maracle	No Goal
1/30/01	Martin Straka	Pittsburgh	Damian Rhodes	Goal
3/16/00	Brad Isbister	NY Islanders	Damian Rhodes	No Goal
3/10/00	Patrik Elias	New Jersey	Damian Rhodes	Goal
3/4/00	Daniel Alfredsson	at Ottawa	Scott Langkow	Goal
10/9/99	Miroslav Satan	Buffalo	Damian Rhodes	Goal

ALL-TIME OVERTIME GAMES (40 Wins, 37 Losses, 45 Ties, 44 Shootouts)

2002.00	(A wine	Flocene	2 chaotoute)

Date	Opponent	Result	Goal Scorer	Goaltender	Time
Oct. 11	at Florida	L 3-2	Booth	Lehtonen	3:54
Oct. 21	at Tampa Bay	L 3-2	Lecavalier	Lehtonen	1:41
Nov. 7	at Buffalo	W 5-4	Williams	Miller	0:48
Nov. 28	Nashville	L 4-3	Suter	Hedberg	1:44
Dec. 10	NY Rangers	L 3-2	Gomez	Hedberg	0:18
Dec. 30	at Toronto	L 4-3	Kubina	Hedberg	0:33
Jan. 16	Toronto	W 4-3	Peverley	Toskala	3:51
Mar. 12	at Edmonton	W 4-3	Reasoner	Roloson	4:10
Apr. 1	Buffalo	W 3-2	Kovalchuk	Miller	4:30

2007-08 (6 wins, 2 losses, 15 shootouts)

2007-00 (2001-00 (0 Wills, 2 105565, 15 51100t0dt5)							
Date	Opponent	Res	ult	Goal Scorer	Goaltender	Time		
Nov. 6	Washington	W	2-1	White	Johnson	1:34		
Nov. 13	Florida	W	3-2	Kovalchuk	Anderson	0:25		
Nov. 19	Tampa Bay	W	4-3	White	Holmqvist	2:49		
Dec. 23	at St. Louis	W	3-2	Hossa	Legace	0:19		
Jan. 2	at Carolina	W	5-4	Hossa	Ward	4:28		
Feb. 9	Tampa Bay	W	2-1	Zhitnik	Holmqvist	1:26		
Feb. 28	NY Islanders	L	5-4	Hunter	Lehtonen	1:09		
Mar. 8	at Florida	L	3-2	Horton	Lehtonen	4:37		

2006-07 (7 wins, 7 losses, 11 shootouts)

2000-01 (/ Wills, / 105565, 11	Siloutouts)			
Date	Opponent	Result	Goal Scorer	Goaltender	Time
Oct. 14	at Washington	W 4-3	Kovalchuk	Kolzig	3:02
Oct. 25	at Carolina	L 5-4	Babchuk	Lehtonen	1:11
Nov. 24	at Tampa Bay	L 3-2	St. Louis	Lehtonen	2:25
Nov. 28	at NY Rangers	W 5-4	Holik	Lundqvist	2:55
Dec. 9	Pittsburgh	L 4-3	Armstrong	Lehtonen	3:51
Dec. 15	Washington	L 3-2	Ovechkin	Lehtonen	0:06
Jan. 1	at Ottawa	W 3-2	Kozlov	Emery	1:48
Jan. 5	Phoenix	L 5-4	Perreault	Hedberg	2:31
Jan. 6	at Washington	L 3-2	Semin	Lehtonen	4:42
Jan. 26	NY Islanders	W 5-4	Kovalchuk	Dunham	2:59
Feb. 22	Tampa Bay	L 5-4	St. Louis	Hedberg	3:44
Mar. 16	NY Rangers	W 2-1	Zhitnik	Lundqvist	2:18
Mar. 18	Buffalo	W 4-3	Tkachuk	Miller	4:22
Mar. 29	Toronto	W 3-2	Kozlov	Raycroft	4:13

THRASHERS TEAM HISTORY ALL-TIME OVERTIME GAMES

ALL-TIME OVERTIME GAMES (CONT.)

ALL IIII	L OVERTIME GAM	LO (OURIL)			
	5 wins, 3 losses, 1				
Date	Opponent	Result	Goal Scorer	Goaltender	Time
Nov. 18	at Philadelphia	W 6-5	de Vries	Esche	3:05
Nov. 29	Carolina	L 4-3	Kaberle	Garnett	0:32
Dec. 15	at New Jersey	W 3-2	Savard	Brodeur	4:55
Dec. 28	Philadelphia	L 4-3	Kapanen	Garnett	0:13
Mar. 4	Washington	W 3-2	Hossa	Kolzig	1:49
Mar. 12	at NY Rangers	W 3-2	Savard	Lundqvist	2:45
Mar. 23	New Jersey	W 6-5	Bondra	Brodeur	1:03
Apr. 18	at Florida	L 2-1	Van Ryn	Berkhoel	1:34
2003-04 (6 wins, 4 losses, 8	ties)			
Date	Opponent	Result	Goal Scorer	Goaltender	Time
Oct. 21	at Tampa Bay	L 3-2	Kubina	Nurminen	3:28
Oct. 27	at Toronto	W 3-2	Savard	Belfour	4:45
Nov. 19	Boston	W 5-4	Kovalchuk	Potvin	3:42
Dec. 6	at Florida	W 4-3	Kozlov	Luongo	2:57
Dec. 10	Los Angeles	W 4-3	Savard	Huet	3:37
Dec. 31	at Detroit	L 6-5	Zetterberg	Nurminen	2:24
Feb. 19	at Ottawa	W 3-2	McEachern	Lalime	1:12
Mar. 5	Carolina	L 3-2	Adams	Nurminen	4:59
Mar. 15	Carolina	W 1-0	Heatley	Weekes	1:43
Mar. 17	Buffalo	L 4-3	Roy	Nurminen	0:15
2002.03 (7 wins, 5 losses, 7	tios)			
Date	Opponent	Result	Goal Scorer	Goaltender	Time
Oct. 12	Florida	L 5-4	Jokinen	Nurminen	4:49
Nov. 13	San Jose	W 3-2	Kozlov	Nabokov	2:19
Nov. 19	Florida	W 4-3	McEachern	Luongo	3:23
Dec. 5	at Boston	L 4-3	Murray	Dafoe	1:53
Dec. 6	at Washington	L 7-6	Nylander	Dafoe	2:24
Dec. 20	Carolina	L 3-2	Ward	Dafoe	3:52
Dec. 30	at Pittsburgh	W 3-2	Kovalchuk	Aubin	4:40
Jan. 9	at Tampa Bay	W 3-2	Kovalchuk	Khabibulin	4:44
Feb. 17	Buffalo	W 4-3	Stefan	Biron	3:54
Feb. 27	at Colorado	W 4-3	Savard	Roy	1:12
Mar. 19	Dallas_	L 5-4	Modano	Nurminen	2:24
Mar. 31	at NY Rangers	W 4-3	Tremblay	Dunham	2:40
2001-02 (3 wins, 5 losses, 1	1 ties)			
Date	Opponent	Result	Goal Scorer	Goaltender	Time
Oct. 6	at Boston	L 4-3	Guerin	Hnilicka	2:38
Oct. 20	at Carolina	L 2-1	O'Neill	Hnilicka	1:33
Dec. 18	at Boston	W 3-2	Heatley	Dafoe	3:58
Dec. 21	at Carolina	L 5-4	Cole	Hnilicka	1:28
Jan. 9	Ottawa	W 4-3	Kovalchuk	Hurme	2:58
Jan. 26	at Pittsburgh	L 3-2	Robitaille	Hnilicka	4:02
Mar. 23	at Ottawa	W 3-2	Heatley	Prusek	1:41
April 12	at Columbus	L 5-4	Spacek	Hnilicka	0:29
2000-01	2 wins, 2 losses, 1	2 ties)			
Date	Opponent	Result	Goal Scorer	Goaltender	Time
Nov. 17	Philadelphia	L 2-3	McGillis	Hnilicka	1:01
Dec. 8	Florida	W 4-3	Ferraro	Luongo	0:22
Dec. 19	at Los Angeles	W 7-6	Kaberle	Storr	1:20
Jan. 25	Toronto	L 1-2	McCabe	Hnilicka	0:39
4000 65					
1999-00 (Date	0 wins, 4 losses, 7 Opponent	ties) Result	Goal Scorer	Goaltender	Time
Oct. 23	Colorado	L 2-3	Sakic	Rhodes	0:40
Dec. 6	Nashville	L 2-3 L 3-4	Robitaille	Maracle	2:26
Dec. 27	at Detroit	L 2-3	Duchesne	Fankhouser	3:21
Jan. 31	Pittsburgh	L 1-2	Lang	Fankhouser	4:28
			9		

ALL-TIME SHOOTOUTS (28 Wins, 16 Losses)

2008-09 (7	wins, 1 losses)				
Date	Opponent	Result	Winning Goal	GF/GA	Goaltenders
Oct. 18	Buffalo	W 3-2	Kozlov	2-1	Lehtonen/Lalime
Jan. 2	Vancouver	W 4-3	Christensen	2-1	Lehtonen/LaBarbera
Feb. 3	at NY Rangers	W 2-1	Kozlov	2-1	Lehtonen/Lundqvist
Feb. 16	at Los Angeles	W 7-6	Christensen	2-1	Hedberg/Ersberg

Feb. 19 at Phoenix L 4-3 Carcillo 2-1 Lehtonen/Tellqvist Mar. 14 at Buffalo W 4-3 Sterling 1-0 Lehtonen/Lalime Mar. 21 at Tampa Bay W 4-3 Kozlov 1-0 Hedberg/Ramo Mar. 26 NY Rangers W 5-4 White 1-0 Hedberg/Valiquette

2007-08 (9 wins, 6 losses)

Date	Opponent	Result	Winning Goal	GF/GA	Goaltenders
Oct. 23	at Toronto	W 5-4	Kovalchuk	2/1	Hedberg/Toskala
Oct. 30	at Montreal	W 3-2	Kovalchuk	2/1	Hedberg/Price
Dec. 2	at New Jersey	L 3-2	Gionta	0/1	Hedberg/Brodeur
Dec. 5	NY Islanders	W 4-3	Kozlov	2/0	Lehtonen/DiPietro
Dec. 22	Montreal	W 3-2	Hossa	2/0	Lehtonen/Huet
Jan. 10	Florida	L 3-2	Jokinen	1/2	Lehtonen/Vokoun
Jan. 12	Pittsburgh	W 3-2	Recchi	1/0	Lehtonen/Conklin
Jan. 17	Montreal	L 3-2	Kostitsyn	0/2	Lehtonen/Huet
Jan. 24	at NY Rangers	L 2-1	Shanahan	0/1	Hedberg/Lundqvist
Feb. 1	Buffalo	W 5-4	Perrin	1/0	Hedberg/Thibault
Feb. 13	Washington	W 3-2	Perrin	2/0	Lehtonen/Kolzig
Feb. 15	at New Jersey	W 4-3	Dupuis	3/2	Hedberg/Brodeur
Mar. 1	at Boston	L 3-2	Kessel	0/1	Hedberg/Thomas
Mar. 2	at Pittsburgh	L 3-2	Letang	0/1	Lehtonen/Fleury
Mar. 7	Minnesota	W 3-2	Christensen	1/0	Hedberg/Backstrom

2006-07 (7 wins, 4 losses)

wiiis, 4 iusses)				
Opponent	Result	Winning Goal	GF/GA	Goaltenders
Tampa Bay	L 3-2	Lecavalier	0/1	Lehtonen/Denis
Washington	W 4-3	Kozlov	2/0	Lehtonen/Johnson
at Philadelphia	L 3-2	Forsberg	1/2	Lehtonen/Niittymaki
at Buffalo	W 5-4	Kozlov	1/0	Lehtonen/Miller
at New Jersey	W 4-3	Kozlov	2/0	Lehtonen/Brodeur
Pittsburgh	W 4-3	Kozlov	2/0	Lehtonen/Thibault
at Carolina	W 4-3	Kozlov	2/0	Lehtonen/Ward
New Jersey	W 5-4	Hossa	2/1	Lehtonen/Brodeur
Buffalo	L 4-3	Briere	0/2	Lehtonen/Miller
at Florida	L 3-2	Horton	0/2	Lehtonen/Anderson
Tampa Bay	W 3-2	Sim	3/2	Lehtonen/Holmqvist
	Opponent Tampa Bay Washington at Philadelphia at Buffalo at New Jersey Pittsburgh at Carolina New Jersey Buffalo at Florida	Opponent Result Tampa Bay L 3-2 Washington W 4-3 at Philadelphia L 3-2 at Buffalo W 5-4 at New Jersey W 4-3 Pittsburgh W 4-3 at Carolina W 4-3 New Jersey W 5-4 Buffalo L 4-3 at Florida L 3-2	OpponentResultWinning GoalTampa BayL3-2LecavalierWashingtonW4-3Kozlovat PhiladelphiaL3-2Forsbergat BuffaloW5-4Kozlovat New JerseyW4-3KozlovPittsburghW4-3Kozlovat CarolinaW4-3KozlovNew JerseyW5-4HossaBuffaloL4-3Briereat FloridaL3-2Horton	Opponent Result Winning Goal GF/GA Tampa Bay L 3-2 Lecavalier 0/1 Washington W 4-3 Kozlov 2/0 at Philadelphia L 3-2 Forsberg 1/2 at Buffalo W 5-4 Kozlov 1/0 at New Jersey W 4-3 Kozlov 2/0 Pittsburgh W 4-3 Kozlov 2/0 at Carolina W 4-3 Kozlov 2/0 New Jersey W 5-4 Hossa 2/1 Buffalo L 4-3 Briere 0/2 at Florida L 3-2 Horton 0/2

2005-06 (5 wins, 5 losses)

_000 00 (, ,,,,,,					
Date	Opponent	Re	esult	Winning Goal	GF/GA	Goaltenders
Nov. 4	at Washington	L	3-2	Ovechkin	0/1	Dunham/Kolzig
Nov. 22	at Montreal	L	3-2	Dagenais	0/1	Shields/Theodore
Dec. 11	Chicago	L	5-4	Holmqvist	2/3	Garnett/Khabibulin
Dec. 22	Washington	L	6-5	Ovechkin	0/1	Garnett/Johnson
Jan. 11	Nashville	W	4-3	Hossa	1/0	Lehtonen/Vokoun
Feb. 11	at Montreal	W	2-1	Kozlov	1/0	Lehtonen/Huet
Mar. 6	Florida	W	4-3	Kozlov	1/0	Lehtonen/Luongo
Mar. 8	NY Rangers	W	3-2	Hossa	3/2	Lehtonen/Lundqvist
Mar. 21	at Boston	W	5-4	Slater	2/1	Lehtonen/Thomas
Apr. 6	at Tampa Bay	L	3-2	Richards	1/2	Dunham/Burke

THRASHERS TEAM HISTORY SEASON-BY-SEASON RECORDS

SEASON-BY-SEASON RECORDS

OVERALL	RECORD)									
Year		GP		W	L	OT	GF	GA	PT	S	PCT
2008-09		82		35	41	6	257	280	7	6	.463
2007-08		82		34	40	8	216	272		6	.463
2006-07		82		43	28	11	246	245	9		.591
2005-06		82		41	33	8	281	275		0	.549
2003-04		82		33	37	12	214	243		8	.476
2002-03		82		31	39	12	226	284		4	.451
2001-02		82		19	47	16	187	288		4	.329
2000-01		82		23	45	14	211	289		0	.366
1999-00		82		14	57	11	170	313		9	.238
1333-00		02		14	31	11	170	313	J	3	.230
HOME RE	CORD										
Year		GP		W	L	OT	GF	GA	PT		PCT
2008-09		41		18	21	2	124	139	3	8	.463
2007-08		41		19	19	3	122	129	4	1	.500
2006-07		41		23	12	6	133	119	5	2	.634
2005-06		41		24	13	4	149	135	5	2	.634
2003-04		41		18	17	6	103	109	4	2	.512
2002-03		41		15	19	7	109	131	3	7	.451
2001-02		41		11	21	9	93	129	3	1	.378
2000-01		41		10	23	8	107	147		8	.341
1999-00		41		9	26	6	94	157		4	.293
ROAD REG	CORD										
Year		GP		W	L	OT	GF	GA	PT		PCT
2008-09		41		17	20	4	133	141		8	.463
2007-08		41		15	21	5	94	143	3	5	.427
2006-07		41		20	16	5	113	126	4	5	.549
2005-06		41		17	20	4	132	140	3	8	.463
2003-04		41		15	20	6	111	134	3	6	.439
2002-03		41		16	20	5	117	153	3	7	.451
2001-02		41		8	26	7	94	159	2	3	.280
2000-01		41		13	22	6	104	142	3	2	.390
1999-00		41		5	31	5	76	156	1	5	.183
ACAINICT	FAOTEDI	I CONFE	DENIO	_		A C A INIC	TWESTER	N CONFI	EDENCI	_	
AGAINST					DTC	Year	T WESTER GP	W CONFI	L	OT	PTS
Year	GP	W	L	OT	PTS	2008-09	18	8	8	2	18
2008-09	64	27	33	4	58						
2007-08	72	29	35	8	66	2007-08	10	5	5	0	10
2006-07	72	41	21	10	92	2006-07	10	2	7	1	5
2005-06	72	36	29	7	79	2005-06	10	5	4	1	11
2003-04	64	26	31	7	59	2003-04	18	7	6	5	19
2002-03	60	23	27	10	56	2002-03	22	8	12	2	18
2001-02	60	16	30	14	46	2001-02	22	3	17	2	8
2000-01	59	17	32	10	44	2000-01	23	6	13	4	16
1999-00	59	11	41	7	30	1999-00	23	3	20	0	9
AGAINST							T OTHER				
Year	GP	W	L	OT	PTS	Year	GP	W	L	OT	PTS
2008-09	24	11	11	2	24	2008-09	58	24	30	4	52
2007-08	32	15	15	2	32	2007-08	50	24	30	6	54
2006-07	32	18	7	7	43	2006-07	50	25	21	4	54
2005-06	32	17	10	5	39	2005-06	50	24	23	3	51
2003-04	24	13	8	3	29	2003-04	58	20	29	9	58
2002-03	20	7	7	6	20	2002-03	62	24	32	6	54
2001-02	20	4	7	9	17	2001-02	62	15	40	7	37
2000-01	20	6	10	4	16	2000-01	62	17	35	10	44
4000 01	20	-	40	7	40	1000 01	62	0	40	10	26

3 OT - Includes Ties (1999-00 to 2003-04), Regulation Ties (1999-00) and Overtime Losses (2000-01 to 2003-04)

13

1999-00

49

26

1999-00

20

5 12

SEASON-BY-SEASON SPECIAL TEAMS

	/ER	

Year	GP	GF	ATT.	PP%	RANK
2008-09	82	69	357	19.3	T-11th
2007-08	82	52	316	16.5	T-22nd
2006-07	82	67	407	16.5	T-22nd
2005-06	82	100	528	18.9	T-7th
2003-04	82	60	411	14.5	23rd
2002-03	82	64	371	17.2	T-12th
2001-02	82	37	306	12.1	29th
2000-01	82	54	395	13.6	25th
1999-00	82	44	348	12.6	26th

HOME POWER PLAY

Year	GP	GF	ATT.	PP%	RANK
2008-09	41	33	187	17.6	20th
2007-08	41	22	148	14.9	26th
2006-07	41	41	214	19.2	13th
2005-06	41	42	252	16.7	T-21st
2003-04	41	23	202	11.4	29th
2002-03	41	32	201	15.9	16th
2001-02	41	20	159	12.6	29th
2000-01	41	35	196	17.9	T-14th
1999-00	41	24	175	13.7	25th

ROAD POWER PLAY

Year	GP	GF	ATT.	PP%	RANK
2008-09	41	36	170	21.2	7th
2007-08	41	30	168	17.9	14th
2006-07	41	26	193	13.5	26th
2005-06	41	58	276	21.0	1st
2003-04	41	37	207	17.9	7th
2002-03	41	32	170	18.8	9th
2001-02	41	17	147	11.6	27th
2000-01	41	19	199	9.5	30th
1999-00	41	20	173	11.6	27th

SHORTHANDED GOALS

Year	FOR	RANK	AGAINST	RANK
2008-09	13	2nd	10	23rd
2007-08	13	T-3rd	10	T-21st
2006-07	9	T-12th	10	T-17th
2005-06	13	T-8th	10	T-11th
2003-04	11	T-5th	7	T-11th
2002-03	8	T-11th	14	30th
2001-02	3	T-26th	12	30th
2000-01	9	T-12th	8	T-14th
1999-00	6	T-19th	13	T-29th

PENALTY KILLING

Year	GP	GA	ATT.	PK%	RANK
2008-09	82	88	366	76.0	29th
2007-08	82	75	354	78.8	27th
2006-07	82	79	391	79.8	T-26th
2005-06	82	102	491	79.2	T-25th
2003-04	82	58	391	85.1	T-8th
2002-03	82	65	355	81.6	T-23rd
2001-02	82	65	358	81.8	25th
2000-01	82	90	408	77.9	30th
1999-00	82	76	386	80.3	24th

HOME PENALTY KILLING

Year	GP	GA	ATT.	PK%	RANK
2008-09	41	45	182	75.3	28th
2007-08	41	30	162	81.5	23rd
2006-07	41	32	181	82.3	T-18th
2005-06	41	49	251	80.5	27th
2003-04	41	22	201	89.1	2nd
2002-03	41	30	168	82.1	23rd
2001-02	41	27	169	84.0	21st
2000-01	41	43	196	78.1	30th
1999-00	41	33	195	83.1	18th

ROAD PENALTY KILLING

Year	GP	GA	ATT.	PK%	RANK
2008-09	41	43	184	76.6	28th
2007-08	41	45	192	76.6	29th
2006-07	41	47	210	77.6	25th
2005-06	41	53	240	77.9	28th
2003-04	41	36	190	81.1	23rd
2002-03	41	35	187	81.3	T-24th
2001-02	41	38	189	79.9	27th
2000-01	41	47	212	77.8	28th
1999-00	41	43	191	77.5	26th

PENALTY MINUTES

PENALIT	MINOLES		
Year	MINS	AVG.	RANK
2008-09	1,256	15.3	25th
2007-08	1,077	13.1	T-12th
2006-07	1,097	13.4	9th
2005-06	1,344	16.4	16th
2003-04	1,505	18.4	30th
2002-03	1,253	15.3	21st
2001-02	1,290	15.7	22nd
2000-01	1,500	18.3	27th
1999-00	1,422	17.3	26th

SEASON-BY-SEASON RECORD BY MONTH

Year	OCT.	NOV.	DEC.	JAN.	FEB.	MAR.	APR.
2008-09	2-6-2	6-6-1	4-9-2	5-8-0	6-5-1	9-4-0	3-3-0
2007-08	4-8-0	7-5-0	8-7-1	5-5-3	5-6-1	4-8-3	1-1-0
2006-07	8-2-3	8-5-1	7-4-2	6-5-2	3-7-2	9-4-1	2-1-0
2005-06	3-8-0	7-4-3	6-5-3	7-7-0	3-2-0	9-5-0	6-2-2
2003-04	5-3-2-1	7-6-1-0	7-7-0-1	2-9-3-0	5-7-0-0	6-4-2-2	1-1-0-0
2002-03	0-8-1-1	6-6-0-0	4-7-0-3	7-6-2-0	4-5-2-0	8-6-2-1	2-1-0-0
2001-02	3-4-1-2	2-11-1-0	3-8-3-1	5-8-1-1	2-3-1-0	4-10-1-0	0-3-3-1
2000-01	1-3-5-0	4-7-1-1	10-5-0-0	1-10-3-1	2-8-1-0	4-9-2-0	1-3-0-0
1999-00	2-5-2-1	3-9-0-0	3-7-2-2	3-8-2-1	1-11-0-0	1-13-1-0	1-4-0-0

THRASHERS TEAM HISTORY SEASON-BY-SEASON TEAM STREAMS

SEASON-BY-SEASON TEAM STREAKS

OVERALL	Winning Streak	Unbeaten Streak	Losing Streak	Winless Streak
2008-09	6 (3/6-3/16)	-	6 (10/21-11/1)	- villiess otteak
2007-08	4 (twice, last - 12/18-12/23)	_	8 (2/16-3/5)	-
2006-07	5 (2/26-3/8)	-	5 (twice, last - 1/2-1/12)	-
2005-06	5 (1/6-1/18)	_	7 (1/19-2/3)	-
2003-04	4 (twice, last - 12/5-12/12)	5 (10/9-10/18)	6 (1/30-2/11)	10 (1/22-2/11)
2002-03	3 (twice, last - 1/13-1/17)	4 (twice, last - 3/26-3/31)	7 (10/16-10/29)	10 (10/11-10/31)
2001-02	2 (four times, last - 3/22-3/23)	4 (1/9-1/15)	8 (10/30-11/13)	10 (10/30-11/18)
2000-01	3 (12/1-12/4)	4 (10/21-10/28)	5 (twice, last - 2/15-2/25)	14 (12/29-1/27)
1999-00	2 (twice, last - 1/4-1/6)	3 (10/9-10/16)	12 (1/24-2/20)	16 (1/16-2/20)
	_ (,	- (13/12/13/12/	.= (=. =.=.)	(
HOME	Winning Strook	Unbeaten Streak	Logina Strook	Winless Streak
2008-09	Winning Streak		Losing Streak	vviniess Streak
2006-09	3 (three times, last - 3/26-4/1) 3 (12/18-12/22)	•	7 (11/20-12/18)	•
2007-08	. (,	-	3 (twice, last - 3/19-4/1)	-
2005-07	7 (3/2-3/18)	-	5 (2/1-2/24)	-
	6 (3/20-4/15)	- A (40/0 40/00)	4 (1/21-1/31)	- C (4/00 0/05)
2003-04	3 (twice, last - 12/5-12/12)	4 (10/9-10/23)	3 (twice, last - 1/30-2/25)	6 (1/22-2/25)
2002-03	2 (four times, last - 3/13-3/17)	3 (three times, last - 3/26-4/6)	5 (12/18-1/5)	6 (12/18-1/7)
2001-02	2 (three times, last - 2/26-3/1)	3 (1/9-1/13)	4 (3/16-4/5)	9 (11/22-12/26)
2000-01	2 (twice, last - 12/8-12/13)	3 (2/13-3/3)	6 (3/16-4/1)	11 (2/27-4/1)
1999-00	2 (11/3-11/17)	2 (11/3-11/17)	11 (1/24-3/16)	17 (1/19-3/29)
ROAD				
	Winning Streak	Unbeaten Streak	Losing Streak	Winless Streak
2008-09	4 (2/3-2/16)	-	6 (10/11-11/1)	-
2007-08	4 (11/3-11/21)	-	10 (2/16-3/18)	-
2006-07	3 (three times, last - 1/13-2/8)	-	4 (2/10-2/17)	-
2005-06	3 (2/9-3/1)	-	4 (1/19-2/7)	-
2003-04	2 (twice, last - 2/27-3/2)	3 (2/27-3/6)	5 (1/25-2/11)	5 (twice, last - 1/25-2/11)
2002-03	4 (1/13-2/7)	4 (twice, last - 3/2-3/22)	8 (11/23-12/23)	8 (11/23-12/23)
2001-02	2 (3/22-3/23)	2 (3/22-3/23)	10 (10/6-11/18)	10 (10/6-11/18)
2000-01	2 (three times, last 3/22-3/24)	7 (10/21-11/13)	5 (2/15-2/25)	8 (1/29-12/27)
1999-00	1 (five times, last 3/18)	2 (twice, last - 12/22-12/23)	8 (10/17-11/27)	9 (twice, last - 1/8-2/20)

SEASON-BY-SEASON OVERTIME & SHOOTOUT RECORDS

OVERTIME RECORD

		OVE	RALL			HOI	ИE			RO	AD	
Year	GP	W	L	ND	GP	W	L	ND	GP	W	L	ND
2008-09	17	4	5	8	7	2	2	3	10	2	3	5
2007-08	23	6	2	15	13	4	1	8	10	2	1	7
2006-07	25	7	7	11	14	4	4	6	11	3	3	5
2005-06	18	5	3	10	9	2	2	5	9	3	1	5
2003-04	18	6	4	8	9	3	2	4	9	3	2	4
2002-03	19	7	5	7	10	3	3	4	9	4	2	3
2001-02	19	3	5	11	10	1	0	9	9	2	5	2
2000-01	16	2	2	12	9	1	2	6	7	1	0	6
1999-00	11	0	4	7	6	0	3	3	5	0	1	4

NOTE: No Desicison (ND) for seasons 1999-00 to 2003-04 means game ended in a tie. For season 2005-06 to 2007-08 means game went to shootout.

SHOOTOUT RECORD

	0	VERAL	L		HOME			ROAD		
Year	GP	W	L	GP	W	L	GP	W	L	
2008-09	8	7	1	3	3	0	5	4	1	
2007-08	15	9	6	8	6	2	7	3	4	
2006-07	11	7	4	6	4	2	5	3	2	
2005-06	10	5	5	5	3	2	5	2	3	

SEASON-BY-SEASON HALF-SEASON COMPARISONS

	RECO	RD	GO.	ALS	POWER PLAY		PENALT\	/ KILL
2008-09	W-L-OT	PTS	GF	GA	GF-ATT	PCT.	GA-ATT	PCT.
1st Half	13-23-5	31	114	149	36-170	21.2	48-173	72.3
2nd Half	22-18-1	45	143	131	33-187	17.6	40-193	79.3
Totals	35-41-6	76	257	280	69-357	19.3	88-366	76.0
2007-08	W-L-OT	PTS	GF	GA	GF-ATT	PCT.	GA-ATT	PCT.
1st Half	20-20-1	41	116	139	31-169	18.3	39-172	77.3
2nd Half	14-20-7	35	100	133	21-147	14.3	36-182	80.2
Totals	34-40-8	76	216	272	52-316	16.5	75-354	78.8
iotais	34-40-0	70	210	212	52-316	10.5	75-354	10.0
2006-07	W-L-OT	PTS	GF	GA	GF-ATT	PCT.	GA-ATT	PCT.
1st Half	24-11-6	54	130	121	39-220	17.7	47-216	78.2
2nd Half	19-17-5	43	116	124	28-187	15.0	32-175	81.7
Totals	43-28-11	97	246	245	67-407	16.5	79-391	79.8
2005-06	W-L-OT	PTS	GF	GA	GF-ATT	PCT.	GA-ATT	PCT.
1st Half	18-17-6	42	145	141	60-286	20.9	53-265	80.0
2nd Half	23-16-2	48	136	130	40-241	16.5	49-227	78.1
Totals	41-33-8	90	281	271	100-528	18.9	102-491	79.2
2003-04	W-L-T-OTL	PTS	GF	GA	GF-ATT	PCT.	GA-ATT	PCT.
1st Half	19-17-3-2	43	121	126	29-200	14.5	28-197	85.8
2nd Half	14-20-5-2	35	93	117	31-211	14.6	30-194	84.5
Totals	33-37-8-4	78	214	243	60-411	14.5	58-391	85.1
2002-03	W-L-T-OTL	PTS	GF	GA	GF-ATT	PCT.	GA-ATT	PCT.
1st Half	11-24-2-4	28	102	152	31-184	16.8	30-184	83.6
2nd Half	20-15-5-1	46	124	132	33-187	17.6	35-171	79.5
Totals	31-39-7-5	74	226	284	64-371	17.2	65-355	81.6
2001-02	W-L-T-OTL	PTS	GF	GA	GF-ATT	PCT.	GA-ATT	PCT.
1st Half	8-25-5-3	24	94	152	22-163	13.5	35-171	79.5
2nd Half	11-22-6-2	30	93	136	15-143	10.4	30-187	83.9
Totals	19-47-11-5	54	187	288	37-306	12.1	65-358	81.8
2000-01	W-L-T-OTL	PTS	GF	GA	GF-ATT	PCT.	GA-ATT	PCT.
1st Half	15-17-8-1	39	118	136	26-185	14.1	37-199	81.4
2nd Half	8-28-4-1	21	93	153	28-210	13.3	53-209	74.6
Totals	23-45-12-2	60	211	289	54-395	13.6	90-408	77.9
1990-00	W-L-T-OTL	PTS	GF	GA	GF-ATT	PCT.	GA-ATT	PCT
1st Half	10-27-4-3	27	92	151	20-177	11.2	40-194	79.3
2nd Half	4-34-3-1	12	78	162	24-171	14.0	36-192	81.2
	14-61-7-4	39	170	313	44-348	12.6	76-386	80.3

SEASON-BY-SEASON ATTENDANCE

Year	GP	TOTAL	AVG.	SELLOUTS
2008-09	41	599,673	14,626	2
2007-08	41	649,081	15,831	9
2006-07	41	665,817	16,239	11
2005-06	41	637,578	15,551	7
2003-04	41	620,965	15,145	6
2002-03	41	553,344	13,496	2
2001-02	41	560,404	13,668	4
2000-01	41	625,870	15,265	5
1999-00	41	705,389	17,205	14

THRASHERS TEAM HISTORY SEASON-BY-SEASON LEADERS

SEASON-BY-SEASON LEADERS BY CATEGORY

	Played	Power Play Points	Even-Str	ength Assists
2008-09:	Colby Armstrong82	2008-09: Vyacheslav Kozlov43	2008-09:	Todd White
	Tobias Enstrom82	2007-08: Ilya Kovalchuk30	2007-08:	Ilya Kovalchuk
	Vyacheslav Kozlov82	2006-07: Marian Hossa44	2006-07:	Marian Hossa
	Chris Thorburn82	2005-06: Ilya Kovalchuk56	2005-06:	Marc Savard
	Todd White82	2003-04: Ilya Kovalchuk33	2003-04:	Ilya Kovalchuk
2007-08:	Tobias Enstrom82	2002-03: Dany Heatley39		Dany Heatley
	Bobby Holik82	2001-02: Dany Heatley18		Vyacheslav Kozlov2
	Vyacheslav Kozlov82	2000-01: Ray Ferraro28	2001-02:	Dany Heatley
2006-07:	Greg de Vries82	1999-00: Andrew Brunette21		Ray Ferraro
	Bobby Holik82	1000 001 / maron Branoko mminizi		Andrew Brunette
	Marian Hossa82	Power Play Goals		
	Ilya Kovalchuk82	2008-09: Bryan Little12	Shorthai	nded Points
2005-06	Niclas Havelid82	Ilya Kovalchuk12		Marty Reasoner
	Greg de Vries82	Vyacheslav Kozlov12	2007-08:	Eric Perrin
	Vyacheslav Kozlov82	Todd White12	2006-07:	Marian Hossa
	Marc Savard82	2007-08: Ilya Kovalchuk16	2005-06:	Marian Hossa
2003-04·	Shawn McEachern82	2006-07: Ilya Kovalchuk18	2003-04:	Shawn McEachern
2003-04.	Patrik Stefan82	2005-06: Ilya Kovalchuk**27	2002-03:	Vyachelav Kozlov
2002 02.	Ilya Kovalchuk81	2003-04: Ilya Kovalchuk16		Patrik Stefan
		2002-03: Dany Heatley19		Per Svartvadet
	Dany Heatley82	2001-02: Dany Heatley7	2001-02:	Dany Heatley
2000-01:	Jeff Odgers82	Ilya Kovalchuk7		Tony Hrkac
1000 00.	Chris Tamer82	2000-01: Donald Audette*13		Patrik Stefan
1999-00:	Andrew Brunette81	1999-00: Ray Ferraro10		Per Svartvadet
	Ray Ferraro81	1000 00. Tay 1 charo10		Chris Tamer
Points		Power Play Assists	2000-01	Shean Donovan
	Ilya Kovalchuk91	2008-09: Vyacheslav Kozlov31	2000 0	Steve Guolla
	Ilya Kovalchuk87	2007-08: Tobias Enstrom22	1999_00-	Several Players
	Marian Hossa100	2006-07: Vyacheslav Kozlov29	1000 00.	Ocvorar r layers
	Ilya Kovalchuk98	2005-06: Marc Savard36	Shorthai	nded Goals
	,	2003-04: Ilya Kovalchuk17	2008-09:	Colin Stuart
	Ilya Kovalchuk87	2002-03: Dany Heatley20	2007-08:	Pascal Dupuis*
	Dany Heatley89	Vyacheslav Kozlov20		Marian Hossa
	Dany Heatley67	2001-02: Dany Heatley11		Marian Hossa**
	Ray Ferraro76	2000-01: Ray Ferraro17		Patrik Stefan
1999-00:	Andrew Brunette50	1999-00: Andrew Brunette12	2000 0	Daniel Tjarngvist
		1333-00. Andrew Drunette12		
		Even-Strength Points	2002-03	
2008-09:	Ilya Kovalchuk43	Even-Strength Points		Pascal Rheaume*
2008-09: 2007-08:	Ilya Kovalchuk52	2008-09: Ilya Kovalchuk54		Pascal Rheaume* Patrik Stefan
2008-09: 2007-08: 2006-07:	llya Kovalchuk52 Marian Hossa43	2008-09: Ilya Kovalchuk54 2007-08: Ilya Kovalchuk55		Pascal Rheaume* Patrik Stefan Tony Hrkac
2008-09: 2007-08: 2006-07: 2005-06:	Ilya Kovalchuk52 Marian Hossa43 Ilya Kovalchuk52	2008-09: Ilya Kovalchuk54 2007-08: Ilya Kovalchuk55 2006-07: Marian Hossa52	2001-02:	Pascal Rheaume*
2008-09: 2007-08: 2006-07: 2005-06: 2003-04:	Ilya Kovalchuk	2008-09: Ilya Kovalchuk	2001-02:	J.P. Vigier
2008-09: 2007-08: 2006-07: 2005-06: 2003-04: 2002-03:	Ilya Kovalchuk 52 Marian Hossa 43 Ilya Kovalchuk 52 Ilya Kovalchuk^ 41 Dany Heatley 41	2008-09: Ilya Kovalchuk	2001-02:	Pascal Rheaume* Patrik Stefan Tony Hrkac Chris Tamer Shean Donovan
2008-09: 2007-08: 2006-07: 2005-06: 2003-04: 2002-03: 2001-02:	Ilya Kovalchuk 52 Marian Hossa 43 Ilya Kovalchuk 52 Ilya Kovalchuk 41 Dany Heatley 41 Ilya Kovalchuk 29	2008-09: Ilya Kovalchuk .54 2007-08: Ilya Kovalchuk .55 2006-07: Marian Hossa .52 2005-06: Vyacheslav Kozlov .46 2003-04: Ilya Kovalchuk .52 2002-03: Dany Heatley .49	2001-02: 2000-01: 1999-00:	Pascal Rheaume* Patrik Stefan Tony Hrkac Chris Tamer Shean Donovan Ed Ward*
2008-09: 2007-08: 2006-07: 2005-06: 2003-04: 2002-03: 2001-02:	Ilya Kovalchuk 52 Marian Hossa 43 Ilya Kovalchuk 52 Ilya Kovalchuk^ 41 Dany Heatley 41	2008-09: Ilya Kovalchuk .54 2007-08: Ilya Kovalchuk .55 2006-07: Marian Hossa .52 2005-06: Vyacheslav Kozlov .46 2003-04: Ilya Kovalchuk .52 2002-03: Dany Heatley .49 2001-02: Dany Heatley .48	2001-02: 2000-01: 1999-00: Game-W	Pascal Rheaume* Patrik Stefan Tony Hrkac Chris Tamer Shean Donovan Ed Ward* inning Goals
2008-09: 2007-08: 2006-07: 2005-06: 2003-04: 2002-03: 2001-02: 2000-01:	Ilya Kovalchuk 52 Marian Hossa 43 Ilya Kovalchuk 52 Ilya Kovalchuk 41 Dany Heatley 41 Ilya Kovalchuk 29	2008-09: Ilya Kovalchuk .54 2007-08: Ilya Kovalchuk .55 2006-07: Marian Hossa .52 2005-06: Vyacheslav Kozlov .46 2003-04: Ilya Kovalchuk .52 2002-03: Dany Heatley .49 2001-02: Dany Heatley .48 2000-01: Ray Ferraro .48	2001-02: 2000-01: 1999-00: Game-W 2008-09:	Pascal Rheaume* Patrik Stefan Tony Hrkac Chris Tamer Shean Donovan Ed Ward* inning Goals Ilya Kovalchuk
2008-09: 2007-08: 2006-07: 2005-06: 2003-04: 2002-03: 2001-02: 2000-01:	Ilya Kovalchuk 52 Marian Hossa 43 Ilya Kovalchuk 52 Ilya Kovalchuk 41 Dany Heatley 41 Ilya Kovalchuk 29 Donald Audette* 32	2008-09: Ilya Kovalchuk .54 2007-08: Ilya Kovalchuk .55 2006-07: Marian Hossa .52 2005-06: Vyacheslav Kozlov .46 2003-04: Ilya Kovalchuk .52 2002-03: Dany Heatley .49 2001-02: Dany Heatley .48	2001-02: 2000-01: 1999-00: Game-W 2008-09:	Pascal Rheaume* Patrik Stefan Tony Hrkac Chris Tamer Shean Donovan Ed Ward* inning Goals Ilya Kovalchuk Marian Hossa*
2008-09: 2007-08: 2006-07: 2005-06: 2003-04: 2002-03: 2001-02: 2000-01: 1999-00:	Ilya Kovalchuk 52 Marian Hossa 43 Ilya Kovalchuk 52 Ilya Kovalchuk 41 Dany Heatley 41 Ilya Kovalchuk 29 Donald Audette* 32	2008-09: Ilya Kovalchuk 54 2007-08: Ilya Kovalchuk 55 2006-07: Marian Hossa 52 2005-06: Vyacheslav Kozlov 46 2003-04: Ilya Kovalchuk 52 2002-03: Dany Heatley 49 2001-02: Dany Heatley 48 2000-01: Ray Ferraro 48 1999-00: Andrew Brunette 29	2001-02: 2000-01: 1999-00: Game-W 2008-09:	Pascal Rheaume* Patrik Stefan Tony Hrkac Chris Tamer Shean Donovan Ed Ward* linning Goals Ilya Kovalchuk Marian Hossa* Ilya Kovalchuk
2008-09: 2007-08: 2006-07: 2005-06: 2003-04: 2002-03: 2001-02: 2000-01: 1999-00:	Ilya Kovalchuk 52 Marian Hossa 43 Ilya Kovalchuk 52 Ilya Kovalchuk 41 Dany Heatley 41 Ilya Kovalchuk 29 Donald Audette* 32	2008-09: Ilya Kovalchuk .54 2007-08: Ilya Kovalchuk .55 2006-07: Marian Hossa .52 2005-06: Vyacheslav Kozlov .46 2003-04: Ilya Kovalchuk .52 2002-03: Dany Heatley .49 2001-02: Dany Heatley .48 2000-01: Ray Ferraro .48 1999-00: Andrew Brunette .29 Even-Strength Goals	2001-02: 2000-01: 1999-00: Game-W 2008-09:	Pascal Rheaume*
2008-09: 2007-08: 2006-07: 2005-06: 2003-04: 2002-03: 2001-02: 2000-01: 1999-00: Assists 2008-09:	Ilya Kovalchuk	2008-09: Ilya Kovalchuk .54 2007-08: Ilya Kovalchuk .55 2006-07: Marian Hossa .52 2005-06: Vyacheslav Kozlov .46 2003-04: Ilya Kovalchuk .52 2002-03: Dany Heatley .49 2001-02: Dany Heatley .48 2000-01: Ray Ferraro .48 1999-00: Andrew Brunette .29 Even-Strength Goals 2008-09: Ilya Kovalchuk .31	2001-02: 2000-01: 1999-00: Game-W 2008-09: 2007-08:	Pascal Rheaume*
2008-09: 2007-08: 2006-07: 2005-06: 2003-04: 2002-03: 2001-02: 2000-01: 1999-00: Assists 2008-09: 2007-08:	Ilya Kovalchuk 52 Marian Hossa 43 Ilya Kovalchuk 52 Ilya Kovalchuk 41 Dany Heatley 41 Ilya Kovalchuk 29 Donald Audette* 32 Andrew Brunette 23 Todd White 51	2008-09: Ilya Kovalchuk 54 2007-08: Ilya Kovalchuk 55 2006-07: Marian Hossa 52 2005-06: Vyacheslav Kozlov 46 2003-04: Ilya Kovalchuk 52 2002-03: Dany Heatley 49 2001-02: Dany Heatley 48 2000-01: Ray Ferraro 48 1999-00: Andrew Brunette 29 Even-Strength Goals 2008-09: Ilya Kovalchuk 31 2007-08: Ilya Kovalchuk 34	2001-02: 2000-01: 1999-00: Game-W 2008-09: 2007-08: 2006-07:	Pascal Rheaume*
2008-09: 2007-08: 2006-07: 2005-06: 2003-04: 2002-03: 2001-02: 2000-01: 1999-00: Assists 2008-09: 2007-08: 2006-07:	Ilya Kovalchuk	2008-09: Ilya Kovalchuk .54 2007-08: Ilya Kovalchuk .55 2006-07: Marian Hossa .52 2005-06: Vyacheslav Kozlov .46 2003-04: Ilya Kovalchuk .52 2002-03: Dany Heatley .49 2001-02: Dany Heatley .48 2000-01: Ray Ferraro .48 1999-00: Andrew Brunette .29 Even-Strength Goals 2008-09: Ilya Kovalchuk .31 2007-08: Ilya Kovalchuk .34 2006-07: Ilya Kovalchuk .24	2001-02: 2000-01: 1999-00: Game-W 2008-09: 2007-08: 2006-07:	Pascal Rheaume*
2008-09: 2007-08: 2006-07: 2005-06: 2003-04: 2002-03: 2001-02: 2000-01: 1999-00: Assists 2008-09: 2007-08: 2006-07: 2005-06:	Ilya Kovalchuk	2008-09: Ilya Kovalchuk 54 2007-08: Ilya Kovalchuk 55 2006-07: Marian Hossa 52 2005-06: Vyacheslav Kozlov 46 2003-04: Ilya Kovalchuk 52 2002-03: Dany Heatley 49 2001-02: Dany Heatley 48 2000-01: Ray Ferraro 48 1999-00: Andrew Brunette 29 Even-Strength Goals 2008-09: Ilya Kovalchuk 31 2007-08: Ilya Kovalchuk 34 2006-07: Ilya Kovalchuk 24 2005-06: Ilya Kovalchuk 25	2001-02: 2000-01: 1999-00: Game-W 2008-09: 2007-08: 2006-07: 2005-06:	Pascal Rheaume* Patrik Stefan Tony Hrkac Chris Tamer Shean Donovan Ed Ward* inning Goals Ilya Kovalchuk Marian Hossa* Ilya Kovalchuk Vyacheslav Kozlov Todd White Ilya Kovalchuk Marian Hossa Ilya Kovalchuk
2008-09: 2007-08: 2006-07: 2005-06: 2003-04: 2002-03: 2001-02: 2000-01: 11999-00: Assists 2008-09: 2007-08: 2006-07: 2005-06: 2003-04:	Ilya Kovalchuk	2008-09: Ilya Kovalchuk 54 2007-08: Ilya Kovalchuk 55 2006-07: Marian Hossa 52 2005-06: Vyacheslav Kozlov 46 2003-04: Ilya Kovalchuk 52 2002-03: Dany Heatley 49 2001-02: Dany Heatley 48 2000-01: Ray Ferraro 48 1999-00: Andrew Brunette 29 Even-Strength Goals 2008-09: Ilya Kovalchuk 31 2007-08: Ilya Kovalchuk 24 2005-06: Ilya Kovalchuk 25 2003-04: Ilya Kovalchuk 24	2001-02: 2000-01: 1999-00: Game-W 2008-09: 2007-08: 2006-07: 2005-06: 2003-04:	Pascal Rheaume*
2008-09: 2007-08: 2006-07: 2005-06: 2003-04: 2001-02: 2000-01: 1999-00: Assists 2008-09: 2006-07: 2005-06: 2005-06: 2003-04: 2002-03:	Ilya Kovalchuk 52 Marian Hossa 43 Ilya Kovalchuk 52 Ilya Kovalchuk 41 Dany Heatley 41 Ilya Kovalchuk 29 Donald Audette* 32 Andrew Brunette 23 Todd White 51 Ilya Kovalchuk 35 Marian Hossa 57 Marc Savard 69 Ilya Kovalchuk 46 Vyacheslav Kozlov 49	2008-09: Ilya Kovalchuk 54 2007-08: Ilya Kovalchuk 55 2006-07: Marian Hossa 52 2005-06: Vyacheslav Kozlov 46 2003-04: Ilya Kovalchuk 52 2002-03: Dany Heatley 49 2001-02: Dany Heatley 48 2000-01: Ray Ferraro 48 1999-00: Andrew Brunette 29 Even-Strength Goals 2008-09: Ilya Kovalchuk 31 2007-08: Ilya Kovalchuk 24 2005-06: Ilya Kovalchuk 25 2003-04: Ilya Kovalchuk 24 2002-03: Ilya Kovalchuk 29	2001-02: 2000-01: 1999-00: Game-W 2008-09: 2007-08: 2006-07: 2005-06: 2003-04: 2002-03:	Pascal Rheaume*
2007-08: 2006-07: 2005-06: 2003-04: 2001-02: 2001-02: 2000-01: 1999-00: Assists 2008-09: 2007-08: 2006-07: 2005-06: 2003-04: 2002-03: 2001-02:	Ilya Kovalchuk 52 Marian Hossa 43 Ilya Kovalchuk 52 Ilya Kovalchuk 41 Dany Heatley 41 Ilya Kovalchuk 29 Donald Audette* 32 Andrew Brunette 23 Todd White 51 Ilya Kovalchuk 35 Marian Hossa 57 Marc Savard 69 Ilya Kovalchuk 46 Vyacheslav Kozlov 49 Dany Heatley 41	2008-09: Ilya Kovalchuk 54 2007-08: Ilya Kovalchuk 55 2006-07: Marian Hossa 52 2005-06: Vyacheslav Kozlov 46 2003-04: Ilya Kovalchuk 52 2002-03: Dany Heatley 49 2001-02: Dany Heatley 48 2000-01: Ray Ferraro 48 1999-00: Andrew Brunette 29 Even-Strength Goals 2008-09: Ilya Kovalchuk 31 2007-08: Ilya Kovalchuk 24 2005-06: Ilya Kovalchuk 25 2003-04: Ilya Kovalchuk 24 2002-03: Ilya Kovalchuk 29 2001-02: Ilya Kovalchuk 29	2001-02: 2000-01: 1999-00: Game-W 2008-09: 2007-08: 2006-07: 2005-06: 2003-04: 2002-03:	Pascal Rheaume*
2008-09: 2007-08: 2006-07: 2005-06: 2003-04: 2002-03: 2001-02: 2000-01: 1999-00: Assists 2008-09: 2007-08: 2006-07: 2005-06: 2002-03: 2001-02: 2001-02:	Ilya Kovalchuk 52 Marian Hossa 43 Ilya Kovalchuk 52 Ilya Kovalchuk 41 Dany Heatley 41 Ilya Kovalchuk 29 Donald Audette* 32 Andrew Brunette 23 Todd White 51 Ilya Kovalchuk 35 Marian Hossa 57 Marc Savard 69 Ilya Kovalchuk 46 Vyacheslav Kozlov 49	2008-09: Ilya Kovalchuk 54 2007-08: Ilya Kovalchuk 55 2006-07: Marian Hossa 52 2005-06: Vyacheslav Kozlov 46 2003-04: Ilya Kovalchuk 52 2002-03: Dany Heatley 49 2001-02: Dany Heatley 48 2000-01: Ray Ferraro 48 1999-00: Andrew Brunette 29 Even-Strength Goals 2008-09: Ilya Kovalchuk 31 2007-08: Ilya Kovalchuk 24 2005-06: Ilya Kovalchuk 25 2003-04: Ilya Kovalchuk 24 2002-03: Ilya Kovalchuk 29	2001-02: 2000-01: 1999-00: Game-W 2008-09: 2007-08: 2006-07: 2005-06: 2003-04: 2002-03: 2001-02:	Pascal Rheaume*

^{*}Indicates player did not finish season with team; **Indicates led NHL; ^Indicates tied for NHL lead

SEASON-BY-SEASON LEADERS BY CATEGORY

SEASON	-BY-SEASON LEADERS BY
Plue/Min	us Rating (min. 50 games)
2008-09:	
	Niclas Havelid+2
2007-08:	
2006-07:	Marian Hossa+18
2005-06:	Marian Hossa+17
2003-04:	Shawn McEachern+5
2002-03:	Dany Heatley8
	Andy Sutton8
2001-02:	Patrik Stefan4
	Pascal Rheaume4
2000-01:	Frantisek Kaberle+11
1999-00:	Donald Audette+2
.000 00.	2011414714444
Penalty I	Minutes
2008-09:	
2007-08:	Eric Boulton127
2006-07:	
	Bobby Holik86
2005-06:	Andy Sutton144
2003-04:	Francis Lessard181
2002-03:	Jeff Odgers171
2001-02:	Jeff Odgers135
2000-01:	Jeff Odgers226
1999-00:	Denny Lambert219
	-
Shots	
2008-09:	Ilya Kovalchuk275
2007-08:	Ilya Kovalchuk280
2006-07:	Marian Hossa340
2005-06:	Marian Hossa341
2003-04:	Ilva Kovalchuk 3/11
2002-03:	Ilya Kovalchuk341 Ilya Kovalchuk257
2002-03.	Dany Heatley202
	Daily fleatiey202
2000-01: 1999-00:	Ray Ferraro172
1999-00.	Ray Rerraro170
Shooting	Percentage (min. 75 shots)
2008-09:	Bryan Little18.0
2007-08:	Ilya Kovalchuk18.4 Vyacheslav Kozlov14.7
2006-07:	
2005-06:	Ilya Kovalchuk16.1
2003-04:	Dany Heatley15.7
	Ronald Petrovicky15.7
2002-03:	Dany Heatley16.3
2001-02:	Tony Hrkac17.8
2000-01:	Ray Ferraro16.9
1999-00:	Andrew Brunette21.5
Hat Trick	(S
2008-09:	Ilya Kovalchuk1
	Bryan Little1
2007-08:	Ilya Kovalchuk3
2006-07:	Ilya Kovalchuk2
2000 01.	Marian Hossa2
2005.00	
2005-06:	Ilya Kovalchuk2
2003-04:	Ilya Kovalchuk2
2002-03:	Dany Heatley2
2001-02:	Pascal Rheaume1
2000-01:	Ray Ferraro2
	Donald Audette2
1999-00:	Dean Sylvester1

Average	Time on Ice - Defense
2008-09:	Tobias Enstrom23:31
2007-08:	
2006-07:	Niclas Havelid25:16
2005-06:	Niclas Havelid24:25
2003-04:	Andy Sutton23:20
2002-03:	Frantisek Kaberle21:57
2001-02:	Yannick Tremblay21:49
2000-01:	Frantisek Kaberle22:17
1999-00:	Gord Murphy22:40
Average	Time on Ice - Forwards
2008-09:	Ilya Kovalchuk21:48
2007-08:	Marian Hossa*21:55
2006-07:	Marian Hossa21:40
2005-06:	Ilya Kovalchuk22:22
2003-04:	Ilya Kovalchuk23:41
2002-03:	Dany Heatley21:57
2001-02:	Dany Heatley19:53
2000-01:	Ray Ferraro18:19
1999-00:	Nelson Emerson19:10
.000 00.	11010011 2111010011 11111110110
Faceoff \	Winning Percentage
2008-09:	Jim Slater53.0
2007-08:	Bobby Holik58.4
2006-07:	Bobby Holik57.5
2005-05:	Jim Slater56.4
2003-04:	Randy Robitaille50.2
	Mana Carrad
2002-03:	Marc Savard51.0 Bob Corkum*51.5
2001-02:	Bob Corkum ⁻ 51.5
2000-01:	Ray Ferraro48.0
1999-00:	Ray Ferraro51.2
Total Fac	ceoff Wins
2008-09:	Todd White673
2007-08:	Bobby Holik877
2006-07:	Bobby Holik820
2005-06:	Marc Savard789
2003-04:	Patrik Stefan661
2002-03:	Marc Savard654
2001-02:	Bob Corkum*643
2000-01:	Ray Ferraro818
1999-00:	Ray Ferraro712
Caalta	las Camaa Blavad
	ler Games Played
2008-09:	Kari Lehtonen46
2007-08:	Kari Lehtonen48
2006-07:	Kari Lehtonen68
2005-06:	Kari Lehtonen38
2003-04:	Pasi Nurminen64
2002-03:	Pasi Nurminen52
2001-02:	Milan Hnilicka60
2000-01:	Damian Rhodes38
1999-00:	Norm Maracle32
1999-00.	NOTH Watable32

Wins 19 2008-09: Kari Lehtonen 17 2007-08: Kari Lehtonen 17 2006-07: Kari Lehtonen 34 2005-06: Kari Lehtonen 20 2003-04: Pasi Nurminen 25 2002-03: Pasi Nurminen 21 2001-02: Milan Hnilicka 13 2000-01: Milan Hnilicka 12 1999-00: Damian Rhodes 5 Shutouts 2008-09: Kari Lehtonen 3
2007-08: Kari Lehtonen 4 2006-07: Kari Lehtonen 4 2005-06: Kari Lehtonen 2 Michael Garnett 2
2003-04: Pasi Nurminen 3 2002-03: Pasi Nurminen 2 2001-02: Milan Hnilicka 3 2000-01: Milan Hnilicka 2 1999-00: Damian Rhodes 1 Norm Maracle 1
Saves 2008-09: Kari Lehtonen 1,364 2007-08: Kari Lehtonen 1,429 2006-07: Kari Lehtonen 1,892 2005-06: Kari Lehtonen 1,017 2003-04: Pasi Nurminen 1,620 2002-03: Pasi Nurminen 1,316 2001-02: Milan Hnilicka 1,777 2000-01: Damian Rhodes 1,129 1999-00: Norm Maracle
Save Percentage (min. 20 games) 2008-09: Kari Lehtonen
Goals-Against Average (min. 20 games 2008-09: Kari Lehtonen

SEASON-BY-SEASON STREAK LEADERS

PUNITS	MOST	CONSECUTIVE	CAMES

Year	Player	Games	Dates	Total Points (Goals, Assists)
2008-09	Todd White	9	3/6-3/21	10 (3 goals, 7 assists)
2007-08	Ilya Kovalchuk	10	12/27-1/15	16 (8 goals, 8 assists)
2006-07	Marian Hossa	11	2/17-3/12	18 (7 goals, 11 assists)
2005-06	Marc Savard	9	12/26-1/11	14 (5 goals, 9 assists)
	Vyacheslav Kozlov	9	10/25-11/12	14 (3 goals, 11 assists)
2003-04	Ilya Kovalchuk	8	11/25-12/10	8 (3 goals, 5 assists)
2002-03	Marc Savard	8	3/22-4/5	14 (5 goals, 9 assists)
2001-02	Ilya Kovalchuk	5	10/23-11/1	5 (4 goals, 1 assist)
	Dany Heatley	5	11/13-11/22	7 (3 goals, 4 assists)
	Tony Hrkac	5	3/18-3/27	6 (4 goals, 2 assists)
2000-01	Donald Audette	7	10/7-10/25	14 (7 goals, 7 assists)
	Donald Audette	7	1/29-2/13	8 (4 goals, 4 assists)
	Ray Ferraro	7	11/2-11/13	7 (2 goals, 5 assists)
1999-00	Andrew Brunette	6	10/9-10/26	10 (5 goals, 5 assists)
	Donald Audette	6	3/18-3/28	8 (4 goals, 4 assists)

GOALS, MOST CONSECUTIVE GAMES

GUALS, N	NOST CONSECUTIVE GA	VINIE2		
Year	Player	Games	Dates	Total Goals
2008-09	Ilya Kovalchuk	6	2/8-2/19	9
2007-08	Ilya Kovalchuk	4	11/1-11/9	8
	Ilya Kovalchuk	4	11/29-12/5	5
	Ilya Kovalchuk	4	11/13-11/21	5
	Ilya Kovalchuk	4	1/6-1/12	4
	Marian Hossa*	4	11/9-11/16	6
2006-07	Ilya Kovalchuk	6	10/21-10/30	8
2005-06	Ilya Kovalchuk	7	1/1-1/13	11
2003-04	Vyacheslav Kozlov	5	12/3-12/12	5
2002-03	Dany Heatley	3	4/2-4/6	4 3
	Dany Heatley		3/15-3/19	
	Marc Savard	3	3/28-3/31	4
	Marc Savard	3	1/11-1/15	3
	Dan Snyder		3/9-3/13	4
	Ilya Kovalchuk	3	10/21-10/26	3
2001-02	Ilya Kovalchuk	4	10/23-10/30	4
	Ilya Kovalchuk	4	1/13-1/19	4
2000-01	Donald Audette	3	12/26-12/29	3
	Ray Ferraro	3	10/17-10/21	3
	Ray Ferraro	3	12/4-12/8	6
	Tomi Kallio	3	3/8-3/11	3
	Steve Guolla	3 3	12/1-12/4	4
	Yves Sarault		1/20-1/23	4
1999-00	Andrew Brunette	3	10/9-10/16	4
	Andrew Brunette	3	10/31-11/6	3
	Ray Ferraro	3	1/1-1/8	3
	Per Svartvadet	3	10/31-11/6	3
	Donald Audette	3	3/18-3/22	3

ASSISTS, MOST CONSECUTIVE GAMES

Year	Player	Games	Dates	Total Assists
2008-09	Todd White	7	2/15-2/28	8
2007-08	Todd White	8	12/27-1/10	8
2006-07	Marian Hossa	5	11/3-11/10	8
	Keith Tkachuk	5	3/29-4/7	5
2005-06	Vyacheslav Kozlov	7	10/29-11/12	10
2003-04	Marc Savard	6	12/1-12/12	7
2002-03	Vyacheslav Kozlov	6	3/28-4/6	10
	Dany Heatley	6	11/23-12/6	9
2001-02	Dany Heatley	3	3/1-3/4	3
	Dany Heatley	3	3/20-3/23	3
	Dany Heatley	3	4/5-4/10	3
	Tony Hrkac	3	11/19-11/24	3
	Frantisek Kaberle	3	12/18-12/21	3
	Tomi Kallio	3	10/13-10/19	3
	Ilya Kovalchuk	3	12/4-12/8	3
	Patrik Stefan	3	3/14-3/18	3
2000-01	Donald Audette	6	10/7-10/21	7
1999-00	Andrew Brunette	4	10/16-10/26	5

SEASON-BY-SEASON STREAK LEADERS

DI	HE DATING	MOST	CONSECUTIVE	CAMES

Year	Player	Games	Dates	Plus Rating
2008-09	Colby Armstrong	7	3/21-4/5	+10
2007-08	Niclas Havelid	4	1/30-2/5	+ 6
	Eric Perrin	4	11/3-11/10	+ 6
2006-07	Ilya Kovalchuk	6	3/6-3/16	+ 8
2005-06	Greg de Vries	6	4/5-4/15	+ 10
2003-04	Frantisek Kaberle	4	12/5-12/12	+ 6
	Frantisek Kaberle	4	12/16/12/23	+ 6
2002-03	Dany Heatley	5	3/9-3/17	+ 8
2001-02	Daniel Tjarnqvist	5	12/28-1/6	+ 5
2000-01	Frantisek Kaberle	6	10/28-11/13	+ 9
1999-00	Patrik Stefan	3	12/3-12/6	+ 4
	Andrew Brunette	3	12/3-12/6	+ 4
	Petr Buzek	3	12/3-12/6	+ 3
	David Harlock	3	10/31-11/6	+ 3
	Dean Sylvester	3	12/3-12/6	+ 3
	Yannick Tremblay	3	3/18-3/22	+ 3

AT LEAST ONE SHOT, MOST CONSECUTIVE GAMES

Year	Player	Games	Dates	Total Shots
2008-09	Ilya Kovaclhuk	48	12/18-4/11	195
2007-08	Ilya Kovalchuk	46	10/13-1/20	188
2006-07	Ilya Kovalchuk	41	10/5-12/30	184
2005-06	Marian Hossa	80	10/5-4/18	341
2003-04	Ilya Kovalchuk	39	11/8-1/30	163
	Marc Savard	39	10/9-2/13	119
2002-03	Dany Heatley	45	1/3-4/6	167
2001-02	Ilya Kovalchuk	43	11/10-2/11	143
2000-01	Donald Audette	34	12/19-3/11	105
	Tomi Kallio	34	12/6-4/6	79
1999-00	Nelson Emerson	40	11/25-3/12	121

GOALTENDER WINS, MOST CONSECUTIVE GAMES

Year	Player	Games	Dates	Shots - Saves
2008-09	Kari Lehtonen	5	3/6-3/16	176-170
	Johan Hedberg	5	3/21-4/3	123-111
2007-08	Kari Lehtonen	4	12/18-12/23	123-115
	Johan Hedberg	4	11/13-11/21	104-98
2006-07	Kari Lehtonen	5	12/19-12/27	173-162
	Kari Lehtonen	5	3/2-3/8	158-149
2005-06	Kari Lehtonen	5	1/6-1/18	152-140
2003-04	Pasi Nurminen	4	11/16-11/23	94-85
	Kari Lehtonen	4	3/19-4/3	106-101
2002-03	Pasi Nurminen	3	11/9-11/13	84-77
2001-02	Milan Hnilicka	2	10/26-10/27	69-66
	Frederic Cassivi	2	3/22-3/23	87-83
2000-01	Milan Hnilicka	3	12/9-12/26	101-94
1999-00	Scott Fankhouser	2	1/4-1/6	53-48

GOALTENDER STARTS. MOST CONSECUTIVE GAMES

2003-04 Pasi Nurminen 16 2/13-3/17 2002-03 Pasi Nurminen 9 1/15-2/4 2001-02 Milan Hnilicka 10 1/11-1/30	Year	Player	Games	Dates	Record
2006-07 Kari Lehtonen 15 1/6-2/10 2005-06 Kari Lehtonen 28 1/21-4/6 2003-04 Pasi Nurminen 16 2/13-3/17 2002-03 Pasi Nurminen 9 1/15-2/4 2001-02 Milan Hnilicka 10 1/11-1/30	2008-09	Kari Lehtonen	9	2/19-3/10	5-3-1
2005-06 Kari Lehtonen 28 1/21-4/6 2003-04 Pasi Nurminen 16 2/13-3/17 2002-03 Pasi Nurminen 9 1/15-2/4 2001-02 Milan Hnilicka 10 1/11-1/30	2007-08	Kari Lehtonen	8	12/18-12/31	5-3-0
2003-04 Pasi Nurminen 16 2/13-3/17 2002-03 Pasi Nurminen 9 1/15-2/4 2001-02 Milan Hnilicka 10 1/11-1/30	2006-07	Kari Lehtonen	15	1/6-2/10	6-7-2
2002-03 Pasi Nurminen 9 1/15-2/4 2001-02 Milan Hnilicka 10 1/11-1/30	2005-06	Kari Lehtonen	28	1/21-4/6	14-13-0
2001-02 Milan Hnilicka 10 1/11-1/30	2003-04	Pasi Nurminen	16	2/13-3/17	8-7-1
	2002-03	Pasi Nurminen	9	1/15-2/4	6-2-1
2000-01 Milan Hnilicka 14 10/28-11/29	2001-02	Milan Hnilicka	10	1/11-1/30	4-5-1
2000-01 WINDER 17 10/20-11/20	2000-01	Milan Hnilicka	14	10/28-11/29	4-8-2
1999-00 Damian Rhodes 11 3/16-4/4	1999-00	Damian Rhodes	11	3/16-4/4	2-8-1

RESULTS: 14-57-7-4

Date Opponent Score Result Oct. 2 vs. NJ vs. DET Oct. 7 1-7 Oct. 9 vs. BUF 5-5 Oct. 14 @ NYI 2-0 W @ TB @ NYR Oct. 16 4-4 Т Oct. 17 1-4 Oct. 23 vs. COL 2-3 L (OT) Oct. 26 vs. CGY 2-1 W Oct. 27 @ TOR 0-4 L Oct. 31 vs. OTT 4-6 Nov. 3 vs. TB 4-1 W @ BOS @ FLA 2-4 L Nov. 6 Nov. 10 L 1-5 Nov. 12 @ NJ @ MTL Nov. 13 2-4 vs. TB 5-4 W Nov. 17 Nov. 19 vs. BUF 0-4 L @ BUF Nov. 20 3-4 Nov. 22 vs. VAN 6-3 w vs. OTT Nov 25 3-6 L @ FLA Nov. 27 0-3 vs. DAL 2-4 2-1 Nov. 28 L W Dec 3 vs FIA @ NYI 4-3 Dec. 4 W 3-4 vs. NSH L (OT) Dec. 6 Dec 8 @ LA 0-4 @ SJ @ ANA Dec. 10 1-4 L 1-4 L Dec. 12 vs. WSH 0-4 L Dec. 15 vs. BOS 1-3 Dec 17 @ CAR @ FLA L Dec. 18 2-4 3-3 Dec. 22 @ PHI Dec. 23 4.4 Т vs. TB Dec. 26 6-3 W Dec. 27 @ DET @ NSH 2-3 L (OT) 0-6 Jan. 30 Jan. 1 vs. CAR 2-4 Jan. 4 @ BUF 5-4 W Jan. 6 vs. WSH 3-1 W Jan. 8 @ WSH 0-3 Jan. 12 vs. WSH 2-5 L Jan. 14 vs. PHI 1-0 W L T Jan. 16 @ NYR 3-6 Jan. 17 @ BOS 3-3 Jan. 19 vs. BOS 3-4 L Jan. 21 vs. FLA 3-3 Т Jan. 24 vs. NYR 3-6 L Jan. 27 @ PIT 1-4 Jan. 29 @ TB 1-2 Jan. 31 vs. PIT Feb. 2 @ DAL 1-2. Feb. 3 vs. NYR 3-6 L Feb. 9 @ PIT 2-5 Ĺ vs. SJ L Feb. 11 0-3 Feb. 12 vs. CHI 3-4 L

@ STL

vs. MTL

@ PHX

@ COL

@ EDM

@ CGY

vs. TOR

vs. STL

@ OTT

@ MTL

vs. NJ @ CAR

vs. EDM

vs. NYI

@ TOR

@ OTT

vs MTI

vs. PIT

@ WSH

vs. PHX

@ NJ

vs. NYI

vs. PHI

@ PHI

vs. CAR

@ CAR

vs. LA

Feb. 15

Feb. 6

Feb. 20

Feb. 22

Feb. 25

Feb. 26

Feb. 29

Mar. 2

Mar. 4

Mar. 6

Mar. 10

Mar. 12 Mar. 13

Mar 16

Mar. 18

Mar. 21

Mar 22

Mar. 24

Mar. 26

Mar 28

Mar. 29

Mar. 31

Apr. 2

Apr. 4

Apr. 6

Apr. 8

Apr. 9

1-4

1-5

2-4

4-3 W

4-5 Ĺ

2-5 L

0-4 2-5 2-3

2-3 0-9

1-5 L

0-3 Ĺ

2-4 L

4-1 w

1-7

1-1

3-5 L

1-4 L

2-5 L 2-3

0-6

5-4 W

3-5

1-3 L

3-4 L

1-2

L

L

Ĺ

L

L

L

FINAL INDIVIDUAL STATISTICS

I IRAL INDIVIDUAL	UIN	110110	_								
Player	GI			G	A	PTS	+/-	PIM	PP	SH	GW
Andrew Brunette	8			23 19	27 25	50 44	-32 -33	30 88	9 10	0	2
Ray Ferraro Donald Audette L	о А 4			12	25 20	32	-33 6	88 45	10	0	3
AT				7	4	11	-4	12	0	1	1
TOTA				19	24	43	2	57	1	i	4
Yannick Tremblay	7			10	21	31	-42	22	4	1	2
Hnat Domenichelli CG	Y 3	2 12:	39	5	9	14	0	12	1	0	1
AT.				6	9	15	-21	4	0	0	0
TOTA				11	18	29	-21	16	1	0	1
	B 4			6	10	16	2	11	2	0	0
AT TOTA				4 10	9 19	13 29	-13 -11	4 15	2	0	0
Dean Sylvester	\L 0			16	10	26	-11	24	1	0	2
Patrik Stefan*	7:			5	20	25	-20	30	i	0	0
Mike Stapleton	6			10	12	22	-29	30	4	0	1
Petr Buzek*	6			5	14	19	-22	41	3	Ō	0
Johan Garpenlov	7	3 15:	19	2	14	16	-30	31	0	0	0
	.A 3			0	9	9	3	4	0	0	0
A1				1	6	7	-13	6	0	1	0
TOTA				1	15	16	-10	10	0	1	0
Andreas Karlsson*	5			5	9	14	-17	14	1	0	0
Shean Donovan CC			20 10	1	0 7	1 11	-4 -13	8 18	0	0	0
TOTA				5	7	12	-13	26	1	0	1
Denny Lambert	7:			5	6	11	-17	219	2	0	Ó
Gord Murphy	5			1	10	11	-26	38	0	0	0
Chris Tamer	6			2	8	10	-32	91	0	0	0
Maxim Galanov	4	0 21:	32	4	3	7	-12	20	0	0	0
Per Svartvadet*	3			3	4	7	-8	6	0	0	0
Matt Johnson	6		25	2	5	7	-11	144	0	0	0
David Harlock	4			0	6	6	-8	36	0	0	0
Steve Staios Chris McAlpine S1	2 L 2			2	3	5 2	-5 1	66 14	0	0	0
	B 1			1	1	2	-5	10	0	0	0
A [†]		3 19:		0	Ó	0	-4	2	0	0	0
TOTA	L 3	4 14:	21	2	2	4	-8	26	0	0	0
Sergei Vyshedkevich*		7 23:		1	3	4	-3	2	1	0	0
Herbert Vasiljevs*			18	1	0	1	-3	4	0	0	0
Rumun Ndur	2			1	0	1	-17	71	0	0	0
Martin Prochazka		3 16:		0	1	1	-1	0	0	0	0
Brett Clark Bryan Adams*	1	4 16: 2 10:		0	1	1	-12 -1	4 0	0	0	0
Vladimir Vujtek		2 10. 3 10:		0	0	0	0	0	0	0	0
Geordie Kinnear		4 18:		0	0	0	-1	13	0	0	0
Scott Langkow*	1:			0	0	0	0	0	0	0	0
Scott Fankhouser*	1			0	0	Ō	Ō	4	Ō	0	0
Damian Rhodes	2			0	0	0	0	2	0	0	0
Norm Maracle*	3:	2 50:	56	0	0	0	0	0	0	0	0
Goaltender	GPI	MINS	A۱	IC.	w	L	1	EN		0 8	V %
Scott Fankhouser*	16	920		20	2	<u>L</u>	1			0	.891
Norm Maracle*	32	1618		49	4	19	2			1	.890
Damian Rhodes	28	1561		88	5	19	3			i	.874
Scott Langkow*	15	765	4.		3	11	Ċ			0	.861
TOTALS	82	4966	3.	78	14	61	7	7 10)	2	.877
TRADED / WAIVED PL	ΔYFR	s									
Player	GP	G		Α	PTS	+/-	PIN	I PP	s	Н	GW
Nelson Emerson	58	14		19	33	-24	47			0	0
Darryl Shannon	49	5		13	18	-14	65			0	1
Kelly Buchberger	68	5		12	17	-34	139			0	0
Ed Ward	44	5		1	6	-5	44			2	0

Jason Botterill

Eric Bertrand*

Rick Tabaracci

*Indicates rookie status

Kevin Dean

25 1

23 1 0 1 -5 14 0 1 0

8

1

0

0 0 0

0

-7 17 0 0

0

4 0

0 0 0

0

0

0

0 -5

RESULTS: 23-45-12-2

Date Opponent Score Result Oct. 7 vs. NYR vs. WSH Oct. 11 3-3 Т Oct. 15 @ TB 2-5 L Oct. 17 vs. NJ 3-3 Oct. 20 vs. NYI 3-5 Oct. 21 @ OTT 6-6 Oct. 25 @ EDM 3-1 W Oct. 27 @ VAN @ SJ 1-1 Т Oct. 28 2-2 Т Nov. 2 vs. LA 2-5 @ BOS Nov. 4 8-3 W vs. OTT 2-3 Nov. 6 L T Nov. 12 @ WSH 2-2 W Nov. 13 @ FLA 4-1 Nov. 15 vs. NSH 1-0 W Nov. 17 vs. PHI 2-3 L (OT) Nov. 18 @ PIT 1-3 @ TB Nov. 22 2-8 Nov. 23 vs. MTL 0-6 Nov. 25 vs. WSH W 2-1 @ MTL 2-3 Nov. 27 vs. DET Nov. 29 4-6 w Dec 1 vs TR 5-3 @ CBJ 2-1 Dec. 2 W vs. BOS 5-4 W Dec. 4 Dec 6 vs. CAR 3-5 vs. FLA 4-3 w Dec 8 @ NYI 5-2 w Dec. 9 Dec. 11 0.4 L W @ NJ 3-1 Dec. 13 vs. CHI Dec 15 vs STI 3-6 L 7-6 Dec. 19 @ LA Dec. 20 @ ANA 4-2 W @ PHX 1-5 Dec. 22 L Dec. 26 vs TOR 5-3 W Dec. 28 @ NYR 4-1 W Dec. 29 @ NYI 2-5 L Jan. 1 @ WSH 2-4 L Т Jan. 3 @ MIN 1-1 vs. PHI Jan. 5 4-6 L Jan. 6 @ PHI 2-2 Jan. 10 vs. DAL 2-3 L Jan. 12 vs. MTL 0-3 L Jan. 13 @ WSH 1-4 Jan. 17 vs. ANA 2-5 L Jan. 20 @ NJ 2-3 L vs. NYI Jan. 21 4-4 Т Jan. 23 @ NSH 3-4 vs. TOR Jan. 25 1-2 L (OT) Jan. 27 @ PIT @ NYR 1-5 Jan. 29 7-2 W Jan. 30 vs. PIT 3-6 L Feb. 1 vs. CAR 1-3 Ĺ @ TOR 1-7 Feb. 7 Feb. 9 vs. BOS 5-1 W vs. FLA 3-7 Feb. 10 Feb. 13 vs. BUF 5-4 W Feb. 15 @ BUF 1-3 L Feb. 17 @ PHI 1-5 L Feb. 21 @ CAR 3-6 Feb. 23 @ CHI @ COL 0-1 L Feb. 25 2-5 L Feb. 27 vs. CAR 1-1 @ FLA Mar. 2 4-3 W Mar. 3 vs. FLA 2-2 Т vs. COL 2-4 Mar. 6 vs. PIT 3-5 Mar. 8 @ BOS Mar. 10 7-5 w vs. CGY 3-3 Mar 11 Т @ OTT 1-8 Mar. 14 Mar. 16 vs. CBJ 0-3 L 3-5 Mar 18 vs VAN L Mar 21 vs. TB 3-4 L w @ TB 2-0 Mar. 22 @ MTL W Mar 24 3-2 vs. BUF Mar. 26 0-4 L 2-4 Mar. 28 vs. NJ @ BUF 0.4 Mar. 30 L vs. NYR 2-4 Apr. 1 Apr. 3 vs. OTT 5-2 W @ DET 0.4 Apr. 5 L

Apr. 6

@ CAR

2-3 L

FINAL INDIVIDUAL STATISTICS

Player		GP	ATOI	G	Α	PTS	+/-	PIM	PP	SH	GW
Ray Ferraro		81	18:19	29	47	76	-11	91	11	0	2
Andrew Brunette		77	16:58	15	44	59	-5	26	6	0	4
Jiri Slegr	PIT	42	17:37	5	10	15	-9	60	0	1	1
Τ.	ATL	33	21:34	3	16	19	-1	36	2	0	0
Patrik Stefan	DTAL	75 66	19:35 14:07	8 10	26 21	34 31	-10 -3	96 22	2	1	1
Stephen Guolla		63	14:07	12	16	28	-3 -6	23	2	0	3
Hnat Domenichelli		63	14:21	15	12	20 27	-0 -9	23 18	4	0	ა 1
Tomi Kallio*		56	16:17	14	13	27	-9 -3	22	2	0	2
Shean Donovan		63	14:03	12	11	23	-14	47	1	3	1
Steve Staios		70	21:45	9	13	22	-23	137	4	0	0
Per Svartvadet		69	14:42	10	11	21	-6	20	0	2	1
Chris Tamer		82	19:42	4	13	17	-1	128	0	1	1
Andreas Karlsson		60	12:54	5	11	16	-2	16	0	1	0
Frantisek Kaberle		51	22:17	4	11	15	11	18	1	0	1
Ladislav Kohn	ANA	51	10:59	4	3	7	-15	42	0	1	0
	ATL	26	13:38	3	4	7	-12	44	0	1	0
TC	DTAL	77	11:52	7	7	14	-27	86	0	2	0
Gord Murphy		27	20:44	3	11	14	-11	12	2	0	0
Jeff Odgers		82	8:39	6	7	13	-8	226	0	0	1
Yannick Tremblay		46	20:27	4	8	12	-6	30	1	0	1
Dean Sylvester		43	14:04	5	6	11	-16	8	1	0	0
rves Sarault		20	13:08	5	4	9	-9	26	2	0	0
lerbert Vasiljevs*		21	16:01	4	5	9	-11	14	2	0	1
Denny Lambert		67	9:08	1	7	8	-5	215	0	0	0
Brad Tapper*		16	12:44	2	3	5	1	6	0	0	0
Chris Joseph	PHX	24	12:59	1	1	2	-4	16	0	1	0
	ATL	19	20:48	0	3	3	-7	20	0	0	0
	DTAL	43	16:43	1	4	5	-11	36	0	1	0
Andrei Skopintsev		17	18:13	1	3	4	-7	16	0	0	1
Jarrod Skalde		19 28	13:57	1	2	3	-8 -12	20 14	0	0	0
Brett Clark Adam Burt		28 27	18:02 19:05	0	2	2	-12	27	0	0	0
Brvan Adams*		9	9:37	0	1	1	-4	2	0	0	0
David Harlock		65	17:04	0	1	1	-28	62	0	0	0
Dan Snyder*		2	6:55	0	0	0	0	02	0	0	0
J.P. Vigier*		2	9:56	0	0	0	-2	0	0	0	0
Brian Pothier*		3	20:38	0	0	0	4	2	0	0	0
Petr Buzek		5	17:26	0	0	0	2	8	0	0	0
Scott Fankhouser*		7	37:14	0	0	0	0	2	0	0	0
Darcy Hordichuk*		11	7:18	0	0	0	-3	38	0	0	0
Norm Maracle		13	57:55	0	0	0	0	0	0	0	0
Milan Hnilicka		36	52:19	0	0	0	0	4	0	0	0
Damian Rhodes		38	54:52	0	0	0	0	16	0	0	0

Goaltender	GPI	MINS	AVG	W	L	Т	EN	SO	SV %
Milan Hnilicka	36	1879	3.35	12	19	2	1	2	.890
Damian Rhodes	38	2072	3.36	7	19	7	5	0	.897
Norm Maracle	13	753	3.43	2	8	3	3	0	.894
Scott Fankhouser*	7	260	3.69	2	1	0	0	0	.900
TOTALS	82	4983	3.48	23	47	12	9	2	.891

Player	GP	G	Α	PTS	+/-	PIM	PP	SH	GW
Donald Audette	64	32	39	71	-3	64	13	1	2
Sergei Vyshedkevich*	23	1	2	3	-7	14	0	0	0

^{*} Indicates rookie status

RESULTS: 19-47-11-5

Date Opponent Score Result @ BUF @ BOS Oct. 4 2-1 Oct. 6 3-4 L (OT) Oct. 13 vs. CAR 2-5 Oct. 16 vs. PHI 3-3 Oct. 19 vs. NYR Oct. 20 @ CAR 1-2 L (OT) Oct. 23 vs. PIT 2-4 Oct. 26 vs. WSH 1-0 W Oct. 27 vs. TB 4-3 W Oct. 30 vs. OTT 3-6 L Nov. 1 @ SJ 2-5 @ LA @ ANA L Nov. 3 Nov. 4 0-5 L @ NJ 2-3 Nov. 7 L Nov. 8 @ BUF 0-8 @ WSH @ MIN Nov. 10 0-3 L Nov. 13 2-4 Ī T Nov. 16 vs. NSH 4-4 @ NYR 2-6 Nov. 18 w vs. BUF 3-2 Nov 19 Nov. 22 vs. MTL 2-5 @ OTT @ MTL @ TB 6-3 W Nov. 24 1-5 Nov 27 L Nov. 29 2-5 @ FLA 5-2 W Dec. 1 2-3 Dec 4 vs. BOS L vs. WSH Dec. 6 3-3 @ PIT 3-6 Dec. 8 vs. PHI 1-3 L Dec. 10 vs. MTL 3-3 Dec. 12 vs. CHI Dec 14 1-3 L @ WSH 2-5 Dec. 15 L Dec. 18 @ BOS 3-2 W Dec. 19 vs. SJ 2-4 @ CAR Dec. 21 4-5 L (OT) vs. DAL Dec. 23 1-4 Dec. 26 vs. FLA vs. TOR 3-3 Dec. 28 5-4 W @ FLA @ DAL Dec. 31 3-4 L Jan. 2 1-2 Jan. 3 @ PHX 1-2 L Jan. 6 vs. NYI 2-3 L @ PHI Jan. 8 4-7 Jan. 9 vs. OTT 4-3 W Jan. 11 vs. CGY 1-0 W Jan. 13 vs. TB 2-2 Jan. 15 @ TOR 3-2 W Jan. 17 @ PHI 3-6 @ FLA Jan. 19 6-1 W Jan. 22 vs. WSH 0-3 Jan. 24 vs. NJ 4-2 W Jan. 26 @ PIT 2-3 L (OT) Jan. 28 vs. PHX 2-4 vs. TOR Jan. 30 0-6 Feb. 5 vs. EDM 3-2 W Feb. 7 @ NJ 3-3 T Feb. 8 vs. NYR 1-2 Feb. 11 @ TOR 4-5 Feb. 12 @ STL 0-3 Feb. 26 vs. BUF 2-1 W Mar. 1 vs. NYI 4-3 W @ NYI Mar. 2 1-4 L @ MTL Mar. 4 3-5 Mar. 6 vs. ANA 1-4 vs. BOS 0-3 L Mar. 8 @ NYI Mar. 10 1-6 L vs. TB 4-4 Mar. 12 Mar. 14 vs. COL 2-0 W vs. VAN 2-4 Mar 16 L vs. PIT 2-4 Mar. 18 2-4 Mar. 20 @ TB L W @ NYR Mar 22 @ OTT Mar. 23 3-2 W 2-4 Mar. 27 vs. MIN L @ DET 1-4 Mar 30 L 2-4 @ CGY @ COL L L Apr. 2 0-6 Apr. 3 1-3 L T Apr. 5 vs. NJ @ CAR 1-1 Apr. 7 Apr. 10 vs. FLA 4-4

FINAL INDIVIDUAL STATISTICS

I IMAL IMPITIBOAL O	INII	1100								
Player	GP	ATOI	G	Α	PTS		PIM	PP	SH	
Dany Heatley*	82	19:53		41	67		56	7	0	
Ilya Kovalchuk*	65 80	18:32		22 26	51 44		28	7	0	
Tony Hrkac Lubos Bartecko	71	17:29 14:28	13	∠o 14	27		12 30	5 1	1	2
Frantisek Kaberle	61	21:35		20	25		24	1	0	
Yannick Tremblay	66	21:50	9	15	24		47	i	0	-
Patrik Stefan	59	15:58	7	16	23		22	0	1	Ó
Pascal Rheaume CHI	19	9:22	Ó	2	2		4	0	Ó	
ATL	42	14:27	11	9	20		25	6	0	
TOTAL	61	12:52	11	11	22		29	6	0	
Tomi Kallio	60	21:21	8	14	22	-8	12	1	0	0
Daniel Tjarnqvist*	75	21:32	2	16	18	-22	14	1	0	0
Per Svartvadet	78	13:22	3	12	15	-12	24	0	0	0
Andy Sutton MIN	19	10:57	2	4	6	-4	35	1	0	0
ATL	24	15:25	0	4	4		46	0	0	
TOTAL	43	13:26	2	8	10		81	1	0	
Brian Pothier*		21:41	3	6	9		22	1	0	
Jeff Odgers	46	8:37	4	4	8		135	0	0	
Todd Reirden	65	18:02	3	5	8		82	1	0	
Andreas Karlsson	42	12:30	1	7	8		20	0	0	
Jeff Cowan CGY	19	7:44	1 4	0	1 5		40	0	0	
ATL	38	12:27					50	0		
TOTAL	57	10:52	5 3	1	6		90 111	0	0	2
Chris Tamer	78 20	18:30 13:21	2	3	6		43	0	0	
Brad Tapper* J.P. Vigier*	15	13:13	4	1	5		43	0	0	
Yuri Butsayev DET	3	9:44	0	0	0		0	0	0	
ATL	8	13:28	2	0	2		4	0	0	
TOTAL	11	12:26	2	0	2		4	0	0	
Dan Snyder*	11	10:57	1	1	2		30	0	0	
Milan Hnilicka	60	56:11	Ö	2	2		8	0	Ő	
Kamil Piros*	8	12:12	0	1	1		4	0	0	
Mike Weaver*	16	13:54	0	1	1		10	0	0	0
David Harlock	19	14:55	0	1	1	-2	18	0	0	0
Norm Maracle	1	60:00	0	0	0	0	0	0	0	0
Luke Sellars*	1	3:27	0	0	0	0	2	0	0	
Derek MacKenzie*	1	13:51	0	0	0		2	0	0	
Brett Clark	2	15:32	0	0	0		0	0	0	
Mark Hartigan*	2	13:16	0	0	0		2	0	0	
Kirill Safronov* PHX	1	6:08	0	0	0		0	0	0	
ATL	2	21:11	0	0	0		2	0	0	
TOTAL	3	16:10	0	0	0		2	0	0	
Francis Lessard*	5	12:45	0	0	0		26	0	0	
Frederic Cassivi	-	51:16	0	0	0		0	0	0	
Ben Simon* Pasi Nurminen*	6	9:20 51:39	0	0	0		6	0	0	
Damian Rhodes	9 15	51:39	0	0	0		0	0	0	
Goaltender Norm Maracle	GP		3.00		W	<u>L</u> 1	T	EN	SO :	SV % .850
Norm Maracie Milan Hnilicka	60		3.00		13	33	10	9	3	.850
Frederic Cassivi	6		3.32		2	3	0	1	0	.918
Pasi Nurminen*	(3.61		2	5	0	1	0	.898
Damian Rhodes	15		3.67		2	10	1	3	0	.893
TOTALS	82		3.46		19	52	11	14	3	.901
	-		0.40			02			٠	.001
TRADED / WAIVED PL/ Player	AYERS GP		А	D.	TS	+/-	PIM	PP	SH	GW
Ray Ferraro	61		19		27	-32	66	2	<u>оп</u> 0	0
Hnat Domenichelli	40		11		19	-18	34	1	0	1
Shean Donovan	48		6		12	-16	40	1	0	2
Jiri Slegr	38		5		8	-21	51	i	Ö	0
Bob Corkum	65		4		7	-30	16	0	0	0
Darcy Hordichuk	33		1		2	-5	127	0	0	0
David Harlock	19		1		ī	-2	18	Ö	Ö	Ö
Brett Clark	2		0		0	-3	0	0	0	0
Petr Buzek	9		0		0	-4	13	0	0	0

Apr. 12

@ CBJ

vs. CAR

4-5 L (OT)

2-2

* Indicates rookie status

RESULTS: 31-39-7-5

Date Opponent Score Result Oct. 11 @ CAR 3-5 Oct. 12 vs. FLA 4-5 L (OT) Oct. 16 @ PIT 2-3 Oct. 18 @ TB 5-8 Oct. 19 vs. NYI 4-5 Oct. 21 @ FLA 2-3 Oct. 23 vs. NJ 1-2 Ĺ Oct. 26 @ BOS 3-4 L Oct. 29 vs. LA 0-4 Oct. 31 @ TOR 3-3 Nov. 2 @ FLA 3-1 W @ CHI @ BUF Nov. 7 0-5 Nov. 9 6-4 W 2-1 W Nov. 11 vs. CGY Nov. 13 vs. SJ 3-2 W Nov. 15 vs. PHX 1-5 L Nov. 17 vs. ANA 1-5 W Nov. 19 vs. FLA 4-3 Nov. 22 vs. PIT 1-3 Ĺ Nov. 23 @ WSH @ MTL L 3-6 Nov. 26 2-3 vs. NYR 7-4 w Nov. 28 5-4 W Dec 1 vs WSH Dec. 5 @ BOS 3-4 L (OT) @ WSH 6-7 L (OT) Dec. 6 Dec 8 vs. EDM 0-3 @ PHX @ DAL Dec 11 2-4 1-3 Dec. 13 @ STL 0-4 L W Dec. 14 vs TOR 1-0 Dec. 16 vs. PHI Dec. 18 1-3 vs. CAR L (OT) 2-3 Dec. 20 Dec. 23 @ TOR 1-5 L W @ CAR Dec. 27 5-3 Dec. 28 vs. BOS 0-1 L @ PIT w 3-2 Dec. 30 Jan. 2 @ OTT 1-8 L Jan. 3 vs. PIT 1-4 L Jan. 5 vs. PHI 4-5 L vs. CAR Jan. 7 3-3 Jan. 9 @ TB 3-2 W @ NYI @ PHI Jan. 11 3-7 Jan. 13 7.4 W vs. MTL Jan. 15 1-0 W Jan. 17 vs. BOS 3-1 W Jan. 19 vs. NYI 1-4 Jan. 21 vs. STL 8-4 W Jan. 23 vs. OTT 3-3 Jan. 25 @ NYR 4-1 W Jan. 28 vs. NYR 5-2 W Jan. 30 vs. TOR 2-5 Feb. 4 @ MTL 4-3 W Feb. 7 @ NJ 4-2 W @ OTT Feb. 8 1-3 L Feb. 12 vs. WSH 1-5 vs. TB 2-2 Feb. 14 Feb. 15 vs. DET 2-6 Feb. 17 vs. BUF 4-3 W Feb. 19 @ TB 0-2 L Feb. 23 @ EDM 3-3 Ŧ Feb. 25 @ VAN. @ COL 0-8 Feb. 27 4-3 w Mar. 1 @ LA 1-4 Mar. 2 @ ANA 4-1 w @ WSH Mar. 6 4-4 Т 1-2 Mar. 7 vs. FLA Mar. 9 vs. MIN 4-6 Mar. 11 @ NJ 3-2 w Mar 13 vs. MTL 2-4 vs. BUF 5-3 w Mar. 15 vs. CBJ 3-2 4-5 Mar. 17 W vs. DAL Mar 19 L (OT) vs. OTT 1-5 Mar 21 @ CBJ 3-2 w Mar. 22 @ PHI Mar 24 2-6 vs. CAR 5-1 W Mar. 26 1-1 Mar. 28 vs. NJ Mar. 29 @ NSH 3-2 W Mar 31 @ NYR 4-3 W Apr. 2 @ BUF @ NYI 3-4 L Apr. 5 3-2 W 6-2 Apr. 6 vs. TB W

FINAL INDIVIDUAL STATISTICS

Player	GP	ATOI	G	Α	PTS	+/-	PIM	PP	SH	G۷
Dany Heatley	77	21:57	41	48	89	-8	58	19	1	
Vyacheslav Kozlov	79	20:01	21	49	70	-10	66	9	1	:
lya Kovalchuk	81	19:27	38	29	67	-24	57	9	0	
Marc Savard CG	Y 10	14:41	1	2	3	-3	8	0	0	
AT		19:50	16	31	47	-11	77	6	0	
TOTA	L 67	19:03	17	33	50	-14	85	6	0	
Patrik Stefan	71	16:50	13	21	34	-10	12	3	0	
Yannick Tremblay	75	21:45	8	22	30	-27	32	5	0	
Shawn McEachern	46	19:18	10	16	26	-27	28	4	1	
Tony Hrkac	80	16:06	9	17	26	-16	14	2	0	
Frantisek Kaberle	79	21:57	7	19	26	-19	32	3	1	
Andy Sutton	53	18:00	3	18	21	-8	114	1	1	
_ubos Bartecko	37	12:31	7	9	16	3	8	0	0	
Daniel Tjarnqvist	75	21:53	3	12	15	-20	26	1	0	
Brad Tapper	35	13:03	10	4	14	2	23	1	0	
Dan Snyder*	36	10:54	10	4	14	-4	34	0	1	
Chris Tamer	72	15:41	1	9	10	-10	118	0	0	
Jeff Cowan	66	8:24	3	5	8	-15	115	0	0	
Per Svartvadet	62	11:46	1	7	8	-11	8	0	0	
Mark Hartigan*	23	10:52	5	2	7	-8	6	1	0	
Jeff Odgers	74	7:48	2	4	6	-13	171	0	0	
Kamil Piros*	3	17:05	3	2	5	4	2	0	0	
Mike Weaver*	40	18:38	0	5	5	-5	20	0	0	
Kirill Safronov*	32	15:02	2	2	4	-10	14	0	0	
Pasi Nurminen	52	54:55	0	3	3	0	4	0	0	
Yuri Butsayev	16	12:05	2	0	2	-5	8	0	0	
Joe DiPenta*	3	15:47	1	1	2	3	0	0	0	
Garnet Exelby*	15	18:04	0	2	2	0	41	0	0	
Francis Lessard*	18	5:40	0	2	2	1	61	0	0	
Ben Simon*	10	9:25	0	1	1	0	9	0	0	
Frederic Cassivi	2	61:30	0	0	0	0	0	0	0	
Kurtis Foster*	2	11:06	0	0	0	-2	0	0	0	
Simon Gamache*	2	12:37	0	0	0	-1	2	0	0	
Jeff Farkas*	3	13:32	0	0	0	-1	0	0	0	
Jwe Krupp	4	15:19	0	0	0	-2	10	0	0	
Zdenek Blatny*	4	10:31	0	0	0	-1	0	0	0	
J.P. Vigier	13	14:07	0	0	0	-13	4	0	0	
Byron Dafoe	17	52:38	0	0	0	0	0	0	0	
Milan Hnilicka	21	52:23	0	0	0	0	2	0	0	

Goaltender	GPI	MINS	AVG	W	L	Т	EN	SO	SV %
Pasi Nurminen	52	2856	2.88	21	19	5	6	2	.906
Milan Hnilicka	21	1097	3.56	4	13	1	0	0	.893
Byron Dafoe	17	895	4.36	5	11	1	0	0	.862
Frederic Cassivi	2	123	5.37	1	1	0	0	0	.810
TOTALS	82	4993	3.41	31	44	7	6	2	.890

TRADED / WAIVED PLAYERS

Player	GP	G	Α	PTS	+/-	PIM	PP	SH	GW
Pascal Rheaume	56	4	9	13	-8	24	0	2	1
Richard Smehlik	43	2	9	11	-4	16	0	0	0
Chris Herperger	27	4	1	5	-11	7	0	0	0
Tomi Kallio	5	0	2	2	-2	4	0	0	0

*Indicates rookie status

RESULTS: 33-37-8-4

FINAL INDIVIDUAL STATISTICS

	_	_			_									
Date Oct. 9	Opponent vs. CBJ	Score 2-1	Result	Player	GP			A 46	PTS	+/-	PIM	PP	SH	GW
Oct. 11	@ WSH	4-3	W	Ilya Kovalchuk	81			46	87	-10	63	16	1	6
Oct. 14	vs. NYI	2-2	T	Shawn McEachern	82			38	55	5	76	5	1	3
Oct. 16 Oct. 18	@ NYR vs. CHI	0-0 7-2	T W	Vyacheslav Kozlov	76			32	52	-12	74	6	0	1
Oct. 21	@ TB	2-3	L (OT)	Marc Savard	45			33	52	-8	85	6	1	3
Oct. 23	vs. NSH	4-2	W	Patrik Stefan	82			26	40	-7	26	3	2	2
Oct. 25	vs. FLA	2-3	L	Randy Robitaille	69			26	37	-12	20	5	0	2
Oct. 27 Oct. 30	@ TOR @ MIN	3-2 2-3	W L	Ronald Petrovicky	78			15	31	-9	123	0	0	1
Oct. 31	@ WSH	1-2	Ĺ	Frantisek Kaberle	67			26	29	2	30	2	0	1
Nov. 2	vs. SJ	2-2	T	Dany Heatley	31			12	25	-8	18	5	0	3
Nov. 5	@ BUF	7-4 2-4	W	Serge Aubin	66			15	25	0	73	1	0	2
Nov. 7 Nov. 8	@ CBJ @ NYI	4-3	W	Andy Sutton	65			13	21	0	94	7	1	1
Nov. 11	vs. OTT	3-5	Ľ	Daniel Tjarnqvist	68			15	20	-4	20	0	2	1
Nov. 13	@ CAR	1-5	L	J.P. Vigier	70			8	18	-18	22	2	2	3
Nov. 15 Nov. 16	@ PHI vs. FLA	0-4 5-2	L W	Ivan Majesky	63			7	10	-7	76	0	0	0
Nov. 19	vs. FLA vs. BOS	5-4	W	Yannick Tremblay	38			8	10	-13	13	1	0	1
Nov. 21	@ FLA	6-3	W	Garnet Exelby*	71			9	10	-10	134	0	0	0
Nov. 23	vs. PHX	1-0	W	Chris Tamer	38			5	7	-9	55	0	0	1
Nov. 25 Nov. 27	vs. OTT vs. TOR	3-6 1-3	L	Brad Larsen COL	. 26	7:41	2	2	4	2	11	0	0	0
Nov. 29	vs. TB	2-1	W	ATL	. 6	13:39	0	0	0	-2	2	0	0	0
Dec. 1	@ PIT	3-4	L	TOTAL	. 32	8:48	2	2	4	0	13	0	0	0
Dec. 3	vs. BOS	4-6	L	Shawn Heins	17	13:52	. 0	4	4	-1	16	0	0	0
Dec. 5 Dec. 6	vs. ANA @ FLA	6-2 4-3	W	Zdenek Blatny*	16	10:26	3	0	3	0	6	0	0	0
Dec. 10	vs. LA	4-3	W	Ben Simon	52	6:04	3	0	3	-10	28	0	0	0
Dec. 12	vs. PIT	6-3	W	Tommi Santala*	33	10:07	1	2	3	-7	22	0	0	1
Dec. 13	@ NYI	0-4	L	Francis Lessard*	62	4:27	1	1	2	-5	181	0	0	0
Dec. 16 Dec. 18	vs. WSH vs. NJ	0-5 0-3	L L	Pasi Nurminen	64	58:24	. 0	2	2	0	35	0	0	0
Dec. 20	@ PIT	7-4	w	Kip Brennan* LA	18			0	1	-1	79	0	0	0
Dec. 21	vs. PHI	4-1	W	ATL			0	0	0	0	17	0	0	0
Dec. 26	vs. TB	3-1 2-5	W	TOTAL	23	4:42	. 1	0	1	-1	96	0	0	0
Dec. 28 Dec. 29	@ OTT vs. MTL	1-2	Ĺ	Brian Swanson	2		0	1	1	0	0	0	0	0
Dec. 31	@ DET	5-6	L (OT)	Kurtis Foster*	3			1	1	0	0	0	0	0
Jan. 3	@ MTL	1-5	L	Karl Stewart*	5			1	1	0	4	0	0	0
Jan. 8 Jan. 10	@ DAL @ SJ	1-2 2-5	L L	Kyle Rossiter* FLA				0	0	-1	7	0	0	0
Jan. 10	@ PHX	1-1	Ť	ATL				1	1	1	0	0	0	0
Jan. 14	vs. MTL	1-2	Ĺ	TOTAL				1	i	0	7	0	0	0
Jan. 16	vs. CAR	3-4	L	Daniel Corso	. 7			1	i	-2	0	0	0	0
Jan. 18 Jan. 20	@ CAR vs. BUF	5-2 4-1	W	Derek MacKenzie*	12			i	i	0	10	0	0	0
Jan. 20 Jan. 22	vs. COL	1-1	T	Tomas Kloucek NSH				1	i	3	10	0	0	0
Jan. 24	vs. NYI	0-3	L	ATL				0	0	-8	25	0	0	0
jan. 25	@ NJ	2-3	Ļ	TOTAL				1	1	-5	35	0	0	0
Jan. 28 Jan. 30	vs. STL vs. TOR	1-1 1-4	T L	Mike Weaver	. 42			0	0	-5 -1	0	0	0	0
Jan. 31	@ TB	2-5	Ĺ		4		-	0	0	0	0	0	0	0
Feb. 3	@ BOS	4-5	L	Kari Lehtonen*	18			0	0	0	2	0	0	0
Feb. 5	vs. PHI	1-5	L	Byron Dafoe	24		-	-	0	-	_	-	0	0
Feb. 10 Feb. 11	@ CGY @ EDM	2-5 1-5	L L	Bill Lindsay	24	5:55	0	0	U	-6	25	0	U	0
Feb. 13	@ VAN	4-1	w											
Feb. 16	@ BUF	2-7	L											
Feb. 17	@ MTL	4-1	W							_				
Feb. 19 Feb. 21	@ OTT @ PHI	3-2 4-5	W L				\VG	W	L	<u>T</u>		SC		SV%
Feb. 25	vs. TB	2-4	Ĺ	Kari Lehtonen*	4		1.25	4	0	0			1	.953
Feb. 27	@ NJ	3-2	W	Pasi Nurminen	64		2.77	25	30	7			3	.904
Feb. 29	vs. NYR	3-2	W	Byron Dafoe TOTALS	18 82		3.14 2.92	4 33	11 41	1			0 4	.898 .899
Mar. 2 Mar. 5	@ NYR vs. CAR	4-3 2-3	W L (OT)	TOTALS	82	4989	2.92	33	41	ŏ	14		4	.899
Mar. 6	@ BOS	2-2	T (01)											
Mar. 9	vs. NYR	0-2	L											
Mar. 12	@ CAR	2-4 5-2	L W											
Mar. 13 Mar. 15	vs. WSH vs. CAR	5-2 1-0	W	TRADED / WAIVED PLA										
Mar. 17	vs. BUF	3-4	L (OT)	Player	GP	G	Α	PTS	+/-	PIM		SI		GW
Mar. 19	vs. FLA	3-2	W	Jeff Cowan	58	9	15	24	2	68	1	-	0	1
Mar. 20 Mar. 24	@ WSH	2-2 3-2	T W	Jean-Luc Grand-Pierre	27	2	2	4	-7	26	0		1	0
Mar. 24 Mar. 26	vs. WSH vs. NJ	3-2 0-5	L VV	Simon Gamache	2	0	1	1	0	0	0		0	0
		3-0	W		14		1	1	-3	4			0	0
Mar. 27	@ FLA		VV	Kamil Piros	14	0								
	@ FLA @ TOR vs. PIT	2-4 2-3	L L	*Indicates rookie status	14	U	- 1	- 1	-3	4	. 0		U	U

RESULTS: 41-33-8

Date Opponent Score Result @ FLA @ WSH Oct. 5 0-2 Oct. 7 7-3 W Oct. 8 vs. WSH 8-1 W Oct. 12 vs. MTL 0-2 Ĺ Oct. 14 vs. TOR 1-9 Oct. 15 @ NYR 1-5 Oct. 20 vs. TB 0-6 Oct. 22 vs. NJ 4-3 W Oct. 25 @ NYI 3-4 L Oct. 27 @ PIT 5-7 L Oct. 29 vs. TB 2-3 @ TB @ WSH W Nov. 1 6-4 Nov. 4 2-3 SOL @ PHI 3-4 Nov. 5 Nov. 9 vs. PIT 5-0 W Nov. 11 vs. TB 5-2 W Nov. 12 @ CAR 9-0 w Nov. 16 vs. NYI 3-7 @ PHI 6-5 OTW Nov. 18 @ TOR @ MTL 1-5 Nov 19 2-3 SOL Nov. 22 vs. NYR Nov. 24 3-6 7-4 w Nov 26 vs FIA @ CAR 5-2 Nov. 27 W vs. CAR OTL 3-4 Nov. 29 vs. TOR Dec 1 0-4 @ ANA @ PHX 1-2 Dec 3 Dec. 5 2-5 @ SJ 3-5 L W Dec. 6 vs. CBJ 5-2 Dec 9 vs. CHI 4-5 Dec 11 SOL vs. DET 7-6 Dec. 13 W OTW Dec. 15 @ NJ 2-3 vs. FLA Dec 17 2-1 W Dec. 22 vs. WSH 5-6 SOL Dec. 23 @ NJ 1-0 W Dec. 26 vs. MTL 4-0 W OTL Dec. 28 vs. PHI 3-4 Dec. 30 @ BUF 1-4 Jan. 1 @ WSH 5-2 W Jan. 2 vs. OTT 8-3 W Jan. 4 @ CAR 3-4 Jan. 6 vs. PIT 6-4 W Jan. 7 @ PIT 4-3 W Jan. 11 vs. NSH 4-3 SOW Jan. 13 vs. STL 2-0 W Jan. 18 @ DAL 5-2 W Jan. 19 @ LA 6-8 L Jan. 21 vs. TB 0-2 L Jan. 24 vs. BOS 2-3 Jan. 26 vs. CAR 1-5 L Jan. 28 @ CAR 1-4 L Jan. 31 vs. BUF 2-5 2-5 Feb. 3 @ FLA Feb. 4 vs. FLA 6-4 W Feb. 7 @ TOR 1-4 @ OTT Feb. 9 2-1 Feb. 11 2-1 SOW Mar. 1 @ BUF 4-2 W @ BOS Mar. 2 2-3 Mar. 4 vs. WSH 3-2 OTW vs. FLA 4-3 SOW Mar. 6 Mar. 8 vs. NYR 3-2 SOW Mar. 10 vs. OTT 1-3 OTW Mar. 12 @ NYR 3-2 vs. NYI 4-2 Mar. 16 W vs. PHI 2-4 Mar. 18 Mar. 20 vs. BUF 5-0 w @ BOS Mar 21 5-4 SOW Mar. 23 vs. NJ 6-5 OTW @ NYI 1-5 3-4 Mar. 25 Mar 30 @ TB vs. CAR 5-2 w Apr. 1 Apr. 3 @ OTT 4-6 L W @ FLA 5-2 Apr 5 2-3 SOL Apr. 6 @ TB 5-2 vs. CAR Apr. 8 W 6-2 W Apr. 11 @ TB vs. WSH 5-3 w Apr. 13 vs. BOS Apr. 15 4-3 W @ WSH Apr. 17 4-6 OTL Apr. 18 @ FLA 1-2

FINAL INDIVIDUAL STATISTICS

Player	GP	ATOI	G	Α	PTS	+/-	PIM	PP	SH	GW
Ilya Kovalchuk	78	22:22	52	46	98	-6	68	27	0	7
Marc Savard	82	20:30	28	69	97	7	100	14	1	4
Marian Hossa	80	21:41	39	53	92	17	67	14	7	7
Vyacheslav Kozlov	82	17:46	25	46	71	14	33	8	0	1
Peter Bondra	60	15:56	21	18	39	-3	40	8	0	1
Jaroslav Modry	79	20:47	7	31	38	-9	76	5	0	2
Greg de Vries	82	22:00	7	28	35	1	76	3	0	2
Scott Mellanby	71	13:24	12	22	34	5	55	3	0	3
Bobby Holik	64	17:30	15	18	33	-6	79	5	0	0
Niclas Havelid	82	24:25	4	28	32	9	48	2	0	0
Andy Sutton	76	21:04	8	17	25	13	144	2	1	3
Patrik Stefan	64	13:49	10	14	24	3	36	2	0	3
Serge Aubin	74	11:05	7	17	24	-4	79	1	0	0
Jim Slater*	71	10:05	10	10	20	1	46	1	0	0
Ronald Petrovicky	60	11:53	8	12	20	-8	62	2	0	2
Steve McCarthy AT	TL 16	16:44	7	3	10	0	8	2	0	0
VA	N 51	13:16	2	4	6	3	43	0	0	0
TOTA	AL 67	14:06	9	7	16	3	51	2	0	0
Brad Larsen	62	10:58	7	8	15	-3	21	0	3	1
J.P. Vigier	41	14:21	4	6	10	-4	40	1	1	0
Garnet Exelby	75	15:40	1	9	10	11	75	0	0	0
Eric Boulton	51	4:54	4	5	9	-4	87	0	0	0
Shane Hnidy	66	10:14	0	3	3	1	33	0	0	0
Ramzi Abid	6	8:10	0	2	2	1	6	0	0	0
Michael Garnett*	24	52:58	0	2	2	0	0	0	0	0
Braydon Coburn*	9	7:43	0	1	1	-2	4	0	0	0
Derek MacKenzie*	11	6:32	0	1	1	0	8	0	0	0
Kari Lehtonen*	38	56:59	0	1	1	0	4	0	0	0
Tomas Kloucek	1	3:14	0	0	0	0	2	0	0	0
Scott Barney	3	6:44	0	0	0	-1	0	0	0	0
Steve Shields	5	53:13	0	0	0	0	0	0	0	0
Francis Lessard	6	2:33	0	0	0	-2	0	0	0	0
Mark Popovic*	7	11:04	0	0	0	-5	0	0	0	0
Karl Stewart*	8	5:40	0	0	0	-3	15	0	0	0
Adam Berkhoel*	9	52:36	0	0	0	0	0	0	0	0

Goaltender	GPI	MINS	AVG	W	L	ОТ	EN	so	SV%
Mike Dunham	17	779	2.77	8	5	2	1	1	.893
Kari Lehtonen*	38	2166	2.94	20	15	0	3	2	.906
Michael Garnett*	24	1271	3.45	10	7	4	2	2	.885
Adam Berkhoel*	9	473	3.81	2	4	1	0	0	.882
Steve Shields	5	266	4.29	1	2	1	0	0	.853
TOTALS	82	4986	3.25	41	33	8	6	6	.891

(Mike Dunham and Adam Berkhoel shared a shutout vs. Car. on Nov. 12, 2005)

TRADED / WAIVED PLAYERS

Player	GP	G	Α	PTS	+/-	PIM	PP	SH	GW
Chris Kunitz*	2	0	0	0	-3	2	0	0	0
Rico Fata	6	0	1	1	-2	4	0	0	0

*Indicates rookie status

RESULTS: 43-28-11

Date Opponent Score Result Oct. 5 vs. TB 2-3 SOL Oct. 7 vs. FLA 6-0 W Oct. 9 @ TB 1-0 W Oct. 11 vs. BOS 4-1 W Oct. 13 vs. CAR Oct. 14 @ WSH 4-3 OTW Oct. 19 vs. WSH 4-3 SOW Oct. 21 vs. FLA 4-2 W Oct. 23 @ FILA 6-3 Oct. 25 @ CAR 4-5 OTL Oct. 26 @ PHI 2-3 SOL @ BUF @ TOR 5-4 SOW Oct. 28 Oct. 30 2-4 Nov. 1 vs. CAR 2-5 Nov. 3 @ WSH 4-3 W @ NYI Nov. 4 4-1 W Nov. 6 vs. BOS 5-3 w Nov. 8 vs. OTT 5-4 W Nov. 10 vs. NYR 2-5 Ĺ @ TB 2-5 L Nov 11 3-5 Nov. 17 vs. DAL @ MTL 1-3 4-2 Nov. 18 @ WSH @ TB w Nov 22 2-3 Nov. 24 OTL vs. FLA 1-0 W Nov. 25 @ NYR Nov. 28 5-4 OTW Nov. 20 vs TOR 5-0 W @ FLA Dec. 2 3-1 w @ TOR Dec. 5 Dec. 7 5-2 W 0-8 @ TB OTL Dec 9 vs. PIT 3-4 1-2 Dec. 13 vs. ANA OTL Dec. 15 vs. WSH 2-3 Dec. 16 @ NYI 0-6 Dec. 19 @ NJ 4-3 SOW 4-3 Dec. 21 vs. PIT SOW Dec. 23 vs. NJ 5-2 W Dec. 26 vs. TB 2-1 W @ PIT @ BUF Dec. 27 4-2 W Dec. 30 1-4 Jan. 1 @ OTT 3-2 OTW Jan. 2 @ MIN 1-5 OTL Jan. 5 vs. PHX 4-5 Jan. 6 @ WSH 2-3 OTL Jan. 9 @ MTL 2-4 L @ NJ @ CAR Jan. 12 1-2 Jan. 13 4-3 SOW Jan. 16 vs. LA 6-2 W Jan. 18 vs. MTL 1-4 Jan. 20 @ NYR 3-1 W Jan. 26 vs. NYI 5-4 OTW Jan. 28 vs. PHI 1-2 Jan. 30 vs. NJ 5-4 SOW 2-5 Feb. 1 vs. NYI L Feb. 3 vs. PHI 2-5 vs. BUF 3-4 SOL Feb. 6 Feb. 8 @ COL @ VAN 6-3 W Feb. 10 2-3 L Feb. 11 @ EDM 1-5 Feb. 13 @ CGY Feb. 17 @ OTT @ CAR 3-5 3-1 w Feb. 20 Feb. 22 vs. TB 4-5 OTL Feb. 24 vs. CAR 1-4 @ BOS w Feb. 26 3-2 vs. OTT 4-2 w Mar. 2 vs. CAR 3-1 W Mar. 4 Mar. 6 vs. FLA 4-2 W vs. MTL 5-2 W Mar 8 @ FLA 2-3 Mar.10 vs. WSH 4-2 2-3 Mar. 12 W @ PHI Mar 15 vs. NYR Mar. 16 2-1 w OTW vs. BUF 4-3 Mar. 18 vs. SJ 1-5 Mar 22 @ PIT @ FLA Mar. 24 1-2 2-3 SOL Mar. 28 vs. TOR OTW 3-2 3-2 Mar. 29 Mar 31 @ BOS W 2-3 4-1 Apr. 4 vs. WSH L Apr. 6 @ CAR w SOW Apr. 7 vs. TB 3-2

FINAL INDIVIDUAL STATISTICS

Player		GP	ATOI	G	Α	PTS	+/-	PIM	PP	SH	GW
Marian Hossa		82	21:40	43	57	100	18	49	17	35	
Vyacheslav Koz	lov	81	20:29	28	52	80	9	36	8	0	8
Ilya Kovalchuk		82	21:31	42	34	76	-2	66	18	0.7	7
Keith Tkachuk	ATL	18	17:41	7	8	15	8	34	2	0	3
	STL	61	17:25	20	23	43	3	92	8	0	1
	TOTAL	79	17:29	27	31	58	11	126	10	0	4
Alexei Zhitnik	ATL	18	25:49	2	12	14	4	14	2	0	1
	NYI	30	21:37	2	9	11	13	40	0	0	1
	PHI	31	25:30	3	10	13	-16	38	1	0	0
	TOTAL	79	24:06	7	31	38	1	92	3	0	2
Scott Mellanby		69	13:43	12	24	36	-9	63	5	0 2	2
Eric Belanger	ATL	24	19:28	9	6	15	0	12	1	0	0
•	CAR	56	14:51	8	12	20	-2	14	3	0	1
	TOTAL	80	16:14	17	18	35	-2	26	4	0	1
Jon Sim		77	11:44	17	12	29	-1	60	2 (1	
Bobby Holik		82	15:56	11	18	29	-3	86	2	11	
Greg de Vries		82	22:14	3	21	24	-3	66	0	00	
Steve Rucchin		47	18:20	5	16	21	-4	14	1	0 1	
Niclas Havelid		77	25:16	3	18	21	-2	52	1	0 1	
Pascal Dupuis	ATL	17	16:43	3	2	5	-6	4	0	0	1
	MIN	48	15:07	10	3	13	-7	38	2	2	0
	NYR	6	15:29	1	0	1	-4	0	0	0	0
	TOTAL	71	15:32	14	5	19	-17	42	2	2	1
Jim Slater		74	10:13	5	14	19	8	62	0	20	
Steve McCarthy	/	46	15:17	4	12	16	4	24	3	0	0
Andy Sutton		55	19:27	2	14	16	6	76	0	10	
Brad Larsen		72	12:22	7	6	13	-11	39	0	20	
J.P. Vigier		72	10:59	5	8	13	0	27	0	00	
Shane Hnidy		72	15:38	5	7	12	15	63	0	1 1	
Garnet Exelby		58	17:59	2	8	10	2	56	0	1 0)
Eric Boulton		45	6:16	3	4	7	2	49	0	00	
Jason Krog	ATL	14	13:57	1	3	4	3	6	0	0	0
	NYR	9	9:57	2	0	2	2	4	0	0	1
	TOTAL	23	11:48	3	3	6	5	10	0	0	1
Johan Hedberg		21	50:20	0	1	1	0	6	0		0
Kari Lehtonen		68	57:51	0	1	1	0	6	0	0.0	
Mark Popovic*		3	10:14	0	1	1	1	0	0	0	0
Derek MacKenz	rie	4	4:59	0	0	0	1	0	0	0	0
Darren Haydar	-	4	8:01	0	0	0	0	0	0	0	0

Goaltender	GPI	MINS	AVG	W	L	T	EN	SO	SV%
Kari Lehtonen	68	3934	2.79	34	24	9	5	4	.912
Johan Hedberg	21	1057	2.89	9	4	2	2	0	.898
TOTALS	82	5015	2.88	43	28	11	7	4	.907

Player	GP	G	Α	PTS	+/-	PIM	PP	SH	GW
Braydon Coburn*	29	0	4	4	1	30	0	0	0
Denis Hamel	3	1	0	1	0	0	0	0	0
Niko Kapanen	60	4	9	13	-12	20	1	0	0
Glen Metropolit	57	12	16	28	9	20	4	0	2
Vitaly Vishnevski	52	3	9	12	-5	31	0	0	0

^{*}Indicates rookie status

RESULTS: 34-40-8

Date	Opponent	Score	Result
Oct. 5 Oct. 6	vs. WSH @ TB	1-3 2-5	L L
Oct. 0	WE OTT	1-3	Ĺ
Oct. 10 Oct. 11	vs. OTT @ BUF	1-3 0-6	Ĺ
Oct. 13	vs. NJ	5-6 0-4	Ĺ
Oct. 16 Oct. 18	@ PHI	0-4	Ĺ
Oct. 18	vs NYR	5-3	W
Oct. 18 Oct. 20 Oct. 23 Oct. 25 Oct. 27 Oct. 30	@ TB @ TOR	2-6	L
Oct. 23	@ TOR	5-4	SOW
ot. 25	@ NSH	0-3 3-2	L
oct. 27	@ CHI	3-2	W
lov. 1	@ MTL @ OTT	3-2 4-6	SOW
Nov. 3	@ TB	6-4	W
lov. 6	vs. WSH	6-4 2-1 4-1	OTW
Nov. 6 Nov. 9	@ FI A	4-1	W
lov. 10	vs. CAR	3-5	L
Nov. 13	vs. CAR vs. FLA	3-2 3-0	OTW
lov. 16	@ CAR vs. TB @ WSH	3-0	W
lov. 19	vs. TB	4-3 5-1	OTW
Nov. 21	@ WSH	5-1	W L
NOV. 23	vs. NJ @ PIT	0-3 0-5	L
Nov. 16 Nov. 19 Nov. 21 Nov. 23 Nov. 24 Nov. 29	vs. TOR	2-4	L L
ec 1	@ NYI	4-0	W
Dec. 1 Dec. 2	@ NJ	2-3	SOL
Dec. 5 Dec. 7 Dec. 8	vs. NYI	4-3 4-2 3-6 3-5	SOW
Dec. 7	vs. NYR @ WSH	4-2	W
Dec. 8	@ WSH	3-6	L
Jec. 12	vs. BOS vs. TOR	3-5	L
Dec. 14	vs. TOR	0-4 3-7	L
Dec. 15	@ OTT vs. TB vs. OTT	3-7	L
Dec. 18 Dec. 20	VS. IB	6-2	W
Dec. 20	vs. OTT	3-2	SOW
Dec. 23	vs. MTL @ STL	3-2	OTW
Dec. 26	@ CBJ	3-2 3-2 3-2 0-2	L
Dec. 22 Dec. 23 Dec. 26 Dec. 27	vs FLA	3-5	L
Dec. 29 Dec. 31 Jan. 2	vs. BOS @ BOS	5-0	W
Dec. 31	@ BOS	2-5 5-4	L
Jan. 2	@ CAR	5-4	OTW
Jan. 4 Jan. 6	vs. CAR	3-4 5-2	L W
Jan. 6 Jan. 8	vs. BUF vs. PHI	1-4	L
lan 10	vs. FLA	2-3	SOL
lan. 10 lan. 12 lan. 15	vs. PIT	3-2	SOW
an. 15	vs. PIT @ DET	5-1	W
an. 17	vs. MTL @ BUF	1-4 2-3 3-2 5-1 2-3 1-10 2-4 0-4 1-2 4-1 5-4	SOL
lan. 17 lan. 18	@ BUF	1-10	L
Jan. 20 Jan. 22	vs. EDM	2-4	L
Jan. 22	@ NYR	0-4	L
Jan. 24	@ NYR vs. PIT	1-2	SOL W
Jan. 30	VS. PIII	4-1 5-4	SOW
eb. 1 eb. 2	vs. BUF @ WSH	2-0	W
eb. 5	vs. PHI	2-0 2-3 1-2	Ľ
eb. 5 eb. 7	vs. PHI vs. VAN vs. TB vs. WSH	1-2	L
eh 9	vs. TB	2-1 3-2 4-3	OTW
Feb. 13 Feb. 15 Feb. 16	vs. WSH	3-2	SOW
Feb. 15	@ NJ	4-3	SOW
eb. 16	@ NYI	1-4	L
eb. 21	@ CAR	3-5 1-3 1-5 5-4 2-3	L
eb. 23 eb. 26	@ TOR @ MTL	1-3	L
eb. 28	(W IVI L	E-1	OTL
Mar. 1	vs. NYI @ BOS	2-3	SOL
Mar. 2	@ PIT	2-3	SOL
Mar. 2 Mar. 5	vs. CAR	3-6	L
Mar. 7	vs. MIN	3-2 2-3	SOW
Mar 8	(a) FLA	2-3	OTL
Var. 11	vs. COL vs. CGY	2-5	Ĺ
Mar. 11 Mar. 13 Mar. 14 Mar. 16	vs. CGY	6-4 1-4 1-3 2-3	W
Mar. 14	@ WSH	1-4	L
viar. 16	@ FLA	1-3	L
/Iar. 18	@ PHI	2-3	L
Mar. 19 Mar. 21	vs. CAR vs. WSH	3-5 3-5	L
	@ FLA	3-0	L W
Mar. 28	@ CAR	3-2 1-7	W
Лаг. 31	@ TB	2-0	w
Mar. 27 Mar. 28 Mar. 31 Apr. 1	vs. FLA	2-0 2-3	Ĺ
Apr. 5	vs. FLA vs. TB	4-1	L

FINAL INDIVIDUAL STATISTICS

Player		GP	ATOI	G	Α	PTS	+/-	PIM	PP	SH	GW
Ilya Kovalchuk		79	21:30	52	35	87	-12	52	16	2	4
Mark Recchi	ATL	53	18:23	12	28	40	-16	20	5	0	0
	PIT	19	16:24	2	6	8	-2	12	2	0	0
T	OTAL	72	17:52	14	34	48	-18	32	7	0	0
Eric Perrin		81	17:49	12	33	45	-5	26	2	2	0
Vyacheslav Kozlov	/	82	15:56	17	24	41	-10	26	5	0	4
Tobias Enstrom*		82	24:28	5	33	38	-5	42	4	0	0
Todd White		74	18:25	14	23	37	-12	36	6	1	4
Colby Armstrong	ATL	18	18:01	4	7	11	-2	6	1	0	1
	PIT	54	15:24	9	15	24	6	50	0	0	2
T	OTAL	72	16:03	13	22	35	4	56	1	0	3
Bobby Holik		82	15:58	15	19	34	-14	90	3	0	3
Erik Christensen	ATL	10	16:57	2	2	4	-7	2	0	0	0
	PIT	49	12:36	9	11	20	-3	28	2	0	0
T	OTAL	59	13:20	11	13	24	-10	30	2	0	0
Chris Thorburn		73	8:56	5	13	18	-4	92	0	0	1
Bryan Little*		48	15:36	6	10	16	-2	18	2	0	1
Niclas Havelid		81	20:30	1	13	14	2	42	0	0	0
Jim Slater		69	10:23	8	5	13	-10	41	0	2	0
Ken Klee		72	20:02	1	9	10	-5	60	0	0	0
Eric Boulton		74	7:26	4	5	9	-10	127	0	0	0
Alexei Zhitnik		65	19:01	3	5	8	-8	58	0	0	1
Darren Haydar		16	11:45	1	7	8	4	2	0	0	0
Garnet Exelby		79	18:53	2	5	7	-21	85	0	0	0
Steve McCarthy		55	15:47	1	6	7	-23	48	0	0	0
Colin Stuart*		18	12:19	3	2	5	2	6	0	1	1
Joel Kwiatkowski		18	16:44	0	5	5	-5	20	0	0	0
Brad Larsen		62	9:01	1	3	4	-17	12	0	0	0
Brett Sterling*		13	12:23	1	2	3	-2	14	0	0	0
Jordan LaVallee*		2	11:27	1	1	2	2	0	0	0	0
Mark Popovic*		33	14:28	0	2	2	-4	10	0	0	0
Kari Lehtonen		48	56:23	0	2	2	0	4	0	0	0
Kevin Doell		8	9:39	0	1	1	-2	4	0	0	0
Johan Hedberg		36	53:32	0	1	1	0	16	0	0	0
Boris Valabik*		7	16:41	0	0	0	-2	42	0	0	0
Ondrej Pavelec*		7	49:36	0	0	0	0	2	0	0	0

Goaltender	GPI	MINS	AVG	W	L	T	EN	SO	SV%
Kari Lehtonen	48	2707	2.90	17	22	5	2	4	.916
Ondrej Pavelec*	7	347	3.11	3	3	0	1	0	.905
Johan Hedberg	36	1927	3.46	14	15	3	3	1	.892
TOTALS	82	5012	3.18	34	40	8	6	5	.904

Player	GP	G	Α	PTS	+/-	PIM	PP	SH	GW
Marian Hossa	60	26	30	56	-14	30	8	2	4
Pascal Dupuis	62	10	5	15	-4	24	0	3	1

^{*}Indicates rookie status

RESULTS: 35-41-6

Date Opponent Score Result Oct. 10 vs. WSH Oct. 11 @ FLA 2-3 OTL Oct. 14 vs. MIN 2-4 Oct. 16 vs. NJ 0-1 Oct. 18 vs. BUF 3-2 SOW Oct. 21 @ TB 2-3 OTL Oct. 24 @ DET 3-5 Oct. 25 @ BOS 4-5 Oct. 28 vs. PHI 0-7 L Oct. 30 @ NYR 2-3 L Nov. 1 @ NJ 1-6 W Nov. 2 vs. FLA 5-3 Nov. 6 vs. NYI 4-3 OTW Nov. 7 @ BUF 5-4 @ CAR Nov. 9 5-2 W Nov. 14 vs. CAR 3-2 W Nov. 16 @ PHI 3-4 vs. PIT Nov. 20 2-3 Nov. 22 vs. CBJ 0-2 L @ TOR @ WSH w 6-3 Nov 25 Nov. 26 3-5 vs. NSH OTL Nov. 28 3-4 2-4 Nov 30 vs STI @ MTL Dec. 2 4-5 @ OTT Dec. 3 1-5 Dec 6 @ NYI 5-1 W vs. NYR Dec. 10 2-3 OTI vs. BOS 3-7 Dec. 12 @ BOS 2-4 Dec. 13 @ OTT 4-1 w Dec. 16 L W 3-6 Dec. 18 vs. PIT vs. TB 4-3 Dec. 20 Dec. 22 vs. TOR 2-6 L @ NYI Dec. 23 4-2 W Dec. 26 vs. CAR 4-5 L vs. BOS 1-2 Dec. 28 Dec. 30 @ TOR 3-4 1-3 OTL @ CAR Dec. 31 Jan. 2 vs. VAN 4-3 SOW Jan. 4 vs. TB 1-4 Jan. 6 @ PIT 1-3 @ NJ @ FLA Jan. 8 4-0 W Jan. 10 4-8 L Jan. 14 vs. OTT 2-3 Jan. 16 vs. TOR 4-3 OTW Jan. 17 @ NSH 7-2 W Jan. 20 vs. MTL 4-2 W Jan. 21 @ PHI 3-5 L @ DAL 0-2 Jan. 27 L Jan. 29 vs. NYI 4-5 L Jan. 31 @ CAR 0-2 Feb. 3 @ NYR 2-1 SOW Feb. 6 vs. NJ 1-5 vs. PHI Feb. 8 2-3 Feb. 10 @ TB 3-1 W vs. CHI 1-3 Feb. 11 Feb. 15 @ ANA 8-4 Feb. 16 @ LA 7-6 SOW Feb. 19 @ PHX 3-4 SOL Feb. 21 @ SJ 1-3 Feb. 24 vs. COL 4-3 W Feb. 26 @ WSH 3-4 5-3 W Feb. 28 vs. CAR Mar. 3 vs. FLA 3-4 Ĺ w Mar. 6 vs. MTL 2-0 5-2 w Mar. 8 vs. CGY @ COL 3-0 Mar. 10 W Mar. 12 @ EDM 4-3 OTW @ BUF 4-3 Mar 14 SOW vs. WSH 5-1 W Mar. 16 @ PIT Mar. 17 2-6 3-6 Mar 20 vs DFT SOW Mar. 21 @ TB @ MTL 4-3 3-6 Mar. 24 SOW Mar 26 vs NYR 5-4 vs. OTT 6-3 W Mar 28 3-2 OTW Apr. 1 vs. BUF 3_1 Apr. 3 @ FLA W @ WSH 4-6 Apr. 5 Apr. 7 vs. WSH 2-4 L 2-3 Apr. 9 vs. FLA Apr. 11 vs. TB 6-2 W

FINAL INDIVIDUAL STATISTICS

Player	GP	ATOI	G	Α	PTS	+/-	PIM	PP	SH	GW
Ilya Kovalchuk	79	21:48	43	48	91	-12	50	12	0	6
Vyacheslav Kozlov	82	17:14	26	50	76	-14	44	12	0	3
Todd White	82	18:03	22	51	73	-9	24	12	1	0
Bryan Little	79	16:55	31	20	51	-5	24	12	0	4
Rich Peverley A	ATL 39	18:49	13	22	35	16	18	2	1	5
N	SH 27	12:07	2	7	9	-3	15	0	0	0
TOT	AL 66	16:05	15	29	44	13	33	2	1	5
Colby Armstrong	82	15:09	22	18	40	5	75	3	0	2
Ron Hainsey	81	22:22	6	33	39	-16	32	4	0	0
Tobias Enstrom	82	23:31	5	27	32	14	52	2	1	1
Marty Reasoner	79	15:18	14	16	30	11	36	0	1	2
Eric Perrin	78	14:10	7	16	23	-2	36	1	1	0
Zach Bogosian*	47	18:06	9	10	19	11	47	2	1	1
Jim Slater	60	11:14	8	10	18	0	52	0	2	0
Chris Thorburn	82	9:35	7	8	15	-10	104	0	0	1
Eric Boulton	76	7:32	3	10	13	-3	176	0	0	0
Nathan Oystrick*	53	15:44	4	8	12	-2	50	0	0	0
Joey Crabb*	29	12:12	4	5	9	-2	28	0	1	1
Colin Stuart	33	12:28	5	3	8	3	18	0	3	0
Garnet Exelby	59	16:43	0	7	7	-2	120	0	0	0
Anssi Salmela* A	ATL 9	17:31	1	2	3	0	2	1	0	0
N	JD 17	15:10	0	3	3	1	6	0	0	0
TOT	AL 26	15:58	1	5	6	1	8	1	0	0
Boris Valabik*	50	15:14	0	5	5	-14	132	0	0	0
Joe Motzko	6	11:39	1	0	1	1	0	0	0	0
Brett Sterling*	6	13:53	1	0	1	-3	2	0	0	0
Clay Wilson* A	ATL 2	15:54	0	0	0	-1	0	0	0	0
C	BJ 5	9:25	0	1	1	-2	0	0	0	0
TOT	AL 7	11:16	0	1	1	-3	0	0	0	0
Kari Lehtonen	46	57:02	0	1	1	0	6	0	0	0
Grant Lewis*	1	15:29	0	0	0	0	0	0	0	0
Scott Lehman*	1	3:03	0	0	0	0	0	0	0	0
Jordan LaVallee*	2	6:39	0	0	0	-1	0	0	0	0
Spencer Machacek*	2	8:11	0	0	0	0	0	0	0	0
Ondrej Pavelec*	12	49:57	0	0	0	0	0	0	0	0
	33	52:01	0	0	0	0	2	0	0	0

Goaltender	GPI	MINS	AVG	W	L	T	EN	SO	SV%
Kari Lehtonen	46	2624	3.06	19	22	3	4	3	.911
Johan Hedberg	33	1717	3.49	13	12	3	3	0	.886
Ondrej Pavelec*	12	599	3.61	3	7	0	2	0	.880
TOTALS	82	4981	3.36	35	41	6	9	3	.896

Player	GP	G	Α	PTS	+/-	PIM	PP	SH	GW
Erik Christensen	47	5	14	19	-7	14	1	0	0
Jason Williams	41	7	11	18	-9	8	4	0	2
Niclas Havelid	63	2	13	15	4	42	0	1	0
Mathieu Schneider	44	4	11	15	-10	50	1	0	0

^{*}Indicates rookie status

SINGLE-SEASON TEAM RECORDS

SINGLE-SEASON TEAM RECORDS	
Most wins:	43, 2006-07
Most points:	97, 2006-07
Most home wins:	24, 2005-06
Most road wins:	20, 2006-07
Largest point improvement:	21, 1999-2000 to 2000-01
Most losses:	57, 1999-2000
Most home losses:	26, 1999-2000
Most road losses:	31, 1999-2000
Most ties:	12, 2000-01
Most overtime losses:	7, 2006-07
Most shootout losses:	5, 2005-06
Most goals:	281, 2005-06
Fewest goals:	170, 1999-2000
Fewest goals allowed:	243, 2003-04
Most goals allowed:	313, 1999-2000
Most shutouts:	5, 2005-06
Most shutouts by opponents:	12, 1999-2000
Fewest shutouts by opponents:	2, 2006-07
Most power play goals:	100, 2005-06
Most power play opportunities:	527, 2005-06
Fewest power play opportunities:	306, 2001-02
Most power play goals allowed:	102, 2005-06
Fewest power play goals allowed:	58, 2003-04
Most power play opportunities, opponents:	492, 2005-06
Fewest power play opportunities, opponents:	355, 2002-03
Most shorthanded goals:	13, 2005-06
Most shorthanded goals allowed:	13, 1999-2000
Fewest shorthanded goals allowed:	7, 2003-04
Most total player points:	745, 2005-06
Most total player assists:	469, 2005-06
Most shots:	2,522, 2005-06
Most shots allowed:	2,911, 2001-02
Fewest shots allowed:	2,411, 2003-04
Most total penalties:	575, 2005-06
Most minor penalties:	480, 2000-01
Most major penalties:	74, 2000-01
Most total penalty minutes:	1,505, 2003-04

THRASHERS TEAM HISTORY

Quickest goal to start second period, road:

Quickest goal into overtime, opponent:

Quickest goal to begin third period, home, opponent:

SINGLE-GAME TEAM RECORDS

:07; Hainsey and Thorburn at 7:20 and 7:27, 12/2/08 at MTL (3rd per.) Quickest back-to-back goals:

:16; Donovan and Stefan at 8:52 and 9:08, 3/10/01 at BOS Quickest back-to-back goals, first period:

Quickest back-to-back goals, second period: :26; Ferraro and Emerson at 17:29 and 17:55, 1/6/00 vs. WSH

:07; Hainsey and Thorburn at 7:20 and 7:27, 12/2/08 at MTL Quickest back-to-back goals, third period:

:59; Hainsey (two) and Thorburn at 6:28, 7:20 and 7:27, 12/2/08 at MTL (3rd per.) Quickest three goals:

4:54; Holik, Kozlov, Hossa and Petrovicky at 3:07, 6:05, 6:48 and 8:01, 12/13/05 vs. DET (2nd per.) Quickest four goals:

:08; Petrovicky, 12/20/03 at PIT Quickest goal to start game:

Quickest goal to start game, home: :17: Odgers, 11/17/00 vs. PHI Quickest goal to start game, road: :08; Petrovicky, 12/20/03 at PIT

Quickest two goals to start game: 4:07; Enstrom and Kovalchuk, 2/24/09 vs. COL Quickest three goals to start game: 5:35; Hnidy, Kovalchuk and Sim, 1/26/07 vs. NYI

:18: Kozlov. 3/31/03 at NYR

:06; 12/15/06 vs. WSH (Ovechkin)

:18; 10/31/99 vs. OTT (Hossa)

Quickest four goals to start game: 9:50; Kovalchuk, Stefan, Bondra and Havelid, 10/27/05 at PIT

Quickest goal to start second period, home: :07; Piros, 4/6/03 vs. TB

Quickest goal to start third period, home: :26; Bogosian, 1/29/09 vs. NYI

Quickest goal to start third period, road: :15; Rheaume, 1/19/02 at FLA

Quickest goal in overtime: :22; Ferraro, 12/8/00 vs. FLA

Quickest goal to start game, opponent: :15; 11/10/06 vs. NYR (Nylander) Quickest goal to start game, home, opponent: :15: 11/10/06 vs. NYR (Nylander)

Quickest goal to start, game, road, opponent: :41; 1/16/00 at NYR (Hlavac)

Quickest two goals to start game, opponent: 1:38; 1/5/01 vs. PHI (Fedotenko and Williams)

Quickest three goals to start game, opponent: 2:19; 1/5/01 vs. PHI (Fedotenko, Williams and Primeau)

Quickest goal to begin second period, home, opponent: :27; (2x), last - 11/17/02 vs. ANA (Kjelleberg)

Quickest goal to begin second period, road, opponent: :19; 10/11/08 at FLA (Weiss)

Quickest goal to begin third period, road, opponent: :17; (2x), last - 3/16/08 at FLA (Olesz)

Quickest back-to-back goals, opponent: :06; 11/10/01 at WSH (Halpern and Simon)

Latest goal in a period: 19:59; (3x), last – White, 3/10/09 at COL (2nd per.)

19:59; Kozlov, 3/2/03 at ANA (3rd per.) Latest goal in regulation game:

4:55; Savard, 12/15/05 at NJ Latest goal in overtime:

Most goals, one period: 5: (3x), last - 11/12/05 at CAR (1st per.)

5: (2x), last - 11/12/05 at CAR Most goals, first period:

Most goals, second period: 4; (7x), last - 2/15/09 at ANA

Most goals, third period: 5; 10/8/05 vs. WSH

Most goals, one period, Thrashers and opponent: 7; (2x), last - 1/21/03 vs. STL (1st per.)

SINGLE-GAME TEAM RECORDS

Most goals, first period, Thrashers and opponent:

Most goals, second period, Thrashers and opponent:

Most goals, third period, Thrashers and opponent:

Most goals, game, Thrashers and opponent:

Most goals:

Most goals, home:

Most goals, road:

Most goals, one period, opponent:

Most goals, first period, opponent:

Most goals, second period, opponent:

Most goals, third period, opponent:

Most goals, opponent:

Most goals, home, opponent:

Most goals, road game, opponent:

Largest margin of defeat:

Largest margin of defeat, home:

Largest margin of defeat, road:

Largest margin of victory:

Largest margin of victory, home:

Largest margin of victory, road:

Most consecutive goals:

Most power play goals:

Most power play goals, home:

Most power play goals, road:

Most power play goals, one period:

Most power play goals, first period:

Most power play goals, second period:

Most power play goals, third period:

Most power play chances:

Most power play chances, home:

Most power play chances, road:

Most power play chances without goal:

Most power play goals, opponent:

Most power play goals, one period, opponent:

Most power play goals, first period, opponent:

Most power play goals, second period, opponent:

Most power play goals, third period, opponent:

Most power play chances, opponent:

Most power play chances, home, opponent:

7: (2x), last - 1/21/03 vs. STL

6; (7x), last - 12/6/02 at WSH

6; (3x), last - 1/10/09 at FLA

14; 1/19/06 at LA

9; 11/12/05 at CAR

8: (2x). last - 10/8/05 vs. WSH

9; 11/12/05 at CAR

6: 3/21/00 at OTT (1st per. - Rhodes)

6; 3/21/00 at OTT (Rhodes)

5: (4x), last - 11/1/08 at NJ (Hedberg)

5; (3x), last – 1/10/09 at FLA (Lehtonen/Hedberg)

10; 1/18/08 at BUF (Lehtonen/Hedberg)

9; (2x), last - 10/14/05 vs. TOR (Garnett)

10; 1/18/08 at BUF (Lehtonen/Hedberg)

9; 3/10/00 vs. NJ (9-0)

9; 3/10/00 vs. NJ (9-0)

9; 1/18/08 at BUF (10-1)

9; 11/12/05 at CAR (9-0)

7; 10/8/05 vs. WSH (8-1)

9; 11/12/05 at CAR (9-0) 9; 11/12/05 at CAR (9-0)

5: 10/23/06 at FLA

4: (3x), last - 11/6/06 vs. BOS

5: 10/23/06 at FLA

3; (2x), last – 12/13/05 vs. DET (2nd per.)

3; 10/27/05 at PIT

3; (2x), last - 10/23/06 at FLA

2; (12x), last - 12/5/06 at TOR

15; (2x), last - 10/8/05 vs. WSH

15; (2x), last -10/8/05 vs. WSH

13: (2x). last - 11/22/05 at MTL

13; 11/22/05 at MTL

7; 10/14/05 vs. TOR

5; 10/14/05 vs. TOR (3rd per.)

3; 2/21/04 at PHI

3; 3/10/01 at BOS

5; 10/14/05 vs. TOR

16; 10/14/05 vs. TOR

16; 10/14/05 vs. TOR

THRASHERS TEAM HISTORY SINGLE-GAME TEAM RECORDS

SINGLE-GAME TEAM RECORDS

Most power play chances, road, opponent:

Most shorthanded goals:

Most shorthanded goals, one period:

Most shorthanded goals, first period:

Most shorthanded goals, second period:

Most shorthanded goals, third period:

Most consecutive games with a shorthanded goal:

Most shorthanded situations:

Most shorthanded situations, home:

Most shorthanded situations, road:

Most points, one period:

Most points, first period: Most points, second period:

Most points, third period:

Most points, one period, Thrashers and opponent:

Most points, first period, Thrashers and opponent:

Most points, second period, Thrashers and opponent:

Most points, third period, Thrashers and opponent:

Most assists, one period: Most assists, first period:

Most assists, second period:

Most assists, third period:

Most assists, one period, Thrashers and opponent:

Most assists, first period, Thrashers and opponent:

Most assists, second period, Thrashers and opponent:

Most assists, third period, Thrashers and opponent:

Most shots, period:

Most shots, first period:

Most shots, second period:

Most shots, third period:

Most shots, overtime:

Most shots, period, opponent:

Most shots, first period, opponent:

Most shots, second period, opponent:

Most shots, third period, opponent:

Most shots, overtime, opponent:

Most shots:

Most shots, home:

Most shots, road:

12; 10/15/00 at TB

2; (4x), last - 2/24/09 vs. COL

2; 11/21/03 at FLA (2nd per.)

1; (13x), last - 2/24/09 vs. COL

2; 11/21/03 at FLA

1; (18x), last - 2/15/09 at ANA

3; 2/29/04 - 3/5/04

12: (2x), last- 10/29/02 vs. LA

12; 10/29/02 vs. LA

12; 10/15/00 at TB

14; 10/8/05 vs. WSH (3rd per.)

13; (2x), last - 11/12/05 at CAR

12; (2x), last - 2/15/09 at ANA

14; 10/8/05 vs. WSH

20; 3/21/00 at OTT (1st per.)

20; 3/21/00 at OTT

17; (2x), last - 10/21/00 at OTT

16; (3x), last - 1/10/09 at FLA

9; (2x), last - 11/12/05 at CAR (1st per.)

9: 11/12/05 at CAR

8; (2x), last - 2/15/09 at ANA

9; 10/8/05 vs. WSH

13; 3/21/00 at OTT (1st per.)

13; 3/21/00 at OTT

11; (3x), last – 12/15/00 vs. STL

10; (4x), last - 1/10/09 at FLA

24; 12/16/03 vs. WSH (2nd per.)

21; 11/6/06 vs. BOS

24, 12/16/03 vs. WSH

19; (3x), last - 1/30/07 vs. NJ

10: 3/3/01 vs. FLA

24; 12/20/08 vs. TB (3rd per.)

23; 1/31/04 at TB

21; (4x), last - 10/16/08 vs. NJ

24; 12/20/08 vs. TB

10; 3/5/04 vs. CAR

45; (2x), last - 1/18/07 vs. MTL

44; (2x), last - 10/18/03 vs. CHI

45; 3/20/04 at WSH

SINGLE-GAME TEAM RECORDS

Most shots, opponent: 55; 12/18/01 at BOS

Most shots, one game, Thrashers and opponent: 86; 11/18/01 at NYR (NYR 46, ATL 40)

Most shots, one period, Thrashers and opponents: 34; 11/18/01 at NYR (ATL 17, NYR 17 – 2nd per.)

Largest margin out-shooting opponent:27; 3/20/04 at WSH (ATL 45, WSH 18)Largest margin out-shooting opponent, home:24; 11/19/02 vs. FLA (ATL 39, FLA 15)Largest margin out-shooting opponent, road:27; 3/20/04 at WSH (ATL 45, WSH 18)

Largest margin out-shooting opponent, period: 15; 4/8/06 vs. CAR (ATL 18, CAR 3 – 2nd per.)

Largest margin out-shot by opponent: 27; (2x), last – 3/21/08 vs. WSH

Largest margin out-shot by opponent, period: 21; 3/21/08 vs. WSH (WSH 23, ATL 2)

Fewest shots, period: 0; 11/3/01 at LA (1st per.)

Fewest shots, first period: 0; 11/3/01 at LA

Fewest shots, second period: 2; (3x), last – 10/5/06 vs. TB

Fewest shots, third period: 1; 10/26/99 vs. CGY

Fewest shots: 11; (2x), last – 10/5/06 vs. TB

Fewest shots, Thrashers and opponent: 36; 12/8/02 vs. EDM (EDM 21, ATL 15)

Fewest shots, period, Thrashers and opponent: 7; (2x), last – 12/1/02 vs. WSH (WSH 4, ATL 3 – 2nd per.)

Fewest shots, first period, Thrashers and opponent:

8; 3/1/03 at LA (LA 6, ATL 2)

Fewest shots, second period, Thrashers and opponent:

7; 12/1/02 vs. WSH (WSH 4, ATL 3)

Fewest shots, third period, Thrashers and opponent:

7; 3/26/01 vs. BUF (ATL 4, BUF 3)

Fewest shots, opponent: 15; 11/19/02 vs. FLA

Fewest shots, period, opponent: 2; (2x), last – 12/29/00 at NYI (3rd per.)

Fewest shots, first period, opponent: 3; (3x), last – 4/4/07 vs. WSH

Fewest shots, second period, opponent: 2; 2/2/00 at DAL
Fewest shots, third period, opponent: 2; 12/29/00 at NYI
Most penalties: 21; 3/28/08 at CAR

Most penalties, Thrashers and opponent: 35; 10/18/03 vs. CHI (CHI 22, ATL 13)

Most penalty minutes: 103; 2/11/04 at EDM

Most penalty minutes, Thrashers and opponent: 198; 2/11/04 at EDM (ATL 103, EDM 95)

Most penalties, one period: 17; 2/11/04 at EDM

Most penalties, one period, Thrashers and opponent: 33; 11/22/06 at WSH (ATL 15, WSH 18 – 3rd per.)

Most penalty minutes, one period: 103; 2/11/04 at EDM

Most penalty minutes, one period, Thrashers and opponent: 192; 2/11/04 at EDM (ATL 103, EDM 89)

Most fighting majors: 8; 1/19/02 at FLA

Fewest penalties: 1; (4x), last – 3/6/03 vs. TB

Fewest penalties, opponent: 0; 12/3/03 vs. BOS
Fewest penalties, Thrashers and opponent: 2; 4/8/00 vs. CAR

Fewest penalty minutes: 2; (4x), last -3/6/03 vs. TB

Fewest penalty minutes, opponent: 0; 12/3/03 vs. BOS
Fewest penalty minutes, Thrashers and opponent: 4; 4/8/00 vs. CAR

THRASHERS TEAM HISTORY

RALLIES AND STREAKS

Largest rally to earn a win: 4 goals, 1/4/00 vs. NJ (6-5 OT)

Largest rally to earn a tie: 4 goals, 10/21/00 at OTT

Largest rally in shootout loss: 3 goals, 12/11/05 vs. CHI

Largest lead in loss: 4 goals, 10/27/05 at PIT (Held 4-0 lead in 1st in 7-5 loss)

Largest lead in tie: 3 goals (4x), last – 3/12/02 vs. TB (4-4)

Longest winning streak, overall: 6 games, 3/6/09 to 3/16/09

Longest home winning streak: 7 games, 3/2/07 to 3/16/07

Longest road winning streak: 4 games (3x), last – 2/3/09 to 2/16/09 (4-0-0)

Longest unbeaten streak, overall: 6 games, 3/6/09 to 3/16/09 (6-0-0)

Longest unbeaten home streak: 7 games, 3/2/07 to 3/16/07 (7-0-0)

Longest unbeaten road streak: 7 games, 10/21/00 to 11/13/00 (3-0-4)

Longest shutout streak, overall: 151:55 over 4-game span from 12/22/05 to 12/28/05

Longest shutout streak, home: 139:56 over 4-game span from 11/17/06 to 12/9/06

Longest shutout streak, road: 91:30 over 3-game span from 12/15/05 to 12/30/05

Longest losing streak: 12 games, 1/24/00 to 2/20/00 (0-11-0-1)

Longest losing streak, home: 11 games, 1/24/00 to 3/16/00 (0-10-0-1)

Longest losing streak, road: 10 games, 10/6/01 to 11/18/01 (0-8-0-2)

Longest winless streak: 16 games, 1/16/00 to 2/20/00 (0-13-2-1)

Longest winless streak, home: 17 games, 1/19/00 to 3/29/00 (0-14-2-1)

Longest winless streak, road: 10 games, 10/6/01 to 11/18/01 (0-8-0-2)

Most consecutive games without being shutout: 62 games, 1/21/06 to 12/5/06

Most consecutive games without being shutout, home: 65 games, 1/21/06 to 11/23/07

Most consecutive games without being shutout, road: 56 games, 10/7/05 to 12/5/06

Most consecutive goals, overall: 14, over 2 games, 11/11/05 to 11/12/05

RALLIES AND STREAKS

Longest stretch without a goal: 205:55, 11/7/01 to 11/13/01 (4 games)

199:00, 3/2/00 to 3/16/00 (4 games) Longest stretch without a goal at home:

Longest stretch without a goal on the road: 205:55, 11/7/01 to 11/13/01 (4 games)

Most power play goals over two games: 7, 11/11/05 to 11/12/05

Most power play goals over three games: 8. 11/9/05 to 11/12/05

Most consecutive games with a power play goal (overall): 8 games, 1/1/06 to 1/18/06 (14 goals)

Most consecutive games with a power play goal (home): 9 games, 1/7/03 to 2/12/03 (13 goals)

Most consecutive games with a power play goal (road): 12 games, 2/13/04 to 3/29/04 (18 goals)

9 games, 2/25/00 to 3/13/00 (0-for-26) Longest stretch without a power play goal, games (overall):

Longest stretch without a power play goal, games (home): 8 games, 1/28/02 to 3/14/02 (0-for-27)

Longest stretch without a power play goal, games (road): 9 games, 10/4/01 to 11/10/01

Most consecutive opportunities without 0-for-38 over 12-games, 2/8/02 to 3/14/02

power play goal (overall):

Most consecutive opportunities without 0-for-34 over 10-games, 1/24/02 to 3/14/02

a power play goal (home):

Most consecutive opportunities without 0-for-42 over 10-games, 10/4/01 to 11/13/01

a power play goal (road):

Longest stretch without allowing 5 games (2x), last - 1/21/09 to 2/3/09

a power play goal, games (overall):

Longest stretch without allowing 11 games, 3/26/03 to 11/16/03 (36-for-36)

a power play goal, games (home):

Longest stretch without allowing 6 games, 1/21/09 to 2/15/09 a power play goal, games (road):

Largest number of consecutive opportunities

without allowing a power play goal, games (overall):

22-for-22 over 4 games (2x), last -- 12/22/05 to 12/28/05

Largest number of consecutive opportunities 36-for-36 over 11 games, 3/26/03 to 11/16/03

without allowing a power play goal, games (home):

Largest number of consecutive opportunities 21-for-21 over 6 games , 1/21/09 to 2/15/09 without allowing a power play goal, games (road):

THRASHERS TEAM HISTORY SINGLE-GAME PLAYER REGORDS

SINGLE-GAME SKATER RECORDS

Most points in one game: 5; (7x), last – Kovalchuk (2g, 3a), 2/28/09 vs. CAR

Most points, one period: 4; (2x), last – Kovalchuk (1g, 3a), 2/28/09 vs. CAR

Most points, two straight games: 8; Savard (2g,6a), 10/7/05 to 10/8/05

Most points, three straight games: 10; Savard (1q, 9a), 11/9/05 to 11/12/05

Most points, four straight games: 12; Savard (1g, 11a), 11/9/05 to 11/16/05

Most points, five straight games: 14; Savard (1g, 13a), 11/9/05 to 11/18/05

Most goals in one game: 4; (2x), last – Kovalchuk, 11/11/05 vs. TB

Most goals in one period: 3; (4x), last -- Kovalchuk, 2/15/09 at ANA (2nd per.)

Quickest back-to-back goals, one player: :22; Sim, 10/13/06 vs. CAR

Quickest back-to-back goals, one player at home: :22; Sim, 10/13/06 vs. CAR

Quickest back-to-back goals, one player on the road: :37; Kovalchuk, 2/15/09 at ANA

Quickest back-to-back goals by one player, first period: 4:46; Kallio, 11/7/01 at NJ

Quickest back-to-back goals by one player, second per.: :22; Sim, 10/13/06 vs. CAR

Quickest back-to-back goals by one player, third period: 1:30; Kovalchuk, 11/1/07 at OTT

Most power play goals, one game: 3; (3x), last -- Kovalchuk, 11/6/06 vs. BOS

Most power play goals, one period: 2; (12x), last – Little, 12/26/08 vs. CAR (2nd per.)

Most power play points, one game: 4; (2x), last -- Kovalchuk (3g, 1a), 11/6/06 vs. BOS

Most power play points, one period 3; Kovalchuk (1g, 2a), 10/27/05 at PIT (2nd per.)

Most even-strength goals, one game: 3; (4x), last – Kozlov , 1/2/06 vs. OTT

Most even-strength goals, one period: 2: (14x), last – Kovalchuk, 2/15/09 at ANA (2nd per.)

Most even-strength points, one period 3; (2x), last – Kovalchuk (1g, 2a), 2/28/09 vs. CAR (3rd per.)

Most even-strength points, one game 4; (3x), last -- Kovalchuk (2g, 2a), 2/28/09 vs. CAR

Most shorthanded goals, one game: 2; Hossa, 12/19/06 at NJ

Most shorthanded points, one game: 2; (4x), last -- Enstrom (1g, 1a), 2/24/09 vs. COL

Most assists in one game: 4; (7x), last – Kozlov, 12/26/08 vs. CAR

Most assists, one period: 3; (3x), last -- Kozlov, 11/6/06 vs. BOS (3rd per.)

SINGLE-GAME SKATER RECORDS

Most power play assists, game: 3; (5x), last – Kozlov, 12/26/08 vs. CAR

Most power play assists, one period: 2; (24x), last– Recchi, 3/8/08 at FLA (1st per.)

Most even-strength assists, game: 4; Brunette, 12/19/00 at LA

Most even-strength assists, one period: 2; (38x), last – Kovalchuk, 2/28/09 vs. CAR (3rd per.)

Highest plus-minus rating in one game: +6; Smehlik, 11/9/02 at BUF

Most penalty minutes in one game: 32; Lessard, 3/17/04 vs. BUF

Most penalty minutes in one period: 29; Boulton, 1/18/08 at BUF (3rd per.)

Most penalties in one game: 6; Odgers, 2/12/02 at STL

Most penalties in one period: 5; (2x), last – Boulton, 1/8/09 at NJ (3rd per.)

Most shots, one game: 16; Hossa, 11/1/06 vs. CAR

Most shots, one period: 7; Kovalchuk, 12/6/02 at WSH (2nd per.)

Most shifts, one game (defenseman): 44; Kaberle, 1/28/04 vs. STL

Most shifts, one game (forward): 39; (2x), last – Kozlov, 3/31/03 at NYR

Most time on ice, one game (forward): 34:21; Garpenlov, 1/29/00 at TB

Most time on ice, one game (defenseman): 34:06; Tjarnqvist, 10/31/02 at TOR

SINGLE-GAME GOALTENDER RECORDS

Most saves, game: 53; Hnilicka, 12/18/01 at BOS

Most saves, period: 23; Lehtonen, 12/20/08 vs. TB (3rd per.)

Most shots faced, game: 55; Hnilicka, 12/18/01 at BOS

Most shots faced, period: 24; Lehtonen, 12/20/08 vs. TB (3rd per.)

GOALTENDER STREAKS

Most consecutive wins: 5; (5x), last – Lehtonen, 2/26/07 to 3/8/07, 5-0-0

Longest unbeaten streak 5; (5x), last – Lehtonen, 2/26/07 to 3/8/07, 5-0-0

Most consecutive starts: 28 games; Lehtonen, 1/21/06 to 4/6/06

Most consecutive games: 28 games; Lehtonen, 1/21/06 to 4/6/06

Longest time without allowing a goal: 167:56; Lehtonen, 10/5/06 to 10/11/06

THRASHERS TEAM HISTORY SINGLE-SEASON PLAYER RECORDS

SINGLE-SEASON SKATER RECORDS

Points: 100; Hossa in 2006-07 (43g, 57a)

Goals: 52; (2x), last – Kovalchuk in 2007-08

Power play goals: 27; Kovalchuk in 2005-06

Power play points: 56; Kovalchuk in 2005-06 (27g, 29a)

Shorthanded goals: 7; Hossa in 2005-06

Shorthanded points: 10; Perrin in 2007-08 (2g, 8a)

Even-strength goals: 34; Kovalchuk in 2007-08

Even-strength points: 55; Kovalchuk in 2007-08 (34g, 21a)

 Game-winning goals:
 8; Kozlov in 2006-07

 Game-tying goals:
 2; Staios in 2000-01

 Assists:
 69; Savard in 2005-06

 Power play assists:
 36; Savard in 2005-06

 Even-strength assists:
 31; Hossa in 2006-07

Shorthanded assists: 8; Perrin in 2007-08

Games: 82; (21x)

Penalty minutes: 226; Odgers in 2000-01

Shots: 341; Hossa in 2005-06, and Kovalchuk in 2003-04

+18; Hossa in 2006-07

Average ice time, forwards: 23:41; Kovalchuk in 2003-04

Average shifts, forwards: 27.2; McEachern and Savard in 2003-04

Actual shifts, forwards:

2,229; McEachern in 2003-04

Average ice time, defenseman:

25:16; Havelid in 2006-07

Average shifts, defensemen:

31.2; Sutton in 2003-04

Actual shifts, defensemen:

2,510; Havelid in 2005-06

SINGLE-SEASON GOALTENDER RECORDS

Plus-minus rating:

Games: 68; Lehtonen in 2006-07

 Games started:
 66; Lehtonen in 2006-07

 Wins:
 34; Lehtonen in 2006-07

 Losses:
 33; Hnilicka in 2001-02

Ties 10; Hnilicka in 2001-02

Minutes: 3,934; Lehtonen in 2006-07

 Goals-against average: (at least 20 games)
 2.77; Nurminen in 2003-04

 Saves:
 1,892; Lehtonen in 2006-07

 Shots:
 2,075; Lehtonen in 2006-07

Shutouts: 4; (2x), last – Lehtonen in 2007-08

Save percentage: (at least 20 games) .916; Lehtonen in 2007-08

Most goals allowed: 183; Lehtonen in 2006-07

Fewest goals allowed: (at least 20 games) 73; Garnett in 2005-06

Most goalies used: 5; (3x), last – Berkhoel, Dunham, Garnett, Lehtonen and Shields in 2005-06

Snielus III 2005-06

SINGLE-SEASON DEFENSEMEN RECORDS

Points: 38; (2x), last – Enstrom in 2007-08

Goals: 10; Tremblay in 1999-2000

Power play goals: 7; Sutton in 2003-04

Shorthanded goals: 2; Tjarnqvist in 2003-04

Game-winning goals: 3; Sutton in 2005-06

Plus-minus rating: +15; Hnidy in 2006-07

Games: 82; (5x), last – Enstrom in 2008-09

33: Enstrom in 2007-08

Penalty minutes: 144; Sutton in 2005-06

Shots: 156; Staios in 2000-01

Average shifts: 31.2; Sutton in 2003-04

Actual shifts: 2,510; Havelid in 2005-06

Average ice time: 25:16; Havelid in 2006-07

SINGLE-SEASON ROOKIE RECORDS

Average ice time, forwards:

Assists:

Points: 67; Heatley in 2001-02

Goals: 29; Kovalchuk in 2001-02

Power play goals: 7; Heatley and Kovalchuk in 2001-02

Shorthanded goals: 1; (3x), last – Bogosian in 2008-09

Game-winning goals: 4; Heatley and Kovalchuk in 2001-02

Assists: 41; Heatley in 2001-02

Plus-minus rating: +11; Bogosian in 2008-09

Games: 82; (2x), last – Enstrom in 2007-08

Penalty minutes: 181; Lessard in 2003-04

Shots: 202; Heatley in 2001-02

Average shifts, defensemen: 28.4; Exelby in 2003-04

Actual shifts, defensemen: 2,089; Enstrom in 2007-08

Average ice time, defensemen: 24:48; Enstrom in 2007-08

Average shifts, forwards: 21.2; Heatley in 2001-02

Actual shifts, forwards: 1,744; Heatley in 2001-02

Most rookies used in one season: 17 in 2001-02: Hordichuk, Hartigan, Heatley, Kovalchuk,

Lessard, MacKenzie, Nurminen, Piros, Pothier, Safronov, Sellars, Simon, Snyder, Tapper, Tjarnqvist, Vigier and Weaver.

Record for players making NHL debuts in one season: 12 in 2001-02: Cassivi, Hartigan, Heatley, Kovalchuk,

Lessard, MacKenzie, Nurminen, Piros, Sellars, Simon,

Tjarnqvist and Weaver.

19:53; Heatley in 2001-02

Most rookies used in single game: 7; (4x), last – 4/2/03 at Buffalo (DiPenta, Exelby, Foster,

Lessard, Piros, Safronov and Simon)

THRASHERS TEAM HISTORY THRASHERS FIRSTS

REGULAR-SEASON FIRSTS

First Regular-Season Game:	
_	10/14/99 at NYI (W 2-0)
	10/14/99 at NYI (W 2-0)
First Home Win:	
First Road Win:	
First Overtime Win:	12/8/00 vs. FLA (W 4-3), Ferraro
First Overtime Home Win:	12/8/00 vs. FLA (W 4-3), Ferraro
First Overtime Road Win:	12/19/00 at LA (W 7-6), Kaberle
	10/2/99 vs. NJ (L 1-4)
First Home Loss:	10/2/99 vs. NJ (L 1-4)
First Road Loss:	10/17/99 at NYR (L 1-4)
First Tie:	10/9/99 vs. BUF (T 5-5)
First Home Tie:	10/9/99 vs. BUF (T 5-5)
First Road Tie:	10/16/99 at TB (T 4-4)
First Shootout:	11/4/05 at WSH (L 2-3)
First Shootout Win:	
First Shootout Loss:	11/4/05 at WSH (L 2-3)
First Shutout:	10/14/99 at NYI (W 2-0), Rhodes
First Shutout Against:	10/27/99 at TOR (L 0-4), Healy
First Scoreless Game:	10/16/03 at NYR (T 0-0)
First Shot:	10/2/99 vs. NJ (L 1-4), Staios (5:29 of 1st Per.)
First Goal:	10/2/99 vs NJ (L 1-4), Buchberger (11:26 of 2nd Per.)
First Goal Against:	10/2/99 vs NJ (L 1-4), Oliwa (8:18 of 2nd Per.)
	10/2/99 vs NJ (L 1-4), Stefan and Prochazka (11:26 of 2nd Per.)
First Power Play Goal:	10/9/99 vs. BUF (T 5-5), Brunette (5:48 of 2nd Per.)
First Shorthanded Goal:	11/3/99 vs. TB (W 4-1), Dean (19:17 of 2nd Per.)
_	
	10/9/99 vs. BUF (T 5-5), Buchberger and Tremblay (2 Assists)
	11/22/99 vs. VAN (W 6-3), Sylvester
rirst Goaitender Shutout:	

THE LAST TIME THE THRASHERS...

Appeared in shootout:	
Appeared in shootout at home:	
Appeared in shootout on road:	
Won shootout:	3/26/09 vs. NYR (W 5-4)
Won shootout at home:	3/26/09 vs. NYR (W 5-4)
Won shootout on road:	
Won overtime game at home:	
Won overtime game on road:	3/12/09 at EDM (W 4-3)
Lost overtime game at home:	
Lost overtime game on road:	
Shutout an opponent in a home game:	
Shutout an opponent in a road game:	3/10/09 at COL (W 3-0)
Shutout by an opponent in a home game:	11/22/08 vs. CBJ (L 0-2)
Shutout by an opponent in a road game:	1/31/09 at CAR (L 0-2)
Scored five-or-more goals in a home game:	4/11/09 vs. TB (W 6-2)
Scored five-or-more goals in a road game:	2/16/09 at LA (SOW 7-6)
Took 40-or-more shots in a home game:	12/27/07 vs. FLA (L 3-5), 41
Took 40-or-more shots in a road game:	2/15/09 at ANA (W 8-4), 43
Faced 40-or-more shots in a home game:	3/16/09 vs. WSH (W 5-1), 50
Faced 40-or-more shots in a road game:	2/26/09 at WSH (L 3-4), 40
Had a hat trick in a home game:	12/26/08 vs. CAR (L 4-5), Little
Had a hat trick in a road game:	2/15/09 at ANA (W 8-4), Kovalchuk
Allowed a hat trick in a home game:	12/26/08 vs. CAR (L 4-5), Staal
Allowed a hat trick in a road game:	11/26/08 at WSH (L 3-5), Ovechkin
Scored four power play goals in a home game:	11/6/06 vs. BOS (W 5-3), 4
Scored four power play goals in a road game:	10/23/06 at FLA (W 6-3), 5
Allowed four power play goals in a home game:	10/14/05 vs. TOR (L 1-9), 7
Allowed four power play goals in a road game:	2/16/09 at LA (W 7-6), 4
Faced a penalty shot in a home game:	10/28/08 vs. PHI (L 0-7), Richards, No Goal (Lehtonen)
Faced a penalty shot in a road game:	
Had a penalty shot in a home game:	2/28/08 vs. NYI (L 4-5), Perrin, Goal (DiPietro)
Had a penalty shot in a road game:	

THRASHERS TEAM HISTORY DRAFT HISTORY

NHL EXPANSION DRAFT HISTORY

1999 EXPANSION DRAFT		
Player	Position	Team
Jamie Pushor	Defense	Anaheim Ducks
Pete Ferraro	Right Wing	Boston Bruins
Darryl Shannon	Defense	Buffalo Sabres
Ed Ward	Right Wing	Calgary Flames
Trevor Kidd	Goaltender	Carolina Hurricanes
Sylvain Cloutier	Center	Chicago Blackhawks
Tomi Kallio	Left Wing	Colorado Avalanche
	Defense	
	Goaltender	
Kelly Buchberger	Right Wing	Edmonton Oilers
Johan Garpenlov	Left Wing	Florida Panthers
Matt Johnson	Left Wing	Los Angeles Kings
Brett Clark	Defense	Montreal Canadiens
Kevin Dean	Defense	New Jersey Devils
David Harlock	Defense	New York Islanders
Chris Tamer	Defense	New York Rangers
Phil Crowe	Right Wing	Ottawa Senators
Jody Hull	Left Wing	Philadelphia Flyers
Mike Stapleton	Center	Phoenix Coyotes
Maxim Galanov	Defense	Pittsburgh Penguins
	Center	
	Right Wing	
Corey Schwab	Goaltender	Tampa Bay Lightning
Yannick Tremblay	Defense	Toronto Maple Leafs
	Right Wing	
Mark Tinordi	Defense	Washington Capitals

NHL ENTRY DRAFT HISTORY

1999	ENTRY DRAFT		
Rd/No	Player	Pos.	Team (League)
1/1	Patrik Stefan	С	Long Beach (IHL)
2/30	Luke Sellars	D	Ottawa (OHL)
3/68	Zdenek Blatny	LW	Seattle (WHL)
4/98	David Kaczowka	LW	Seattle (WHL)
4/99	Rob Zepp	G	Plymouth (OHL)
5/128	Derek MacKenzie	С	Sudbury (OHL)
6/159	Yuri Dobryshkin	RW	Kryla Sovetov (Russia)
7/188	Stephen Baby	RW	Green Bay (USHL)
8/217	Garnet Exelby	D	Saskatoon (WHL)
9/245	Tommi Santala	С	Jokerit-Helsinki (Finland)
9/246	Ray DiLauro	D	St. Lawrence (ECAC)

2000 ENTRY DRAFT

2000 ENTRI DRAFT				
	Rd/No	Player	Pos.	Team (League)
	1/2	Dany Heatley	RW	Wisconsin (WCHA)
	2/31	Ilya Nikulin	D	Tver (Russia)
	2/42	Libor Ustrnul	D	Plymouth (OHL)
	4/107	Carl Mallette	С	Victoriaville (QMJHL)
	4/108	Blake Robson	С	Portland (WHL)
	5/147	Matt McRae	С	Cornell (ECAC)
	6/168	Zdenek Smid	G	Karlovy Vary (Czech Rep.)
	6/178	Jeff Dwyer	D	Choate (USHSE)
	6/180	Darcy Hordichuk	LW	Saskatoon (WHL)
	8/230	Samu Isosalo	LW	Lukko Rauma (Finland)
	8/242	Evan Nielsen	D	Notre Dame (CCHA)
	8/244	Eric Bowen	С	Portland (WHL)

2001 ENTRY DRAFT

Rd/No	Player	Pos.	Team (League)
1/1	Ilya Kovalchuk	LW	Spartak (Russia)
3/80	Michael Garnett	G	Saskatoon (WHL)
4/100	Brian Sipotz	D	Miami University (CCHA)
4/112	Milan Gajic	С	Burnaby (BCHL)
5/135	Colin Stuart	С	Colorado Coll. (WCHA)
6/189	Pasi Nurminen	G	Jokerit (Finland)
7/199	Matt Suderman	D	Saskatoon (WHL)
7/201	Colin FitzRandolph	С	Phillips-Exeter (USHSE)
9/262	Mario Cartelli	D	Trinec (Czech Rep.)

2002 ENTRY DRAFT

Rd/No	Player	Pos.	Team (League)
1/2	Kari Lehtonen	G	Jokerit (Finland)
1/30	Jim Slater	С	Michigan State (CCHA)
4/116	Patrick Dwyer	RW	W. Michigan (CCHA)
4/124	Lane Manson	D	Moose Jaw (WHL)
5/144	Paul Flache	D	Brampton (OHL)
6/167	Brad Schell	С	Spokane (WHL)
7/198	Nathan Oystrick	D	South Surrey (BCHL)
8/230	Colton Fretter	RW	Chatham (WJBHL)
8/236	Tyler Boldt	D	Kamloops (WHL)
8/257	Pauli Levokari	D	HIFK-Helsinki (Finland)

NHL ENTRY DRAFT HISTORY

2003 ENTRY DRAFT

2000	ENTITE DIVALI		
Rd/No	Player	Pos.	Team (League)
1/8	Braydon Coburn	D	Portland (WHL)
4/110	James Sharrow	D	Halifax (QMJHL)
4/116	Guillaume Desbiens	RW	Rouyn Noranda (QMJHL)
4/136	Michael Vannelli	D	Sioux Falls (USHL)
5/145	Brett Sterling	LW	Colorado Coll. (WCHA)
6/175	Mike Hamilton	LW	Merritt (BCHL)
7/203	Denis Loginov	С	Kazan (Russia-2)
8/239	Tobias Enstrom	D	Modo (Sweden)
9/269	Rylan Kaip	С	Notre Dame (SJHL)

2004 ENTRY DRAFT

Rd/No	Player	Pos.	Team (League)
1/10	Boris Valabik	D	Kitchener (OHL)
2/40	Grant Lewis	D	Dartmouth (ECAC)
3/76	Scott Lehman	D	St. Michael's (OHL)
4/106	Chad Painchaud	LW	Mississauga (OHL)
5/142	Juraj Gracik	RW	Topolcany (Slovakia Jr.)
6/186	Dan Turple	G	Oshawa (OHL)
7/204	Mikka Tuomainen	LW	Tuto (Finland)
8/237	Mitch Carefoot	С	Cornell (ECAC)
9/270	Matthew Siddall	RW	Powell River (BCJHL)

2005	ENTRY DRAFT		
Rd/No	Player	Pos.	Team (League)
1/16	Alex Bourret	RW	Shawinigan (QMJHL)
2/41	Ondrej Pavelec	G	Kladno (Czech Rep. Jr.)
2/49	Chad Denny	D	Lewiston (QMJHL)
2/53	Andrew Kozek	RW	South Surrey (BCJHL)
4/116	Jordan LaVallee	LW	Quebec (QMJHL)
5/135	Tomas Pospisil	RW	Trinec (Czech Rep. Jr.)
6/187	Andrei Zubarev	D	Ufa (Russia)
7/207	Myles Stoesz	RW	Spokane (WHL)



The Thrashers made defenseman Zach Bogosian the third overall selection in the 2008 NHL Entry Draft in Ottawa.



Forward Evander Kane was selected by the Thrashers in the first round, fourth overall, in the 2009 NHL Entry Draft.

2006 ENTRY DRAFT

Rd/No	Player	Pos.	Team (League)
1/12	Bryan Little	С	Barrie (OHL)
2/43	Riley Holzapfel	С	Moose Jaw (WHL)
3/80	Michael Forney	LW	Thief River Falls (USHS)
5/135	Alex Kangas	G	Sioux Falls (USHL)
6/165	Jonas Enlund	С	IFK Jr. (Finland)
7/195	Jesse Martin	С	Spruce Grove (AJHL)
7/200	Arturs Kulda	D	CSKA 2 (Russia)
7/210	Will O'Neill	D	Tabor Academy (USHS)

2007 ENTRY DRAFT

2007	ENTRI DRAFT		
Rd/No	Player	Pos.	Team (League)
3/67	Spencer Machacek	RW	Vancouver (WHL)
4/115	Niklas Lucenius	С	Tappara (Finland Jr.)
6/175	John Albert	С	United States (USDP)
7/205	Paul Postma	D	Swift Current (WHL)

2008 ENTRY DRAFT

	2000 ENTITE DIVALI					
Rd/No Player			Pos.	Team (League)		
	1/3	Zach Bogosian	D	Peterborough (OHL)		
	1/29	Daultan Leveille	С	St. Catharine's (GHL)		
	3/64	Danick Paquette	RW	Lewiston (QMJHL)		
	4/94	Vinny Saponari	RW	United States (USDP)		
	5/124	Nicklas Lasu	LW	Frolunda (Sweden Jr.)		
	6/154	Chris Carrozzi	G	Mississauga (OHL)		
	7/184	Zach Redmond	D	Ferris State (CCHA)		

2009 ENTRY DRAFT						
Rd/No	Player	Pos.				
1/4	Evander Kane	LW				
2/34	Carl Klingberg	LW				
2/45	Jeremy Morin	LW				
4/117	Edward Pasquale	G				
4/120	Ben Chiarot	D				
5/125	Cody Sol	D				
6/155	Jimmy Bubnick	С				
7/185	Levko Koper	LW				
7/203	J. Samuels-Thomas	LW				

Team (League)

Vancouver (WHL) Frolunda (Sweden Jr.) United States (NTDP) Saginaw (OHL) Guelph (OHL) Saginaw (OHL) Kamloops (WHL) Spokane (WHL) Waterloo (USHL)

THRASHERS TEAM HISTORY ALL-TIME TRANSACTIONS

ALL-TIME PLAY	YER ACQUISITIONS
June 18, 1999:	Acquired G Damian Rhodes from Ottawa for future considerations
June 21, 1999:	Acquired LW Andrew Brunette from Nashville for a fifth-round selection (Matt Hendricks) in the 2000
Julie 21, 1999.	NHL Entry Draft.
June 25, 1999:	Acquired C Andreas Karlsson from Calgary for future considerations; Acquired G Scott Langkow
04110 20, 1000.	from Phoenix for future considerations; Acquired D Gord Murphy, C Herbert Vasiljevs, D Daniel
	Tjarnqvist and a sixth-round selection, later traded to Dallas, Dallas selected Justin Cox) in the 2000
	NHL Entry Draft for G Trevor Kidd; Acquired C Randy Robitaille from Boston for RW Peter Ferraro;
	Acquired D Ulf Samuelsson from Detroit for future considerations; Acquired RW Dean Sylvester from
	Buffalo for future considerations; Acquired D Sergei Vyshedkevich from New Jersey for future con
	siderations; Acquired a fourth-round selection (Rob Zepp) and a ninth-round selection (Ray Dilauro) in
	the 1999 NHL Entry Draft from Vancouver for future considerations.
June 26, 1999:	Acquired a first-round selection (Patrik Stefan) in the 1999 NHL Entry Draft from Vancouver for a first-
	round selection (Daniel Sedin) and a third-round selection (later traded to Florida, Florida selected
	Robert Fried) in the 2000 NHL Entry Draft; Acquired RW Per Svartvadet from Dallas for a sixth-
	round selection (Justin Cox) in the 1999 NHL Entry Draft; Traded RW Phil Crowe to Nashville for
	future considerations
July 1, 1999:	Signed unrestricted free agent LW Bryan Adams
July 6, 1999:	Signed unrestricted free agent C Hugo Boisvert; Signed unrestricted free agent RW Kirby Law;
	Signed unrestricted free agent C Dan Snyder.
July 13, 1999:	Signed unrestricted free agent RW Bob Lachance
July 15, 1999:	Acquired LW Jason Botterill from Dallas for D Jamie Pushor; Acquired RW Martin Prochazka from
	Toronto for a sixth-round selection (Maxim Kondratjev) in the 2001 NHL Entry Draft; Signed unrestrict ed free agent C Andreas Karlsson .
July 19, 1999:	Signed unrestricted free agent RW Vladimir Vujtek
July 20, 1999:	Signed unrestricted free agent RW Nelson Emerson
Aug. 2, 1999:	Signed unrestricted free agent C Ray Ferraro
Aug. 12, 1999:	Signed unrestricted free agent D Geordie Kinnear; Signed unrestricted free agent RW Sean Ritchlin
Aug. 16, 1999:	Acquired LW Denny Lambert from Nashville for C Randy Robitaille
Aug. 24, 1999:	Signed unrestricted free agent G Scott Fankhouser
Sept. 2, 1999:	Signed unrestricted free agent G Scott Langkow
Sept. 27, 1999:	Claimed RW Ladislav Kohn from Toronto in the 1999 NHL Waiver Draft; Traded RW Ladislav Kohn
	to Anaheim for an eighth-round selection (Evan Nielsen) in the 2000 NHL Entry Draft
Oct. 29, 1999:	Traded G Corey Schwab to Vancouver for a fourth-round selection (Carl Mallette) in the 2000 NHL
Nov. 1. 1000:	Entry Draft; Acquired D Mikko Kuparinen from Tampa Bay for future considerations
Nov. 1, 1999:	Acquired LW Eric Bertrand and LW Wes Mason from New Jersey for C Sylvain Cloutier and LW Jeff Williams
Nov. 3, 1999:	Signed unrestricted free agent G Rick Tabaracci
Dec. 7, 1999:	Acquired RW Brian Wesenberg from Philadelphia for LW Eric Bertrand
Dec. 8, 1999:	Acquired RW Shean Donovan from Colorado for G Rick Tabaracci
Dec. 11, 1999:	Claimed D Rumun Ndur off waivers from NY Rangers
Dec. 15, 1999:	Traded D Kevin Dean to Dallas for future considerations
Jan. 25, 2000:	Acquired LW Bill Huard from Los Angeles for future considerations
Feb. 11, 2000:	Acquired LW Hnat Domenichelli and LW Dmitri Vlasenkov from Calgary for D Darryl Shannon and
	LW Jason Botterill
Feb. 18, 2000:	Acquired LW Joel Irving from Calgary for future considerations
March 1, 2000:	Claimed LW Steve Guolla off waivers from Tampa Bay
	Traded D Mikko Kuparinen to Tampa Bay for D Chris McAlpine
March 13, 2000:	Acquired RW Donald Audette and D Frantisek Kaberle from Los Angeles for RW Kelly
March 14 2000	Buchberger and RW Nelson Emerson Traded RW Ed Ward to Anaheim for a seventh-round selection (Colin Fitzrandolph) in the 2001 NHL
water 14, 2000.	Entry Draft; Traded RW Kirby Law to Philadelphia for a sixth-round selection (Jeff Dwyer) in the 2000
	AND E I D & I I I I I I I I I I I I I I I I D G

NHL Entry Draft and a sixth-round selection (Pasi Nurminen) in the 2001 NHL Entry Draft

THRASHERS TEAM HISTORY ALL-TIME TRANSACTIONS

	Signed unrestricted free agent RW J.P. Vigier Signed unrestricted free agent D Brian Pothier Signed unrestricted free agent LW Tomi Kallio Signed unrestricted free agent RW Brad Tapper Traded RW Steve Staios to New Jersey for a ninth-round selection (Simon Gamanche) in the 2000 NHL Entry Draft Signed unrestricted free agent D Mike Weaver
June 24, 2000:	Traded a second-round selection (later traded to Nashville, Nashville selected Timofei Shiskanov) and a third-round selection (Robin LeBlanc) in the 2001 NHL Entry Draft to Vancouver for a second-round selection (Libor Ustrnul) in the 2000 NHL Entry Draft and a third-round selection (Michael Garnett) in the 2001 NHL Entry Draft; Traded a ninth-round selection (Peter Flache) in the 2000 NHL Entry Draft to Chicago for the rights to C Ben Simon; Traded a fourth-round selection (Niclas Wallin) in the 2000 NHL Entry Draft to Carolina for a fourth-round selection (Blake Robson), a fifth-round selection (Matt McRae) and an eighth-round selection (Eric Bowen) in the 2000 NHL Entry Draft
July 10, 2000:	Acquired RW Steve Staios from New Jersey for future considerations
July 14, 2000:	Signed unrestricted free agent D Adam Burt
July 17, 2000:	Signed unrestricted free agent LW Dmitri Vlasenkov
July 19, 2000:	Signed unrestricted free agent D Sean McCann
July 20, 2000:	Signed unrestricted free agent LW Yves Sarault
July 21, 2000:	Signed unrestricted free agent C Jarrod Skalde
July 28, 2000:	Signed unrestricted free agent G Milan Hnilicka
Aug. 15, 2000:	Signed unrestricted free agent C Ben Simon
Sept. 7, 2000:	Signed unrestricted free agent D Andrei Skopintsev
Sept. 29, 2000:	Claimed RW Jeff Odgers from Colorado in the 2000 NHL Waiver Draft
Nov. 6, 2000:	Traded D Geordie Kinnear to New Jersey for future considerations
Jan. 14, 2001:	Acquired D Jiri Slegr from Pittsburgh for a third-round selection (later traded to Columbus,
	Columbus selected Aaron Johnson) in the 2001 NHL Entry Draft
Feb. 9, 2001:	Acquired D Ladislav Kohn from Anaheim for D Sergei Vyshedkevich and G Scott Langkow
Feb. 14, 2001:	Claimed D Chris Joseph off waivers from Phoenix
March 13, 2001:	Acquired C Kamil Piros and a fourth-round selection (later traded to St. Louis, St. Louis selected
	Igor Valeyev) in the 2001 NHL Entry Draft from Buffalo for RW Donald Audette
June 24, 2001:	Acquired RW Lubos Bartecko from St. Louis for a fourth-round selection (Igor Valeyev) in the 2001 NHL Entry Draft; Acquired a fourth-round (Milan Gajac) selection in the 2001 NHL Entry Draft and a
	seventh-round selection (later traded to San Jose, San Jose selected Tim Conboy) in the 2002 NHL
	Entry Draft from New Jersey for a third-round selection (Jason Ryznar) in the 2002 NHL Entry Draft;
	Acquired the rights to D Jeff Dessner from the NY Rangers for an eighth-round selection (Leonid
	Zhvachkin) in the 2001 NHL Entry Draft
July 2, 2001:	Traded LW Denny Lambert to Anaheim for future considerations
July 3, 2001:	Signed unrestricted free agent D Jeff Dessner
July 16, 2001:	Signed unrestricted free agent C Bob Corkum; Signed unrestricted free agent C Tony Hrkac;
1.1.00.0004	Signed unrestricted free agent D Todd Reirden
July 30, 2001:	Signed unrestricted free agent D Daniel Tjarnqvist
Nov. 14, 2001:	Claimed C Pascal Rheaume off waivers from Chicago
Dec. 18, 2001:	Acquired LW Jeff Cowan and D Kurtis Foster from Calgary for D Petr Buzek
Jan. 22, 2002:	Acquired D Andy Sutton from Minnesota for LW Hnat Domenichelli
Jan. 24, 2002:	Acquired G Fredric Cassivi from Colorado for D Brett Clark Acquired D Joe DiPenta from Philadelphia for C Jarrod Skalde
March 4, 2002:	·
water 13, 2002.	Acquired D Francis Lessard from Philadelphia for D David Harlock, a third-round selection (later traded to Phoenix, Phoenix selected Tyler Redenbach) in the 2003 NHL Entry Draft and a seventh-
	round selection (later traded to San Jose, San Jose selected Joe Pavelski) in the 2003 NHL Entry Draft
March 18 2002	Traded C Ray Ferraro to St. Louis for a fourth-round selection (Lane Manson) in the 2003 NHL Entry
WIGHT 10, 2002.	Draft

THRASHERS TEAM HISTORY ALL-TIME TRANSACTIONS

March 19, 2002:	Traded C Bob Corkum to Buffalo for a fifth-round selection (Paul Flache) in the 2002 NHL Entry Draft; Acquired LW Yuri Butsayev and a third-round selection (later traded to Columbus, Columbus selected Jeff Genovy) in the 2002 NHL Entry Draft from Detroit for D Jiri Slegr; Acquired RW Ruslan Zainullin and D Kirill Safronov and a fourth-round selection (Patrick Dwyer) in the 2002 NHL Entry Draft from Phoenix for LW Darcy Hordichuk, a fourth-round selection (Lance Monych) and a fifth-round selection (John Zeiler) in the 2002 NHL Entry Draft
March 27, 2002: June 22, 2002:	Signed unrestricted free agent C Mark Hartigan Acquired LW Vyacheslav Kozlov and a second-round selection (later traded to Columbus, Columbus selected Joakim Lindstrom) in the 2002 NHL Entry Draft from Buffalo for a second-round selection (later traded to Edmonton, Edmonton selected Jeff Deslauriers) and a third-round selection (John Adams) in the 2002 NHL Entry Draft; Acquired a third-round selection (later traded to Buffalo, Buffalo selected John Adams) in the 2002 NHL Entry Draft and a fourth-round selection (Guillaume Desbiens) in the 2003 NHL Entry Draft from Florida for future considerations; Traded a second-round selection (Joakim Lindstrom) and a third-round selection (Jeff Genovy) in the 2002 NHL Entry Draft to Columbus for a first-round selection (Jim Slater) in the 2002 NHL Entry Draft
June 23, 2002:	Traded a seventh-round selection (Tim Conboy) in the 2002 NHL Entry Draft to San Jose for an eighth-round selection (Pauli Levokari) in the 2002 NHL Entry Draft and a seventh-round selection (Denis Loginov) in the 2003 NHL Entry Draft
June 29, 2002:	Acquired LW Shawn McEachern and a sixth-round selection (Dan Turple) in the 2004 NHL Entry Draft from Ottawa for D Brian Pothier
July 10, 2002:	Signed unrestricted free agent D Richard Smehlik
July 19, 2002:	Signed unrestricted free agent D Uwe Krupp
July 23, 2002:	Signed unrestricted free agent D Dallas Eakins
Oct. 4, 2002:	Claimed D Stephane Robidas from Montreal in the 2002 NHL Waiver Draft; Traded D Stephane
001. 4, 2002.	Robidas to Dallas for a sixth-round selection (Mike Hamilton) in the 2003 NHL Entry Draft
Nov. 15, 2002:	Acquired C Marc Savard from Calgary for RW Ruslan Zainullin
,	· ·
Nov. 20, 2002:	Signed unrestricted free agent G Byron Dafoe
Dec. 2, 2002:	Acquired RW Chris Nielsen and D Petteri Nummelin from Columbus for RW Tomi Kallio and D Pauli Levokari
Jan. 20, 2003:	Acquired C Jeff Farkas from Vancouver for C Chris Herperger and C Chris Nielsen
Feb. 24, 2003:	Traded C Pascal Rheaume to New Jersey for future considerations
March 10, 2003:	Traded D Richard Smehlik , a sixth-round selection (Josh Disher) and an eighth-round selection (Nathan Perkovich) in the 2004 NHL Entry Draft to New Jersey for a fourth-round selection (Mike Vannelli) in the 2003 NHL Entry Draft
March 11, 2003:	Acquired F Anthony Aquino from Dallas for a sixth-round selection (Drew Bagnall) in the 2003 NHL Entry Draft and future considerations
March 28, 2003:	Signed unrestricted free agent LW Brian Maloney
June 21, 2003:	Acquired D Ivan Majesky from Florida for a second-round selection (Kamil Kreps) in the 2003 NHL Entry Draft
July 24, 2003:	Signed unrestricted free agent C Brian Swanson
Aug. 12, 2003:	Signed unrestricted free agent C Randy Robitaille; Signed unrestricted free agent LW Eric Healey
Aug. 25, 2003:	Signed unrestricted free agent LW Bill Lindsay
Sept. 10, 2003:	Singed unrestricted free agent D Shawn Heins
Sept. 15, 2003:	Traded G Milan Hnilicka to Los Angeles for future considerations
Oct. 3, 2003:	Acquired G Jani Hurme from Carolina for a fourth-round selection (Brett Carson) in the 2004 NHL Entry Draft; Claimed LW Serge Aubin from Colorado in the 2003 NHL Waiver Draft; Claimed RW Ronald Petrovicky and D Shawn Heins from the NY Rangers in the 2003 NHL Waiver Draft
Dec. 2, 2003:	Acquired D Tomas Kloucek and C Ben Simon from Nashville for LW Simon Gamache and D Kirill Safronov
Dec. 31, 2003:	Acquired D Jean-Luc Grand-Pierre from Columbus for future considerations
Jan. 6, 2004:	Acquired C Daniel Corso from Ottawa for RW Brad Tapper
Feb. 25, 2004:	Claimed LW Brad Larsen off waivers from Colorado
March 8, 2004:	Acquired D Kyle Rossiter from Florida for C Kamil Piros
maion 0, 2004.	Augusta 5 Tyle Rossici nom Florida for O Rainii I 1105

THRASHERS TEAM HISTORY ALL-TIME TRANSACTIONS

March 9, 2004: June 26, 2004:	Acquired LW Kip Brennan from Los Angeles for LW Jeff Cowan Acquired D Niclas Havelid from Anaheim for D Kurtis Foster; Acquired a fourth-round selection (Chad Painchaud) in the 2004 NHL Entry Draft from Carolina for a third-round selection (later traded to Calgary, Calgary selected Gord Baldwin) in the 2005 NHL Entry Draft; Acquired G Adam Berkhoel from Chicago for future considerations
July 1, 2004:	Signed unrestricted free agent D Jaroslav Modry
July 14, 2004: July 26, 2004:	Signed unrestricted free agent D Sarosiav moury Signed unrestricted free agent D Travis Roche ; Signed unrestricted free agent C Cory Larose Signed unrestricted free agent RW Scott Mellanby
July 30, 2005:	Traded a first-round selection (Devin Setoguchi) in 2005 NHL Entry Draft to San Jose for a first-round selection (later traded to NY Rangers, NY Rangers selected Marc Staal), a second-round selection (Chad Denny) and a seventh-round selection (Myles Stoesz) in the 2005 NHL Entry Draft; Traded a first-round selection (Marc Staal) in the 2005 NHL Entry Draft to the NY Rangers for a first-round selection (Alex Bourret) and a second-round selection (Ondrej Pavalec) in the 2005 NHL Entry Draft; Acquired D Shane Hnidy from Nashville for a fourth-round selection (Niko Snellman) in the 2006 NHL Entry Draft
Aug. 2, 2005:	Signed unrestricted free agent C Bobby Holik
Aug. 8, 2005:	Signed unrestricted free agent LW Eric Boulton; Signed unrestricted free agent LW Ramzi Abid; Signed unrestricted free agent RW Scott Barney
Aug. 9, 2005: Aug. 23, 2005: Aug. 25, 2005:	Signed unrestricted free agent LW Brian Maloney ; Signed unrestricted free agent RW Adam Smyth Acquired RW Marian Hossa and D Greg de Vries from Ottawa for RW Dany Heatley Acquired D Mark Popovic from Anaheim for RW Kip Brennan
Sept. 2, 2005:	Signed unrestricted free agent G Mike Dunham
Sept. 2, 2005. Sept. 18, 2005:	Signed unrestricted free agent RW Peter Bondra
Oct. 4, 2005:	Claimed LW Chris Kunitz off waivers from Anaheim
Oct. 4, 2005:	Signed unrestricted free agent G Steve Shields
Jan. 31, 2006:	Claimed C Rico Fata off waivers from Pittsburgh
March 1, 2006:	Acquired C Joel Stepp from Anaheim for G Jani Hurme
March 9, 2006:	Acquired D Steve McCarthy from Vancouver for a fourth-round selection (later traded to Atlanta,
	Atlanta selected Niklas Lucenius) in the 2007 NHL Entry Draft
June 13, 2006:	Acquired a fourth-round selection (Niklas Lucenius) in the 2007 NHL Entry Draft from Vancouver for C
	Tommi Santala and a fifth-round selection (Charles-Antoine Messier) in the 2007 NHL Entry Draft
June 15, 2006:	Acquired a third-round selection (Spencer Machacek) in the 2007 NHL Entry Draft from Minnesota for D Petteri Nummelin
June 21, 2006:	Signed unrestricted free agent C Cory Larose
June 24, 2006:	Acquired C Niko Kapanen and a seventh-round selection (Will O'Neill) in the 2006 NHL Entry Draft
	from Dallas for C Patrik Stefan and D Jaroslav Modry
July 3, 2006:	Signed unrestricted free agent C Steve Rucchin; Signed unrestricted free agent C Glen Metropolit
July 4, 2006:	Signed unrestricted free agent G Fred Brathwaite; Signed unrestricted free agent C Jason Krog; Signed unrestricted free agent RW Darren Haydar
July 6, 2006:	Signed unrestricted free agent G Dave Caruso
Aug. 17, 2006:	Acquired D Vitaly Vishnevski from Anaheim for LW Karl Stewart, a second-round selection (later traded to Colorado, Colorado selected T.J. Galiardi) in the 2007 NHL Entry Draft and future considerations
Aug. 31, 2006:	Signed unrestricted free agent RW Joey Crabb
Feb. 1, 2007:	Acquired D Andy Delmore and C Andre Deveaux from Tampa Bay for RW Kyle Wanvig and RW Stephen Baby
Feb. 10, 2007:	Acquired C Eric Belanger from Nashville for D Vitaly Vishnevski; Claimed LW Denis Hamel off waivers from Ottawa
Feb. 24, 2007:	Acquired D Alexei Zhitnik from Philadelphia for D Braydon Coburn
Feb. 25, 2007:	Acquired C Keith Tkachuk from St. Louis for C Glen Metropolit, a first-round selection (later traded to Calgary, Calgary selected Mikael Backlund) and a third-round selection (Brett Sonne) in the 2007 NHL Entry Draft and a second-round selection (Philip McRae) in the 2008 NHL Entry Draft and a first-

round selection (later traded to Atlanta, Atlanta selected Zach Bogosian) in the 2008 NHL Entry Draft.

THRASHERS TEAM HISTORY ALL-TIME TRANSACTIONS

Feb. 27, 2007:	Acquired RW Pascal Dupuis and a third-round selection (later traded to Pittsburgh, Pittsburgh
	selected Robert Bortuzzo) in the 2007 NHL Entry Draft from NY Rangers for RW Alex Bourret
June 23, 2007:	Acquired C Chris Thorburn from Pittsburgh for a third-round selection (Robert Bortuzzo) in the 2007
	NHL Entry Draft; Acquired RW Jesse Schultz from Vancouver for D Jimmy Sharrow
June 26, 2007:	Acquired a first-round selection (Zach Bogosian) in the 2008 NHL Entry Draft from St. Louis for C Keith
	Tkachuk and future considerations
July 1, 2007:	Signed unrestricted free agent C Todd White; Signed unrestricted free agent C Eric Perrin
July 2, 2007:	Signed unrestricted free agent D Ken Klee
July 13, 2007:	Signed unrestricted free agent C Alexandre Giroux
Aug. 8, 2007:	Signed unrestricted free agent D Karel Pilar; Signed unrestricted free agent RW Milan Bartovic
Aug. 30, 2007:	Signed unrestricted D Joel Kwiatkowski
Oct. 2, 2007:	Claimed D Karel Pilar off waivers from Chicago
Dec. 8, 2007:	Claimed RW Mark Recchi off waivers from Pittsburgh
Feb. 26, 2008:	Acquired RW Colby Armstrong, C Erik Christensen, a first-round selection (Daultan Leveille) in the
1 CD. 20, 2000.	2008 NHL Entry Draft and the rights to C Angelo Esposito from Pittsburgh for RW Marian Hossa and
	LW Pascal Dupuis; Acquired RW Joe Motzko from Washington for C Alexandre Giroux
July 2, 2008:	Signed unrestricted free agent D Ron Hainsey
July 9, 2008:	Signed unrestricted free agent B Koll Hallisey Signed unrestricted free agent C Grant
July 9, 2006.	
luly 14, 2000.	Stevenson; Signed unrestricted free agent RW Mike Hoffman
July 14, 2008:	Signed unrestricted free agent RW Jason Williams
July 17, 2008:	Signed unrestricted free agent C Marty Reasoner
Sept. 26, 2008:	·
1 10 0000	Painchaud
Jan. 10, 2009:	Claimed C Rich Peverley off waivers from Nashville
Jan. 13, 2009:	Acquired D Brett Skinner from NY Islanders for RW Junior Lessard
Jan. 14, 2009:	Acquired D Clay Wilson and a sixth-round selection (traded to Chicago, Chicago selected David
	Pacan) in the 2009 NHL Entry Draft from Columbus for RW Jason Williams
Feb. 16, 2009:	Acquired a second-round selection (Jeremy Morin) in the 2009 NHL Entry Draft and a third-round
	selection in the 2010 NHL Entry Draft from Montreal for D Mathieu Schneider and a third-round
	selection (Joonas Nattinen) in the 2009 NHL Entry
Mar. 2, 2009:	Acquired D Anssi Salmela from New Jersey for D Niclas Havelid and RW Myles Stoesz
Mar. 4, 2009:	Acquired the rights to C Eric O'Dell from Anaheim for C Erik Christensen
June 27, 2009:	Acquired a fourth-round selection (Edward Pasquale), a fourth-round selection (Ben Chiarot) and a
	seventh-round selection (Jordan Thomas-Samuels) in the 2009 NHL Entry Draft from Los Angeles for
	a fourth-round selection (Jean-Francois Berube) in the 2009 NHL Entry Draft; Acquired a fifth-round
	selection in the 2010 NHL Entry Draft from Chicago for a sixth-round selection (David Pacan) in the
	2009 NHL Entry Draft
July 1, 2009:	Acquired D Pavel Kubina and C Tim Stapleton from Toronto for D Garnet Exelby and LW Colin
	Stuart
July 2, 2009:	Signed unrestricted free agent RW Nik Antropov
July 6, 2009:	Signed unrestricted free agent C Jason Krog; Signed unrestricted free agent G Drew MacIntyre;
	Signed unrestricted free agent G Peter Mannino
July 13, 2009:	Signed unrestricted free agent RW Anthony Stewart ; Signed unrestricted free agent D Noah Welch
July 30, 2009:	Signed unrestricted free agent LW Josh Gratton ; Signed unrestricted free agent D Mike Vernace
July 00, 2000.	Signed announced not agont Err voor Gratton, Signed announced not agont D winte verified

NHL AWARDS & HONORS

NHL Maurice "Rocket" Richard Trophy

2003-04: Ilya Kovalchuk (shared)

POWERade/NHL Outstanding Player of the Year

2003-04: Ilva Kovalchuk

NHL Calder Memorial Trophy

2001-02: Dany Heatley

NHL Second Team All-Star

2003-04: Ilya Kovalchuk

NHL All-Star Game

2008-09: Ilva Kovalchuk

2007-08: Marian Hossa, Ilva Kovalchuk

2006-07: Marian Hossa, Bob Hartley (Asst. Coach)

2003-04: Ilya Kovalchuk (leading vote-getter)

2002-03: Dany Heatley (MVP)

2000-01: Donald Audette

1999-00: Petr Buzek

NHL All-Rookie Team

2007-08: Tobias Enstrom

2001-02: Dany Heatley, Ilya Kovalchuk

NHL YoungStars Game

2008-09: Bryan Little

2007-08: Tobias Enstrom

2006-07: Kari Lehtnonen

2003-04: Garnet Exelby (DNP - injured)

2001-02: Dany Heatley and Ilya Kovalchuk (MVP)

NHL Three Stars/Player of the Month

Feb. 2009: Ilva Kovalchuk (First Star)

Nov. 2007: Ilva Kovalchuk (First Star)

Nov. 2006: Marian Hossa (Second Star)

Oct. 2006: Ilva Kovalchuk (Second Star)

Oct. 2003: Ilya Kovalchuk (Offensive)

Dec. 2000: Donald Audette

NHL/Sheraton Road Performer of October

Oct. 2003: Ilya Kovalchuk

POWERade/NHL Outstanding Player of the Month

Oct. 2003: Ilya Kovalchuk

NHL Three Stars/Player of the Week

Mar. 1, 2009: Ilya Kovalchuk (Third Star)

Feb. 15, 2009; Ilva Kovalchuk (Third Star)

Jan. 18, 2009: Rich Peverley (Third Star)

Dec. 28, 2008: Bryan Little (Second Star)

Dec. 28, 2008: Bryan Little (Second Star)

Dec. 23, 2007: Kari Lehtonen (Second Star)

Nov. 4, 2007: Ilya Kovalchuk (First Star)

Mar. 4, 2007: Kari Lehtonen (First Star)

Dec. 3, 2006: Marian Hossa (Third Star)

Nov. 12, 2006: Vyacheslav Kozlov (First Star)

Oct. 29, 2006: Ilya Kovalchuk (First Star)

Jan. 8, 2006: Ilya Kovalchuk

Oct. 9, 2005: Marc Savard

Nov. 13, 2005: Ilya Kovalchuk

Oct. 26, 2003: Ilya Kovalchuk

Oct. 19, 2003: Ilya Kovalchuk

Mar. 30, 2003: Dany Heatley

NHL Rookie of the Month

Nov. 2007: Tobias Enstrom

Dec. 2001: Dany Heatley, Ilya Kovalchuk

Jan. 2002: Ilya Kovalchuk

TFAM AWARDS & HONORS

Three Stars of the Game Award Winners

2008-09: Ilva Kovalchuk

2007-08: Ilya Kovalchuk

2006-07: Marian Hossa

2005-06: Marian Hossa

2003-04: Ilya Kovalchuk

2002-03: Dany Heatley

2001-02: Milan Hnilicka and Dany Heatley

2000-01: Ray Ferraro

1999-00: Ray Ferraro

Gilner-Reeves Community Service Award Winners

2008-09: Garnet Exelby, Eric Boulton

2007-08: Niclas Havelid

2006-07: Scott Mellanby

2005-07: Scott Mellanby 2005-06: Ilya Kovalchuk

2003-04: Andy Sutton

2002-04: Andy Sutton 2002-03: Chris Tamer

2001-02: Jeff Odgers

2000-01: Damian Rhodes

1999-00: David Harlock

Players' Player Award Winners

2008-09: Marty Reasoner

2007-08: Johan Hedberg

2006-07: Johan Hedberg

2005-06: Scott Mellanby

2003-04: Pasi Nurminen 2002-03: Jeff Odgers

2001-02: Jeff Odgers

2000-01: Jeff Odgers and Chris Tamer

1999-00: Denny Lambert

Atlanta Thrashers MVP

2008-09: Ilya Kovalchuk

2007-08: Ilya Kovalchuk 2006-07: Marian Hossa

2005-06: Ilva Kovalchuk and Marian Hossa

2003-04: Ilya Kovalchuk

2002-03: Dany Heatley

2001-02: Dany Heatley and Ilya Kovalchuk

2000-01: Ray Ferraro

Dan Snyder Memorial Trophy

2008-09: Colby Armstrong

2007-08: Eric Perrin

2006-07: Vyacheslav Kozlov

2005-06: Niclas Havelid

2003-04: Garnet Exelby

MEDIA AWARDS & HONORS

The Sporting News Rookie of the Year

2001-02: Dany Heatley

The Hockey News Most Exciting Player

2003-04: Ilya Kovalchuk

The Hockey News Rookie of the Year

2001-02: Dany Heatley

Hockey Digest Coach of the Year

2003-04: Bob Hartley

Hockey Digest Rookie of the Year

2001-02: Dany Heatley and Ilya Kovalchuk (co-winners)

Hockey Digest All-Rookie Team

2001-02: Dany Heatley and Ilya Kovalchuk

THRASHERS TEAM HISTORY ALL-TIME NUMERICAL ROSTER

ALL-TIME NUMERICAL ROSTER

Johan Hedberg (2006-07 to Current) Mike Dunham (2005-2006) Damian Rhodes (1999-00 to 2001-2002)

Garnet Exelby (2002-03 to 2008-09) Petr Buzek (1999-00 to 2001-02)

Joel Kwiatkowski (2007-08) Vitaly Vishnevski (2006-07) Mark Hartigan (2002-03) Brian Pothier (2001-02) Chris Joseph (2000-01) Sergei Vyshedkevich (1999-00 to 2000-01)

Zach Bogosian (2008-09 to Current) Braydon Coburn (2005-06 to 2006-07) Chris Tamer (1999-00 to 2003-04)

Steve McCarthy (2005-06 to 2007-08) Tomas Kloucek (2003-04 to 2005-06) Gord Murphy (1999-00 to 2000-01)

Ron Hainsey (2008-09 to Current) Mark Popovic (2006-07) Shawn Heins (2003-04) Francis Lessard (2001-02 to 2002-03) David Harlock (1999-00 to 2001-02)

Nathan Oystrick (2008-09 to Current) Mark Popovic (2007-08) Greg de Vries (2005-06 to 2006-07) Chris Herperger (2002-03) Adam Burt (2000-01) Chris McAlpine (1999-00)

Mark Recchi (2007-08) Keith Tkachuk (2006-07) Frantisek Kaberle (1999-00 to 2003-04) Darryl Shannon (1999-00)

Erik Christensen (2007-08 to 2008-09) Pascal Dupuis (2006-07 to 2007-08) Glen Metropolit (2006-07) Marc Savard (2002-03 to 2005-06) Mark Hartigan (2001-02 to 2002-03) Hnat Domenichelli (1999-00 to 2001-02) Vladimir Vujtek (1999-00)

Bryan Little (2007-08 to Current) Jason Krog (2006-2007) Serge Aubin (2003-04 to 2005-06) Yuri Butsayev (2001-02) Darcy Hordichuk (2000-01) Denny Lambert (1999-00)

Eric Perrin (2007-08 to 2008-09) J.P. Vigier (2002-03 to 2006-07) Dean Sylvester (1999-00 to 2000-01)

Todd White (2007-08 to Current) Denis Hamel (2006-07) Peter Bondra (2005-06) Bill Lindsay (2003-04) Tony Hrkac (2001-02 to 2002-03) Steve Guolla (1999-00 to 2000-01) Shean Donovan (1999-00)

Slava Kozlov (2002-03 to Current) Patrik Stefan (1999-00 to 2001-02)

Jason Williams (2008-09) Jon Sim (2006-07) Rico Fata (2005-06) Ben Simon (2003-04) Tomi Kallio (2000-01 to 2002-03) Mike Stapleton (1999-00)

Dany Heatley (2001-02 to 2003-04) Andrew Brunette (1999-00 to 2000-01)

16

Bobby Holik (2005-06 to 2007-08) Jeff Cowan (2001-02 to 2003-04) Kelly Buchberger (1999-00)

Ilva Kovalchuk (2001-02 to Current) Ladislav Kohn (2000-01) Matt Johnson (1999-00)

18

Mathieu Schneider (2008-09) Marian Hossa (2005-06 to 2007-08) Brad Tapper (2002-03) Lubos Bartecko (2001-02) Jarrod Skalde (2000-01) Jason Botterill (1999-00)

Marty Reasoner (2008-09 to Current) Colby Armstrong (2007-08) Scott Mellanby (2005-06 to 2006-07) Shawn McEachern (2002-03 to 2003-04) Brad Tapper (2000-01 to 2001-02) Nelson Emerson (1999-00)

Colby Armstrong (2008-09 to Current) Steve Rucchin (2006-07) Francis Lessard (2003-04) Jeff Odgers (2000-01 to 2002-03) Jason Botterill (1999-00)

21

Brett Sterling (2007-08 to Current) Derek MacKenzie (2003-04 to 2005-06) Ray Ferraro (1999-00 to 2001-02)

Ken Klee (2007-08) Eric Belanger (2006-07) Francis Lessard (2005-06) Kamil Piros (2002-03 to 2003-04) Shean Donovan (1999-00 to 2001-02) Eric Bertrand (1999-00)

23

Jim Slater (2005-06 to Current) Ivan Majesky (2003-04) Lubos Bartecko (2002-03) Derek MacKenzie (2002-03) Brett Clark (1999-00 to 2001-02) Martin Prochazka (1999-00)

Ramzi Abid (2005-06) Chris Kunitz (2005-06) Tommi Santala (2003-04) Andreas Karlsson (1999-00 to 2001-02)

Anssi Salmela (2008-09 to Current) Andy Sutton (2001-02 to 2006-07) Kamil Piros (2001-02) Steve Staios (1999-00 to 2000-01)

Ronald Petrovicky (2003-04 to 2005-06) Pascal Rheaume (2001-02 to 2002-03) Dan Snyder (2000-01) Bryan Adams (1999-00 to 2000-01)

Chris Thorburn (2007-08 to Current) Patrik Stefan (2002-03 to 2005-06) Bob Corkum (2001-02) Denny Lambert (1999-00 to 2000-01)

Niclas Havelid (2005-06 to 2008-09) Randy Robitaille (2003-04) Jeff Farkas (2002-03) Todd Reirden (2001-02) Donald Audette (1999-00 to 2000-01) Geordie Kinnear (1999-00) Kevin Dean (1999-00)

Brad Larsen (2003-04 to 2007-08) Brian Swanson (2003-04) Kirill Safronov (2001-02 to 2002-03) Darcy Hordichuk (2001-02) Brian Pothier (2000-01) J.P. Vigier (2000-01) Johan Garpenlov (1999-00)

ALL-TIME NUMERICAL ROSTER

30

Steve Shields (2005-06) Scott Fankhouser (1999-00 to 2000-01)

31

Ondrej Pavelec (2008-09 to Current) Steve Shields (2005-06) Pasi Nurminen (2001-02 to 2003-04) Rick Tabaracci (1999-00)

32

Kari Lehtonen (2003-04 to Current) Yves Sarault (2000-01)

33

Ondrej Pavelec (2007-08) Adam Berkhoel (2005-06) Milan Hnilicka (2000-01 to 2002-03) Maxim Galanov (1999-00)

34

Shane Hnidy (2005-06 to 2006-07) Byron Dafoe (2002-03 to 2003-04) Norm Maracle (1999-00 to 2001-02)

35

Michael Garnett (2005-06) Frederic Cassivi (2001-02 to 2002-03) Scott Langkow (1999-00)

36

Eric Boulton (2005-06 to Current) Daniel Tjarnqvist (2001-02 to 2003-04) Rumun Ndur (1999-00)

37

Dan Snyder (2001-02 to 2002-03) Herbert Vasiljevs (1999-00 to 2000-01)

38

Grant Lewis (2008-09 to Current) Darren Haydar (2006-07 to 2007-08) Braydon Coburn (2005-06) Yannick Tremblay (1999-00 to 2003-04)

20

Tobias Enstrom (2007-08 to Current) Niko Kapanen (2006-07) Mark Popovic (2005-06) Kip Brennan (2003-04) J.L. Grand-Pierre (2003-04) Per Svartvadet (1999-00 to 2002-03)

40

Clay Wilson (2008-09) Luke Sellars (2001-02)

41

Joe Motzko (2008-09)
Daniel Corso (2003-04)
Simon Gamache (2002-03 to 2003-04)
Andrei Skopintsev (2000-01)

42

Joey Crabb (2008-09 to Current) Karl Stewart (2003-04 to 2005-06) Richard Smehlik (2002-03) Ed Ward (1999-00)

43

Mike Weaver (2001-02 to 2003-04)

44

Jaroslav Modry (2005-06) Uwe Krupp (2002-03)

45

Kevin Doell (2007-08) Ben Simon (2001-02 to 2002-03)

4

Spencer Machacek (2008-09 to Current)

47

Rich Peverley (2008-09 to Current) Scott Barney (2005-06) Kurtis Foster (2002-03 to 2003-04) J.P. Vigier (2001-02)

48

Boris Valabik (2007-08 to Current) Kyle Rossiter (2003-04)

49

Colin Stuart (2007-08 to 2008-09) Zdenek Blatny (2003-04)

50

Jordan LaVallee (2007-08 to Current) Joe DiPenta (2002-03)

64

Scott Lehman (2008-09 to Current)

71

Jiri Slear (2000-01 to 2001-02)

77

Alexei Zhitnik (2006-07 to 2007-08)

ALL-TIME COACHES & CAPTAINS

HEAD COACHES

Name	Dates	G	W	L	OT	PCT
John Anderson	June 20, 2008 to Current	82	35	41	6	.463
Don Waddell	Oct. 18, 2007 to June 19, 2008	76	34	34	8	.500
Bob Hartley	Jan. 14, 2003 to Oct. 17, 2007	291	136	123	32	.522
Don Waddell*	Dec. 27, 2002 to Jan. 13, 2003	10	4	5	1	.450
Curt Fraser	Oct. 2, 1999 to Dec. 26, 2002	279	64	184	31	.285

^{*} Served as interim head coach

TEAM CAPTAINS

Season	Captain
2008-09:	Ilya Kovalchuk
2007-08:	Bobby Holik
2006-07:	Scott Mellanby
2005-06:	Scott Mellanby
2003-04:	Shawn McEachern
2002-03:	Shawn McEachern
2001-02:	Ray Ferraro
2000-01:	Steve Staios
1999-00:	Kelly Buchberger

ASSISTANT COACHES

Season	Assistant Coaches
2008-09:	Randy Cunneyworth, Todd Nelson, Steve Weeks
2007-08:	Brad McCrimmon, Steve Weeks
2006-07:	Brad McCrimmon, Steve Weeks
2005-06:	Brad McCrimmon, Steve Weeks
2003-04:	Brad McCrimmon, Steve Weeks
2002-03:	Tim Bothwell*, Steve Weeks
2001-02:	Tim Bothwell, Steve Weeks
2000-01:	George Kingston, Jay Leach
1999-00:	George Kingston, Jay Leach
* Deleised of du	tion on Dog 26, 2002

^{*} Releived of duties on Dec. 26, 2002

THRASHERS TEAM HISTORY FRANCHISE TIMELINE

- **June 25, 1997:** The NHL awarded the City of Atlanta an expansion franchise to begin play in 1999-2000. The Atlanta Hockey Club, Inc., the 28th NHL franchise, established the Blue Line Club and began accepting memberships based on \$100 deposits toward season tickets.
- **Feb. 16, 1998:** "Atlanta Thrashers" announced as official team name. Former AOL Time Warner Vice Chairman and Turner Broadcasting System, Inc., founder, R.E. "Ted" Turner, named the team after the State Bird of Georgia, the Brown Thrasher.
- April 23, 1998: Unveiled official team logo in an NHL-first live Internet launch that occurred simultaneously in front of a large crowd at the CNN Center atrium in Atlanta. Former Atlanta Mayor Bill Campbell officially proclaimed Thursday, April 23, 1998 "Atlanta Thrashers Day."
- June 23, 1998: Don Waddell named the organization's first general manager.
- **Feb. 2, 1999:** Turner Broadcasting System, Inc. announced a strategic alliance with Philips. Philips gained the naming rights for the arena in downtown Atlanta, Philips Arena, the home of the Thrashers and NBA's Atlanta Hawks.
- March 15, 1999: Signed a multi-year lease to use the IceForum in Duluth as the team's official practice facility. Team officials broke ground on 15,000 square-foot training complex.
- March 27, 1999: Unveiled official home team jersey in front of several thousand fans at Centennial Olympic Park in Atlanta as part of "Park Fest."
- **June 25, 1999:** Team took part in the 1999 NHL Expansion Draft at the FleetCenter in Boston and unveiled its 1999-2000 Inaugural Season logo as part of draft weekend festivities.
- **June 26, 1999:** Acquired No. 1 overall pick in the 1999 NHL Entry Draft from Vancouver and selected Patrik Stefan, making him the first player drafted by the organization.
- July 14, 1999: Hired Curt Fraser as first head coach in franchise history and announced 1999-2000 Inaugural Season schedule.
- **Sept. 4, 1999:** Thrashers mascot "Thrash" –unveiled at Zoo Atlanta following a naming contest for kids. Team opened its first training camp at RDV Sportsplex in Orlando, Fla.
- Sept. 18, 1999: In the first event at Philips Arena, the Thrashers lost to the New York Rangers 3-2 in OT in preseason action.
- **Sept. 19, 1999:** Unveiled the team's road jersey in preseason game against the New Jersey Devils at Philips Arena.
- Sept. 28, 1999: Kelly Buchberger named first captain in Thrashers history.
- **Oct. 2, 1999:** Thrashers opened their 1999-2000 Inaugural Season before a sold-out crowd of 18, 545 at Philips Arena with a 4-1 loss to New Jersey. Kelly Buchberger scored the first goal in franchise history at 11:26 of the second period.
- Oct. 14, 1999: Damian Rhodes posted the first shutout in Thrashers history as the team won 2-0 at the New York Islanders for the franchise's first victory.
- Oct. 26, 1999: The Thrashers defeated the Calgary Flames 2-1 at Philips Arena for their first home win
- Nov. 22, 1999: Dean Sylvester became the first Thrasher to record a hat trick during a 6-3 victory vs. Vancouver at Phillips Arena.

- Feb. 6, 2000: Defenseman Petr Buzek played for the World Team at 50th NHL All-Star Game at Toronto and became Thrashers' first NHL All-Star.
- April 10, 2001: Won the NHL Entry Draft Drawing to earn the first overall pick at the 2001 NHL Entry Draft.
- **June 24, 2001:** Selected Ilya Kovalchuk with the first overall pick in the 2001 NHL Entry Draft to make him the first Russian player selected first in an NHL draft.
- **June 20, 2002:** Dany Heatley named as recipient of the 2001-02 Calder Memorial Trophy as the NHL's Rookie of the Year. Heatley and Ilya Kovalchuk named to the 2001-02 NHL's All-Rookie Team.
- **Dec. 26 & 27, 2002:** Vice President and General Manager Don Waddell dismissed Head Coach Curt Fraser. Waddell steps behind Thrashers bench as head coach for 10 games and posts franchise first victories over Carolina, Pittsburgh and Philadelphia, going 4-5-1 while coaching the team on an interim basis.
- **Jan. 14, 2003:** Hired Bob Hartley as second head coach in team history. Hartley coached first game with Thrashers on Jan. 15 with a 1-0 victory over Montreal at Philips Arena.
- Feb. 2, 2003: Dany Heatley honored with NHL All-Star MVP Award after tallying four goals in 53rd annual NHL All-Star game.
- **Nov. 25, 2003:** Unveiled third jersey, later the team's home jersey, at the morning skate prior to game against Ottawa at Philips Arena.
- **Feb. 5, 2004:** The announcement is made by Thrashers General Manager Don Waddell, the National Hockey League and Atlanta Mayor Shirley Franklin that the Thrashers and the City of Atlanta will host the 2005 NHL All-Star Weekend, at Philips Arena. The game was cancelled due to the NHL's 2004-05 work stoppage.
- March 31, 2004: Announcement of the sale of the Thrashers, along with the NBA's Hawks and operating rights to Philips Arena, to Atlanta Spirit, LLC from Turner Broadcasting System, Inc.
- April 15, 2006: It is announced by Co-owner Bruce Levenson, President and CEO Bernie Mullin and Executive Vice President and General Manager Don Waddell, along with the NHL, that Atlanta has been awarded the 2008 NHL All-Star Game.
- Jan. 28, 2007: The logo for the 2008 NHL All-Star Celebration was unveiled in a press conference at Philips Arena featuring NHL Commissioner Gary Bettman, Thrashers Co-Owner Bruce Levenson, President and CEO Bernie Mullen and Executive Vice President and General Manager Don Waddell.
- **April 12, 2007:** The Thrashers make their playoff debut, hosting the New York Rangers in Game One of the Eastern Conference Quarterfinals at Philips Arena in front of a sold-out crowd.
- Oct. 17, 2007: Head Coach Bob Hartley is releived of duties. Executive Vice President and General Manager Don Waddell takes over as head coach for the remainder of the season.
- Jan. 26-27, 2008: Atlanta hosts the 2008 NHL All-Star Weekend at Philips Arena, including the SuperSkills Competition and the 56th NHL All-Star Game at Philips Arena.
- June 20, 2008: John Anderson named the fourth head coach in team history.
- Oct. 7, 2008: The Thrashers unveiled the new third jersey at the 2009 Face-Off Event at Philips Arena before season ticket-holders.
- Jan. 11, 2009: Ilya Kovalchuk named Team Captain at the annual Thrashers Casino Night event.

THRASHERS TEAM HISTORY

PLAYOFF RESULTS

2007 EASTERN CONFERENCE QUARTERFINALS

GM	DATE	OPPONENT	RE	SULT	GWG	GOALTENDERS	ATTEN.
1	4/12	NY Rangers	L	3-4	Nylander	Lehtonen/Lundqvist	18,857
2	4/14	NY Rangers	L	1-2	Shanahan	Hedberg/Lundqvist	18,803
3	4/17	at NY Rangers	L	0-7	Nylander	Lehtonen/Lundqvist	18,200
4	4/18	at NY Rangers	L	2-4	Cullen	Hedberg/Lundqvist	18,200

PLAYOFF STATISTICS

2007 FASTERN CONFERENCE QUARTERFINALS

PLAYER	GP	ATOI	G	Α	PTS	+/-	PIM	PP	SH	GW	S	PCTG
Keith Tkachuk	4	16:32	1	2	3	2	12	0	0	0	11	9.1
Pascal Dupuis	4	20:28	1	2	3	2	4	0	0	0	7	14.3
Ilya Kovalchuk	4	18:42	1	1	2	-1	19	0	0	0	12	8.3
Niclas Havelid	4	24:14	0	2	2	-5	0	0	0	0	4	0.0
Brad Larsen	4	16:56	0	2	2	1	0	0	0	0	4	0.0
Shane Hnidy	4	15:47	1	0	1	-1	0	0	0	0	4	25.0
Eric Belanger	4	16:47	1	0	1	-6	12	1	0	0	3	33.3
Greg de Vries	4	19:17	1	0	1	-2	4	0	0	0	5	20.0
Bobby Holik	4	15:23	0	1	1	0	0	0	0	0	12	0.0
Marian Hossa	4	18:55	0	1	1	-6	6	0	0	0	10	0.0
Andy Sutton	4	17:33	0	0	0	-2	10	0	0	0	4	0.0
Garnet Exelby	4	15:38	0	0	0	-1	6	0	0	0	3	0.0
Jon Sim	4	5:29	0	0	0	-1	0	0	0	0	2	0.0
Eric Boulton	4	5:03	0	0	0	-1	24	0	0	0	1	0.0
Alexei Zhitnik	4	25:20	0	0	0	-4	4	0	0	0	5	0.0
Vyacheslav Kozlov	4	17:33	0	0	0	-6	6	0	0	0	7	0.0
Scott Mellanby	4	13:33	0	0	0	-2	4	0	0	0	4	0.0
Jim Slater	4	5:10	0	0	0	-2	2	0	0	0	1	0.0
00417511050	0.0				•	41/0		0) (0)	_		DIM	

GOALTENDER	GP	W	L	EN	SO	GA	AVG.	SA	SV%	G	Α	PIM	MINS
Johan Hedberg	2	0	2	0	69	5	2.56	64	.928	0	0	0	117:29
Kari Lehtonen	2	0	2	0	73	11	5.59	62	.849	0	0	0	118:04

PLAYOFF FIRSTS

Game: April 12, 2007 vs. NY Rangers (Eastern Conference Quarterfinals, Game One)

Loss: April 12, 2007 vs. NY Rangers (ATL 3, NYR 4)
Home Loss: April 12, 2007 vs. NY Rangers (ATL 3, NYR 4)
Road Loss: April 17, 2007 at NY Rangers (ATL 0, NYR 7)

Lineup: April 12, 2007 vs. NY Rangers

Goalies: Kari Lehtonen and Johan Hedberg

Defense: Garnet Exelby, Greg de Vries, Andy Sutton, Niclas Havelid, Shane Hnidy, Alexei Zhitnik Forwards: Keith Tkachuk, Pascal Dupuis, Slava Kozlov, Jon Sim, Bobby Holik, Ilya Kovalchuk,

Marian Hossa, Scott Mellanby, Eric Belanger, Jim Slater, Brad Larsen, Eric Boulton

Goal: Eric Belanger, at 19:01 of the 1st period, April 12, 2007 vs. NY Rangers

Assists: Niclas Havelid and Keith Tkachuk, at 19:01 of the 1st period, April 12, 2007 vs. NY Rangers

Power play goal: Eric Belanger, at 19:01 of the 1st period, April 12, 2007 vs. NY Rangers

Penalty: Andy Sutton, at 16:31 of the 1st period, April 12, 2007 vs. NY Rangers

Power play attempt: 18:42 of the 1st period (Hooking on Michal Rozsival), April 12, 2007 vs. NY Rangers

Multiple-assists game: Brad Larsen (2A), April 12, 2007 vs. NY Rangers
Multiple-point game: Brad Larsen (2A), April 12, 2007 vs. NY Rangers
Goalie loss: Kari Lehtonen, 4-3 April 12, 2007 vs. NY Rangers

Goal allowed: Kari Lehtonen, by Jaromir Jagr at 12:50 of the 1st period, April 12, 2007 vs. NY Rangers

TEAM RECORDS

Goals

Most goals, season: 6, 2007

 Most goals, series:
 6, 2007 CQF vs. NY Rangers

 Most goals, game:
 3, 4/12/07 vs. NY Rangers

 Most goals, home game:
 3, 4/12/07 vs. NY Rangers

 Most goals, road game:
 2, 4/18/07 at NY Rangers

 Most goals, one period:
 1 (6x), last - 4/18/07 at NY Rangers (2nd Per.)

 Most goals, first period:
 1 (2x), last - 4/18/07 at NY Rangers

 Most goals, second period:
 1 (2x), last - 4/18/07 at NY Rangers

Most goals, third period: 1, 4/14/07 vs. NY Rangers

Most goals allowed, season:

Most goals allowed, series:

Most goals allowed, game:

Most goals allowed, home game:

Most goals allowed, home game:

Most goals allowed, road game:

Most goals allowed, one period:

 Most goals allowed, one period:
 3, 4/1/107 at NY Rangers (first period)

 Most goals allowed, first period:
 3, 4/17/07 at NY Rangers

 Most goals allowed, second period:
 2 (2x), last – 4/17/07 at NY Rangers

 Most goals allowed, third period:
 2 (2x), last – 4/18/07 at NY Rangers

Most goals, season, both teams: 23, 2007

Most goals, series, both teams: 23, 2007 CQF vs. NY Rangers

Most goals, game, both teams: 7 (2x), last – 4/17/07, Atlanta 0 at NY Rangers 7
Most goals, one period, both teams: 3 (2x), last – 4/17/07, Atlanta 0 at NY Rangers 3 (1st per.)

Most goals, first period, both teams: 3, 4/17/07, Atlanta 0 at NY Rangers 3

Most goals, second period, both teams: 3, 4/12/07, Atlanta 1 vs. New York Rangers 2
Most goals, third period, both teams: 2 (3x), last – 4/18/07, Atlanta 0 at NY Rangers 2

Most consecutive goals:

Most consecutive goals allowed: 7, 4/17/07 at NY Rangers

Largest margin of victory:

Largest margin of victory, home game:

-

Largest margin of victory, nome game:

Largest margin of victory, road game:

Largest margin of defeat: 7, 4/17/07 at New York Rangers (7-0)

Largest margin of defeat, home game: 1 (2x), last – 4/14/07 vs. New York Rangers (2-1)

Largest margin of defeat, road game: 7, 4/17/07 at New York Rangers (7-0)

Power Play

Most power play goals, season: 1, 2007

 Most power play goals, series:
 1, 2007 CQF vs. NY Rangers

 Most power play goals, game:
 1, 4/12/07 vs. NY Rangers

 Most power play goals, one period:
 1, 4/12/07 vs. NY Rangers (1st Per.)

Most power play goals, first period: 1, 4/12/07 vs. NY Rangers

Most power play goals, second period:

Most power play goals, third period:

Most power play chances, game:

Most power play chances, home game:

Most power play chances, road game:

Most power play chances without a goal, game:

Most power play chances without a goal, game:

6, 4/14/07 vs. NY Rangers

6, 4/14/07 vs. NY Rangers

Most power play goals allowed, season: 5, 2007

Most power play goals allowed, series: 5, 2007 CQF vs. NY Rangers
Most power play goals allowed, game: 3, 4/17/07 at NY Rangers
Most power play goals allowed, one period: 2, 4/17/07 at NY Rangers (3rd Per.)

THRASHERS TEAM HISTORY PLAYOFF HISTORY

Power Play (cont,)

Most power play goals allowed, first period:

Most power play goals allowed, second period: Most power play goals allowed, third period:

Most power play chances allowed:

Most power play chances allowed, home game: Most power play chances allowed, road game: 1 (2x), last - 4/18/07 at NY Rangers

1, 4/17/07 at NY Rangers 2, 4/17/07 at NY Rangers

9, 4/17/07 at NY Rangers

6, 4/14/07 vs. NY Rangers 9, 4/17/07 at NY Rangers

Points

Most points, season: Most points, series: Most points, game:

Most points, home game: Most points, road game: Most points, one period:

Most points, first period: Most points, second period: Most points, third period:

Most points allowed, season:

Most points allowed, series:
Most points allowed, game:
Most points allowed, home game:

Most points allowed, road game: Most points allowed, period:

Most points, series, both teams: Most points, game, both teams: Most points, home game, both teams:

Most points, road game, both teams: Most points, one period, both teams: 17, 2007 (6G, 11A)

17, 2007 CQF vs. NY Rangers (6G, 11A) 9, 4/12/07 vs. NY Rangers (3G, 6A) 9, 4/12/07 vs. NY Rangers (3G, 6A)

6, 4/18/07 at NY Rangers (2G, 4A)

3 (5x), last - 4/18/07 at NY Rangers (1G, 2A - 3rd Per.)

3 (2x, last – 4/18/08 at NY Rangers (1G, 2A) 3 (2x), last – 4/18/07 at NY Rangers (1G, 2A) 3, 4/12/07 vs. NY Rangers (1G, 2A)

48, 2007 (17G, 31A)

48, 2007 CQF vs. NY Rangers (17G, 31A) 21, 4/17/07 at NY Rangers (7G, 14A) 12, 4/17/07 vs. NY Rangers (4G, 8A) 21, 4/17/07 at NY Rangers (7G, 14A)

9, 4/17/07 at NY Rangers (3G, 6A - 1st Per.)

65, 2007 CQF vs. NY Rangers

21 (2x), last – 4/17/07 at NY Rangers (7G, 14A)

21, 4/12/07 vs. NY Rangers (7G, 14A) 21, 4/17/07 at NY Rangers (7G, 14A)

9 (2x), last - 4/17/07 at NY Rangers (3G, 6A - 1st Per.)

Assists

Most assists, season:

Most assists, series: Most assists, game:

Most assists, home game: Most assists, road game: Most assists, one period:

Most assists, first period: Most assists, second period:

Most assists, third period: Most assists allowed, season: Most assists allowed, series:

Most assists allowed, game: Most assists allowed, home game:

Most assists allowed, road game:

Most assists allowed, road game.

Most assists, series, both teams:

Most assists, game, both teams: Most assists, home game, both teams:

Most assists, road game both teams: Most assists, one period both teams: 11. 2007

11, 2007 CQF vs. NY Rangers 6, 4/12/07 vs. NY Rangers

6, 4/12/07 vs. NY Rangers 4, 4/18/07 at NY Rangers

2 (5x), last – 4/18/07 at NY Rangers (2nd Per.)

2 (2x), last – 4/18/07 at NY Rangers 2 (2x), last – 4/18/07 at NY Rangers

2, 4/12/07 vs. NY Rangers

31, 2007

31, 2007 CQF vs. NY Rangers

6, 4/12/07 vs. NY Rangers 6, 4/12/07 vs. NY Rangers

4, 4/18/07 at NY Rangers

2 (5x), last - 4/18/07 at NY Rangers (2nd Per.)

42, 2007 CQF vs. NY Rangers 14 (2x), last – 4/17/07 at NY Rangers

14, 4/12/07 vs. NY Rangers 14, 4/17/07 at NY Rangers

6 (3x), last - 4/17/07 at NY Rangers (1st Per.)

Shots

Most shots, season:

Most shot, series: Most shots, game:

Most shots, home game: Most shots, road game:

Most shots, one period: Most shots, first period: 99, 2007

99, 2007 CQF vs. NY Rangers

28, 4/14/07 vs. NY Rangers 28, 4/14/07 vs. NY Rangers

26, 4/18/07 at NY Rangers 12, 4/14/07 vs. NY Rangers (3rd Per.)

10, 4/18/07 at NY Rangers

Shots (cont.)

Most shots, second period: 11, 4/17/07 at NY Rangers
Most shots, third period: 12, 4/14/07 vs. NY Rangers
Most shots, overtime:

Most shots allowed, season: 143, 2007

 Most shots allowed, series:
 143, 2007 CQF vs. NY Rangers

 Most shots allowed, game:
 39, 4/14/07 vs. NY Rangers

 Most shots allowed, home game:
 39, 4/14/07 vs. NY Rangers

 Most shots allowed, road game:
 35, 4/17/07 at NY Rangers

 Most shots allowed, one period:
 17, 4/12/07 vs. NY Rangers (2nd Per.)

 Most shots allowed, first period:
 13 (2x), last – 4/17/07 at NY Rangers

 Most shots allowed, second period:
 17, 4/12/07 vs. NY Rangers

Most shots allowed, overtime:

Most shots allowed, third period:

Most shots, series, both teams: 242, 2007 CQF vs. NY Rangers

 Most shots, game, both teams:
 67, 4/14/07 vs. NY Rangers (39, ATL 28, NYR 39)

 Most shots, home game, both teams:
 67, 4/14/07 vs. NY Rangers (ATL 28, NYR 39)

 Most shots, road game, both teams:
 57, 4/18/07 at NY Rangers (ATL 26, NYR 31)

Most shots, one period, both teams: 27 (2x), last – 4/14/07 vs. NY Rangers (ATL 12, NYR 15, 3rd Per.)

15, 4/14/07 vs. NY Rangers

Most shots, first period, both teams: 21, 4/12/07 vs. NY Rangers (ATL 8, NYR 13)
Most shots, second period, both teams: 27, 4/12/07 vs. NY Rangers (ATL 10, NYR 17)
Most shots, third period, both teams: 27, 4/14/07 vs. NY Rangers (ATL 12, NYR 15)

Most shots, overtime, both teams:

Largest margin outshooting opponent, game:

Largest margin outshooting opponent, home game:

Largest margin outshooting opponent, road game:

Largest margin outshooting opponent, one period: 2, 4/18/07 at NY Rangers (ATL 10, NYR 8, 3rd Per.)

Largest margin outshot by opponent, game: Largest margin outshot by opponent, home game: Largest margin outshot by opponent, road game: Largest margin outshot by opponent, one period: 14 (2x), last – 4/17/07 at NY Rangers (ATL 21, NYR 35) 14, 4/12/07 vs. NY Rangers (ATL 24, NYR 38) 14, 4/17/07 at NY Rangers (ATL 21, NYR 35) 7, 4/12/07 vs. NY Rangers (ATL 10, NYR 17, 2nd Per.)

Fewest shots, season: 99, 2007

 Fewest shots, series:
 99, 2007 CQF vs. NY Rangers

 Fewest shots, game:
 21, 4/17/07 at NY Rangers

 Fewest shots, one period:
 3, 4/17/07 at NY Rangers (3rd Per.)

 Fewest shots, first period:
 7, 4/17/07 at NY Rangers

 Fewest shots, second period:
 8, 4/14/07 vs. NY Rangers

Fewest shots, second period:8, 4/14/07 vs. NY RangersFewest shots, third period:3, 4/17/07 at NY Rangers

Fewest shots allowed, season: 143, 2007 Fewest shots allowed, series: 143, 2007 CQF vs

Fewest shots allowed, series: 143, 2007 CQF vs. NY Rangers
Fewest shots allowed, game: 31, 4/18/07 at NY Rangers

Fewest shots allowed, one period: 8 (2x), last – 4/18/07 at NY Rangers (1st Per.)

Fewest shots allowed, first period: 8, 4/18/07 at NY Rangers
Fewest shots allowed, second period: 11, 4/18/07 at NY Rangers
Fewest shots allowed, third period: 8, 4/12/07 vs. NY Rangers

Fewest shots, series, both teams:

Fewest shots, game, both teams: 56, 4/17/07 at NY Rangers (ATL 21, NYR 35)
Fewest shots, one period, both teams: 12, 4/17/07 at NY Rangers (ATL 3, NYR 9, 3rd Per.)
Fewest shots, first period, both teams: 18 (2x), last – 4/18/07 at NY Rangers (ATL 10, NYR 8)
Fewest shots, third period, both teams: 21, 4/18/07 at NY Rangers (ATL 10, NYR 11)
Fewest shots, third period, both teams: 12, 4/17/07 at NY Rangers (ATL 3, NYR 9)

THRASHERS TEAM HISTORY PLAYOFF HISTORY

Panalties

Most penalties, season: 36, 2007

 Most penalties, series:
 36, 2007 CQF vs. NY Rangers

 Most penalties, game:
 18, 4/17/07 at NY Rangers

 Most penalties, period:
 11, 4/17/07 at NY Rangers (3rd Per.)

Most penalties, series, opponent: 25, 2007 CQF vs. NY Rangers
Most penalties, game, opponent: 12, 4/17/07 at NY Rangers
Most penalties, period, opponent: 6, 4/17/07 at NY Rangers (3rd Per.)

Most penalties, series, both teams: 61, 2007 CQF vs. NY Rangers
Most penalties, game, both teams: 30, 4/17/07 at NY Rangers

Most penalties, period, both teams: 17, 4/17/07 at NY Rangers (ATL 11, NYR 6, 3rd Per.)

Most penalty minutes, season: 115, 2007

 Most penalty minutes, series:
 115, 2007 CQF vs. NY Rangers

 Most penalty minutes, game:
 79, 4/17/07 at NY Rangers

 Most penalty minutes, period:
 57, 4/17/07 at NY Rangers (3rd Per.)

Most penalty minutes, series, opponent: 77, 2007 CQF vs. NY Rangers
Most penalty minutes, game, opponent: 51, 4/17/07 at NY Rangers
Most penalty minutes, period, opponent: 31, 4/17/07 at NY Rangers (3rd Per.)

Most penalty minutes, series, both teams: 192, 2007 CQF vs. NY Rangers
Most penalty minutes, game, both teams: 130, 4/17/07 at NY Rangers
Most penalty minutes, period, both teams: 88, 4/17/07 at NY Rangers (3rd Per.)

INDIVIDUAL RECORDS

Goals

Most goals, career: 1, six players
Most goals, one season: 1, six players in 2007

Most goals, one series: 1, six players in 2007 CQF vs. NY Rangers

Most goals, one game: 1 (6x), last – Greg de Vries on 4/18/07 at NY Rangers
Most goals, one period: 1 (6x), last – Greg de Vries on 4/18/07 at NY Rangers (2nd Per.)

Power Play Goals

Most power play goals, career: 1, Eric Belanger
Most power play goals, one season: 1, Eric Belanger in 2007

Most power play goals, one series:

1, Eric Belanger in 2007 CQF vs. NY Rangers
1, Eric Belanger on 4/12/07 vs. NY Rangers
1, Eric Belanger on 4/12/07 vs. NY Rangers
2, Eric Belanger on 4/12/07 vs. NY Rangers
3, Eric Belanger on 4/12/07 vs. NY Rangers

Shorthanded Goals

Most shorthanded goals, career:

Most shorthanded goals, one season:

Most shorthanded goals, one series:

Most shorthanded goals, one game:

Most shorthanded goals, one period:

Assists

 Most assists, career:
 2, four players

 Most assists, one season:
 2, four players in 2007

 Most assists, one series:
 2, four players in 2007 CQF vs. NY Rangers

 Most assists, one game:
 2, Brad Larsen on 4/12/07 vs. NY Rangers

Most assists, one period: 1 (11x), last – Marian Hossa on 4/18/07 at NY Rangers (2nd Per.)

Points

Most points, career:3, Pascal Dupuis (1G, 2A), Keith Tkachuk (1G, 2A)Most points, one season:3, Pascal Dupuis (1G, 2A), Keith Tkachuk (1G, 2A) in 2007Most points, one series:3, Pascal Dupuis (1G, 2A), Keith Tkachuk (1G, 2A) in 2007 CQF vs. NYRMost points, one game:2 (2x), last - Pascal Dupuis, 4/12/07 vs. NY Rangers (1G, 1A)

Most points, one period: 1 (16x), last - 4/18/07 at NY Rangers (2nd Per.)

Shots

 Most shots, career:
 12, Bobby Holik, Ilya Kovalchuk

 Most shots, one season:
 12, Ilya Kovalchuk, Bobby Holik in 2007

 Most shots, one series:
 12, Ilya Kovalchuk, Bobby Holik in 2007)

 Most shots, one game:
 4 (4x), last – Ilya Kovalchuk on 4/18/07 at NY Rangers

 Most shots, one period:
 3 (2x), last – Ilya Kovalchuk on 4/18/07 at NY Rangers (3rd Per.)

Penalty Minutes

Most penalty minutes, career: 24, Eric Boulton
Most penalty minutes, one season: 24, Eric Boulton in 2007

Most penalty minutes, one series: 24, Eric Boulton in 2007 CQF vs. NY Rangers
Most penalty minutes, game: 22, Eric Boulton on 4/17/07 at NY Rangers
Most penalty minutes, one period: 17. Ilva Kovalchuk on 4/17/07 at NY Rangers (2nd Per.)

GOALTENDER RECORDS

Games Played

Most games played, career: 2, Kari Lehtonen, Johan Hedberg
Most games played, one season: 2, Kari Lehtonen, Johan Hedberg in 2007

Most games, one series: 2, Kari Lehtonen, Johan Hedberg in 2007 CQF vs. NY Rangers

Wins

Most wins, career:

Most wins, one season:

Most wins, one series:

Minutes

Most minutes, career:118, Kari LehtonenMost minutes, one season:118, Kari Lehtonen in 2007

Most minutes, one series: 118, Kari Lehtonen in 2007 CQF vs. NY Rangers

Shutouts

Most shutouts, career:

Most shutouts, season:

Most shutouts, series:

Longest shutout streak:

Saves/Saves/Goals Against

Most shots against, career: 73, Kari Lehtonen
Most shots against, season: 73, Kari Lehtonen in 2007

Most shots against, series:73, Kari Lehtonen in 2007 CQF vs. NY RangersMost shots against, game:39, Johan Hedberg on 4/14/07 vs. NY RangersMost shots against, period:17, Kari Lehtonen on 4/12/07 vs. NY Rangers (2nd Per.)

Most saves, career: 64, Johan Hedberg
Most saves, season: 64, Johan Hedberg in 2007

 Most saves, series:
 64, Johan Hedberg in 2007 CQF vs. NY Rangers

 Most saves, game:
 37, Johan Hedberg on 4/14/07 vs. NY Rangers

 Most saves, period:
 15, Kari Lehtonen on 4/12/07 vs. NY Rangers (2nd Per.)

Most goals against, career:11, Kari LehtonenMost goals against, season:11, Kari Lehtonen in 2007Most goals against, series:11, Kari Lehtonen in 2007 CQF vs. NY Rangers

Highest cave persontage egreen 020 Johan Hodbard

 Highest save percentage, career:
 .928, Johan Hedberg

 Highest save percentage, season:
 .928, Johan Hedbeg in 2007

High save percentage, series: .928, Johan Hedberg in 2007 CQF vs. NY Rangers

Lowest goals-against average, career: 2.56, Johan Hedberg Lowest goals-against average, season: 2.56, Johan Hedberg in 2007

Lowest goals-against average, series: 2.56, Johan Hedberg in 2007 CQF vs. NY Rangers

American Property of the second	-		morning the state of the state of	The state of the s	100	mon !	Mary Co.			Equipment of the last		W)(and the same
					_	AR S				_	AYOF		
PLAYER		. NO.	SEASON(S)	GP	G		PTS	PIM	GP	G	A I	PTS	PIM
Abid, Ramzi	LW	24	2005-06	6	0	2	2	6	-	-	-	٠	-
-	-	-	8, 2005. Became a free										
Adams, Bryan	LW	26	1999-00 to 2001-02	11	0	1	1	2	-	-	-	•	•
•			1, 1999. Became a free a	•	•		51	81					
Armstrong, Colby	RW		2007-08 to Current	100	26	25			- Itan Lava	- ::::::::::::::::::::::::::::::::::::	- 	- O NII I	- L Entra
			the rights to Angelo Esp Hossa and Pascal Dupu				selec	uon (Dai	illan Leve	ille) iri	ine 200	חויו סי	L Entry
Aubin, Serge	LW	10	2003-04 to 2005-06	140	17	32	49	152					
			Waiver Draft on Oct. 3, 2						2006				
Audette, Donald	RW	28	1999-00 to 2000-01	78	39	43	82	76					
	Los Ang	eles with	Frantisek Kaberle for Ke	elly Buch	berger	and N	elson	Emersor	on Mar.	13, 200	0. Tra	ded to)
Buffalo for Kan	nil Piros	and a fo	urth-round draft selection	(later tra	aded to	St. Lo	ouis, S	t. Louis	selected l	gor Val	eev) in	the 2	2001
NHL Entry Dra													
Barney, Scott	RW	47	2005-06	3	0	0	0	0	-	-	-	-	•
•		U	8, 2005. Became a free	•	,			••					
Bartecko, Lubos	LW		2001-02 to 2002-03	108	20	23	43	38		-		-	;
			urth-round selection (Igor	· valeyev) in the	2001	NHL I	entry Dra	aπ on Jun	24, 2	001. Be	came	a tree
agent on July 1 Belanger, Eric	r, 2003. C	22	2006-07	24	9	6	15	12	4	1	0	4	12
			ly Vishnevski on Feb 10,							'	U	'	12
Bertrand, Eric	LW	22	1999-00	8	0	0	0	4	1, 2007.				
			Wes Mason for Sylvain (-		1999. Tra	ded to	Philade	elphia	for
Brian Wesenbe								,					
Blatney, Zdenek	LW	49	2003-04	20	3	0	3	6	-			-	
Selected in the	third ro	und, 68th	n overall, in 1999 NHL Er	ntry Draft	. Beca	me a fi	ree ag	ent on J	uly 1, 200	4.			
Bogosian, Zach	D	4	2008-09 to Current	47	9	10	19	47	-	-	-	-	
		und, third	overall, in the 2008 NHL	Entry D									
Bondra, Peter	RW	12	2005-06	60	21	18	39	40	-	-	-	٠	•
•			. 18, 2005. Became a fre	•									
Boterill, Jason	LW		1999-00	25	1	4	5	17		- 	-	- 10: -	
Dmitri Vlasenk			Pushor on July 15, 1999	. Iraded	i to Ca	igary w	/ith Da	irryi Sna	nnon for F	inat Do	menicr	ieiii a	na
Boulton, Eric	LW	36	2005-06 to Current	246	14	24	38	439	4	0	0	0	24
Signed as a fre				240	17	27	50	400	•	U	٠	٠	27
Brennan, Kip	LW	39	2003-04	5	0	0	0	17			-		
Acquired from	Los Ang	eles for	Jeff Cowan on Mar. 9, 20	04. Trad	ed to A	naheir	n for N	Mark Pop	ovic on A	ug. 25,	2005.		
Brunette, Andrew	LW	15	1999-00	158	38	71	109	56	-	-	-		-
Acquired from	Nashvil	e for a fif	th-round selection (Matt	Hendrick	s) in th	e 2000) NHL	Entry D	aft on Jur	e 21, 1	1999. B	ecam	e a
free agent on J													
Buchberger, Kelly	LW	16	1999-00	68	5	12	17	139		-	. :		-
			ansion Draft on June 25	, 1999.	Traded	to Los	Ange	les with	Nelson Er	nerson	for Dor	nald A	udette
and Frantisek I	Kaberle D	on Mar.	•	27	0	2	2	27					
Burt, Adam	_		2000-01 14, 2000. Retired following		-	_	2	21		-	-	•	•
Butsayev, Yuri	RW	10	2001-02	24	4	0	4	12				_	_
• '			d-round selection (later t				-		ted Jeff G	enovv)	in the	2002	NHL
•			. 19, 2002. Became a fre					40 00100		001)			
Buzek, Petr	D `	2	1999-00 to 2001-02	77	5	14	19	62	-			-	
Selected from	Dallas i	n Expans	ion Draft on June 25, 199	99. Trad	ed to (Calgary	with a	a sixth-ro	ound selec	tion (A	dam Pa	ardy)	in the
2004 NHL Entr	y Draft	for Jeff C	owan and Kurtis Foster of	n Dec. 1	8, 200	1.							
Christensen, Erik	С	9	2007-08 to 2008-09	57	7	16	23	16	-	-	-	٠	-
			the rights to Angelo Esp										
		or Mariar	Hossa and Pascal Dupu	iis on Fe	b. 26,	2008.	Tradeo	I to Anal	neim for th	e rights	s to Erio	C O'D	ell on
March 4, 2009.		22	1000 00 to 2001 02	44	4	•	4	40					
Clark, Brett	D Montro	23 ol in Evna	1999-00 to 2001-02 nsion Draft on June 25,	44 1000 Tr	1 adod to	3 Color	4 ado fo	18 r Frador	- Cassis:	on lo-	24 20	- 102	-
Coburn, Braydon	viontrea D	ıı ın ⊑ xpa 4	2005-06 to 2006-07	1999. 118 38	10e0 to 0	5 5	ado 10 5	r Freder 34	u Uassivi	он Jan -	. 24, 20		_
			verall, in 2003 NHL Entry						- exei 7hitni	on Fa	h 24	2007	-
Corkum, Bob	C	27	2001-02	65	3	4	7	16			<u>-</u> , ,	_001.	
,			agent on July 16, 2001. T						ection (Pa	ul Flac	he) in tl	ne 20	02
NHL Entry Dra									, -		, -		

		R	EGULA	R SEASO	ON	7, 1, 1	PLAY	OFFS		
PLAYER POS	S. NO. SEASON(S)	GP	G	A PTS	PIM	GP	G	A PI	SP	IM
Corso, Daniel C	41 2003-04 for Brad Tapper on Jan. 6,	7 2004 Passama	0	1 1	0	-	-	-	-	-
Cowan, Jeff LW	16 2001-02 to 2003		-	21 37	233					
	with Kurtis Foster for Petr) in the	2004 N	NHL En	itry Dr	aft
	ded to Los Angeles for Kip I									
Crabb, Joey RW	42 2008-09 to Cur		4	5 9	28	-	-	-	•	-
Signed as an unrestric Dean, Kevin D	cted free agent on Aug. 31, 3 28 1999-00	2006. 23	1	0 1	14				_	
,	rsey in Expansion Draft on					nd seled	tion (N	- lark Mo	Rae)	in
the 2000 NHL Entry Dr	, ,				-				,	
De Vries, Greg D	7 2005-06 to 2000	6-07 164	10	49 59	142	4	1	0	1	4
	with Marian Hossa for Dany					nt on J	uly 1, 2	007.		
DiPenta, Joe D	50 2002-03 Iphia for Jarrod Skalde on N	3 Mar 4 2002 B	1 ecame a	1 2	0 on July 1 20	103	-	-	•	-
Doell, Kevin C	45 2007-08	viai. 4, 2002. D	0	1 1	4	-				
	t on June 30, 2004. Becam				-					
Domenichelli, Hnat LW	9 1999-00 to 200°			32 61	56	-	-	-		-
	with Dmitri Vlasenkov for D	Darryl Shannor	and Jaso	on Botterill	on Feb. 11, 2	2000. Ti	raded to	o Minne	esota	for
Andy Sutton on Jan. 2: Donovan, Shean RW	2, 2002. 12, 22 1999-00 to 200 °	1-02 144	22 2	24 46	105				_	
,	to for Rick Tabaracci on De					- Mar. 1	5. 2002			-
Dupuis, Pascal RW	9 2006-07 to 200		13	7 20	28	4	1	2	3	4
	ngers with a third-round sele									
	lex Bourret. Traded to Pittsb							n, the r	ights t	to
Angelo Esposito and a Emerson, Nelson RW	a first-round selection (Dault 19 1999-00	tan Leveille) in 58		NHL Entry 19 33	Draft on Fet). 26, 20	J08. -		_	
,	ated free agent on Aug. 3, 1					er for F	onald.	- Audette	and	•
Frantisek Kaberle on N		ooo. maada to	200711190	,,,,,,,,,,,,,,,,,,,,,,,,,,,,,,,,,,,,,,,	o., 24020.	,00	oriala .	iuuoiii	Jana	
Enstrom, Tobias D	39 2007-08 to Curr			60 70	94	-	-	-		-
•	round, 239th overall, in the			40 40	F44		•	•	•	
Exelby, Garnet D	2 2002-03 to 2008 round, 217th overall, in the			40 46 Fraded to 3	511	4 Yolin Str	0 part for	0 Paval		6 2 20
Tim Stapleton on July		1999 MILL LIII	iy Diait.	iraueu io i	OTOTILO WILLI	JUIIII JU	uait iui	ravei	Nubili	a all
Farkas, Jeff RW	28 2002-03	3	0	0 0	0	-	-	-		-
·	ver for Chris Herperger and					ing the	2002-0	3 seas	on.	
Fata, Rico C	14 2005-06	6	0	1 1	4	0 0	-	-	•	-
Ferraro, Ray C	om Pittsburgh on Jan. 31, 2 21 1999-00 to 200			s by wasn 91 147	ington on ivia	rcn 9, 2	.006.			
	eted free agent on Aug. 9, 1					on (late	r tradeo	to Flo	rida.	
	Bellissimo) in the 2002 NH					. (,	
Foster, Kurtis D	47 2002-03 to 2003		0	1 1	0	-	-	-	•	-
	with Jeff Cowan for Petr B			selection (Jeff Pardy) in	the 200)4 NHL	Entry I	Draft o	on
Galanov, Maxim D	I to Anaheim for Niclas Have 33 1999-00	elia on June 20 40	0, 2004. 4	3 7	20			_	_	
	gh in Expansion Draft on Ju		•			000.				
Gamache, Simon LW	41 2002-03 to 2003		0	1 1	2	-	-	-		-
	d, 290th overall, in the 2000) NHL Entry Dr	aft. Trade	d to Nash	ille with Kirill	Safron	ov for T	omas I	Klouce	ek
and Ben Simon on De		70	2 .	44 40	24					
Garpenlov, Johan LW Selected from Florida i	29 1999-00 in Expansion Draft on June	73 25 1999 Ben		14 16 e agent or	31 5 July 1, 2000		-	-	•	-
Grand-Pierre, J-Luc D	39 2003-04	27	2	2 4	26					
	ous for future considerations	on Dec. 31, 2	003. Clair	ned on wa	ivers by Was	hington	on Ma	r. 9, 20	04.	
Guolla, Steve C	12 1999-00 to 2000			25 41	27	-	-	-	-	-
	om Tampa Bay on Mar. 1, 2		-							
Hainsey, Ron D	6 2008-09 to Curr eted free agent on July 2, 20		6	33 39	32	-	-	-	•	•
Hamel, Denis LW	12 2006-07	3	1	0 1	0		-	-		
,	om Ottawa on Feb. 10, 200					27, 200	7.			
Harlock, David D	6 1999-00 to 200	1-02 128	0	8 8	116	-	-	-	-	-
	Islanders in Expansion Draft venth-round selection (Joe F									

			RE	EGULAR	SEASON	-	PLAYO	FFS	24
PLAYER	POS. NO.	SEASON(S)	GP	G A	PTS PIM	GP		PTS P	MI
Hartigan, Mark	C 9, 3	2002-03	23	5 2	7 8			-	•
Signed as an u Havelid, Niclas	inrestricted free	agent on March 27, 200 2005-06 to 2008-09		contract bo	bught out following 82 184	2002-03 4	season.	2	0
		rtis Foster on June 26, 2							U
March 2, 2009		.,			, ,				
Haydar, Darren	RW 38	2006-07 to 2007-08		1 7	8 2	-		-	•
Signed as an u Heatley, Dany	inrestricted free	agent on July 4, 2006. 2001-02 to 2003-04		ree agent o	n July 1, 2008. 181 132	_			
• •		overall, in the 2000 NH				de Vries	and Maria	n Hossa	on
Aug. 23, 2005.									
Heins, Shawn	D 6	2003-04	17	0 4	4 16			•	
		agent on Sept. 10, 200 Waiver Draft on Oct. 3, 2					it. 30, 2003	. Claimed	1
Herperger, Chris	LW 7	2002-03	27	4 1	5 7				
		/ 31, 2002. Traded to Va							_
Hnidy, Shane	D 34	2005-06 to 2006-07 fourth-round selection (N		5 10	15 99	4 ft on Jul	1 0	1 Bocomo	0
free agent on J		iodi ili-iodila selection (i	VIKO SHEIIIII	an) in the 2	000 NIIL LIIIIY DIA	iit Oii Jui	y 30, 2003	. Decame	а
Holik, Bobby	C 16	2005-06 to 2007-08	228	41 55	96 255	4	0 1	1	0
-		g. 2, 2005. Became a fre	-						
Hossa, Marian	RW 18	2005-06 to 2007-08 rom Ottawa for Dany He		108 140		4	0 1	1 nuis for C	6 olby
		he rights to Angelo Espo							
Draft on Feb. 2					`	,			
Hordichuk, Darcy	,	9 2000-01 to 2001-02		1 1	2 165	- 		• : /!	
		th overall, in the 2000 Nection (John Zeiler) in the							
		the 2002 NHL Entry Dr.			t for raini canonov,	rtuolan	Zamumina	iiu a iouii	u I-
Hrkac, Tony	C 12	2001-02 to 2002-03		27 43	70 26	-		-	
		agent on July 16, 2001	. Became a 64	free agent 2 5					
Johnson, Matt Selected from		1999-00 Expansion Draft on June				d-round	selection (ater trade	ed to
		as selected Yared Hago					,		
Joseph, Chris	D 3	2000-01	19	0 3	3 20	-		•	•
Kaberle, Frantisek	D 8	enix. Became a free age 1999-00 to 2003-04		20 82	102 110				
,		th Donald Audette for Ke				Mar. 13,	2000. Beca	ame a free	е
agent on July 1									
Kallio, Tomi	RW 14	2000-01 to 2002-03 Expansion Draft on Jun		22 29 Traded to	51 38	uli Lavak	ari for Chri	- o Nioloon	• and
Petteri Numme			le 25, 1999.	Traded to	Columbus with Pat	III Levok	an ior Chin	s inieiseri	anu
Kapanen, Niko	C 39	2006-07	60	4 9	13 20	-			
•		eventh-round selection (,		NHL Entry Draft f	or Patrik	Stefan and	d Jaroslav	/
Modry on June Karlsson, Andreas	24, 2006. Claii C 24	med on waivers by Phoe 1999-00 to 2001-02		. 27, 2007. 11 27	38 50				
,		re considerations on Jur				y 1, 200	2.	-	
Kinnear, Geordie	D 28	1999-00	4	0 0	0 13	-		-	
-	nrestricted free	agent on Aug. 12, 1999). Traded to 72	New Jerse		erations	on Nov. 6,	2000.	
Klee, Ken Signed as an I		2007-08 agent on July 2, 2007.				Chad Pa	 ainchaud fo	r Mathiei	
Schneider on S		ago o oa.y 2, 2007.			2.44 24.00.1 4.14	onaa r		, ,,,,,,,,,,,,,,,,,,,,,,,,,,,,,,,,,,,,,	-
Kloucek, Tomas	D 5	2003-04 to 2005-06		0 0	0 27	-			
		n Simon for Simon Gama				came a fr	ee agent o	1 July 1, 2	1006
Kohn, Ladislav Acquired from	LW 17 Anaheim for Se	2000-01 rgei Vyshedkevich and \$	26 Scott Langk	3 4 ow on Feb.	7 44 9, 2001, Became	a free an	ent on Jul	v 1. 2001	
Kovalchuk, Ilya	LW 17	2001-02 to Current				4	1 1		19
		t overall, in the 2001 NH							
Kozlov, Vyacheslav	LW 13	2002-03 to Current econd-round selection (I		137 253		4	0 0 kim Lindetr	0 öm) in the	6
•		econa-rouna selection (I cond-round selection (Je						,	
Entry Draft on				. ,		,	,		

			- Comment	Manhata .	R	EGUL	AR S	EASO	N		PLA	YOFF	s	
PLAYER	POS.	NO.	SEASON(S)	GP	G	Α	PTS	PIM	GP	G	A F	TS	PIM
Krog, Jason	С	10	2006-07 to		14	1	2	3	10		-			-
Signed as a free Krupp, Uwe	agent D	on July 4 44	, 2006. Becan 2002-03	ne a free ag	ent on J 4	uly 1, 2 0	.008. S 0	igned of	as an un	restricted f	ree age	ent on .	July 6	, 2009.
Signed as an ur	-			19. 2002. F		-	-	-		-	•	•		•
Kunitz, Chris	LW	24	2005-06	,	2	0	0	0	2	-	-	-		-
Claimed on wai				2005. Clair			•			18, 2005.				
Kwiatkowski, Joel	D 	3	2007-08	2007 Beer	18	0	5	5	20	- - d aa a fra	-	- 	. 6. 00	•
Signed as an un Lambert, Denny	LW		1999-00 to		140	e agen	13	19 1, 20	434	eu as a liei	ageni	on July	, 0, 20	JU9. •
Acquired from N										considerat	ions or	July 2	2, 200	1.
Larsen, Brad	LW	29	2003-04 to	2007-08	202	15	17	32	74	4	0	2	2	0
Claimed on wai			do on Feb. 2	5, 2004. Tra	aded to A	Anaheir	n with	Ken K	lee and (Chad Pain	chaud	for Mat	thieu	
Schneider on S LaVallee, Jordan	ept. 26, LW	2008. 50	2007-08 to	Current	4	1	1	2	0		_	_		
Selected in the						-		-	٠	_	_	-	-	-
Lehman, Scott	D	51	2008-09 to		1	0	0	0	0	-	-	-		-
Selected in the					,									
Lessard, Francis Acquired from F	RW		2001-02 to		91	1	3	4	268	- -\d	-	• •	- 	· ion
(Joe Pavelski) ii											evenun-	round	seleci	lion
Lewis, Grant	D	38	2008-09 to		1	0	0	0	0	-	-	-		
Selected in the				the 2004 N										
Lindsay, Bill	LW	12	2003-04		24	0	0	0	25	-	-	-	•	-
Signed as an ur Little, Bryan	nrestrict LW	ed free a	gent on Aug. 2007-08 to		3ecame :	a free a	agent o	on July 67	1, 2004. 42					
Selected in the							30	01	42	-	-			-
Machacek, Spencer		46	2008-09 to		2	0	0	0	0	-	-	-		-
Selected in the					,									
MacKenzie, Derek	C		2001-02 to		28	0	2	2	20	-		-	•	-
Selected in fifth Majesky, Ivan	rouna,	23	erall, in the 19 2003-04	999 NHL EI	itry Drai	т. веса 3	me a ı	ree ag 10	ent on Ju	uly 1, 2007				
Acquired from F				ection (Karr						t on June	21, 200)3. Bed	ame	a free
agent on July 1														
McAlpine, Chris	D	7	1999-00	M	3	0	0		2	-	-	-	•	-
Acquired from T McCarthy, Steve	ampa E	say tor ivi	2005-06 to		11, 2000 117	л. веса 12	me a	33 ree ag	ent on J	uly 1, 200	J. -			
Acquired from \										ected Nikl	as Luc	enius)	in the	2007
NHL Entry Draft		rch 9, 20			on July	1, 200	8.					,		
McEachern, Shawn	RW	19	2002-03 to		128	27	54	. 81	104	- D: D	-	- 5	-	-
Acquired from C Became a free				ction (Dan	lurpie) ir	1 the 20	JU4 NI	IL Enti	y Draπ t	or Brian P	otnier c	n June	29, 2	2002.
Mellanby, Scott	RW	19 19	2004. 2005-06 to	2006-07	140	24	46	70	118	4	0	0	0	4
Signed as a free	e agent	on July 2					seaso	n.						
Metropolit, Glen	С	9	2006-07		57	12	16	28	20	-	-	-	•	-
Signed as a free Mikael Backlund														
in the 2008 Enti						2007	Entry t	Jiail ai	iu a seco	ona-rouna	selecti	on (Pn	IIIP IVI	crae)
Modry, Jaroslav	D	44	2005-06	05. 20, 20	79	7	31	38	76	-		-		-
Signed as a free						trik Ste	fan fo	r Niko I	Kapanen	and a sev	enth-re	ound s	electio	on
(Will O'Neill) in			•	June 24, 20			•		•					
Motzko, Joe Acquired from V	RW Nashino	41	2008-09	uv on Feh	26 200	1 R Bers	0 me a	1 free an	0 ent on 1	ulv 1 200	- a	-		•
Murphy, Gord	D	5	1999-00 to		85	4	21	25	50	uly 1, 200	· •			
Acquired from F	lorida v	vith Herb	ert Vasiljevs, I	Daniel Tjarı	nqvist an	d a six	th-rou	nd sele	ction (lat	ter traded	to Dalla	as, Dal	las se	elected
Justin Cox) on .				e agent on										
Ndur, Rumun	D vors fro	36 m Pango	1999-00	1000 Pa	27	1	0	1 July 1	71	-	•	•	•	-
Claimed on wai Odgers, Jeff	vers fro	m Range 20	2000-01 to		202	ree age 12	ent on 15	July 1,	2000. 532					
Claimed from M										y 1, 2003.				
Oystrick, Nathan	D	7	2008-09 to	Current	53	4	8	12	50	-	-	-	-	-
Selected in the	seventh	round, 1	198th overall,	in the 2002	NHL Er	try Dra	aft.							

			F	EGUI	LAR SI	EASC	N		PLA	YOFF	S	and and a
PLAYER	POS. NO.	SEASON(S)	GP	G		PTS		GP	G	A F	TS	PIM
Petrovicky, Ronald Claimed from	RW 26 NY Rangers in	2003-04 to 2005- NHL Waiver Draft on 0		24 Becar	27 ne a fre	51 e ager	185 nt on July 1	. 2006.	-	-	-	-
Perrin, Eric	C 11	2007-08 to 2008-		19	49	68	62	-	-	-		
Peverley, Rich	C 47	e agent on July 1, 200 2008-09 to Curre	nt 39	12	gent on 22	35	, 2009. 18				-	
Claimed on war Piros, Kamil		shville on Jan. 10, 2008 22 2001-02 to 2003-		3	4	7	10			_	_	_
,		fourth-round draft sele						ected Igo	r Valee	v) in t	he 20	01
,		udette on Mar. 13, 200						ar. 8, 200	4.			
Popovic, Mark	,	5, 7 2005-06 to 2007- lip Brennan on Aug. 25		0 mo a f	3	3 ent on	10 July 1 200	- Ω	-	-	-	•
Pothier, Brian	D 29, 3			3	6	9	24	· •				
Signed as an		e agent on Apr. 8, 200 y Draft on June 29, 20		Ottaw	a for Sh	nawn M	/IcEachern	and a six	th rou	nd sel	ectior	n (Dan
Prochazka, Martin	RW 23	1999-00	3	0	1	1	0		-		-	
Acquired from agent on July		sixth-round selection (N	lax Kondration	ev) in t	he 2001	NHL	Entry Draft	on July	15, 199	99. Be	came	a free
Reasoner, Marty	C 19	2008-09 to Curre	nt 79	14	16	30	36			-		-
Signed as an Recchi, Mark	unrestricted fre	e agent on July 17, 20 2007-08	08. 53	12	28	40	20					
,		sburgh on Dec. 8, 200						•	•	•	•	•
Reirden, Todd	D 28	2001-02	65	3	5	8	82	-	-	-	-	-
Signed as an Rheaume, Pascal	unrestricted fre C 26	e agent on July 16, 20 2001-02 to 2002-		a free 15	agent o	n July 33	1, 2002. 49					
,		icago on Nov. 14, 2001						tions on I	- Feb. 24	- 1. 200	3.	•
Robitaille, Randy	C 28	2003-04	69	11	26	37	20		•	•	-	-
•		e agent on Aug. 12, 20				,						
Rossiter, Kyle Acquired from	D 48 Florida for Kar	2003-04 mil Piros on Mar. 8, 200	2 04 Became	0 a free :	1 agent o	1 n July	0 1 2004	•	-	-	-	-
Rucchin, Steve	C 20	2006-07	47	5	16	21	14	-		-	-	-
Signed as an Safronov, Kirill	unrestricted fre D 29	e agent on July 3, 200 2001-02 to 2002-		free a	gent on 2	July 1	, 2008. 16					
		Ruslan Zainullin and a						· NHL En	- trv Dra	ft for I	- Darcv	
Hordichuk, a f	ourth-round se	lection (Lance Monych shville with Simon Gam) and a fifth-i	ound s	election	n (Johr	Zeiler) in	the 2002	NHL			
Salmela, Anssi	D 25	2008-09 to Curre	nt 9	1	2	3	2	-	-	-		-
	New Jersey fo	or Niclas Havelid and N 2003-04	lyles Stoesz 33	on Ma 1	rch 2, 2 2	009. 3	22					
Santala, Tommi Selected in the		2003-04 245th overall, in the 19			_	•		th a fifth-	round:	- select	ion	•
	ine Messier) in	the 2007 NHL Entry D										y Draft
Sarault, Yves	LW 32	2000-01	20	5	4	9	26	-	-	-	-	-
Savard, Marc	C 9	e agent on July 20, 20 2002-02 to 2005-	06 184	63	133	196	262	-)1. •		-	-
		uslan Zainullin on Nov.	15, 2002. Be	came 4			n July 1, 2 50	006.				
Schneider, Mathieu Acquired from		2008-09 ien Klee, Brad Larsen a		-	11 id on Se	15 ept. 26		ded to M	- ontreal	- with	- a third	- d-round
selection (Joo	nas Nattinen) i	n the 2009 NHL Entry I	Draft for a se	cond-r	ound se	election						
Draft and a thi	ird-round selec D 40	tion in the 2010 NHL E 2001-02	•	Feb. 1	16, 2009 0	9. 0	2					
,		d, 30th overall, in the 19	1 999 NHL Ent			-		n July 1.	2004.	•	•	•
Shannon, Daryl	D 8	1999-00	49	5	13	18	65		-	-	-	-
		ansion Draft on June 2	5, 1999. Tra	ded to	Calgar	y with	Jason Bott	erill for H	nat Do	menic	helli a	and
Sim, Jon	ov on Feb. 11,	2000. 2006-07	77	17	12	29	60	4	0	0	0	0
,		lly 13, 2006. Became a						-	-	-	-	-
Simon, Ben		14 2001-02 to 2003-		3	1	4	43		- 000	-	-	-
		ninth-round selection (red from Nashville with										
	e agent on July			- 51. 101	5511	Ju. 10		54.101	.5. 011		_, _0	

REGULAR SEASON PLAYO							YOFF	s					
PLAYER	POS.	NO.	SEASON(S)	GP	G	ΑI	PTS	PIM	GP	G	AF	PTS	PIM
Skalde, Jarrod Signed as a fre		18 on July 2	2000-01 1, 2000. Traded to Phila	19 adelphia t	1 for Joe	2 DiPen	3 ta on	20 Mar 4 2	- 002	-	٠	-	•
Skopintsev, Andrei	D	41	2000-01 7, 2000. Became a free	17	1	3	4	16	-	-	-	-	-
Slater, Jim	C :	23	2005-06 to Current	274	31	39	70	201	4	0	0	0	2
Slegr, Jiri	D	71	overall, in 2002 NHL Ent 2000-01 to 2001-02	71	6	21	27	87	-	-		-	
•	-		ird-round selection (late Detroit for Yuri Butsay						-	,			
	enovy) in		2 NHL Entry Draft on M 2002-03			9	11	16	_	_		_	
Signed as a fre	e agent o	on July 1	0, 2002. Traded to New	Jersey v	vith a s	ixth-ro	und se	election (
selection (Nath Draft on March			the 2004 NHL Entry Dra	ft for a fo	urth-ro	und se	election	n (Michae	el Vannelli) in the	2003	NHL	Entry
Snyder, Dan Signed as a fre			2000-01 to 2002-03 i, 1999.	49	11	5	16	64		-	•	-	•
Staios, Steve	D	25	1999-00 to 2000-02	97	11	16	27	203	-	-		-	-
	ne 2000 N	IHL Entr	ansion Draft on June 25 y Draft on June 12, 200										2000.
Stapleton, Mike	-	14	1999-2000	62	10	12	22	30		-			
Selected from I Stefan, Patrik			pansion Draft on June 2 1999-00 to 2005-06	5, 1999. 414			ee age 177	nt on July 148	y 1, 2000 •				
			verall, in the 1999 NHL						oslav Mo	dry for I	Niko K	apan	en
Sterling, Brett	LW	21	Will O'Neill) in the 2006 2007-08 to Current	19	2	2	ne 24, 4	16	-	-	-	-	-
Selected in the Stewart, Karl		ound, 4° 42	1st overall, in the 2005 N 2003-04 to 2005-06	NHL Entr	y Draft. 0	1	1	19					
Signed as an u	nrestricte	d free a	gent on Sept. 28, 2001. Galiardi) in the 2007 N	Traded to	o Anah	eim wi	th a se	econd-rou					
Stuart, Colin	LW	49	2007-08 to 2008-09	51	8	5	13	24		-			
			overall, in the 2001 NH	IL Entry [Oraft. Ti	raded	to Toro	onto with	Garnet E	xelby fo	r Pave	el Kul	oina and
Tim Stapleton of Sutton, Andy	D	25	2001-02 to 2006-07	273	21	66	87		4	0	0	0	10
Acquired from Svartvadet. Per		a for Hna 39	at Domenichelli on Jan. 1999-00 to 2002-03	22, 2002 247	. Becar 17	ne a fr 34	ee ag	ent on Ju 58	ıly 1, 200	7.			
Acquired from	Dallas for		round selection (Justin (June 26, 1	1999. B	ecame	a fre	e
agent on July 1 Swanson, Brian		29	2003-04	2	0	1	1	0					
-			gent on July 24, 2003. E			-							
Sylvester, Dean		11 r futuro :	1999-00 to 2000-01 considerations on June	95 25 1000	21 Bocar	16	37	32	- - - 1 200	-	•	-	•
Tamer, Chris		4	1999-00 to 2003-04	23, 1999 339	. Decai	38	50	503	ily 1, 200	-			-
Selected from I			pansion Draft on June 2						y 1, 2004				
Tapper, Brad		,	2000-01 to 2002-03 gent on Apr. 11, 2000. T	71	14 Ottowa	11	25	72	lan 6 20	-	•	-	-
Thorburn, Chris	RW	27	2007-08 to Current ird-round selection (Rob	155	12	21	33	196	-	-	-	-	-
Tjarnqvist, Daniel		1 101 a 111 36	2001-02 to 2003-04	218	1220) III	43	53	60	Diail Oil C	une 22 •	, 200	· .	-
			Murphy, Herbert Vasilje									selec	ted
Justin Cox) in t Tkachuk, Keith		NHL Ent 8	ry Draft for Trevor Kidd 2006-07	on June :	25, 199 7	9. Bed 8	ame a	a free age	ent on Jul 4	y 1, 200 1)4. 2	3	12
,		-	Metropolit, a first-round										
and a third-rou	nd selecti	on (Bret	t Sonne)in the 2007 Ent	ry Draft a	and a s	econd-	round	selection	n (Philip N	(IcRae	in the	2008	Entry
Draft on Feb. 2			o St. Louis with future of June 26, 2007.	onsiderat	tions fo	r a firs	t-roun	d selection	on (Zach I	Bogosia	n) in ti	he 20	08 NHL
Tremblay, Yannick	D	38	1999-00 to 2003-04	300	33		107	144			-		-
			sion Draft on June 25, 19				•		2004.				
Valabik, Boris Selected in the		48 id, 10th	2007-08 to Current overall, in the 2004 NHL	57 . Entry Di	0 raft.	5	5	174	•	•	•	•	•

to the first of the second						Ways.		THE	San B	State of	
				EGULA						YOFF	
PLAYER	POS. NO.	SEASON(S)	GP	G		PTS		GP	G	A P	TS PIM
Vasiljevs, Herbert	RW 37	1999-00 to 2000-01		5 sixth ro	5	10	18	- adad ta D	- allaa F	- Vallas s	
		d Murphy, Daniel Tjarno ntry Draft for Trevor Kid									elected
Vigier, J.P. RW		2000-01 to 2006-07		23	23	46	97	-	y 1, 20 -	•	
Signed as an u	inrestricted free	agent, March 24, 2000.	. Became a	a free ag	ent or	n July	1, 2007.				
Vishnevski, Vltaly	D 3	2006-07	52	3	9	12	31	-	-	-	
		Carl Stewart and a seco						ado, Colo	rado s	elected	T.J.
,	LW 9	ft. Traded to Nashville f 1999-00	or Eric Bel	anger or 0	1 Feb. 0	. 10, 2 0	007. 0				
Vujtek, Vladimir		agent on July 15, 1999	-	-	-	-	-	-	-	-	
Vyshedkevish, Serge		1999-00 to 2000-01		2	5	7	16	-			
		future considerations or		1999 . T	raded	l to An	naheim wit	h Scott La	angkov	for La	dislav Kohi
on Feb. 9, 200											
Weaver, Mike	D 43	2001-02 to 2003-04		0	6	6	30	-	-	-	
•		agent on June 15, 2000			gent o		y 1, 2004. 60				
White, Todd	C 12	2007-08 to Current agent on July 1, 2007.	156	36	74	110	60	-	-	-	
Williams, Jason	RW 14	2008-09	41	7	11	18	8				
		agent on July 14, 2008					-	nd a sixth-	round	selectio	n (later
		ected David Pacan) in									,
Zhitnik, Alexei	D 77	2006-07 to 2007-08		5	17	22	72	4	0	0	0 4
Acquired from I	Philadelphia for	Braydon Coburn on Fe	b. 24, 200	7. Contra	act bo	ught c	out on Jun	e 30, 200	8.		
GOALTENDERS											
GONETENDENO			R	EGULA	AR SE	EASC	N		PLA	YOFF	3
GOALTENDER	NO.	SEASON(S)	GP	W-L-O	T SC) G	AA	GP \	N-L-O	T SO	GAA
Berkhoel, Adam	33	2005-06	9	2-4-1			3.80	-	-	-	-
		re considerations on Ju					•	ıly 1, 200	6.		
Cassivi, Frederic	35	2001-02 to 2002-03		3-4-0			3.89		-	-	-
Dafoe, Byron	34	ett Clark on Jan. 24, 20 2002-03 to 2003-04		9-22-2			aly 1, 2003 3.72). _			
		agent on Nov. 19, 2002									
Dunham, Mike	1	2005-06	17	8-5-2	-		2.77	-			-
	inrestricted free	agent on Sept. 2, 2005	. Became	a free ag	gent o	n July	1, 2006.				
Fankhouser, Scott	30	1999-00 to 2000-01	23	4-12-2	. () 3	3.31	-	-	-	-
		agent on Aug. 24, 1999									
Garnett, Michael	35	2005-06	24	10-7-4			3.44		-	-	-
	third round, 80t	h overall, in the 2001 N					-			0	2 56
Hedberg, Johan	•	2006-07 to Current agent on July 1, 2006.	90	36-31-8	0	1 3	3.24	2	0-2-0	U	2.56
Hnilicka, Milan	33	2000-01 to 2002-03	117	29-65-1	3 !	5 3	3.29				
,		agent on July 28, 2000						derations	on Sen	t. 15. 2	003.
Langkow, Scott	35	1999-00	15	3-11-0			1.31	-	-	-	-
		re considerations on Ju	ne 25, 199	99. Trade	ed to A	Anahei	im with Se	ergei Vysh	edkevi	ch for L	.adislav
Kohn on Feb. 9											
Lehtonen, Kari	32	2003-04 to Current		94-83-1	7 14	4 2	2.87	2	0-2-0	0	5.59
Maracle. Norm	first round, seco	ond overall, in the 2001 1999-00 to 2001-02		y Draft. 6-28-5	. ,	1 3	3.45				
,		pansion Draft on June						2002	•		•
Nurminen, Pasi	31	2001-02 to 2003-04	,	48-54-1		•	2.98	ı, 2002. •			
,		9th overall, in the 2001						05.			
Pavelec, Ondrej	33, 31	2007-08 to Current		6-10-0			3.42	-	-		
Selected in the	second round,	41st overall, in the 2009	5 NHL Ent	ry Draft.							
Rhodes, Damian	1	1999-00 to 2001-02		14-48-1			3.60	-	-	-	-
'		considerations on June						/ 1, 2002.			
Shields, Steve	30, 31	2005-06	5	1-2-1			1.28	•	-	-	-
Signed as an u Tabaracci, Rick	inrestricted free	agent on Oct. 27, 2005 1999-00	. Became	a free ag 0-1-0			1, 2006. I.07				
		agent on Nov. 3, 1999.						on Dec 5	- R 1000	-	•
oigileu as all u	uncoulottu iide	agoni on 1404. 3, 1399.	nautu (0	OUIUIAU	0 101 3	JIICall	וושאחווחת	UII DEC. (J, 1995	,.	