

STANLEY CUP PLAYOFFS CUIDE





Table of Contents & Playoff Schedule

INTRODUCTION		
Table of Contents Media Policies		
		Z-,
OWNERSHIP & FRONT		
Staff Directory		4-!
Lincoln Holdings LLC		
Ted Leonsis		
Dick Patrick		
George McPhee		
Hockey Operations		1 ¹
Bruce Boudreau		12-13
Assistant Coaches		14-1!
2009-10 CAPITALS NO	TEC	
Capitals-Canadiens Series I		14 1
2009-10 Capitals Notes	113t01 y	10-1. 10 1:
Capitals Off-the-Ice Notes		
capitals off-the-lee Notes		
2009-10 STATISTICS		
Individual Statistics		
Game-by-Game Results		
Home and Road Statistics		
Even-Strength and Special 7	Teams	2
Situational Statistics		28-30
Highs, Lows and Streaks		3
Shootouts and Penalty Shot	S	3
Individual Game-by-Game S		
Goals and Shots by Period		4
Injuries and Illnesses		4:
Transactions		
PLAYERS Roster	Kane	
Aucoin47-48	Knuble	85-87
Backstrom49-51	Laich	
Beagle 52-53	Laing	
Belanger54-55	Morrison	
Bourque56-57 Bradley58-59	Morrisonn Neuvirth	
Carlson 60-61	Ovechkin	
Chimera 62-63	Perreault	
Corvo64-65	Poti	
Erskine 66-67	Schultz	
Fehr68-69	Semin	109-111
Fleischmann70-71	Sloan	
Giroux72-73	Steckel	
A. Gordon74-75	Theodore	
B. Gordon76-77	Varlamov	
Green	Walker Wilson	
In the System		
-		
OPPONENTS Carios History and 2000 10	Doulous	120 10
Series History and 2009-10	Keviews	130-10
RECORD BOOK		
Updated Career Leaders		188
Updated Single-Season Lea	ıders	189
Updated Record Book		190-194
PI AYOFF HISTORY		10
PLAYOFF HISTORY Vear-by-Year Results		
Year-by-Year Results		104 10
Year-by-Year Results All-Time Playoff Scoring		196-19
Year-by-Year Results All-Time Playoff Scoring Career Leaders and All-Time	e Goaltending	198
Year-by-Year Results	e Goaltending	198 199
Year-by-Year Results	e Goaltending	198 199 200
Year-by-Year Results	e Goaltending	198
Year-by-Year Results	e Goaltending s	198

2010 EASTERN CONFERENCE OUARTERFINALS

#1 Washington vs. #8 Montreal		
7 p.m.	Montreal at Washington	
7 p.m.	Montreal at Washington	
7 p.m.	Washington at Montreal	
7 p.m.	Washington at Montreal	
7 p.m.	Montreal at Washington	
7 p.m.	Washington at Montreal	
TBD	Montreal at Washington	
	7 p.m. 7 p.m. 7 p.m. 7 p.m. 7 p.m. 7 p.m. 7 p.m.	

SERIES B	#2 New Jersey vs. #7 Philadelphia		
Wed., April 14	7:30 p.m.	Philadelphia at New Jersey	
Fri., April 16	7:30 p.m.	Philadelphia at New Jersey	
Sun., April 18	6 p.m.	New Jersey at Philadelphia	
Tues., April 20	7:30 p.m.	New Jersey at Philadelphia	
*Thurs., April 22	7 p.m.	Philadelphia at New Jersey	
*Sun., April 25	TBD	New Jersey at Philadelphia	
*Tues April 27	7:30 p.m.	Philadelphia at New Jersey	

SERIES C	#3 Buf	falo vs. #6 Boston
Thurs., April 15	7 p.m.	Boston at Buffalo
Sat., April 17	1 p.m.	Boston at Buffalo
Mon., April 19	7 p.m.	Buffalo at Boston
Wed., April 21	7 p.m.	Buffalo at Boston
*Fri., April 23	7 p.m.	Boston at Buffalo
*Mon., April 26	7 p.m.	Buffalo at Boston
*Wed., April 28	7 p.m.	Boston at Buffalo

SERIES D	#4 Pittsb	urgh vs. #5 Ottawa
Wed., April 14	7 p.m.	Ottawa at Pittsburgh
Fri., April 16	7 p.m.	Ottawa at Pittsburgh
Sun., April 18	6:30 p.m.	Pittsburgh at Ottawa
Tues., April 20	7 p.m.	Pittsburgh at Ottawa
*Thurs., April 22	7 p.m.	Ottawa at Pittsburgh
*Sat., April 24	7 p.m.	Pittsburgh at Ottawa
*Tues., April 27	7 p.m.	Ottawa at Pittsburgh

2010 WESTERN CONFERENCE OUARTERFINALS

SERIES E	#1 San Jo	se vs. #8 Colorado
Wed., April 14	10:30 p.m	.Colorado at San Jose
Fri., April 16	10:30 p.m	.Colorado at San Jose
Sun., April 18	9:30 p.m.	San Jose at Colorado
Tues., April 20	10 p.m.	San Jose at Colorado
*Thurs., April 22	10:30 p.m	.Colorado at San Jose
*Sat., April 24	TBD	San Jose at Colorado
*Mon., April 26	TBD	Colorado at San Jose

SERIES F	#2 Chicaş	go vs. #7 Nashville
Fri., April 16	8:30 p.m.	Nashville at Chicago
Sun., April 18	8:30 p.m.	Nashville at Chicago
Tues., April 20	9 p.m.	Chicago at Nashville
Thurs., April 22	8:30 p.m.	Chicago at Nashville
*Sat., April 24	3 p.m.	Nashville at Chicago
*Mon., April 26	TBD	Chicago at Nashville
*Wed., April 28	TBD	Nashville at Chicago

SERIES G	#3 Vancouver vs. #6 Los Angeles		
Thurs., April 15	10 p.m.	Los Angeles at Vancouver	
Sat., April 17	10 p.m.	Los Angeles at Vancouver	
Mon., April 19	10 p.m.	Vancouver at Los Angeles	
Wed., April 21	10 p.m.	Vancouver at Los Angeles	
*Fri., April 23	10 p.m.	Los Angeles at Vancouver	
*Sun., April 25	TBD	Vancouver at Los Angeles	
*Tues April 27	TBD	Los Angeles at Vancouver	

SERIES H	#4 PIIUEII	IX VS. #3 Detroit
Wed., April 14	10 p.m.	Detroit at Phoenix
Fri., April 16	10 p.m.	Detroit at Phoenix
Sun., April 18	3 p.m.	Phoenix at Detroit
Tues., April 20	6:30 p.m.	Phoenix at Detroit
*Fri., April 23	10 p.m.	Detroit at Phoenix
*Sun., April 25	2 p.m.	Phoenix at Detroit
*Tues., April 27	TBD	Detroit at Phoenix
* if necessary	All Times	Eastern

2009-10 WASHINGTON CAPITALS PLAYOFF GUIDE

Written, edited and designed by the Washington Capitals media relations staff:

Nate Ewell, Paul Rovnak, Kelly Murray and Jeffrey Weinstein

Cover Design: Andy Mattice

Special Thanks: The Elias Sports Bureau, Bob

Waterman

Photography: Mitchell Layton, NHL Images/Getty Images Staff, Bruce Bennett, Rafael Suanes, Greg Fiume, Washington Capitals Archives

Washington Capitals

Kettler Capitals Iceplex 627 N. Glebe Rd., Suite 850 Arlington, VA 22203 202.266.2200 Fax: 202.266.2360 WashingtonCaps.com



For media inquiries regarding the Washington Capitals, please contact a member of our Media Relations Staff:

Nate Ewell, Senior Director of Media Relations newell@washcaps.com | 202.266.2357

Paul Rovnak, Assistant Director of Media Relations provnak@washcaps.com | 202.266.2356

Kelly Murray, Communications Coordinator kmurray@washcaps.com | 202.266.2310

Jeffrey Weinstein, Media Relations Assistant jweinstein@washcaps.com | 202-266-2313

Vice President, Communications: Kurt Kehl

Game Night Press Box Staff: Conor Beamer, Derek Berry, Ted Lynch, Hannah Maier, Emily McGee, Briana Spence, Brittany Vanderpool





Media Policies

CREDENTIALS & MEDIA SERVICES

Media Credentials

The Washington Capitals will honor 2009-10 season media credentials that feature a Stanley Cup playoff logo sticker for the team's home games at Verizon Center during the first three rounds of the Stanley Cup playoffs. As in the regular season, anyone with a season credential who requires a press box seat must alert a member of the media relations staff that they are planning to attend by 4 p.m. the day prior to a game.

Media who do not have a season credential may apply for single-game credentials. These requests must be made in writing to a member of the Capitals media relations staff and be received no later than noon the day prior to a game.

As always, credentials and seat assignments are subject to availability.

While each club handles credentials for the first three rounds of the playoffs, the National Hockey League's public relations office manages the credential process for the Stanley Cup final. An application for Stanley Cup final credentials is available on NHLMedia.com and must be submitted by Wednesday, May 12.

Non-North American media outlets are required to request media credentials through the National Hockey League by contacting David Keon at dkeon@nhl.com.

Capitals media credentials are issued to print, television, radio and online media outlets that adhere to professional standards, regularly produce quality content and have a demonstrated audience. Space limitations may impact the decision to grant credentials. The final decision on all applications for media credentials rests with the Capitals media relations staff; we reserve the right to revoke media credentials at any time.

News Releases

Accredited members of the media who would like to receive Capitals news releases via e-mail should contact a member of the media relations staff with an e-mail address. Each morning the Capitals send out "Caps Today," which includes an updated practice schedule and the top storyline of the day. We offer additional updates, including late practice time changes and in-game notes, at twitter.com/capsmedia

NHLMedia.com

The NHL's password-protected media site includes statistics, press releases, game notes, credential applications, player headshots and pdf files of every team's media guide. To access the site, visit http://media.nhl.com.

MEDIA FACILITIES - VERIZON CENTER

Media Entrance

The media entrance to Verizon Center is located on 6th Street. Credentials to Capitals games may be picked up at the media entrance, which is open from two and a half hours prior to game time until the midway point of the first period. All media must show a photo ID and are subject to a security search.

Press Work Area and Press Lounge

The press work area and press lounge are located on the Event Level (ice level). The press lounge is located directly adjacent to the media work area. Meals are served buffet style two hours prior to game time. All food must be consumed in the press lounge and may not be taken to the press box. The press work area is located at the rear of the press lounge. There are reserved seats for beat media and additional work spaces with telephones and wireless Internet access.

Press Box

The press box is on the sixth floor of Verizon Center, on the penalty box side of the ice. Seats are on an assigned basis only. Please check the seating charts in the press room or press box, or check with the press box attendant for your seat assignment. The press box features wireless Internet access.

In order to ensure seating in the press box, it is necessary for all media to notify the Capitals' media relations staff of their attendance by 4 p.m. the day prior to the game. If you do not have an assigned seat, please check with a member of the media relations staff.

Overflow Media Area

Media without an assigned seat in the press box may watch the game on television monitors in the Press Lounge on the Event Level.

Media Parking

Media parking at Verizon Center is extremely limited and assigned prior to the season. There are numerous lots within walking distance of Verizon Center, and Verizon Center is adjacent to the Gallery Place/Chinatown Metro Station. Gallery Place can be reached on the Red, Yellow and Green lines. It is also one stop away from Metro Center, which provides service to the Blue and Orange lines. Metro will remain open at least one hour after the conclusion of any playoff games that go into overtime.

Photography

Verizon Center has a limited number of photo positions. All photo positions will be assigned prior to the game by team photographer Mitchell Layton at a photo meeting one hour before each game in the photo lab, adjacent to the press room. Daily print and wire services receive priority. Freelance photographers will not receive credentials; all photographers must be on assignment. Still photographers must receive permission in advance from a member of the media relations staff for postgame admission to the Capitals locker room.



Media Policies

MEDIA FACILITIES - KETTLER CAPITALS ICEPLEX

Work Room

Kettler Capitals Iceplex features a media work room adjacent to the ice, near the entrance of the Capitals' locker room. The work room features high-speed and wireless Internet access. During the playoffs, overflow work space is provided in the party room overlooking the Capitals' practice rink or in the Capitals' offices.

MEDIA ACCESS AND INTERVIEWS

Practice Sessions

The media has access to all team practices at all practice facilities, including game-day skates, in accordance with the NHL Media Regulations. The media is allowed to enter the team locker room five minutes after the first regular player who has participated in the entire practice leaves the ice. In the event of a team meeting, the media will be allowed access immediately following the conclusion of the meeting. The locker room is closed to the media prior to and during practice.

Per NHL Media Regulations, media access at Kettler Capitals Iceplex is limited to the team's main locker room and the entrance to the locker room. All other areas of the training center are off limits to media. Capitals game-day skates are typically held at 10 a.m. at Kettler. During the playoffs the Capitals will offer a shuttle bus to take media downtown at the conclusion of Washington's morning skate.

Pregame

The Capitals locker room is closed prior to game time, although requested players will be made available during a 30-minute window beginning two hours prior to faceoff, with priority given to broadcast rightsholders. Television networks, including rightsholders, requesting pregame interviews with a player are asked to request these times prior to or during the morning skate. Head coach Bruce Boudreau is available to the media outside the Capitals' locker room two hours prior to faceoff.

Postgame

The Capitals' locker room will be open to working media five minutes after the conclusion of the game. Both teams' coaches and select players will attend a press conference held at the Verizon Center's basketball practice court. The visiting team coach will go first, followed by Bruce Boudreau.

If the media wishes to interview a player who is not present in the locker room, contact a Capitals' media relations representative who will locate the player and make him available.

Video

All outlets are prohibited by the NHL from shooting game footage of any Capitals game being played at Verizon Center. Television and online outlets are welcome to shoot Capitals practices, but are restricted to broadcasting five minutes of on-ice video content from any one practice. There is no limit to the length of interviews that outlets may broadcast.

Players' Personal Telephone Numbers

At no time will a player's home or mobile phone number be released to either the media or the public unless the player specifically authorizes such release. Members of the media attempting to reach players must do so through the Capitals media relations staff.

Autographs

Media attending Capitals' practices or games are strictly forbidden from requesting autographs. Any person with a media pass observed asking players for autographs will be asked to leave and may not be granted credentials in the future.

DIRECTIONS TO VERIZON CENTER

From National Airport – I-395 North to 12th Street exit (stay left) ... right onto Constitution Avenue, NW ... left onto 6th Street, NW From BWI Airport – Baltimore/Washington Pkwy. (I-295 South) to US Rt. 50 ... US Rt. 50 West toward Washington (New York Avenue, NE) ... left on 6th Street, NW

From Dulles Airport - Dulles Toll Road (Rt. 267 East) to I-66 East (becomes Constitution Avenue, NW) ... left on 6th Street, NW

From Metro – Verizon Center is located at the Gallery Place/Chinatown stop on the Red, Yellow and Green lines and just blocks from Metro Center on the Orange and Blue lines

DIRECTIONS TO KETTLER CAPITALS ICEPLEX

From Washington, D.C. – take Constitution Ave. west, toward the Lincoln Memorial ... take I-66 west ... take exit 71/Glebe Rd. and take a left on to Glebe Rd. ... rink is on the eighth level of the parking garage attached to Ballston Common Mall

From National Airport – take George Washington Parkway north toward Arlington ... take I-66 west ... take exit 71/Glebe Rd. and take a left on to Glebe Rd. ... rink is on the eighth level of the parking garage attached to Ballston Common Mall

From Dulles Airport – Dulles Toll Road (Rt. 267 East) to I-66 ... take I-66 east ... take exit 71/Glebe Rd. and take a right on to Glebe Rd. ... rink is on the eighth level of the parking garage attached to Ballston Common Mall

From BWI Airport – take I-195 west to I-95 ... take I-95 south to the Capital Beltway (I-495) ... take I-495 west into Virginia ... take George Washington Parkway south ... take I-66 west ... take exit 71/Glebe Rd. and take a left on to Glebe Rd. ... rink is on the eighth level of the parking garage attached to Ballston Common Mall From Metro – Kettler Capitals Iceplex is located two blocks from the Ballston stop on the Orange Line ... Follow Stuart Street (or take the skywalk) to Ballston Common Mall and take the parking garage elevators to the eighth level



Washington Capitals Club Directory

Kettler Capitals Iceplex • 627 North Glebe Road, Suite 850 • Arlington, VA 22203

Ownership (Lincoln Holdings LLC)		Medical Staff	
Chairman & Majority Owner	Ted Leonsis	Head Athletic Trainer	Grea Smith
President & Owner		Assistant Athletic Trainer	
Owner		Massage Therapist	
Owner		Team Physician	
Owner		Team Internist	
Owner		Team Ophthalmologist	
Owner		Team Dentist	
Owner		ream bentist	THOMAS ECITE, DDS, T C
Owner	•	Equipment Staff	
Owner	•	Head Equipment Manager	Brock Mulas
Owner		Assistant Equipment Manager	
Senior Director, Office Administration		Equipment Assistant	
Selior Director, Office Administration	IVIICHEILE HOSLIE	Equipment Assistant	Jeli Lewis
Hockey Operations		Business Operations	
Vice President & General Manager		Director, Information Technology	
Assistant General Manager, Dir. of Legal Affairs	Don Fishman	Office Assistant	Valerie Garrett
Head Coach	Bruce Boudreau	Receptionist	Chuquita Pettus
Assistant Coach	Dean Evason	Chief Building Engineer	Larry Hollen
Assistant Coach	Bob Woods	Building Engineers Ped	ro Pena / Justin Wilfong
Assistant Coach/Video	Blaine Forsythe		
Goaltending Coach		Marketing and Communications	
Strength and Conditioning Coach	Mark Nemish	Vice President, Communications, CCO	
Physiologist	Jack Blatherwick	Senior Director, Marketing	Joe Dupriest
Director, Team Operations	Katy Headman	Senior Director, Media Relations	Nate Ewell
Hockey Operations Assistant	Eric Garvey	Director, New Media	Sean Parker
Hockey Operations Assistant		Director, Community Relations	Elizabeth Wodatch
Manager, Team Services	Ian Anderson	Director, Game Entertainment and TV Production	Michael Wurman
Head Coach, Hershey Bears	Mark French	Senior Writer	Mike Vogel
Assistant Coach, Hershey Bears	Troy Mann	Assistant Director, Media Relations	Paul Rovnak
•	•	Senior Manager, Marketing	Mike Chan
Scouting Staff		Senior Manager, Fan Development & Promotions	
Assistant General Manager, Player Personnel	Brian MacLellan	Graphic Designer	
Pro Scout	Larry Carriere	Game Entertainment Coordinator	Rachel Becker
Pro Scout	Jason Fitzsimmons	Promotions Coordinator	Lauren Gilmore
Director, Player Development	Steve Richmond	Mascot Coordinator	Kevin Giambi
Player Development		Website Producer	Brett Leonhardt
Director, Amateur Scouting		Communications Coordinator	Kelly Murray
Amateur Scout		Amateur Hockey & Fan Development Coordinator	
Amateur Scout		Community Relations Coordinator	
Amateur Scout	Alan Haworth	,	
Amateur Scout		Finance	
Amateur Scout		Vice President, Finance	Keith Burrows
Amateur Scout		Accounting Manager	
Amateur Scout	,	Accounts Payable Manager	
European Scout		Accounting Coordinator	
European Scout			
European Scout			
European Scout			
Director Secuting Operations	Kris Wagner		

Director, Scouting Operations......Kris Wagner



Washington Capitals Club Directory

Sales

Senior Vice President, Ticket Sales	Jim Van Stone
Senior Director, Season Ticket Sales	Anthony Aspaas
Senior Director, Ticket Sales	Bill Hanni
Senior Director, Group Sales	Darren Montgomery
Director, Amateur Hockey Sales	Tim Bronaugh
Assistant Director, Group Sales	
Senior Regional Sales Manager	
Senior Regional Sales Manager	David Boettinger
Senior Regional Sales Manager, Groups	Pete Sekulow
Regional Sales Manager, Groups	Jimm Bonk
Regional Sales Manager	Travis Gendron
Regional Sales Manager	
Account Executive	Clayton Adams
Account Executive	Joshua Gains
Account Executive	Jim Minichiello
Account Executive	Greg Roberts
Account Executive	Rob Van Der Eijk

Corporate Sponsorships

John Greeley
Marco Gentile
Bruce Zalbe
Joe LaBue
Letitia Petrillo
Graham Dunn

Ticket Operations

Senior Director, Ticket Operations	Chris Sheap
Assistant Director, Ticket Operations	Jordan Cookler
Manager, Ticket Operations	Stephen Kaufman
Assistant Manager, Ticket Operations	Jill Salisbury

Guest Services

Senior Director, Guest Services	Greg Monares
Senior Guest Services Specialist	Rick Olivieri
Specialist, Guest Services	Julie Bohling
Specialist, Guest Services	Christi Carson
Specialist, Guest Services	Justin Fenlon
Specialist, Guest Services	Sean Goodman
Specialist, Guest Services	Scott Haberle
Specialist, Guest Services	Pat Jeffries
Specialist, Guest Services	Ryan Kronebusch
Specialist, Guest Services	Kirk Madsen

Broadcasting	
Radio Rightsholder	106.7 The Fan (playoffs)
Radio Play-by-Play	Steve Kolbe
Radio Analyst	Ken Sabourin
Radio Studio Host	Jonathan Warner
Television Rightsholder	Comcast SportsNet
Television Play-by-Play	Joe Beninati
Television Analyst	Craig Laughlin
Television Reporter	Al Koken
Television Reporter	Lisa Hillary



Lincoln Holdings LLC



In the spring of 1999 Lincoln Holdings LLC purchased 100% of the Washington Capitals (held in the name of Lincoln Hockey LLC, a wholly owned subsidiary of Lincoln Holdings) and, together with a subsequent purchase, approximately 44% of Washington Sports and Entertainment Limited Partnership (WSELP). WSELP owns 100% of the NBA Washington Wizards, Verizon Center and the Baltimore-Washington Ticketmaster franchise. In 2005 Lincoln Holdings purchased the WNBA's Washington Mystics from WSELP. Lincoln Holdings has a right of first refusal on the sale of any of the individual teams or other assets, as well as an option to purchase Abe Pollin's majority interest in WSELP.

All of the current partners of Lincoln Holdings are extremely active in the Washington-area business community.

Majority owner Ted Leonsis (see page 8) and president Dick Patrick (see page 9) were among the founding members of Lincoln Holdings LLC in 1999.

Jack Davies was the founder and president of AOL International and now serves on the board of directors of Scholastic, the global children's publishing and media company. Prior to joining AOL in 1993, Davies was managing director of Citicorp's London-based consumer mortgage business after serving as vice president, Europe, for RCA Records. He began his career at General Electric where he held numerous senior consumer marketing positions. Davies earned an MBA in Marketing (1973) and a BA in Political Science (1972) from the University of Rochester.

Active in philanthropy in the D.C. area, Davies serves on a number of boards including the Board and Executive Committee of Venture Philanthropy Partners. In addition he is on the board of See Forever Foundation, CharityWorks and The Washington Scholarship Fund.

Richard D. Fairbank is founder, chairman and chief executive officer of Capital One Financial Corporation, a broadly diversified financial services company ranked 130th on the Fortune 500. Mr. Fairbank founded Capital One in 1988 based on his belief that the power of information, technology and testing could be harmessed to bring highly customized financial products directly to consumers. Headquartered in McLean, Va., Capital One is the seventh-largest bank in the United States, offering a broad spectrum of financial products and services to consumers, small businesses and commercial clients. With the company's newly acquired subsidiary, Chevy Chase Bank, F.S.B., Capital One has approximately 1,000 branch locations in New York, New Jersey, Louisiana, Texas, Maryland, Virginia, and the District of Columbia. Additionally, Capital One has international businesses in the United Kingdom and Canada.

Capital One has been widely recognized for its entrepreneurial culture, progressive work place, and community engagement. Recently, Capital One has been named to: Fortune's "100 Best Companies to Work For," Fortune's "20 Great Employers for New Grads," BusinnessWeek's "Best Places to Launch a Career," Working Mother's "100 Best Companies" and DiversityInc's "Top 50 Companies for Diversity." Capital One also was named to Fortune Magazine's list of "Top Companies for Leaders," ranking second in North America and fifth globally. Under Fairbank's leadership, Capital One has demonstrated a strong commitment to philanthropy and volunteerism, supporting a number of area programs focused on community redevelopment and youth education, including DC Cares, the DC College Access Program and Junior Achievement. Fairbank has been recognized for his community and industry leadership, including his 2008 appointment to the President's Council on Service and Civic Participation. He also was honored as a 2008 Washington Business Hall of Fame Laureate and was named "2006 Banker of the Year" by the American Banker. Fairbank holds an MBA from the Stanford Graduate School of Business and a bachelor's degree in economics from Stanford University.

Raul Fernandez is the chairman of ObjectVideo, a private technology company that develops video analytics software for automated security surveillance. He is also a special advisor to General Atlantic Partners, a growth equity firm with over \$17 billion under management. Fernandez founded Proxicom, an internet services company he started in 1991 with \$40,000 in savings. After taking Proxicom public in 1999 and growing the business to more than \$200 million in revenue, he sold it to Dimension Data in 2001. Fernandez also serves on the board of Liz Claiborne; TROW, a Toronto-based engineering and consulting firm; ValueOptions, the nation's largest independent behavioral healthcare company; Network Solutions, the leader in web-based domain name and related services and Capital Acquisition Corporation, a \$250 million telecommunications, technology and media-oriented special purpose acquisition company.

Fernandez, a native Washingtonian, has been active on the non-profit and technology policy fronts. In 2001, Fernandez was appointed to, and continues to serve on, the President's Council of Advisors on Science and Technology. An executive producer of the film "Kicking It," he holds a bachelor's degree in economics from the University of Maryland.

Michelle DiFebo Freeman is the owner and an active board member of the Carl M. Freeman Companies, with offices in Olney, Md., and Fenwick Island, Del. The Freeman Companies has over 60 years in a variety of real estate ventures, currently with special expertise in land acquisition, land planning, development and redevelopment for award-winning, amenity-rich residential communities and neighborhood shopping centers. Notable real estate developments and redevelopments by the Freeman Companies include Sea Colony, the Village at Bear Trap, Bayside (including a Jack Nicklaus Signature Golf Course) at the Delmarva Shore, The Tidewater Inn in Easton, Md., and Olney Village Center and Cabin John Center and Mall in Montgomery County, Md.

Michelle is also the founding president and chairman of the board of the Joshua M. Freeman Foundation. The Joshua M. Freeman Foundation was created in 2007 to conceptualize, construct and operate sustainable facilities that support the arts, the environment and athletic achievement. Michelle has also served as the president and chairman of the board of the Carl M. Freeman Foundation since 2007. The Carl M. Freeman Foundation has been proudly giving grants and guidance since 1960 to hundreds of nonprofit organizations in Maryland, Virginia, Washington, D.C., Delaware and West Virginia. Michelle is a founding member of Venture Philanthropy Partners and is currently serving on the boards of The Washington National Opera, CharityWorks and YouthAIDS. She has three children ranging in ages from 5 to 18.

Sheila C. Johnson, a successful entrepreneur and impassioned philanthropist, is CEO of Salamander Hospitality, LLC, overseeing a growing portfolio of luxury properties including The Woodlands Resort & Inn in Summerville, S.C., Innisbrook Resort & Golf Club in Innisbrook, Fla., and Salamander Resort & Spa in the foothills of the Blue Ridge Mountains in Middleburg, Va., which is poised to become one of the most unique retreats in the world when it opens in early 2011. Johnson is president and managing partner of the WNBA's Washington Mystics. She has long been a powerful influence in the entertainment industry as a founding partner of Black Entertainment Television (BET) and most recently



Lincoln Holdings LLC























as a film producer. Her film A Powerful Noise premiered at the 2008 Tribeca Film Festival in New York. On March 5, 2009 A Powerful Noise premiered in more than 450 theatres throughout the country to celebrate International Women's Day.

In 2006 Johnson was named global ambassador for CARE, a leading humanitarian organization fighting global poverty by empowering women because they have the unique power to help entire communities escape poverty. "Sheila's I Am Powerful Challenge" was instrumental in helping raise funds for CARE's important work. Johnson is also a member of the Council on Foreign Relations. An avid supporter of the arts and an accomplished violinist, Johnson dedicates her time to organizations that create opportunities for children to express and explore their creativity. She serves as chair of the Board of Governors of Parsons The New School for Design in New York and sits on the boards of VH1's Save the Music Foundation, Americans for the Arts, the Jackie Robinson Foundation, and the University of Illinois Foundation.

Richard Kay is currently chairman of SENTRILLION Inc., a "TS" (Top Secret) border security, cyber-security, information assurance and healthcare managed services company. He is the former founder, chairman and CEO of OTG Software, a data storage software company that he founded in 1992. OTG became the leader in online data storage solutions. OTG was acquired by Legato Systems in 2002 and Kay remained on the board of directors until the acquisition of Legato Systems by EMC in 2003.

Kay currently serves on the board of directors of the University of Maryland School of Engineering. He is a special partner with ABS Capital, a multibillion dollar equity investment firm focused on healthcare, IT and media companies. Kay is also an honorary member of the board of directors of Venture Philanthropy Partners. He and his family work closely with various charities.

Jeong H. Kim is the 11th president of Bell Labs, the communication industry's most heralded research organization. His background ranges from being a CEO of a high technology start-up to senior executive of a Fortune 500 corporation. Kim's early career encompassed computer design, satellite systems design and data communications and included seven years as a nuclear submarine officer in the U.S. Navy.

Kim holds a Ph.D. in Reliability Engineering from the University of Maryland, a Master's degree in Technical Management and Bachelor's degree in Electrical Engineering and Computer Science from Johns Hopkins University. Kim currently serves on the boards of the Johns Hopkins University, Stanford University's Freeman Spogli Institute of International Studies, and Global Internet Ventures. He is a member of the National Academy of Engineering and the NASDAQ Listing and Hearing Review Council, and was named one of the 10 most influential Asian Americans in business for 2005 by the U.S. Pan Asian American Chamber.

Mark D. Lerner, representing members of the Lerner | Cohen | Tanenbaum family, is a principal owner of the Washington Nationals Baseball Club and a principal of Lerner Enterprises, a Rockville, Md., based real estate development, management and investment company founded in 1952 by his father, Ted Lerner Enterprises development activity is mainly concentrated in the Washington, D.C., metropolitan area. Some of the company's major projects include White Flint, White Flint North, Washington Square at 1050 Connecticut Avenue, NW, 20 M Street, SE, 2000 Tower Oaks Boulevard, The Corporate Office Centre at Tysons II, Dulles Town Center, Fallsgrove Village Center and the Greenbelt Marriott Hotel, among many others. Lerner also has developed and manages many residential communities in the Washington, D.C., area. In addition, Lerner Enterprises is a partner in Chelsea Piers, a 30-acre sports and entertainment complex located on the Hudson River in New York City.

Lerner and his family have been involved in many worthwhile causes including the Charles E. Smith Jewish Day School, Hebrew University of Jerusalem, The George Washington University, Georgetown Day School, The Scleroderma Foundation of Greater Washington, Jewish Community Centers of Greater Washington and the District of Columbia, JCC Maccabi Games, The United States Holocaust Memorial Museum, Imagination Stage, ADL In Concert against Hate, YouthAids, Juvenile Diabetes, Junior Achievement, Food and Friends and the Washington Nationals Dream Foundation, among many others. He currently serves as a trustee of the Jewish Community Center of Greater Washington, a member of the board of Hillel at The George Washington University and the advisory board of Israel Bonds.

George P. Stamas is a senior partner in the Washington and New York offices of the international law firm Kirkland & Ellis LLP. A graduate of the Wharton School of the University of Pennsylvania (1973) and the University of Maryland Law School (1976), Stamas began his career as a special counsel in the Enforcement Division of the Securities & Exchange Commission. He has been listed in Chambers USA: America's Leading Lawyers and Best Lawyers in America for many years and was previously named by The American Lawyer as one of the leading 45 lawyers in America under the age of 45.

Stamas was the former vice chairman of the board of Deutsche Banc Alex Brown, Inc., a founding board member of FTI Consulting (NYSE), and also serves on the boards of NexCen Brands, Inc., Gridpoint Technologies, Medicity, Inc., and MidOcean Partners. He is also a venture partner of New Enterprise Associates and is active in numerous local and national civic affairs. In addition to being a member of the Council on Foreign Relations, he is on the board of the Shakespeare Theatre Company, Leadership 100, Caves Valley Golf Club, the Baltimore Orioles, and is an Archon of the International Order of St. Andrew.

Lincoln Holdings LLC Timeline

	dings LLO Timolino
Spring 1999	Ted Leonsis, Jonathan Ledecky and Dick Patrick form Lincoln Holdings LLC
May 12, 1999	Lincoln Holdings purchases the Capitals and a minority stake in Washington Sports and Entertainment LP
July 12, 1999	NHL Board of Governors approves the sale of the Capitals to Lincoln Holdings
Jan. 11, 2000	Lincoln Holdings purchaces the 8% stake in WSELP from Arnold Heft, increasing the ownership stake of Lincoln Holdings in WSELP to 44%
Jan. 13, 2000	Raul Fernandez joins Lincoln Holdings
Jan. 19, 2000	Michael Jordan joins Lincoln Holdings
June 6, 2001	Ted Leonsis purchaces Jonathan Ledecky's share in Lincoln Holdings
Oct. 26, 2001	Jack Davies, Richard Kay and George Stamas join Lincoln Holdings
Feb. 7, 2002	Richard Fairbank joins Lincoln Holdings
April 15, 2002	Jeong Kim joins Lincoln Holdings
Nov. 7, 2003	Joshua M. Freeman and Mark D. Lerner join Lincoln Holdings
May 24, 2005	Sheila Johnson joins Lincoln Holdings; Lincoln Holdings purchases Washington Mystics from WSELP





Ted Leonsis Chairman and Majority Owner Washington Capitals, Washington Mystics and Lincoln Holdings LLC

Ted Leonsis is known as one of the country's premier businessmen and a pioneer in the Internet industry, holding numerous leadership

positions at AOL in his 15-year tenure, including vice chairman and president. He currently serves as AOL's vice chairman emeritus. He is a professional sports team owner; founder and chairman of Web 2.0 start-up SnagFilms; chairman and investor in Clearspring Technologies and Revolution Money; a film producer; a private-angel investor; an active board member; and a committed philanthropist.

Leonsis recently founded and launched SnagFilms, a Web 2.0 company that brings the best nonfiction films to a global web audience. He is also the chairman of Clearspring Technologies, the leading provider of cross-platform widget services; as well as Revolution Money, an innovative new Web 2.0 payment platform and credit-card service. Revolution Money is a subsidiary of Revolution LLC, the investment company created by Steve Case.

Leonsis is the founder, chairman and majority owner of Lincoln Holdings LLC, a sports and entertainment company that holds ownership rights in several Washington, D.C., entities, including 100% of the Washington Capitals and the WNBA's Washington Mystics. Lincoln Holdings also owns approximately 44% of Washington Sports and Entertainment Limited Partnership (WSELP), which owns the NBA's Washington Wizards, D.C.'s Verizon Center and the Baltimore-Washington Ticketmaster franchise.

In addition to Lincoln Holdings, Leonsis has investments and/or sits on the board of directors for several companies: Algentis LLC; Beacon Capital Strategies LLC; Bridgevine Inc.; Capitol Acquisition Corp; GridPoint; LaunchBox Digital; Triporati; Mahalo.com; MediaBank; Groupon.com; Mevio; MobilePosse; ObjectVideo; SB Nation; TidalTV; and Zedge. Leonsis is also on the board of directors of Georgetown University, his alma mater, and is listed as one of the institution's most distinguished alumni by numerous publications.

Leonsis is a film producer having conceptualized and produced "Nanking," a documentary film that tells the story of the Japanese invasion of Nanking, China, in the early days of World War II. "Nanking" made its world premiere at the 2007 Sundance Film Festival, where it was awarded the Documentary Editing Award, and was released by THINKFilm in December 2007. The film won a Peabody Award and was nominated for three Emmy Awards. The film aired on HBO and is available on DVD.

While at the 2007 Sundance Film Festival, Leonsis coined the phrase "filmanthropy" to describe a new category of filmmaking that sheds light on important issues around the world and activates discussion as well as new volunteers and new funds to benefit a social cause. Leonsis is also the producer of "Kicking It," another example of filmanthropy, which debuted at the 2008 Sundance Film Festival. "Kicking It" aired on ESPN and Netflix.


Leonsis recently published a book, "The Business of Happiness: 6 Secrets to Extraordinary Success in Work and Life," which examines what actually makes people happy. Business and financial success doesn't necessarily yield happiness, but happiness certainly can lead to professional and personal

success. The book examines the six tenets to a happiness, shares relevant anecdotes that readers can apply not only at work but also in their everyday personal lives. Everyone wants to be happy and successful at what they do, and Leonsis' book provides the roadmap to achieving that happiness.

Leonsis is a committed philanthropist and is very involved with numerous charities, including Best Buddies, Hoop Dreams, See Forever Foundation, Venture Philanthropy Partners, YouthAIDS and others through the work of the Leonsis Foundation.

Early in his career Leonsis was the founder of several new media companies, including Redgate Communications Corporation, a pioneering new media company that in 1993 was the first company acquired by AOL. He was also the founder of six personal computer magazines, authored four books and worked on the introduction of the IBM PC and the Apple Macintosh. He co-invented a very successful board game called "Only in New York" and served as a marketing executive with Harris Corp and Wang Laboratories.

He once served as mayor of Orchid, Fla. Among his many honors, Leonsis has been named Washington's Businessman of the Year, a Washingtonian of the Year, one of the 20 most influential people in sports, one of America's most creative executives and a top 10 entrepreneur of the year. Leonsis blogs daily at TedsTake.com. Originally from Brooklyn, N.Y., and later, Lowell, Mass., he now lives in McLean, Va., and Vero Beach, Fla., with his wife and two children.









Dick Patrick President

Dick Patrick, along with Ted Leonsis, is one of the original partners in Lincoln Holdings LLC, which was formed in the spring of 1999. A mainstay for the Washington Capitals' franchise

for more than two decades, the owner, president and alternate governor continues to lead the club with his tireless effort and intense desire to continue a family tradition – engraving the Patrick name onto the Stanley Cup.

For three generations the family name of Patrick has been synonymous with the sport of hockey and the National Hockey League. Patrick's grandfather, Lester Patrick, was the longtime coach and general manager of the New York Rangers. In his honor the Lester Patrick Trophy is awarded annually for "outstanding service to hockey in the United States." It was Lester who instilled in his family the desire to remain active in the advancement of the sport of hockey and the National Hockey League. Patrick's father, Muzz, and uncle, Lynn, both played on the 1940 New York Rangers team that captured the Stanley Cup.

Patrick's cousin, Craig Patrick, played for the Capitals from 1977-79. He won two Stanley Cups as general manager of the Pittsburgh Penguins and was enshrined in the Hockey Hall of Fame in November 2001 in the "builder" category.

Patrick, who joined the Capitals prior to the 1982-83 season, guides the organization on a daily basis. The former chairman of the NHL Finance Committee, Patrick has been instrumental in the Capitals' long-term success as a franchise both on and off the ice. Patrick was a leader in the conception and development of the Kettler Capitals Iceplex, the

team's state-of-the-art training center and office building that opened in 2006 in Arlington, Va.

Before Patrick's arrival the Capitals never had advanced to postseason play. In his 28 seasons with the club, Washington has qualified for the playoffs 21 times – including the team's magical run to the Stanley Cup finals in 1998 with a team led by a blend of veterans and eager youngsters and this year's Presidents' Trophy winners. The 2009-10 Southeast Division championship is the sixth division title Washington has won under Patrick's watch and third in as many years.

In addition to his commitment to the Capitals, Patrick previously served as co-chairman of the Washington, D.C., Division of the Fighting Blindness League. FBL, a charity event sponsored by the National Hockey League, benefits the Foundation Fighting Blindness in the fight against retinal degenerative diseases. Held in nine NHL cities on the eve of the Stanley Cup playoffs, FBL gives participants the chance to "own" an imaginary NHL franchise and participate in a rotisserie-style fantasy draft of NHL players.

Born in 1946 in Victoria, B.C., Patrick grew up in the United States. He earned his undergraduate degree from Dartmouth College and a law degree from the Washington College of Law at American University. He has developed commercial real estate in the Washington, D.C., area for more than 20 years and, while raising children who have skated within local youth hockey programs, he has been instrumental in increasing the Capitals' involvement in youth programs throughout the area.





George McPhee Vice President and General Manager

In 13 years as vice president and general manager of the Washington Capitals, George McPhee has overseen the club's development

with an emphasis on scouting, drafting, coaching and building from within. McPhee has provided solid direction for the Capitals franchise by instituting a team-first philosophy that has extended from his hockey operations staff to the players on the ice. McPhee has led a Capitals organization that has grown from a lottery team to Southeast Division champions in each of the last three seasons and the Presidents' Trophy winners this year.

Named the fifth general manager in team history June 9, 1997, McPhee found immediate success with the Capitals while engineering the club's first trip to the Stanley Cup Finals in his first season (1997-98). Under his leadership the team has claimed five Southeast Division championships (1999-00, 2000-01, 2007-08, 2008-09 and 2009-10), six 40-or-more win seasons (1997-98, 1999-00, 2000-01, 2007-08, 2008-09 and 2009-10) and a club-record 54-win, 120-point season (2009-10).

In efforts to further cultivate the Capitals as a competitive and progressive franchise, McPhee has stressed the growth of the Washington organization through scouting, coaching, amateur drafts, free agency, trades and minor-league development. These focus points have resulted in 15 first-round draft picks during the last eight years, the most of any NHL team, including the No. 1 overall pick in 2004, Alex Ovechkin, the league's first repeat MVP in more than a decade. Capitals prospects have enjoyed tremendous success as well, leading the Hershey Bears of the American Hockey League to the 2006 and 2009 Calder Cup championships and three appearances in the Calder Cup finals in a four-year span.

Prior to joining the Capitals, McPhee spent five seasons as the vice president and director of hockey operations as well as alternate governor for the Vancouver Canucks, assisting then general manager Pat Quinn with all hockey-related matters. In his time with the Canucks, the team enjoyed four trips to the playoffs, a division championship and a trip to the 1994 Stanley Cup Finals.

McPhee began his playing career in his hometown of Guelph, Ont., with the Ontario Junior Hockey League's Guelph Platers, leading them to the 1978 Centennial Cup, Canada's Tier II championship. Following his stint with the Platers, McPhee attended Bowling Green State University of the Central Collegiate Hockey Association, where he became one of college hockey's most decorated players. A four-year letterwinner from 1978-82, he was the recipient of the 1982 Hobey Baker Memorial Award, given to the top player in college hockey. His other accolades included a first-team All-CCHA selection in 1982, second-team All-CCHA honors in 1979 and 1981 and his selection as the CCHA's Rookie of the Year in 1979. Earning a degree in business, he became the first player to be named to the CCHA All-Academic Team in three consecutive seasons.

Upon the completion of his college career, McPhee signed as a free agent with the New York Rangers and started his NHL career during the 1982 Stanley Cup playoffs. Following his seven-year playing career with the Rangers and New Jersey Devils, McPhee earned his law degree from Rutgers University in 1992.



George McPhee (right) poses with Ross Mahoney and first-round pick Marcus Johansson at the 2009 NHL Entry Draft





Brian MacLellanAssistant General Manager, Player Personnel

Brian MacLellan is in his ninth season with the Washington Capitals and third as the team's assistant general manager, player personnel. MacLellan, who served as a pro scout for the

Capitals from 2000-03 and then was promoted to director of player personnel, assists and advises vice president and general manager George McPhee in all player-related matters. MacLellan also oversees the club's professional scouting staff and works closely with the team's American Hockey League affiliate, the Hershey Bears, who won the Calder Cup in 2006 and 2009.

MacLellan, who won a Stanley Cup with the Calgary Flames in 1989, had a 10-year NHL career in which he skated for the Los Angeles Kings, New York Rangers, Minnesota North Stars, Flames and Detroit Red

Wings. A forward who played 606 NHL games, MacLellan recorded 172 goals, 241 assists and 413 points. MacLellan also won a silver medal with Team Canada at the 1985 World Championship in Prague.

The Guelph, Ontario, native played hockey at Bowling Green State University from 1978-82, where he graduated with a bachelor of science in business administration. In 1982, he was named an All-American defenseman and First-Team All-CCHA. MacLellan earned his MBA in finance from the University of St. Thomas in 1995 and went on to work for an investment consulting firm in Minneapolis before joining the Capitals as a pro scout.



Don FishmanAssistant General Manager, Director of Legal Affairs

Don Fishman is in his fifth season with the Washington Capitals and third as an assistant general manager and director of legal affairs. In this role, he assists vice president and

general manager George McPhee with player contract negotiations, player contract research and analysis, the salary arbitration process, NHL and team salary cap analysis and interpretation of NHL/NHLPA Collective Bargaining Agreement (CBA) issues.

Fishman, who spent two seasons as director of legal affairs and hockey administration before his appointment to assistant general manager, also assists with the day-to-day operations of the Capitals hockey operations department such as roster issues, player movement, budgeting, summer development camp planning, training camp planning and preseason and regular-season scheduling. In addition,

Fishman serves as legal counsel for the Capitals organization and the Washington Mystics WNBA basketball club.

Prior to joining the Capitals, Fishman served as general counsel of two Washington, D.C., city government agencies. In his role with District government, he worked as part of the local host committee that successfully bid for the 2009 NCAA Men's Hockey Frozen Four, held at Verizon Center in April 2009. Fishman also worked as a corporate and communications lawyer in Washington and Los Angeles with Latham & Watkins and Ervin, Cohen & Jessup.

Fishman, a native Washingtonian, graduated from Harvard College, where he served as the radio voice of Harvard hockey, and UCLA School of Law.



Ross Mahoney Director of Amateur Scouting

Now in his 12th year as director of amateur scouting, Ross Mahoney is responsible for all of the Capitals' selections at the NHL Entry Draft as well as overseeing the organization's

amateur scouting staff.

Prior to joining the Capitals, Mahoney was a scout with the Buffalo Sabres and Vancouver Canucks. He has coaching experience with the University of Regina, the Western Hockey League's Regina Pats and at the international level. He coached Canada's elite under-17 program in two World Championships. In 1995 he coached Team Saskatchewan to the gold medal at the Canadian Winter Games.

Mahoney earned a degree in education from the University of Regina, where he played hockey for the Cougars. After graduating he spent 17 years as a teacher.

Mahoney played junior hockey for the Tier II Regina Pat Blues and the Regina Pats in the WHL. He also played four years at the University of Regina, helping lead his team to two national finals. Mahoney was inducted in the Saskatchewan Sports Hall of Fame in 1999. An excellent baseball player as well, Mahoney was offered a scholarship to play in college in Iowa, but a knee injury prevented him from doing so.





Bruce Boudreau Head Coach

Bruce Boudreau, the 2007-08 Jack Adams Award winner as the NHL's coach of the year and a member of the AHL Hall of Fame, has led the Washington Capitals to the Southeast

Division championship in each of his three seasons as the team's head coach.

Boudreau, 55, became the 14th head coach in Washington Capitals history when he was named to the position on an interim basis, Nov. 22, 2007, and had the interim tag removed Dec. 26, 2007. He has a 141-56-28 record with Washington and was the fourth-fastest coach in NHL history to reach 100 wins (164 games).

Boudreau led the Capitals on a remarkable comeback from 30th in the NHL when he took over on Thanksgiving Day to the Southeast Division championship in 2007-08, his first season. His record of 37-17-7 would have been good for a 109-point pace in the course of a full season. The Capitals posted 17 come-from-behind victories under Boudreau and finished 20-6-7 in games decided by one goal. Boudreau was the first coach in NHL history to lead his team from 14th place at midseason to a playoff berth.

Boudreau became the second Capitals head coach to win the Jack Adams Award (Bryan Murray, 1984) and the first coach since Bill Barber in 2001 to win the Jack Adams award after taking over a team in midseason.

In 2008-09, Boudreau guided his team to a successful defense of the Southeast Division title, as well as Washington's first playoff series victory since 1998. His team ranked second in the NHL on the power play (25.2%) and third in goals per game (3.27) and he coached the repeat Hart Trophy winner (Alex Ovechkin) and two members of the NHL First All-Star Team (Ovechkin and Mike Green).

This season Boudreau's team has exceeded the standards he set in his first two years. Washington established a slew of club records, including wins (54), points (120) and power play percentage (25.2%) en route to the Presidents' Trophy and the top seed in the Eastern Conference. The Capitals were the highest scoring team in the NHL since 1995-96 and led the league in goals and power play for the first time in team history.

Boudreau has coached championship teams in the American Hockey League (AHL) and the ECHL and was in his third year as the head coach of the Hershey Bears, Washington's AHL affiliate, when he was promoted to D.C. He led the Bears to the Eastern Conference championship and the Calder Cup finals in each of his two full seasons in Hershey, winning the Calder Cup in 2006. Boudreau compiled a 103-45-11-16 record with the Bears (a .666 winning percentage), including an AHL-best 51-17-6-6 record (.713) in 2006-07.

Boudreau spent nine seasons as an AHL head coach, having compiled a 340-216-56-43 career record. He spent four years with the Manchester Monarchs and two years with the Lowell Lock Monsters before joining the Bears. Before ascending to the AHL, he was the head coach and director of hockey operations for the Mississippi Sea Wolves (ECHL), where he won the 1999 Kelly Cup championship.

After making his head-coaching debut in the Colonial Hockey League with the Muskegon Fury in 1992-93, Boudreau took over the Fort Wayne Komets of the International Hockey League (IHL) in 1993-94. The Komets advanced



Bruce Boudreau was the fourth-fastest coach all-time to raech 100 wins.

BRUCE BOUDREAU QUICK FACTS

- Nicknamed "Gabby" and has an autobiography by that title that was published in the fall
- Was an extra in the movie Slap Shot, wearing No. 7 for the Hyannisport Presidents
- A member of the 2009 class of the AHL Hall of Fame
- · Has led each of his last 12 teams to the playoffs
- Ranks 11th all-time in AHL scoring with 799 points, scoring more than any player in the league in the 1980s
- Had the Canadian junior record for points in a season (165 with the Toronto Marlboros) until Wayne Gretzky broke the mark
- Coached nine current Capitals with the Bears (forwards Eric Fehr, Tomas Fleischmann, Boyd Gordon, Brooks Laich, Quintin Laing and David Steckel and defensemen John Erskine, Mike Green and Jeff Schultz)
- The third Capitals head coach to ascend to the job directly from the Hershey Bears head coaching position (Gary Green, Bryan Murray)
- The owner and operator, with his wife Crystal, of the Golden Horseshoe Hockey School in St. Catharines, Ontario
- Generous supporter of a number of charities and the co-host of the Bruce Boudreau/John Anderson Charity Golf Tournament to benefit youth hockey players

to the Turner Cup finals his first season at the controls, and Boudreau was named the 1993-94 IHL coach of the year.

A native of Toronto, Boudreau played parts of eight seasons with the Toronto Maple Leafs and Chicago Blackhawks, recording 70 points in 141 NHL games. A third-round pick of the Leafs in the 1975 NHL draft, Boudreau enjoyed one of the best seasons ever by a Canadian junior player during 1974-75. He picked up 165 points for the Toronto Marlboros, a Canadian Hockey League record until Wayne Gretzky surpassed the mark during the 1977-78 season.

An outstanding AHL player, Boudreau ranks 11th in scoring in league history with 316 goals and 799 points. No AHL player in the 1980s notched more points than Boudreau, as he played for the New Brunswick Hawks, Baltimore Skipjacks, Nova Scotia Oilers, Springfield Indians and Newmarket Saints. He won the 1987-88 John B. Sollenberger Trophy for leading the league in scoring, and was also a member of the 1992 Calder Cup champion Adirondack Red Wings.



BRUCE BOUDREAU

Career (Coaching R	Re	gular	Sea	son				Pla	yoffs	6		
Season	Team	League	GP	W	L	T	ОТ	Pts	Pct	GP	W	L	Pct
1992-93	Muskegon	CHL	60	28	27	5	-	61	.508	7	3	4	.429
1993-94	Fort Wayne	IHL	81	41	29	-	11	93	.574	18	10	8	.556
1994-95	Fort Wayne	IHL	39	15	21	-	3	33	.423	-	-	-	-
1996-97	Mississippi	ECHL	70	34	26	10	-	78	.557	3	0	3	.000
1997-98	Mississippi	ECHL	70	34	27	9	-	77	.550	-	-	-	-
1998-99	Mississippi	ECHL	70	41	22	7	-	89	.636	18	14	4	.778
1999-00	Lowell	AHL	80	33	36	7	4	77	.481	7	3	4	.429
2000-01	Lowell	AHL	80	35	35	5	5	80	.500	4	1	3	.250
2001-02	Manchester	AHL	80	38	28	11	3	90	.563	5	2	3	.400
2002-03	Manchester	AHL	80	40	23	11	6	97	.606	3	0	3	.000
2003-04	Manchester	AHL	80	40	28	7	5	92	.575	6	2	4	.333
2004-05	Manchester	AHL	80	51	21	-	8	110	.688	6	2	4	.333
2005-06	Hershey	AHL	80	44	21	-	15	103	.644	21	16	5	.762
2006-07	Hershey	AHL	80	51	17	-	12	114	.713	19	13	6	.684
2007-08	Hershey	AHL	15	8	7	-	0	16	.533	-	-	-	-
	CAPITALS	NHL	61	37	17	-	7	81	.664	7	3	4	.429
2008-09	CAPITALS	NHL	82	50	24	-	8	108	.659	14	7	7	.500
2009-10	CAPITALS	NHL	82	54	15	-	13	120	.732	-	-	-	-
CAPITALS/NHL TOTALS				141	56	-	28	309	.687	21	10	11	.476

Career I	Playing Rec	ord	Re	gula	r Sea	son			Pla	yoffs	i		
Season	Team	League	GP	G	Α	Pts	PIM	(GР	G	Α	Pts	PIM
1972-73	Tor. Marlies	ОНА	61	38	49	87	22		-	-	-	-	-
1973-74	Tor. Marlies	ОНА	53	46	67	113	51		-	-	-	-	-
1974-75	Tor. Marlies	ОНА	69	68	97	165	52		-	-	-	-	-
1975-76	Minnesota	WHA	30	3	6	9	4		-	-	-	-	-
	Johnstown	NAHL	34	25	35	60	14		9	6	5	11	7
1976-77	Toronto	NHL	15	2	5	7	4		3	0	0	0	0
	Dallas	CHL	58	37	34	71	40		1	1	1	2	0
1977-78	Toronto	NHL	40	11	18	29	12		-	-	-	-	-
	Dallas	CHL	22	13	9	22	11		-	-	-	-	-
1978-79	Toronto	NHL	26	4	3	7	2		-	-	-	-	-
	New Brunswick	AHL	49	20	38	58	22		5	1	1	2	8
1979-80	Toronto	NHL	2	0	0	0	2		-	-	-	-	-
	New Brunswick	AHL	75	36	54	90	47		17	6	7	13	23
1980-81	Toronto	NHL	39	10	14	24	18		2	1	0	1	0
	New Brunswick	AHL	40	17	41	58	22		8	6	5	11	14
1981-82	Toronto	NHL	12	0	2	2	6		-	-	-	-	-
	Cincinnati	CHL	65	42	61	103	42		4	3	1	4	8
1982-83	Toronto	NHL	-	-	-	-	-		4	1	0	1	4
	St. Catharines	AHL	80	50	72	122	65		-	-	-	-	-
1983-84	St. Catharines	AHL	80	47	62	109	44		7	0	5	5	11
1984-85	Baltimore	AHL	17	4	7	11	4		15	3	9	12	4
	Iserlohn	Germany	29	20	27	47	37		3	2	2	4	6
1985-86	Chicago	NHL	7	1	0	1	2		-	-	-	-	-
	Nova Scotia	AHL	65	30	36	66	36		-	-	-	-	-
1986-87	Nova Scotia	AHL	78	35	47	82	40		5	3	3	6	4
1987-88	Springfield	AHL	80	42	74	116	84		-	-	-	-	-
1988-89	Springfield	AHL	50	28	36	64	42		-	-	-	-	-
	Newmarket	AHL	20	7	16	23	12		4	0	1	1	6
1989-90	Phoenix	IHL	82	41	68	109	89		-	-	-	-	-
1990-91	Fort Wayne	IHL	81	40	80	120	111		19	11	7	18	30
1991-92	Fort Wayne	IHL	77	34	50	84	100		7	3	4	7	10
	Adirondack	AHL	-	-	-	-	-		4	1	1	2	2
NHL TOTA	LS		141	28	42	70	46		9	2	0	2	4
WHA TOTA	LS		30	3	6	9	4		-	-	-	-	-
AHL TOTAL	LS		634	316	483	799	416		65	20	32	52	72
IHL TOTAL	s		240	115	198	313	300		26	14	11	25	40



Bruce Boudreau won the Jack Adams Award (above) after leading the Capitals to the playoffs as a midseason hire in 2007-08. On Aug. 20, $\textbf{2009}, \textbf{Boudreau} \ threw \ out \ the \ first \ pitch \ prior \ to$ the Washington Nationals vs. Colorado Rockies game at Nats Park in Washington, D.C. (below).







Dean Evason Assistant Coach

Dean Evason is in his fifth season with the Capitals and is the team's longest-tenured assistant coach, having helped direct the Caps to consecutive Southeast Division championships as a member of Bruce

Boudreau's staff.

A 13-year NHL veteran and experienced coach in the junior ranks, the former Capital spent the 2004-05 season as co-coach of the Western Hockey League's Calgary Hitmen. Along with co-coach Kelly Kisio, he helped lead the Hitmen to a 34-23-9-6 record and an appearance in the WHL playoffs, where they reached the second round.

Prior to joining Calgary, Evason was the head coach of the WHL's Vancouver Giants for two seasons. He had a combined record of 59-61-14-10 with Vancouver, leading the Giants to their first winning season and playoff appearance in 2003-04.

Evason was the head coach of the WHL's Kamloops Blazers for three years before joining Vancouver, posting a 109-83-17-7 record from 1999 to 2002. His first junior coaching experience came as an assistant with the Calgary Hitmen during the 1999 playoffs, helping them capture the league championship. He also served as a player/coach for two seasons for Landshut



of the German Hockey League in 1997-98 and '98-99.

A native of Flin Flon, Manitoba, Evason is a member of the Manitoba Hockey Hall of Fame. He was drafted by the Capitals in the fifth round, 89th overall, in the 1982 Entry Draft and played 17 games over two seasons with Washington in 1983-84 and '84-85. A center, Evason played 13 seasons in the NHL with Washington, Hartford, San Jose, Dallas and Calgary, recording 139 goals and 233 assists in 803 games.



Bob Woods Assistant Coach

Bob Woods, a former player and assistant coach under Bruce Boudreau, enters his first season as an assistant coach for the Capitals. Woods comes to Washington after serving as head coach of the AHL's Hershey Bears, where

he led the team to the Calder Cup championship last season.

Woods, 41, served as Hershey's head coach for two seasons and guided the Bears to their 10th Calder Cup championship in 2008-09 with a 49-23-8 record. He was an assistant coach with the Bears on current Capitals head coach Bruce Boudreau's staff when the Bears won the Calder Cup title in 2006. Woods was appointed head coach of the Bears when Boudreau was hired by the Capitals on Nov. 22, 2007. Woods compiled an 83-47-15 record in 145 regular-season games with Hershev and was 17-10 in 27 Calder Cup playoff games.

Prior to joining Hershey in 2005, Woods coached the Mississippi Sea Wolves of the ECHL for four seasons. He compiled a record of 169-94-25 in the regular season and led the Sea Wolves to the playoffs all four years while he was behind the bench, including two trips to the conference finals.

Selected in the 10th round, 201st overall, in the 1988 NHL Entry Draft by the New Jersey Devils, Woods played 13 seasons, including 10 in the ECHL. He was an ECHL All-Star selection four times, and retired as the league's alltime leader in games played with 559. He set an ECHL record on March 14,



1998, as a member of the Tallahassee Tiger Sharks when he fired 17 shots on goal against the Louisiana IceGators. Woods was named second-team defenseman on the ECHL's 15th anniversary team in 2003, and was also named second-team defenseman on the Hockey News' 50th anniversary All-ECHL team in 1997.

A LeRoy, Saskatchewan, native, Woods spent three seasons as player/ assistant coach with Mississippi from 1998-2001, playing for Boudreau during that time. He won the Kelly Cup in 1999, and scored 176 points in 209 games with the Sea Wolves, who retired his No. 8 on Oct. 13, 2002.





Blaine Forsythe Assistant Coach/Video

Blaine Forsythe is in his fourth season with Washington and his first as an assistant coach. Forsythe joined the Capitals as a video coach prior to the 2006-07 season and was an integral member of Bruce Boudreau's staff that helped

lead the Capitals to the 2007-08 Southeast Division championship.

Forsythe was promoted to an amateur scout after the 2007-08 season and spent 2008-09 in that position while living in Toronto. He returns to D.C. as an assistant coach and will also oversee the video coaching operations for the Capitals.

Prior to joining the Washington organization, the Calgary, Alberta, native

worked for the Calgary Hitmen from 1998-2006, where he served as both an assistant general manager (1998-2006) and an assistant coach (2002-06). While with the Hitmen, Forsythe worked with fellow Capitals' assistant coach Dean Evason, who was both an assistant coach and co-coach of the Hitmen during Forsythe's tenure. Forsythe and Evason helped lead Calgary to a WHL championship in 1999.

Forsythe received a business degree from the University of Minnesota and played Division II hockey at the University of Minnesota, Crookston. He played junior hockey with the CJHL's Pembroke Lumber Kings in Pembroke, Ontario.



Arturs Irbe Goaltending Coach

Arturs Irbe is in his first season as the goalie coach for the Capitals organization where he works with the team's goaltenders as well as goalie prospects throughout the minor-league system

Irbe, 42, is a native of Riga, Latvia, and served as the goaltending coach for his hometown Dinamo Riga last season in the Kontinental Hockey League. He has also worked with the Latvian national team, which he represented in the 2002 and 2006 Olympics.

Irbe, a 13-year NHL veteran, played for San Jose, Dallas, Vancouver and Carolina, where he led the team to the Stanley Cup finals in 2001-02. He

played in 568 games and compiled a career record of 218-236-79 while appearing in two NHL All-Star Games (1994, 1999). His last NHL season was 2003-04, and he finished his NHL career with a 2.83 goals-against average and an .899 save percentage. Irbe is a former teammate of Capitals' assistant coach Dean Evason, as both players were with the San Jose Sharks from 1991-93.

Irbe played professionally in Europe after he left the NHL and retired completely after appearing in six games with Slovakia's HK Nitra in 2006-07.

Irbe is fluent in English, Latvian and Russian and also speaks some German.



Capitals-Canadiens Series History





At A Glance

Playoff Series: First meeting

Regular Season Series: Washington trails, 53-67-17-2, through 139 meetings

In Washington: Washington leads, 32-28-9-0, through 69 meetings In Montreal: Washington trails, 21-39-8-2, through 70 meetings

2009-10 Regular Season: Washington won, 2-1-1 (Montreal was also 2-1-1)

Bruce Boudreau's record vs. Montreal: 7-4-1

This Year's Series

This year's Capitals-Canadiens series featured Alex Ovechkin's debut as captain, the end of the Capitals' club-record 14-game winning streak, two goals to send games to overtime in the last 19 seconds of regulation and Brooks Laich's first career hat trick.

Montreal 3, Washington 2

November 20, 2009 • Verizon Center • Washington, D.C.

	Score by Period	Shots	Pen/Min	PP
MTL	0-2-1—3	22	5/13	1-2
WSH	1-0-1—2	34	4/11	0-3

The Capitals outshot Montreal 34-22 for the game, including 27-8 in the second and third periods, but dropped a 3-2 decision for their first regulation loss at home since Oct. 8. Carey Price made 32 saves for the Canadiens and held off the late rally that saw Brendan Morrison cut the lead to one with 2:32 remaining.

Washington 4, Montreal 3 OT

November 28, 2009 • Bell Centre • Montreal, Quebec

	Score by Period	Shots	Pen/Min	PP
WSH	2-0-1-0—3 (SO)	23	4/8	1-3
MTL	0-2-1-0—3	24	3/6	2-4

A week after succumbing to Montreal at Verizon Center, the Capitals returned the favor on the road, handing the Canadiens a 4-3 shootout loss. Washington scored twice in the first period but surrendered its lead on two second-period goals and a third-period goal by the home team. Eric Fehr's second of the game, with just 0:12 remaining, sent the game to overtime and set the stage for Nicklas Backstrom and Semyon Varlamov to win it in a shootout.

Washington 4, Montreal 2

January 5, 2010 • Verizon Center • Washington, D.C.

	Score by Period	Shots	Pen/Min	PP
MTL	0-1-1—2	26	5/10	1-3
WSH	0-3-1—4	43	4/8	1-4



The Capitals celebrate Eric Fehr's second goal of the game Nov. 28 in Montreal, which sends it to overtime. Washington went on to prevail in a shootout

Washington snapped a three-game losing streak with a solid 4-2 victory against Montreal in the Capitals' first home game of 2010 and Alex Ovechkin's debut as team captain. Tomas Fleischmann had three points (1g-2a) and Alexander Semin scored twice while Washington held a commanding 43-26 shot advantage.

Montreal 6, Washington 5 OT

February 10, 2010 • Bell Centre • Montreal, Quebec

	Score by Period	Shots	Pen/Min	PP	
WSH	1-1-3-0—5	38	5/10	1-7	
MTI	1-4-0-1—6	39	7/14	1-4	

The third-best winning streak in NHL history came to an end at 14 games as Washington's three-goal third period rally led to Montreal's late overtime goal, giving the Canadiens a 6-5 win. Brooks Laich posted his first career hat trick, including the tying goal with just 19 seconds remaining in regulation.



Capitals-Canadiens Series History





2009-10 Series Notes

- Montreal's Jaroslav Halak played the majority of minutes in goal for the Canadiens this year but did not see action in four games vs. the Capitals
- Capitals goaltender Michal Neuvirth played just 17% of the team's minutes in goal on the season but 59% of the minutes vs. Montreal
- Three of the four meetings were decided by one goal
- Eight Capitals had a goal and 11 Caps tallied an assist against the Canadiens this season.
- The Capitals had 30 players suit up against Montreal; the Canadiens had 31 players see action against Washington
- Eric Fehr led the Capitals with four goals against Montreal, including goals in each of the first three meetings
- Average shots on goal in the series favored Washington, 34.5-27.8

Historic Notes

- The Capitals lost the first 23 games in series history and were 0-31-3 vs. Montreal before posting their first win, 3-1 at home on 2/19/80 in the first meeting of the new decade
- Since that 34-game winless streak the Capitals are 53-36-14-2
- These two teams completed the most significant trade in Capitals history on 9/9/82, with Washington acquiring Rod Langway, Craig Laughlin, Doug Jarvis and Brian Engblom for Ryan Walter and Rick Green
- Montreal won its 24th Stanley Cup in 1992-93, one year before the Capitals played their 20th season
- Washington is 7-2 all-time in meetings decided in the five-minute overtime
- Montreal has shut out the Capitals 19 times, seven more than any other franchise (Ken Dryden posted nine of those shutouts)
- The Capitals have shut out Montreal 10 times, tied with New Jersey for the most Washington has posted against any team

Playoff History

- These teams have never met in the Stanley Cup playoffs
- The 139 regular-season meetings without a playoff series are the most vs. any opponent for the Capitals
- Washington has only faced one other Canadian team in the playoffs Ottawa in the 1998 Eastern Conference Semifinals

More Capitals-Canadiens Notes

- Semyon Varlamov (WSH) and Carey Price (MTL) are two of the four goaltenders in NHL history to post a playoff shutout before their 21st birthday
- These two teams ranked 1-2 on the power play in the NHL this season
- Alex Ovechkin has one of his two career four-goal games against Montreal (1/31/08), an epic performance in which he broke his nose and later scored the OT winner
- Three of the last five meetings and five of the last 11 have gone to overtime
- Capitals goaltender Jose Theodore was a Montreal draft pick who played parts of 10 seasons with the Canadiens, including his Hart and Vezina Trophy winning season of 2001-02
- Montreal center Glen Metropolit played 80 games for the Capitals during parts of four seasons
- The only current member of the Capitals who has faced the Canadiens in the playoffs is Mike Knuble, who had three goals and an assist vs. Montreal in 11 games as a member of Boston and Philadelphia



New heights

Washington posted an NHL-leading 121 points in the regular season, becoming just the fourth franchise and the first outside of the Original 6 to have a 120-point season (Montreal had four, Detroit two and Boston one). It's the most points by any team since Detroit had 124 in 2005-06.

Washington enters the Stanley Cup playoffs hoping to become the eighth Presidents' Trophy winner in 24 years (since it was first awarded in 1985-86) to also win the Stanley Cup. The Capitals are the 14th franchise to claim a Presidents' Trophy and the first from the Southeast Division.

Leading the way

The Capitals led the league in several statistical categories:

- Team, Goals: Washington led the NHL in scoring for the first time with 313 goals, the most in the NHL since 1995-96 (Pittsburgh)
- Team, Power play: Washington led the NHL on the power play with the best percentage in franchise history (25.2%)
- Player, Shots: Alex Ovechkin became the first player in NHL history to lead the league in shots five times (since the stat was first kept in 1967-68)
- Player, Plus/Minus: Jeff Schultz became the first Capital to lead the league in plus/minus and his +50 was the best mark since Peter Forsberg and Milan Hejduk were +52 in 2002-03; the last defensement to finish +50 was Chris Pronger (+52) in his Hart Trophy season

Young guns

The Capitals boast four of the top 21 scorers in the league in Alex Ovechkin, Nicklas Backstrom, Alexander Semin and Mike Green. Last year that group made the Capitals the first team since the 1995-96 Penguins to have its top four scorers all average more than a point per game, a feat they repeated this year.

Record pace

Washington set club records for wins (54), points (121), fewest losses (15), best power play (25.2%), longest winning streak (14), longest home winning streak (13), wins in a month (13 in January), points on the road (55), wins on the road (24), fewest road losses (10), points at home (66), wins at home (30, tied), fewest home losses (5, tied), fewest penalty minutes (940) and most overtime games (23). Individually, Jeff Schultz set a club record for plus/minus (+50) and Jose Theodore set a club record for best goaltending points percentage (.761).

40-40 club

Alexander Semin scored his career-best 40th goal of the season in the season finale and with Alex Ovechkin (50 goals) gave Washington two 40-goal scorers for the first time since 1988-89, when Dino Ciccarelli (44, 12 coming with Washington), Geoff Courtnall (42) and Mike Ridley (41) each finished with more than 40 goals. Semin and Alex Ovechkin (50) have combined for 90 goals, the most by any two teammates in the NHL, and they became the first two Russian teammates to both score 40 gols.

Goal oriented

The Capitals led the NHL with 313 goals, 45 more (or 17% more) than the next-closest team (not counting shootout "goals" reflected in the standings). The 45-goal gap between the first- and second-leading offensive teams was more than the gap between the sixth-leading team and the lowest scoring team in the league. Washington led the league in goals per game (3.82), even-strength goals (233), power-play goals (79), home goals (156), road goals (157), first-period goals (92), second-period goals (103) and third-period goals (112).

Even if you took away the Caps' league-leading power play they would have finished seventh in the league in goals. Take away Alex Ovechkin's 50 goals and they would have finished third.

Marching two by two

The Capitals combined for 54 multiple-goal games, far and away the most in the league – the other 29 teams averaged 21.0 multiple-goal games. In fact, Capitals players have scored two goals in a period 23 times; 21 teams had 23 or fewer multiple-goal games.

Follow the leader

On Jan. 5, when Alex Ovechkin was named captain, the Capitals were trailing by five points in the Eastern Conference race. After that they went 30-4-7 and won the conference by 18 points.

2009-10 Timeline

Sept. 15, 2009

Alex Ovechkin repeats as the Greater Washington Sports Alliance's D.C. Sportsman of the Year.

Sept. 26, 2009

A sold-out crowd of more than 5,000 fans flock to the first Capitals Convention for a day of interactive exhibits, panel discussions, autographs, photographs and more.

Oct. 1, 2009

Brooks Laich and Alex Ovechkin each score twice as the Capitals open the season with a 4-1 win in Boston.

Oct. 15, 2009

Washington posts a 4-1 win against San Jose, ending an 11-game losing streak to the Sharks that dated to 1998-99.

Oct. 26, 2009

The Capitals launch "Caps On the Fly," a monthly 60-minute web broadcast shot live, on location, at the Hilton Garden Inn in Washington, D.C.

Oct. 30, 2009

Tomas Fleischmann scores twice in just his second game back after missing the first 11 games of the season recovering from a blood clot in his leg.

Nov. 7, 2009

Washington scores a season-high five goals in a period in the third in a 7-4 win at Florida, the second game of a homeand-home series with the Panthers.

Nov. 11, 2009

Alexander Semin ties the Capitals record for the fastest goal to start a game, striking 0:08 into Washington's 5-4 shootout win against the New York Islanders.

Nov. 24, 2009

Abe Pollin, the first owner of the Capitals who brought the NHL to Washington, D.C., and built the Verizon Center, passes away.

Nov. 25, 2009

Semyon Varlamov's first career regularseason shutout leads Washington to a 2-0 win against Buffalo.



Dec. 19, 2009

Alex Ovechkin scores on the first shift of the third period and adds a second goal as Washington erases a 2-0 deficit and beats Edmonton, 4-2, ending a seven-game road losing streak against the Oilers

Dec. 25, 2009

Alex Ovechkin, Alexander Semin and Semyon Varlamov are named to the Russian Olympic team, the first three of five Capitals who will be selected to play in Vancouver. Nicklas Backstrom (Sweden) and Tomas Fleischmann (Czech Republic) are named to their respective countries' rosters in the following days.

Dec. 28, 2009

The Capitals acquire Jason Chimera from Columbus in exchange for Chris Clark and Milan Jurcina.

Jan. 5. 2010

Alex Ovechkin skates out for pregame warmup with the captain's 'C' on his jersey for the first time. The team won the game, 4-2, and went 30-4-7 from that point on.

About an hour after the Capitals' win against Montreal at home several members of the team watch as John Carlson – a defenseman for the U.S. National Junior Team – scores in overtime to beat Canada in the gold-medal game at the World Junior Championship.

Jan. 13, 2010

Washington, playing the second game in as many nights, erases a three-goal deficit in the third period and posts a 5-4 shootout win in Florida. The win sparks a franchise-best 14-game winning streak.

Jan. 19, 2010

Jose Theodore stops 44 shots, his most as a Capital, in a 3-2 win against Detroit. It was the second of only four one-goal games in the Capitals' 14-game winning streak.

Jan. 24, 2010

The first Caps Care Casino Night and Auction is held at the Hyatt in Alexandria, Va., and raises more than \$285,000 for charity.

All about Ovi

Alex Ovechkin joined Wayne Gretzky and Mike Bossy as the only players with four 50-goal seasons in their first five years in the league and joined Gretzky, Mario Lemieux, Peter Stastny, Dale Hawerchuk and Sidney Crosby as the only players with four 100-point seasons in their first five years. Ovechkin is the only player with 90 points each season since 2005-06. He has accounted for four of the nine 50-goal seasons and four of the seven 100-point seasons in Capitals history.

Ovechkin led the NHL in points per game (1.51) and goals per game (0.69). He finished one shy of the NHL goal-scoring lead and three shy of the points lead. His +45 rating trailed only teammate Jeff Schultz and made him just the sixth player in the last 20 years with at least 50 goals and a +45 rating.

Nick of time

Nicklas Backstrom reached 100 points in the same game as Ovechkin hit 50 goals (April 9 vs. ATL), the ninth teammates all-time to do so in the same game and the first since March 15, 1988 (Craig Simpson, 50 goals, and Mark Messier, 100 points). Backstrom and Ovechkin are the first Capitals teammates to both record 100 points in the same season. Backstrom is the fourth Capital to reach the milestone, joining Ovechkin (four times), Mike Gartner and Dennis Maruk (once each).

Backstrom's 33 goals nearly matched his total from his first two seasons combined (36). He had seven multiple-goal games after posting only two in his first two years. Backstrom is the first Capitals center in 20 years to record 30 goals, since Mike Ridley (1989-90), and just the second Capital with 30 goals and 60 assists in the same season (Dennis Maruk also did so in his 136-point season, 1981-82).

Backstrom, Wayne Gretzky and Peter Stastny are the only players in NHL history to post 55 or more assists in each of their first three seasons. His 189 assists the last three seasons trail only Henrik Sedin (204) and Joe Thornton (197) in that time.

Green means go

Mike Green holds the NHL lead among defensemen in goals (19), assists (56) and points (75). Green's +39 rating ranked second among NHL defensemen (trailing only defense partner Jeff Schultz) and includes a +35 rating in games outside the Southeast Division (tied with Alex Ovechkin for the best plus/minus in non-divisional games).

Green was the only defenseman in the NHL with an eight-game point-scoring streak this season, and he had three of them.

Green has the most points by a defenseman in consecutive seasons (149) since a trio of Hall of Famers in 1992-93 and '93-94 (Ray Bourque, Paul Coffey and Larry Murphy). In the last three years he has 23 more goals and 27 more points than any other defenseman.

Green enjoyed his second straight 70-point season, making him just the 13th defenseman all-time to post 70 or more points in consecutive seasons (joining Bourque, Paul Coffey, Brian Leetch, Al MacInnis, Denis Potvin, Phil Housley, Bobby Orr, Larry Murphy, Nicklas Lidstrom, Borje Salming, Gary Suter and Randy Carlyle). He's the seventh to do so before turning 25 (the other six are in the Hall of Fame). Green, Lidstrom and Chris Chelios are the only active defensemen with a single 70-point season.

K Street

Mike Knuble scored 22 goals in his last 39 games, including five two-goal games and goals in each of his last three games. He is enjoying his seventh consecutive 20-goal season, one of nine players in the league with 20-plus goals each year in that time. With 29 goals – despite missing 12 games with a broken finger – Knuble, at 37, shares the lead among all players 34 and older in goals.

Positive development

Jeff Schultz led the NHL at +50, the first player to reach that total since 2002-03 and the first defenseman to do so since Chris Pronger's Hart Trophy season in 1999-00. He is the first Capital to lead the league in plus/minus and established a single-season club record. The Capitals had the top four players in the league in plus/minus – a first since the 1984-85 Edmonton Oilers (Gretzky, Kurri, Krushelnyski and Coffey) – and six of the top 11.



No way

Jose Theodore went 20-0-3 with a 2.58 goals-against average and a .922 save percentage after Jan. 13. His 23 straight decisions without a regulation loss are the most in Capitals history, and the stretch included his club-record and careerbest 10-game winning streak. Theodore was 30-7-7 on the season, his fourth 30-win season and second in a row (one of seven goalies with 30-plus wins each of the last two seasons). He is also the Capitals' nominee for the Masterton Trophy for perseverance and dedication to the game.

Balancing act

Washington is the only team in the NHL to finish with:

- Two 40-goal scorers, three 30-goal scorers or seven 20-goal scorers
- Two 100-point scorers, three 80-point seasons or seven 50-point seasons

Sweep seekers

The Capitals swept three Eastern Conference teams this year: Atlanta (6-0-0), Florida (6-0-0) and Pittsburgh (4-0-0). The Pittsburgh sweep was Washington's fourth all-time against the defending Stanley Cup champion (minimum two games).

Streak seekers

Washington had the NHL's longest winning streak this season (tied for the league's third-longest all-time) at 14 games. The Capitals had three winning streaks of at least six games, more than any other team; before Bruce Boudreau's arrival in 2007-08, the Caps had gone six seasons without a six-game winning streak.

Slump dodgers

The Capitals have not suffered four straight regulation defeats under head coach Bruce Boudreau, the only team without a four-game slump in that time.

More than a .500 club

The Capitals – who finished 39 games over .500 this season – posted the franchise's 1,215th victory in the next-to-last game of the year. Washington has an all-time record of 1,215-1,214-303-72. The Capitals were 212 games under .500 after their first eight seasons in the league. This is the first time in team history the Caps have been over .500.

Just tell us where

The Capitals had the NHL's best record both at home (30-5-6) and on the road (24-10-7).

The Capitals owned the NHL's best home record at 30-5-6, set the team record for points at home (66) and tied the team record for home wins. Washington hosted sellouts for all 41 home games for the first time (total attendance: 749,357) and a club-record 48 games in a row dating back to last season (56 in a row including playoffs).

One for the road

The Capitals have wrapped up their road schedule with a league-best 24-10-7 road record, establishing club records for road wins and points (55). Nicklas Backstrom led the NHL with 48 points on the road (15g-33a) and the Capitals actually scored more goals on the road (157) than they did at home (156).

Three for all

The Capitals averaged more than three goals a game (3.82). When they scored more than three goals in a game they were 40-2-4.

Always in it

The Capitals lost only seven games by more than a goal and none by more than three goals. They only trailed by two goals in 23 games, tied with Chicago and Calgary for the fewest in the league. Washington only trailed by four goals in two games, and for a total of less than 10 minutes (9:58, Dec. 30 at SJ and March 28 vs. CGY)

Never say die

Washington had a league-leading nine wins in games they trailed by two or more goals. The Capitals came back from three-goal deficits to win three times. They were 22-15-10 in games that they trailed at any point. Washington had the best record in the league when their opponent scored first (16-8-6) or when they trailed after two periods (8-10-4).

Feb. 7, 2010

A hat trick from Alex Ovechkin and an overtime goal from Mike Knuble lead the Capitals to a 5-4 win against Pittsburgh in a nationally televised game on NBC. The win - which came the day after a huge snowstorm blanketed the D.C. area - extended the team's winning streak to a franchise record 14 games.

Feb. 9, 2010

Ted Leonsis' book, The Business of Happiness, is published, detailing Ted's six secrets to extraordinary success in business and life.

Feb. 10, 2010

Brooks Laich scores late in regulation to force overtime completing the first hat trick of his career – but the Capitals fall to Montreal, 6-5, to end the thirdlongest winning streak in NHL history at 14 games.

Feb. 11, 2010

Alexander Semin scores three times, giving the Capitals hat tricks in three straight games by three players, a first in the NHL since the 1992-93 Calgary Flames (Sergei Makarov, Joe Nieuwendyk, Theo Fleury, Gary Leeman).

Feb. 15, 2010

The second season of Capitals Red Line, a 30-minute behind-thescenes look at the team, debuts on Comcast SportsNet.

March 3, 2010

Separate trades bring four players to Washington as the Capitals acquire Eric Belanger, Joe Corvo, Milan Jurcina and Scott Walker just before the NHL trade deadline.

March 4, 2010

Scott Walker scores twice in the third period in his first game as a Capital, leading Washington to a comeback victory against Tampa Bay at Verizon Center.



March 6, 2010

The Capitals commemorate their 35th season by wearing a special patch on their jerseys for their game against the New York Rangers.

March 8, 2010

Despite a season-high 52 shots on goal the Capitals lose in a shootout to Dallas at Verizon Center, snapping a clubrecord 13-game home winning streak.

March 11, 2010

A 2-1 Columbus win against Atlanta assures Washington of its third consecutive Southeast Division title, exactly a month before the end of the regular season.

March 14, 2010

The Capitals lose Alex Ovechkin to a first-period game misconduct penalty but still stage a rally from three goals down to beat Chicago, 4-3 in overtime, on Nicklas Backstrom's second goal of the game.

Washington is named a finalist for the Pro Sports Team of the Year award at the Sports Business Awards presented by the Sports Business Journal and Sports Business Daily.

March 24, 2010

For the first time in the five years of NHL shootouts a team rallied from a 2-0 deficit in the tiebreaking session, as Mike Knuble scored the deciding goal to give Washington its third win in as many games against Pittsburgh.

April 3, 2010

Washington's AHL affiliate, the Hershey Bears, establish an AHL record with their 58th win of the season and clinch the Kilpatrick Trophy for the best record in the AHL.

April 4, 2010

The Capitals clinch the Presidents' Trophy for the first time in franchise history late the night before a game, as San Jose is eliminated from contention by an overtime loss to Colorado.

Best of the best

Alex Ovechkin, Nicklas Backstrom and Sidney Crosby are the only three players in the league in the top 15 in both goals and assists.

Western conquerors

The Caps finished with a 10-5-3 record against Western teams, tied with Buffalo for the best mark among Eastern

Woe, Canada

The Capitals went 6-5-4 against Canadian teams this season (.533) and 48-10-9 against U.S.-based teams (.784).

Divide and conquer

Washington is the first team to win three straight Southeast Division titles since the division was formed in 1998-99. The Caps' 19-3-2 record against the Southeast was the best divisional record in the NHL.

Five Capitals combined to produce seven point-scoring streaks of at least nine games this season.

Sensational streak

The Capitals' 14-game winning streak from Jan. 13 to Feb. 7 stands tied for the third-best winning streak in NHL history. The streak saw the Capitals get goals from 18 players, outscore opponents 67-33 and score power-play goals in 12 of the 14 games.

NHL Record: Longest Winning Streak

17 Games – Pittsburgh Penguins, 3/9 – 4/10/93

15 Games - New York Islanders, 1/21 - 2/20/82

14 Games – Washington Capitals, 1/13 – 2/7/10, and Boston Bruins, 12/3/29 – 1/9/30

Five alive

Washington scored at least five goals in five straight games in February, matching the longest stretch of five-goal games by an NHL team since 1992-93.

Shooting for three

The Capitals had hat tricks in three straight games - from Alex Ovechkin, Brooks Laich and Alexander Semin -Feb. 7-11 after not recording a hat trick in their first 58 games. The last team to record hat tricks from three players in three games, the 1992-93 Calgary Flames, actually had four in a row (Sergei Makarov, Joe Nieuwendyk, Theo Fleury, Gary Leeman, Oct. 31 to Nov. 5). The previous seven Capitals hat tricks before Laich's - dating back to Alexander Semin's on March 18, 2007 – belonged to Ovechkin.

ONE-TIMERS

- This year's team was the fastest in Caps history to 70 points, 80 points, 90 points, 100 points or 40 or 50 wins
- The Capitals finished 7-0-1 when their opponent has 40 or more shots and 11-0-3 when the Caps have 40 or more shots on goal
- The Capitals outscored opponents 17-3 in the first minute of a period
- The Capitals were 13-2-1 without Alex Ovechkin and/or Mike Green in the lineup this season
- The Capitals went 12-0-0 when Alex Ovechkin and Nicklas Backstrom both skate fewer than 20 minutes
- The Capitals went 34-7 in games decided by more than one goal
- Alex Ovechkin has 136 career goals at home and 133 career goals on the road
- Two of the seven youngest goaltenders to see action in the NHL this season have played for Washington (Michal Neuvirth, Semyon Varlamov, both 21)
- The Capitals are 12-1-2 in April in three seasons under head coach Bruce Boudreau



2009-10 Capitals Off-the-Ice News

We're honored

The Washington Capitals have been named a finalist for the Professional Sports Team of the Year at the 2010 Sports Business Awards, presented by Street & Smith's SportsBusiness Journal and SportsBusiness Daily. The Capitals are one of five nominees and the only NHL team in the group.

Record-setting attendance

Washington sold out all 41 home games at Verizon Center in the 2009-10 season, a first for the franchise. Dating back to last season the Capitals have sold out a club-record 48 consecutive games (56 straight including the playoffs) and are sold out for the 2010 Stanley Cup Playoffs. Verizon Center welcomed 749,357 fans this season, which is also a team record. The renewal rate for season ticket holders for next season is 97% with a deposit list for new season-ticket holders, making Verizon Center the most popular sporting destination in Washington, D.C.

TV ratings on the rise

The Washington Capitals local television ratings on Comcast SportsNet increased nearly 50% when compared with last season and 140% from 2007-08. During the 2009-10 regular season the Capitals established their highest local ratings ever and an average of approximately 40,000 D.C.-area households tuned-in Comcast SportsNet to watch the Caps. Since 2006-07 Capitals ratings on Comcast SportsNet have skyrocketed more than 300%, the largest increase of any NHL team during that span. The team also has generated some of the highest ratings on Versus, the NHL's national broadcast partner, as well as three appearances on NBC this season.

WashingtonCaps.com and more

WashingtonCaps.com's visits to the site increased 19.6% in 2009-10 compared to the previous season. The site continues to deliver comprehensive written, audio and video coverage of the Capitals. A new venture launched on WashingtonCaps.com this year was Caps on the Fly, which gave fans an opportunity to watch the new podcast live on location at the Hilton Garden Inn in Washington, D.C., or online at WashingtonCaps.com. WashingtonCaps.com currently offers three audio and/or video shows that stream live and are available for download or viewing on the site: Capitals Report presented by Subway (weekly), PreCap presented by Scenic America (gameday afternoons) and Two-Man Advantage (gameday evenings).

Beyond the club's site, the Capitals continue to take a leadership role in utilizing the web to connect with its supporters through social media and other technologies.

Engaging every fan

The Capitals continue to provide different avenues for every fan to get more involved with the team. Three of those popular avenues are Caps Kids Club, Caps Mobile Fantasy and Scarlet Caps. Caps Kids Club has more than 3,500 members and hosts exclusive special events where members can come to a Capitals practice, play games and get autographs from Caps players. The Caps Kids Club also hosts open skate sessions and pizza parties throughout the season and there are two home games that are focused on Caps Kids Club members. Caps Mobile Fantasy draws more than 3,500 active participants for every game. Caps Mobile Fantasy allows fans to pick one Caps forward and one defenseman each game, and the fan accumulates points based on how much their selected players score in that game. Scarlet Caps, which caters to the female fan base, has received rave reviews this season. The popular, third-annual Hockey 'n Heels sold out in 30 minutes this season and a club brunch and viewing party also sold out in an hour. There are more than 10,000 members in Club Scarlet with new members joining daily.

Giving back to D.C.

Washington Capitals Charities held their first Caps Care Casino Night this season and raised more than \$285,000 for local charities. Nearly 500 fans attended the sold out event at the Hilton Alexandria Mark Center in Alexandria, Va. Caps wives and girlfriends helped spread the cheer during the holiday season by shopping for 63 kids through The Salvation Army's Angel Tree program. They spent \$10,000 and filled up 40 shopping carts with toys, clothes and presents for 25 local families. After the holidays the wives and girlfriends, along with their husbands, invited the families to skate with them and treated them to a pizza party. Several Caps players generously donated their time and money, including Alex Ovechkin through his Crazy 8s program and Mike Green through his Green's Gang where they donate tickets and meet with the kids who use their tickets after games at Verizon Center.

First Caps Convention

More than 5,000 Caps fans attended the first Caps Convention, which was held during the preseason. The convention featured panel discussions, skill sessions, autographs, photo opportunities and gave fans a unique look at behind-thescenes operations as well as an insight into the lives of NHL players. The convention also featured Caps alumni and NHL commissioner Gary Bettman.

April 6, 2010

The Capitals complete the franchise's first season series sweep of the Pittsburgh Penguins, posting a 6-3 win in their final regular-season visit to Mellon Arena.

April 9, 2010

NHL deputy commissioner Bill Daly presents the Capitals with the first Presidents' Trophy in franchise history prior to the team's game against Atlanta.

The Capitals win, becoming just the fourth franchise with a 120-point season, while Nicklas Backstrom (100 points) and Alex Ovechkin (50 goals) connect for milestones.

April 11, 2010

Results on the final day of the regular season - specifically the New York Rangers' shootout loss – set up the first playoff meeting between Washington and Montreal.



2009-10 Individual Statistics

Player	Pos	GP	G	A	Р	+/-	PIM	PP	SH	GW	ОТ	s	S %	TOI/G	Sft/G	FO%
Alex Ovechkin	L	72	50	59	109	45	89	13	0	7	0	368	13.6	21:47	19.7	45.4
Nicklas Backstrom	С	82	33	68	101	37	50	11	0	4	1	222	14.9	20:26	21.5	49.9
Alexander Semin	L	73	40	44	84	36	66	8	2	5	0	278	14.4	19:07	20.5	37.5
Mike Green	D	75	19	57	76	39	54	10	0	4	1	205	9.3	25:28	24.5	0
Brooks Laich	С	78	25	34	59	16	34	12	1	4	2	222	11.3	18:17	21.4	45.1
Mike Knuble	R	69	29	24	53	23	59	6	0	5	1	151	19.2	16:52	19.2	0
Tomas Fleischmann	С	69	23	28	51	9	28	7	0	4	1	121	19	16:02	19.3	43.1
Brendan Morrison	С	74	12	30	42	23	40	3	0	3	0	105	11.4	15:44	17.8	51.2
Eric Fehr	R	69	21	18	39	18	24	3	0	3	0	145	14.5	12:07	14.6	50
Matt Bradley	R	77	10	14	24	6	47	0	1	5	0	98	10.2	11:01	14	39.3
Tom Poti	D	70	4	20	24	26	42	2	0	0	0	69	5.8	21:24	25.5	0
Jeff Schultz	D	73	3	20	23	50	32	0	0	0	0	43	7	19:51	22.9	0
Jason Chimera	L	39	7	10	17	6	51	0	0	0	0	68	10.3	12:36	15.4	41.2
David Steckel	С	79	5	11	16	4	19	1	0	1	0	90	5.6	12:24	17.5	59.2
Chris Clark	R	38	4	11	15	-4	27	0	0	1	0	59	6.8	11:39	14.5	30
Shaone Morrisonn	D	68	1	11	12	8	68	0	0	1	0	32	3.1	17:34	22.8	0
Brian Pothier	D	41	4	7	11	12	10	1	0	1	0	57	7	18:02	21.5	0
Boyd Gordon	С	36	4	6	10	4	12	0	0	0	0	40	10	10:17	14.3	61
Mathieu Perreault	С	21	4	5	9	4	6	1	0	0	0	27	14.8	11:21	13.6	45.2
Eric Belanger	С	17	2	4	6	3	4	0	0	0	0	31	6.5	14:39	19.2	52
Joe Corvo	D	18	2	4	6	-4	2	1	0	0	0	23	8.7	19:40	22.4	0
Tyler Sloan	D	40	2	4	6	-1	22	0	0	0	0	34	5.9	14:14	17.9	66.7
John Carlson	D	22	1	5	6	11	8	0	0	0	0	21	4.8	15:14	18.1	0
John Erskine	D	50	1	5	6	16	66	0	0	0	0	50	2	15:58	19.4	0
Keith Aucoin	R	9	1	4	5	-2	0	0	0	0	0	4	25	8:47	11.9	55.4
Karl Alzner	D	21	0	5	5	-2	8	0	0	0	0	16	0	16:24	20.1	0
Quintin Laing	L	36	2	2	4	2	21	0	0	0	0	38	5.3	9:38	14.2	57.1
Milan Jurcina	D	27	0	4	4	0	14	0	0	0	0	32	0	17:26	23	0
Scott Walker	R	9	2	1	3	1	9	0	0	1	0	13	15.4	9:11	11.1	0
Alexandre Giroux	L	9	1	2	3	3	4	0	0	0	0	17	5.9	10:22	14	0
Jay Beagle	R	7	1	1	2	-1	2	0	0	0	0	10	10	9:15	12	54.8
Kyle Wilson	С	2	0	2	2	1	0	0	0	0	0	1	0	9:41	13	30.8
Andrew Gordon	R	2	0	0	0	-2	0	0	0	0	0	0	0	6:41	8	0
Boyd Kane	L	3	0	0	0	-1	2	0	0	0	0	2	0	8:12	10.3	0
Chris Bourque	L	1	0	0	0	-2	0	0	0	0	0	1	0	9:37	12	0
Goaltenders		GP	w	L	ОТ	SA	GA	GAA		Sv	Sv%	so	G	A P	IM	TOI
Jose Theodore		47	30	7	7	1352	2 121	2.81	12	231	0.911	1	0	2	0 2	,585:38
Semyon Varlamov		26	15	4	6	718	65	2.55	6	53	0.909	2	0	1	0 1	,527:26
Michal Neuvirth		17	9	4	0	464	40	2.75	4	24	0.914	0	0	0	0	872:13



2009-10 Game-by-Game Results

#	Date	Team	W-L-OT		GF-GA	Scorers	W Goal	PP	PK		W-L Gltdr.	
1	10/1/2009	@ BOS	W	1-0-0	4-1	21p,8,21p,8	8	2-4	5-5	34-20	60 / 30	17565+
2	10/3/2009	TOR	W	2-0-0	6-4	8,22p,21,28,9,28	9	1-3	3-3	27-31	40 / 50	18277+
3	10/6/2009	@ PHI	O*	2-0-1	5-6	8,8,28,28p,9	48	1-5	6-9	36-41	29 / 60	19567+
4	10/8/2009	NYR	L	2-1-1	3-4	28,19,19p	10	1-9	4-5	28-29	30 / 60	18277+
5	10/10/2009 10/12/2009	@ DET	L O**	2-2-1 2-2-2	2-3 2-3	10,9p	96 15	1-3 0-5	3-5 5-5	24-37 33-29	30 / 60	19122
6 7	10/12/2009	NJD SJS	W	3-2-2	2-3 4-1	52,22 28p,8,8,10	15 8	0-5 1-5	3-3	36-28	30 / 60 40 / 20	18277+ 18277+
8	10/17/2009	NSH	W**	4-2-2	3-2	8p,8	8	1-3	4-4	35-24	40 / 20	18277+
9	10/17/2009	@ ATL	W	5-2-2	5-4	16,33,55,10,17	11	0-7	6-8	28-26	40 / 31	13192
10	10/24/2009	@ NYI	W*	6-2-2	3-2	52,20,21	21	0-4	2-2	24-30	60 / 30	11541
11	10/27/2009	PHI	W	7-2-2	4-2	8,19p,28,8	28	1-4	3-5	36-43	60 / 29	18277+
12	10/29/2009	@ ATL	W	8-2-2	4-3	8p,8,9p,22	22	2-5	1-2	32-41	40 / 31	12893
13	10/30/2009	NYI	O*	8-2-3	3-4	8p,14,14p	2	2-6	3-3	40-30	30 / 60	18277+
14	11/1/2009	CBJ	O*	8-2-4	4-5	19,21p,21,53	18	1-5	4-6	36-32	1 / 60	18277+
15	11/4/2009	@ NJD	L	8-3-4	2-3	89,14	18	0-1	3-5	28-32	30 / 40	13498
16	11/6/2009	@ FLA	W	9-3-4	4-1	89,9,2p,9	9	1-2	1-2	25-29	60 / 29	15877
17	11/7/2009	FLA	W	10-3-4	7-4	22,21p,85,53,14,22,14	14	1-4	2-2	32-28	60 / 30	18277+
18	11/11/2009	NYI	W**	11-3-4	5-4	28,14p,28p,16	11	2-3	2-3	41-31	40 / 30	18277+
19	11/13/2009	MIN	W	12-3-4	3-1	52p,2,21	5	1-3	3-3	41-30	40 / 37	18277+
20	11/14/2009	@ NJD	L W	12-4-4	2-5	14p,85	9	1-1	2-3 3-4	29-23	30 / 60	16521
21 22	11/17/2009 11/20/2009	@ NYR MTL	L VV	13-4-4 13-5-4	4-2 2-3	8p,21p,10,2 16,9	10 13	2-4 0-3	3-4 1-2	26-20 34-22	40 / 30 31 / 30	18200+ 18277+
23	11/21/2009	@ TOR	O**	13-5-5	1-2	8	81	0-3	2-2	32-39	35 / 40	19455+
24	11/23/2009	@ OTT	0*	13-5-6	3-4	17,9,83	12	0-3	2-3	28-37	30 / 40	16210
25	11/25/2009	BUF	W	14-5-6	2-0	8,16	8	0-0	3-3	24-25	40 / 30	18277+
26	11/28/2009	@ MTL	W**	15-5-6	4-3	16,8,16p	19	1-3	2-4	23-24	40 / 31	21273+
27	11/30/2009	@ CAR	W	16-5-6	3-2	19,16,19	19	0-5	6-7	33-40	60 / 49	12797
28	12/3/2009	FLA	W	17-5-6	6-2	28,14,10s,19p,9p,28p	10	3-12	5-5	44-28	40 / 34	18277+
29	12/5/2009	@ PHI	W	18-5-6	8-2	14,14p,52p,21p,17,19,52,39p	52	4-6	1-1	30-36	60 / 29	19789+
30	12/7/2009	@ TBL	W	19-5-6	3-0	8,16,8p	8	1-5	3-3	34-26	40 / 41	12400
31	12/9/2009	@ BUF	L	19-6-6	0-3		4	0-1	2-3	35-28	30 / 60	17982
32	12/11/2009	CAR	W*	20-6-6	4-3	28,28,14,52	52	0-3	2-2	40-19	60 / 30	18277+
33	12/12/2009	@ TOR	L	20-7-6	3-6	8p,19,19	18	1-3	2-4	37-36	35 / 30	19316+
34	12/15/2009	@ COL	W	21-7-6	6-1	14,22,39,14,10,19p	22	1-2	4-5	25-28	60 / 41	14172
35 36	12/18/2009 12/19/2009	@ VAN @ EDM	L W	21-8-6 22-8-6	2-3 4-2	28,17 8,8,14,19	21 14	0-4 0-4	2-3 2-2	27-20 42-28	1 / 60 30 / 38	18810+ 16839+
37	12/19/2009	BUF	W	23-8-6	4-2 5-2	19,52,9,19p,8p	9	2-2	3-3	38-34	30 / 30	18277+
38	12/26/2009	NJD	W	24-8-6	4-1	8,10,19,52	10	0-2	4-4	40-30	30 / 30	18277+
39	12/28/2009	CAR	L	24-9-6	3-6	52p,16,21p	16	2-5	3-4	31-26	30 / 60	18277+
40	12/30/2009	@ SJS	L	24-10-6	2-5	22,8	29	0-4	3-3	26-33	20 / 30	17562+
41	1/2/2010	@ LAK	L	24-11-6	1-2	52p	26	1-5	4-5	27-19	32 / 30	18118+
42	1/5/2010	MTL	W	25-11-6	4-2	14p,16,28,28	28	1-4	2-3	43-26	30 / 31	18277+
43	1/7/2010	OTT	W	26-11-6	5-2	15,22,19,19,8	19	0-3	3-3	38-28	60 / 33	18277+
44	1/9/2010	@ ATL	W	27-11-6	8-1	22,28s,19p,22,28,39,3p,25	28	2-3	3-3	37-39	30 / 1	16767
45	1/12/2010	@ TBL	L	27-12-6	4-7	28,52p,16,52p	26	2-4	3-7	36-36	30 / 60	13891
46	1/13/2010	@ FLA	W**	28-12-6	5-4	25,2,8,19	14	0-1	2-3	37-30	60 / 29	14776
47	1/15/2010	TOR	W	29-12-6	6-1	8,16,22,22p,14p,3	16	2-5	7-8	24-29	60 / 35	18277+
48 49	1/17/2010 1/19/2010	PHI DET	W W	30-12-6 31-12-6	5-3 3-2	22,21,28p,21s,8 10,19p,39	21 39	1-1 1-4	3-5 5-5	22-33 23-46	60 / 29 60 / 30	18277+ 18277+
50	1/21/2010	@ PIT	W	32-12-6	6-3	22,16,8p,14,19p,8	14	2-2	4-4	34-38	60 / 1	17132+
51	1/23/2010	PHX	W	33-12-6	4-2	21p,16p,28,8	28	2-7	5-5	34-30	30 / 30	18277+
52	1/26/2010	@ NYI	W	34-12-6	7-2	9,28,22p,28,4,25,21	22	1-2	4-5	33-31	60 / 30	12549
53	1/27/2010	ANA	W	35-12-6	5-1	8,26,22,28,28p	26	1-5	2-2	49-31	30 / 35	18277+
54	1/29/2010	FLA	W	36-12-6	4-1	19p,22,55,22	22	1-3	5-5	40-36	30 / 29	18277+
55	1/31/2010	TBL	W	37-12-6	3-2	19p,21,8	8	1-3	1-2	31-27	60 / 41	18277+
56	2/2/2010	@ BOS	W	38-12-6	4-1	22,21,15,8	21	0-4	5-6	26-42	60 / 30	17565+
57	2/4/2010	@ NYR	W	39-12-6	6-5	15,22,8p,8,3p,19p	19	3-9	2-6	32-38	60 / 30	18200+
58	2/5/2010	ATL	W	40-12-6	5-2	8p,19,28,25,52	28	1-5	3-3	32-45	30 / 31	18277+
59	2/7/2010	PIT	W*	41-12-6	5-4	8,16,8,8,22p	22	1-4	5-6	34-35	60 / 29	18277+
60	2/10/2010	@ MTL	O*	41-12-7	5-6	21,19,52p,21,21	14	1-7	4-5	38-39	31 / 60	21273+
61 62	2/11/2010	@ OTT @ STL	L O**	41-13-7 41-13-8	5-6 3-4	14,55,28,28,28	27 57	0-2 2-6	0-2 5-6	24-28	30 / 40 50 / 60	19682+ 19150+
63	2/13/2010 3/3/2010	@ BUF	W	41-13-8	3-4 3-1	22p,28,22p 25,52,15	5 <i>7</i> 52	2-6 0-2	5-6 2-2	34-36 40-24	50 / 60 60 / 30	18690+
64	3/4/2010	W BUF	W	42-13-8	5-4	16,22,22,24,24	52 24	0-2	3-5	34-29	40 / 41	18277+
54								U-U	J-J	U 1 -23	70 / 1 1	102117
	* Overtime	** Shooto	ut	s Shorthand	ed goal	p Power-play goal	+ Sellout					



2009-10 Game-by-Game Results

#	Date	Team	W-L-OT	Record	GF-GA	Scorers	W Goal	PP	PK	SF-SA	W-L Gltdr.	Att.
65	3/6/2010	NYR	W	44-13-8	2-0	16p,18	16	1-4	2-2	28-30	60 / 31	18277+
66	3/8/2010	DAL	O**	44-13-9	3-4	3,8p,8	21	1-3	0-2	52-26	35 / 40	18277+
67	3/10/2010	CAR	W*	45-13-9	4-3	28,52p,52p,14	14	2-4	4-5	39-31	60 / 34	18277+
68	3/12/2010	TBL	L	45-14-9	2-3	14p,21p	4	2-4	1-1	30-27	30 / 40	18277+
69	3/14/2010	@ CHI	W*	46-14-9	4-3	21p,19,16,19	19	1-5	2-3	30-23	60 / 31	22289+
70	3/16/2010	@ FLA	W	47-14-9	7-3	28p,25,9,16,21p,19,21	16	2-4	3-3	39-37	60 / 29	15123
71	3/18/2010	@ CAR	O*	47-14-10	3-4	77,77p,16	13	1-3	4-5	28-29	60 / 40	18144
72	3/20/2010	@ TBL	W	48-14-10	3-1	14,8,28	8	0-4	5-5	28-34	60 / 30	19844+
73	3/24/2010	PIT	W**	49-14-10	4-3	22,28s,16	22	0-1	4-5	32-42	60 / 29	18277+
74	3/25/2010	@ CAR	O**	49-14-11	2-3	28,74	59	0-3	4-5	43-31	34 / 40	18046
75	3/28/2010	CGY	L	49-15-11	3-5	8p,39,85p	11	2-5	1-2	34-22	34 / 40	18277+
76	3/30/2010	OTT	O*	49-15-12	4-5	28p,28,52,85	27	1-5	1-4	21-31	30 / 60	18277+
77	4/1/2010	ATL	W	50-15-12	2-1	19,10	10	0-1	3-3	24-20	40 / 31	18277+
78	4/3/2010	@ CBJ	W	51-15-12	3-2	28,14,52p	52	1-6	3-3	27-36	60 / 1	16957
79	4/5/2010	BOS	W*	52-15-12	3-2	19,22,21p	21	1-2	3-3	30-30	60 / 40	18277+
80	4/6/2010	@ PIT	W	53-15-12	6-3	28,22,14,10,8p,8	10	1-1	3-4	28-29	40 / 1	17132+
81	4/9/2010	ATL	W	54-15-12	5-2	19,8,8,25,19	8	0-5	2-2	47-31	60 / 31	18277+
82	4/11/2010	BOS	O**	54-15-13	3-4	28,18,22	46	0-2	2-3	37-38	30 / 40	18277+

^{**} Shootout s Shorthanded goal p Power-play goal + Sellout

GOALS BY PERIOD

		2	3	O1	iotai	Avg.
Capitals	92	103	112	6	313	3.82
Opponents	67	85	68	7	227	2.77

SHOTS BY PERIOD

	_	_	•	•		
Capitals	842	933	866	52	2693	32.8
Opponents	835	832	812	56	2535	30.9

POWER PLAY

	G	Att.	PCt.	Rank
Overall	79	313	25.2	1st NHL
Home	41	160	25.6	2nd NHL
Road	38	153	24.8	2nd NHL

	G	Att.	ru.	Naiin
Overall	67	316	78.8	25th NHL
Home	25	149	83.2	14th NHL
Road	42	167	74.8	27th NHL

PENALTIES

	Pen.	PIM	Avg.	Rank
Overall	385	940	11.5	9th NHI



2009-10 Home and Road Statistics

				HON	1E				ROA	D				TOT	AL	
Player	Pos	GP	G	Α	P	+/-	GP	G	Α	P	+/-	GP	G	Α	P	+/-
Alex Ovechkin	L	37	26	39	65	33	35	24	20	44	12	72	50	59	109	45
Alexander Semin	L	39	23	28	51	20	34	17	16	33	16	73	40	44	84	36
Nicklas Backstrom	С	41	18	35	53	27	41	15	33	48	10	82	33	68	101	37
Mike Knuble	R	37	17	16	33	16	32	12	8	20	7	69	29	24	53	23
Brooks Laich	С	38	12	15	27	1	40	13	19	32	15	78	25	34	59	16
Tomas Fleischmann	С	33	11	12	23	8	36	12	16	28	1	69	23	28	51	9
Eric Fehr	R	34	11	6	17	1	35	10	12	22	17	69	21	18	39	18
Mike Green	D	38	10	32	42	25	37	9	25	34	14	75	19	57	76	39
Matt Bradley	R	39	5	7	12	-3	38	5	7	12	9	77	10	14	24	6
Brendan Morrison	С	36	4	14	18	0	38	8	16	24	23	74	12	30	42	23
Mathieu Perreault	С	10	3	3	6	2	11	1	2	3	2	21	4	5	9	4
Tom Poti	D	36	2	9	11	7	34	2	11	13	19	70	4	20	24	26
David Steckel	С	39	2	5	7	-3	40	3	6	9	7	79	5	11	16	4
Jason Chimera	L	22	2	4	6	0	17	5	6	11	6	39	7	10	17	6
Eric Belanger	С	11	2	3	5	5	6	0	1	1	-2	17	2	4	6	3
Quintin Laing	L	17	2	1	3	0	19	0	1	1	2	36	2	2	4	2
Scott Walker	R	7	2	0	2	1	2	0	1	1	0	9	2	1	3	1
Jeff Schultz	D	35	1	8	9	24	38	2	12	14	26	73	3	20	23	50
Shaone Morrisonn	D	35	1	5	6	7	33	0	6	6	1	68	1	11	12	8
Boyd Gordon	С	19	1	4	5	1	17	3	2	5	3	36	4	6	10	4
Brian Pothier	D	19	1	2	3	7	22	3	5	8	5	41	4	7	11	12
Chris Clark	R	17	0	6	6	-7	21	4	5	9	3	38	4	11	15	-4
Karl Alzner	D	9	0	2	2	-1	12	0	3	3	-1	21	0	5	5	-2
John Carlson	D	12	0	2	2	6	10	1	3	4	5	22	1	5	6	11
Keith Aucoin	R	5	0	2	2	-3	4	1	2	3	1	9	1	4	5	-2
Milan Jurcina	D	13	0	2	2	-2	14	0	2	2	2	27	0	4	4	0
Joe Corvo	D	12	0	2	2	-4	6	2	2	4	0	18	2	4	6	-4
John Erskine	D	25	0	2	2	7	25	1	3	4	9	50	1	5	6	16
Tyler Sloan	D	18	0	1	1	-7	22	2	3	5	6	40	2	4	6	-1
Jay Beagle	R	2	0	0	0	0	5	1	1	2	-1	7	1	1	2	-1
Alexandre Giroux	L	2	0	0	0	0	7	1	2	3	3	9	1	2	3	3
Kyle Wilson	С	0	0	0	0	0	2	0	2	2	1	2	0	2	2	1
Andrew Gordon	R	0	0	0	0	0	2	0	0	0	-2	2	0	0	0	-2
Chris Bourque	L	0	0	0	0	0	1	0	0	0	-2	1	0	0	0	-2
Boyd Kane	L	1	0	0	0	-1	2	0	0	0	0	3	0	0	0	-1



2009-10 Even-Strength & Special Teams

			EVEN	STF	RENGTH	P0	WER	PLAY	SHO	RTH/	NDED
Player	Pos	GP	G	Α	P	G	Α	P	G	Α	P
Alex Ovechkin	L	72	37	36	73	13	23	36	0	0	0
Brooks Laich	С	78	12	24	36	12	9	21	1	1	2
Nicklas Backstrom	С	82	22	42	64	11	26	37	0	0	0
Mike Green	D	75	9	31	40	10	25	35	0	1	1
Alexander Semin	L	73	30	25	55	8	19	27	2	0	2
Tomas Fleischmann	С	69	16	15	31	7	13	20	0	0	0
Mike Knuble	R	69	23	17	40	6	7	13	0	0	0
Brendan Morrison	С	74	9	25	34	3	5	8	0	0	0
Eric Fehr	R	69	18	15	33	3	3	6	0	0	0
Tom Poti	D	70	2	16	18	2	4	6	0	0	0
Joe Corvo	D	18	1	2	3	1	2	3	0	0	0
Brian Pothier	D	41	3	6	9	1	1	2	0	0	0
David Steckel	С	79	4	11	15	1	0	1	0	0	0
Mathieu Perreault	С	21	3	5	8	1	0	1	0	0	0
Chris Clark	R	38	4	7	11	0	4	4	0	0	0
Keith Aucoin	R	9	1	2	3	0	2	2	0	0	0
Jeff Schultz	D	73	3	20	23	0	0	0	0	0	0
Scott Walker	R	9	2	1	3	0	0	0	0	0	0
Chris Bourque	L	1	0	0	0	0	0	0	0	0	0
Karl Alzner	D	21	0	5	5	0	0	0	0	0	0
Kyle Wilson	С	2	0	2	2	0	0	0	0	0	0
Jay Beagle	R	7	1	1	2	0	0	0	0	0	0
Andrew Gordon	R	2	0	0	0	0	0	0	0	0	0
Boyd Gordon	С	36	4	6	10	0	0	0	0	0	0
Quintin Laing	L	36	2	2	4	0	0	0	0	0	0
Jason Chimera	L	39	7	10	17	0	0	0	0	0	0
John Erskine	D	50	1	5	6	0	0	0	0	0	0
Alexandre Giroux	L	9	1	2	3	0	0	0	0	0	0
Tyler Sloan	D	40	2	4	6	0	0	0	0	0	0
Shaone Morrisonn	D	68	1	11	12	0	0	0	0	0	0
Eric Belanger	С	17	2	4	6	0	0	0	0	0	0
Milan Jurcina	D	27	0	4	4	0	0	0	0	0	0
Boyd Kane	L	3	0	0	0	0	0	0	0	0	0
Matt Bradley	R	77	9	14	23	0	0	0	1	0	1
John Carlson	D	22	1	5	6	0	0	0	0	0	0



2009-10 Situational Statistics

SCORING BY PERIOD

	1 st	2nd	3rd	ОТ
Alex Ovechkin	16-17-33	15-23-38	19-17-36	0-2-2
Nicklas Backstrom	9-16-25	10-26-36	13-24-37	1-2-3
Alexander Semin	15-10-25	14-16-30	11-16-27	0-1-1
Mike Green	5-19-24	8-15-23	5-20-25	1-2-3
Brooks Laich	5-9-14	5-13-18	13-12-25	2-0-2
Mike Knuble	11-8-19	12-7-19	6-8-14	1-0-1
Tomas Fleischmann	10-8-18	5-10-15	7-10-17	1-0-1
Brendan Morrison	2-10-12	5-14-19	5-6-11	1-0-1
Eric Belanger	1-0-1	1-0-1	0-3-3	0-1-1
Eric Fehr	7-10-17	9-5-14	5-3-8	-
Jason Chimera	0-2-2	3-5-8	3-4-7	-
Matt Bradley	2-5-7	5-3-8	3-6-9	-
Tom Poti	1-5-6	0-5-5	3-10-13	-
Jeff Schultz	0-5-5	2-8-10	1-7-8	-
Joe Corvo	0-1-1	2-1-3	0-2-2	-
David Steckel	0-5-5	2-2-4	3-4-7	-
Shaone Morrisonn	0-2-2	0-4-4	1-4-5	0-1-1
Boyd Gordon	2-2-4	0-1-1	2-3-5	-
Scott Walker	-	0-1-1	2-0-2	-
Tyler Sloan	2-1-3	0-1-1	0-2-2	-
John Erskine	0-1-1	1-2-3	0-2-2	-
John Carlson	0-2-2	0-1-1	1-2-3	-
Quintin Laing	-	0-2-2	2-0-2	-
Mathieu Perreault	1-2-3	-	3-3-6	-
Keith Aucoin	0-2-2	0-2-2	1-0-1	-
Alexandre Giroux	1-2-3	-	-	-
Kyle Wilson	0-1-1	0-1-1	-	-
Milan Jurcina	0-2-2	0-1-1	0-1-1	-
Jay Beagle	-	1-0-1	0-1-1	-
Karl Alzner	0-2-2	0-1-1	0-2-2	-
Semyon Varlamov	-	0-1-1	-	-
Jose Theodore	0-1-1	-	0-1-1	-
Chris Clark	2-4-6	2-6-8	0-1-1	-
Brian Pothier	0-3-3	1-1-2	3-3-6	-

SITUATIONAL GOALS

	For	Against
5 on 5	213	136
5 on 4	69	8
5 on 3	8	0
4 on 4	5	13
4 on 3	2	0
3 on 3	0	0
3 on 4	0	2
3 on 5	0	6
4 on 5	4	58
Empty net	11	1
Penalty shots	1	2
Goalie pulled	4	1
1st minute of game	4	1
Last minute of game	11	6
1st minute of period	17	3
Last minute of period	21	13
Within a minute of Caps goal	15	12
Within a minute of opp. goal	5	5

Quickest back-to-back goals scored: 0:13, Nicklas Backstrom and Eric Fehr, 3/14 at CHI Quickest back-to-back goals scored, one player: 0:28, Alex Ovechkin, 10/15 vs. SJ

Quickest back-to-back goals allowed: 0:12, Glen Metropolit and Maxim Lapierre, 2/10 at MTL

Fastest goal to start a game: 0:08, Alexander Semin, 11/11 vs. NYI Fastest goal allowed to start a game: 0:36, Scott Gomez, 2/10 at MTL Fastest goal to start a period: 0:08, Alexander Semin, 11/11 vs. NYI Fastest goal allowed to start a period: 0:36, Scott Gomez, 2/10 at MTL Fastest goal after an opponent's goal: 0:21, Tomas Fleischmann, 4/6 at PIT

5-on-3 PP Goals/Opp. (time): 8/33 (25:48) 5-on-3 PK Kill/Opp. (time): 15/21 (13:00) 4-on-3 PP Goals/Opp. (time): 2/6 (3:44) 4-on-3 PK Kill/Opp. (time): 7/9 (6:45)

4-on-4 Goals/GA (time): 5/13 (161:24)



2009-10 Situational Statistics

Last 10 games:	6-1-3	Opponent is shut out:	3-0-0	October:	8-2-3
Last 10 at home:	5-3-2	Opponent scores one goal:	14-0-0	November:	8-3-3
Last 10 on road:	6-1-3	Opponent scores two goals:	19-1-1	December:	8-5-0
		Opponent scores three goals:	10-6-2	January:	13-2-0
One-goal games:	20-8-13	Opponent scores four goals:	7-1-6	February:	4-1-2
Two-goal games:	12-1	Opponent scores five-plus goals:	1-7-4	March:	8-2-4
Three-goal games:	22-6			April:	5-0-1
		Washington outshoots opponent:	29-9-5		
Washington scores first:	38-7-7	Outshot by opponent:	24-5-7	Playing on a Monday:	3-1-3
Opponent scores first:	16-8-6	Shots are even:	1-1-0	Playing on a Tuesday:	9-1-2
Washington led at one point:	50-9-10			Playing on a Wednesday:	8-3-1
Washington trailed at one point:	22-15-10	Washington has 10-19 shots on net:	0-0-0	Playing on a Thursday:	10-2-2
		Washington has 20-29 shots on net:	17-8-3	Playing on a Friday:	7-3-1
Leading after one period:	28-6-5	Washington has 30-39 shots on net:	26-7-7	Playing on a Saturday:	13-4-2
Trailing after one period:	8-7-2	Washington has 40+ shots on net:	11-0-3	Playing on a Sunday:	4-1-2
Tied after one period:	18-2-5				
		Opponent has 10-19 shots on net:	1-1-0	Record in first of back-to-back games:	9-3-1
Leading after two periods:	32-0-4	Opponent has 20-29 shots on net:	22-9-3	Record in second of back-to-back games:	7-3-3
Trailing after two periods:	8-10-4	Opponent has 30-39 shots on net:	23-5-9	At night:	50-13-11
Tied after two periods:	14-5-4	Opponent has 40+ shots on net:	7-0-1	Afternoon (before 6 p.m.):	4-2-2
Overtime:	11-13	Washington has more penalties than opponent:	26-6-5	vs. Northeast Division:	11-4-5
Shootout:	5-6	Opponent has more penalties:	20-7-5	vs. Atlantic Division:	14-3-3
		Penalties are even:	8-2-3	vs. Southeast Division:	19-3-2
Washington is shut out:	0-1-0			vs. EASTERN CONFERENCE:	44-10-10
Washington scores one goal:	0-1-1	Washington scores on the power play:	38-9-8		
Washington scores two goals:	3-7-2	Opponent scores on the power play:	24-13-10	vs. Central Division:	4-1-2
Washington scores three goals:	11-4-6	Washington fails to score on the power play:	17-6-5	vs. Pacific Division:	3-2-1
Washington scores four goals:	17-1-2	Opponent fails to score on the power play:	30-2-3	vs. Northwest Division:	3-2-0
Washington scores five-plus goals:	23-1-2	Caps score a PPG and do not allow a PPG:	21-1-1	vs. WESTERN CONFERENCE:	10-5-3
0 1 0		•			

SCORING BY MONTH

	Oct. (13 GP)	Nov. (14 GP)	Dec. (13 GP)	Jan. (15 GP)	Feb. (7 GP)Ma	rch (14 GP)	April (6 GP)
Alex Ovechkin	14-9-23	4-3-7	8-12-20	9-17-26	7-6-13	4-8-12	4-4-8
Nicklas Backstrom	3-14-17	3-7-10	9-10-19	8-9-17	2-10-12	3-12-15	4-6-10
Alexander Semin	7-6-13	2-2-4	5-10-15	11-12-23	5-5-10	7-4-11	3-5-8
Mike Green	2-10-12	1-12-13	6-7-13	3-11-14	2-6-8	4-8-12	1-3-4
Brooks Laich	4-8-12	5-5-10	2-5-7	5-4-9	4-4-8	4-6-10	1-2-3
Mike Knuble	3-6-9	2-4-6	2-2-4	11-3-14	5-4-9	3-3-6	3-2-5
Tomas Fleischmann	2-0-2	5-5-10	7-5-12	3-12-15	1-3-4	3-3-6	2-0-2
Brendan Morrison	4-5-9	4-6-10	2-4-6	1-5-6	0-3-3	1-7-8	-
Eric Belanger	-	-	-	-	-	1-3-4	1-1-2
Eric Fehr	1-0-1	6-4-10	2-6-8	5-4-9	1-0-1	6-3-9	0-1-1
Jason Chimera	-	-	0-1-1	3-5-8	1-0-1	2-3-5	1-1-2
Matt Bradley	3-2-5	1-3-4	3-1-4	1-3-4	0-2-2	0-2-2	2-1-3
Tom Poti	0-2-2	0-2-2	0-4-4	2-7-9	1-3-4	1-1-2	0-1-1
Jeff Schultz	1-4-5	0-1-1	0-3-3	1-5-6	1-1-2	0-3-3	0-3-3
Joe Corvo	-	-	-	-	-	2-3-5	0-1-1
David Steckel	0-1-1	0-1-1	2-1-3	2-2-4	0-1-1	1-2-3	0-2-2
Shaone Morrisonn	0-2-2	0-1-1	-	1-5-6	0-1-1	0-2-2	-
Boyd Gordon	0-1-1	-	-	1-2-3	2-1-3	1-1-2	0-1-1
Scott Walker	-	-	-	-	-	2-1-3	-
Tyler Sloan	0-1-1	2-0-2	0-1-1	-	-	0-2-2	0-1-1
John Erskine	0-1-1	-	0-2-2	1-1-2	-	0-1-1	-
John Carlson	-	-	-	0-1-1	-	1-3-4	0-1-1
Quintin Laing	-	2-0-2	-	-	-	0-1-1	0-1-1
Mathieu Perreault	-	2-4-6	0-1-1	-	-	2-0-2	-
Keith Aucoin	1-4-5	-	-	-	-	-	-
Alexandre Giroux	1-0-1	0-2-2	-	-	-	-	-
Milan Jurcina	0-2-2	-	0-2-2	-	-	-	-
Kyle Wilson	-	-	0-2-2	-	-	-	-
Jay Beagle	-	1-1-2	-	-	-	-	-
Karl Alzner	-	0-1-1	0-3-3	0-1-1	-	-	-
Semyon Varlamov	0-1-1	-	-	-	-	-	-
Jose Theodore	-	-	-	0-1-1	-	0-1-1	-
Chris Clark	1-2-3	1-5-6	2-4-6	-	-	-	-
Brian Pothier	0-1-1	3-4-7	-	1-1-2	0-1-1	-	-



2009-10 Statistics & Notes

CAPITALS MULTIPLE GAMES

	GOALS				ASSISTS				POINTS	INTS		
	2	3	Total	2	3+	Total	2	3	4	5	Total	
Alex Ovechkin	13	1	14	14	1	15	20	13	1	1	35	
Alexander Semin	10	1	11	8	2	10	20	4	3	-	27	
Nicklas Backstrom	7	-	7	10	6	16	14	10	1	2	27	
Mike Green	3	-	3	12	-	12	17	-	1	-	18	
Mike Knuble	6	-	6	3	-	3	12	1	1	-	14	
Brooks Laich	4	1	5	2	1	3	7	5	-	-	12	
Tomas Fleischmann	4	-	4	5	-	5	9	1	-	-	10	
Brendan Morrison	1	-	1	3	-	3	4	2	-	-	6	
Eric Fehr	1	-	1	2	-	2	5	-	-	-	5	
Jeff Schultz	-	-	-	5	-	5	4	1	-	-	5	
Matt Bradley	-	-	-	2	-	2	3	-	-	-	3	
Tom Poti	-	-	-	3	-	3	2	1	-	-	3	
Shaone Morrisonn	-	-	-	2	-	2	3	-	-	-	3	
Jason Chimera	-	-	-	-	-	-	2	-	-	-	2	
Joe Corvo	1	-	1	-	-	-	1	-	-	-	1	
Scott Walker	1	-	1	-	-	-	1	-	-	-	1	
Brian Pothier	-	-	-	1	-	1	-	1	-	-	1	
John Erskine	-	-	-	-	-	-	1	-	-	-	1	
Mathieu Perreault	-	-	-	1	-	1	1	-	-	-	1	
Keith Aucoin	-	-	-	1	-	1	1	-	-	-	1	
Chris Clark	-	-	-	1	-	1	1	-	-	-	1	
Kyle Wilson	_	_	-	1	_	1	1	_	-	_	1	

CAPITALS' THREE STARS

CAPITALS' THREE	STARS				
(5-3-1 basis)	1st	2nd	3rd	TOTAL	Points
Alex Ovechkin	14	11	6	31	109
Nicklas Backstrom	8	6	5	19	63
Alexander Semin	8	5	4	17	59
Jose Theodore	6	4	1	11	43
T. Fleischmann	5	3	4	12	38
Brooks Laich	3	2	3	8	24
Mike Knuble	2	3	2	7	21
Semyon Varlamov	3	-	4	7	19
Mike Green	-	4	6	10	18
Matt Bradley	1	1	1	3	9
Brian Pothier	1	1	1	3	9
Eric Fehr	-	1	4	5	7
Michal Neuvirth	1	-	1	2	6
Brendan Morrison	-	2	-	2	6
John Erskine	-	2	-	2	6
Jeff Schultz	1	-	-	1	5
Scott Walker	1	-	-	1	5
Tom Poti	-	1	1	2	4
Eric Belanger	-	-	1	1	1
Jason Chimera	-	-	1	1	1
Joe Corvo	-	-	1	1	1
Boyd Gordon	-	-	1	1	1
Shaone Morrisonn	-	-	1	1	1
Mathieu Perreault	-	-	1	1	1
David Steckel	-	-	1	1	1
Kyle Wilson	-	-	1	1	1

RECORD WITH A	GOAL	POIN'

Alex Ovechkin	28-3-4	40-8-8
Nicklas Backstrom	21-2-2	41-6-8
Alexander Semin	19-4-5	33-6-8
Mike Green	10-3-3	37-8-11
Brooks Laich	15-2-2	30-7-7
Mike Knuble	19-1-3	29-3-4
Tomas Fleischmann	14-4-1	29-7-4
Brendan Morrison	7-2-2	23-5-6
Eric Belanger	1-0-1	5-0-1
Eric Fehr	16-3-1	27-4-2
Jason Chimera	7-0-0	11-2-2
Matt Bradley	9-1-0	14-2-5
Tom Poti	3-0-1	13-3-4
Jeff Schultz	2-1-0	14-3-0
Joe Corvo	0-0-1	4-0-1
David Steckel	4-1-0	13-1-2
Shaone Morrisonn	1-0-0	8-1-1
Boyd Gordon	4-0-0	8-1-1
Scott Walker	1-0-0	1-0-1
Tyler Sloan	1-1-0	4-2-0
John Erskine	1-0-0	4-0-1
John Carlson	0-0-1	4-0-2
Quintin Laing	1-0-1	2-1-1
Mathieu Perreault	1-2-1	3-4-1
Keith Aucoin	1-0-0	3-0-1
Alexandre Giroux	1-0-0	3-0-0
Milan Jucina	-	3-1-0
Kyle Wilson	-	1-0-0
Jay Beagle	0-0-1	1-0-1
Karl Alzner	-	5-0-0
Semyon Varlamov	-	1-0-0
Jose Theodore	-	1-0-1



2009-10 Highs, Lows & Streaks

TEAM

Most goals, game: 8 (two times; last: 1/9 at ATL, W 8-1) Most goals, period: 5 (11/7 vs. FLA, W 7-4 - third) Most goals allowed, game: 7 (1/12 at TB, L 7-4)

Most goals allowed, period: 4 (four times; last: 3/28 vs. CGY, L 5-3 - first)

Fewest goals, game: 0 (12/9 at BUF, L 3-0)

Fewest goals allowed, game: 0 (three times; last: 3/6 vs. NYR, W 2-0)

Most shots, game: 52 (3/8 vs. DAL, L 4-3 SO)

Most shots, period: 23 (3/8 vs. DAL, L 4-3 SO - second) Most shots allowed, game: 46 (1/19 vs. DET, W 3-2) Most shots allowed, period: 22 (2/5 vs. ATL, W 5-2 – second)

Fewest shots, game: 21 (3/30 vs. OTT, L 5-4 OT)

Fewest shots, period: 3 (three times; last: 1/19 vs. DET, W 3-2 - first) Fewest shots allowed, game: 19 (two times; last: 1/2 at LA, L 2-1) Fewest shots allowed, period: 1 (3/14 at CHI, W 4-3 OT – third) Most penalties, game: 13 (two times; last: 1/15 vs. TOR, W 6-1) Most penalties, period: 9 (two times; last: 1/15 vs. TOR, W 6-1 - third)

Most penalty minutes, game: 48 (1/15 vs. TOR, W 6-1) Most penalty minutes, period: 40 (1/15 vs. TOR, W 6-1 - third)

Fewest penalties, game: 1 (3/12 vs. TB, L 3-2) Fewest penalty minutes, game: 2 (3/12 vs. TB, L 3-2) Most power-play goals, game: 4 (12/5 at PHI, W 8-2)

Most power-play goals, period: 2 (five times; last: 2/4 at NYR, W 6-5 – third)

Fewest power-play opportunities, game: 0 (11/25 vs. BUF, W 2-0)

Most power-play goals allowed, game: 4 (two times; last: 2/4 at NYR, W 6-5) Most power-play goals allowed, period: 3 (2/4 at NYR, L 6-5 – second)

Most shorthanded goals, game: 1 (four times; last: Alexander Semin, 3/24 vs. PIT, W 4-3 SO)

Most shorthanded goals allowed, game: 1 (eight times; last: 4/3 at CBJ, W 3-2)

Largest margin of victory: 7 (1/9 at ATL, W 8-1)

Largest margin of defeat: 3 (six times; last: 1/12 at TB, L 7-4) Longest winning streak: 14 games (1/13 - 2/7) - team record Longest home winning streak: 13 games (1/5 – 3/6) – team record Longest road winning streak: 5 games (1/13 - 2/4, 5-0-0) Longest losing streak: 4 games (10/6 – 10/12, 0-2-2)

Longest home losing streak: 2 games (10/30 – 11/1, 0-0-2 and 3/28 – 3/30, 0-1-1)

Longest road losing streak: 3 games (2/10 – 2/13, 0-1-2)

Largest deficit overcome in a win: 3 goals (three times; last: 3/14 at CHI, W 4-3 OT); 2 goals five times

Largest deficit overcome in an OT or SO loss: 3 goals (2/10 at MTL, L 6-5 OT) Largest lead surrendered in a loss: 2 goals (two times; last: 12/12 at TOR, L 6-3)

Largest lead surrendered in an OT or SO loss: 2 goals (two times; last: 3/8 vs. DAL, L 4-3 SO)

INDIVIDUAL

Most goals, game: 3 (three times: Alex Ovechkin, 2/7 vs. PIT, W 5-4 OT; Brooks Laich, 2/10 at MTL, L 6-5 OT; Alexander Semin, 2/11 at OTT, L 6-5)

Most goals, period: 2 (23 times; last: Scott Walker, 3/4 vs. TB, W 5-4 - third)

Most assists, game: 4 (three times: Nicklas Backstrom, twice, last: 2/4 at NYR, W 6-5; Alex Ovechkin, 1/15 vs. TOR, W 6-1)

Most assists, period: 3 (Nicklas Backstrom, 2/4 at NYR, W 6-5 – second)

Most points, game: 5 (three times: Nicklas Backstrom, twice, last: 2/4 at NYR, W 6-5, 1g-4a; Alex Ovechkin, 1/15 vs. TOR, W 6-1, 1g-4a)

Most points, period: 3 (six times; last: Alex Ovechkin and Nicklas Backstrom, 2/4 at NYR, W 6-5 – second)

Most power-play goals, game: 2 (four times, most recent: Mike Green, 3/10 vs. CAR, W 4-3 OT)

Most penalty minutes, game: 19 (Quintin Laing, 2/13 at STL, L 4-3 SO)

Most saves, game: 44 (Jose Theodore, 1/19 vs. DET, W 3-2)

Most saves, period: 22 (Michal Neuvirth, 2/5 vs. ATL, W 5-2 – second) Most ice time, game: 33:48 (Mike Green, 2/13 at STL, L 4-3 SO) Most shots on goal, game: 13 (Alex Ovechkin, 10/15 vs. SJ, W 4-1) Most faceoff wins, game: 17 (Nicklas Backstrom, 2/10 at MTL, L 6-5 OT) Most faceoffs taken, game: 32 (Nicklas Backstrom, 2/10 at MTL, L 6-5 OT)

Most hits, game: 10 (Alex Ovechkin, 10/10 at DET, L 3-2) Most blocked shots, game: 7 (Mike Green, 1/19 vs. DET, W 3-2) Longest point streak: 10 games (Alexander Semin, 1/15 - 2/2, 6g-11a) Longest goal streak: 5 games (Alex Ovechkin, 1/31 - 2/7, 8g)

Longest assist streak: 9 games (Nicklas Backstrom, 1/23 - 2/10, 14a)



2009-10 Shootouts & Penalty Shots

SHOOTOUTS

Date	Shootout Score	Rounds	Clinching Goal	Goaltender	Site
10/12/09	New Jersey 2, Washington 1	3	Jamie Langenbrunner	Jose Theodore	Washington
10/17/09	Washington 1, Nashville 0	3	Alex Ovechkin	Semyon Varlamov	Washington
11/11/09	Washington 2, NY Islanders 1	11	Chris Clark	Semyon Varlamov	Washington
11/21/09	Toronto 2, Washington 0	3	Phil Kessel	Semyon Varlamov	Toronto
11/28/09	Washington 1, Montreal 0	3	Nicklas Backstrom	Semyon Varlamov	Montreal
1/13/10	Washington 3, Florida 2	6	Tomas Fleischmann	Jose Theodore	Florida
2/13/10	St. Louis 1, Washington 0	4	David Perron	Jose Theodore	St. Louis
3/8/10	Dallas 2, Washington 1	5	Loui Eriksson	Semyon Varlamov	Washington
3/24/10	Washington 3, Chicago 2	4	Mike Knuble	Jose Theodore	Washington
3/25/10	Carolina 2, Washington 1	5	Chad Larose	Semyon Varlamov	Carolina
4/11/10	Boston 2, Washington 0	3	David Krejci	Semyon Varlamov	Washington

Player	Goals/Shots	Pct.	GDG	Career	Pct.
Nicklas Backstrom	4/9	44.4	1	6/14	42.9
Alexander Semin	2/7	28.6	0	10/31	32.3
Alex Ovechkin	2/9	22.2	1	13/47	27.7
Mike Knuble	1/2	50.0	1	1/5	20.0
Brooks Laich	1/3	33.3	0	3/14	21.4
Tomas Fleischmann	1/4	25.0	1	1/8	12.5
Brendan Morrison	1/5	20.0	0	7/18	38.9
Boyd Gordon	0/1	0.0	0	1/5	20.0
Matt Bradley	0/2	0.0	0	1/5	20.0
Chris Clark	1/1	100.0	1	1/3	33.3
Eric Fehr	0/2	0.0	0	0/3	0.0
Mike Green	0/0	0.0	0	0/5	0.0

Goaltenders

Jose Theodore 2-2 record, 16 attempts, 7 GA (Career: 15-8 record, 20 GA on 78 attempts) Semyon Varlamov 3-4 record, 33 attempts, 9 GA (Career: 3-4 record, 9 GA on 33 attempts)

PENALTY SHOTS

Capitals

Alexander Semin Alex Ovechkin	at Vancouver vs. Philadelphia	12/18/09 1/17/10	Roberto Luongo Ray Emery	No Goal Goal
Opponents				
Darroll Powe	vs. Philadelphia	10/27/09	Jose Theodore	No Goal
Jim Slater	at Atlanta	10/29/09	Semyon Varlamov	No Goal
Joe Thornton	at San Jose	12/30/09	Michal Neuvirth	Goal
Ryan Clowe	at San Jose	12/30/09	Michal Neuvirth	Goal
David Krejci	at Boston	2/2/10	Jose Theodore	No Goal
Brandon Sutter	vs. Carolina	3/10/10	Jose Theodore	No Goal



2009-10 GAME-BY-GAME STATISTICS

0.1.1 100	Date	Opp.	Alzner-27	Aucoin-20	Backstrom-19	Beagle-83	Belanger-18	Bourque-56	Bradley-10	Carlson-74
1.	Oct. 1	at BOS	HERSHEY	HERSHEY	0-3 3/+1/0 19:51	HERSHEY	MINNESOTA	PITTSBURGH	0-0 0/E/0 9:55	HERSHEY
Dec Will MERSHEY MERSHEY 2-9 - 12 MERSHEY MINESTED MERSHEY MINESTED MERSHEY MINESTED MERSHEY MINESTED MERSHEY MINESTED MIN										
Description										
Dec 17 ASS HERSHEY 0.00 0.02 2.0 1.07 2.02 HERSHEY MINISTOR PITSURGING 0.0 1.00 1.00 HERSHEY DOL 1.00 1.00 HERSHEY DOL 1.00 1.00 HERSHEY DOL 1.00 HERSHE										
0.1.7 MSH HESSELY 0.00000555 0.00100700 HESSELY MINESTORA PITSURGER 0.007/01016 HESSELY DISTORATION OF MERSELY MINESTORA PITSURGER 0.007/01016 HESSELY DISTORATION OF MERSELY DISTORATI	Oct. 12		HERSHEY	HERSHEY		HERSHEY	MINNESOTA	PITTSBURGH	0-0 0/E/0 10:26	HERSHEY
PRISERY Q-27-May 99 Q-34-May 207 HEIGHEY MANESOTA TITSBURGH Q-27-May 207 HEIGHEY Q-27-May 207 Q-27-May 207 Q-37-May 207										
0.1.2 A. MANU. MERSHEY. 1.0.10.10.14.2 0.0.4.0.70.24.00 MERSHEY. MARKESOFA. PITSURIGHOUS 0.0.0.20.23.3 MERSHEY. 0.0.10.10.10.10.10.10.10.10.10.10.10.10.										
02.22 PMT HEBSHEY O THEO DIZE 1-3-4-5/27-9-59 HESSHEY MARKSOTA PITTSBURGH O-0-0-20-0-20-2-2-2-2-2-2-2-2-2-2-2-2-2-										
Dec 29 AVIL HEISHEY CO-DED 1199 D-1 26-01-03-05 HEISHEY MARKESOTA PITSBURGH CO-DE 10-10-12-03 HEISHEY MARKESOTA PITSBURGH CO-DE 10-10-12-03 HEISHEY MARKESOTA PITSBURGH CO-DE 10-11-11-03-05-06 HEISHEY CO-DE 10-10-12-03 HEISHEY MARKESOTA PITSBURGH CO-DE 10-11-11-11-03-05-06 HEISHEY MARKESOTA PITSBURGH CO-DE 10-11-11-03-05-06 HEISHEY MARKESOTA PITSBURGH CO-DE 10-11-03-05-06 HEISHEY CO-DE 10-11-03-05-06 HEISHEY CO-DE 10-11-03-05-06 HEISHEY MARKESOTA PITSBURGH CO-DE 10-11-03-05-06 HEISHEY CO-DE 10-11-03-06 HEI										
More More Miles MESSERY O.0430 649 1.0440 19.26 MESSERY MINESTOTA PITSURGES O.1470 13.11 MESSERY MINESTOTA MINESTOTA PITSURGES O.0470 13.11 MESSERY MINESTOTA MINESTOTA PITSURGES O.0470 13.11 MESSERY MINESTOTA PITSURGES O.0270 15.00 MESSERY O.0270 10.00 M										
Mink MIT MERSHITY MERSHITY 0.0 MERS PER MERSHITY MARKES PATE PETTS BURSH 0.0 MERS PATE MERSHITY MARKES PATE MARKES PAT	Oct. 30									
Month Fig. HESSEY HESSEY C.1 MESSEY MANESSTA PITSURGED C.2 46 (14 Miles) Miles Miles C.2 43 (14 Miles) Miles Miles Miles C.2 43 (14 Miles) Miles										
No. 7 NV NV NV NV NV NV NV										
More March										
Mov. 70 MITH. MESSHEY MESSHEY 0.0 1/1/18 0.0 1/1/10 0.0 1/10 1.0 1/16	Nov. 13	MIN				HERSHEY	MINNESOTA			HERSHEY
Mov. 21 aTOM HERSHY HERSHY 0.00 10.074 10.00 1										
Mov. 22 add TOR										
Nov. 25 AUT										
Number 1967										0-0 0/+1/0 11:33
Mov. 30 ACAR 0.0 9.470121						0-0 1/E/0 10:58				
Dec. 5										
Dec. 7 a										
Dec. 7 all TB										
Dec. 9 AIBUR										
Dec. 12 ATCR										
Dec. 13 al COL Op 17-201-2135 HERSHEY Dec. 14 Al (10) 19-14 HERSHEY Dec. 19 al (20) Dec. 15 al (20) Col. 12-201-1315 HERSHEY Dec. 19 al (20) al	Dec. 11		HERSHEY				MINNESOTA	HERSHEY		HERSHEY
Dec. 19 at MAN										
Dec. 29 BLEDM 0-17/E01910 HERSHEY 1-07/H01313 HERSHEY 1-07/H01313 HERSHEY 1-07/H010150 HERSHEY 1-07/H010150 HERSHEY 1-07/H010150 HERSHEY 1-07/H010150 HERSHEY 1-07/H010150 HERSHEY 1-07/H010138 US. RYEAM 1-07/H010138 US. RYEAM 1-07/H010131 HERSHEY 1-07/H010131 HERS										
Dec. 28 U										
Doc. 26 AU										
Dec. 30 at SL 0.0 1/s/10 14-49 HERSHEY 0.1 4FE/2 D52 HERSHEY MINNESOIA HERSHEY 0.0 1/E/0 1007 US.R TEAM Jan. 2 at IA 0.0 0/6 10 1202 HERSHEY 0.0 4/E/0 2035 HERSHEY MINNESOIA HERSHEY 0.0 4/E/0 1007 US.R TEAM Jan. 5 MTL 0.0 0/6 10 1202 HERSHEY 0.0 4/E/0 2035 HERSHEY MINNESOIA HERSHEY 0.0 4/E/0 94 US.R TEAM Jan. 7 OTT HERSHEY HERSHEY HERSHEY 1.0 1/s/20 1814 HERSHEY MINNESOIA HERSHEY 0.1 2/e-1/0 954 HERSHEY Jan. 9 at ATL HERSHEY HERSHEY HERSHEY 1.0 1/s/20 1814 HERSHEY MINNESOIA HERSHEY 0.1 2/e-1/0 13/4 HERSHEY Jan. 12 at IB HERSHEY HERSHEY HERSHEY 1.0 1/s/20 1814 HERSHEY MINNESOIA HERSHEY 0.0 1/e-1/0 7/17 HERSHEY Jan. 13 at ILA HERSHEY HERSHEY HERSHEY 1.0 6/E/0.2243 HERSHEY MINNESOIA HERSHEY 0.0 1/e-1/0 7/17 HERSHEY Jan. 15 TOR HERSHEY HERSHEY 0.0 2/e-1/0 19/53 HERSHEY MINNESOIA HERSHEY 0.0 1/e-1/0 1/0 7/17 HERSHEY Jan. 17 PHI HERSHEY HERSHEY 0.0 2/e-1/0 19/53 HERSHEY MINNESOIA HERSHEY 0.0 0/e-1/0 10/16 0.0 0/e-2/0 18/16 Jan. 19 DET 0.1 1/e-1/0 11/3 HERSHEY 0.0 4/e-1/0 18/11 HERSHEY MINNESOIA HERSHEY 0.0 0/e-1/0 10/16 0.0 0/e-2/0 18/16 Jan. 19 DET 0.0 1/e-1/0 11/3 HERSHEY 1.0 2/e-1/2 1/2 1/2 1/2 1/2 1/2 1/2 1/2 1/2 1/2					1-2 4/+3/0 17:46				1-0 2/+1/0 12:28	US JR TEAM
Jan. 2										US JR TEAM
Jan. 5										
Jan. 7										
Jan 9 at ATL HERSHEY HERSHEY 1-0 11-2/0 18:14 HERSHEY MINNESOTA HERSHEY 0-1 21-1/10 11:34 HERSHEY Jan 3 at FLA HERSHEY HERSHEY 1-0 61/0 22:43 HERSHEY MINNESOTA HERSHEY 0-1 1/10 7:17 HERSHEY Jan 3 at FLA HERSHEY HERSHEY 1-0 61/0 22:43 HERSHEY MINNESOTA HERSHEY 0-1 1/10 7:17 HERSHEY Jan 3 at FLA HERSHEY HERSHEY 1-0 61/0 22:43 HERSHEY MINNESOTA HERSHEY 0-1 1/10 7:17 HERSHEY Jan 3 at FLA HERSHEY HERSHEY 0-2 01-1/10 17:22 HERSHEY MINNESOTA HERSHEY 0-1 1/10 10:10 Jan 7 PHI HERSHEY HERSHEY 0-2 01-1/10 19:53 HERSHEY MINNESOTA HERSHEY 0-0 01-1/10 10:60 0-0 01-2/10 13-11 Jan 7 PHI HERSHEY MINNESOTA HERSHEY 0-0 01-1/10 10:60 0-0 01-2/10 15-12 Jan 23 PHX 0-0 01-1/10 13:21 HERSHEY 1-0 21-1/12 19:29 HERSHEY MINNESOTA HERSHEY 0-0 01-1/10 12:18 HERSHEY Jan 21 at PHI 0-0 01-1/10 13:21 HERSHEY 0-0 01-1/10 13:21 HERSHEY 0-0 01-1/10 13:21 HERSHEY MINNESOTA HERSHEY 0-0 1/10 12:18 HERSHEY Jan 27 ANA HERSHEY HERSHEY 0-1 1/1/10 19:04 HERSHEY MINNESOTA HERSHEY 0-1 1/10 12:18 HERSHEY Jan 27 ANA HERSHEY HERSHEY 0-1 1/1/10 19:04 HERSHEY MINNESOTA HERSHEY 0-1 1/10 12:18 HERSHEY Jan 27 ANA HERSHEY HERSHEY 0-1 1/1/10 19:04 HERSHEY MINNESOTA HERSHEY 0-1 1/10 12:18 HERSHEY Jan 27 ANA HERSHEY HERSHEY 0-1 1/1/10 13:24 HERSHEY MINNESOTA HERSHEY 0-1 1/10 12:18 HERSHEY Jan 31 TB HERSHEY HERSHEY 0-1 1/1/10 13:24 HERSHEY MINNESOTA HERSHEY 0-1 1/10 12:18 HERSHEY Jan 31 TB HERSHEY HERSHEY 0-1 1/1/10 13:24 HERSHEY MINNESOTA HERSHEY 0-1 1/10 12:18 HERSHEY MINNESOTA HERSHEY 0-1 1/10 10:19 HERSHEY MINNESOTA HERSHEY 0-1 1/10 10:19 HERSHEY MINNESOTA HERSHEY 0-1 1/10 10:19										
Jan. 13 a FLA HERSHEY HERSHEY 1-0 6/E/0 22-43 HERSHEY MINNESOTA HERSHEY 0-0 1/1-10 7-17 HERSHEY Jan. 15 TOR HERSHEY HERSHEY 0-2 0/e/2 1/2-12 HERSHEY MINNESOTA HERSHEY 0-0 1/e/10 10:23 0-0 2/e/2 1/4 Jan. 17 PHI HERSHEY HERSHEY 0-0 2/e/10 1953 HERSHEY MINNESOTA HERSHEY 0-0 1/e/10 10:16 0-0 0/e/2 0/13 Jan. 19 DET 0-1 1/e/10 11:23 HERSHEY 1-0 4/e/10 18:17 HERSHEY MINNESOTA HERSHEY 1-0 1/e/10 11:51 HERSHEY Jan. 21 at PIT 0-0 2/e/2 0/19 16 HERSHEY 1-0 2/e/10 19:29 HERSHEY MINNESOTA HERSHEY 0-0 1/e/10 15:51 Jan. 23 PHX 0-0 0/e/10 13:21 HERSHEY 1-0 2/e/10 19:29 HERSHEY MINNESOTA HERSHEY 0-0 1/e/10 16:51 Jan. 23 PHX 0-0 0/e/10 13:21 HERSHEY 0-0 1/e/2 0/e/10 19:59 HERSHEY 0-0 1/e/2 0/e/10 19:59 HERSHEY 0-0 1/e/2 0/e/10 19:59 HERSHEY 0-1 1/e/2 0/e/10 19:59 HERSHEY 0-1 1/e/2 0/e/10 19:59 HERSHEY 0-1 1/e/2 0/e/2									0-1 2/+1/0 11:34	
Jan. 15 TOR										
Jan. 17										
Jan. 19 DET										
Jan. 23 PIT 0-02/2/01916 HERSHEY 1-02/1/10/29/9 HERSHEY MINNESOTA HERSHEY 0-01/10/95/0 0-10/2/2/13 Jan. 23 PIX 0-00/10/10/32/1 HERSHEY 0-14/2/02/02/2 HERSHEY MINNESOTA HERSHEY 0-01/10/12/18 HERSHEY Jan. 26 AINYI 0-00/E/015/59 HERSHEY 0-14/2/02/02/2 HERSHEY MINNESOTA HERSHEY 0-01/10/12/18 HERSHEY Jan. 27 ANA HERSHEY HERSHEY 0-14/2/02/02/2 HERSHEY MINNESOTA HERSHEY 0-01/10/12/18 HERSHEY Jan. 27 ANA HERSHEY HERSHEY 1-14/2/10/15/59 HERSHEY MINNESOTA HERSHEY 0-01/10/11/10 HERSHEY Jan. 29 HERSHEY HERSHEY 1-14/12/19/15/8 HERSHEY MINNESOTA HERSHEY 0-00/10/10/10/10 HERSHEY Jan. 10 TIX HERSHEY HERSHEY 1-14/12/19/15/8 HERSHEY MINNESOTA HERSHEY 0-00/10/10/10/10/10/10/10/10/10/10/10/10/1										
Jan. 27 ANA HERSHEY HERSHEY 0-1 3/4-1/0 19-04 HERSHEY MINNESOTA HERSHEY 0-0 1/2-1/0 12-18 HERSHEY Jan. 27 ANA HERSHEY HERSHEY 1-2 1/2-1/0 15-59 HERSHEY MINNESOTA HERSHEY 0-0 1/2-1/0 11-4/0 HERSHEY Jan. 21 TB HERSHEY HERSHEY 1-1 4/1-1/2 18-58 HERSHEY MINNESOTA HERSHEY 0-0 1/2-1/0 11-4/0 HERSHEY Jan. 21 TB HERSHEY HERSHEY 0-1 1/2-1/2 19-57 HERSHEY MINNESOTA HERSHEY 0-0 0/1-1/2-959 HERSHEY MINNESOTA HERSHEY 0-1 3/4-1/0 8-23 HERSHEY MINNESOTA HERSHEY 0-1 3/4-1/0 8-29 HER										0-1 0/+2/2 17:43
Jan. 27 ANA HERSHEY HERSHEY 0-1 44-70 20-22 HERSHEY MINNESOTA HERSHEY 0-0 11-76 10-04 HERSHEY Jan. 29 FLA HERSHEY HERSHEY 1-2 71-72 10 15-59 HERSHEY MINNESOTA HERSHEY 0-0 11-70 11-40 HERSHEY Jan. 31 TB HERSHEY HERSHEY 1-1 14-112 18-58 HERSHEY MINNESOTA HERSHEY 0-0 01-71 11-70 HERSHEY 1-1 14-71 12 18-58 HERSHEY MINNESOTA HERSHEY 0-0 01-71 19-75 9 HERSHEY 1-1 14-71 12 18-58 HERSHEY MINNESOTA HERSHEY 0-1 0-1 17-72 19-75 9 HERSHEY 1-1 14-71 12 18-75 11-75										
Jan. 29 FLA										
Jan. 31 TB										
Feb. 2 al BOS DND										
Feb. 4 at NYR DND HERSHEY 1.4 56-1/2 19:07 HERSHEY MINNESOTA HERSHEY 0-1 3/4-1/0 8:23 HERSHEY Feb. 7 PIT HERSHEY HERSHEY 1.1 1/1-1/0 13:24 HERSHEY MINNESOTA HERSHEY 0-1 3/4-1/0 11:33 HERSHEY Feb. 7 PIT HERSHEY HERSHEY 0-2 0/4-2/10 19:27 HERSHEY MINNESOTA HERSHEY 0-0 1/1-1/0 8:29 HERSHEY Feb. 10 at MTL HERSHEY HERSHEY 1.1 3/4-1/0 26:14 HERSHEY MINNESOTA HERSHEY 0-0 4/E/0 11:41 HERSHEY Feb. 11 at OTT 0-0 0/1-1/0 17:08 HERSHEY 0-0 2/E/0 23:01 HERSHEY MINNESOTA HERSHEY 0-0 0/E/0 0-30 HERSHEY Feb. 13 at STL 0-0 0/1-1/0 17:08 HERSHEY 0-1 2/1-1/0 23:44 HERSHEY MINNESOTA HERSHEY 0-0 0/E/0 0-51 0-0 0/E/2 13:0 HERSHEY MINNESOTA HERSHEY 0-0 0/E/0 0-51 0-0 0/E/2 13:0 HERSHEY MINNESOTA HERSHEY 0-0 0/E/0 0-51 0-0 0/E/2 13:0 HERSHEY MINNESOTA HERSHEY 0-0 0/E/0 0-51 0-0 0/E/2 13:0 HERSHEY MINNESOTA HERSHEY 0-0 0/E/0 0-51 0-0 0/E/2 13:0 HERSHEY MINNESOTA HERSHEY 0-0 0/E/0 0-51 0-0 0/E/2 13:0 HERSHEY MINNESOTA HERSHEY 0-0 0/E/0 0-51 0-0 0/E/2 13:0 HERSHEY 0-0 0/E/0 0-51 0-0 0/E/2 0-0 1/4-1/0 14:0 HERSHEY 0-0 0/E/0 0-52 0-0 1/4-1/0 14:0 HERSHEY 0-0 0/E/0 0-2 0/E/0										
Feb. 7 PIT HERSHEY HERSHEY 0.2 0/-2/10 19:27 HERSHEY MINNESOTA HERSHEY 0.0 1/-10 8:29 HERSHEY Feb. 10 at MTL HERSHEY HERSHEY 1.1 3/+10/26/14 HERSHEY MINNESOTA HERSHEY 0.0 4/E/0 11/-41 HERSHEY Feb. 13 at STL 0.0 0/-1/0 17:08 HERSHEY 0.1 2/-1/0 23:44 HERSHEY MINNESOTA HERSHEY 0.0 0/E/0 0:51 0.0 0/E/0 0:51 0.0 0/E/0 21:33 Mar. 3 at BUF HERSHEY HERSHEY 0.0 2/E/0 18:16 HERSHEY DND HERSHEY 0.0 3/+10/12:04 0.0 1/E/16:04 Mar. 4 TB HERSHEY HERSHEY 0.1 0/+1/2 17:23 HERSHEY 0.0 2/-1/10 14:50 HERSHEY 0.0 3/+10/10 14:50 HERSHEY 0.0 0/E/0 0:0-0 1/+1/10 14 Mar. 6 NYR HERSHEY HERSHEY 0.2 2/E/0 22:49 HERSHEY 0.0 2/E/0 15:16 HERSHEY 0.0 0/E/0 10:20 0.0 1/+1/10 14 Mar. 10 CAR HERSHEY HERSHEY 0.2 4/E/0 25:29 HERSHEY 0.0 2/E/0 15:33 HERSHEY						HERSHEY				
Feb. 10 at MTL HERSHEY 1-1 3/-1/0 26-14 HERSHEY MINNESOTA HERSHEY 0-0 4/E/0 11-41 HERSHEY Feb. 11 at OTT 0-0 0/-1/0 17:08 HERSHEY 0-0 2/E/0 23:01 HERSHEY MINNESOTA 0-0 1/-2/0 9:37 0-0 1/E/0 9:00 HERSHEY Feb. 13 at STL 0-0 1/E/1 16:12 HERSHEY 0-1 2/-1/0 23:44 HERSHEY MINNESOTA HERSHEY 0-0 0/E/0 10:00 0-0 0/E/2 13:00 Mar. 3 at BUF HERSHEY HERSHEY 0-0 2/E/0 18:16 HERSHEY DND HERSHEY 0-0 3/+1/0 12:04 0-0 1/E/0 16:06 Mar. 4 TB HERSHEY HERSHEY 0-1 0/+1/2 17:23 HERSHEY 0-0 2/E/10 15:06 HERSHEY DND 0-0 1/+1/0 14 Mar. 6 NYR HERSHEY HERSHEY 0-0 2/E/0 22:49 HERSHEY 0-0 2/E/0 15:16 HERSHEY 0-1 0/-1/12 8:38 0-0 3/E/0 18:40 Mar. 10 CAR HERSHEY HERSHEY 0-1 1/-1/0 21:47 HERSHEY 0-1 0/-1/15:53 HERSHEY 0-0 0/1/12 8:24 0-1 1/-1/10 13:40										
Feb. 11 at OTT 0-0 0/-1/0 17:08 HERSHEY 0-0 2/E/0 23:01 HERSHEY MINNESOTA 0-0 1/-2/0 9:37 0-0 1/E/0 9:00 HERSHEY Feb. 13 at STL 0-0 1/E/1 16:12 HERSHEY 0-1 2/-1/0 23:44 HERSHEY MINNESOTA HERSHEY 0-0 0/E/0 0:51 0-0 0/E/2 13: Mar. 3 at BUF HERSHEY HERSHEY 0-0 2/E/0 18:16 HERSHEY DND HERSHEY 0-0 3/-1/0 12:04 0-0 1/E/0 16:16 Mar. 4 TB HERSHEY HERSHEY 0-1 0/-1/-1/2 17:23 HERSHEY 0-0 2/-1/0 14:50 HERSHEY DND 0-0 1/-1/0 14:16 Mar. 6 NYR HERSHEY HERSHEY 0-0 2/E/0 22:49 HERSHEY 1-0 2/-1/2 13:30 HERSHEY 0-0 0/E/0 10:20 0-0 1/-1/0 14:16 Mar. 8 DAL HERSHEY HERSHEY 0-1 1/-1/0 21:47 HERSHEY 0-1 2/-1/2 13:30 HERSHEY 0-1 0/-1/2 8:38 0-0 3/E/0 18:18 Mar. 10 CAR HERSHEY HERSHEY 0-1 1/-1/0 12:47 HERSHEY 0-1 2/-1/1 13:31 HERSHEY 0-1 0/-1/2 8:27 DND MAR. 12 TB HERSHEY HERSHEY 0-1 1/-1/0 19:25 HERSHEY 0-1 2/-1/10 15:31 HERSHEY 0-0 0/-1/2 8:27 DND MAR. 14 at CHI HERSHEY HERSHEY 2-1 4/E/0 25:19 HERSHEY DND HERSHEY 0-0 0/-1/2 8:27 DND MAR. 14 at CHI HERSHEY HERSHEY 2-1 4/E/0 27:19 HERSHEY 0-0 1/E/2 14:51 HERSHEY 0-0 0/-1/0 14:15 0-1 1/-2/0 17:4 Mar. 20 at TB HERSHEY HERSHEY 0-1 1/-1/0 19:42 HERSHEY 0-1 3/E/0 17:48 HERSHEY 0-0 0/-1/0 14:15 0-1 1/-2/0 17:4 Mar. 20 at TB HERSHEY HERSHEY 0-1 1/-1/0 19:42 HERSHEY 0-0 0/-1/0 13:11 HERSHEY 0-0 1/-1/-1/0 10:49 0-0 0/-1/0 14:2 Mar. 24 PIT HERSHEY HERSHEY 0-1 5/-1/0 22:40 HERSHEY 0-0 0/-1/0 13:11 HERSHEY 0-0 1/E/0 10:43 HERSHEY 0-0 1/E/0 10:13 0-0 0/E/0 10:33 0-0 0/E/0 9:0 Apr. 5 at CAR HERSHEY HERSHEY 0-1 3/-1/0 25:04 HERSHEY 0-0 1/E/0 15:41 HERSHEY 0-0 1/E/0 10:43 HERSHEY 0-0 1/E/0 10:0 0-0 1/E/0 10:33 0-0 0/E/0 9:0 Apr. 5 at CAR HERSHEY HERSHEY 0-1 3/-1/0 25:04 HERSHEY 0-0 1/E/0 15:41 HERSHEY 0-0 1/E/0 9:09 1-0 3/E/0 10:33 0-0 0/E/0 9:0 Apr. 5 at CAR HERSHEY HERSHEY 0-1 3/E/0 10:33 0-0 0/E/0 10:33 0-0 0/E/0 10:33 0-0 0/E/0 10:33 0-0										
Feb. 13 at STL 0-0 1/E/4 16:12 HERSHEY 0-1 2/-1/0 23:44 HERSHEY DND HERSHEY 0-0 0/E/0 0:51 0-0 0/E/2 13: Mar. 3 at BUF HERSHEY HERSHEY 0-0 2/E/0 18:16 HERSHEY DND HERSHEY 0-0 3/+1/0 12:04 0-0 1/E/0 16:04 Mar. 4 TB HERSHEY HERSHEY 0-1 0/+1/2 17:23 HERSHEY 0-0 2/+1/0 14:50 HERSHEY DND 0-0 1/+1/0 14 Mar. 6 NYR HERSHEY HERSHEY 0-0 2/E/0 22:49 HERSHEY 0-0 2/+1/2 13:30 HERSHEY 0-0 0/-0 1/+1/0 14 Mar. 8 DAL HERSHEY HERSHEY 0-2 4/E/0 25:29 HERSHEY 0-0 2/E/0 15:16 HERSHEY 0-1 0/+1/2 8:38 0-0 3/E/0 18: Mar. 10 CAR HERSHEY HERSHEY 0-1 1/-1/0 21:47 HERSHEY 0-1 2/+1/0 15:31 HERSHEY 0-0 2/E/0 8:24 0-1 1/+1/0 13: Mar. 12 TB HERSHEY HERSHEY 0-0 3/-1/0 19:25 HERSHEY DND HERSHEY 0-0 0/1/2 8:27 DND Mar. 14 at CHI HERSHEY HERSHEY 2-1 4/E/0 21:19 HERSHEY 0-0 1/E/2 14:51 HERSHEY 0-0 0/-1/2 8:42 0-1 0/E/0 17:4 Mar. 16 at ELA HERSHEY HERSHEY 1-1 6/+1/2 18:09 HERSHEY 0-1 3/E/0 17:48 HERSHEY 0-0 0/-1/0 14:15 0-1 1/+2/0 19:4 Mar. 20 at TB HERSHEY HERSHEY 0-2 1/-1/0 19:42 HERSHEY 0-0 0/-1/0 13:11 HERSHEY 0-1 1/+1/0 10:49 0-0 0/-1/0 12:14 Mar. 25 at CAR HERSHEY HERSHEY 0-1 1/-1/0 12:40 HERSHEY 0-1 0/-1/0 13:11 HERSHEY 0-0 1/E/0 10:15 0-0 2/E/0 17:4 Mar. 28 CGY HERSHEY HERSHEY 0-1 3/-1/0 22:40 HERSHEY 0-0 1/E/0 15:45 HERSHEY 0-0 1/E/0 9:09 1-0 3/-1/0 13-1 Mar. 30 OTT HERSHEY HERSHEY 0-1 3/-1/0 22:50 HERSHEY 0-0 4/E/0 15:41 HERSHEY 0-0 1/E/0 9:09 1-0 3/-1/0 16:00 0-0 1/-1/1 14:00 18:10 0-0 0-0 1/-1/1 11:00 0-0 0-0 1/-1/1 14:00 0-0 0-0 1/-1/1 14:00 0-0 0-0 1/-1/1 14:00 0-0 0-0 0-0 1/-1/1 14:00 0-0 0-0 0-0 0-0 0-0 0-0 0-0 0-0 0-0										
Mar. 4 TB HERSHEY HERSHEY 0-1 0/+1/2 17:23 HERSHEY 0-0 2/+1/0 14:50 HERSHEY DND 0-0 1/+1/0 14 Mar. 6 NYR HERSHEY HERSHEY 0-0 2/E/0 22:49 HERSHEY 1-0 2/+1/2 13:30 HERSHEY 0-0 0/E/0 10:20 0-0 1/+1/0 14 Mar. 10 CAR HERSHEY HERSHEY 0-2 4/E/0 25:29 HERSHEY 0-0 2/E/0 15:16 HERSHEY 0-10 4/+1/2 8:38 0-0 3/E/0 18:00 Mar. 10 CAR HERSHEY HERSHEY 0-1 1/-1/0 21:47 HERSHEY 0-1 2/+1/0 15:31 HERSHEY 0-10 4/-1/2 8:38 0-0 3/E/0 18:00 Mar. 12 TB HERSHEY HERSHEY 0-1 1/-1/0 19:25 HERSHEY DND HERSHEY 0-0 0/-1/0 18:21 0-1 1/-1/0 13:31 HERSHEY 0-0 0/-1/0 18:21 0-1 1/-1/0 18:31 HERSHEY 0-0 1/E/2 14:51 HERSHEY 0-0 0/-1/0 18:21 0-1 0/E/0 17:4 MERSHEY 0-1 0/E/0 17:4 MERSHEY 0-1 0/E/0 17:4 MERSHEY 0-0 0/H0 15:31 HERSHEY 0-0 0/H0 16:31 HERSHEY 0-0 0/H0 16:4 MERSHEY 0-0 0/H0 16:4 <										0-0 0/E/2 13:35
Mar. 6 NYR HERSHEY HERSHEY 0-0 2/E/0 22:49 HERSHEY 1-0 2/+1/2 13:30 HERSHEY 0-0 0/E/0 10:20 0-0 1/+1/0 14 Mar. 8 DAL HERSHEY HERSHEY 0-2 4/E/0 25:29 HERSHEY 0-0 2/E/0 15:16 HERSHEY 0-1 0/+1/2 8:38 0-0 3/E/0 18: Mar. 10 CAR HERSHEY HERSHEY 0-1 1/-1/0 21:47 HERSHEY 0-1 2/+1/0 15:31 HERSHEY 0-0 2/E/0 8:24 0-1 1/+1/0 13: Mar. 12 TB HERSHEY HERSHEY 0-0 3/-1/0 19:25 HERSHEY DND HERSHEY 0-0 0/-1/2 8:27 DND Mar. 14 at CHI HERSHEY HERSHEY 0-0 3/-1/0 19:25 HERSHEY 0-0 1/E/2 14:51 HERSHEY 0-0 0/-1/0 16:02 DND HERSHEY 0-0 0/-1/0 17:4 DND DND HERSHEY 0-0 0/-1/0 17:4 DND		at BUF	HERSHEY				DND			0-0 1/E/0 16:15
Mar. 8 DAL HERSHEY HERSHEY 0-2 4/E/0 25:29 HERSHEY 0-0 2/E/0 15:16 HERSHEY 0-1 0/+1/2 8:38 0-0 3/E/0 18: Mar. 10 CAR HERSHEY HERSHEY 0-1 1/-1/0 21:47 HERSHEY 0-1 2/+1/0 15:31 HERSHEY 0-0 2/E/0 8:24 0-1 1/+1/0 13: Mar. 12 TB HERSHEY HERSHEY 0-0 3/-1/0 19:25 HERSHEY DND HERSHEY 0-0 0/-1/2 8:27 DND Mar. 14 at CHI HERSHEY HERSHEY 2-1 4/E/0 21:19 HERSHEY 0-0 1/E/2 14:51 HERSHEY 0-0 2/E/0 8:24 0-1 0/E/0 17:2 Mar. 14 at FLA HERSHEY HERSHEY 0-1 1/E/0 17:4 HERSHEY 0-0 0/-1/0 17:4 HERSHEY 0-0 0/-1/0 17:4 HERSHEY 0-0 0/-1/0 17:4 HERSHEY 0-0 0/-1/0 14:15 0-1 1/-2/0 19:4 0-0 0/-1/0 15:02 HERSHEY 0-1 1/-2/0 10:4 0-0 0/-1/0 15:02 HERSHEY 0-1 1/-2/0 10:4 0-0 0/-1/0 15:02 HERSHEY 0-1 1/-2/0 10:4 0-0 0/-1/0 13:1 HERSHEY 0-1 1/-2/0 10:1 0-0 0/-1/0 13:1 HERSHEY 0-0 0/-1/0 13:1 HERSHE										0-0 1/+1/0 14:46
Mar. 10 CAR HERSHEY HERSHEY 0-1 1/-1/0 21:47 HERSHEY 0-1 2/+1/0 15:31 HERSHEY 0-0 2/E/0 8:24 0-1 1/+1/0 13:47 Mar. 12 TB HERSHEY HERSHEY 0-0 3/-1/0 19:25 HERSHEY DND HERSHEY 0-0 0/-1/2 8:27 DND Mar. 14 at CHI HERSHEY HERSHEY 2-1 4/E/0 21:19 HERSHEY 0-0 1/E/2 14:51 HERSHEY 0-0 0/-1/2 8:27 DND Mar. 16 at FLA HERSHEY HERSHEY 1-1 6/-1/2 18:09 HERSHEY 0-1 3/E/0 17:48 HERSHEY 0-0 0/-1/0 18:02 HERSHEY 0-0 1/I/-1/0 15:02 HERSHEY 0-1 1/+2/0 19:10 0-0 1/-1/0 18:02 HERSHEY 0-1 1/+1/0 10:49 0-0 0/-1/0 18:02 HERSHEY 0-1 1/+1/0 10:02 HERSHEY 0-1 1/+1/0 10:02 HERSHEY 0-1 1/+1/0 18:02 HERSHEY 0-1 1/+1/0 18:03 HERSHEY 0-1 1/+1/0 18:03 <th< td=""><td></td><td></td><td></td><td></td><td></td><td></td><td></td><td></td><td></td><td>0-0 1/+1/0 14:15</td></th<>										0-0 1/+1/0 14:15
Mar. 12 TB HERSHEY HERSHEY 0-0 3/-1/0 19:25 HERSHEY DND HERSHEY 0-0 0/-1/2 8:27 DND Mar. 14 at CHI HERSHEY HERSHEY 2-1 4/E/0 21:19 HERSHEY 0-0 1/E/2 14:51 HERSHEY 0-0 2/E/0 8:42 0-1 0/E/0 17:48 Mar. 16 at FLA HERSHEY HERSHEY 1-1 6/+1/2 18:09 HERSHEY 0-1 3/E/0 17:48 HERSHEY 0-0 0/-1/0 14:15 0-1 1/+2/0 17:48 Mar. 18 at CAR HERSHEY HERSHEY 0-1 1/-10 19:42 HERSHEY 0-0 0/-1/0 15:02 HERSHEY 0-1 1/+2/0 10:49 0-0 1/-10 14:40 Mar. 20 at TB HERSHEY HERSHEY 0-1 1/+1/0 18:18 HERSHEY 0-0 0/-1/0 13:11 HERSHEY DND 0-0 1/+1/10 10:49 0-0 1/-1/0 14:41 HERSHEY DND 0-0 1/+1/10 10:49 0-0 1/-1/0 13:41 HERSHEY 0-0 1/-2/0 10:15 0-0 2/E/0 17:3 0-0 1/-2/0 10:15 0-0 2/E/0 10:2 0-0 1/-2/0 10:15 0-0 2/E/0 10:2 0-0										
Mar. 14 at CHI HERSHEY HERSHEY 2-1 4/E/0 21:19 HERSHEY 0-0 1/E/2 14:51 HERSHEY 0-0 2/E/0 8:42 0-1 0/E/0 17:4 Mar. 16 at ELA HERSHEY HERSHEY 1-1 6/+1/2 18:09 HERSHEY 0-1 3/E/0 17:48 HERSHEY 0-0 0/+1/0 14:15 0-1 1/±2/0 19 Mar. 18 at CAR HERSHEY HERSHEY 0-2 1/-1/0 19:42 HERSHEY 0-0 0/-1/0 15:02 HERSHEY 0-1 1/+1/0 10:49 0-0 0/-1/0 14:01 Mar. 20 at TB HERSHEY HERSHEY 0-1 1/+1/0 18:18 HERSHEY 0-0 0/-1/0 13:11 HERSHEY 0-1 1/+1/0 10:49 0-0 0/-1/2 14:21 Mar. 24 PIT HERSHEY HERSHEY 0-1 1/+1/0 12:40 HERSHEY 0-1 1/E/0 15:45 HERSHEY 0-0 1/-2/0 10:15 0-0 2/E/0 17:40 Mar. 25 at CAR HERSHEY HERSHEY 0-0 3/E/0 22:33 HERSHEY 0-0 1/E/0 14:43 HERSHEY 0-0 1/E/0 9:09 1-0 3/+1/0 16:00 Mar. 28 CGY HERSHEY HERSHEY 0-1 3/-1/0 25:04 HERSHEY 0-0 4/E/0 15:41 HERSHEY 0-0 1/										
Mar. 16 at FLA HERSHEY HERSHEY 1-1 6/+1/2 18:09 HERSHEY 0-1 3/E/0 17:48 HERSHEY 0-0 0/+1/0 14:15 0-1 1/+2/0 19 Mar. 18 at CAR HERSHEY HERSHEY 0-2 1/-1/0 19:42 HERSHEY 0-0 0/-1/0 15:02 HERSHEY 0-1 1/+1/0 10:49 0-0 0/-1/0 14: Mar. 20 at TB HERSHEY HERSHEY 0-1 1/+1/0 18:18 HERSHEY 0-0 0/-1/0 13:11 HERSHEY DND 0-0 1/+1/2 14: Mar. 24 PIT HERSHEY HERSHEY 0-1 5/+1/0 22:40 HERSHEY 0-1 1/E/0 15:45 HERSHEY 0-0 1/-2/0 10:15 0-0 2/E/0 17: Mar. 25 at CAR HERSHEY HERSHEY 0-1 3/-1/0 22:33 HERSHEY 0-0 1/E/0 15:45 HERSHEY 0-0 1/E/0 9:09 1-0 3/-1/0 16:00 Mar. 28 CGY HERSHEY HERSHEY 0-1 3/-1/0 25:04 HERSHEY 0-0 4/E/0 15:41 HERSHEY 0-0 1/E/0 9:09 0-0 1/-1/0 13:00 Mar. 30 OTT HERSHEY HERSHEY 0-1 0/E/2 26:25 HERSHEY 0-0 2/E/0 15:41 HERSHEY 0-0 2/E/0 21:33										0-1 0/E/0 17:49
Mar. 20 at TB HERSHEY HERSHEY 0-1 1/±1/0 18:18 HERSHEY 0-0 0/-1/0 13:11 HERSHEY DND 0-0 1/±1/2 14:48 Mar. 24 PIT HERSHEY HERSHEY 0-1 5/±1/0 22:40 HERSHEY 0-1 1/E/0 15:45 HERSHEY 0-0 1/±2/0 10:15 0-0 2/E/0 17:30 Mar. 25 at CAR HERSHEY HERSHEY 0-0 3/E/0 22:33 HERSHEY 0-0 1/E/0 15:43 HERSHEY 0-0 1/E/0 9:09 1-0 3/±1/0 16:41 Mar. 28 CGY HERSHEY HERSHEY 0-0 4/E/0 15:41 HERSHEY 0-0 1/E/0 7:00 0-0 1/±1/0 13:33 0-0 0/E/0 9:0 Mar. 30 OTT HERSHEY HERSHEY 0-1 0/E/2 26:25 HERSHEY 0-0 2/E/0 15:41 HERSHEY 0-0 2/E/2 13:33 0-0 0/E/0 9:0 Apr. 1 ATL HERSHEY HERSHEY 1-0 4/E/0 19:15 HERSHEY 0-0 4/E/0 12:17 HERSHEY 1-0 1/±1/0 11:13 INJURED Apr. 3 at CBJ HERSHEY HERSHEY 0-0 1/E/0 15:14 HERSHEY 0-0 1/E/0 15:14 HERSHEY 0-0 1/E/0 15:14 HERSHEY 0-0 1/E/		at FLA		HERSHEY			0-1 3/E/0 17:48	HERSHEY	0-0 0/+1/0 14:15	0-1 1/+2/0 19:45
Mar. 24 PIT HERSHEY HERSHEY 0-1 5/+1/0 22:40 HERSHEY 0-1 1/E/0 15:45 HERSHEY 0-0 1/-2/0 10:15 0-0 2/E/0 17: Mar. 25 at CAR HERSHEY HERSHEY 0-0 1/E/0 14:43 HERSHEY 0-0 1/E/0 9:09 1-0 3/+1/0 16: Mar. 28 CGY HERSHEY HERSHEY 0-1 3/-1/0 25:04 HERSHEY 0-0 4/E/0 15:41 HERSHEY 0-0 1/E/0 7:00 0-0 1/-1/0 13: Mar. 30 OTT HERSHEY HERSHEY 0-1 0/E/2 26:25 HERSHEY 0-0 2/E/0 15:41 HERSHEY 0-0 2/E/0 7:00 0-0 1/-1/0 13: Apr. 1 ATL HERSHEY HERSHEY 1-0 4/E/0 19:15 HERSHEY 0-0 4/E/0 12:17 HERSHEY 1-0 1/+1/0 11:13 INJURED Apr. 3 at CBJ HERSHEY HERSHEY 0-0 1/E/0 9:02 HERSHEY 0-0 1/E/0 15:14 HERSHEY 0-0 1/E/0 12:27 INJURED Apr. 5 BOS HERSHEY HERSHEY 0-0 1/E/0 9:47 DND HERSHEY 0-0 2/-1/0 9:47 INJURED Apr. 6 at PIT DND <										0-0 0/-1/0 14:21
Mar. 25 at CAR HERSHEY HERSHEY 0-0 3/E/0 22:33 HERSHEY 0-0 1/E/0 14:43 HERSHEY 0-0 1/E/0 9:09 1-0 3/+1/0 16:09 Mar. 28 CGY HERSHEY HERSHEY 0-1 3/-1/0 25:04 HERSHEY 0-0 4/E/0 15:41 HERSHEY 0-0 1/E/0 7:00 0-0 1/-1/0 13:00 Mar. 30 OTT HERSHEY HERSHEY 0-1 0/E/2 26:25 HERSHEY 0-0 2/E/0 15:41 HERSHEY 0-0 2/E/2 13:33 0-0 0/E/0 9:0 Apr. 1 ATL HERSHEY HERSHEY 1-0 4/E/0 19:15 HERSHEY 0-0 4/E/0 12:17 HERSHEY 1-0 1/+1/0 11:13 INJURED Apr. 3 at CBJ HERSHEY HERSHEY 0-0 2/-1/0 20:02 HERSHEY 0-0 1/E/0 15:14 HERSHEY 0-0 1/E/0 12:27 INJURED Apr. 5 BOS HERSHEY HERSHEY 1-2 4/+1/0 18:20 HERSHEY 0-0 3/E/0 13:27 HERSHEY 0-0 2/-1/0 9:47 INJURED Apr. 6 at PIT DND HERSHEY 0-3 4/+2/0 20:35 0-0 1/E/0 9:47 DND HERSHEY DND 11:34 INJURED										0-0 1/+1/2 14:16
Mar. 28 CGY HERSHEY HERSHEY 0-1 3/-1/0 25:04 HERSHEY 0-0 4/E/0 15:41 HERSHEY 0-0 1/E/0 7:00 0-0 1/-1/0 13:00 Mar. 30 OTT HERSHEY HERSHEY 0-1 0/E/2 26:25 HERSHEY 0-0 2/E/0 15:41 HERSHEY 0-0 2/E/2 13:33 0-0 0/E/0 9:0 Apr. 1 ATL HERSHEY HERSHEY 1-0 4/E/0 19:15 HERSHEY 0-0 4/E/0 12:17 HERSHEY 1-0 1/+1/0 11:13 INJURED Apr. 3 at CBJ HERSHEY HERSHEY 0-0 2/-1/0 20:02 HERSHEY 0-0 1/E/0 15:14 HERSHEY 0-0 1/E/0 12:27 INJURED Apr. 5 BOS HERSHEY HERSHEY 0-0 1/E/0 3:20 HERSHEY 0-0 3/E/0 13:27 HERSHEY 0-0 2/-1/0 9:47 INJURED Apr. 6 at PIT DND HERSHEY 0-3 4/E/2 0 20:35 0-0 1/E/0 9:47 DND HERSHEY 1-0 2/+1/0 11:34 INJURED Apr. 9 ATL HERSHEY HERSHEY 0-1 1/±1/0 12:28 HERSHEY DND 0-0 1/E/0 15:14										
Mar. 30 OTT HERSHEY HERSHEY 0-1 0/E/2 26:25 HERSHEY 0-0 2/E/0 15:41 HERSHEY 0-0 2/E/2 13:33 0-0 0/E/0 9:0 Apr. 1 ATL HERSHEY HERSHEY 1-0 4/E/0 19:15 HERSHEY 0-0 4/E/0 12:17 HERSHEY 1-0 1/+1/0 11:13 INJURED Apr. 3 at CBJ HERSHEY HERSHEY 0-0 2/-1/0 20:02 HERSHEY 0-0 1/E/0 15:14 HERSHEY 0-0 1/+1/0 11:23 INJURED Apr. 5 BOS HERSHEY HERSHEY 1-2 4/+1/0 18:20 HERSHEY 0-0 3/E/0 13:27 HERSHEY 0-0 2/-1/0 9:47 INJURED Apr. 6 at PIT DND HERSHEY 0-3 4/+2/0 20:35 0-0 1/E/0 9:47 DND HERSHEY 1-0 2/+1/0 11:34 INJURED Apr. 9 ATL HERSHEY HERSHEY 0-1 1/+1/0 12:28 HERSHEY DND 0-0 1/E/0 15:1										0-0 1/-1/0 13:04
Apr. 1 ATL HERSHEY HERSHEY 1-0 4/E/0 19:15 HERSHEY 0-0 4/E/0 12:17 HERSHEY 1-0 1/+1/0 11:13 INJURED Apr. 3 at CBJ HERSHEY HERSHEY 0-0 1/E/0 15:14 HERSHEY 0-0 1/E/0 12:27 INJURED Apr. 5 BOS HERSHEY HERSHEY 1-2 4/+1/0 18:20 HERSHEY 0-0 3/E/0 13:27 HERSHEY 0-0 2/-1/0 9:47 INJURED Apr. 6 at PIT DND HERSHEY 0-3 4/+2/0 20:35 0-0 1/E/0 9:47 DND HERSHEY 1-0 2/+1/0 11:34 INJURED Apr. 9 ATL HERSHEY HERSHEY 0-1 1/+1/0 12:28 HERSHEY DND 0-0 1/E/0 15:4										0-0 0/E/0 9:06
Apr. 5 BOS HERSHEY HERSHEY 1-2 4/+1/0 18:20 HERSHEY 0-0 3/E/0 13:27 HERSHEY 0-0 2/-1/0 9:47 INJURED Apr. 6 at PIT DND HERSHEY 0-3 4/+2/0 20:35 0-0 1/E/0 9:47 DND HERSHEY 1-0 2/+1/0 11:34 INJURED Apr. 9 ATL HERSHEY HERSHEY 2-1 4/+4/0 19:12 HERSHEY 0-1 1/+1/0 12:28 HERSHEY DND 0-0 1/E/0 15:1			HERSHEY	HERSHEY	1-0 4/E/0 19:15	HERSHEY	0-0 4/E/0 12:17	HERSHEY	1-0 1/+1/0 11:13	INJURED
Apr. 6 at PIT DND HERSHEY 0.3 4/+2/0 20:35 0.0 1/E/0 9:47 DND HERSHEY 1-0 2/+1/0 11:34 INJURED Apr. 9 ATL HERSHEY HERSHEY 2-1 4/+4/0 19:12 HERSHEY 0-1 1/+1/0 12:28 HERSHEY DND 0-0 1/E/0 15:1										
Apr. 9 ATL HERSHEY HERSHEY 2-1 4/+4/0 19:12 HERSHEY 0-1 1/+1/0 12:28 HERSHEY DND 0-0 1/E/0 15:3										
										0-0 1/E/0 15:56
- API. IT DOS TIENOTIET TENOTIET 0-0 3/-1/0 ZZ.30 TENOTIET 1-0 Z/+1/0 14:0Z TENOTIET 0-1 1/E/0 IZ:0Z 0-1 1/E/2	Apr. 11	BOS	HERSHEY	HERSHEY	0-0 3/-1/0 22:38	HERSHEY	1-0 2/+1/0 14:02	HERSHEY	0-1 1/E/0 12:02	0-1 1/E/2 15:24

Goals-Assists Shots/Rating/PIM Time on Ice DND-Did Not Dress



2009-10 GAME-BY-GAME STATISTICS

Date Oct. 1	Opp. at BOS	Chimera-25 COLUMBUS	Clark-17 0-0 1/-1/0 11:04	Corvo-77 CAROLINA	Erskine-4	Fehr-16	Fleischmann-14 INJURED		Gordon-63
Oct. 1 Oct. 3	TOR	COLUMBUS	0-0 1/-1/0 11:04 0-1 0/E/0 11:54	CAROLINA	0-0 2/-1/7 17:42 0-1 2/E/0 18:44	INJURED INJURED	INJURED	HERSHEY HERSHEY	HERSHEY HERSHEY
Oct. 6	at PHI	COLUMBUS	0-0 4/+1/2 11:19	CAROLINA	0-0 3/-2/4 18:38	INJURED	INJURED	HERSHEY	HERSHEY
Oct. 8	NYR	COLUMBUS	0-0 1/-1/0 13:04	CAROLINA	0-0 0/+1/0 13:54	INJURED	INJURED	HERSHEY	HERSHEY
Oct. 10	at DET	COLUMBUS	0-0 0/E/2 12:20	CAROLINA	DND	0-0 0/E/0 8:15	INJURED	HERSHEY	HERSHEY
Oct. 12	NJ	COLUMBUS	0-0 0/E/5 10:02	CAROLINA	0-0 0/+2/0 6:39	0-0 3/E/0 9:52	INJURED	HERSHEY	HERSHEY
Oct. 15	SJ	COLUMBUS	0-0 1/-1/0 11:07	CAROLINA	INJURED	0-0 1/-1/0 12:07	INJURED	HERSHEY	HERSHEY
Oct. 17	NSH	COLUMBUS	0-0 1/-1/0 8:18	CAROLINA	INJURED	0-0 1/E/0 6:07	INJURED	HERSHEY	HERSHEY
Oct. 22	at ATL	COLUMBUS	1-0 1/E/0 10:38	CAROLINA	INJURED	1-0 3/+1/0 12:27	INJURED	1-0 2/+1/0 5:23	HERSHEY
Oct. 24	at NYI	COLUMBUS	0-0 0/-1/0 14:06	CAROLINA	INJURED	0-0 0/E/0 9:11	HERSHEY	0-0 0/E/0 9:16	HERSHEY
Oct. 27	PHI	COLUMBUS	0-0 0/E/0 8:10	CAROLINA	INJURED	INJURED	HERSHEY	0-0 0/E/0 8:20	HERSHEY
Oct. 29 Oct. 30	at ATL NYI	COLUMBUS COLUMBUS	0-0 0/E/0 11:45 0-1 2/-1/2 8:21	CAROLINA	INJURED	INJURED INJURED	0-0 3/E/0 16:07	HERSHEY	HERSHEY HERSHEY
Nov. 1	CBJ	COLUMBUS	0-0 1/-1/0 7:20	CAROLINA CAROLINA	INJURED INJURED	INJURED	2-0 4/E/0 13:55 0-1 2/E/0 17:42	HERSHEY HERSHEY	HERSHEY
Nov. 4	at NJ	COLUMBUS	0-1 0/+1/5 9:28	CAROLINA	0-0 2/E/0 16:21	INJURED	1-0 2/+1/0 16:36	HERSHEY	HERSHEY
Nov. 6	at FLA	COLUMBUS	0-1 1/+1/0 11:32	CAROLINA	DND	INJURED	0-1 1/E/0 19:43	HERSHEY	HERSHEY
Nov. 7	FLA	COLUMBUS	0-1 4/E/2 13:29	CAROLINA	0-0 0/+2/0 13:14	0-1 0/E/0 11:32	2-0 4/+3/0 17:41	HERSHEY	HERSHEY
Nov. 11	NYI	COLUMBUS	0-1 2/+1/0 13:47	CAROLINA	0-0 2/E/0 17:00	1-0 2/+1/0 9:28	1-0 2/-2/0 17:49	HERSHEY	HERSHEY
Nov. 13	MIN	COLUMBUS	0-0 4/-1/0 14:15	CAROLINA	0-0 2/+1/0 18:10	0-1 2/+1/0 12:25	0-1 2/E/0 18:35	HERSHEY	HERSHEY
Nov. 14	at NJ	COLUMBUS	0-0 4/-1/0 14:23	CAROLINA	DND	0-0 1/E/0 15:35	1-0 1/-4/0 16:44	HERSHEY	HERSHEY
Nov. 17	at NYR	COLUMBUS	0-1 1/-1/0 14:56	CAROLINA	0-0 3/+1/2 18:34	0-0 2/E/0 9:19	0-1 0/+1/2 19:28	HERSHEY	HERSHEY
Nov. 20	MTL	COLUMBUS	0-0 2/-1/0 10:57	CAROLINA	0-0 1/E/5 14:20	1-0 1/+1/0 14:23	0-0 2/E/0 22:05	HERSHEY	HERSHEY
Nov. 21	at TOR	COLUMBUS	0-0 5/E/0 12:36	CAROLINA	0-0 0/E/0 20:41	0-0 1/E/0 13:47	0-0 2/-1/0 17:50	HERSHEY	0-0 0/-1/0 6:23
Nov. 23	at OTT	COLUMBUS	1-0 2/+1/2 15:38	CAROLINA	0-0 1/-1/2 19:50	0-1 3/+1/0 13:20	0-0 0/+1/0 18:23	HERSHEY	0-0 0/-1/0 6:59
Nov. 25	BUF	COLUMBUS	0-0 1/E/0 15:52	CAROLINA	0-0 0/E/0 18:41	1-0 3/+1/0 15:01	0-0 3/+1/0 15:15	HERSHEY 0.1.1/.1/4.14.27	HERSHEY
Nov. 28 Nov. 30	at MTL at CAR	COLUMBUS COLUMBUS	0-0 0/E/0 12:26 0-0 3/E/0 11:13	CAROLINA CAROLINA	0-0 0/E/0 17:42 0-0 3/+3/0 17:45	2-0 4/+1/0 17:13 1-1 2/+1/4 13:44	0-1 1/E/0 16:02 0-0 2/E/2 17:06	0-1 1/+1/4 14:36 0-1 1/+3/0 9:53	HERSHEY HERSHEY
Dec. 3	FLA	COLUMBUS	0-0 3/E/0 11:13 0-1 2/E/2 11:06	CAROLINA	0-0 3/+3/0 17:45	0-1 3/E/0 12:37	1-0 2/E/0 15:46	0-0 6/E/0 13:39	HERSHEY
Dec. 5	at PHI	COLUMBUS	1-0 2/+1/0 14:49	CAROLINA	0-0 1/E/0 17:28	0-2 4/+1/0 14:49	2-0 4/+2/0 16:12	0-0 4/-1/0 15:33	HERSHEY
Dec. 7	at TB	COLUMBUS	0-0 2/E/0 12:02	CAROLINA	0-0 0/E/2 15:57	1-0 1/+1/4 12:50	0-2 2/+1/0 15:10	0-0 1/E/0 9:19	HERSHEY
Dec. 9	at BUF	COLUMBUS	0-0 1/-1/0 9:42	CAROLINA	DND	0-0 4/E/0 15:00	0-0 2/E/0 15:30	0-0 2/-1/0 8:53	HERSHEY
Dec. 11	CAR	COLUMBUS	0-0 1/E/0 10:06	CAROLINA	0-1 1/+1/0 15:52	0-0 1/-1/0 9:56	1-0 5/-1/0 14:32	HERSHEY	HERSHEY
Dec. 12	at TOR	COLUMBUS	0-0 3/E/0 10:45	CAROLINA	0-0 0/E/2 17:51	0-0 3/E/0 12:25	0-1 0/-1/0 15:47	HERSHEY	HERSHEY
Dec. 15	at COL	COLUMBUS	0-2 1/+2/0 11:42	CAROLINA	0-1 0/+3/17 17:11	0-1 2/+2/2 12:05	2-0 3/+2/0 13:36	HERSHEY	HERSHEY
Dec. 18	at VAN	COLUMBUS	1-0 1/+1/0 8:31	CAROLINA	0-0 0/E/2 16:08	0-1 1/+1/0 12:07	0-0 0/-1/0 16:07	HERSHEY	HERSHEY
Dec. 19	at EDM	COLUMBUS	0-0 3/E/5 10:35	CAROLINA	DND	0-0 2/E/0 10:47	1-0 2/+1/2 14:45	HERSHEY	HERSHEY
Dec. 23	BUF	COLUMBUS	0-1 1/E/0 11:45	CAROLINA	0-0 1/E/0 20:13	0-1 2/E/0 11:38	0-1 4/+1/0 13:00	HERSHEY	HERSHEY
Dec. 26	NJ CAR	COLUMBUS	0-0 1/-1/0 10:22 COLUMBUS	CAROLINA	0-0 0/+1/0 19:03	0-0 3/-1/0 11:40	0-0 0/E/0 14:28	HERSHEY	HERSHEY
Dec. 28 Dec. 30	at SJ	DND 0-1 1/E/0 11:22	COLUMBUS	CAROLINA CAROLINA	0-0 2/-2/0 15:37 0-0 1/-1/2 15:53	1-0 3/+1/0 11:51 0-0 0/-1/0 10:54	0-1 1/-2/0 15:46 0-0 2/-1/0 13:12	HERSHEY HERSHEY	HERSHEY HERSHEY
Jan. 2	at LA	0-0 2/-1/2 10:40	COLUMBUS	CAROLINA	0-0 1/E/2 13:08	DND	0-0 1/E/0 17:41	HERSHEY	HERSHEY
Jan. 5	MTL	0-0 2/E/2 11:11	COLUMBUS	CAROLINA	0-0 0/-1/0 12:48	1-0 3/+1/0 11:03	1-2 3/+2/0 15:32	HERSHEY	HERSHEY
Jan. 7	OTT	0-0 2/E/0 13:15	COLUMBUS	CAROLINA	0-0 1/+1/0 18:49	0-0 1/+1/0 12:04	0-0 3/E/0 17:11	HERSHEY	HERSHEY
Jan. 9	at ATL	1-0 1/E/0 13:52	COLUMBUS	CAROLINA	0-0 1/E/2 9:50	0-1 2/E/0 11:46	0-1 1/+1/0 15:44	HERSHEY	HERSHEY
Jan. 12	at TB	0-1 3/E/2 10:54	COLUMBUS	CAROLINA	INJURED	1-0 2/+1/0 12:07	0-1 1/E/0 16:29	HERSHEY	HERSHEY
Jan. 13	at FLA	1-1 3/+2/5 13:52	COLUMBUS	CAROLINA	INJURED	0-0 3/+2/0 14:28	0-0 0/-1/0 18:46	HERSHEY	HERSHEY
Jan. 15	TOR	0-1 2/+1/17 13:02	COLUMBUS	CAROLINA	INJURED	1-0 2/+1/2 13:58	1-0 2/E/0 14:31	HERSHEY	HERSHEY
Jan. 17	PHI	0-0 2/E/0 13:25	COLUMBUS	CAROLINA	INJURED	0-0 0/E/0 12:30	0-1 1/+1/0 13:57	HERSHEY	HERSHEY
Jan. 19	DET	0-0 2/E/0 11:42	COLUMBUS	CAROLINA	INJURED	0-0 1/E/0 10:01	0-0 1/-1/2 14:26	HERSHEY	HERSHEY
Jan. 21	at PIT	0-1 1/E/0 11:17	COLUMBUS	CAROLINA	INJURED	1-0 2/E/0 10:31	1-1 3/-1/0 16:14	HERSHEY	HERSHEY
Jan. 23 Jan. 26	PHX at NYI	0-0 2/-2/0 10:57 1-1 2/+3/0 10:02	COLUMBUS COLUMBUS	CAROLINA CAROLINA	0-0 0/E/0 13:49	1-1 3/-2/2 14:37 0-2 0/+3/0 10:18	0-1 3/+1/2 15:16 0-2 1/+2/4 16:15	HERSHEY HERSHEY	HERSHEY HERSHEY
Jan. 20 Jan. 27	ANA	0-0 0/+1/0 13:38	COLUMBUS	CAROLINA	1-1 1/+3/0 14:45 0-0 4/+1/0 16:47	0-2 0/+3/0 10:16	0-2 1/+2/4 16:15 0-0 1/E/0 16:30	HERSHEY	HERSHEY
Jan. 29	FLA	0-0 2/E/0 11:03	COLUMBUS	CAROLINA	0-0 0/+1/2 17:43	0-0 3/E/0 10:33	0-1 3/+1/0 17:21	HERSHEY	HERSHEY
Jan. 31	TB	0-0 2/E/0 14:09	COLUMBUS	CAROLINA	0-0 5/-1/0 19:38	0-0 3/E/0 13:16	0-2 1/E/2 14:39	HERSHEY	HERSHEY
Feb. 2	at BOS	0-0 2/+1/0 12:51	COLUMBUS	CAROLINA	0-0 0/+3/0 13:23	0-0 1/E/0 12:01	0-0 0/+1/0 16:48	HERSHEY	HERSHEY
Feb. 4	at NYR	0-0 2/E/2 10:44	COLUMBUS	CAROLINA	0-0 0/E/0 13:21	0-0 1/E/0 12:37	0-2 1/E/2 20:42	HERSHEY	HERSHEY
Feb. 5	ATL	1-0 3/E/0 11:46	COLUMBUS	CAROLINA	0-0 0/+1/7 16:07	0-0 2/-2/0 12:51	0-0 0/+1/0 17:57	HERSHEY	HERSHEY
Feb. 7	PIT	0-0 2/-1/0 10:37	COLUMBUS	CAROLINA	DND	1-0 5/E/0 11:59	0-0 0/+1/0 20:12	HERSHEY	HERSHEY
Feb. 10	at MTL	INJURED	COLUMBUS	CAROLINA	0-0 1/-2/0 11:44	0-0 0/E/0 13:43	0-1 4/-2/0 20:04	HERSHEY	HERSHEY
Feb. 11	at OTT	INJURED	COLUMBUS	CAROLINA	0-0 0/+1/0 16:41	0-0 3/-2/0 11:38	1-0 1/-3/0 12:50	HERSHEY	HERSHEY
Feb. 13	at STL	INJURED	COLUMBUS	CAROLINA	DND	0-0 1/E/0 9:44	0-0 2/-1/2 12:35	HERSHEY	HERSHEY
Mar. 3	at BUF	1-0 2/+2/0 14:22	COLUMBUS	DND	0-0 1/E/0 18:03	0-1 4/+2/0 12:45	0-1 1/+2/0 15:09	HERSHEY	HERSHEY
Mar. 4	TB NYR	0-1 1/+1/0 9:04 0-0 3/E/0 11:01	COLUMBUS COLUMBUS	0-0 1/E/0 20:19 0-1 0/E/0 20:14	DND DND	1-0 2/+1/0 11:49 1-0 3/E/0 11:42	0-0 3/+1/0 15:08 0-1 0/E/0 12:26	HERSHEY HERSHEY	HERSHEY HERSHEY
Mar. 6 Mar. 8	DAL	0-0 3/E/0 11:01 0-0 1/E/0 13:18	COLUMBUS	0-0 0/E/0 23:59	0-0 0/E/0 10:17	0-0 4/E/0 14:09	DND	HERSHEY	HERSHEY
Mar. 10	CAR	DND	COLUMBUS	0-0 0/E/0 23:59 0-0 2/E/2 18:01	DND	DND	1-0 5/+1/2 15:11	HERSHEY	HERSHEY
Mar. 12	TB	0-0 2/E/0 14:04	COLUMBUS	0-0 2/E/2 18:01	0-0 1/-1/0 15:07	0-0 5/E/0 13:53	1-0 2/-1/0 17:36	HERSHEY	HERSHEY
Mar. 14	at CHI	0-0 3/E/0 14:22	COLUMBUS	0-1 1/E/0 15:14	DND	1-0 1/+1/0 9:40	0-0 0/E/0 17:07	HERSHEY	HERSHEY
Mar. 16	at FLA	1-0 3/+1/0 13:52	COLUMBUS	0-1 1/E/0 20:58	DND	1-0 2/+1/0 12:39	0-0 1/E/0 18:29	HERSHEY	HERSHEY
	at CAR	0-0 4/-1/0 16:03	COLUMBUS	2-0 3/E/0 25:02	DND	1-0 4/E/0 12:00	0-0 2/-1/0 14:23	HERSHEY	HERSHEY
Mar. 18		0-0 1/-1/0 11:39	COLUMBUS	DND	0-0 1/+1/2 16:01	0-1 1/+1/2 10:13	1-0 1/+1/0 15:03	HERSHEY	HERSHEY
Mar. 18 Mar. 20	at TB			0-0 0/-1/0 19:51	DND	1-0 3/+1/0 11:57	0-0 2/+1/4 12:50	HERSHEY	HERSHEY
	at TB PIT	0-0 2/E/0 18:34	COLUMBUS	0 0 01 110 17.01		0.00/5/044.50	0 1 0/ 1/0 17 00		
Mar. 20 Mar. 24 Mar. 25	PIT at CAR	0-1 3/E/0 13:00	COLUMBUS	0-0 2/E/0 20:31	0-1 2/E/2 20:52	0-0 2/E/0 11:59	0-1 3/+1/0 17:02	HERSHEY	HERSHEY
Mar. 20 Mar. 24 Mar. 25 Mar. 28	PIT at CAR CGY	0-1 3/E/0 13:00 0-0 0/-1/5 11:36	COLUMBUS COLUMBUS	0-0 2/E/0 20:31 0-0 2/-2/0 17:55	0-0 1/-1/0 14:41	0-0 2/-2/0 15:36	0-0 0/E/2 16:47	HERSHEY	HERSHEY
Mar. 20 Mar. 24 Mar. 25 <u>Mar. 28</u> Mar. 30	PIT at CAR CGY OTT	0-1 3/E/0 13:00 0-0 0/-1/5 11:36 0-1 0/+1/0 12:36	COLUMBUS COLUMBUS	0-0 2/E/0 20:31 0-0 2/-2/0 17:55 0-0 0/E/0 16:46	0-0 1/-1/0 14:41 DND	0-0 2/-2/0 15:36 0-1 0/+1/0 10:15	0-0 0/E/2 16:47 0-0 0/E/0 16:31	HERSHEY HERSHEY	HERSHEY HERSHEY
Mar. 20 Mar. 24 Mar. 25 Mar. 28 Mar. 30 Apr. 1	PIT at CAR CGY OTT ATL	0-1 3/E/0 13:00 0-0 0/-1/5 11:36 0-1 0/+1/0 12:36 0-1 0/+1/0 11:14	COLUMBUS COLUMBUS COLUMBUS COLUMBUS	0-0 2/E/0 20:31 0-0 2/-2/0 17:55 0-0 0/E/0 16:46 0-0 0/E/0 19:47	0-0 1/-1/0 14:41 DND 0-0 1/+1/2 17:27	0-0 2/-2/0 15:36 0-1 0/+1/0 10:15 0-0 0/E/0 9:18	0-0 0/E/2 16:47 0-0 0/E/0 16:31 0-0 2/E/0 9:52	HERSHEY HERSHEY HERSHEY	HERSHEY HERSHEY HERSHEY
Mar. 20 Mar. 24 Mar. 25 Mar. 28 Mar. 30 Apr. 1 Apr. 3	PIT at CAR CGY OTT ATL at CBJ	0-1 3/E/0 13:00 0-0 0/-1/5 11:36 0-1 0/+1/0 12:36 0-1 0/+1/0 11:14 0-0 0/E/2 13:11	COLUMBUS COLUMBUS COLUMBUS COLUMBUS COLUMBUS	0-0 2/E/0 20:31 0-0 2/-2/0 17:55 0-0 0/E/0 16:46 0-0 0/E/0 19:47 0-0 4/E/0 16:49	0-0 1/-1/0 14:41 DND 0-0 1/+1/2 17:27 DND	0-0 2/-2/0 15:36 0-1 0/+1/0 10:15 0-0 0/E/0 9:18 0-1 1/E/0 13:26	0-0 0/E/2 16:47 0-0 0/E/0 16:31 0-0 2/E/0 9:52 1-0 3/+1/0 12:05	HERSHEY HERSHEY HERSHEY HERSHEY	HERSHEY HERSHEY HERSHEY HERSHEY
Mar. 20 Mar. 24 Mar. 25 Mar. 28 Mar. 30 Apr. 1 Apr. 3 Apr. 5	PIT at CAR CGY OTT ATL at CBJ BOS	0-1 3/E/0 13:00 0-0 0/-1/5 11:36 0-1 0/+1/0 12:36 0-1 0/+1/0 11:14 0-0 0/E/2 13:11 0-0 2/-1/0 13:05	COLUMBUS COLUMBUS COLUMBUS COLUMBUS COLUMBUS COLUMBUS	0-0 2/E/0 20:31 0-0 2/-2/0 17:55 0-0 0/E/0 16:46 0-0 0/E/0 19:47 0-0 4/E/0 16:49 0-0 1/-1/0 20:26	0-0 1/-1/0 14:41 DND 0-0 1/+1/2 17:27 DND 0-0 1/E/0 18:17	0-0 2/-2/0 15:36 0-1 0/+1/0 10:15 0-0 0/E/0 9:18 0-1 1/E/0 13:26 0-0 2/E/0 11:48	0-0 0/E/2 16:47 0-0 0/E/0 16:31 0-0 2/E/0 9:52 1-0 3/+1/0 12:05 0-0 1/E/0 15:18	HERSHEY HERSHEY HERSHEY HERSHEY	HERSHEY HERSHEY HERSHEY HERSHEY HERSHEY
Mar. 20 Mar. 24 Mar. 25 Mar. 28 Mar. 30 Apr. 1 Apr. 3	PIT at CAR CGY OTT ATL at CBJ	0-1 3/E/0 13:00 0-0 0/-1/5 11:36 0-1 0/+1/0 12:36 0-1 0/+1/0 11:14 0-0 0/E/2 13:11	COLUMBUS COLUMBUS COLUMBUS COLUMBUS COLUMBUS	0-0 2/E/0 20:31 0-0 2/-2/0 17:55 0-0 0/E/0 16:46 0-0 0/E/0 19:47 0-0 4/E/0 16:49	0-0 1/-1/0 14:41 DND 0-0 1/+1/2 17:27 DND	0-0 2/-2/0 15:36 0-1 0/+1/0 10:15 0-0 0/E/0 9:18 0-1 1/E/0 13:26	0-0 0/E/2 16:47 0-0 0/E/0 16:31 0-0 2/E/0 9:52 1-0 3/+1/0 12:05	HERSHEY HERSHEY HERSHEY HERSHEY	HERSHEY HERSHEY HERSHEY HERSHEY

Goals-Assists Shots/Rating/PIM Time on Ice DND-Did Not Dress



2009-10 GAME-BY-GAME STATISTICS

te	Opp. at BOS	Gordon-15	Green-52	Jurcina-23	Kane-34	Knuble-22	Laich-21	Laing-53	Morrison-
t. 1 t. 3	TOR	0-0 2/E/0 12:47 0-0 0/-1/2 12:19	0-0 4/+1/2 24:12 0-1 1/-1/2 24:18	0-0 1/+1/2 17:46 0-1 0/+2/0 17:23	0-0 0/E/0 9:12 0-0 2/-1/0 10:33	0-0 2/+1/2 14:58 1-0 3/+1/0 15:20	2-1 5/E/0 16:08 1-1 4/+1/0 16:27	0-0 0/-1/0 11:35 0-0 2/-1/0 11:54	0-0 1/+1/0 14 1-1 1/+1/0 13
1. 6	at PHI	0-0 0/-1/2 12:19	0-1 4/+2/2 28:23	0-0 0/+1/2 16:04	0-0 0/E/2 4:53	0-0 4/-1/0 16:45	0-1 2/+1/2 21:25	0-0 2/-1/0 11.54 0-0 0/E/0 9:35	1-0 2/E/0 16:
. 8	NYR	0-0 0/-1/2 8:14	0-0 2/E/2 27:38	DND	HERSHEY	0-0 1/E/0 17:16	0-1 1/E/0 19:10	0-0 1/-1/0 10:14	0-0 1/-1/0 17:
t. 10	at DET	0-1 0/+1/0 10:22	0-0 1/-1/4 26:50	0-0 0/+1/0 14:37	HERSHEY	0-0 4/E/0 18:55	0-0 0/-1/0 20:55	0-0 1/+1/0 7:03	1-0 1/E/0 16:
t. 12	NJ	0-0 0/E/2 9:51	1-0 5/E/0 30:31	0-0 3/E/0 20:45	HERSHEY	1-1 4/+2/2 19:52	0-0 1/-2/0 20:59	0-0 1/E/0 10:14	0-0 1/-2/2 16
. 15	SJ	INJURED	0-1 3/E/0 27:59	0-1 1/+1/2 15:57	HERSHEY	0-2 3/+2/0 16:00	0-0 1/E/0 18:47	0-0 2/+1/0 9:56	0-2 0/+2/0 16
t. 17	NSH	INJURED	0-1 3/E/2 27:00	0-0 2/E/0 21:47	HERSHEY	0-2 2/+1/0 17:14	0-0 5/-1/2 19:38	0-0 3/E/0 17:21	0-1 1/E/0 17:
t. 22	at ATL	INJURED	0-1 2/+1/0 26:50	0-0 0/E/4 14:07	HERSHEY	0-0 3/E/4 20:17	0-0 1/+1/0 19:22	0-0 0/+1/0 13:46	0-1 3/+2/2 16
t. 24	at NYI	INJURED	1-1 3/+1/0 26:08	0-0 1/E/0 16:17	HERSHEY	0-1 1/E/0 20:29	1-1 4/+1/0 17:53	0-0 1/E/0 9:28	0-0 0/+2/0 16
t. 27 t. 29	PHI at ATL	INJURED INJURED	0-1 5/+3/0 23:15 0-1 2/-1/0 22:03	0-0 0/E/0 17:41 0-0 1/+1/0 16:47	HERSHEY HERSHEY	0-0 2/E/2 17:02 1-0 1/+1/0 15:11	0-0 3/E/0 20:44 0-3 4/E/0 17:43	ILLNESS ILLNESS	0-0 1/E/2 14: 1-0 3/E/0 16:
t. 30	NYI	INJURED	0-2 8/-1/0 26:21	0-0 1/-1/0 16:47	HERSHEY	0-0 1/E/2 17:57	0-0 4/E/0 20:18	ILLNESS	0-0 1/E/0 16:
v. 1	CBJ	INJURED	0-1 4/-1/0 26:31	0-0 1/+1/0 16:21	HERSHEY	0-0 1/E/4 16:33	2-0 5/E/0 20:49	1-0 2/E/0 13:36	0-0 1/±/0 10.
v. 4	at NJ	INJURED	0-0 4/E/0 23:27	0-0 1/+1/0 19:59	HERSHEY	0-0 3/+1/2 17:04	0-1 4/E/0 21:26	0-0 0/E/0 12:06	0-0 1/E/2 12:
v. 6	at FLA	INJURED	0-0 0/E/0 2:44	0-0 2/E/0 23:12	HERSHEY	0-1 4/+2/0 15:45	0-1 1/+1/0 17:41	0-0 2/+1/0 14:00	2-0 2/+2/2 14
. 7	FLA	INJURED	INJURED	0-0 1/-4/0 18:43	HERSHEY	2-2 2/+2/0 14:15	1-1 3/E/0 16:44	1-0 4/E/0 12:24	0-1 2/-1/0 18
. 11	NYI	INJURED	0-2 2/E/0 25:26	0-0 4/-1/2 19:42	HERSHEY	0-1 1/-2/0 16:46	0-0 5/E/0 20:50	0-0 0/E/0 12:06	0-1 1/E/2 20
. 13	MIN	INJURED	1-0 2/E/0 20:21	INJURED	HERSHEY	0-0 0/E/0 4:47	1-0 5/E/2 20:23	0-0 1/+1/0 13:08	0-1 4/E/0 20
<i>ı</i> . 14	at NJ	0-0 0/E/0 5:55	0-2 2/-1/2 23:51	INJURED	HERSHEY	INJURED	0-0 4/E/0 19:16	0-0 2/E/0 11:29	0-1 1/E/0 18:
. 17	at NYR	INJURED	0-2 5/+1/0 24:55	INJURED	HERSHEY	INJURED	1-0 1/+2/0 16:53	0-0 0/E/0 9:34	0-0 3/+1/2 1
. 20	MTL at TOR	INJURED INJURED	0-2 5/E/0 26:21 0-1 0/+1/0 31:38	INJURED INJURED	HERSHEY HERSHEY	INJURED	0-0 4/-1/2 17:43 0-1 6/+1/0 22:09	INJURED INJURED	1-0 2/E/2 19 0-0 2/-1/2 17
. 21	at OTT	INJURED	0-1 4/-1/0 27:37	INJURED	HERSHEY	INJURED INJURED	0-0 0/E/0 19:37	INJURED	1-0 2/+1/0 15
25	BUF	INJURED	0-1 3/+2/2 23:27	0-0 1/E/0 19:18	HERSHEY	INJURED	0-0 0/E/0 19.37	INJURED	0-1 0/+1/0 1
28	at MTL	INJURED	0-0 0/+1/0 27:47	0-0 0/-1/0 17:41	HERSHEY	INJURED	0-0 0/+1/0 10:31	INJURED	0-0 3/+1/0 1
30	at CAR	INJURED	0-0 3/+1/0 24:41	0-0 2/-1/0 16:16	HERSHEY	INJURED	0-0 4/E/2 23:48	INJURED	0-0 3/11/0 1 0-0 1/E/0 22
. 3	FLA	INJURED	0-1 2/+1/0 26:25	0-0 2/E/0 15:08	HERSHEY	INJURED	0-2 2/+1/0 19:35	INJURED	1-2 1/+1/2 18
. 5	at PHI	INJURED	2-2 2/+2/0 21:13	0-1 2/-1/0 18:58	HERSHEY	INJURED	1-0 2/E/0 18:20	INJURED	0-1 0/+1/0 2
. 7	at TB	INJURED	0-0 0/+1/2 26:02	DND	HERSHEY	INJURED	0-0 3/E/0 18:19	INJURED	0-0 0/+1/0 1
. 9	at BUF	INJURED	0-0 4/E/2 26:22	0-0 2/-1/0 19:05	HERSHEY	INJURED	0-0 2/E/0 16:27	INJURED	0-0 2/E/0 15
. 11	CAR	INJURED	1-0 5/E/0 29:01	0-0 0/+1/0 15:23	HERSHEY	0-0 4/-1/0 15:35	0-0 2/-1/2 14:51	INJURED	0-0 0/E/0 18
. 12	at TOR	INJURED	0-1 1/-1/4 23:36	0-1 1/E/0 13:32	HERSHEY	0-0 0/-2/0 14:06	0-0 5/-2/0 15:40	INJURED	0-0 1/-1/0 15
15	at COL	INJURED	0-0 0/+2/0 16:35	DND	HERSHEY	1-0 2/+1/0 15:06	0-0 2/E/2 19:35	INJURED	0-1 1/E/0 15
. <u>18</u> . 19	at VAN at EDM	INJURED INJURED	0-0 2/-1/0 24:53 0-1 4/+1/0 24:39	DND 0-0 1/+1/0 16:49	HERSHEY HERSHEY	0-0 1/-2/0 19:18 0-1 3/+1/0 15:08	0-1 2/+1/0 17:35 0-0 2/E/0 16:40	INJURED 0-0 1/E/0 9:59	0-0 0/+1/0 1 0-0 4/+1/0 1
. 23	BUF	INJURED	1-1 4/+2/0 24:08	DND	HERSHEY	0-1 2/+1/2 14:30	0-1 2/-1/0 16:09	0-0 1/E/0 10:07	1-0 5/+1/2 1
26	NJ	HERSHEY	1-0 2/+2/0 26:02	0-0 2/E/2 15:29	HERSHEY	0-0 2/E/0 14:20	0-0 0/-1/0 17:29	0-0 1/2/0 10:07	0-0 3/E/0 16
. 28	CAR	0-0 1/-1/0 8:43	1-1 3/-1/2 30:23	COLUMBUS	HERSHEY	0-0 3/-2/0 16:24	1-1 1/E/2 18:23	0-0 0/E/0 6:41	0-0 1/-2/2 10
. 30	at SJ	DND	0-0 2/-1/0 26:06	COLUMBUS	HERSHEY	1-0 3/-1/0 14:36	0-0 1/-1/0 18:20	0-0 0/E/2 9:29	0-0 1/E/0 13
. 2	at LA	0-0 1/E/0 9:51	1-0 3/-1/0 30:33	COLUMBUS	HERSHEY	0-0 0/E/0 17:02	0-0 3/E/0 21:43	0-0 0/E/0 6:16	0-0 1/-1/0 20
. 5	MTL	DND	0-1 4/+2/0 30:28	COLUMBUS	HERSHEY	0-0 1/E/4 16:18	0-1 2/+2/0 18:36	0-0 4/E/0 9:10	0-0 0/E/0 15
. 7	OTT	1-0 3/E/0 10:10	0-1 1/+2/2 22:11	COLUMBUS	HERSHEY	1-0 1/+2/0 15:50	0-0 1/-1/0 15:54	DND	0-0 2/E/2 14
. 9	at ATL	0-1 1/+1/2 9:46	0-2 0/+3/0 22:05	COLUMBUS	HERSHEY	2-0 2/+2/0 16:49	0-1 2/+2/0 15:54	DND	0-1 1/E/0 14
. 12	at TB	0-0 1/E/0 9:35	2-0 5/-3/0 23:20	COLUMBUS	HERSHEY	0-0 3/-1/0 15:41	0-0 4/-1/4 14:46	DND	0-1 0/+1/0 1
. 13 . 15	at FLA TOR	DND 0-0 1/E/2 10:51	0-1 1/E/0 27:09 0-2 4/+3/4 25:14	COLUMBUS COLUMBUS	HERSHEY HERSHEY	0-0 3/-2/0 17:05 2-0 3/+2/0 14:38	0-0 4/-1/4 18:25 0-0 1/E/0 17:36	0-0 0/E/0 5:59 DND	0-1 0/+2/0 1 0-0 0/+2/0 1
. 13	PHI	0-0 1/2/2 10:31	0-2 4/+3/4 25.14 0-1 1/E/0 24:50	COLUMBUS	HERSHEY	1-0 2/+1/0 14:25	2-1 4/+2/0 14:21	DND	0-0 0/+2/0 1 0-0 0/E/2 12
19	DET	0-1 1/+1/0 9:50	0-1 0/E/2 25:42	COLUMBUS	HERSHEY	0-0 2/E/4 17:18	0-0 2/E/0 16:46	DND	0-0 0/E/0 1
21	at PIT	0-0 2/+1/0 11:19	INJURED	COLUMBUS	HERSHEY	1-1 2/+1/0 18:40	0-0 3/E/0 16:04	DND	0-1 1/E/0 11
23	PHX	0-0 0/+1/0 12:36	0-0 3/-1/0 26:45	COLUMBUS	HERSHEY	0-0 0/E/0 16:34	1-0 5/+1/0 16:39	DND	0-0 3/-2/0 1
26	at NYI	0-0 1/-1/0 11:30	0-0 2/+2/2 23:03	COLUMBUS	HERSHEY	1-0 3/E/0 17:04	1-0 2/+3/0 16:39	DND	1-1 2/+2/2 1
27	ANA	0-0 2/E/0 10:51	0-1 7/+2/2 22:26	COLUMBUS	HERSHEY	1-1 1/+2/0 17:56	0-1 2/E/2 16:54	DND	0-0 1/+1/0 1
29	FLA	0-0 0/-1/0 12:18	0-1 1/E/2 15:23	COLUMBUS	HERSHEY	2-1 5/+2/2 14:18	0-0 4/+1/0 17:12	DND	0-0 1/E/2 13
31	TB	0-0 0/E/0 10:19	SUSPENDED	COLUMBUS	HERSHEY	0-0 1/+1/0 17:49	1-0 2/E/0 15:41	DND	0-0 2/E/0 1
2	at BOS	1-0 1/+1/0 10:46	SUSPENDED	COLUMBUS	HERSHEY	1-0 3/+2/0 17:07	1-0 5/+1/0 16:12	DND	0-0 2/E/0 14
4	at NYR	1-0 1/+1/0 10:20	SUSPENDED	COLUMBUS	HERSHEY	1-1 1/+1/2 17:23	0-0 1/E/0 20:27	DND	0-0 2/E/0 12
5 7	ATL PIT	0-1 1/+2/0 11:17 0-0 0/E/0 11:12	1-0 4/+1/2 25:17 0-1 5/+2/0 27:09	COLUMBUS COLUMBUS	HERSHEY HERSHEY	0-1 0/+2/0 16:39 1-1 2/+2/17 14:58	0-1 3/E/0 19:29 0-0 2/-1/2 16:43	DND DND	0-0 2/-1/0 1 0-1 1/-2/0 1
10	at MTL	0-0 0/E/0 11:12 0-0 2/E/0 8:18	1-1 3/+2/0 30:52	COLUMBUS	HERSHEY	0-1 5/+1/0 21:17	3-0 4/E/0 17:32	0-0 0/E/0 4:22	0-1 1/-2/0 1
11	at OTT	0-0 2/E/0 9:08	0-2 2/+1/0 25:21	COLUMBUS	HERSHEY	0-0 1/+1/0 22:20	0-2 0/+2/0 14:57	DND	0-0 1/-1/4 12
13	at STL	0-0 1/-1/0 11:34	0-2 4/E/0 33:48	COLUMBUS	HERSHEY	2-0 3/E/2 21:55	0-2 0/+2/0 14.37 0-1 4/E/0 22:23	0-0 1/-1/19 2:12	0-1 0/+4/2 1
3	at BUF	1-0 5/+1/0 11:20	1-0 3/+1/0 25:13	INJURED	HERSHEY	0-0 3/-1/0 17:28	0-0 4/-1/0 15:29	DND	0-0 2/-1/0 1
4	TB	0-1 2/+1/0 13:22	0-2 6/+2/2 23:51	INJURED	HERSHEY	2-0 3/+1/2 15:43	0-1 4/+1/2 17:50	DND	0-1 0/E/0 14
6	NYR	DND	0-0 3/E/0 26:42	INJURED	HERSHEY	0-0 1/E/0 20:13	0-1 0/+1/0 14:43	DND	DND
8	DAL	0-0 3/+1/0 8:08	0-1 4/+1/2 28:17	INJURED	HERSHEY	0-0 1/-1/0 20:41	0-0 7/E/0 19:53	DND	0-0 2/E/0 13
10	CAR	0-0 0/E/0 11:00	2-0 4/-1/0 26:22	INJURED	HERSHEY	0-0 4/-2/0 17:29	0-1 5/E/0 18:58	DND	0-1 1/E/0 14
12	TB	DND	0-1 2/-2/0 25:37	INJURED	HERSHEY	0-1 2/E/0 16:55	1-0 5/-1/0 19:56	DND	0-0 2/E/0 1
14	at CHI	0-0 1/E/0 11:24	0-2 1/+2/0 30:23	INJURED	HERSHEY	0-0 4/E/0 17:55	1-0 5/+1/0 23:09	DND	DND
16	at FLA	0-0 0/E/0 1:05	0-1 1/E/2 23:07	INJURED	HERSHEY	0-1 2/E/0 15:11	2-1 8/E/0 18:30	0-0 1/E/0 9:17	1-2 6/+1/0 1
18 20	at CAR	INJURED INJURED	0-0 0/-1/0 26:26 0-0 1/E/2 24:36	INJURED INJURED	HERSHEY	0-0 2/E/4 14:56	0-1 5/+1/0 19:25	DND DND	0-1 0/+1/0 1
20 24	at TB PIT	INJURED	0-0 1/E/2 24:36 0-1 1/+3/0 25:02	INJURED	HERSHEY HERSHEY	0-0 0/+1/0 16:46 1-0 5/+1/0 17:38	0-1 2/+1/0 18:16 INJURED	0-0 0/-1/0 6:40	0-1 2/+1/0 1 0-0 2/E/0 1
24 25	at CAR	INJURED	0-1 1/+3/0 25:02 0-0 3/E/0 26:15	INJURED	HERSHEY	0-0 0/E/0 17:56	INJURED	0-0 0/-1/0 6:40 0-0 3/E/0 6:59	0-0 2/E/0 14 0-1 1/+1/0 1
28	CGY	INJURED	0-0 1/E/2 28:08	INJURED	HERSHEY	0-1 2/-1/0 20:47	INJURED	0-0 3/E/0 0.39	INJURED
30	OTT	INJURED	1-0 4/+1/0 31:44	INJURED	HERSHEY	0-0 1/E/0 16:24	INJURED	0-0 0/E/0 7:52	INJURED
1	ATL	INJURED	0-1 2/+1/0 24:20	INJURED	HERSHEY	0-0 1/-1/0 17:52	0-0 3/E/0 18:12	DND	INJURED
3	at CBJ	INJURED	1-0 4/E/0 24:25	INJURED	HERSHEY	0-1 1/-1/0 17:33	0-1 2/+1/0 17:24	0-0 0/E/0 8:27	INJURED
5	BOS	INJURED	DND	INJURED	HERSHEY	1-1 2/+1/0 17:06	1-0 2/E/2 17:14	DND	INJURED
6	at PIT	INJURED	DND	INJURED	HERSHEY	1-0 4/+2/2 17:33	0-0 1/+1/0 17:37	0-1 1/+1/0 8:33	INJURED
		0-0 2/E/0 10:23	0-1 3/+2/0 25:00	INJURED	HERSHEY	DND	0-0 2/-1/0 18:03	0-0 2/E/0 8:53	0-0 4/-1/2 15

Goals-Assists Shots/Rating/PIM Time on Ice DND-Did Not Dress



2009-10 GAME-BY-GAME STATISTICS

ate ct. 1	Opp. at BOS	Morrisonn-26 0-0 1/E/0 19:52	Nylander-92 DND	Ovechkin-8 2-1 5/+2/2 20:14	Perreault-85 HERSHEY	Pothier-2 0-0 0/-1/0 16:15	Poti-3 0-1 2/+2/0 21:20	Schultz-55 DND	Semin-28 0-2 4/+1/0 18:
ct. 3	TOR	0-0 1/E/0 19:52 0-0 0/E/0 18:01	DND	1-2 5/+2/2 22:12	HERSHEY	0-0 1/E/0 14:40	0-0 0/+1/0 21:07	DND	2-1 4/+1/0 19:
ct. 6	at PHI	0-1 0/+2/0 17:43	DND	2-1 7/+2/0 22:54	HERSHEY	DND	0-0 0/-2/0 23:26	0-0 0/+1/0 15:05	2-0 5/E/2 21:0
ct. 8	NYR	0-0 1/E/0 15:05	DND	0-0 9/-1/0 24:57	HERSHEY	0-1 2/+1/ 0 17:09	0-0 0/-1/0 18:57	0-0 0/-1/2 15:40	1-1 3/E/0 21:4
ct. 10	at DET	0-0 0/E/0 16:28	DND	0-1 9/E/0 22:57	HERSHEY	0-0 1/-1/0 17:31	0-1 0/+1/0 18:58	DND	0-0 2/E/4 18:5
ct. 12	NJ	0-0 1/-1/0 19:46	DND	0-2 7/+2/0 24:31	HERSHEY	0-0 0/E/2 13:47	0-0 2/-1/0 29:29	DND	0-0 1/-2/0 19:
ct. 15	SJ	0-0 0/E/4 16:24	DND	2-0 13/+2/0 20:53	HERSHEY	0-0 1/+1/0 15:00	0-0 1/+1/0 20:50	0-0 0/+1/0 17:05	1-0 6/E/0 20:4
ct. 17 ct. 22	NSH at ATL	INJURED	DND G RAPIDS	2-0 6/E/0 22:43 0-0 4/E/2 24:38	HERSHEY HERSHEY	0-0 0/-1/2 16:06 0-0 1/+1/0 13:27	0-0 1/+1/0 23:25 0-0 0/+1/0 23:46	0-0 0/-1/0 20:45 1-2 1/+3/2 17:08	0-0 4/E/0 19: INJURED
ot. 22 ot. 24	at NYI	0-0 1/+1/2 16:00 0-1 0/E/2 17:10	G RAPIDS G RAPIDS	0-0 4/E/2 24:38	HERSHEY	0-0 1/+1/0 13:27 0-0 0/E/0 17:16	0-0 0/+1/0 23:46	0-1 1/+1/0 17:52	INJURED INJURED
ot. 27	PHI	0-0 2/+1/0 17:49	G RAPIDS	2-0 5/+3/0 21:00	HERSHEY	0-0 0/E/0 17:16 0-0 0/E/0 15:49	0-0 1/+1/0 23:19	0-1 3/+1/2 17:50	1-2 4/+3/0 18:
ct. 29	at ATL	0-0 1/-1/0 15:43	G RAPIDS	2-1 6/E/0 19:23	HERSHEY	0-0 0/E/0 13:47 0-0 1/E/0 20:11	0-0 1/+1/0 23:17	0-0 1/E/0 20:36	0-0 0/E/0 17:3
ct. 30	NYI	0-0 0/-2/2 14:43	G RAPIDS	1-0 7/-1/0 25:51	HERSHEY	0-0 2/E/0 17:20	0-0 0/-1/0 18:14	0-0 1/E/0 19:22	0-0 4/E/0 22:0
ov. 1	CBJ	0-0 1/-1/0 17:08	G RAPIDS	0-0 1/E/4 7:43	HERSHEY	0-0 1/+1/2 16:39	0-1 2/E/0 26:33	0-0 1/E/2 18:39	0-2 6/E/0 19:4
ov. 4	at NJ	0-0 0/-1/0 17:38	DND	INJURED	0-2 2/+2/0 10:30	DND	0-0 0/E/0 20:27	0-0 1/+1/0 22:05	0-0 3/-1/6 17:
ov. 6	at FLA	0-0 0/E/15 17:23	DND	INJURED	0-0 0/+1/0 13:17	1-2 3/+3/0 25:20	0-0 0/E/0 28:42	0-0 0/+1/0 7:27	0-0 1/E/0 19:
ov. 7	FLA	0-1 0/+2/0 19:30	DND	INJURED	1-0 2/E/0 10:26	0-1 1/+3/0 19:50	0-1 0/+3/0 24:34	INJURED	0-0 2/E/4 19:
ov. 11	NYI MIN	0-0 1/E/0 21:38 0-0 0/-1/0 15:22	DND DND	INJURED INJURED	0-0 0/+1/0 9:41 0-1 1/+1/0 9:05	0-0 2/E/0 19:47	0-0 1/-1/0 22:45 0-0 1/+1/0 20:32	INJURED DND	2-0 11/E/0 19 0-0 4/+1/0 21:
ov. 13 ov. 14	at NJ	0-0 0/-1/0 15:22	DND	INJURED	1-0 4/E/0 13:09	1-0 3/+1/0 19:24 0-0 2/-1/0 18:22	0-0 1/-2/0 20:32	0-0 0/-1/0 15:53	0-0 3/-2/0 17:
ov. 17	at NYR	0-0 0/-1/2 17:20	DND	1-0 1/-1/0 19:23	0-0 1/E/0 8:50	1-0 2/+1/2 18:36	0-0 1/-2/0 20:24 0-0 0/E/0 21:45	0-0 0/E/0 20:19	INJURED
ov. 20	MTL	INJURED	DND	0-0 5/E/0 23:26	0-1 2/+1/2 13:33	0-0 1/E/0 16:34	0-0 0/-1/0 9:59	0-0 3/E/0 19:07	INJURED
ov. 21	at TOR	INJURED	DND	1-0 6/+1/0 26:38	0-0 0/E/0 11:47	0-0 3/E/0 21:33	INJURED	0-0 1/+1/0 22:20	INJURED
ov. 23	at OTT	INJURED	DND	0-1 3/E/2 21:56	0-0 1/E/0 13:11	0-1 2/E/0 23:17	INJURED	0-0 0/-1/0 21:24	INJURED
ov. 25	BUF	INJURED	DND	1-0 3/+1/15 15:25	0-0 0/E/0 10:12	0-0 2/E/0 17:02	INJURED	0-1 1/+2/0 21:41	INJURED
ov. 28	at MTL	INJURED	DND	1-1 8/+1/0 25:32	0-0 1/E/0 12:51	0-0 0/+1/0 20:38	INJURED	0-0 0/+1/0 19:52	INJURED
ov. 30	at CAR	INJURED	DND	0-1 1/+1/15 3:08	0-0 0/E/2 8:41	0-0 3/+2/0 19:13	INJURED	0-0 1/E/0 17:55	INJURED
ec. 3	FLA	INJURED	DND	SUSPENDED	0-0 2/E/0 11:46	0-0 3/E/2 19:12	INJURED	0-0 0/+1/0 19:05	2-2 5/+1/0 21
ec. 5	at PHI at TB	INJURED 0-0 1/+1/0 16:05	DND DND	SUSPENDED	0-0 3/-1/0 14:56	DND 0-0 2/E/0 18:06	0-2 0/E/0 20:53 0-0 4/+1/0 18:25	0-0 0/+2/0 17:35	0-2 3/+1/0 16 0-2 7/+1/2 21
ec. 7 ec. 9	at BUF	0-0 1/+1/0 16:05	DND	2-0 7/+1/0 22:02 0-0 6/-1/2 23:58	0-0 1/E/0 10:15 ILLNESS	0-0 2/E/0 18:06 0-0 0/E/0 9:59	0-0 4/+1/0 18:25	0-0 1/+1/2 19:13 0-0 1/E/0 25:12	0-2 //+ //2 21 0-0 1/E/0 21:
ec. 11	CAR	0-0 0/E/0 17:55	DND	0-2 6/+3/0 23:36	0-1 3/-1/0 10:20	INJURED	0-0 3/-1/0 18:37	0-0 1/E/0 23.12	2-0 7/+2/0 20
ec. 12	at TOR	0-0 0/-1/0 20:06	DND	1-2 4/E/0 21:26	0-0 0/E/0 10:29	INJURED	0-0 5/-1/0 22:12	0-0 2/E/0 18:21	0-1 6/+1/0 22
ec. 15	at COL	0-0 0/+1/0 4:12	G RAPIDS	0-1 2/+1/0 19:12	HERSHEY	INJURED	0-1 1/+2/2 25:59	0-0 0/E/2 22:43	0-0 1/E/2 13:
ec. 18	at VAN	0-0 1/E/0 15:09	G RAPIDS	0-0 3/-1/0 24:23	HERSHEY	INJURED	0-0 1/+1/4 18:23	0-0 0/E/0 20:19	1-0 7/+1/0 18
ec. 19	at EDM	INJURED	G RAPIDS	2-1 9/+1/0 23:28	HERSHEY	INJURED	0-0 0/E/2 19:39	0-2 0/+1/0 18:59	0-0 3/+1/0 19
ec. 23	BUF	0-0 0/+1/0 17:02	G RAPIDS	1-2 5/+1/0 20:54	HERSHEY	INJURED	0-0 0/-1/0 19:05	0-0 0/+1/0 18:59	0-2 5/+1/2 20
ec. 26	NJ	0-0 0/+2/2 18:21	G RAPIDS	1-2 5/+3/0 18:58	HERSHEY	INJURED	INJURED	0-0 2/E/2 19:01	0-1 5/+3/2 16
ec. 28	CAR	0-0 0/E/0 16:45	G RAPIDS	0-2 8/-2/0 24:56	HERSHEY	INJURED	INJURED	0-0 1/-1/0 16:34	0-0 1/-3/0 20
ec. 30	at SJ	0-0 0/E/0 18:35	G RAPIDS	1-0 3/E/2 23:06	HERSHEY	INJURED	0-1 2/+1/0 19:05	0-0 1/E/0 18:41	0-0 3/+1/0 19
ın. 2 ın. 5	at LA MTL	0-0 0/E/0 14:24 0-0 1/+1/0 17:02	G RAPIDS G RAPIDS	0-0 7/-1/2 26:47 0-0 3/E/0 23:05	HERSHEY HERSHEY	INJURED INJURED	0-1 0/E/0 17:55 0-1 2/+1/2 21:30	0-0 1/E/0 20:15 0-0 1/+2/0 19:03	0-0 6/-1/2 22: 2-0 8/+1/0 17
in. 3 in. 7	OTT	0-1 0/+1/0 15:07	G RAPIDS	1-2 10/+4/2 20:09	HERSHEY	0-0 2/E/0 20:09	0-1 1/+1/2 18:46	0-0 1/+2/0 19:03	0-0 4/-1/0 18:
ın. 9	at ATL	0-0 1/E/0 20:08	G RAPIDS	0-1 6/+2/2 17:44	HERSHEY	0-1 4/E/0 19:46	1-2 3/+2/0 21:46	0-2 3/+5/0 26:10	2-1 4/+2/0 16
ın. 12	at TB	0-0 0/-3/0 14:31	G RAPIDS	0-2 3/-1/6 21:37	HERSHEY	0-0 2/E/0 16:17	0-0 1/+2/2 20:57	0-1 0/+2/0 23:44	1-1 4/-1/0 19:
ın. 13	at FLA	0-0 2/E/0 15:18	G RAPIDS	1-0 4/E/0 25:32	HERSHEY	1-0 1/+1/0 19:28	0-0 1/E/0 20:47	0-0 0/+1/0 24:56	0-0 5/+2/0 21
ın. 15	TOR	0-0 0/E/17 16:50	G RAPIDS	1-4 2/+3/0 17:50	HERSHEY	INJURED	1-0 2/+2/2 20:58	0-0 0/+1/0 20:36	0-2 1/+1/0 15
ın. 17	PHI	0-0 0/+2/2 20:13	G RAPIDS	1-1 4/+2/0 17:30	HERSHEY	INJURED	0-1 0/E/2 20:27	0-0 1/E/2 23:44	1-1 2/+2/0 15
ın. 19	DET	0-0 2/+1/0 16:47	G RAPIDS	0-1 0/-1/0 22:13	HERSHEY	INJURED	0-0 2/-1/0 23:26	0-0 0/E/0 19:22	0-1 2/-1/0 16
ın. 21	at PIT	0-2 1/+3/2 20:02	G RAPIDS	2-1 8/+2/0 20:49	HERSHEY	INJURED	0-0 0/E/0 22:27	0-0 0/-1/0 22:04	0-1 3/E/2 15:
ın. 23	PHX	0-1 0/+1/2 15:58	G RAPIDS	1-1 6/+1/0 22:56	HERSHEY	INJURED	0-0 0/+1/0 21:58	0-0 0/-2/2 16:50	1-3 2/+2/2 15
ın. 26 ın. 27	at NYI ANA	0-0 0/E/0 21:59 1-1 2/E/0 18:01	G RAPIDS G RAPIDS	0-0 10/E/0 20:51 1-2 4/+2/0 20:56	HERSHEY HERSHEY	INJURED 0-0 3/E/0 18:20	0-0 0/+3/0 21:28 0-0 2/+1/4 20:45	0-0 1/+2/0 19:28 0-1 1/+2/0 17:27	2-0 3/+3/2 17
ın. 27	FLA	0-0 1/E/0 21:34	G RAPIDS G RAPIDS	0-1 5/+2/0 17:27	HERSHEY	0-0 3/E/0 18:20	0-0 2/+1/4 20:45	1-0 1/+1/0 19:24	2-0 6/E/2 16: 0-1 3/+1/2 19
n. 31	TB	0-0 1/E/0 21:54 0-0 0/E/0 18:51	JOKERIT	1-1 6/+1/0 20:35	HERSHEY	0-0 1/E/0 18:25	0-1 1/E/0 23:11	0-0 0/+2/0 18:06	0-1 3/+1/2 13 0-1 1/E/0 17:
b. 2	at BOS	0-0 1/E/0 17:46	JOKERIT	1-0 2/+1/2 21:20	HERSHEY	0-0 1/E/0 10:25	0-2 3/+4/0 21:11	0-0 0/+1/0 20:23	0-1 4/+1/6 16
b. 4	at NYR	0-0 0/+1/2 16:11	JOKERIT	2-1 5/+1/0 24:40	HERSHEY	0-0 0/+1/0 18:35	1-0 3/E/0 26:36	0-0 0/+1/0 17:23	0-0 5/E/2 20
b. 5	ATL	0-1 0/E/0 16:36	JOKERIT	1-1 5/+1/0 21:27	HERSHEY	DND	0-0 2/+1/0 23:27	0-0 0/+2/2 17:39	1-1 5/E/0 20
b. 7	PIT	0-0 0/-1/0 19:14	JOKERIT	3-1 6/+3/2 25:36	HERSHEY	0-0 3/E/0 15:55	0-1 0/-1/2 20:40	0-1 0/+3/2 20:46	0-0 5/+1/4 19
b. 10	at MTL	0-0 1/+1/0 18:24	JOKERIT	0-2 8/+1/0 29:30	HERSHEY	0-0 0/-1/0 21:39	0-0 0/-2/0 14:09	0-0 0/E/2 23:03	0-1 2/-1/2 19
b. 11	at OTT	INJURED	JOKERIT	0-1 1/+1/2 27:42	HERSHEY	0-0 0/E/0 20:00	INJURED	1-0 1/+1/0 20:14	3-1 9/+2/0 18
b. 13	at STL	0-0 0/E/0 17:50	JOKERIT	0-0 8/E/0 25:20	HERSHEY	0-0 0/-1/0 17:17	INJURED	0-0 0/-1/0 24:01	1-1 5/+1/0 21
ar. 3	at BUF	0-0 1/+2/2 17:38	JOKERIT	0-0 4/E/0 18:42	HERSHEY	CAROLINA	0-0 2/+1/0 20:49	0-2 0/E/2 18:26	0-0 2/E/0 17
ar. 4 ar. 6	TB NYR	0-0 0/+2/0 16:38 0-0 0/+1/0 14:55	JOKERIT JOKERIT	0-1 3/E/0 18:36 0-0 7/E/0 23:27	HERSHEY HERSHEY	CAROLINA CAROLINA	0-0 0/-1/2 21:18 0-0 1/E/2 18:32	0-0 1/+2/2 20:13 0-0 1/E/0 22:14	0-0 2/-1/0 19 0-1 3/+1/0 18
ar. 8	DAL	DND	JOKERIT	2-0 10/E/0 26:00	HERSHEY	CAROLINA	1-0 2/+2/0 24:11	0-0 1/E/0 22:14	0-1 3/+1/0 18
ar. 10	CAR	0-0 0/+1/0 18:59	JOKERIT	0-2 5/-1/0 21:23	HERSHEY	CAROLINA	0-0 0/E/0 22:58	0-0 0/-1/0 21:31	1-0 5/+1/2 18
ar. 12	TB	0-0 1/-2/0 19:08	JOKERIT	0-2 1/-1/0 22:32	HERSHEY	CAROLINA	0-0 0/E/0 18:38	DND	0-0 1/-2/0 20
ar. 14	at CHI	0-0 1/E/0 18:36	JOKERIT	0-0 1/E/15 4:50	HERSHEY	CAROLINA	0-0 2/E/0 23:00	0-0 0/E/0 19:03	0-0 2/+1/4 2
ar. 16	at FLA	0-2 0/+1/2 19:13	JOKERIT	SUSPENDED	HERSHEY	CAROLINA	DND	0-0 1/E/0 19:44	1-1 2/E/2 16:
r. 18	at CAR	0-0 0/-1/4 18:07	JOKERIT	SUSPENDED	HERSHEY	CAROLINA	0-0 0/+1/2 23:20	0-0 0/-1/0 19:55	0-0 3/E/0 19
ar. 20	at TB	0-0 1/+1/0 18:13	JOKERIT	1-0 7/+1/0 22:52	HERSHEY	CAROLINA	0-0 0/+1/2 22:55	0-0 1/E/0 19:06	1-0 5/+1/0 16
ar. 24	PIT	0-0 0/-1/0 20:18	JOKERIT	0-1 4/+2/0 22:52	HERSHEY	CAROLINA	0-0 1/E/2 23:31	0-0 1/+1/2 22:06	1-0 2/+1/2 19
ar. 25	at CAR	DND	JOKERIT	0-0 6/E/2 22:53	HERSHEY	CAROLINA	0-0 1/+1/2 23:54	DND	1-0 5/+1/2 1
ar. 28	CGY	INJURED	JOKERIT	1-1 7/-1/0 26:32	1-0 3/-1/0 12:47	CAROLINA	0-0 1/-2/0 19:13	0-1 1/E/0 17:57	0-1 3/E/0 20
ar. 30	OTT	0-0 0/-1/0 18:55 0-0 0/E/2 16:12	JOKERIT	0-1 5/E/0 28:28	1-0 1/+1/2 9:34	CAROLINA	0-1 0/+1/0 21:46 0-0 0/E/0 18:16	0-0 2/+1/0 21:15 0-0 0/E/0 22:28	2-0 4/E/2 24
or. 1	ATL at CBJ	0-0 0/E/2 16:12 0-0 1/E/2 15:35	JOKERIT JOKERIT	0-1 5/E/2 19:49 0-0 2/-2/0 23:50	0-0 0/E/0 11:31 HERSHEY	CAROLINA CAROLINA	0-0 0/E/0 18:16 0-0 1/+1/0 19:57	0-0 0/E/0 22:28 0-0 0/E/0 17:26	0-0 1/+1/2 19 1-0 3/+1/0 18
		0-0 11212 10.00	JUNERII						
r. 3		0-0.0/-1/2.10-5/	IOKERIT	N-2 6/+1/N 1Q·1/I	HERSHEV	CAROLINIA	[]-[] []/+ [/I] / \(\cdot\) \(\cdot\)	(I=() ()/+ 1/() / //5 <	()_ 1/F/N 19:
or. 3 or. 5 or. 6	BOS at PIT	0-0 0/-1/2 19:54 0-0 1/-2/0 22:45	JOKERIT JOKERIT	0-2 6/+1/0 18:14 2-0 4/+1/2 19:22	HERSHEY HERSHEY	CAROLINA CAROLINA	0-0 0/+1/0 23:23 0-0 1/+2/0 24:55	0-0 0/+1/0 22:53 0-2 0/+5/0 25:00	0-1 1/E/0 18: 1-1 3/E/0 18:

Goals-Assists Shots/Rating/PIM Time on Ice DND-Did Not Dress



2009-10 GAME-BY-GAME STATISTICS

Date	Opp.	Sloan-89	Steckel-39	Walker-24	Wilson-57
Oct. 1 Oct. 3	at BOS TOR	DND DND	0-0 1/-1/0 14:10 0-0 0/-1/0 13:46	CAROLINA CAROLINA	HERSHEY HERSHEY
Oct. 6	at PHI	DND	0-0 0/-1/0 13:46	CAROLINA	HERSHEY
Oct. 8	NYR	0-1 0/E/0 7:22	0-0 1/-1/0 12:11	CAROLINA	HERSHEY
Oct. 10	at DET	0-0 1/-1/0 18:33	0-0 1/E/0 12:43	CAROLINA	HERSHEY
Oct. 12	NJ	DND	0-0 2/E/0 14:25	CAROLINA	HERSHEY
Oct. 15	SJ	DND	0-0 1/+1/0 12:02	CAROLINA	HERSHEY
Oct. 17	NSH	0-0 1/-1/0 16:50	0-0 2/E/0 17:02	CAROLINA	HERSHEY
Oct. 22	at ATL	DND	0-1 1/+1/0 15:13	CAROLINA	HERSHEY
Oct. 24	at NYI	DND	0-0 2/+1/0 13:44	CAROLINA	HERSHEY
Oct. 27	PHI	0-0 1/E/2 8:00	0-0 4/E/0 16:40	CAROLINA	HERSHEY
Oct. 29	at ATL	0-0 1/E/2 8:51	0-0 1/E/0 15:36	CAROLINA	HERSHEY
Oct. 30	NYI	0-0 0/-1/0 6:37	0-0 1/-1/0 10:46	CAROLINA	HERSHEY
Nov. 1 Nov. 4	CBJ at NJ	DND 1.0.2/.1/0.10.42	0-1 0/+1/2 16:16 0-0 0/E/0 15:23	CAROLINA	HERSHEY HERSHEY
Nov. 6	at FLA	1-0 3/+1/0 10:42 1-0 1/+3/0 18:25	0-0 0/E/0 15:23 0-0 2/E/0 13:14	CAROLINA CAROLINA	HERSHEY
Nov. 7	FLA	0-0 2/-2/0 19:46	0-0 2/E/0 13:14 0-0 2/E/0 12:28	CAROLINA	HERSHEY
Nov. 11	NYI	DND	0-0 1/E/2 13:12	CAROLINA	HERSHEY
Nov. 13	MIN	0-0 1/E/0 21:19	0-0 4/E/0 13:15	CAROLINA	HERSHEY
Nov. 14	at NJ	0-0 0/E/0 21:14	0-0 0/E/0 12:03	CAROLINA	HERSHEY
Nov. 17	at NYR	DND	0-0 3/E/0 16:51	CAROLINA	HERSHEY
Nov. 20	MTL	0-0 1/E/0 16:28	0-0 1/+1/0 11:13	CAROLINA	HERSHEY
Nov. 21	at TOR	0-0 0/-1/2 14:10	0-0 1/E/0 15:39	CAROLINA	HERSHEY
Nov. 23	at OTT	0-0 0/+2/0 13:53	0-0 2/-1/0 12:39	CAROLINA	HERSHEY
Nov. 25	BUF	0-0 1/E/0 8:46	0-0 1/+1/0 13:58	CAROLINA	HERSHEY
Nov. 28	at MTL	DND	0-0 1/-1/0 11:25	CAROLINA	HERSHEY
Nov. 30	at CAR	0-0 0/E/2 8:00	0-0 1/-1/0 13:42	CAROLINA	HERSHEY
Dec. 3	FLA et DIII	0-0 2/-1/2 7:08	0-0 3/-1/0 12:02	CAROLINA	HERSHEY
Dec. 5	at PHI	0-0 0/E/2 13:22	1-0 1/+1/0 12:20	CAROLINA	HERSHEY
Dec. 7 Dec. 9	at TB at BUF	0-0 0/E/0 8:53 0-0 0/-1/2 4:20	0-0 1/E/0 13:32 0-0 0/-1/0 6:46	CAROLINA CAROLINA	HERSHEY HERSHEY
Dec. 9	CAR	DND	0-0 1/E/0 10:54	CAROLINA	HERSHEY
Dec. 11	at TOR	DND	0-0 0/-1/0 9:14	CAROLINA	HERSHEY
Dec. 15	at COL	DND	1-0 1/+2/0 14:51	CAROLINA	0-2 1/+2/0 11:15
Dec. 18	at VAN	DND	0-0 3/+1/0 11:17	CAROLINA	0-0 0/-1/0 8:08
Dec. 19	at EDM	0-1 2/+1/0 14:39	0-0 0/E/0 11:43	CAROLINA	DND
Dec. 23	BUF	DND	0-0 1/-1/0 12:54	CAROLINA	HERSHEY
Dec. 26	NJ	DND	0-1 5/+1/0 12:47	CAROLINA	HERSHEY
Dec. 28	CAR	0-0 0/-1/0 14:28	0-0 2/E/0 14:17	CAROLINA	HERSHEY
Dec. 30	at SJ	DND	0-0 0/E/0 12:24	CAROLINA	HERSHEY
Jan. 2	at LA	DND	0-0 0/E/2 11:36	CAROLINA	HERSHEY
Jan. 5	MTL	DND	0-0 1/E/0 12:09	CAROLINA	HERSHEY
Jan. 7	OTT	DND	0-1 1/+1/0 9:35	CAROLINA	HERSHEY
Jan. 9	at ATL	DND	1-0 2/+1/0 11:28	CAROLINA	HERSHEY
Jan. 12	at TB	0-0 1/E/0 16:33	0-0 1/E/5 11:39	CAROLINA	HERSHEY
Jan. 13	at FLA	0-0 0/E/0 19:34 0-0 0/+1/0 13:13	0-0 3/E/2 6:34 0-0 1/E/0 11:19	CAROLINA	HERSHEY
Jan. 15 Jan. 17	TOR PHI	0-0 0/+1/0 13:13 0-0 1/E/4 15:51	0-0 1/E/0 11:19	CAROLINA CAROLINA	HERSHEY HERSHEY
Jan. 17	DET	0-0 0/-1/0 16:29	1-0 2/+2/0 15:44	CAROLINA	HERSHEY
Jan. 21	at PIT	0-0 2/-1/0 16:32	0-1 2/+1/0 12:11	CAROLINA	HERSHEY
Jan. 23	PHX	DND	0-0 2/E/0 12:05	CAROLINA	HERSHEY
Jan. 26	at NYI	DND	0-0 1/E/0 11:50	CAROLINA	HERSHEY
Jan. 27	ANA	DND	0-0 2/E/0 10:51	CAROLINA	HERSHEY
Jan. 29	FLA	DND	0-0 2/-1/0 11:40	CAROLINA	HERSHEY
Jan. 31	TB	0-0 2/+1/0 16:30	0-0 0/E/0 13:25	CAROLINA	HERSHEY
Feb. 2	at BOS	0-0 0/E/0 18:03	0-0 0/+1/0 12:50	CAROLINA	HERSHEY
Feb. 4	at NYR	0-0 2/+1/0 14:01	0-1 0/+1/0 10:28	CAROLINA	HERSHEY
Feb. 5	ATL	DND	0-0 1/E/2 11:33	CAROLINA	HERSHEY
Feb. 7	PIT	0-0 2/-1/0 15:27	0-0 0/E/0 10:01	CAROLINA	HERSHEY
Feb. 10	at MTL	DND	0-0 0/E/0 7:18	CAROLINA	HERSHEY
Feb. 11	at OTT	0-0 1/E/0 14:18	0-0 0/E/0 10:58	CAROLINA	HERSHEY
Feb. 13 Mar. 3	at STL at BUF	DND	0-0 2/E/2 11:43	CAROLINA	HERSHEY
Mar. 4	TB	ILLNESS DND	0-0 0/+1/0 12:35 DND	DND 2-0 3/+2/0 7:33	HERSHEY HERSHEY
Mar. 6	NYR	DND	0-0 1/E/0 10:27	0-0 0/E/0 10:01	HERSHEY
Mar. 8	DAL	DND	0-1 2/+1/0 9:38	DND	HERSHEY
Mar. 10	CAR	DND	0-0 2/E/2 10:28	0-0 0/E/2 9:47	HERSHEY
Mar. 12	TB	0-0 1/E/0 15:52	0-0 0/-1/0 7:56	0-0 1/-1/0 8:35	HERSHEY
Mar. 14	at CHI	DND	0-1 1/E/0 15:54	DND	HERSHEY
Mar. 16	at FLA	0-1 1/+1/0 17:27	DND	DND	HERSHEY
Mar. 18	at CAR	DND	0-0 0/+1/0 12:45	0-1 3/+1/0 9:35	HERSHEY
Mar. 20	at TB	DND	0-1 1/+1/0 13:14	0-0 2/-1/5 4:28	HERSHEY
Mar. 24	PIT	DND	0-0 0/-2/0 10:25	INJURED	HERSHEY
Mar. 25	at CAR	0-0 2/E/0 16:51	0-0 0/E/0 11:25	INJURED	HERSHEY
Mar. 28	CGY	DND	1-0 2/-1/0 9:43	INJURED	HERSHEY
Mar. 30	OTT	DND	0-0 0/E/0 13:21	INJURED	HERSHEY
Apr. 1	ATL at CR I	DND 0.1.0/E/2.15:42	0-1 0/+1/0 13:12	INJURED	HERSHEY
Apr. 3	at CBJ	0-1 0/E/2 15:42	0-0 1/E/0 12:08	INJURED	HERSHEY
Apr. 5	BOS at PIT	0-0 1/E/2 14:10 0-0 1/+1/0 23:23	0-0 1/-1/0 14:00 0-1 0/+1/0 13:16	0-0 1/E/0 10:35 DND	HERSHEY HERSHEY
<u>Apr. 6</u> Apr. 9	ATL	0-0 1/+1/0 23:23	DND	0-0 1/E/2 9:43	HERSHEY
	BOS	INJURED		0-0 1/E/2 9.43 0-0 2/E/0 12:24	HERSHEY
Apr. 11	DUS	INJUKED	0-0 0/-1/0 11:28	U-U Z/E/U 12:24	HEKSHEY

Goals-Assists Shots/Rating/PIM Time on Ice DND-Did Not Dress



2009-10 JOSE THEODORE GAME-BY-GAME STATISTICS

GM	Date	Орр.	GP	GS	w	L	ОТ	MIN	GA	sv	SO	PIM	A	GAA	Sv. %	NOTES
1	Oct. 1 Oct. 3	at BOS TOR		1	1	0	0	60	1	19	0	0	0	1.00	0.950	NOTES
2	Oct. 6	at PHI	1	0	0	0	1	30	2	14	0	0	0	4.00	0.875	
4	Oct. 8	NYR	1	1	0	1	0	58	4	25	0	0	0	4.14	0.862	
5	Oct. 10	at DET	1	1	0	1	0	59	3	34	0	0	0	3.05	0.919	
6	Oct. 12	NJ	1	1	0	0	1	65	2	27	0	0	0	1.85	0.931	
7	Oct. 15 Oct. 17	SJ	1	1	0	0	0	20	1	12	0	0	0	3.00	0.923	Injured; left after 1st period Injured
8 9	Oct. 17	NSH at ATL														injured
10	Oct. 24	at NYI	1	1	1	0	0	61	2	28	0	0	0	1.97	0.933	
11	Oct. 27	PHI	1	1	1	0	0	60	2	41	0	0	0	2.00	0.953	1st star
12	Oct. 29	at ATL														
13 14	Oct. 30 Nov. 1	NYI CBJ	1 1	1 1	0	0	1 1	61 62	4 5	26 27	0	0	0 0	3.93 4.84	0.867	
15 15	Nov. 1	at NJ	1	- 1	U	U	ı	02	3	21	U	U	U	4.04	0.844	
16	Nov. 6	at FLA	1	1	1	0	0	60	1	28	0	0	0	1.00	0.966	2nd star
17	Nov. 7	FLA	1	1	1	0	0	60	4	24	0	0	0	4.00	0.857	
18	Nov. 11	NYI	1	1	0	0	0	7	3	2	0	0	0	25.71	0.400	
19	Nov. 13	MIN	1	1	0	1	0	60	5	18	0	0	0	5.00	0.702	
<u>20</u> 21	Nov. 14 Nov. 17	at NJ at NYR			- 0		U	00	3	10	0	U	- 0	5.00	0.783	
22	Nov. 20	MTL														
23	Nov. 21	at TOR														
24	Nov. 23	at OTT														
<u>25</u> 26	Nov. 25 Nov. 28	BUF at MTL														
27	Nov. 30	at CAR	1	1	1	0	0	60	2	38	0	0	0	2.00	0.950	2nd star
28	Dec. 3	FLA	•			_	-		_	-	_	_	_			
29	Dec. 5	at PHI	1	1	1	0	0	60	2	34	0	0	0	2.00	0.944	
30	Dec. 7	at TB												2.22		
31 32	Dec. 9 Dec. 11	at BUF CAR	1 1	1 1	0 1	1 0	0 0	60 61	3	25 16	0	0	0 0	3.00 2.95	0.893 0.842	
33	Dec. 11	at TOR		,	'	U	U	01	3	10	U	U	U	2.93	0.042	
34	Dec. 15	at COL	1	1	1	0	0	60	1	27	0	0	0	1.00	0.964	
35	Dec. 18	at VAN	1	1_	0	1	0	59	3	17	0	0	0	3.05	0.850	
36	Dec. 19	at EDM														
37 38	Dec. 23 Dec. 26	BUF NJ														
39	Dec. 28	CAR	1	1	0	1	0	59	5	20	0	0	0	5.08	0.800	
40	Dec. 30	at SJ				-										
41	Jan. 2	at LA														
42	Jan. 5	MTL	1		4		0		0	24	0	0	0	2.00	0.000	
43 44	Jan. 7 Jan. 9	OTT at ATL	1	1	1	0	0	60	2	26	0	0	0	2.00	0.929	
45	Jan. 12	at TB	1	0	0	1	0	40	3	18	0	0	0	4.50	0.857	
46	Jan. 13	at FLA	1	0	1	0	0	35	0	15	0	0	0	0.00	1.000	
47	Jan. 15	TOR	1	1	1	0	0	60	1	28	0	0	0	1.00	0.966	3rd star
48	Jan. 17	PHI	1	1	1	0	0	60	3	30	0	0	0	3.00	0.909	1st stor
49 <u>50</u>	Jan. 19 Jan. 21	DET at PIT	1	1 1	1 1	0	0 0	60 60	2	44 35	0	0	1 0	2.00 3.00	0.957 0.921	1st star
51	Jan. 23	PHX						- 00		- 55				3.00	0.721	
52	Jan. 26	at NYI	1	1	1	0	0	40	2	18	0	0	0	3.00	0.900	
53	Jan. 27	ANA														Injured
54	Jan. 29 Jan. 31	FLA TB	1	1	1	0	0	60	2	25	0	0	0	2.00	0.926	
<u>55</u> 56	Feb. 2	at BOS		1	1	0	0	60	1	<u>25</u> 41	0	0	0	1.00	0.926	1st star; career-best win streak
57	Feb. 4	at NYR		1	1	0	0	60	5	33	0	0	0	5.00	0.868	9th straight win
58	Feb. 5	ATL														
59	Feb. 7	PIT	1	1	1	0	0	63	4	31	0	0	0	3.81	0.886	10th straight win; ties team record
<u>60</u> 61	Feb. 10 Feb. 11	at MTL at OTT	1	0	0	0	1	37	4	21	0	0	0	6.49	0.840	<u> </u>
62	Feb. 13	at STL	1	1	0	0	1	65	3	33	0	0	0	2.77	0.917	Lost in shootout
63	Mar. 3	at BUF	1	1	1	0	0	60	1	23	0	0	0	1.00	0.958	
64	Mar. 4	TB														
65	Mar. 6	NYR	1	1_	1	0	0	60	0	30	0	0	0	0.00	1.000	1st star
66 67	Mar. 8 Mar. 10	DAL CAR	1	1	1	0	0	63	3	28	0	0	0	2.86	0.903	
68	Mar. 12	TB	'	'	'	U	U	03	J	20	U	U	U	2.00	0.703	
69	Mar. 14	at CHI	1	1	1	0	0	63	3	20	0	0	0	2.86	0.870	
<u>70</u>	Mar. 16	at FLA	1	1	11	0	0	60	3	34	0	0	0	3.00	0.919	
71	Mar. 18	at CAR		4	4	0	0	/0	4	22	0	^	^	1.00	0.071	1et eter
72 73	Mar. 20 Mar. 24	at TB PIT	1 1	1 1	1 1	0	0	60 65	1 3	33 39	0	0	0 0	1.00 2.77	0.971 0.929	1st star 2nd star
73 74	Mar. 25	at CAR				U	v	00	J	37	U	U	U	2.11	0.727	Zilu Stal
<u>75</u>	Mar. 28	CGY	1	1	0	0	0	11	3	7	0	0	0	16.36	0.700	
76	Mar. 30	OTT	1	1	0	0	1	65	5	26	0	0	1	4.62	0.839	
77	Apr. 1	ATL		_	_	_	_	/ 0			_	_		0.00	0.044	1at atas
78 79	Apr. 3 Apr. 5	at CBJ BOS	1 1	1 1	1 1	0	0 0	60 61	2	34 28	0	0	0 0	2.00 1.97	0.944 0.933	1st star
80 80	Apr. 5 Apr. 6	at PIT	I	1	1	U	U	01	2	20	U	U	U	1.97	0.933	2nd star
81	Apr. 9	ATL	1	1	1	0	0	60	2	29	0	0	0	2.00	0.935	
82	Apr. 11	BOS														



2009-10 SEMYON VARLAMOV GAME-BY-GAME STATISTICS

GM	Date	Opp.	GP	GS	w	L	ОТ	MIN	GA	sv	so	PIM	Α	GAA	Sv. %	NOTES
<u>1</u>	Oct. 1 Oct. 3	at BOS TOR	1	1	1	0	0	60	4	27	0	0	0	4.00	0.871	
3	Oct. 6 Oct. 8	at PHI NYR	1	1	0	0	0	34	4	21	0	0	0	7.06	0.840	
4 5	Oct. 10	at DET														
6	Oct. 12	NJ	1	0	1	0	0	40	0	45	0	0	0	0.00	1.000	
7 8	Oct. 15 Oct. 17	SJ NSH	1 1	0 1	1 1	0	0	40 65	0 2	15 22	0	0	0	0.00 1.85	1.000 0.917	3rd star
9	Oct. 22	at ATL	1	1	1	0	0	60	4	22	0	0	1	4.00	0.846	
10 11	Oct. 24 Oct. 27	at NYI PHI														
12	Oct. 29	at ATL	1	1	1	0	0	60	3	38	0	0	0	3.00	0.927	3rd star
13 14	Oct. 30 Nov. 1	NYI CBJ														
<u>15</u>	Nov. 4	at NJ	1	1	0	1	0	59	3	29	0	0	0	3.05	0.906	
16 17	Nov. 6 Nov. 7	at FLA FLA														
18	Nov. 11	NYI	1	0	1	0	0	58	1	25	0	0	0	1.03	0.962	1st star
19 20	Nov. 13 Nov. 14	MIN at NJ	1	1	1	0	0	60	1	29	0	0	0	1.00	0.967	
21	Nov. 17	at NYR	1	1	1	0	0	60	2	18	0	0	0	2.00	0.900	
22	Nov. 20	MTL	1	1	0	0	1	/ -	1	20	0	0	0	0.00	0.074	Lookin aboutout And alon
23 24	Nov. 21 Nov. 23	at TOR at OTT	1 1	1 1	0	0	1 1	65 61	1 4	38 33	0	0 0	0	0.92 3.93	0.974 0.892	Lost in shootout; 3rd star
<u>25</u>	Nov. 25	BUF	1	1_	1_	0	0	60	0	25	1	0	0	0.00	1.000	1st star; 1st career shutout
26 27	Nov. 28 Nov. 30	at MTL at CAR	1	1	1	0	0	64	3	21	0	0	0	2.81	0.875	Won in shootout
28	Dec. 3	FLA	1	1	1	0	0	60	2	26	0	0	0	2.00	0.929	3rd star
29 30	Dec. 5 Dec. 7	at PHI at TB	1	1	1	0	0	60	0	26	1	0	0	0.00	1.000	1st star; 2nd career shutou
31	Dec. 9	at BUF														Injured
32 33	Dec. 11 Dec. 12	CAR at TOR														
34	Dec. 15	at COL														
35 36	Dec. 18 Dec. 19	at VAN at EDM														
37	Dec. 23	BUF														
38 39	Dec. 26 Dec. 28	NJ CAR														
40	Dec. 30	at SJ														Assigned to Hershey
41 42	Jan. 2 Jan. 5	at LA MTL														
43	Jan. 7	OTT														
44	Jan. 9	at ATL														
45 46	Jan. 12 Jan. 13	at TB at FLA														_
47	Jan. 15	TOR														
48 49	Jan. 17 Jan. 19	PHI DET														
50	Jan. 21	at PIT														
51 52	Jan. 23 Jan. 26	PHX at NYI														
53	Jan. 27	ANA														
54 <u>55</u>	Jan. 29 Jan. 31	FLA TB														
56	Feb. 2	at BOS														
57 58	Feb. 4 Feb. 5	at NYR ATL														
59	Feb. 7	PIT														
60 61	Feb. 10 Feb. 11	at MTL at OTT	1	1	0	1	0	59	6	22	0	0	0	6.10	0.786	Recalled from Hershey
62	Feb. 13	at STL	'	Į.	U		U	37	U	22	U	U	U	0.10	0.700	
63 64	Mar. 3 Mar. 4	at BUF TB	1	1	1	0	0	60	4	25	0	0	0	4.00	0.862	
65 65	Mar. 6	NYR						00						4.00	0.002	
66	Mar. 8	DAL	1	1	0	0	1	65	3	23	0	0	0	2.77	0.885	
67 68	Mar. 10 Mar. 12	CAR TB	1	1	0	1	0	59	3	24	0	0	0	3.05	0.889	
69	Mar. 14	at CHI														
70 71	Mar. 16 Mar. 18	at FLA at CAR	1	1	0	0	1	63	4	25	0	0	0	3.81	0.862	
72	Mar. 20	at TB														
73 74	Mar. 24 Mar. 25	PIT at CAR	1	1	0	0	1	65	2	29	0	0	0	1.85	0.935	
75	Mar. 28	CGY	1	0	0	1	0	48	2	10	0	0	0	2.50	0.833	
76 77	Mar. 30 Apr. 1	OTT ATL	1	1	1	0	0	60	1	19	0	0	0	1.00	0.950	
78	Apr. 3	at CBJ	'	'	1	J	J	00	1	17	U	J	U	1.00	0.750	
79 80	Apr. 5	BOS at PIT	1	1	1	0	0	40	3	26	0	0	0	3.00	0.897	
80 81	Apr. 6 Apr. 9	ATL	<u> </u>			U	U	60			U	U	U	3.00	U.89 <i>1</i>	
82	Apr. 11	BOS	1	1	0	0	1	65	3	35	0	0	0	2.77	0.921	



2009-10 MICHAL NEUVIRTH GAME-BY-GAME STATISTICS

GM 1	Date Oct 1	Opp.	GP	GS	W	L	ОТ	MIN	GA	SV	S0	PIM	A	GAA	Sv. %	NOTES
2																
3																
4	Oct 1 aiBOS Oct 3 TOR Oct 6 aiPHI Oct 8 NYR Oct 10 aiDET Oct 15 SJ Oct 17 NSH Oct 22 aiATL Oct 12 NJ Oct 27 PHI Oct 29 aiATL Oct 20 aiA															
5	Oct. 10	at DET														
6																
7																
8																
9 <u>10</u>																
11																
12																
13																
14	Nov. 1	CBJ														
<u>15</u>	Nov. 4															
16																
17																
18																
19 20																
21																Recalled from Hershey
22			1	1	0	1	0	59	3	19	0	0	0	3.05	.864	rtodanou nom moronoj
23																Assigned to Hershey
24	Nov. 23	at OTT														
25																
26																
27																
28 29																
29 30	Dec. 5															
31																Recalled from Hershey
32																rtocanoa nom riciono
33			1	1	0	1	0	60	6	30	0	0	0	6.00	0.833	
34																
35																
36																
37																
38 39			ļ	ı	ı	U	U	60	ı	29	U	U	U	1.00	0.967	
40			1	1	0	1	٥	60	5	28	0	0	0	5.00	0.848	
41																
42				1												
43	Jan. 7	OTT														
44																
45																
46			1	1	0	0	0	30	4	11	0	0	0	8.00	0.733	
47 48																
49																
50	Jan. 21															
51	Jan. 23	PHX	1	1	1	0	0	60	2	28	0	0	0	2.00	0.933	
52	Jan. 26	at NYI	1	0	0	0	0	20	0	11	0	0	0	0.00	1.000	
53	Jan. 27	ANA	1	1	1	0	0	60	1	30	0	0	0	1.00	0.968	
54	Jan. 29	FLA	1	1	1	0	0	60	1	35	0	0	0	1.00	0.972	
55	Jan. 31															
56 57																
58			1	1	1	Λ	٥	60	2	13	٥	0	0	2.00	0.956	1ct ctar
59	Feb. 7		'	'	'	U	U	00		45	U	U	U	2.00	0.750	130 3001
60	Feb. 10	at MTL	1	1	0	0	0	26	2	12	0	0	0	4.62	0.857	
61	Feb. 11	at OTT														Assigned to Hershey
62	Feb. 13	at STL														
63	Mar. 3															
64	Mar. 4															
65	Mar. 6															
66																
67 68																
69																
70	Mar. 16															
71	Mar. 18	at CAR														
72	Mar. 20	at TB					Assigned 1									
73	Mar. 24	PIT	MATC.													
74	Mar. 25	at CAR														
75	Mar. 28															
76	Mar. 30															
77 78																
	Apr. 5															
70	ripi. J															
	Apr. 6	aten														
79 <u>80</u> 81	Apr. 6 Apr. 9	ATL														
80		100.4														



2009-10 GOALS & SHOTS BY PERIOD

Oct. Oct. Oct. Oct. Oct. Oct. Oct. Oct.	t. 1 t. 3	Opp. at BOS	1st 2nd 3r		1st 2nd	3rd OT	1st 2nd 3rd	OT	1st 2nd 3rd	OT	WSH OPP	WSH OP
Oct. Oct. Oct. Oct.	t. 3	at DUS		2	0 0	1	10 12 12		10 7 3		4 1	34 2
Oct. Oct. Oct.		TOR	1 1 3 3	0	0 0	3	8 12 7		10 7 3		6 4	27 3
Oct. Oct.	6	at PHI	0 3	2 0	0 4	1 1	14 9 12	1	11 15 11	4	5 6	36
Oct.		NYR	1 0	2	0 2	2	9 9 10		7 12 10	7	3 4	28 2
Oct		at DET		1	1 1	1	10 10 4		14 12 11		2 3	24 3
		NJ	2 0	0 0	0 1	1 0	6 12 11	4	7 7 12	3	2 2	33 2
		SJ	1 2	1	1 0	0	17 7 12	•	13 8 7	Ü	4 1	36 2
Oct.		NSH	2 0	0 0	0 2	0 0	10 12 12	1	7 8 9	0	2 2	35 2
	t. 22	at ATL	2 3	0	2 0	2	9 6 13		9 7 10		5 4	28 2
Oct		at NYI	0 0	2 1	1 0	1 0	5 10 8	1	10 4 16	0	3 2	24 3
	t. 27	PHI	0 2	2	0 2	0	11 15 10		10 13 20		4 2	36
Oct		at ATL	2 1	1	0 0	3	13 8 11		8 13 20		4 3	32
	t. 30	NYI	1 2	0 0	1 2	0 1	9 14 17	0	11 9 8	2	3 4	40
Nov	v. 1	CBJ	1 0	3 0	0 2	2 1	13 11 12	0	11 8 11	2	4 5	36
Nov	v. 4	at NJ	1 0	1	0 1	2	11 6 11		6 11 15		2 3	28
Nov	v. 6	at FLA	1 1	2	0 0	1	12 10 3		12 8 9		4 1	25
Nov	v. 7	FLA	1 1	5	0 3	1	7 9 16		11 12 5		7 4	32
Nov	v. 11	NYI	2 2	0 0	3 0	1 0	13 14 10	4	12 8 10	1	4 4	41
Nov	v. 13	MIN	0 1	2	0 1	0	15 16 10		10 6 14		3 1	41
Nov	v. 14	at NJ	2 0	0	1 3	1	11 10 8		7 10 6		2 5	29
Nov	v. 17	at NYR	1 1	2	1 0	1	15 6 5		5 6 9		4 2	26
	v. 20	MTL	1 0	1	0 2	1	7 11 16		14 4 4		2 3	34
	v. 21	at TOR	1 0	0 0	0 1	0 0	10 10 10	2	11 17 9	2	1 1	32 28
	v. 23	at OTT	2 1	0 0	1 0	2 1	15 10 3	0	8 7 18	4	3 4	28
	v. 25	BUF	1 0	1	0 0	0	7 9 8		9 6 10		2 0	24
	v. 28	at MTL	2 0	1 0	0 2	1 0	4 7 9	3	7 9 6	2	3 3	23
	v. 30	at CAR	2 1	0	1 0	1	6 11 16		16 12 12		3 2	33
Dec		FLA	2 2	2	0 0	2	18 13 13		6 13 9		6 2	44
Dec		at PHI	3 4	1	1 0	1	14 11 5		13 8 15		8 2	30
Dec		at TB	0 3	0	0 0	0	7 16 11		7 14 5		3 0	34
Dec		at BUF	0 0	0	1 2	0	11 11 13	2	11 13 4	2	0 3	35
	c. 11	CAR	0 2	1 1	2 0	1 0	14 12 11	3	5 7 4	3	4 3	40
	c. 12	at TOR	2 1 2 3	0	0 3	3	12 12 13		8 17 11		3 6 6 1	37
	c. 15 c. 18	at COL	2 3 2 0	0	0 0	1	8 13 4 11 8 8		6 12 10 7 6 7		6 1 2 3	25 27
	c. 19	at VAN at EDM	0 0	4	0 2	0	16 8 18		10 8 10		4 2	42
	c. 23	BUF	2 1	2	0 2	0	15 14 9		4 20 10		5 2	38
	c. 26	NJ	2 1	1	1 0	0	14 19 7		15 5 10		4 1	40
	c. 28	CAR	0 2	1	3 1	2	4 15 12		10 9 7		3 6	31
	c. 30	at SJ	0 0	2	2 1	2	3 11 12		13 10 10		2 5	26
Jan		at LA	0 1	0	1 0	1	4 13 10		11 3 5		1 2	27
Jan		MTL	0 3	1	0 1	1	11 17 15		3 10 13		4 2	43
Jan		OTT	2 0	3	0 1	1	13 12 13		8 12 8		5 2	38
Jan		at ATL	3 1	4	0 1	0	7 17 13		18 15 6		8 1	37
	ı. 12	at TB	1 3	0	4 1	2	7 16 13		15 5 16		4 7	36
	1. 13	at FLA	0 2	2 0	2 2	0 0	13 8 14	2	9 10 6	5	4 4	37
	n. 15	TOR	2 2	2	0 1	0	8 9 7		14 7 8		6 1	24
Jan		PHI	2 1	2	2 0	1	8 9 5		9 12 12		5 3	22
	1. 19	DET	0 1	2	0 1	1	3 11 9		15 16 15		3 2	23
Jan	n. 21	at PIT	1 2	3	1 2	0	15 9 10		13 12 13		6 3	34
Jan	ո. 23	PHX	1 2	1	1 0	1	10 12 12		10 5 15		4 2	34
Jan	ո. 26	at NYI	4 2	1	1 1	0	12 13 8		12 8 11		7 2	33
Jan	ո. 27	ANA	1 0	4	0 1	0	19 16 14		14 11 6		5 1	49
Jan	ո. 29	FLA	1 1	2	0 1	0	12 14 14		10 9 17		4 1	40
Jan	n. 31	TB	0 2	1	0 0	2	11 11 9		7 8 12		3 2	31
Feb	0. 2	at BOS	0 1	3	1 0	0	5 12 9		13 16 13		4 1	26
Feb		at NYR	1 3	2	2 3	0	6 18 8		18 14 6		6 5	32
Feb		ATL	1 1	3	1 0	1	11 9 12	_	8 22 15	_	5 2	32
Feb		PIT	0 2	2 1	2 2	0 0	15 4 11	4	9 15 11	0	5 4	34
	0. 10	at MTL	1 1	3 0	1 4	0 1	14 10 12	2	9 17 9	4	5 6	38
). 11	at OTT		1	3 1	2	6 11 7		12 9 7	-	5 6	24
	o. 13	at STL		0 0	1 2	0 0	9 14 7	4	7 12 12	5	3 3	34
Mar		at BUF	0 1	2	0 1	0	11 16 13		11 4 9		3 1	40
Mar		TB	1 2	2	1 1	2	14 9 11		9 9 11		5 4	34
Mar		NYR	1 1	1 0	0 0	2 0	9 10 9	2	12 10 8	0	2 0	28
Mar		DAL		1 0	0 0	3 0	19 23 7	3	5 11 10	0 2	3 3 4 3	52
	r. 10 r. 12	CAR	2 1	0 1	1 2	0 0	12 10 13	4	11 8 10 7 10 10	2		39
		TB	1 0	1 2 1	1 2	0	8 14 8 9 9 11	1	7 10 10	2	2 3	30
	r. 14 r. 16	at CHI	0 0 2 4	3 1	2 1	0 0		1	12 8 1 13 15 9	2	4 3 7 3	30 39
	<u>r. 16</u> r. 18	at FLA at CAR		1 0	0 1	2 1	15 16 8 8 12 7	1	6 8 13	2	3 4	28
	r. 20	at TB		1	1 0	0	4 9 15	1	13 13 8	2	3 1	26 28
	r. 24	PIT	0 1	2 0	0 2	1 0	9 13 8	2	17 9 11	5	3 3	32
	r. 25	at CAR		1 0	2 0	0 0		5	13 9 7	2	2 2	43
		CGY		1 0	4 1	0 0	13 12 13 4 10 20	Э	13 9 7	2	3 5	43 34
	<u>r. 28</u> r. 30	OTT		1 0	3 0	1 1	4 10 20	1	13 / 2	2	4 5	21
Apr.		ATL		1 0	0 1	0		Ţ	6 7 7	2	2 1	21
											3 2	
Apr.		at CBJ BOS		0 1	1 0	1 0 0	11 7 9 7 11 10	2		0	3 2	27 30
Apr.		BOS at DIT	1 1 1 3	2	0 2	0 0 1	10 6 12	2	12 6 12 9 10 10	U	6 3	30 28
		at PIT		3	0 2	0			11 8 12		5 2	28 47
		ATL BOS	2 0	1 0	2 0			2		А	3 3	47 37
Apr. Apr.	- 11		/ 11	1 0	/ /	1 0	9 13 13	2	8 10 16	4	1 5 5	- 5/



2009-10 Injuries & Illnesses

BY DATE

Eric Fehr, 10/1 - 10/8, 4 games

Tomas Fleischmann, 10/1 - 10/22, 9 games

John Erskine, 10/15 - 11/1, 8 games

Boyd Gordon, 10/15 - 11/13, 13 games

Shaone Morrisonn, 10/17, 1 game

Jose Theodore, 10/17, 1 game

Alexander Semin, 10/22 - 10/24, 2 games

Quintin Laing, 10/27 - 10/30, 3 games

Eric Fehr, 10/27 - 11/6, 6 games

Alex Ovechkin, 11/4 - 11/14, 6 games

Mike Green, 11/7, 1 game

Jeff Schultz, 11/7 - 11/11, 2 games

Milan Jurcina, 11/13 - 11/23, 6 games

Mike Knuble, 11/14 - 12/9, 12 games

Alexander Semin, 11/17 - 11/30, 7 games

Boyd Gordon, 11/17 - 12/23, 17 games

Shaone Morrisonn, 11/20 - 12/5, 8 games

Quintin Laing, 11/20 - 12/18, 14 games

Tom Poti, 11/21 - 12/3, 6 games

Mathieu Perreault, 12/9, 1 game

Semyon Varlamov, 12/9 - 12/28, 9 games

Brian Pothier, 12/11 - 1/5, 11 games

Shaone Morrisonn, 12/19, 1 game

Tom Poti, 12/26 - 12/28, 2 games

John Erskine, 1/12 - 1/21, 6 games

Brian Pothier, 1/15 - 1/26, 6 games

Mike Green, 1/21, 1 game

Jose Theodore, 1/27, 1 game

Jason Chimera, 2/10 - 2/13, 3 games

Shaone Morrisonn, 2/11, 1 game

Tom Poti, 2/11 - 2/13, 2 games

Tyler Sloan, 3/3, 1 game

Milan Jurcina, 3/3 - 4/11, 20 games

Boyd Gordon, 3/18 - 4/6, 10 games

Brooks Laich, 3/24 - 3/30, 4 games

Scott Walker, 3/24 - 4/3, 6 games

Shaone Morrisonn, 3/28, 1 game

Brendan Morrison, 3/28 - 4/6, 6 games

John Carlson, 4/1 - 4/6, 4 games

Tyler Sloan, 4/11, 1 game

BY PLAYER

Carlson: 4 games

Chimera: 3 games

Erskine: 14 games

Fehr: 10 games

Fleischmann: 9 games

Gordon, B.: 40 games

Green: 2 games

Jurcina: 26 games

Knuble: 12 games

Laich: 4 games

Laing: 17 games

Morrison: 6 games

Morrisonn: 12 games

Ovechkin: 6 games

Perreault: 1 game

Pothier: 17 games

Poti: 10 games

Schultz: 2 games

Semin: 9 games

Sloan: 2 games

Theodore: 2 games

Varlamov: 9 games

Walker: 6 games

TOTAL MAN-GAMES LOST

221



2009-10 Transactions

- April 6: Capitals recalled D Karl Alzner and C Jay Beagle from Hershey (AHL)
- April 5: Capitals signed free agent D Dustin Stevenson to an entry-level contract
- April 2: Capitals assigned C Mathieu Perreault to Hershey (AHL)
- March 28: Capitals recalled C Mathieu Perreault from Hershey (AHL)
- March 3: Capitals recalled D John Carlson from Hershey (AHL).
- March 3: Capitals acquired D Joe Corvo from Carolina in exchange for D Brian Pothier, LW Oskar Osala and a second-round choice in the 2011 NHL Entry Draft.
- March 3: Capitals acquired D Milan Jurcina from Columbus in exchange for a conditional draft choice.
- March 3: Capitals acquired C Eric Belanger from Minnesota in exchange for a second-round choice in the 2010 NHL Entry Draft.
- March 3: Capitals acquired RW Scott Walker from Carolina in exchange for a seventh-round choice in the 2010 NHL Entry Draft.
- March 1: Capitals recalled LW Quintin Laing, D Tyler Sloan and G Semyon Varlamov from Hershey (AHL) and assigned G Michal Neuvirth to Hershey.
- Feb. 27: Capitals assigned G Semyon Varlamov to Hershey (AHL) and assigned LW Quintin Laing and D Tyler Sloan to Hershey on conditioning stints.
- Feb. 14: Capitals assigned D Karl Alzner, D John Carlson and G Michal Neuvirth to Hershey (AHL).
- Feb. 13: Capitals recalled D John Carlson from Hershey (AHL) and assigned Chris Bourque to Hershey.
- Feb. 11: Capitals recalled D Karl Alzner and LW Chris Bourque from Hershey (AHL).
- Feb. 9: Capitals recalled G Semyon Varlamov from Hershey (AHL).
- Feb. 7: Capitals assigned D Karl Alzner to Hershey (AHL).
- Feb. 5: Capitals recalled G Michal Neuvirth from Hershey (AHL) and assigned G Braden Holtby to Hershey
- Feb. 1: Capitals recalled D Karl Alzner from Hershey (AHL).
- Jan. 31: Capitals recalled G Braden Holtby to Hershey (AHL) and assigned G Michal Neuvirth to Hershey.
- Jan. 30: Capitals assigned C Michael Nylander to Jokerit (Finland)
- Jan. 28: Capitals assigned G Braden Holtby to Hershey (AHL).
- Jan. 27: Capitals recalled G Braden Holtby from Hershey (AHL) and assigned D Karl Alzner to Hershey.
- Jan. 22: Capitals assigned D John Carlson to Hershey (AHL).
- Jan. 21: Capitals recalled D John Carlson from Hershey (AHL).
- Jan. 19: Capitals recalled D Karl Alzner from Hershey (AHL).
- Jan. 18: Capitals assigned D John Carlson from Hershey (AHL).
- Jan. 15: Capitals recalled D John Carlson from Hershey (AHL).
- Jan. 6: Capitals assigned D Karl Alzner to Hershey (AHL).
- Dec. 29: Capitals assigned G Semyon Varlamov to Hershey (AHL).
- Dec. 28: Capitals acquired LW Jason Chimera from Columbus for RW Chris Clark and D Milan Jurcina. Capitals recalled C Boyd Gordon from Hershey (AHL).
- Dec. 14: Capitals recalled D Karl Alzner and C Kyle Wilson from Hershey (AHL) and assigned C Mathieu Perreault to Hershey.
- Dec. 13: Capitals assigned C Michael Nylander to Grand Rapids (AHL).
- Dec. 10: Capitals assigned C Keith Aucoin and LW Alexandre Giroux to Hershey (AHL).
- Dec. 9: Capitals recalled C Keith Aucoin and G Michal Neuvirth from Hershey (AHL).
- Dec. 7: Capitals assigned D Karl Alzner to Hershey (AHL).
- Dec. 5: Capitals claim LW Chris Bourque off waivers from Pittsburgh and assigned him to Hershey (AHL).
- Dec. 2: Capitals assigned C Jay Beagle to Hershey (AHL).
- Nov. 27: Capitals recalled LW Alexandre Giroux from Hershey (AHL)
- Nov. 25: Capitals recalled D Karl Alzner from Hershey (AHL)
- Nov. 24: Capitals assigned D John Carlson and RW Andrew Gordon to Hershey (AHL).
- Nov. 21: Capitals recalled RW Andrew Gordon from Hershey (AHL) and assigned Michal Neuvirth to Hershey.
- Nov. 19: Capitals recalled D John Carlson from Hershey (AHL).
- Nov. 17: Capitals recalled C Jay Beagle and G Michal Neuvirth from Hershey (AHL).
- Nov. 3: Capitals recalled C Mathieu Perreault from Hershey (AHL) and assigned C Keith Aucoin to Hershey
- Oct. 28: Capitals recalled LW Tomas Fleischmann from Hershey (AHL) and assigned Alexandre Giroux to Hershey.
- Oct. 24: Capitals assigned LW Tomas Fleischmann to Hershey (AHL) on a conditioning stint.
- Oct. 22: Capitals recalled C Keith Aucoin and LW Alexandre Giroux from Hershey (AHL).
- Oct. 21: Capitals assigned C Michael Nylander to Grand Rapids (AHL) on a conditioning stint.
- Oct. 19: Capitals assigned C Keith Aucoin to Hershey (AHL)
- Oct. 17: Capitals assigned G Braden Holtby to Hershey (AHL)
- Oct. 16: Capitals recalled G Braden Holtby from Hershey (AHL)
- Oct. 15: Capitals recalled C Keith Aucoin from Hershey (AHL)



2009-10 Capitals Roster

No.	Player	Pos.	Ht.	Wt.	S/C	Born	Birthplace	Acquired
3	Tom Poti	D	6'3"	205	Left	3/22/77	Worcester, Mass.	Free Agent (7/1/07)
4	John Erskine	D	6'4"	220	Left	6/26/80	Kingston, Ontario	Free Agent (9/14/06)
8	Alex Ovechkin	LW	6'2"	233	Right	9/17/85	Moscow, Russia	Draft '04
9	Brendan Morrison	С	5'11"	185	Left	8/15/75	Pitt Meadows, British Columbia	Free Agent (7/10/09)
10	Matt Bradley	RW	6'3"	201	Right	6/13/78	Stittsville, Ontario	Free Agent (8/18/05)
14	Tomas Fleischmann	LW	6'1"	192	Left	5/16/84	Koprivnice, Czech Republic	Trade w/ DET (2/27/04)
15	Boyd Gordon	С	6'0"	201	Right	10/19/83	Unity, Saskatchewan	Draft '02
16	Eric Fehr	RW	6'4"	212	Right	9/7/85	Winkler, Manitoba	Draft '03
18	Eric Belanger	С	5'11"	187	Left	12/16/77	Sherbrooke, Quebec	Trade w/ MIN (3/3/10)
19	Nicklas Backstrom	С	6'1"	210	Left	11/23/87	Gavle, Sweden	Draft '06
21	Brooks Laich	С	6'2"	210	Left	5/23/83	Wawota, Saskatchewan	Trade w/ OTT (2/18/04)
22	Mike Knuble	RW	6'3"	223	Right	7/4/72	Toronto, Ontario	Free Agent (7/1/09)
23	Milan Jurcina	D	6'4"	233	Right	6/7/83	Liptovsky, Slovakia	Trade w/ BOS (2/1/07)
24	Scott Walker	RW	5'10"	196	Right	7/19/73	Cambridge, Ontario	Trade w/ CAR (3/3/10)
25	Jason Chimera	LW	6'2"	218	Left	5/2/79	Edmonton, Alberta	Trade w/ CBJ (3/3/10)
26	Shaone Morrisonn	D	6'4"	217	Left	12/23/82	Vancouver, British Columbia	Trade w/ BOS (3/3/04)
28	Alexander Semin	LW	6'2"	208	Right	3/3/84	Krasjonarsk, Russia	Draft '02
39	David Steckel	С	6'5"	217	Left	3/15/82	Milwaukee, Wis.	Free Agent (8/25/05)
40	Semyon Varlamov	G	6'2"	209	Left	4/27/88	Samara, Russia	Draft '06
52	Mike Green	D	6'2"	208	Right	10/12/85	Calgary, Alberta	Draft '04
53	Quintin Laing	LW	6'3"	193	Left	6/8/79	Rosetown, Saskatchewan	Free Agent (7/18/06)
55	Jeff Schultz	D	6'6"	230	Left	2/25/86	Calgary, Alberta	Draft '04
60	Jose Theodore	G	5'11"	185	Right	9/13/76	Laval, Quebec	Free Agent (7/1/08)
74	John Carlson	D	6'3"	208	Left	1/10/90	Natick, Mass.	Draft '08
77	Joe Corvo	D	6'3"	204	Right	6/20/77	Oak Park, III.	Trade w/ CAR (3/3/10)
89	Tyler Sloan	D	6'4"	204	Left	3/15/81	Calgary, Alta.	Free Agent (7/2/08)

Vice President and General Manager George McPhee **Head Coach** Bruce Boudreau

Assistant Coaches Dean Evason, Bob Woods

Assistant Coach/Video Blaine Forsythe **Goaltending Coach** Arturs Irbe **Strength & Conditioning Coach** Mark Nemish **Head Athletic Trainer** Greg Smith Ben Reisz **Assistant Athletic Trainer Head Equipment Manager Brock Myles Assistant Equipment Manager** Craig Leydig **Equipment Assistant** Jeff Lewis **Massage Therapist Curt Millar**

How the Capitals Were Built

Draft (9): Backstrom, Carlson, Fehr, Gordon, Green, Ovechkin, Schultz, Semin, Varlamov Free Agency (9): Bradley, Erskine, Knuble, Laing, Morrison, Poti, Sloan, Steckel, Theodore Trade (8): Belanger, Chimera, Corvo, Fleischmann, Jurcina, Laich, Morrisonn, Walker

Note: This roster includes all players who were on the Capitals' active roster at the end of the regular season. The following pages include bios for all these players, plus any current members of the organization who have played at least one game for the Capitals this season.





KARL ALZNER

Defense • Ht.: 6'3" • Wt.: 206 • Shoots: Left Born: Sept. 24, 1988 (Burnaby, British Columbia)

Drafted: Capitals' first-round choice, fifth overall, in the 2007 Entry Draft

vs. tl	ne NH	IL			
	GP	G	ΑF	ts	PIM
ATL	2	0	0	0	0
BOS	3	0	0	0	0
BUF	3	0	0	0	0
CAR	3	0	0	0	0
COL	1	0	0	0	0
CBJ	2	0	0	0	0
DET	1	Λ	1	1	٥

2	0	0	0	0
3	0	0	0	0
3	0	0	0	0
3	0	0	0	0
1	0	0	0	0
2	0	0	0	0
1	0	1	1	0
2	0	1	1	2
4	0	0	0	2
1	0	0	0	0
5	0	1	1	0
1	0	1	1	0
4	0	2	2	0
3	0	1	1	0
3	0	0	0	0
3	0	1	1	2
2	0	0	0	0
1	0	0	0	0
2	0	0	0	4
1	0	0	0	0
2	1	1	2	0
1	0	0	0	0
	3 3 3 1 2 1 2 4 1 5 1 4 3 3 3 2 1 2 1 2 1 2 1 1 2 1 1 2 1 1 2 1 1 2 2 1 2 1 2 1 2 1 2 2 1 2 2 1 2 2 1 2 2 1 2 2 1 2 2 1 2 2 1 2 2 1 2 1 2 2 1 2 2 1 2 2 1 2 2 1 2 2 1 2 2 1 2 2 1 2 2 1 2 2 1 2 2 2 2 1 2 2 1 2 2 2 1 2 2 2 2 2 1 2	3 0 3 0 1 0 2 0 1 0 2 0 4 0 1 0 5 0 1 0 4 0 3 0 3 0 3 0 2 0 1 0 2 0	3 0 0 3 0 0 1 0 0 2 0 0 1 0 0 2 0 0 1 0 0 5 0 1 1 0 1 4 0 2 3 0 1 2 0 0 1 0 0 2 0 0 1 0 0 2 1 1	3 0 0 0 3 0 0 0 1 0 0 0 1 0 0 0 2 0 0 0 1 0 1 1 4 0 0 0 5 0 1 1 4 0 2 2 3 0 1 1 4 0 2 2 3 0 1 1 2 0 0 0 3 0 1 1 2 0 0 0 1 0 0 0 2 0 0 0 1 0 0 0 2 1 1 2

CAREE	R STATISTI	CS Re	gular	Seas	on								Play	yoffs	3		
Year	Team	League	GP	G	Α	Pts	PIM	+/-	PP	SH	GW	S	GP	G	Α	Pts	PIM
2003-04	Richmond	PIJHL	41	3	9	12	8	-	-	-	-	-	13	0	2	2	0
	Calgary	WHL	1	0	0	0	0	-	-	-	-	-	-	-	-	-	-
2004-05	Calgary	WHL	66	0	10	10	19	-	-	-	-	-	12	0	3	3	9
2005-06	Calgary	WHL	70	4	20	24	28	-	-	-	-	-	13	1	3	4	4
2006-07	Calgary	WHL	63	8	39	47	32	-	-	-	-	-	18	1	12	13	4
	Canada	WJC	6	0	1	1	2	-	-	-	-	-	-	-	-	-	-
2007-08	Calgary	WHL	60	7	29	36	15	-	-	-	-	-	16	6	2	8	4
	Canada	WJC	7	1	1	2	0	-	-	-	-	-	-	-	-	-	-
2008-09	CAPITALS	NHL	30	1	4	5	2	-1	0	0	0	31	-	-	-	-	-
	Hershey	AHL	48	4	16	20	10	-	-	-	-	-	10	0	2	2	2
2009-10	CAPITALS	NHL	21	0	5	5	8	-2	0	0	0	16	-	-	-	-	-
	Hershey	AHL	56	3	18	21	10	-	-	-	_	-	-	-	-	_	_
NHL/CAF	PITALS TOTALS	S	51	1	9	10	10	-3	0	0	0	47	_	-	-	-	_

WHL East Second All-Star Team (2007) • WHL East First All-Star Team (2008) • WHL Defenseman of the Year (2008) • WHL Player of the Year (2008) • Canadian Major Junior First All-Star Team (2008) • Canadian Major Junior Defenseman of the Year (2008)

CAREER HIGHLIGHTS

First NHL Game: 11/26/08 (WSH 5 vs ATL 3) First NHL Goal: 12/6/08 (WSH 2 at TOR 1, Toskala) First NHL Assist: 12/4/08 (WSH 5 vs NYI 2)

Most Goals in a Game: 1 (12/6/08, WSH 2 at TOR 1)

Most Assists in a Game: 1 (9 times, last: 1/19/10, WSH 3 vs DET 2) Most Points in a Game: 2 (12/6/08, WSH 2 at TOR 1, 1G-1A) Most Shots in a Game: 3 (4 times, last: 12/3/09, WSH 6 vs FLA 2)

Most PIM in a Game: 4 (2/13/10, WSH 3 at STL 4 SO) **Most Ice Time in a Game:** 24:45 (12/20/08, WSH 1 at PHI 7)

Longest Assist Streak: 2 (12/4/08-12/6/08, 2A) **Longest Point Streak:** 2 (12/4/08-12/6/08, 1G-2A)

Penalty Shots: None Shootouts: None

DID YOU KNOW?

Karl Alzner had 17 of his 21 points with Hershey this season after Jan. 1.



KARL ALZNER

2009-10

Appeared in 21 games in six recalls to Washington, posting five assists ... Skated an average of 16:24 per game ... Played a season-high 21:35 and was +2 12/15 at COL ... Three of his five assists came in December ... Washington was 5-0-0 when he had a point ... Played 56 games for Hershey (AHL) ... Ranked third on the team and tied for sixth in the AHL at +34 (tied with Chris Chelios) ... Posted 21 points (3q-18a) ... Two of his three goals came on the power play ... Offense picked up significantly in the second half: he had 1g-3a through December and 2g-15a after 1/1 ... Was +4 as Hershey beat Binghamton 8-1 (10/10) ... Had an assist and was +3 10/30 at Hartford and on 11/13 vs. Norfolk ... Had 2a on 2/21 vs. Albany ... Had separate point streaks of three games and five games in March. when he totaled nine points (1q-8a) ... His two PPGs came in the last eight games of the regular season.

Career

2008-09: Appeared in 30 games in three recalls to Washington, posting five points (1g-4a) and two PIM ... The only NHL defenseman with more than 25 games played and fewer than eight PIM ... Played 20 or more minutes in 15 of his 30 games ... Ranked third among NHL rookies in ice time (19:25 per game) ... Assisted on two GWGs ... Named one of the three stars in three games ... Made NHL debut vs. ATL (11/26) ... Recorded his first NHL point with an assist 12/4 vs. NYI ... Scored his first career goal and added an assist for his first multiple-point game 12/6 at TOR, giving him three points in two games ... Logged a career high 24:45 of ice time on 12/20 at PHI ... Played in 48 games for Hershey (AHL), netting 20 points (4g-16a) and 10 PIM ... Shared the lead among AHL rookies with a +23 rating ... Had four multiple-point games ... Played 10 games in Hershey's run to the Calder Cup, recording two assists.

Junior Career

2007-08: Named to the Canadian Major Junior First All-Star Team and the Canadian Major Junior Defenseman of the Year ... Also chosen as the WHL Player of the Year, the WHL Defenseman of the Year and named to the WHL East First All-Star Team ... Captain of the Calgary Hitmen (WHL) ... Played 60 games for Calgary and had 36 points (7g-29a) and only 15 PIM ... Finished with a +26 rating ... Had two assists in the first game of the season against Red Deer (9/21) ... Registered eight multiple-point games during the season, including a three-point game (1g-2a) vs. Brandon (1/27) ... Scored the GWG in overtime at Kootenay (1/22) ... Had eight points (6g-2a) in 16 playoff games ... Tied for the team lead in defensemen playoff goals and ranked second in points by a defenseman ... Represented Canada in the 2007 Canada-Russia Super Series and the 2008 World Junior Championship. 2006-07: Won a gold medal with Team Canada at the 2007 World Junior Championship ... Earned WHL Eastern Conference Second-Team All-Star honors ... Played in the 2007 Top Prospects Game ... Represented the WHL in the 2006 Canada-Russia Challenge ... Posted 47 points (8g-39a) and a +16 rating in 63 games for Calgary ... Led all Hitmen defensemen in assists and points; tied for the lead among team defensemen in goals ... Won Calgary's Coaches' Award and was named the team's top defenseman ... Had 13 points in 18 playoff games as the Hitmen reached the Eastern Conference finals. 2005-06: Skated in 70 games for Calgary and tallied 24 points (4g-20) ... Had one goal and three assists in 13 playoff games. 2004-05: Played in 66 games in his first year in Calgary and dished out 10 assists ... Had three assists in 12 playoff games. 2003-04: Saw action in 41 games for Richmond of the PIJHL, recording three goals and nine assists ... Made his WHL debut.

International Career

Won back-to-back World Junior Championship gold medals with Canada (2007, 2008). **2008:** Captain of Team Canada at the World Junior Championship ... Posted two points (1g-1a) and was +2 in seven games ... Chosen by the coaching staff as one of Canada's top three players in the tournament ... Also represented Canada in the Canada-Russia Super Series ... Was a teammate of Josh Godfrey in both events. 2007: Played six games for Canada at the World Junior Championship, recording one assist. 2005: Played for Team Canada in the Under-18 Junior World Cup in the Czech Republic/Slovakia... Played for Team Pacific at the 2004-05 World Under-17 Hockey Challenge in Lethbridge, Alberta.


NHL Transactions

Selected by Washington in the first round, fifth overall, in the 2007 Entry Draft.

Personal

Enjoys shopping in his spare time ... Supports Canuck Place Children's Hospice in Vancouver ... His favorite hockey memories are winning two World Junior Championships, being drafted by the Capitals and his first time playing ... Won Calgary's Scholastic Player of the Year in each of his first two seasons with the team.





KEITH AUCOIN

oh-KOIN

Center • Ht.: 5'9" • Wt.: 162 • Shoots: Right

Born: Nov. 6, 1978 (Waltham, Mass.)

Acquired: Signed as a free agent, July 3, 2008

vs. the NHL													
	GP	G	ΑF	ts	PIM								
ATL	11	2	7	9	8								
BOS	3	0	0	0	0								
BUF	6	1	1	2	2								
CAR	2	0	0	0	0								
CHI	1	0	0	0	0								
COL	1	1	1	2	0								
CBJ	1	0	0	0	0								
FLA	9	0	0	0	0								
MIN	1	0	1	1	0								
MTL	2	0	2	2	2								
NJ	4	2	1	3	4								
NYI	6	2	1	3	0								
NYR	1	0	0	0	0								
NSH	2	0	0	0	0								
OTT	1	0	0	0	0								
PHI	2	0	1	1	0								
PIT	1	0	0	0	0								
SJ	1	0	0	0	0								
STL	1	0	0	0	0								
TB	9	0	3	3	2								
TOR	2	0	0	0	0								
VAN	1	0	0	0	0								
WSH	6	0	0	0	0								

CAREE	R STATISTI	CS Re	gular	Seas	on								Play	off	3		
Year	Team	League	GP	G	Α	Pts	PIM	+/-	PP	SH	GW	S	GP	G	Α	Pts	PIM
1997-98	Norwich	ECAC	26	19	14	33	-	-	-	-	-	-	-	-	-	-	-
1998-99	Norwich	ECAC	31	33	39	72	-	-	-	-	-	-	-	-	-	-	-
1999-00	Norwich	ECAC	31	36	41	77	14	-	-	-	-	-	-	-	-	-	-
2000-01	Norwich	ECAC	28	26	30	56	26	-	-	-	-	-	-	-	-	-	-
2001-02	Lowell	AHL	30	6	10	16	8	-	-	-	-	-	-	-	-	-	-
	Florida	ECHL	1	0	2	2	0	-	-	-	-	-	-	-	-	-	-
	BC	UHL	44	23	35	58	42	-	-	-	-	-	10	3	5	8	4
2002-03	Providence	AHL	78	25	49	74	71	-	-	-	-	-	4	0	1	1	6
2003-04	Cincinnati	AHL	80	18	30	48	64	-	-	-	-	-	9	0	3	3	4
2004-05	Memphis	CHL	5	4	5	9	10	-	-	-	-	-	-	-	-	-	-
	Providence	AHL	72	21	45	66	49	-	-	-	-	-	17	4	14	18	18
2005-06	Carolina	NHL	7	0	1	1	4	-4	0	0	0	3	-	-	-	-	-
	Lowell	AHL	72	29	56	85	68	-	-	-	-	-	-	-	-	-	-
2006-07	Carolina	NHL	8	0	1	1	0	1	0	0	0	6	-	-	-	-	-
	Albany	AHL	65	27	72	99	108	-	-	-	-	-	5	1	3	4	7
2007-08	Carolina	NHL	38	5	8	13	10	3	0	0	0	65	-	-	-	-	-
	Albany	AHL	38	8	37	45	38	-	-	-	-	-	-	-	-	-	-
2008-09	CAPITALS	NHL	12	2	4	6	4	5	1	0	0	1 5	-	-	-	-	-
	Hershey	AHL	70	25	71	96	73	-	-	-	-	-	21	5	18	23	16
2009-10	CAPITALS	NHL	9	1	4	5	0	-2	0	0	0	4	-	-	-	-	-
	Hershey	AHL	72	35	71	106	49	-	_	_	_	_	-	-	-	_	-
CAPITALS	STOTALS		21	3	8	11	4	3	1	0	0	19	-	-	-	-	-
NHL TOTA	\LS		74	8	18	26	18	3	1	0	0	93	-	-	-	-	_

AHL First All-Star Team (2010, 2009) • AHL Second All-Star Team (2006, 2007) • Les Cunningham Award (AHL MVP, 2010) • John B. Sollenberger Trophy (AHL leading scorer, 2010)

CAREER HIGHLIGHTS

First NHL Game: 1/23/06 (CAR 7 vs MTL 3) First NHL Goal: 1/10/08 (CAR 1 vs NJ 4, Brodeur) First NHL Assist: 1/23/06 (CAR 7 vs MTL 3)

Most Goals in a Game: 1 (8 times, last: 10/24/09, WSH 3 at NYI 2 OT)

Most Assists in a Game: 2 (10/22/09, WSH 5 at ATL 4)

Most Points in a Game: 2 (3 times, last: 10/22/09, WSH 5 at ATL 4, 2A)

Most Shots in a Game: 6 (3/5/08, CAR 6 at ATL 3)

Most PIM in a Game: 2 (9 times, last: 4/5/09, WSH 6 vs ATL 4) **Most Ice Time in a Game:** 19:02 (3/25/08, CAR 2 vs WSH 3)

Longest Goal Streak: 2 (1/10/08-1/12/08, 2G)

Longest Assist Streak: 2 (3 times, last: 3/16/09-3/27/09, 2A) Longest Point Streak: 3 (3 times, last: 10/22/09-10/27/09, 1G-3A)

Penalty Shots: None Shootouts: None

DID YOU KNOW?

After finishing second to linemate Alexandre Giroux in the AHL scoring race last season, Keith Aucoin beat out Giroux for the title by three points this year. He also was named the AHL MVP, which Giroux won a year ago.



KEITH AUCOIN

2009-10

Played in nine games for the Caps and had five points (1g-4a) ... Team was 6-1-2 when he was in the lineup and 3-0-1 when he had a point ... Had two assists in only 5:39 of ice time 10/22 at ATL ... Lone NHL goal of the year was 10/24 at NYI ... Tied his career high with a point in three straight games (10/22—10/27, 1g-3a) ... Skated a season-high 11:59 at ATL on 10/29 ... Played in 72 games for the Hershey Bears (AHL) and surpassed 100 points in a season for the first time ... Led the AHL with 106 points (35g-71a) and received the John B. Sollenberger Trophy as the AHL's leading scorer ... Received the Les Cunningham Award as the AHL's MVP for 2009-10 ... Named to the 2009-10 AHL First All-Star Team ... Won the AHL scoring title over teammate Alexandre Giroux (103 points) ... Giroux (97 points) and Aucoin (96 points) finished first and second in the AHL scoring race last year ... His 35 goals were a career high and his 71 assists led the AHL and marked the third time he has carded 70 or more assists in a season (71 last season with Hershey and 72 with the AHL's Albany River Rats in 2006-2007) ... Participated in the 2010 AHL All-Star game ... Paced the AHL with 10 GWGs; also scored the first goal of the game five times ... Had 31 multiple-point games, including 11 three-point games and five four-point games ... Had a 16-game point streak from 12/27—1/31 where he had 39 points (14g-25a) ... Recorded at least two points in eight straight games, totaling 25 points (9g-16a) from 1/15—1/31 ... Registered hat tricks on 11/4 at Lowell and 12/12 vs. Rochester ... Dished out four assists on 1/29 at Wilkes-Barre/Scranton.

Career

2008-09: Played in 12 games for the Capitals and had six points (2g-4a), all in his last eight games ... Team was 8-3-1 when he was in the lineup and 4-1-0 when he had a point ... Recorded his first assist as a Cap on 3/16 at ATL and his first goal on 4/1 vs. NYI ... Matched his career-high with a point in three straight games (3/16—4/1, 1g-2a) ... Recorded his first career NHL PPG and had two points (1g-1a) on 4/5 vs. ATL ... Played 70 games for Hershey (AHL) and had 96 points (25g-71a); finished second to teammate Alexandre Giroux (97 points) in the AHL scoring race ... His 71 assists led the AHL and were 15 more than the next closest player ... Named to the AHL All-Star game and First All-Star Team ... Named the AHL's Player of the Month for October ... Had three multiple-goal games and 18 multiple-assist games ... Recorded at least a point in the first eight games of the season (5g-12a) ... Had three five-point games: 10/8 at Wilkes-Barre Scranton (1g-4a), 11/16 vs. Binghamton (1g-4a) and 3/28 vs. Bridgeport (2g-3a) ... Had at least a point in 14 straight games from 2/6—3/7 (5g-20a) ... Played 21 out of 22 Calder Cup playoff games and recorded at least a point in 15 games to help Hershey win the Calder Cup ... Had eight multiple-point playoff games ... Led the AHL with 18 playoff assists and was tied for second behind Giroux (28 points) with 23 playoff points ... Registered a point in five out of six Calder Cup final games against Manitoba (2g-5a) and had the GWG in Game 4. 2007-08: Split season between CAR and Albany (AHL) ... Played in a career-high 38 games for CAR and 38 games for Albany ... Set NHL career highs in goals (5), assists (8) and points (13) ... Had a goal and an assist and was a career high +3 against COL (1/12) ... Recorded a point in three straight games (3/5—3/8; 1g-2a) ... Had 45 points (8g-37a) in 38 games for Albany ... Registered 15 multiple-point games, which included a five-assist night vs. Syracuse (2/1) ... His five assists tied Albany's single-game franchise record for most assists and most points in one game. **2006-07:** Split time between CAR and Albany ... Earned one assist in eight NHL games ... Led

Albany and tied for second in the AHL in scoring with 99 points (27q-72a) ... Named to the AHL Second All-Star Team for the second year in a row ... Had a point in 51 of 65 games ... Recorded 33 multiple-point games, including a five-point game (1g-4a) against Syracuse (3/28) ... Had 10 PPGs, one SHG and four GWGs. 2005-06: Made his NHL debut and earned his first career point with an assist vs. MTL (1/23) ... Played seven games for CAR ... Played in 72 games for Lowell (AHL) ... Led Lowell and ranked 10th in the AHL in scoring with 85 points (29g-56a) ... Named to the AHL Second All-Star Team ... Had 23 multiple-point games including four-point games (4a) vs. Portland (11/4) and at Portland (11/26) ... Played for the PlanetUSA team at the 2006 AHL All-Star Classic in Winnipeg (2/1). **2004-05:** Led Providence (AHL) in assists and finished third on the team in points ... Recorded his 200th AHL point vs. Manchester (4/3) ... Had a six-game point streak from 12/17—12/31 (5g-7a) ... Had a hat trick and a four-point night in a 4-2 Bruins win vs. Springfield (12/30) ... Began the season with Memphis of the CHL, recording nine points (4g-5a) in five games prior to signing with Providence ... Led the Bruins in assists (14) and points (22) during the Calder Cup playoffs ... Finished tied with teammate Andy Hilbert for the AHL playoff lead in assists and was fourth in playoff points (22) ... Recorded seven points (1q-6a) in Providence's five-game playoff series win against Lowell. 2003-04: Finished second on Cincinnati (AHL) in goals (18) and points (48), and was the only Mighty Ducks player to play all 80 games. 2002-03: Led Providence in points (74) and assists (49), and finished eighth in the AHL with 74 points ... Had 25 goals in his first full AHL season. **2001-02**: Made his AHL debut with Lowell and notched 16 points (6q-10a) in 30 games ... Played in one ECHL game with Florida and 44 UHL games with the B.C. Icemen ... Named to the UHL All-Rookie Team despite playing in only 44 games ... Finished second among all UHL rookies with 58 points.

College Career

2000-01: Was named the NCAA Division III Player of the Year by the coaches' association and USCHO.com ... Named to the NCAA East All-American First Team ... Led Norwich (ECAC East) in goals (26), assists (30) and points (56) for the third consecutive season ... Graduated as Norwich's all-time leader in goals (114), assists (124) and points (238) ... Selected as the ECAC East Player of the Year and a first-team all-conference choice ... Won the inaugural Joe Concannon Award as the top Division II/III player in New England. 1999-00: Helped Norwich to the NCAA Division III National Championship ... Established school record with 77 points ... Led Norwich in goals (36), assists (41) and points for the second consecutive year ... Named ECAC East Player of the Year and First-Team All-American. 1998-99: Selected as USCHO.com National Player of the Year during his sophomore season at Norwich ... Led Norwich in goals (33), assists (39) and points (72).

NHL Transactions

Signed as a free agent by Anaheim on Aug. 29, 2003 ... Signed as free agent by Carolina on Aug. 4, 2005 ... Signed as a free agent by Washington on July 3, 2008.

Personal

Lists baseball as his favorite sport other than hockey ... Fondest hockey memory was his first NHL goal ... Enjoys golfing and cooking.





NICKLAS BACKSTROM

Center • Ht.: 6'1" • Wt.: 210 • Shoots: Left Born: November 23, 1987 (Gavle, Sweden)

Drafted: Capitals' first-round choice, fourth overall, in the 2006 Entry Draft



vs.			

	GP	G	A	Pts	PIM
ANA	2	1	1	2	0
ATL	20	8	15	23	2
BOS	12	4	11	15	10
BUF	12	5	5	10	2
CGY	3	0	2	2	0
CAR	20	5	17	22	8
CHI	3	2	1	3	0
COL	3	2	1	3	2
CBJ	5	1	1	2	0
DAL	2	0	3	3	0
DET	4	1	2	3	0
EDM	3	2	0	2	2
FLA	20	5	18	23	8
LA	3	1	2	3	2
MIN	3	1	0	1	2
MTL	12	5	6	11	4
NSH	4	2	1	3	4
NJ	12	3	11	14	2
NYI	12	2	7	9	6
NYR	12	3	10	13	8
OTT	12	5	10	15	6
PHI	12	5	16	21	8
PHX	2	0	1	1	2
PIT	12	1	19	20	18
SJ	3	0	3	3	4
STL	3	0	2	2	2
TB	20	3	15	18	14
TOR	12	2	9	11	4
VAN	3	0	0	0	0

Playoffs vs. the NHL

GF	u	Аг	15	FIIVI
7	0	7	7	4
7	4	2	6	2
7	3	5	8	4
	7 7 7	7 4	7 0 7 7 4 2	7 4 2 6

CAREE	R STATISTIC	S Re	gular	Seas	on								Play	yoff	S		
Year	Team	League	GP	G	Α	Pts	PIM	+/-	PP	SH	GW	S	GP	G	Α	Pts	PIM
2004-05	Brynas	J20Selit	29	17	17	34	24	-	-	-	-	-	10	1	1	2	0
	Brynas	SEL	19	0	0	0	2	-	-	-	-	-	-	-	-	-	-
2005-06	Brynas	SEL	46	10	16	26	30	-	-	-	-	-	4	1	0	1	2
	Brynas	J20Selit	-	-	-	-	-	-	-	-	-	-	1	0	0	0	2
Sweden	WJC	6	4	3	7	2	-	-	-	-	-	-	-	-	-	-	
	Sweden	WC	4	0	0	0	0	-	-	-	-	-	-	-	-	-	-
2006-07	Brynas	SEL	45	12	28	40	46	-	-	-	-	-	7	3	3	6	6
	Sweden	WJC	7	0	7	7	6	-	-	-	-	-	-	-	-	-	-
	Sweden	WC	9	1	5	6	4	-	-	-	-	-	-	-	-	-	-
2007-08	CAPITALS	NHL	82	14	55	69	24	13	3	0	4	153	7	4	2	6	2
	Sweden	WC	9	3	4	7	4	-	-	-	-	-	-	-	-	-	-
2008-09	CAPITALS	NHL	82	22	66	88	46	16	14	0	1	174	14	3	12	15	8
2009-10	CAPITALS	NHL	82	33	68	101	50	37	11	0	4	222	-	-	-	-	-
	Sweden	Olympics	4	1	5	6	0	-	-	-	-	-	-	-	-	-	
NHL/CAF	PITALS TOTALS		246	69	189	258	120	66	28	0	9	549	21	7	14	21	10

NHL All-Rookie Team (2008)

CAREER HIGHLIGHTS

First NHL Game: 10/5/07 (WSH 3 at ATL 1) First NHL Assist: 10/5/07 (WSH 3 at ATL 1) First NHL Goal: 11/8/07 (WSH 4 at OTT 1, Emery)

Most Goals in a Game: 2 (9 times, last: 4/9/10, WSH 5 vs ATL 2) Most Assists in a Game: 4 (5 times, last: 2/4/10, WSH 6 at NYR 5) Most Points in a Game: 5 (3 times, last: 2/4/10, WSH 6 at NYR 5, 1G-4A)

Most Shots in a Game: 7 (1/29/10, WSH 4 vs FLA 1) **Most PIM in a Game:** 10 (2/7/10, WSH 5 vs PIT 4 OT)

Most Ice Time in a Game: 26:25 (3/30/10, WSH 4 at OTT 5 OT) Multiple-Point Games: 63 (last: 4/9/10, WSH 5 vs ATL 2, 2G-1A) Longest Goal Streak: 3 (3 times, last: 12/19/09-12/26/09, 4G)

Longest Assist Streak: 9 (1/23/10-2/10/10, 14A) Longest Point Streak: 10 (2/11/09-3/1/09, 4G-9A)

Penalty Shots: None Shootouts: 6/14

PLAYOFF CAREER HIGHLIGHTS

Most Goals in a Game: 1 (7 times, last: 5/9/09, WSH 3 vs PIT 4 OT)

Most Assists in a Game: 3 (4/20/09, WSH 4 vs NYR 0) Most Points in a Game: 3 (4/20/09, WSH 4 vs NYR 0, 3A)

DID YOU KNOW?

Nicklas Backstrom led the NHL with 48 points on the road this season.



NICKLAS BACKSTROM

Has 189 career assists, the most by a Capital in his first three seasons, and 258 points, trailing only Alex Ovechkin (310) for scoring by a Cap in a player's first three seasons ... Sixth in NHL history in assists in a player's first three years, trailing only Wayne Gretzky, Peter Stastny, Denis Savard, Mario Lemieux and Sidney Crosby ... Only Backstrom, Gretzky and Stastny each had at least 55 assists in each of their first three seasons ... Ranks third in the league in assists over the last three years (trailing Henrik Sedin and Joe Thornton) ... One of only 19 players (three of them Caps) averaging at least a point per game over the last three seasons ... The top-scoring player from his draft class (2006) ... Already ranks 27th in career scoring for the Capitals and has two of the team's top four single-season assist totals ... Has never missed an NHL game in his career (246 games), the longest active streak on the team.

2009-10

The only Capitals player to compete in every game ... Second on the team in scoring and set career highs in points (101), goals (33) and assists (68) ... Third in the NHL with 68 assists and fourth with 101 points ... Became the fourth Capital to reach the 100-point milestone in a season, joining Alex Ovechkin (four times), Mike Gartner and Dennis Maruk (one each) ... He and Ovechkin became the first Capitals teammates to record 100-plus points in the same season ... First Washington center in 20 years to record 30 goals (Mike Ridley, 1989-90) ... Second Capital ever with 30 goals and 60 assists in the same season (Dennis Maruk had 60g-70a in 1981-82) ... Led the NHL with 48 points (15g-33a) on the road ... His 68 assists place him third in team history for a single season ... Had 34 assists at home and 33 on the road... Ranked fourth in the NHL with 26 power-play assists and tied for third with 37 power-play points ... Led the team with 12 game-winning assists ... Third on the team with 11 PPG and fourth on the team and in the NHL with a +38rating ... Had a nine-game point streak, two five-game point streaks and three four-game point streaks this season ... Had seven multiple-goal games, five more than in his first two seasons combined ... Team was 22-2-2 when he scored a goal and 41-6-8 when he had a point ... Scored 13 of his 33 goals in the third period ... Posted 10 assists and 12 points in four games vs. PHI ... After scoring four goals in the first 26 games of the season (0.15 goals per game) he posted 29 goals in the final 56 games from 11/30 on (0.52) ... Tied his single-game career high with five points (1g-4a) at PHI (12/5) and at NYR (2/4) and had 11 other games with at least three points ... Had 21 points (8q-13a), including one GWG, in the final 10 minutes and overtime ... Had 19 points (9q-10a) in 13 games in December and 17 points in both October and January ... Assisted on Ovechkin's 50th goal to earn his 100th point 4/9 vs. ATL ... The two became the eighth teammates all-time to hit 50 goals and 100 points in the same game, the first since Craig Simpson and Mark Messier in 1988 ... Named NHL First Star of the Week for the week ending 12/6 after recording nine points (4a-5a) ... Was named NHL Third Star of the Week once in January. February and April ... Represented Sweden at the 2010 Olympics in Vancouver.

Career

2008-09: Paced NHL sophomores and tied for ninth in the NHL with 88 points ... One of only two Capitals (with Brooks Laich) to play in every game; has never missed an NHL game in his career ... Second on the team in scoring and registered career highs in points (88), goals (22) and assists (66) ... His 88 points were the most by a Capital other than Alex Ovechkin in 20 years (Mike Ridley had 91 in 1988-89) ... Tied for third in the NHL with 66 assists ... His 66 assists ranked third in team history for a single season ... His 22 goals were 57% more than his rookie season ... Tied for fourth in the NHL with 28 power-play assists and tied for second with 24 divisional assists (Ovechkin was first with 26) ... Third on the team with 14 PPGs and a +16 rating ... Led the team and fifth in the league with 77 takeaways ... Averaged 19:56 TOI, second among Caps forwards ... Third on the team with 21 multiple-point games and first with 15 multiple-assist games ... Team was 14-6-1 when he scored a goal and 39-13-4 when he had a point ... Eleven of his 22 goals came in the first period ... Named to the NHL YoungStars Game but did not participate ...



Alex Ovechkin (left) and Nicklas Backstrom pose with the puck from Ovechkin's 50th goal and Backstrom's 100th point of the season.

Had only four points in his first 12 games this season, but recorded 84 points in the final 70 games ... Recorded a single-game career high five points (1g-4a) at NJ (11/15), with a hand in every Caps goal ... Named the NHL's First Star of the Week for the week ending 11/16 (2g-9a, +10) ... Won 52.7% of his faceoffs after the NHL All-Star Game ... Notched a 10-game point streak (4g-9a) from 2/11-3/1 ... Scored two goals 3/27 vs. TB ... His 12 assists in 14 playoff games led the Caps, while his 15 points ranked second on the team behind Ovechkin ... Led the NHL with seven assists in the first round of the playoffs ... Finished with the second-best assist total in Caps playoff history, one shy of Andrei Nikolishin's single-season record (13, 1998) ... Had a point in all seven Capitals wins in the playoffs ... Two of his goals were PPGs ... Recorded a nine-game point streak (3g-8a from 4/24—5/11) ... Notched three assists on 4/20 at NYR in Game 3 of the ECQF ... Tallied eight points (3g-5a) vs. PIT in the ECSF ... Scored goals in Games 3, 4 and 5 vs. PIT (3g-1a; 5/6—5/9). 2007-08: Runner-up for the Calder Trophy as the NHL's rookie of the year ... Named to the NHL All-Rookie Team and played in the NHL YoungStars Game ... One of four Capitals to play in every game ... Paced NHL rookies in assists (55) and finished second in points (69); finished 11th in the NHL in assists ... His 55 assists set a Capitals rookie record; he is the second most prolific rookie scorer in Capitals history ... Tied for third among rookies with a +13 rating and had the highest rating among the top 15 rookie scorers ... Led the Capitals and all NHL rookies with 72 takeaways; tied for sixth in the league ... Had 60 points (13g-47a) after Thanksgiving, 30% more than any other rookie; was +18 in that time and had three four-point games ... Finished +19 outside the Southeast Division, which led all rookies against non-divisional opponents ... The only rookie with at least 45 points to have a plus-rating in both home and road games ... Tied for first among rookies in power-play assists (22) and ranked third in rookie power-play points (25) ... Tied for second among rookies with four GWGs (11/8 at OTT; 11/23 at PHI; 3/5 at BUF and 3/25 at ATL) ... Team was 11-2-0 when he scored a goal and 30-10-4 when he had a point ... Notched his first NHL point, an assist, in his first game, 10/5 at ATL ... Scored his first NHL goal 11/8 at OTT ... Posted his first multiple-point game (1g-2a) on his 20th birthday and Bruce Boudreau's NHL coaching debut, 11/23 at PHI ... Became the first rookie in NHL history to post back-to-back four-assist games (1/19 vs. FLA and 1/21 at PIT); had his third four-point game (1g-3a) vs. TOR (3/3) ... In the final 18 games of the season he had 18 points (5g-13a) and was +16 ... Scored two goals within 32 seconds – the fastest two goals by a Cap all year – to lead Washington to a dramatic third-period comeback 3/21 at ATL ... Shared the team lead in playoff goals (4) and was



NICKLAS BACKSTROM

tied for second in the NHL in first-round goals ... Led all NHL rookies in first-round goals and shared the lead among rookies in points ... Ranked tied for fourth on the team with six points in seven playoff games ... Finished a team-best +3 in the playoffs ... Had an assist in his first career playoff game, 4/11 vs. PHI ... Scored goals in four straight games to close out the ECQF series vs. PHI, notching the Capitals' first goal in each of those games ... Three of his four goals came in the first period ... Represented Sweden in the World Championship.

European Career

2006-07: Played 45 games for Brynas in the Swedish Elite League ... Led the team in points (40) and assists (28) ... Finished 15th in the league in assists and 22nd in scoring despite playing fewer games than all but two of the players who finished with more points ... Played in seven playoff games, recording three goals and six points ... Represented Sweden in the World Junior Championship, posting seven points, all assists ... Played for Sweden in the World Championship, finishing tied for fifth on the team with six points (1g-5a). 2005-06: Named Rookie of the Year in the Swedish Elite League, a league all-star and the best forward for Brynas ... Played in 46 games for Brynas, leading the team in points (26) and ranking second in goals (10) ... Recorded one playoff goal in four games ... Represented Sweden in the World Junior Championship and the World Championship. 2004-05: Split the season between the junior and senior leagues for Brynas ... Played in 19 games in the Elite League ... Played in 29 games for the junior team, recording 34 points (17g-17a).

International Career

Has represented Sweden in six international competitions, participating in the World Junior Championship twice, the World Championship three times and the 2010 Olympic team. 2010: The youngest member of the Swedish Olympic team ... Recorded six points (1g-5a) in four games. 2008: Tied for third on the Swedish team with seven points (3g-4a) in nine games at the World Championship ... Second on the team with 27 shots. 2007: Recorded seven points, all assists, in seven games at the World Junior Championship ... Posted six points (1q-5a) in nine games at the World Championship, helping Sweden to a fourth-place finish ... Ranked tied for fifth on the team in points. 2006: Posted seven points (4g-3a) in six games in the World Junior Championship, leading the Swedes in goals and ranking second in points ... Named Sweden's best forward in the tournament ... Finished tied for fifth in the tournament in points and tied for third in goals ... Made his debut at the World Championship, playing in four games and helping Sweden win the gold medal.


NHL Transactions

Selected by Washington in the first round, fourth overall, in the 2006 Entry Draft.

Personal

Son of Anders and Christine Backstrom ... Anders played professionally in Sweden and was a draft pick of the New York Rangers (10th round, 203rd overall, in 1980) ... Brother, Kristoffer, is a defenseman playing in Sweden ... Enjoys golf and tennis ... On the cover of the Swedish edition of EA Sports' NHL10 video game .. Threw out the first pitch at the Washington Nationals-Baltimore Orioles game May 21, 2007, at RFK Stadium, the first baseball game he ever attended.





JAY BEAGLE

Center • Ht.: 6'3" • Wt.: 204 • Shoots: Right Born: Oct. 16, 1985 (Calgary, Alberta)

Acquired: Signed as a free agent, March 26, 2008



vs. the NHL

	GP	G	ΑF	ts	PIM
BUF	1	0	0	0	0
FLA	2	0	0	0	2
MTL	2	0	0	0	2
NYR	2	0	1	1	0
OTT	1	1	0	1	0
PIT	1	0	0	0	0
TOR	1	0	0	0	0

Playoffs vs. the NHL

	GP	G	ΑF	ts	PIM
PIT	4	0	0	0	0

CAREE	R STATISTIC	S Re	gular	Seas	on								Pla	yoffs	6		
Year	Team	League	GP	G	A	Pts	PIM	+/-	PP	SH	GW	S	GP	G	Α	Pts	PIM
2003-04	Calgary	AJHL	58	10	27	37	100	-	-	-	-	-	-	-	-	-	-
2004-05	Calgary	AJHL	64	28	42	70	114	-	-	-	-	-	-	-	-	-	-
2005-06	AkAnchorage	WCHA	31	4	6	10	40	-	-	-	-	-	-	-	-	-	-
2006-07	AkAnchorage	WCHA	36	10	10	20	93	-	-	-	-	-	-	-	-	-	-
	Idaho	ECHL	8	2	8	10	4	-	-	-	-	-	18	1	2	3	22
2007-08	Hershey	AHL	64	19	18	37	41	-	-	-	-	-	5	0	1	1	2
2008-09	CAPITALS	NHL	3	0	0	0	2	-3	0	0	0	5	4	0	0	0	0
	Hershey	AHL	47	4	5	9	37	-	-	-	-	-	18	1	3	4	16
2009-10	CAPITALS	NHL	7	1	1	2	2	-1	0	0	0	10	-	-	-	-	-
	Hershey	AHL	66	16	19	35	25	-	-	_	-	-	-	-	-	_	_
NHL/CAP	ITALS TOTALS		10	1	1	2	4	-4	0	0	0	15	4	0	0	0	0

CAREER HIGHLIGHTS

First NHL Game: 2/11/09 (WSH 4 at NYR 5 SO) **First NHL Assist:** 11/17/09 (WSH 4 at NYR 2) First NHL Goal: 11/23/09 (WSH 3 at OTT 4 OT, Elliott) **Most Goals in a Game:** 1 (11/23/09, WSH 3 at OTT 4 OT) **Most Assists in a Game:** 1 (11/17/09, WSH 4 at NY 2)

Most Points in a Game: 1 (two times, last: 11/23/09, WSH 3 at OTT 4 OT) Most Shots in a Game: 3 (two times, last: 11/21/09, WSH 1 at TOR 2 SO) Most PIM in a Game: 2 (two times, last: 11/28/09, WSH 4 vs MTL 3) Most Ice Time in a Game: 11:00 (11/21/09, WSH 1 at TOR 2 SO)

Penalty Shots: None Shootouts: None

DID YOU KNOW?

Jay Beagle made his Stanley Cup playoff debut last season, skating four games in the Eastern Conference Semifinals against Pittsburgh.



JAY BEAGLE

2009-10

Appeared in seven games for Washington, posting two points (1q-1a) and two PIM ... Recorded his first NHL point with an assist 11/17 at NYR ... Scored his first career goal 11/23 at OTT ... Logged a career high 11:00 of ice time on 11/21 at TOR ... Played in 66 games for Hershey (AHL), netting 35 points (16g-19a) and 25 PIM ... Scored two SHG for the Bears.

Career

2008-09: Appeared in three games for Washington, recording two PIM and five shots ... Made NHL debut at NYR (2/11), posting three shots ... Played a season-high 9:12 on 3/1 vs. FLA ... Made his NHL playoff debut 5/8 at PIT and played in each of the last four games of the ECSF series ... Played in 46 games for Hershey (AHL), netting nine points (4q-5a) and 37 PIM ... Added a goal and three assists in the AHL playoffs, appearing in 18 games as Hershey won the Calder Cup. **2007-08:** Skated in 64 games for Hershey and had 37 points (19g-18a) ... Tied for 22nd among AHL rookies in scoring ... Ranked tied for fifth on the team in goals ... Had seven multiple-point games, including a trio of three-point games ... Tallied two goals and one assist against Norfolk (12/2) ... Had two goals vs. Worcester (2/10) ... Dished out three assists against Binghamton (4/13) ... Had one assist in five playoff games.

College/Junior Career

2006-07: Appeared in 36 games for the University of Alaska-Anchorage (WCHA), recording 20 points (10g-10a) ... Named WCHA Offensive Player of the Week (10/23) ... Made his ECHL debut with the Idaho Steelhounds (3/23) ... Had at least a point in four of his eight regular-season games with Idaho ... His first point as a pro, an assist, came against Long Beach (3/28) ... On 3/30 had a goal and two assists vs. Long Beach ... Had three straight three-point games from 3/30—4/4 ... Had one goal and two assists in 18 playoff games. 2005-06: Had 10 points (4g-6a) in 31 games for Alaska-Anchorage ... Totaled 40 PIM ... Recorded his first collegiate point with an assist in the first game of the season ... Ended the year as the team's second leading rookie scorer. 2004-05: Played in 64 games for Calgary of the AJHL ... Had 70 points (28g-42a) ... Racked up 114 PIM ... Ranked ninth in AJHL scoring ... Received team's most inspirational award. 2003-04: Skated in 58 games for Calgary of the AJHL ... Totaled 37 points (10g-27) ... Named the team's top rookie.


NHL Transactions

Signed as a free agent by Washington on March 26, 2008.

Personal

Enjoys boating and mountain biking in the offseason ... Favorite athlete is Steve Yzerman ... Top hockey memories are winning the Air Canada Cup in midget hockey and the Calder Cup last season.





ERIC BELANGER

buh-LAWN-zhav

Center • Ht.: 5'11" • Wt.: 187 • Shoots: Left Born: Dec. 16, 1977 (Sherbrooke, Quebec)

Drafted: Los Angeles' fourth-round choice, 96th overall, in the 1996 Entry Draft Acquired: From Minnesota for Washington's second-round pick in the 2010 Entry Draft



vs. tl	ne NF	IL			
	GP	G	ΑI	Pts	PIM
ANA	35	7	14	21	14
ATL	14	3	5	8	4
BOS	14	6	2	8	0
BUF	11	2	4	6	2
CGY	34	5	7	12	22
CAR	17	2	6	8	8
CHI	29	5	10	15	8
COL	34	7	7	14	8
CBJ	29	5	8	13	10
DAL	33	4	10	14	20
DET	28	4	5	9	12
EDM	35	6	13	19	14
FLA	17	1	6	7	12
LA	10	3	3	6	4
MIN	16	5	4	9	10
MTL	12	5	2	7	6
NSH	27	6	9	15	18
NJ	7	1	2	3	4
NYI	10	3	3	6	4
NYR	13	3	2	5	8
OTT	11	2	3	5	0
PHI	9	1	3	4	6
PHX	34	8	8	16	16
PIT	12	4	5	9	4
SJ	28	3	7	10	14
STL	29	9	6	15	20
ТВ	20	3	2	5	6
TOR	11	1	7	8	2
VAN	37	5	7	12	16
WSH	18	2	8	10	11

Playoffs vs. the NHL

	ui	u		LO	
COL	20	0	1	1	10
DET	6	1	3	4	0
NYR	4	1	0	1	12

CAREE	R STATISTIC	S Re	gular	Seas	on								Pla	yoff	3		
Year	Team	League	GP	G	Α	Pts	PIM	+/-	PP	SH	GW	S	GP	G	Α	Pts	PIM
1993-94	Magog	QAAA	32	19	24	43	24	-	-	-	-	-	13	5	6	11	36
1994-95	Beauport	QMJHL	71	12	28	40	24	-	-	-	-	-	18	5	9	14	25
1995-96	Beauport	QMJHL	59	35	48	83	18	-	-	-	-	-	20	13	14	27	6
1996-97	Beauport	QMJHL	31	13	37	50	30	-	-	-	-	-	-	-	-	-	-
1996-97	Rimouski	QMJHL	31	26	41	67	36	-	-	-	-	-	4	2	3	5	10
1997-98	Fredericton	AHL	56	17	34	51	28	-1	6	0	3	110	4	2	1	3	2
1998-99	Springfield	AHL	33	8	18	26	10	8	1	0	0	67	3	0	1	1	2
1998-99	Long Beach	IHL	1	0	0	0	0	0	0	0	0	2	-	-	-	-	-
1999-00	Lowell	AHL	65	15	25	40	20	-5	6	0	3	116	7	3	3	6	2
2000-01	Los Angeles	NHL	62	9	12	21	16	14	1	2	1	80	13	1	4	5	2
2000-01	Lowell	AHL	13	8	10	18	4	7	1	1	2	29	-	-	-	-	-
2001-02	Los Angeles	NHL	53	8	16	24	21	2	2	1	1	67	7	0	0	0	4
2002-03	Los Angeles	NHL	62	16	19	35	26	-5	0	3	1	114	-	-	-	-	-
2003-04	Los Angeles	NHL	81	13	20	33	44	-16	0	1	2	132	-	-	-	-	-
2004-05	HC Forst Bolzan	o Italy	12	13	10	23	20	-	-	-	-	-	9	3	7	10	33
2005-06	Los Angeles	NHL	65	17	20	37	62	-5	5	0	1	119	-	-	-	-	-
2006-07	Carolina	NHL	56	8	12	20	14	-2	3	0	1	100	-	-	-	-	-
	Atlanta	NHL	24	9	6	1 5	12	0	1	0	0	49	4	1	0	1	12
2007-08	Minnesota	NHL	75	13	24	37	30	-6	7	1	3	115	6	0	0	0	4
2008-09	Minnesota	NHL	79	13	23	36	26	-5	4	0	4	147	-	-	-	-	-
2009-10	Minnesota	NHL	60	13	22	35	28	-1	3	0	3	120	-	-	-	-	-
	CAPITALS	NHL	17	2	4	6	4	3	0	0	0	31	-	-	-	-	
NHL TOTA	ALS		634	121	178	299	283	-21	26	8	17	1074	30	2	4	6	22

CAREER HIGHLIGHTS

First NHL Game: 10/6/00 (LA 4 at WSH 1) First NHL Goal: 10/6/00 (LA 4 at WSH 1, Billington) **First NHL Assist:** 10/6/00 (LA 4 at WSH 1) **Most Goals in a Game:** 3 (12/17/02, LA 6 vs. STL 2) **Most Assists in a Game:** 4 (11/15/07, MIN 4 at EDM 2) **Most Points in a Game:** 4 (11/15/07, MIN 4 at EDM 2, 4A) **Most PIM in a Game:** 5 (10/16/01, LA 2 vs WSH 3 OT) **Most Ice Time in a Game:** 24:19 (10/18/08, MIN at TB) **Longest Goal Streak:** 3 (3 times, last: 2/7/06–2/11/06, 3G) **Longest Assist Streak:** 4 (10/29/02–11/4/02)

CAREER PLAYOFF HIGHLIGHTS

Longest Point Streak: 6 (11/11/05–11/22/05, 4G-4A)

Most Goals in a Game: 1 (two times; last: 4/12/07, ATL 3 vs NYR 4) Most Assists in a Game: 1 (four times; last: 5/4/01, LA 1 at COL 0) Most Points in a Game: 2 (4/18/01, LA 4 vs DET 3, 1G-1A)

DID YOU KNOW?

Eric Belanger made his NHL debut at Verizon Center centering a line with Luc Robitaille. He scored his first goal and added two assists in the game (10/6/00).



ERIC BELANGER

2009-10

Combined to record a career-high 41 points (15g-26a) between MIN and Washington ... Had three GWGs and three PPGs, all with MIN ... Recorded three points (1g-2a) in the second game of the season, 10/6 vs. ANA, sparking a five-game point-scoring streak (10/6—10/16, 2g-6a) ... Had two multiple-goal games for MIN (12/28 at LA and 1/6 vs. CGY) ... His two goals 1/6 vs. CGY came in his 600th NHL game ... Joined the Capitals via trade on 3/3 and made his debut the next night ... Scored first goal as a Capital in his second game, 3/6 vs. NYR ... Was +3 in 15 games with Washington ... His 15th goal on 4/11 vs. BOS was the fastest Caps goal after an opposition tally in 2009-10 (19 seconds) ... Had points in each of the last two games of the season (1g-1a).

Career

2008-09: Seventh on MIN with 35 points (13g-22a) while ranking sixth in assists ... Had four GWGs and four PPGs ... Nine of his 23 assists came on the power play, with two others coming shorthanded ... Wild was 18-1-1 when he played to a plus-rating, and went 9-3-0 when he scored a goal ... Had sixth career multi-goal game (including GWG) 10/11 vs. BOS and first since 3/2/07 ... Played in 500th NHL game 12/1 vs. COL ... Potted 100th career NHL goal (GWG) 12/3 vs. STL ... Tallied goal and assist 12/4 at ANA ...Notched two assists 3/17 vs. COL ... Scored fourth GWG, also a PPG, 4/7 vs. DAL ... Recorded three points (1g-2a) in last five games. 2007-08: Tied career high with 37 points (13g-24a) during his first season with MIN ... Set career high with 24 assists ... Notched assist in first MIN game 10/4 vs. CHI ... Scored third-period GWG, shorthanded, 10/13 at PHX, his first SHG since 10/10/03 at PIT... Became fourth player in team history with four assists in a game – setting career high in points and assists in a game – 11/14 at EDM ... Fourth assist was also the 200th NHL point of his career ... Collected a point in four consecutive games 12/27—1/3 (2q-4a) ... Missed seven games 3/9—3/22 with a broken toe suffered 3/7 at ATL. 2006-07: Matched a career high for goals in a season with 17 between CAR and ATL ... Won 53.1% of his faceoffs ... Recorded eight multiplepoint games including five with ATL ... Skated in 400th career NHL contest 3/31 at BOS. 2005-06: Set a career high for goals in a season with 17 with LA ... Also set career high in points with 37 (17g-20a) and PPGs with five in 65 games ... Ranked tied for fifth on club in goals and tied for fourth with 28 takeaways ... Had five multiple-point games ... Registered career high six-game point streak 11/11—11/22 (4g-4a) ... Tallied threegame goal streak 2/7-2/11. 2004-05: Played in Italy for HC Forst Bolanzo, where he recorded 23 points (13q-10a) in 12 games. 2003-04: Led LA in faceoffs for fourth consecutive season at 53.6% ... Notched five-game point streak 1/3-2/13 (2q-3a) ... Finished with a career-high nine shots and tallied a goal 10/10 at PIT ... Goal came on his first shot of the game and was the first shot faced by PIT's Marc-Andre Fleury in the NHL. 2002-03: Finished third season with LA second on the club with 16 goals ... Improved his assist (19) and point totals (35) for third consecutive year ... Notched first career hat trick in 6-2 win 12/17 vs. STL ... Led LA and tied for seventh in the NHL with three SHGs ... Paced the team in faceoffs for the third straight season, winning 51.8% of his draws. 2001-02: Led LA and ranked seventh in the NHL in faceoffs at 57.7%. 2000-01: Made his NHL debut for LA and picked up three points (1q-2a), including his first NHL goal, in a 4-1 victory 10/6 at WSH ... Led all rookies and ranked 12th in NHL in faceoffs at 56.4% ... Finished a career high +14, which ranked fourth among league rookies ... Scored first career playoff goal in OT at 2:38 in Game 4 as LA overcame 3-0 deficit to beat Detroit, 4-3 ... Ranked second among rookies in playoff scoring. **1999-00:** Finished third for Lowell (AHL) with 40 points (15g-25a) and tied for club lead in playoff scoring with six points (3g-3a). **1998-99:** Appeared in just 33 games with Springfield (AHL) due to injuries including a back ailment and tallied 26 points (8g-18a). 1997-98: Tied for third in scoring for Fredericton (AHL) with 51 points (17g-34a) in 56 games during first professional season.


NHL Transactions

Los Angeles's fifth-round choice, 96th overall, in the 1996 Entry Draft ... Acquired by Carolina along with Tim Gleason from Los Angeles in exchange for Oleg Tverdovsky and the rights to Jack Johnson, Sept. 29, 2006 ... Acquired by Nashville from Carolina in exchange for Josef Vasicek, Feb. 9, 2007 ... Acquired by Atlanta from Nashville in exchange for Vitaly Vishnevski, Feb. 10, 2007 ... Signed by Minnesota as a free agent, July 3, 2007 ... Acquired by Washington from Minnesota in exchange for a second-round pick in the 2010 NHL Entry Draft, March 3, 2010.

Personal

Nicknamed "Belly" ... Names his parents as the people who inspired his hockey career ... Enjoys playing the Montreal Canadiens ... Favorite video game is Wii Tennis ... In his free time he enjoys golf, tennis, surfing, and road biking.





CHRIS BOURQUE

Left Wing • Height: 5'8" • Weight: 178 • Shoots: Left Born: January 29, 1986 (Boston, Mass.)

Drafted: Capitals' second-round choice, 33rd overall, in the 2004 Entry Draft

Acquired: Claimed off waivers from Pittsburgh, Dec. 5, 2009



vs. the NHL ANA ATL 3 **BOS** 0 **BUF** CAR 0 CBJ COL 0 FLA 2 LA 0 0 MIN 0 0 N.J NYI NYR 0 OTT PHX 0 0 0 SJ 1 0 0 ΤB 0 0

0 0

TOR

CAREE	R STATISTIC	S Re	gular	Seas	on								Play	yoffs	3		
Year	Team	League	GP	G	A	Pts	PIM	+/-	PP	SH	GW	S	GP	G	Α	Pts	PIM
2003-04	Cushing Acad.	Hi-School	31	37	53	90	96	-	-	-	-	-	-	-	-	-	-
2004-05	Boston Univ.	H-East	35	10	13	23	50	-	-	-	-	-	-	-	-	-	-
	United States	WJC	3	1	1	2	0	-	-	-	-	-	-	-	-	-	-
	Portland	AHL	6	1	1	2	2	-	-	-	-	-	-	-	-	-	-
2005-06	Hershey	AHL	52	8	28	36	40	-	-	-	-	-	1	0	0	0	0
	United States	WJC	7	7	1	8	12	-	-	-	-	-	-	-	-	-	-
2006-07	Hershey	AHL	76	25	33	58	49	-	-	-	-	-	19	2	6	8	16
2007-08	CAPITALS	NHL	4	0	0	0	2	E	0	0	0	4	-	-	-	-	-
	Hershey	AHL	73	28	35	63	56	-	-	-	-	-	5	1	3	4	8
2008-09	CAPITALS	NHL	8	1	0	1	0	E	0	0	0	11	-	-	-	-	-
	Hershey	AHL	69	21	52	73	57	-	-	-	-	-	22	5	16	21	30
2009-10	Pittsburgh	NHL	20	0	3	3	10	-4	0	0	0	20	-	-	-	-	-
	CAPITALS	NHL	1	0	0	0	0	-2	0	0	0	1	-	-	-	-	-
	Hershey	AHL	49	22	48	70	26	_	-	_	-	-	-	-	-	-	-
NHL TOTA	ALS		33	1	3	4	12	-6	0	0	0	36	-	-	-	-	-
CAPITALS	STOTALS		13	1	0	1	2	-2	0	0	0	16	-	-	-	-	-

New England Prep School MVP (2004) • Hockey East All-Rookie Team (2005)

CAREER HIGHLIGHTS

First NHL Game: 11/6/07 (WSH 1 at ATL 2) First NHL Goal: 12/30/08 (WSH 4 at BUF 2, Miller) **First NHL Assist:** 10/28/09 (PIT 6 vs MTL 1)

Most Goals in a Game: 1 (12/30/08, WSH 4 at BUF 2)

Most Assists in a Game: 1 (3 times, last: 11/21/09, PIT 3 at ATL 2) **Most Points in a Game:** 1 (4 times, last: 11/21/09, PIT 3 at ATL 2, 1A) **Most Shots in a Game:** 3 (3 times, last: 10/31/09, PIT 1 vs MIN 2)

Most PIM in a Game: 4 (10/30/09, PIT 4 at CBJ 3 SO) **Most Ice Time in a Game:** 12:42 (11/19/09, PIT 2 at OTT 6)

Penalty Shots: None Shootouts: None

DID YOU KNOW?

Chris Bourque is one of four players to have been NHL teammates with both Alex Ovechkin and Sidney Crosby (also Kris Beech, Matt Cooke and Brent Johnson).



CHRIS BOURQUE

2009-10

Played a career-high 21 games in the NHL for PIT and Washington ... Was claimed off waivers on 9/28 PIT after a strong training camp with the Capitals ... Played 20 games for PIT and recorded three assists ... Registered his first career assist 10/28 vs. MTL ... Claimed off waivers by the Capitals 12/5 and assigned to Hershey (AHL) ... Recalled for one game (2/11 at OTT), but spent most of the season with the Bears ... Despite playing just 49 games in Hershey, finished fourth on the team with 70 points (22g-48a) ... Third on the team and tied for ninth in the AHL in assists ... Had three points (2g-1a) in his first game of the year for the Bears, 12/5 vs. Norfolk ... Had a five-point game 1/30 vs. Albany (1g-4a) to cap an eight-game point streak (1/9—1/30, 6g-14a).

Career

2008-09: Appeared in eight games for Washington, posting one goal and 11 shots ... Recorded his first NHL goal 12/30 at BUF in a 4-2 win ... Played in 68 games for Hershey (AHL), netting 72 points (21g-51a) and 57 PIM ... Ranked third on team in scoring and second in assists ... Had nine-game (12/27—1/11, 9a) and 10-game (2/28—3/28, 12a) assist streaks ... During his 10-game assist streak he recorded 18 points (6g-12a) ... Had 19 multiple-point games ... Ranked third on team and fifth in the league in scoring with 21 points in the Calder Cup playoffs ... His 16 assists ranked second on the team and in the league ... Led the league with 11 power-play assists ... Recorded an eight-game playoff scoring streak from 4/16—5/8 (1g-9a) ... Three of his five playoff goals were GWGs ... Had three points (1g-2a) in the deciding Game 5 at Providence ... Scored the GWG and added an assist in Game 6 at Manitoba to help the Bears win the Calder Cup. 2007-**08:** Appeared in four games for Washington, posting two PIM and four shots ... Made NHL debut at ATL (11/6), skating season-high 11:58 ... Played in 73 games for Hershey, netting 63 points (28g-35a) and 56 PIM ... Ranked second on team in scoring, third in goals and tied for second in assists ... Tallied six PPGs and three SHGs ... Had two GWGs ... Had six multiple-goal games and five multiple-assist games ... Scored a goal and had two assists in the season opener against Wilkes-Barre/Scranton (10/3) ... Had four goals against Hamilton (3/29) and three assists vs. Wilkes-Barre/Scranton (2/24) ... Recorded 15 points (8g-7a) in the final seven games on the regular season ... Had four points (1g-3a) in five playoff games. **2006-07:** Skated in 76 games for Hershey, netting 25 goals and 33 assists for 58 points ... Ranked fourth on the team in scoring and third in assists ... Seven of 25 goals were PPGs and two were SHGs ... Recorded 13 points (6g-7a) in nine consecutive games from 2/23-3/11 ... Tallied a goal and two assists against Manchester (11/25) ... Scored first career SHG against Manchester (11/29) ... Tallied a pair of goals vs. Toronto (12/16) ... Posted three points (2g-1a) at Manchester (3/9) ... Notched four points twice (3/31, 3g-1a; 4/6, 1g-3a) ... Tallied eight points (6g-2a) in 19 postseason games ... Registered two points in a 6-5 victory over Albany in Game 3 of the East Division semifinals. 2005-06: Recorded 36 points (8g-28a) in 52 games for Hershey ... Ranked 11th on the team in points and tied for eighth in assists ... Recorded points in three straight games, 10/22—10/28 ... Scored first two professional goals vs. Binghamton (10/23) ... Nominated for RBK Hockey/AHL Rookie of the Month award for October (2g-6a) ... Recorded five points (1g-4a) in 7-3 win over Portland (1/21) ... Picked up two assists in 4-1 win against Toronto (3/1) ... Recorded two assists against Lowell (3/31) ... Scored a goal and added an assist in 8-3 win against Binghamton (4/15).

College Career

2004-05: Played in 35 games with Boston University, recording 10 goals and 13 assists with 50 PIM ... Earned Hockey East All-Rookie Team honors ... Voted MVP in the 2005 Beanpot after scoring the overtime winner in the championship game ... Ranked tied for fifth on the team in points (23) and tied for fourth in goals ... Five of his 10 goals came on the power play, one was short-handed and three were game-winners ... Signed with Portland (AHL) at the end of his college season and played six games for the Pirates ... Posted his first professional point in his third AHL game with an assist 4/10 at Lowell ... Scored his first professional goal, the OT GWG, against Springfield (4/15).

Prep Career

2003-04: Played high school hockey at Cushing Academy, where he was named New England prep school MVP ... The team captain ... Recorded 37 goals and 53 assists (90 points) and logged 96 PIM in 31 games. 2002-03: Played 28 games for Cushing, recording 31 goals, 26 assists and 49 PIM.

International

Two-time member of the U.S. National Junior Team. 2006: Had a five-goal game for Team USA at 2006 World Junior Championship ... Led the U.S. with seven goals in seven games. 2005: Played for Team USA at the 2005 World Junior Championship in Grand Forks, N.D.


NHL Transactions

Selected by Washington in the second round, 33rd overall, in the 2004 Entry Draft ... Claimed off waivers by Pittsburgh, Sept. 28, 2009 ... Claimed off waivers from Pittsburgh, Dec. 5, 2009.

Personal

Enjoys golfing, watching movies and relaxing in his spare time ... Lists Dustin Pedroia of the Boston Red Sox as his favorite athlete ... Lists winning the Beanpot and Calder Cup, as well as his first NHL game, as his fondest hockey memories ... Son of Hockey Hall of Fame defenseman Ray Bourque ... Became the 23rd son of a Hall of Famer to play in the NHL when he made his debut.





MATT BRADLEY

Right Wing • Height: 6'3" • Weight: 201 • Shoots: Right

Born: June 13, 1978 (Stittsville, Ontario)

Drafted: San Jose's fourth-round choice, 102nd overall, in the 1996 Entry Draft

Acquired: Signed as a free agent, Aug. 18, 2005



ve ti	ne NH				
v3. ti	GP	G	ΑI	Pts	PIM
ANA	9	2	0	2	19
ATL	37	2	6	8	41
BOS	25	3	5	8	22
BUF	21	0	1	1	22
CGY	12	2	1	3	17
CAR	38	2	2	4	26
CHI	12	2	0	2	5
CBJ	13	1	2	3	12
COL	11	2	2	4	10
DAL	11	1	2	3	11
DET	13	3	2	5	2
EDM	12	0	1	1	14
FLA	38	3	2	5	42
LA	12	1	2	3	7
MIN	12	1	1	2	9
MTL	24	1	3	4	5
NSH	13	1	1	2	10
NJ	24	4	4	8	9
NYI	28	2	1	3	19
NYR	27	2	3	5	21
OTT	25	2	6	8	7
PHI	24	3	4	7	21
PHX	11	2	3	5	0
PIT	19	1	1	2	23
SJ	6	1	2	3	2
STL	10	0	0	0	24
TB	36	5	11	16	47
TOR	25	1	5	6	7
VAN	14	0	2	2	2

Play	offs v	s. tl	ne l	Н	L
	GP	G	ΑF	ts	PII
001	7		_	_	

2 3 5

WSH

COL	7	0	0	0	0
NYR	7	2	0	2	0
PHI	7	0	2	2	2
PHX	3	0	0	0	0
DIT	7	^	_	2	_

CAREE	R STATISTIC	CS Re	gular	Seas	on								Pla	yoffs	6		
Year	Team	League	GP	G	Α	Pts	PIM	+/-	PP	SH	GW	S	GP	G	Α	Pts	PIM
1995-96	Kingston	OHL	55	10	14	24	17	-	-	-	-	-	6	0	1	1	6
1996-97	Kingston	OHL	65	24	24	48	41	-	-	-	-	-	5	0	4	4	2
	Kentucky	AHL	1	0	1	1	0	-	-	-	-	-	-	-	-	-	-
1997-98	Kingston	OHL	55	33	50	83	24	-	-	-	-	-	8	3	4	7	7
	Canada	WJC	7	1	1	2	4	-	-	-	-	-	-	-	-	-	-
1998-99	Kentucky	AHL	79	23	20	43	57	-	-	-	-	-	10	1	4	5	4
1999-00	Kentucky	AHL	80	22	19	41	81	-	-	-	-	-	9	6	3	9	9
2000-01	San Jose	NHL	21	1	1	2	19	0	0	0	0	16	-	-	-	-	-
	Kentucky	AHL	22	5	8	13	16	-	-	-	-	-	1	1	0	1	5
2001-02	San Jose	NHL	54	9	13	22	43	22	0	0	2	63	10	0	0	0	0
2002-03	San Jose	NHL	46	2	3	5	37	-1	0	0	0	21	-	-	-	-	-
2003-04	Pittsburgh	NHL	82	7	9	16	65	-27	0	0	1	85	-	-	-	-	-
2004-05	Dornbirn	Austria-2	6	5	2	7	18	-	-	-	-	-	-	-	-	-	-
2005-06	CAPITALS	NHL	74	7	12	19	72	-8	0	0	1	87	-	-	-	-	-
2006-07	CAPITALS	NHL	57	4	9	13	47	-5	0	0	0	77	-	-	-	-	-
2007-08	CAPITALS	NHL	77	7	11	18	74	1	1	1	2	111	7	0	2	2	2
2008-09	CAPITALS	NHL	81	5	6	11	59	-1	0	0	1	98	14	2	4	6	0
2009-10	CAPITALS	NHL	77	10	14	24	47	6	0	1	5	98	-	-	-	-	
CAPITAL	S TOTALS		366	33	52	85	299	-7	1	2	9	471	21	2	7	8	2
NHL TOTA	ALS		569	52	78	130	465	-13	1	2	13	656	31	2	7	8	2

CAREER HIGHLIGHTS

First NHL Game: 10/6/00 (SJ 1 vs STL 4) First NHL Goal: 11/9/00 (SJ 2 at CBJ 5, Tugnutt) First NHL Assist: 10/12/00 (SJ 2 vs PHX 1)

Most Goals in a Game: 2 (3 times, last: 3/3/08, WSH 10 vs BOS 2) Most Assists in a Game: 2 (4 times, last: 1/7/10, WSH 5 vs OTT 2) Most Points in a Game: 3 (2 times, last: 3/3/08, WSH 10 vs BOS 2,

2G-1A)

Most Shots in a Game: 5 (3 times, last: 3/3/08, WSH 10 vs BOS 2) **Most PIM in a Game:** 17 (3 times, last: 1/12/10, WSH 4 at TB 7) Multiple-Point Games: 19 (last: 1/7/10, WSH 5 vs OTT 2, 2A) **Longest Goal Streak:** 2 (2 times, last: 11/11/05-11/12/05, 2G) **Longest Assist Streak:** 2 (6 times, last: 2/4/10-2/5/10, 2A) **Longest Point Streak:** 3 (4 times, last: 10/21/06-10/27/06, 1G-2A)

Penalty Shots: None Shootouts: 1/4

PLAYOFF CAREER HIGHLIGHTS

Most Goals in a Game: 2 (4/24/09, WSH 4 vs NYR 0) **Most Assists in a Game:** 2 (4/11/08, WSH 5 vs PHI 4)

Most Points in a Game: 2 (2 times, last: 4/24/09, WSH 4 vs NYR 0, 2G)

DID YOU KNOW?

Matt Bradley started the recycling program at the team's Kettler Capitals Iceplex practice facility and in the locker room at Verizon Center.



MATT BRADLEY

2009-10

Played in 77 games for Washington and set career highs in goals (10), assists (14) and points (24) ... Had 5g-7a both at home and on the road ... Team was 9-1-0 when he scored a goal and 14-2-5 when he recorded a point ... Tied for second on the team with five GWGs ... Had one SHG goal to join teammates Alexander Semin (2) and Brooks Laich (1) as the only Caps to score a SHG this year ... Took 98 shots, which is the same number he took last year in 81 games and is the second-highest total of his career ... Ranked ninth on the team with 47 PIMs, but took only six minor penalties all year ... Finished the year at +6 (was +9 on the road), the second-best rating of his career (+22 with SJ in 01-02) ... Was fifth on the team with 113 hits ... Had only eight giveaways all year, which was the fewest on the team for any player who played more than 40 games ... Had seven points (3g-4a) in 20 division games ... Had five points (3g-2a) in his first eight games of the season, which included two assists and a +2 rating 10/6 at PHI ... Notched the GWG at NYR (11/17) after returning to the game after a fight ... Skated a season-high 17:28 on 11/23 at OTT ... Had a goal and an assist and was +2 at COL (12/15) ... Handed out two assists 1/7 vs. OTT ... Registered two GWGs in his last five games of the season: 4/1 vs. ATL and 4/6 at PIT.

Career

2008-09: Played 81 games, third on the team behind Brooks Laich and Nicklas Backstrom, who played all 82 ... Tallied 11 points (5g-6a) ... The team was 4-1-0 when he had a goal and 7-3-0 when he registered a point ... Four of his 11 points (2g-2a) came against division foes and seven of his points (3g-4a) came on the road ... Three of his five goals came on his only shot of the game ... Was eighth on the team with 59 PIM, but was second on the team with nine major penalties; had only seven minor penalties all year, the fewest for any Cap who played more than 30 games ... Recorded the Caps' first home goal of the year on 10/11 vs. CHI ... Had the GWG at ANA (11/19) ... Notched points in consecutive games (11/22—11/24, 1g-1a) ... Took a season high five shots vs. NYI (12/4) ... Recorded his 100th career NHL point 12/12 vs. OTT ... Named First Star on 1/1 vs. TB after tallying a goal, an assist and a +3 rating ... Played in all 14 Stanley Cup playoff games and averaged 12:44 of ice time, up 2:08 per game from the regular season ... Tied for eighth on the team with six points (2g-4a) ... Both goals came in Game 5 of the ECQF vs. NYR (4/24), the first two goals of the game. **2007-08:** Played in 77 games and tallied 18 points (7g-11a) ... Posted a career-high 111 shots on goal ... Fifth on the team with 126 hits ... Team went 6-0-0 when he scored a goal and 12-0-1 when he had a point ... Nine of his 18 points came in the third period (3g-6a) ... Scored his first career PPG 3/3 vs. BOS and his first career SHG 10/29 at TOR ... Established a career high with three points (1g-2a) and was +3 on 10/29 at TOR ... Had a goal and an assist and finished +3 on 12/26 vs. TB ... Scored the only goal of a 12-round shootout on 1/17 vs. EDM to give Washington the win ... Enjoyed his best offensive month of the season in March with four goals and five points ... Posted his third career two-goal game and matched his career high with three points 3/3 vs. BOS ... Played in his 400th NHL game on 3/12 vs. CGY ... Had three points (2g-1a) and no minus games in the final 12 outings of the regular season ... Played in all seven games of the ECQF against PHI and recorded two assists. 2006-07: Recorded 13 points (4g-9a) in 57 games, missing 16 due to injury ... The team was 3-1-0 when he scored a goal and 5-2-4 when he had a point ... Scored two goals in his first six games ... Matched a career high with a three-game point streak from 10/21-10/27 (1g-2a) ... Had his first career two-assist game and was +3 at PHI (11/4) ... Scored a goal and added an assist with a +2 rating 11/6 vs. OTT ... Played in his 300th NHL game on 12/6 vs. OTT ... Had an assist and five shots on goal 3/18 vs. TB ... Was +2, without a minus game, in the last 12 games of the season ... His last three points of the season came against TB, in three different games; posted 1-3-4 and a +3 rating against TB on the year. **2005-06:** Played 74 games in his first Capitals season and finished 12th on the team with 19 points (7g-12a) ... Ranked second on the team with 120 hits ... Had

the first two two-goal games of his career, 10/13 vs. NYI and 3/29 at CAR ... Tallied points in six out of eight games from 11/8-11/23 (2g-5a) ... Equaled his career-best pointscoring streak with points in three straight games (11/8—11/12, 2g-2a) ... Scored goals in back-to-back games (11/11—11/12, both against NJ) for the second time in his career ... Registered a goal and an assist at PHX (1/16). 2004-05: Appeared in six games with Bulldogs Dornbirn (Austria-2), recording five goals, two assists and 18 PIM. 2003-04: One of only four players with PIT to appear in all 82 games ... Recorded 16 points (7g-9a) and 65 PIM ... Scored his first goal of the season 12/3 at PHI ... Recorded two points (1g-1a) 3/9 vs. DAL ... Recorded two points (1g-1a) 4/4 vs. WSH. 2002-03: Appeared in 46 games with SJ before being traded to PIT on 3/11 ... Did not appear in a game with PIT due to wrist surgery ... Recorded five points (2q-3a) and 37 PIM with SJ ... Played in 100th career game 12/16 at NYR ... Scored first goal of the season and was +2 at LA (1/27). **2001-02:** Skated in 54 games with SJ, totaling a career-best 22 points (9g-13a) and 43 PIM ... Tied for third on SJ with a +22 rating and ranked first among NHL rookies ... Selected as Sharks Rookie of the Year ... Tied for 14th in voting for Calder Trophy ... Recorded first career two-point game (1g-1a), 12/28 vs. NYR ... Tallied first career GWG 1/9 at PHX ... Played in first career NHL playoff game 4/20 vs. PHX (Game 2, WCQF). 2000-01: Recorded 13 points (5g-8a) and 16 PIM in 22 games with Kentucky (AHL) ... Recorded one goal, one assist and 19 PIM in 21 games with SJ ... Began the season with SJ ... Made NHL debut 10/6 vs. STL ... Recorded first NHL point with an assist 10/12 vs. PHX ... Scored his first NHL goal 11/9 at CBJ. 1999-00: Played in a career-high 80 games with Kentucky, totaling 22 goals, 19 assists and 81 PIM ... Led the team with three SHGs, ranked fourth with four GWGs and ranked eighth with 41 points ... Played in nine playoff games, leading the club with six goals and two GWGs ... Tied for second in playoff scoring (9 points). 1998-99: Recorded 23 goals, 20 assists and 57 PIM in 79 games with Kentucky ... Set team rookie record for goals in a season ... His 43 points was second-most by a Kentucky rookie.

Junior Career

1997-98: Ranked fourth on Kingston (OHL) in scoring with 83 points (33g-50a) in 55 games ... Ranked among the top 20 scorers in the OHL ... Awarded William Hanley Award as the OHL's most gentlemanly player ... Named to OHL Eastern Conference All-Star Team ... Finished third in the coaches' ballots for the OHL's best defensive forward award ... Represented Canada at World Junior Championship in Switzerland. **1996-97:** Finished second on Kingston in games played (65), ranked third with 24 goals and ranked fifth in scoring with 48 points. 1995-96: Played his first season in the OHL with Kingston, totaling 10 goals, 14 assists and 17 PIM in 55 games.

International

Represented Canada at the 1998 World Junior Championship, posting one goal and one assist in seven games.

NHL Transactions

Selected by San Jose in the fourth round, 102nd overall, in the 1996 Entry Draft ... Traded to Pittsburgh by San Jose for Wayne Primeau, March 11, 2003 ... Signed as a free agent by Washington, Aug. 18, 2005.

Personal

Nickname is "Brads" ... An avid golfer ... Lists Cam Neely as his hockey idol ... An environmentalist who instituted the recycling program in the Capitals' locker rooms at Kettler Capitals Iceplex and Verizon Center ... Also supports the fight against cancer.





JOHN CARLSON

Defense • Ht.: 6'3" • Wt.: 208 • Shoots: Left Born: January 10, 1990 (Natick, Mass.)

Drafted: Capitals' first-round choice, 27th overall, in the 2008 Entry Draft

vs. the NHL

	GP	G	ΑF	Pts	PIM
ATL	1	0	0	0	0
BOS	1	0	1	1	2
BUF	1	0	0	0	0
CGY	1	0	0	0	0
CAR	3	1	1	2	0
CHI	1	0	1	1	0
DAL	1	0	0	0	0
FLA	1	0	1	1	0
MTL	1	0	0	0	0
NYR	1	0	0	0	0
OTT	2	0	0	0	0
PHI	1	0	0	0	0
PIT	2	0	1	1	2
STL	1	0	0	0	2
TB	2	0	0	0	2
TOR	2	0	0	0	0

CAREE	R STATISTIC	S Re	gular	Seas	on								Play	offs	6		
Year	Team	League	GP	G	Α	Pts	PIM	+/-	PP	SH	GW	S	GP	G	A	Pts	PIM
2005-06	N.J. Rockets	AtJHL	38	2	10	12	42	-	-	_	-	-	-	-	-	-	-
2006-07	N.J. Rockets	AtJHL	44	12	38	50	96	-	-	-	-	-	-	-	-	-	-
	Indiana	USHL	2	0	0	0	6	-	-	-	-	-	-	-	-	-	-
2007-08	Indiana	USHL	59	12	31	43	72	-	-	-	-	-	4	1	0	1	0
2008-09	London	OHL	59	16	60	76	65	-	-	-	-	-	14	7	15	22	16
	Hershey	AHL	-	-	-	-	-	-	-	-	-	-	16	2	1	3	0
2009-10	CAPITALS	NHL	22	1	5	6	8	11	0	0	0	21	-	-	-	-	-
	Hershey	AHL	48	4	35	39	26	-	-	-	-	-	-	-	-	-	-
	United States	WJC	7	4	3	7	2	-	_	_	-	-	-	-	-	-	_
NHL/CAP	PITALS TOTALS		22	1	5	6	8	11	0	0	0	21	-	-	-	-	-

CAREER HIGHLIGHTS

First NHL Game: 11/20/09 (WSH 2 vs MTL 3)

First NHL Goal: 3/25/10 (WSH 2 at CAR 3 SO, Legace)

First NHL Assist: 1/21/10 (WSH 6 at PIT 3)

Most Goals in a Game: 1 (3/25/10, WSH 2 at CAR 3 SO)

Most Assists in a Game: 1 (5 times, last: 4/11/10, WSH 3 vs BOS 4 SO) Most Points in a Game: 1 (6 times, last: 4/11/10, WSH 3 vs BOS 4 SO,

1A)

Most Shots in a Game: 3 (2 times, last: 3/25/10, WSH 2 at CAR 3 SO) **Most PIM in a Game:** 2 (4 times, last: 4/11/10, WSH 3 vs BOS 4 SO)

Longest Assist Streak: 2 (3/14/10-3/16/10, 2A) Longest Point Streak: 2 (3/14/10-3/16/10, 2A)

Penalty Shots: None Shootouts: None

DID YOU KNOW?

John Carlson's overtime goal that lifted Team USA to the gold medal at the World Junior Championship was his second goal of the game and fourth of the tournament.



JOHN CARLSON

2009-10

Skated in 22 games for Washington and had six points (1q-5a) ... Made NHL debut at the age of 19 against MTL (11/20), skating 17:24 ... Youngest player to play for the Caps since Alexander Semin made his NHL debut on 10/14/03 at MTL ... Had four points (1g-3a) in 10 road games ... Recorded his first NHL point, an assist, at PIT (1/21) ... Scored his first NHL goal 3/25 at CAR ... Had two points (1g-1a) in his last five games ... Tied for fifth among NHL rookies with a +11 rating ... Averaged 15:14 TOI ... Had 29 hits and 32 blocked shots ... Was +2 in three straight games from 1/15—1/21 ... Had an assist in three straight games from 3/10—3/16 ... Played a season-high 19:48 at FLA (3/16) ... Played in 48 games for the Hershey Bears (AHL) and had 39 points (4g-35a) ... Named to the AHL All-Rookie Team ... Represented Hershey in the AHL All-Star Game ... Fourth in the AHL, second among rookies, at +37 ... Had two assists and was +4 at Binghamton (10/9) ... Was +3 vs. Norfolk (11/13) and vs. Wilkes-Barre/Scranton (11/14) ... Had four assists at Adirondack (11/27) and three assists vs. Toronto (12/20) ... Was +12 in January and scored in back-to-back games 1/23 vs. Manitoba and 1/29 at Wilkes-Barre/Scranton.

Career

2008-09: Appeared in 16 playoff games for Hershey (AHL) upon finishing his junior season with the London Knights (OHL) ... Recorded two goals, one assist and was +3 as the Bears won the Calder Cup ... Played for Capitals legend Dale Hunter in London ... Collected numerous team awards with the Knights: team MVP, Booster Club Player of the Year, Best Defenseman, Rookie of the Year and Playoff Performer of the Year (co-winner) ... Ranked second among OHL rookies and tied for second among defensemen with 76 points (16g-60a) ... Finished first among OHL rookies and third overall with 60 assists ... Played in the OHL All-Star Game ... OHL coaches voted him as having the best shot and hardest shot (co-winner) in the league's Western Conference ... His nine PPGs tied for third among league defensemen ... Registered 23 multiple-point games ... Recorded two seven-game point streaks: 12/6—12/31, 4g-9a, and 11/5—11/22, 3g-6a ... Posted four points in a game on two occasions: 12/14 vs. Sarnia and 3/1 vs. Kingston (both 1g-3a) ... Led the Knights with 22 points (7g-15a) in 14 playoff games ... Recorded a 10-game point streak, the second longest in the OHL playoffs, from 3/28-4/22 (7g-14a). 2007-08: Named to the USHL Second All-Star Team and the USHL All-Rookie Team ... Ranked second among USHL defensemen in scoring with 43 points (12q-31a) ... Played in the USHL All-Star Game, where he recorded an assist. 2006-07: Appeared in two games with Indiana in the USHL, recording six PIM.

NHL Transactions

Capitals' first-round choice, 27th overall, in the 2008 Entry Draft.

Personal

Was born in Massachusetts but spent much of his childhood in New Jersey ... Grew up a fan of Scott Stevens, the New Jersey Devils and Boston Bruins ... Favorite sports outside of hockey are golf and lacrosse ... Enjoys watching Entourage and Lost.





JASON CHIMERA

Left Wing • Ht.: 6'2" • Wt.: 218 • Shoots: Left Born: May 2, 1979 (Edmonton, Alberta)

Drafted: Edmonton's fifth-round choice, 121st overall, in the 1997 Entry Draft

Acquired: From Columbus in exhange for Chris Clark and Milan Jurcina, Dec. 28, 2009

vs. the NHL											
	GP	G	ΑI	Pts	PIM						
ANA	26	4	5	9	21						
ATL	11	3	5	8	5						
BOS	8	1	0	1	16						
BUF	5	1	4	5	2						
CGY	26	3	1	4	50						
CAR	8	0	1	1	2						
CHI	36	4	11	15	30						
COL	24	6	7	13	32						
CBJ	8	1	0	1	2						
DAL	24	1	10	11	25						
DET	36	4	11	15	30						
EDM	16	2	4	6	10						
FLA	7	5	1	6	9						
LA	22	6	3	9	36						
MIN	26	3	4	7	44						
MTL	8	1	1	2	10						
NSH	37	8	4	12	30						
NYI	8	4	1	5	4						
NYR	7	3	0	3	4						
OTT	9	0	3	3	6						
PHI	3	1	0	1	2						
PHX	25	6	8	14	20						
PIT	10	0	1	1	2						
SJS	24	6	2	8	30						
STL	34	5	8	13	30						
TBL	8	1	2	3	12						
TOR	10	1	3	4	17						
VAN	24	7	2	9	29						
WSH	5	1	2	3	6						

Playoffs vs. the NHL

	GP	G	ΑF	A Pts				
DAL	2	0	2	2	0			
DFT	4	0	1	1	2			

CAREE	R STATISTIC	CS Re	gular	Seas	on								Play	offs	;		
Year	Team	League	GP	G	Α	Pts	PIM	+/-	PP	SH	GW	S	GP	G	A	Pts	PIM
1996-97	Medicine Hat	WHL	71	16	23	39	64	-	-	-	-	-	4	0	1	1	4
1997-98	Medicine Hat	WHL	72	34	32	66	94	-	-	-	-	-	-	-	-	-	-
	Hamilton	AHL	4	0	0	0	8	-	-	-	-	-	-	-	-	-	-
1998-99	Medicine Hat	WHL	37	18	22	40	84	-	-	-	-	-	-	-	-	-	-
	Brandon	WHL	21	14	12	26	32	-	-	-	-	-	5	4	1	5	8
	Canada	WJC	7	2	2	4	2	-	-	-	-	-	-	-	-	-	-
1999-00	Hamilton	AHL	78	15	13	28	77	-	-	-	-	-	10	0	2	2	12
2000-01	Edmonton	NHL	1	0	0	0	0	-	-	-	-	-	-	-	-	-	-
	Hamilton	AHL	78	29	25	54	93	-	-	-	-	-	-	-	-	-	-
2001-02	Edmonton	NHL	3	1	0	1	0	-3	0	0	0	3	-	-	-	-	-
	Hamilton	AHL	77	26	51	77	158	-	-	-	-	-	15	4	6	10	10
2002-03	Edmonton	NHL	66	14	9	23	36	-2	0	1	4	90	2	0	2	2	0
2003-04	Edmonton	NHL	60	4	8	12	57	-1	0	0	1	79	-	-	-	-	-
2004-05	AS Varese	Italy	15	7	3	10	34	-	-	-	-	-	5	2	1	3	31
2005-06	Columbus	NHL	80	17	13	30	95	-10	1	1	5	127	-	-	-	-	-
2006-07	Columbus	NHL	82	15	21	36	91	2	2	2	2	151	-	-	-	-	-
	Canada	WC	9	1	5	6	8	-	-	-	-	-	-	-	-	-	-
2007-08	Columbus	NHL	81	14	17	31	98	-5	1	1	3	198	-	-	-	-	-
	Canada	WC	9	0	2	2	6	-	-	-	-	-	-	-	-	-	-
2008-09	Columbus	NHL	49	8	14	22	41	8	1	0	1	11 5	4	0	1	1	2
2009-10	Columbus	NHL	39	8	9	17	47	-7	1	0	1	92	-	-	-	-	-
	CAPITALS	NHL	39	7	10	17	51	6	0	0	0	68	-	-	-	-	_
NHL TOTA	LS		500	88	101	189	516	-12	6	5	16	923	6	0	3	3	2

AHL First All-Star Team (2002)

CAREER HIGHLIGHTS

First NHL Game: 12/9/00 (EDM vs LA) First NHL Goal: 12/18/01 (EDM at NYI) First NHL Assist: 12/8/02 (EDM at ATL)

Most Goals in a Game: 2 (4 times, last: 10/31/07, CBJ at LA)

Most Assists in a Game: 3 (3/25/07, CBJ vs STL)

Most Points in a Game: 3 (3 times, last: 10/10/07, CBJ vs PHX)

Most PIM in a Game: 19 (2/6/06, CBJ at VAN)

Shootouts: 2/8

CAREER PLAYOFF HIGHLIGHTS

Most Assists in a Game: 1 (three times; last: 4/23/09, CBJ 5 vs DET 6) Most Points in a Game: 1 (three times; last: 4/23/09, CBJ 5 vs DET 6, 1A)

DID YOU KNOW?

Jason Chimera played the same number of games and produced the same number of points with Washington as he did with Columbus before he was acquired.



JASON CHIMERA

2009-10

Appeared in a combined 78 games with CBJ and Washington, skating 39 for each team ... Talled 34 points (15g-19a) total ... Has 7g-10a and is +6 in 39 GP with the Caps ... Had 11 of his 17 points with the Caps on the road (5g-6a, +6) ... All 17 of his points with the Caps came at even strength ... Team was 7-0-0 when he scored a goal (11-2-2 with a point) ... Recorded an assist in his Capitals debut on 12/30 at SJ ... Had points in four straight games (2g-3a) from 1/9-1/15 ... Recorded his 100th career assist 3/30 vs. OTT ... Played his 500th career game in the season finale (4/11 vs. BOS).

Career

2008-09: Tallied 22 points (8g-14a), 41 penalty minutes and was +8 in 49 games with CBJ ... Had one GWG and one PPG ... Was one of two players (Jakub Voracek) to record a multiple-point game (0-2-2) in the season opener 10/10 at DAL, one of his three twopoint games on the year ... Tied his career high of +3 10/10 at DAL ... Scored a goal in three straight games 10/17—10/21 ... Opened the season recording a point in five of the first six games and seven of the first 10 games ... Registered 1-4-5 during a four-game point streak 11/7—11/14 ... Played his 400th career game 12/7 at ANA ... Missed two 16game stretches (12/18—1/21 and 2/26—3/31) due to injury ... Tallied 0-1-1 in four playoff games ... 2007-08: Registered 31 points (14g-17a) and 98 penalty minutes in 81 games with CBJ ... Played in a club-record 243 straight games from 10/9/05—4/5/08 before missing the final regular season game due to injury ... Set career highs in penalty minutes (98) and shots (198) ... Was third on the team in goals, penalty minutes and shots, tied for third in GWGs and was fifth in points ... Matched a career-high with three points (1g-2a) and was +3 10/10 vs. PHX, his third career three-point game ... Played the 300th game of his NHL career 10/23 at CHI ... Had the fourth two-goal game of his career 10/31 at LA ... Won a silver medal with Canada at the World Championship. 2006-07: Registered 36 points (15q-21a) and didn't miss a game in his second season with CBJ ... Set career highs in assists, points and games played ... Tied for the team lead with two SHGs ... Was fifth on the club in goals, points, GWGs, plus/minus rating and penalty minutes ... Tied a CBJ single-game record with 10 shots 4/7 vs. ANA ... Collected 3a 3/25 vs. STL to set a single-game career high in assists and tie a career high in points ... Won a gold medal with Canada at the World Championship. 2005-06: Scored a career-high 17 goals and added 13 assists in 80 games with CBJ ... Ranked second on the club in GWGs (5) and games played (tied), was third in penalty minutes, fourth in goals and fifth in shooting percentage (13.4%) ... Nine of his 17 goals came in the third period, while 10 gave CBJ a lead. 2004-05: Notched 10 points (7g-3a) and 34 penalty minutes in 15 games with AS Varese (Italy) ... Added three points (2g-1a) in five playoff games. 2003-04: Recorded 12 points (4g-8a) in 60 games with EDM ... Played the 100th game of his NHL career 1/2 at MIN. 2002-03: Registered 23 points (14g-9a) in 66 games with EDM during his first full NHL season ... Led Oilers and ranked second among NHL rookies in shooting percentage (15.6%) ... Scored his first career SHG 3/28 vs. CBJ ... Made Stanley Cup playoff debut ... Tied for team lead in plus/minus (+2) ... Tied for second on club in assists

(2) ... Played his first career playoff game and collected first career playoff point with an assist in Game 5 at DAL on 4/17. 2001-02: Played three games with EDM and scored the first goal of his NHL career 12/18 at NYI ... Tallied 77 points (26g-51a), 158 PIM and was +28 in 77 games with Hamilton (AHL) ... Named to the AHL First All-Star Team ... Voted a starter for the Canadian AHL All-Star Team ... Finished fourth in the AHL in assists and fifth in points ... Set a Hamilton single-season points record and his 51 assists ranked second-best in team history ... Notched 10 points (4g-6a) in 15 playoff games ... Helped the Bulldogs advanced to Calder Cup semifinals. 2000-01: Made his NHL debut for EDM 12/9 vs. LA ... Netted 54 points (29q-25a) in 78 games with Hamilton ... Ranked second on Bulldogs in goals, third in points and fifth in assists ... Led Hamilton with eight GWGs. 1999-00: Had 28 points (15q-13a) in 78 games with Hamilton in his first professional season ... Ranked sixth on the club in goals.

Junior Career

1998-99: Combined to record 66 points (32q-34a) and 116 penalty minutes in 58 games with Medicine Hat and Brandon (WHL) ... Finished third on Brandon in goals and sixth in points ... Represented at the World Junior Championship. 1997-98: Led Medicine Hat in goals (34), assists (32) and points (66) in 72 games ... Co-winner of team's MVP award ... Made his professional debut and played in four games for Hamilton (AHL). 1996-97: Registered 39 points (16q-23a) in 71 games as a WHL rookie for Medicine Hat.

International

Has represented Canada three times in major international competitions. **2008:** Appeared in his second World Championship, posting two assists in nine games as Canada won the silver medal. 2007: Made his first appearance in a World Championship, recording six points (1g-5a) in nine games. **1999:** Skated in the World Junior Championship in Winnipeg, Manitoba ... Recorded 2-2-4 and two penalty minutes in seven games.

NHL Transactions

Edmonton's fifth pick, 121st overall, in the 1997 NHL Entry Draft ... Acquired by Phoenix with a third-round pick (later traded to Carolina - later traded to NY Rangers - NY Rangers selected Billy Ryan) in the 2004 Entry Draft from Edmonton in exchange for New Jersey's second-round pick (previously acquired, Edmonton selected Geoff Paukovich) and Buffalo's fourth-round pick (previously acquired, Edmonton selected Liam Reddox) in the 2004 Entry Draft, June 26, 2004... Acquired by Columbus with Cale Hulse and Michael Rupp from Phoenix in exchange for Geoff Sanderson and Tim Jackman, Oct. 8, 2005 ... Acquired by Washington from Columbus in exchange for Chris Clark and Milan Jurcina, Dec. 28, 2009.

Personal

Enjoys golfing and camping in the offseason.





JOE CORVO

Defense • Ht.: 6'0" • Wt.: 204 • Shoots: Right

Born: June 20, 1977 (Oak Park, III.)

Drafted: Los Angeles' fourth-round choice, 83rd overall, in the 1997 Entry Draft

Acquired: From Carolina for Brian Pothier, Oskar Osala and a second-round choice in the 2011 Entry Draft, March

3, 2010

vs. the NHL											
	GP	G	ΑI	Pts	PIM						
ANA	19	5	4	9	6						
ATL	24	5	9	14	12						
BOS	24	1	7	8	6						
BUF	21	0	5	5	12						
CGY	15	2	4	6	4						
CAR	13	4	3	7	10						
CHI	15	1	4	5	4						
COL	14	2	1	3	4						
CBJ	13	1	2	3	10						
DAL	21	0	3	3	4						
DET	11	2	6	8	2						
EDM	13	3	2	5	10						
FLA	22	2	12	14	6						
LA	2	0	0	0	2						
MIN	15	2	7	9	8						
MTL	20	1	7	8	2						
NSH	12	2	2	4	6						
NJ	17	1	6	7	2						
NYI	15	2	10	12	6						
NYR	14	2	3	5	6						
OTT	9	5	2	7	0						
PHI	15	2	7	9	6						
PHX	19	2	8	10	2						
PIT	15	0	5	5	2						
SJ	19	5	3	8	14						
STL	14	3	2	5	8						
TB	24	6	7	13	10						
TOR	19	3	11	14	10						
VAN	11	1	3	4	6						
WSH	21	3	5	8	6						

Playoffs vs. the NHL

	٠.	•		•••	
ANA	5	0	1	1	0
BOS	7	1	2	3	0
BUF	5	1	2	3	6
NJ	12	1	3	4	0
PIT	9	1	4	5	4

CAREE	R STATISTIC	S Re	gulai	Seas	son								Pla	yoffs	3		
Year	Team	League	GP	G	Α	Pts	PIM	+/-	PP	SH	GW	S	GP	G	Α	Pts	PIM
1995-96	W. Michigan	CCHA	41	5	25	30	38	-	-	-	-	-	-	-	-	-	-
1996-97	W. Michigan	CCHA	32	12	21	33	85	-	_	_	-	-	-	-	-	-	_
	United States	WJC	6	1	1	2	0	-	-	-	-	-	-	-	-	-	-
1997-98	W. Michigan	CCHA	32	5	12	17	93	-	-	-	-	-	-	-	-	-	-
1998-99	Springfield	AHL	50	5	15	20	32	-	-	-	-	-	-	-	-	-	-
	Hampton Roads	ECHL	5	0	0	0	15	-	-	-	-	-	4	0	1	1	0
2000-01	Lowell	AHL	77	10	23	33	31	-	-	-	-	-	4	3	1	4	0
2001-02	Manchester	AHL	80	13	37	50	30	6	7	0	1	-	5	0	5	5	0
2002-03	Los Angeles	NHL	50	5	7	12	14	2	2	0	0	84	3	0	0	0	0
	Manchester	AHL	26	8	18	26	8	7	4	0	0	82	-	-	-	-	-
	United States	WC	6	0	1	1	2	-	-	-	-	-	-	-	-	-	-
2003-04	Los Angeles	NHL	72	8	17	25	36	7	0	0	3	150	-	-	-	-	-
2004-05	Chicago	AHL	23	7	7	14	14	7	3	1	1	-	18	4	5	9	12
2005-06	Los Angeles	NHL	81	14	26	40	38	16	7	0	3	190	-	-	-	-	-
	United States	WC	7	0	0	0	0	-	-	-	-	-	-	-	-	-	-
2006-07	Ottawa	NHL	76	8	29	37	42	8	3	0	2	160	20	2	7	9	6
2007-08	Ottawa	NHL	51	6	21	27	18	13	1	0	1	111	-	-	-	-	-
	Carolina	NHL	23	7	14	21	8	4	5	0	2	56	-	-	-	-	-
2008-09	Carolina	NHL	81	14	24	38	18	-1	8	1	6	21 3	18	2	5	7	4
2009-10	Carolina	NHL	34	4	8	12	10	-6	4	0	0	76	-	-	-	-	-
	CAPITALS	NHL	18	2	4	6	2	-4	1	0	0	23	-	-	-	-	
NHL TOTA	ALS		486	68	150	218	186	39	31	1	17	1063	38	4	12	16	10

CCHA All-Rookie Team (1996) • CCHA Second All-Star Team (1997)

CAREER HIGHLIGHTS

First NHL Game: 12/14/02 (LA 3 vs PIT 2) **First NHL Goal:** 1/6/03 (LA 3 at MIN 2)

Most Goals in a Game: 3 (3/16/08, CAR 5 vs OTT 1) Most Assists in a Game: 4 (10/26/06, OTT 7 vs TOR 2) **Most Points in a Game:** 5 (10/26/06, OTT 7 vs TOR 2) **Most Shots in a Game:** 9 (1/1/08, OTT 3 at WSH 6)

Most PIM in a Game: 4 (9 times, last: 2/28/07, OTT 2 vs. CAR 0)

Shootouts: 1/3

CAREER PLAYOFF HIGHLIGHTS

Most Goals in a Game: 1 (four times; last: 5/18/09, CAR 2 at PIT 3)

Most Assists in a Game: 2 (4/11/07, OTT 6 vs PIT 3)

Most Points in a Game: 2 (two times; last: 5/3/09, CAR 3 at BOS 0, 1A)

DID YOU KNOW?

As a member of the Carolina Hurricanes, Joe Corvo scored against Washington on Nov. 30, 2009. He was traded to Washington from Carolina on March 3, 2010 and then scored two goals against Carolina on March 18, 2010.



JOE CORVO

2009-10

Split the season between Washington and CAR ... Played in 18 games with the Capitals and had six points (2g-4a) ... Made his Caps debut on 3/4 vs. TB ... Had an assist in his second game as a Cap vs. NYR (3/6) ... Recorded a three-game point streak (2g-2a) from 3/14—3/18 ... Scored two goals at CAR, his former team, on 3/18 ... Had an assist and was +2 vs. ATL (4/9) ... Recorded only two PIM as a Cap ... Skated in 34 games with CAR and had 12 points (4g-8a) ... Had a one goal and one assist 11/15 vs. MIN ... Blocked five shots in a game-high 30:57 of ice time at MTL (11/17) ... Missed 28 games after being cut on the leg by a skate vs. WSH (11/30) ... At the time of his injury, ranked first on the team and eighth in the NHL in TOI (25:33) ... Was +4 in seven games after returning from injury and before being traded.

Career

2008-09: Completed his sixth NHL season and second with CAR ... Matched his career highs for goals (14) and games played (81) ... First among NHL defensemen in GWG (6) ... Tied for 11th among NHL blueliners in goals (14) and tied for 12th in PPG (8) ... Ranked first among CAR defensemen and eighth on the team in scoring with 38 points (14g-24a) ... Second on the team in TOI (24:19) and fourth in power-play points (22) ... Netted his first goal of the season vs. DET (10/13) ... Scored the GWG and had an assist vs. OTT (11/7) ... Had the GWG and skated a game-high 30:50 vs. MTL (12/16) ... Tallied the GWG (this one in OT) for the second consecutive game and had an assist vs. FLA (12/18) ... Earned an assist on the OT game-winner and was (+2) in a team-high 27:26 of ice time at MTL (12/21) ... Blocked a season-high six shots at PHX (2/7) ... Was a season-high (+3) at NYI (2/19) ... Scored two 5-on-3 PPG vs. TB (2/20) ... Scored the GWG at TB (3/7) ... Netted the GWG for the second consecutive game with a secondperiod goal vs. NYR (3/9) ... Had a season-high three assists vs. NYI (3/20) ... Matched his career high with his 14th goal of the season vs. WSH (3/21) ... Earned his 200th NHL point with an assist vs. NYR (4/2) ... Played in all 18 CAR playoff games... Second among CAR skaters in average TOI in the playoffs (25:27) ... Earned the only assist on the overtime GWG in Game 2 of the ECQF at NJ (4/17) ... Scored his first goal of the playoffs - the GWG - and had an assist in Game 2 of the ECSF at BOS (5/3) ... Scored his second goal of the playoffs in Game 1 of the ECF at PIT (5/18). 2007-08: Split the season between OTT (51 games) and CAR (23 games) ... Established career highs in assists (35) and points (48) ... Led CAR defensemen in goals (13), assists (35) and points (48) and was tied for the overall team lead in plus/minus (+17) ... Ranked tied for seventh among NHL defensemen in goals (13), 13th in assists (35), 12th in points (48), tied for seventh in GWG (3) and 11th in power-play points (28) ... With OTT, recorded his 100th career assist vs. MTL (2/9) ... Took a career-high nine shots at WSH (1/1) ... Had 21 points (7g-14a) in 23 games with CAR after being acquired from OTT on 2/11 ... Scored his first CAR goal and earned a pair of assists vs. WSH (2/23) ... Earned his first career hat trick with three tallies in his first game against his former team vs. OTT (3/16). 2006-07: Played in 76 games for OTT ... Missed five games due to injury and one game with food poisoning ... Set a then-career high in assists (29) ... Had five multi-point games ... Set single-game career highs in assists (4) and points (5) in a 7-2 win vs. TOR (10/26) ... His five points set an OTT record for points in a game by a defenseman ... Earned his 100th career NHL point at BUF (2/7) ... Totaled nine points (2g-7a) in 20 games as OTT captured the Eastern Conference title before falling to ANA in the Stanley Cup Finals ... Made his Stanley Cup Playoff debut in Game 1 of the ECQF vs. PIT (4/11), recording two assists ... Scored his first career playoff goal in Game 1 of the ECSF at NJ (4/26) ... Tallied the GWG in double-overtime of Game 2 of the ECF at BUF (5/12). 2005-06: Played in 81 games for LA ... Set a career high in goals (14) and led team defensemen in

plus/minus (+15) ... Beat Detroit's Jimmy Howard on his first career penalty shot (11/28). 2004-05: Spent part of the season with Chicago (AHL), earning 14 points (7g-7a) in 23 games to lead team defensemen in scoring ... Played in all 18 playoff games for Chicago as the Wolves advanced to the Calder Cup Finals before falling to Philadelphia ... Had 9 points (4q-5a) in the playoffs to lead team defensemen in scoring. 2003-04: Completed his first full NHL season with LA, playing in 72 games ... Ranked tied for first among team defensemen in goals (8) ... Three of his eight goals were GWG, including his first career OT goal at ANA (1/28) ... Played his 100th NHL game at NJ (2/15). 2002-03: Began the season with Manchester (AHL) and led team defensemen in scoring with 25 points at the time of his first NHL recall (12/13) ... Made his NHL debut with LA vs. PIT (12/14) ... His first NHL goal was a PPG at MIN (1/6) ... Led NHL rookie defensemen with five goals ... Represented Manchester at the AHL All-Star Game, scoring two goals for Team PlanetUSA. 2001-02: Finished second in scoring for Manchester (AHL) with 50 points (13g-37a) ... Led team defensemen in points (50), goals (13) and assists (37). **2000-01:** Third among Lowell (AHL) defensemen in scoring with 33 points (10q-23a) and tied for first among Lock Monsters blueliners in goals ... Tied for first on the team with three in playoff goals. 1999-00: Did not play. 1998-99: Made his professional debut with Springfield (AHL), skating in 50 games ... Had 20 points (5g-15a).

College Career

Spent three years at Western Michigan (WMU) of the Central Collegiate Hockey Association (CCHA) ... Totaled 80 points (22q-58a) in 105 career college hockey games. 1997-98: Had 17 points (5q-12a) in 32 games at WMU ... Racked up 93 PIM. 1996-97: Skated in 32 games for WMU and had 33 points (12g-21a), earning second-team All-CCHA honors. 1995-96: Played in 41 games for WMU ... Had 30 points (5g-25a) ... Was named to the CCHA All-Rookie Team.

International Career

2006: Played in seven games for the United States at the World Championship. 2003: Played in six games for the United States at the World Championship ... Had one assist and two penalty minutes. 1997: Had two points (1q-1a) in six games for the United States at the World Junior Championship ... Named the tournament's Most Outstanding Defenseman while helping to lead the U.S. to a silver medal.


NHL Transactions

Selected by Los Angeles in the fourth round, 83rd overall, in the 1997 NHL Entry Draft ... Signed as a free agent by Ottawa, July 1, 2006 ... Traded to Carolina by Ottawa with Patrick Eaves for Cory Stillman and Mike Commodore, Feb. 11, 2008 ... Traded to Washington by Carolina for Brian Pothier, Oskar Osala and a second-round pick in the 2011 NHL Entry Draft, March 3, 2010.

Personal

He is involved with the Special Kids Network in Chicago ... Grew up emulating Chris Chelios ... Was an outstanding baseball player and attended pro camps with the Chicago Cubs at Wrigley Field and the Chicago White Sox at Comiskey Park ... Favorite movie is The Dark Knight ... Favorite television show is Family Guy ... Favorite video game is Tomb Raider ... His favorite food is pizza ... Most memorable goal came with Ottawa and was his double-overtime tally against Buffalo in Game 2 of the 2007 Eastern Conference Finals.





JOHN ERSKINE

UHR-skin

Defense • Ht.: 6'4" • Wt.: 220 • Shoots: Left Born: June 26, 1980 (Kingston, Ontario)

Drafted: Dallas' second-round choice, 39th overall, in the 1998 Entry Draft

Acquired: Signed as a free agent, Sept. 14, 2006



vs. tl	he NF	IL			
	GP	G	ΑF	ts I	PIM
ANA	11	0	0	0	35
ATL	18	1	0	1	66
BOS	14	0	1	1	20
BUF	11	1	1	2	9
CGY	9	0	0	0	23
CAR	20	0	3	3	25
CHI	6	0	1	1	6
COL	9	0	1	1	24
CBJ	7	1	0	1	14
DAL	3	0	0	0	2
DET	5	0	0	0	0
EDM	5	0	0	0	27
FLA	17	1	3	4	32
LA	15	0	0	0	49
MIN	7	0	0	0	13
MTL	11	0	1	1	15
NSH	6	0	0	0	14
NJ	18	1	4	5	45
NYI	11	1	1	2	14
NYR	14	0	1	1	36
OTT	10	0	0	0	9
PHI	15	0	0	0	22
PHX	8	0	0	0	20
PIT	14	0	1	1	22
SJ	9	0	1	1	17
STL	7	1	1	2	19
TB	18	0	2	2	22
TOR	15	0	2	2	18

Playoffs vs. the NHL

VAN

WSH

	ui.	u		to	
NYR	7	0	1	1	10
PHI	7	0	2	2	6
PIT	5	0	0	0	6

CAREE	R STATISTIC	S Re	gular	Seas	on								Pla	yoffs	3		
Year	Team	League	GP	G	Α	Pts	PIM	+/-	PP	SH	GW	S	GP	G	Α	Pts	PIM
1997-98	London	OHL	55	0	9	9	205	-	-	-	-	-	16	0	5	5	25
1998-99	London	OHL	57	8	12	20	208	-	-	-	-	-	25	5	10	15	38
1999-00	London	OHL	58	12	31	43	177	-	-	-	-	-	-	-	-	-	-
2000-01	Utah	IHL	77	1	8	9	284	-	-	-	-	-	-	-	-	-	-
2001-02	Dallas	NHL	33	0	1	1	62	-8	0	0	0	16	-	-	-	-	-
	Utah	AHL	39	2	6	8	118	-	-	-	-	-	3	0	0	0	10
2002-03	Dallas	NHL	16	2	0	2	29	1	0	0	0	12	-	-	-	-	-
	Utah	AHL	52	2	8	10	274	-	-	-	-	-	1	0	1	1	15
2003-04	Dallas	NHL	32	0	1	1	84	-9	0	0	0	2 3	-	-	-	-	-
	Utah	AHL	5	0	0	0	18	-	-	-	-	-	-	-	-	-	-
2004-05	Houston	AHL	61	3	7	10	238	-	-	-	-	-	5	0	1	1	20
2005-06	Dallas	NHL	2 6	0	0	0	62	-3	0	0	0	9	-	-	-	-	-
	Iowa	AHL	3	0	0	0	6	-	-	-	-	-	-	-	-	-	-
	NY Islanders	NHL	34	1	0	1	99	-12	0	0	0	23	-	-	-	-	-
2006-07	CAPITALS	NHL	29	1	6	7	69	-13	0	0	0	14	-	-	-	-	-
	Hershey	AHL	4	0	2	2	9	-	-	-	-	-	-	-	-	-	-
2007-08	CAPITALS	NHL	51	2	7	9	96	1	0	0	1	48	7	0	2	2	6
2008-09	CAPITALS	NHL	52	0	4	4	63	1	0	0	0	50	12	0	1	1	16
2009-10	CAPITALS	NHL	50	1	5	6	66	16	0	0	0	50	-	-	-	-	
CAPITALS	TOTALS		182	4	22	26	294	5	0	0	1	162	19	0	3	3	22
NHL TOTA	LS		323	7	24	31	630	-26	0	0	1	245	19	0	3	3	22

OHL First All-Star Team (2000)

CAREER HIGHLIGHTS

First NHL Game: 11/19/01 (DAL 2 vs NYI 3) **First NHL Assist:** 4/12/02 (DAL 3 vs CHI 1) First NHL Goal: 1/22/03 (DAL 4 vs CBJ 2, Denis)

Most Goals in a Game: 1 (7 times, last: 1/26/10, WSH 7 at NYI 2) Most Assists in a Game: 2 (2 times, last: 3/17/09, WSH 3 at FLA 0) Most Points in a Game: 2 (4 times, last: 1/26/10, WSH 7 at NYI 2, 1G-1A)

Most Shots in a Game: 5 (1/31/10, WSH 3 vs TB 2) Most PIM in a Game: 29 (11/22/06, WSH 2 vs ATL 4) Longest Goal Streak: 1 (7 times, last: 1/26/10, 1G)

Longest Assist Streak: 2 (2 times, last: 10/27/07-10/29/07, 2A) Longest Point Streak: 2 (3 times, last: 10/27/07-10/29/07, 0G-2A)

Penalty Shots: None Shootouts: 0/1

PLAYOFF CAREER HIGHLIGHTS

Most Assists in a Game: 1 (3 times, last: 4/15/09, WSH 3 vs NYR 4) Most Points in a Game: 1 (3 times, last: 4/15/09, WSH 3 vs NYR 4)

DID YOU KNOW?

John Erskine averaged 2:19 more of ice time in the 2009 playoffs (19:06) than he did in the regular season (16:47).



JOHN ERSKINE

2009-10

Played in 50 games and had six points (1q-5a) ... Team was 4-0-1 when had a point ... Finished the season with a career-best +16 rating, his third straight season with a plusrating ... Took 50 shots for the second straight year ... Sixth on the team with 109 hits and fifth with 80 blocked shots despite playing 18 fewer games than anyone ranked higher than him in both categories ... Had an assist, was +3 and racked up 17 PIM at COL (12/15) ... The 17 PIM were his most since he had 29 PIM on 11/22/06 at ATL ... Scored his only goal of the year, added an assist and was +3 on 1/26 at NYI (first goal since 1/19/08 vs. FLA) ... Was +3 in a 3-2 win at CAR (11/30) and a 4-1 win at BOS (2/2) ... Took a careerhigh five shots 1/31 vs. TB ... Averaged 15:58 TOI per game, but skated a season-high 20:52 in a 3-2 shootout loss at CAR (3/25).

Career

2008-09: Recorded four points (4a) in 52 games ... Finished the season at +1 ... Averaged 16:47 TOI ... The first season in his career that he did not record more than 7 PIM in any game ... Had assists 10/18 vs. NJ and 11/10 vs. TB ... Skated a regular-season high 21:21 in a 6-3 win at PIT on 1/14 ... Tallied the second two-assist game of his career 3/17 at FLA ... Took a career-high four shots 3/21 at CAR ... Played in 12 Stanley Cup playoff games, missing two vs. PIT due to a foot injury ... Recorded 16 PIM ... Had one assist in seven games vs. NYR in ECQF ... Was +3 in Game 5 vs. NYR ... Skated more than 18 minutes in all five of his games vs. PIT in ECSF and more than 21 minutes three times. **2007-08:** Recorded a career-high nine points (2g-7a) in 51 games ... Team was 7-1-0 when he had a point ... Second on the team with 96 PIM ... Recorded points in each of the first two games of the season, including a goal 10/5 at ATL in the opener that ended up as the game-winner ... Had his first career two-assist game 12/10 vs. NJ ... Played in his 200th NHL game at MTL (1/29) ... Finished with a +5 rating in the last 10 games of the season ... Posted his 500th career PIM in the season finale, 4/5 vs. FLA ... Played in all seven ECQF playoff games against PHI and recorded two assists and six PIM. **2006-07:** Had seven points (1g-6a) in just 29 games, missing 39 due to injury ... Ranked fifth on the team in PIM (69) ... Credited with 52 hits and 51 blocked shots ... Had six of his points (1g-5a) at home ... Made the team out of training camp but did not play in the first four games before being assigned to Hershey (AHL) ... Returned to Caps 11/9 and played in 18 straight games ... Made his Caps debut vs. CAR (11/9) ... Posted his first Caps point, an assist, 11/11 vs. NYR ... Recorded a career-high 29 PIM vs. ATL (11/22) ... Had an assist and was +3 in a season-high 22:25 at TB (11/28) ... Scored his lone goal, an empty-netter, and added an assist vs. BUF (12/2) ... Suffered a foot fracture vs. PHI (12/16) and missed 25 games ... Returned to the lineup at TB (2/15) ... Registered nine hits at PIT (2/18), the most in a game by a Capital during the season ... Posted assists in back-to-back games vs. NJ (2/25) and vs. FLA (2/27) ... Registered his

400th NHL PIM on 3/3 vs. NYI ... Suffered a dislocated thumb vs. CAR (3/9) and missed the season's final 14 games. 2005-06: Played a career-high 60 NHL games between DAL and NYI ... Totaled a career-high 161 PIM ... Played three games with Iowa (AHL) on a conditioning stint (12/1—12/4) ... Began the season in DAL ... Played his 100th career NHL game 12/18 at CHI ... Acquired by NYI on 1/10 ... Scored a goal 3/14 vs. NJ ... Recorded 21 PIM vs. NYR (3/29). 2004-05: Spent the season with Houston (AHL), appearing in 61 games ... Recorded 10 points (3g-7a) and 238 PIM ... Ranked second on the team in PIM. 2003-04: Played in 32 games for DAL ... Collected an assist 12/6 at SJ ... Missed 23 games due to injury ... Had 18 PIM in five games with Utah (AHL). 2002-03: Recorded two goals in 16 games with DAL ... Scored his first career NHL goal 1/22 vs. CBJ ... Played 52 games with Utah, posting 10 points (2g-8a) and 274 PIM ... Ranked seventh in the AHL in PIM and tied for eighth in major penalties. **2001-02**: Split the season between DAL (33 games) and Utah (39 games) ... Named DAL's rookie of the year by his teammates ... Recorded his first career NHL point, an assist, 4/12 vs. CHI ... Missed 13 games with a fractured foot (3/10—4/3) ... Ranked fourth on Utah with 118 PIM. **2000-01:** Spent his first pro season with Utah (IHL) ... Ranked third in the IHL with 284 PIM ... Scored his first professional goal 10/29 at Chicago.

Junior Career

Played three seasons of major junior hockey with the London Knights in the OHL, registering 72 points (20g-52a) and 590 PIM in 170 games. 1999-00: Won the Max Kaminsky Trophy as the OHL's defenseman of the year ... Named to the OHL First All-Star Team ... Collected 43 points (12g-31a) with 177 PIM. 1998-99: Registered 20 points (8g-12a) and 208 PIM in 57 games ... Led the team's defensemen in playoff scoring with 15 points (5g-10a) in 25 games.

NHL Transactions

Selected by Dallas in the second round, 39th overall, in the 1998 Entry Draft ... Traded to the N.Y. Islanders by Dallas with a second-round selection in the 2006 Entry Draft (Jesse Joensuu) for Janne Niinimaa and a fifth-round selection in the 2007 Entry Draft (Ondrej Roman) ... Signed by the Capitals as a free agent, Sept. 14, 2006.

Personal

Favorite athlete is NBA star Allen Iverson ... Enjoys watching Entourage and listening to the Tragically Hip ... Favorite sport other than hockey is golf ... Favorite tourist attraction in Washington, D.C., is the National Zoo.





ERIC FEHR

FAIR

Right Wing • Ht.: 6'4" • Wt.: 212 • Shoots: Right

Born: Sept. 7, 1985 (Winkler, Manitoba)

Drafted: Capitals' first-round choice, 18th overall, in the 2003 Entry Draft



vs.	the	NHL
-----	-----	-----

	GP	G	ΑF)te	PIM
ANA	2	0	0	0	4
ATL	15	5	2	7	2
BOS	8	1	3	4	0
BUF	8	1	3	4	0
CGY	2	0	1	1	0
CAR	14	4	1	5	6
CHI	1	1	0	1	0
COL	2	0	2	2	2
CBJ	3	0	1	1	2
DAL	1	0	0	0	0
DET	3	0	1	1	2
EDM	1	0	0	0	0
FLA	17	3	2	5	8
LA	3	0	0	0	2
MIN	3	1	3	4	0
MTL	8	4	0	4	2
NSH	3	0	0	0	2
NJ	9	1	1	2	2
NYI	8	2	3	5	6
NYR	9	2	2	4	2
OTT	6	1	2	3	0
PHI	7	0	2	2	2
PHX	2	1	1	2	2
PIT	11	3	4	7	4
SJ	3	0	0	0	2
STL	2	0	1	1	2
TB	17	5	1	6	6
TOR	9	1	0	1	2
VAN	1	0	1	1	0
VAIN		U	'	'	U

Playoffs vs. the NHL

	GP	G	ΑF	'ts	PIM
NYR	7	0	0	0	0
PHI	5	1	0	1	0
PIT	2	0	0	0	0

CAREE	R STATISTIC	CS Re	gular	Seas	on								Pla	yoff	5		
Year	Team	League	GP	G	Α	Pts	PIM	+/-	PP	SH	GW	S	GP	G	Α	Pts	PIM
2000-01	Pembina	MMHL	36	45	13	58	30	-	-	-	-	-	-	-	-	-	_
	Brandon	WHL	4	0	0	0	0	-	-	-	-	-	-	-	-	-	-
2001-02	Brandon	WHL	63	11	16	27	29	-	-	-	-	-	12	1	1	2	0
2002-03	Brandon	WHL	70	26	29	55	76	-	-	_	-	-	17	4	8	12	26
2003-04	Brandon	WHL	71	50	34	84	129	-	-	-	-	-	7	5	0	5	16
2004-05	Brandon	WHL	71	59	52	111	91	-	-	-	-	-	24	16	16	32	47
2005-06	CAPITALS	NHL	11	0	0	0	2	E	0	0	0	10	-	-	-	-	-
	Hershey	AHL	70	25	28	53	70	-	-	_	-	-	19	8	3	11	8
2006-07	CAPITALS	NHL	14	2	1	3	8	3	0	0	1	25	-	-	-	-	-
	Hershey	AHL	40	22	19	41	63	-	-	-	-	-	-	-	-	-	-
2007-08	CAPITALS	NHL	23	1	5	6	6	4	0	0	0	40	5	1	0	1	0
	Hershey	AHL	11	3	4	7	4	-	-	-	-	-	2	1	3	4	2
2008-09	CAPITALS	NHL	61	12	13	25	22	8	1	0	2	134	9	0	0	0	0
2009-10	CAPITALS	NHL	69	21	18	39	24	18	3	0	3	145	-	-	-	-	-
NHL/CAP	PITALS TOTALS	;	178	36	37	73	62	33	4	0	6	354	14	1	0	1	0

WHL East First All-Star Team (2005) • WHL Player of the Year (2005)

CAREER HIGHLIGHTS

First NHL Game: 12/18/05 (WSH 2 vs FLA 3) First NHL Goal: 1/27/07 (WSH 7 vs CAR 3, Ward) First NHL Assist: 2/18/07 (WSH 2 at PIT 3)

Most Goals in a Game: 2 (11/28/09, WSH 4 at MTL 3 SO) Most Assists in a Game: 3 (3/3/08, WSH 10 vs BOS 2) Most Points in a Game: 3 (3/3/08, WSH 10 vs BOS 2, 0G-3A) Most Shots in a Game: 6 (3 times, last: 1/27/10, WSH 5 vs ANA 1) Most PIM in a Game: 4 (4 times, last: 4/6/10, WSH 6 at PIT 3) **Most Ice Time in a Game:** 17:13 (11/28/09, WSH 4 at MTL 3 SO) Multiple-Point Games: 11 (last: 1/26/10, WSH 7 at NYI 2, 2A)

Longest Goal Streak: 4 (2/7/09-2/15/09, 4G) Longest Assist Streak: 3 (11/30/09-12/5/09, 4A) Longest Point Streak: 7 (11/23/09-12/7/09, 5G-5A)

Penalty Shots: None Shootouts: 0/3

PLAYOFF CAREER HIGHLIGHTS

Most Goals in a Game: 1 (4/15/08, WSH 3 at PHI 6) **Most Points in a Game:** 1 (4/15/08, WSH 3 at PHI 6)

DID YOU KNOW?

According to behindthenet.ca, only three players in the league scored more goals per 60 minutes of ice time than Eric Fehr (1.50): Alex Ovechkin (1.90), Alexander Semin (1.71) and Sidney Crosby (1.68).



ERIC FEHR

2009-10

Posted career highs in games played (69), points (39), goals (21) and assists (18) ... One of the most productive players in the NHL, averaging only 12:07 TOI ... Each of the 105 other players who scored at least 20 goals this season averaged more ice time ... Missed the first four games of the season recovering from double shoulder surgery ... Had only one point (1g) in his first six games, but had 38 points (20g-18a) in final 63 games ... Team was 16-3-1 when he scored a goal and 27-4-3 when he recorded a point ... Ninth on the team with a +18 rating, including a +17 mark on the road ... Recorded 17 points (7q-10a) in the first period... Scored team's first goal five times ... Recorded 10 points (6q-4a) in 14 November games ... Had 32 points (13q-19a) on the road... Had 13 points (8q-5a) against division opponents, which included three goals and one assist against both CAR and TB ... Had four goals against MTL and three against PIT... Had five multiple-point games ... Set a career high with points (5q-4a) in seven straight games (11/23—12/7) ... Scored two goals at MTL (11/28), including a game-tying goal with 12 seconds left to send it to overtime ... Skated a season high 17:20 at PHI (12/5) ... Scored three GWG: vs. TOR (1/15), vs. NYR (3/6) and at FLA (3/16) ... Had eight points (6g-2a) in a 10-game span from 3/3—3/24 ... Scored a last-minute goal to send the game to OT for the second time of the season 3/18 at CAR.

Career

2008-09: Played in a career-high 61 games and for the first time in his career spent the entire season in the NHL ... Posted career highs in points (25), goals (12) and assists (13), while averaging 11:14 of ice time per game ... Team was 39-16-6 when he was in the lineup and 11-8-2 when he did not play ... Tied for fifth on the team with a +8 rating ... Six of his 12 goals and 10 of his 25 points came in the third period ... Team was 10-1-1 when he scored a goal and 16-3-1 when he tallied a point ... Notched eight goals against division opponents (4 vs. ATL, 2 vs. TB, 2 vs. FLA) ... Had five multiple-point games, all of which were two points (3g-7a) ... Made his season debut 10/16 at PIT and had two assists and was +2 ... Scored the GWG vs. TB (11/10) and vs. ATL (2/26) ... From 1/31-2/26 he had 12 points (7g-5a) and was +8 in 13 games ... Tallied a goal in four straight games from 2/7—2/15 (4g) ... Final three goals of the season were against ATL ... Played in nine Stanley Cup playoff games ... The team was 6-3 in the playoffs with Fehr in the lineup. 2007-08: Posted six points in 23 games with the Capitals ... Missed the first three months of the season recovering from a back injury that kept him off the ice for 10 months ... Tied for ninth on the team with a +4 rating ... Made his Caps season debut 2/5 at CBJ ... Scored a goal and was a career-high +4 on 2/26 vs. MIN ... Had a career-best threepoint night with three assists in a 10-2 win vs. BOS (3/3) ... Played in five ECQF games against PHI and had one goal ... Had seven points (3g-4a) in 11 games with Hershey (AHL) ... Returned to the ice after his injury 1/9 vs. Norfolk and had an assist on his first shift ... Had points in four straight games for the Bears (1/23—2/2, 2g-2a) before his initial recall ... Scored a goal during a one-game return to Hershey (2/20) ... Played in two playoff games for Hershey and had four points (1g-3a). 2006-07: Had three points (2g1a) and a +3 rating in 14 games with the Capitals ... Tied for third on the Capitals at +3 ... Had two of his three points in the third period (1g-1a) ... Made his first Caps appearance of the season vs. TOR (11/24) ... Recalled 1/27 from Hershey and scored his first career NHL goal that night vs. CAR ... Added a second goal and was +2 vs. BOS (2/6) ... Posted his first NHL assist at PIT (2/18) ... Missed the end of the Capitals season with a back injury ... Tied for sixth on Hershey with 22 goals and ninth with 41 points in just 40 games ... Posted his second straight 22-plus-goal season in the AHL ... One of four Bears to finish the season with at least a point per game ... Tied for sixth on the Bears with a +20 rating ... Scored seven PPGs and two SHGs in Hershey ... Had the team's longest point streak of the season, 16 games, from 10/14—11/29 (10g-12a). 2005-06: Skated in 11 games for the Capitals in three stints with the club, including the last eight games of the season ... Made his NHL debut vs. FLA (1/18) ... Was third on Hershey in goals (25) and fourth in points (53), leading all club rookies in both categories ... Finished 13th among AHL rookies in scoring and tied for ninth in goals ... Led Hershey with 14 PPGs ... Recorded eight goals and 11 points in 19 playoff games as Hershey won the Calder Cup ... Scored two goals, including the OT winner, in Game 7 of the Eastern Conference Finals vs. Portland (5/30).

Junior Career

2004-05: Played 71 games for Brandon (WHL) ... Captured the Bob Clarke Trophy as the WHL's top scorer with 111 points (59g-52a) ... Member of the WHL East First Team and voted the WHL Player of the Year ... Led the league with 59 goals, nine more than the next-closest player ... Led the league with 31 PPGs and set a WHL record with five overtime goals ... Finished second in the league with 12 GWGs ... Played 24 playoff games for the Wheat Kings, again leading the team and the league in points with 32 (16g-16a) ... Led Brandon to the WHL finals. 2003-04: Played 71 games and led Brandon with 84 points (50g-34a) ... Tied for second in the league in goals ... Finished second on the team with 129 PIM ... 2001-**03:** Appeared in a total of 133 games in his first two full seasons of major junior hockey, posting 82 points (37g-45a) and 105 PIM. 2000-01: Played 36 games for Pembina Valley (MMHL), recording 58 points (45g-13a) ... Appeared in four games with Brandon


Transactions

Selected by Washington in the first round, 18th overall, in the 2003 Entry Draft.

Personal

Supports the Garth Brooks Teammates for Kids Foundation ... Hobbies include golf, video games and beach volleyball ... Favorite athlete is Toronto Blue Jays left fielder Travis Snider ... Has his own twitter account (@EricFehr16) and a weekly radio show called Capital Hill Report that airs in his hometown of Winkler, Manitoba





ve the NUI

TOMAS FLEISCHMANN

TAW-mahs FLIGHSH-muhn

Left Wing • Height: 6'1" • Weight: 192 • Shoots: Left Born: May 16, 1984 (Koprivinice, Czech Republic)

Drafted: Detroit's second-round choice, 63rd overall, in the 2002 Entry Draft

Acquired: From Detroit with Detroit's first-round choice in the 2004 Entry Draft and Detroit's fourth-round

choice in the 2006 Entry Draft for Robert Lang, Feb. 27, 2004

vs. tl	he NF	łL			
	GP	G	ΑI	Pts	PIM
ANA	2	1	0	1	0
ATL	22	2	6	8	4
BOS	11	1	1	2	2
BUF	12	0	3	3	6
CGY	3	0	0	0	2
CAR	24	2	4	6	8
CHI	3	0	0	0	0
COL	3	2	1	3	0
CBJ	5	1	2	3	0
DAL	1	2	0	2	0
DET	3	0	0	0	2
EDM	3	2	1	3	6
FLA	24	6	7	13	4
LA	3	0	0	0	0
MIN	3	0	4	4	0
MTL	13	3	6	9	2
NSH	3	0	0	0	0
NJ	15	5	0	5	6
NYI	13	4	3	7	10
NYR	12	2	5	7	6
OTT	12	3	4	7	2
PHI	10	3	4	7	2
PHX	2	0	1	1	2
PIT	13	5	4	9	4
SJ	2	1	0	1	0
STL	3	1	1	2	2
TB	24	8	10	18	4
TOR	14	2	4	6	0

Playoffs vs. the NHL

VAN

	GP	u	АГ	15	PIIVI
NYR	7	1	0	1	2
PHI	2	0	0	0	0
PIT	7	2	1	3	2

CAREE	R STATISTIC	S Re	gular	Seas	on								Pla	yoff	3		
Year	Team	League	GP	G	Α	Pts	PIM	+/-	PP	SH	GW	S	GP	G	Α	Pts	PIM
1999-00	Vitkovice Jr.	Czech-Jr.	46	9	13	22	6	-	-	-	-	-	-	-	-	-	-
2000-01	Vitkovice Jr.	Czech-Jr.	30	28	34	62	8	-	-	-	-	-	-	-	-	-	-
	Vitkovice Jr.	Czech-Jr.	21	4	9	13	8	-	-	-	-	-	-	-	-	-	-
2001-02	Vitkovice Jr.	Czech-Jr.	46	26	35	51	16	-	-	-	-	-	-	-	-	-	-
	Novy Jicin	Czech-3	8	3	2	5	8	-	-	-	-	-	7	3	4	7	35
2002-03	Moose Jaw	WHL	65	21	50	71	36	-	-	-	-	-	12	4	11	15	6
	Czech Republic	WJC	6	2	0	2	0	-	-	-	-	-	-	-	-	-	-
2003-04	Moose Jaw	WHL	60	33	42	75	32	-	-	-	-	-	10	3	4	7	10
	Czech Republic	WJC	7	2	2	4	2	-	-	-	-	-	-	-	-	-	-
2004-05	Portland	AHL	53	7	12	19	14	-	-	-	-	-	-	-	-	-	-
2005-06	CAPITALS	NHL	14	0	2	2	0	-7	0	0	0	11	-	-	-	-	-
	Hershey	AHL	57	30	33	63	32	-	-	-	-	-	20	11	21	32	15
2006-07	CAPITALS	NHL	29	4	4	8	8	-6	1	0	1	52	-	-	-	-	-
	Hershey	AHL	45	22	29	51	22	-	-	-	-	-	19	5	16	21	10
2007-08	CAPITALS	NHL	75	10	20	30	18	-7	1	0	1	107	2	0	0	0	0
	Czech Rep.	WC	7	2	3	5	0	-	-	-	-	-	-	-	-	-	-
2008-09	CAPITALS	NHL	73	19	18	37	20	-3	7	0	4	131	14	3	1	4	4
2009-10	CAPITALS	NHL	69	23	28	51	28	9	7	0	4	121	-	-	-	-	-
	Czech Rep.	Olympics	5	1	2	3	2	-	_	-	-	-	-	-	-	_	-
NHL/CAP	PITALS TOTALS		260	56	72	128	74	-14	16	0	10	422	16	3	1	4	4

WHL East Second All-Star Team (2004)

CAREER HIGHLIGHTS

First NHL Game: 11/3/05 (WSH 1 at PHI 8) First NHL Goal: 2/24/07 (WSH 4 at NJ 2, Brodeur) **First NHL Assist:** 11/6/05 (WSH 5 vs TOR 4)

Most Goals in a Game: 2 (2 times, last: 10/25/08, WSH 6 at DAL 5 OT) Most Assists in a Game: 2 (4 times, last: 11/26/08, WSH 5 vs ATL 3) Most Points in a Game: 4 (3/18/07, WSH 7 vs TB 1, 2G-2A)

Most Shots in a Game: 6 (11/8/07, WSH 4 at OTT 1) **Most PIM in a Game:** 4 (1/13/09, WSH 2 vs EDM 5) **Most Ice Time in a Game:** 19:28 (3/5/09, WSH 1 vs TOR 2) **Multiple-Point Games:** 14 (last: 4/7/09, WSH 4 at ATL 2, 1G-1A) **Longest Goal Streak:** 3 (2 times, last: 1/10/09-11/14/09, 3G)

Longest Assist Streak: 4 (2/7/09-2/15/09, 4A)

Longest Point Streak: 4 (2 times, last: 2/7/09-2/15/09, 1G-4A)

Penalty Shots: None Shootouts: 0/4

PLAYOFF CAREER HIGHLIGHTS

Most Goals in a Game: 1 (3 times, last: 5/11/09, WSH 5 at PIT 4 OT)

Most Assists in a Game: 1 (5/13/09, WSH 2 vs PIT 6)

Most Points in a Game: 1 (4 times, last: 5/13/09, WSH 2 vs PIT 6, 1A)

DID YOU KNOW?

Tomas Fleischmann led the AHL in playoff assists in two consecutive seasons (2006 and '07).



TOMAS FLEISCHMANN

2008-09

Appeared in 69 games and tallied career highs in goals (23), assists (28), and points (51) ... Ranked seventh on the team in points and sixth in goals ... Sixth in the NHL and second on the team with a 19.0 shooting percentage ... Tied for fifth on the team with four GWG ... Scored 10 of his 23 goals in the first period ... Registered 29 (13g-16a) of his 51 points on the road ... Recorded Washington's first goal six times ... Finished the season at +9, which is a career high ... Totaled a career-high 28 PIM ... Scored eight goals in the 10 games Alex Ovechkin was out of the lineup ... Finished sixth on the team with 19 power-play points (7q-12a) ... Recorded the team's second longest point-streak of the season, registering at least a point (7g-4a) in nine straight games (10/30—11/17) ... Led all Caps forwards with 10 points (5g-5a) in November ... Logged a career high 22:05 of ice time on 11/20 vs. MTL ... Scored the overtime GWG 3/10 vs. CAR ... Missed the first 11 games of the season recovering from deep vein thrombosis in his leg.

Career

2008-09: Skated in 73 games and tallied what were career highs in points (37) and goals (19) ... Ranked seventh on the team in points and sixth in goals ... Second on the team with a 14.5 shooting percentage and tied for third with four GWGs ... Seven of his 19 goals came on the power play ... Tied for third on the team with 13 road goals and tied for fourth with 16 goals outside of the division ... Scored Washington's first tally four times ... Set a career high with 20 PIM, but only two Cap forwards who played more than 15 games had fewer ... Was +9 in his final 38 games of the season ... Team was 11-4-3 when he scored a goal and 17-8-4 when he tallied a point ... Averaged 15:04 TOI ... Recorded eight multiple-point games ... Had six streaks of three games or more with a point during the season ... Notched his second career two-goal game 10/25 at DAL ... Had two assists 11/26 at ATL ... Twice registered goals in three straight games (11/14—11/19, 3g, and 1/10—1/14, 3g) ... Tallied one goal, one assist and was +3 at NYR (2/11) ... Skated a season high 19:28 vs. TOR (3/5) ... Played in all 14 games during the Stanley Cup playoffs, recording four points (3g-1a) ... Had a goal in Game 1 vs. NYR in ECQF (first Caps goal of the playoffs) and took 13 shots in the series ... Scored the GWG in Game 1 and also scored in Game 6 against PIT in ECSF. 2007-08: Appeared in 75 games for Washington, recording 30 points (10g-20a) ... Ranked ninth on team in scoring ... Averaged 12:37 TOI ... Skated more than 15 minutes 16 times, including a six-game span from 2/13—2/24 ... Capitals were 17-7-1 when he recorded a point ... Five of 10 goals were team's first tallies of the game ... Notched five multiple-point games ... Posted back-to-back tallies (11/8—11/10) ... Recorded assists in back-to-back games (2/5—2/6) ... Recorded points in consecutive games (2/15-2/16, 1g-2a) ... Scored lone PPG of the season vs. TB (2/16) ... Played in his 100th NHL game vs. NYI (2/20) ... Tallied a pair of assists and a +4 rating 2/26 vs. MIN ... Scored the OT winner 3/27 at TB, his first goal since 2/16 at TB (14 games) ... Tallied first goal in 3-1 victory against FLA to clinch the Southeast Division title (4/5) ... Played in two ECQF playoff games against PHI. **2006-07:** Had eight points (4g-4a) in 29 games with Washington ... Tallied one PPG ... Scored six of eight points at home (3q-3a) ... Appeared in six consecutive games for the Caps from 11/4—11/15 ... Registered first assist of the season 11/4 at PHI ... Skated in the Capitals' final 21 games after recall on 2/23 ... Tallied seven points (4q-3a) in those games ... Scored first NHL goal at NJ (2/24) ... Skated in season-high 15:29 at TOR (3/6) ... Tallied goals in back-to-back games on 3/16 and 3/18 (3g) ... Notched a careerhigh four points (2g-2a) vs. TB (3/18), one of two four-point games by a Caps player on the year ... Totaled 51 points (22q-29a) in 45 games for Hershey (AHL) ... Finished sixth on the Bears in scoring ... Scored seven PPGs and three SHGs for the Bears ... Led Hershey with 21 points (5g-16a) in 19 playoff games ... Led the AHL in playoff assists for the second straight year ... Ranked third in the AHL in playoff scoring ... Tied a Hershey playoff record with five points (1g-4a) in Game 5 vs. Wilkes-Barre/Scranton (5/11). **2005-06:** Played 14 games with the Capitals in two recalls, recording two assists ... Made his NHL debut 11/3 at PHI ... Posted his first career NHL point, an assist, vs. TOR (11/6) ... Led Hershey in goals (30) and ranked second in points (63) in just 57 AHL games ... Led the team with six GWGs and was second with 13 PPGs ... Led all Hershey forwards and was second on the team with a +14 rating ... Recorded a nine-game point streak from 10/11—11/30 ... Had three three-point games during the regular season ... Scored both goals in a 2-0 win vs. Manchester (2/18) ... Led the team in points (32) and assists (21) in the run to the Calder Cup ... Led the AHL in playoff assists, while point total ranked second ... Had three playoff games with at least three points, including a fourpoint game against Milwaukee (6/3) in Game 2 of the finals (2g-2a) ... Had three assists in Game 5 of the finals (6/11). 2004-05: Played 53 games for Portland (AHL) in his first season of pro hockey ... Finished 12th on the team in scoring with 19 points (7g-12a) ... Two of his goals were PPGs and two were GWGs ... Scored both Portland goals in a 3-2 overtime loss to Hartford (12/19).

Junior Career

2003-04: Appeared in 60 games for Moose Jaw (WHL), setting career highs in goals (33) and points (75) ... Finished second on the team in goals, points and assists (42) ... Tied for the team lead in PPGs (10) and ranked second on the team in SHGs (2) ... Played in all 10 playoff games for Moose Jaw, ranking fourth on the team with seven points (3g-4a) ... Led the team with three SHGs in the playoffs ... Represented the Czech Republic in the World Junior Championship. 2002-03: His first season of North American hockey, appeared in 65 games for Moose Jaw ... Recorded 71 points (21g-50a) ... Ranked second on the team in points and assists ... Tied for third on the team with nine PPGs ... In 12 playoff games, recorded four goals and a team-high 11 assists ... Led the team with 15 points in the postseason ... Represented the Czech Republic at the World Junior Championship. 2001-02: Split the season between Vitkovice Jr. and Novy Jicin of the Czech-3 league ... Recorded 51 points (26g-35a) in 46 games for Vitkovice Jr.

International Career

2010: Made his Olympic debut and had three points (1g-2a) in five games for the Czech Republic. 2008: Represented the Czech Republic in the 2008 World Championship, recording five points (2g-3a) in seven games and leading the team with a +6 rating ... 2003-04: Played in both the 2003 and '04 World Junior Championships, combining for six points (4g-2a) in 13 games.


NHL Transactions

Selected by Detroit in the second round, 63rd overall, in the 2002 Entry Draft ... Traded to Washington by Detroit with Detroit's first-round choice in the 2004 Entry Draft (Mike Green) and Detroit's fourth-round choice in the 2006 Entry Draft (Oskar Osala) for Robert Lang, Feb. 27, 2004.

Personal

Hobbies include tennis, golf, swimming, soccer and street hockey ... Favorite athlete is Roger Federer.





ALEXANDRE GIROUX

ihi-ROO

Left Wing • Height: 6'3" • Weight: 202 • Shoots: Left

Born: June 16, 1981 (Quebec City, Quebec)

Drafted: Ottawa's seventh-round choice, 213th overall, in the 1999 Entry Draft Acquired: From the Atlanta Thrashers in exchange for Joe Motzko, Feb. 26, 2008.

vs.	the	NHL
-----	-----	-----

	GP	G	ΑF	'ts	PIM
ATL	1	1	0	1	0
BOS	1	1	0	1	0
BUF	4	0	0	0	0
CAR	3	0	2	2	2
FLA	1	0	0	0	0
MTL	3	0	2	2	4
NJ	1	0	0	0	0
NYI	3	0	0	0	2
NYR	1	0	0	0	0
OTT	1	0	0	0	4
PHI	4	0	0	0	4
TB	5	1	0	1	0
TOR	3	1	1	2	0

CAREE	R STATISTIC	S Re	gular	Seas	on								Pla	yoffs	6		
Year	Team	League	GP	G	A	Pts	PIM	+/-	PP	SH	GW	S	GP	G	Α	Pts	PIM
1998-99	Hull	QMJHL	67	15	22	37	124	-	-	-	-	-	22	2	2	4	8
1999-00	Hull	QMJHL	72	52	47	99	117	-	-	-	_	-	15	12	6	18	30
2000-01	Rouyn-Noranda	QMJHL	25	13	14	27	56	-	-	-	_	-	9	2	6	8	22
	Hull	QMJHL	38	31	32	63	62	-	-	-	_	-	-	_	_	-	-
2001-02	Grand Rapids	AHL	70	11	16	27	74	-	-	-	_	-	-	-	_	-	
2002-03	Binghamton	AHL	67	19	16	35	101	-	-	-	_	-	10	1	0	1	10
2003-04	Hartford	AHL	16	6	3	9	13	-	-	-	_	-	16	3	4	7	28
	Binghamton	AHL	59	19	23	42	79	-	-	-	_	-	-	-	_	-	-
2004-05	Hartford	AHL	78	32	22	54	128		-	-	_	-	6	3	3	6	23
2005-06	NY Rangers	NHL	1	0	0	0	0	-1	0	0	0	0	-	-	-	-	-
	Hartford	AHL	73	36	31	67	102	-	-	-	_	-	13	7	9	16	17
2006-07	CAPITALS	NHL	9	2	2	4	2	-4	0	0	0	11	-	-	-	-	-
	Hershey	AHL	67	42	28	70	82	-	-	-	_	-	19	4	7	11	27
2007-08	Chicago	AHL	44	19	22	41	47	-	_	_	_	-	-	-	_	-	-
	Hershey	AHL	24	14	13	27	30	-	-	-	_	-	5	3	1	4	2
2008-09	CAPITALS	NHL	12	1	1	2	10	4	0	0	1	20	-	-	-	-	-
	Hershey	AHL	69	*60	37	*97	84	-	_	_	-	-	-	-	-	-	-
2009-10	CAPITALS	NHL	9	1	2	3	4	3	0	0	0	17	-	-	-	-	-
	Hershey	AHL	69	50	53	103	34	_	-	-		-	_	-		_	
CAPITALS	STOTALS		30	4	5	9	16	3	0	0	1	48	-	-	-	-	-
NHL TOTA	\LS		31	4	5	9	16	2	0	0	1	48	_	-	-	_	_

AHL First All-Star Team (2010, 2009) • Les Cunningham Award (AHL MVP, 2009) • John B. Sollenberger Trophy (AHL leading scorer, 2009) • Willie Marshall Award (AHL leading goal scorer, 2010, 2009)

CAREER HIGHLIGHTS

First NHL Game: 3/25/06 (NYR 3 at TB 4)

First NHL Goal: 3/16/07 (WSH 5 vs TOR 1, Raycroft) **First NHL Assist:** 3/16/07 (WSH 5 vs TOR 1)

Most Goals in a Game: 1 (4 times, last: 10/22/09, WSH 5 at ATL 4) Most Assists in a Game: 1 (5 times, last: 11/30/09, WSH 3 at CAR 2) Most Points in a Game: 2 (3/16/07, WSH 5 vs TOR 1, 1G-1A)

Most Shots in a Game: 6 (12/3/09, WSH 6 vs FLA 2)

Most PIM in a Game: 4 (3 times, last: 11/28/09, WSH 4 at MTL 3 SO)

Most Ice Time in a Game: 15:33 (12/5/09, WSH 8 at PHI 2)

Longest Goal Streak: 2 (3/16/07-3/18/07, 2G) Longest Assist Streak: 2 (12/3/09-12/5/09, 2A) **Longest Point Streak:** 2 (3/16/07-3/18/07, 2G-1A)

Penalty Shots: 0/1 Shootouts: None

DID YOU KNOW?

Alexandre Giroux's 75 AHL goals in 2008-09 (regular season and playoff) were the most in league history in a single season.



ALEXANDRE GIROUX

An eighth-year pro who has posted back-to-back 50-goal seasons in the AHL, the first Hershey Bear to do so ... Set an AHL-record with a goal in 15 straight games for Hershey last season ... Became the fifth player in AHL history to score 60 goals in 2008-09, setting an AHL record for goals by a left wing.

2009-10

Appeared in nine games with Washington, recording three points (1g-2a) ... Had a +3 rating in 10:22 of average ice time ... Scored a goal in his first game after being recalled, 10/22 at ATL ... Returned to Washington after spending much of November in Hershey (AHL) and had assists in back-to-back games (11/28-11/30) ... Fired a career-high six shots on goal 12/3 vs. FLA ... Led the AHL with 50 goals, 13 more than any other player, to earn the Willie Marshall Award ... Became the sixth player in AHL history to post two 50-goal seasons and the fourth to do it in consecutive years ... Added a career-high 53 assists in 69 games, finishing second in the AHL scoring race behind linemate Keith Aucoin ... His 103 points were also a career high and his first 100-point season ... Named to the AHL First All-Star Team ... Ranked second on the team and third in the league with 17 PPGs ... Stood 10th in the league at +32 ... Had a goal and an assist in the AHL All-Star Game ... Notched 14 multiple-goal games, including three hat tricks ... Averaged two points per game (7g-7a in 7 GP) in October and was named the AHL Player of the Month ... Recorded his 500th career AHL point 12/19 vs. Rochester ... Named the AHL Player of the Week for the week ending 1/17 after posting 11 points (7g-4a) in four games ... Enjoyed a 16-game point-scoring streak from 12/27—1/31 (15g-18a) ... Included in that stretch was a five-point effort (3q-2a) on 1/15 at Albany and a string of three two-goal games in three nights (1/29—1/31, 6q-5a) ... Had 13 goals in the final 10 games, including a tally in the finale 4/10 at Norfolk to reach the 50-goal milestone.

Career

2008-09: Played a career-high 12 games with the Capitals, recording a goal and an assist ... His goal was the GWG 12/10 vs. BOS and he was named the game's No. 2 star ... Also drew a penalty shot in that game, but did not score ... Had at least one shot on goal in 11 of his 12 games ... Was +3 on 1/1 vs. TB ... Enjoyed a historic season with Hershey at the AHL level, leading the league in goals (60) and points (97) in 69 games ... Won the Les Cunningham Award as the AHL MVP ... A First-Team AHL All-Star ... Played for the Canadian team in the AHL All-Star game ... Set an AHL record for goals by a left wing ... The fifth player in league history and first in Hershey history to score 60 goals ... Scored goals in 15 straight games from 11/26—1/18, breaking Brett Hull's AHL record for the longest goal-scoring streak ... Set a Hershey record with points in 23 straight games (11/15—1/30) ... His 75 goals (regular season and playoff) were the most in AHL history ... Led the AHL with 22 PPGs ... Had 13 multiple-goal games, including a four-goal effort 1/4 at Worcester ... Had at least one shot on goal in every game he played for the Bears ... Finished tied for fifth on the team with a +23 rating ... Played in all 22 playoff games for Hershey and helped the Bears win the Calder Cup by leading the AHL in playoff goals (15), points (28) and PPGs (9) ... Tied for the league lead in playoff GWGs (4) with teammate Graham Mink ... Had at least a point in 18 of 22 playoff games and tallied at least a point (11g-8a) in the final 13 games ... Recorded a hat trick in Game 1 of the Calder Cup final at Manitoba. **2007-08:** Split the season between the AHL's Chicago and Hershey franchises ... Skated in 44 games for Chicago and recorded 41 points (19q-22a) ... Had 11 multiple-point games, which included a trio of three-point games ... Recorded five multiple-goal games ... Registered at least a point in six straight games from 11/7—11/17 ... Traded to Hershey for Joe Motzko on 2/26 ... Played in 24 games for Hershey and had 27 points (14g-13a) ... Had a goal and an assist in his first game back with Hershey (2/27) ... Tallied at least one point in 16 of his 24 games with the Bears ... Scored two goals and had two assists at Philadelphia (3/14) ... Had a hat trick vs. Lowell (3/23) ... Registered four points (2g-2a) vs. Bridgeport (4/5) ... Ranked tied for second on the team with four points (3g-1a) in five playoff games. 2006-07:

Played in nine games for Washington and 67 for Hershey ... Had four points (2g-2a) in Washington ... Scored his first NHL goal and recorded his first NHL assist vs. TOR (3/16) ... Scored the following game against TB (3/18) ... Led Hershey in points (70) and goals (42) ... Was second in the league in goals ... His 28 assists ranked tied for sixth on the team ... His 16 PPGs ranked tied for fifth in the league and his four SHGs were tied for sixth ... Recorded 18 multiple-point games, including five three-point games ... Had a nine-game point streak from 11/11—11/29, which included a hat trick on 11/26 against Wilkes-Barre/Scranton ... Tallied 11 points (4q-7a) in 19 playoff games, as Hershey advanced to the Calder Cup final. 2005-06: Made his NHL debut on 3/26 at TB for the NYR ... Played 73 games for Hartford (AHL) ... Finished third on the team in scoring with 67 points (36g-31a) ... Led the team in goals ... Led the team and was tied for the AHL lead with six SHGs ... Had 19 multiple-point games including two hat tricks ... Had a 10-game point streak from 11/5-11/25 (10g-5a) ... Led the team with 16 points (7g-9a) in 13 playoff games ... His four PPGs were a team high ... Had an 11-game point streak from 4/19-5/7 (7q-9a) ... Scored the series winning goal on 4/29 in Game 7 of Atlantic Division Semifinals vs. Manchester. 2004-05: Skated in 78 games for Hartford, registering 54 points (32g-22a), along with 128 PIM ... Led Hartford in goals and points and tied for fourth with a +15 rating ... Registered team's first hat trick since 3/30/03 on 12/4 at Worcester (3g-1a) ... Tied Wolf Pack season high with four-game goal streak from 1/7—1/12 (5g) ... Notched his second four-point game of the season on 1/7 vs. Portland (2g-2a) ... Registered a seven-game scoring streak from 3/26—4/10, registering seven points (4q-3a) over the span ... Reached 30-goal mark with a PPG on 4/6 at Worcester ... Ranked tied for second on the team in playoff scoring with six points (3g-3a) in six games. 2003-04: Acquired by NYR from OTT on 3/9 ... Skated in a combined 75 AHL games with Binghamton and Hartford, registering 51 points (25g-26a) and 92 PIM ... Ranked second on Binghamton in each of the major offensive categories at the time of his trade ... Tallied nine points (6g-3a) in 16 games with Hartford. 2002-03: Appeared in 67 games in Binghamton ... Was fifth on the team in goals (19) and tied for sixth in points (35) ... Registered 101 PIM ... Tallied one goal and 10 PIM in 10 playoff games. 2001-02: Skated in 70 games with Grand Rapids (AHL) during his first professional season, registering 27 points (11g-16a) and 74 PIM.

Junior Career

2000-01: Split the season with Hull and Rouyn-Noranda (QMJHL), skating in 63 games and registering 90 points (44g-46a) and 118 PIM ... Tallied eight points (2g-6a) and 22 PIM in nine playoff games with Rouyn-Noranda ... Tied for fourth on the team in playoff scoring with eight points and tied for first with 22 PIM. **1999-00:** Tallied 99 points (52g-47a) and 117 PIM in 72 games for Hull ... Ranked first on the team in goals (52), second in points (99) and third in assists (47) ... Had 18 points (12g-6a) in 15 playoff games ... Led the team in playoff goals. **1998-99:** Appeared in 67 games with Hull, tallying 37 points (15g-22a) and 124 PIM ... Seventh on the team in points ... Collected two goals and two assists in 22 playoff games.

NHL Transactions

Selected by Ottawa in the seventh round, 213th overall, in the 1999 Entry Draft ... Traded to the New York Rangers by Ottawa with Karel Rachunek for Greg de Vries on March 9, 2004 ... Signed as a free agent by Washington, July 14, 2006 ... Signed as a free agent by Atlanta, July 13, 2007 ... Traded to Washington by Atlanta for Joe Motzko on Feb. 26, 2008.

Personal

Supports the Garth Brooks Teammates for Kids Foundation ... Enjoys fishing, golf, tennis and watching movies ... Favorite athlete is Roger Federer ... Considers poutine, a popular Quebec dish, his guilty pleasure.





ANDREW GORDON

Right Wing • Height: 6'0" • Weight: 194 • Shoots: Right Born: Dec. 13, 1985 (Halifax, Nova Scotia)

Drafted: Capitals' seventh-round choice, 197th overall, in the 2004 Entry Draft



vs. the NHL

	GP	G	ΑF	'ts	PIM
NYR	1	0	0	0	0
OTT	1	0	0	0	0
TOR	1	0	0	0	0

CAREE	R STATISTIC	S Re	gular	Seas	on								Play	offs	6		
Year	Team	League	GP	G	Α	Pts	PIM	+/-	PP	SH	GW	S	GP	G	Α	Pts	PIM
2002-03	Notre Dame	SJHL	58	20	27	47	12	-	-	-	-	-	-	-	-	-	-
2003-04	Notre Dame	SJHL	55	20	44	64	12	-	-	-	-	-	-	-	-	-	-
2004-05	St. Cloud State	WCHA	38	9	8	17	6	-	-	-	-	-	-	-	-	-	-
2005-06	St. Cloud State	WCHA	42	20	20	40	22	-	-	-	-	-	-	-	-	-	-
2006-07	St. Cloud State	WCHA	40	22	23	45	16	-	-	-	-	-	-	-	-	-	-
2007-08	Hershey	AHL	58	16	35	51	39	-	-	-	-	-	5	3	2	5	2
	South Carolina	ECHL	11	8	6	14	6	-	-	-	-	-	9	5	3	8	8
2008-09	CAPITALS	NHL	1	0	0	0	0	E	0	0	0	1	-	-	-	-	-
	Hershey	AHL	80	21	24	45	47	-	-	-	-	-	22	6	4	10	0
2009-10	CAPITALS	NHL	2	0	0	0	0	-2	0	0	0	0	-	-	-	-	-
	Hershey	AHL	79	37	34	71	57	-	_	-	-	-	-	-	-	-	-
NHL/CAF	PITALS TOTALS		3	0	0	0	0	-2	0	0	0	1	-	-	-	-	-

WCHA First All-Star Team (2007)

CAREER HIGHLIGHTS

First NHL Game: 12/23/08 (WSH 5 at NYR 4 OT)

Most Shots in a Game: 1 (12/23/08, WSH 5 at NYR 4 OT) **Most Ice Time in a Game:** 7:12 (12/23/08, WSH 5 at NYR 4 OT)

DID YOU KNOW?

Andrew Gordon scored the Calder Cup-clinching goal at Manitoba last spring.



ANDREW GORDON

2009-10

Played in two games for the Capitals, 11/21 at TOR and 11/23 at OTT ... Skated in 79 games for the Hershey Bears (AHL) ... Second on the team with 37 goals, fifth with 34 assists and third with 71 points ... Tied for second in the league in goals and tied for 11th in points ... Named to the 2009-10 AHL Second All-Star Team ... Participated in the 2010 AHL All-Star Game ... Led the AHL with 19 PPGs and was tied for fourth with seven GWGs ... Notched Hershey's first goal on six different occasions ... Scored all three of Hershey's goals in a win against Norfolk (10/3) ... Had a goal and two assists 10/10 at Binghamton ... Notched three assists 11/4 at Lowell ... Tallied two goals and one assist 12/6 vs. Hartford ... Had three points (1g-2a) vs. Albany (1/30) ... Registered three points (2q-1a) on 2/12 at Albany and 2/27 vs. Bridgeport ... Scored two goals in consecutive games: 3/20 at Syracuse and 3/21 vs. Adirondack.

Career

2008-09: Made his NHL debut 12/23 at NYR, skating 7:12 and putting one shot on goal ... Was recalled to Washington for the Capitals' next game as well, but did not play ... Established a new AHL career high with 21 goals for Hershey and had 45 points ... One of two Hershey players to play in all 80 games ... Tied for sixth on the team in goals and seventh in points ... Recorded back-to-back two-goal games (1/31 vs. Norfolk and 2/6 at Philadelphia) ... Recorded 10 points (6g-4a) in 22 playoff games, tied for third on the team in goals and tied for sixth in points ... Had multiple-point games in Game 1 of each of the first two series: 4/16 at Philadelphia (1g-1a) and 5/2 vs. Wilkes-Barre/Scranton ... Scored the first goal in the Calder Cup-clinching Game 6 at Manitoba (6/12). 2007-08: Skated in 58 games for Hershey and in 11 for South Carolina (ECHL) ... Ranked third in Hershey and tied for fourth among AHL rookies with 51 points (16g-35a) ... Tied for second on the team and fifth among AHL rookies in assists ... Had at least one point in seven straight games from 12/19—12/31 ... Had hat tricks 1/12 vs. Lake Erie and 2/6 vs. Portland ... Recorded 14 multiple-point games during the season ... Had two points in each of his final four regular-season games ... Led Hershey with five points (3q-2a) in five playoff games ... Had 14 points (8g-6a) in 11 games for South Carolina ... Registered five

points (2q-3a) vs. Mississippi (11/11) ... Scored a goal in four straight games (11/27—12/1) before being recalled to Hershey ... Had eight points (5g-3a) in nine playoff games for South Carolina.

College/Junior Career

Ended his three-year collegiate career at St. Cloud State (WCHA) tied for fourth in school history with 2.62 shots per game and sixth in shots with 315 ... His 23 career PPGs tied him for the fifth-most in school history and his +29 career rating tied for 10th. 2006-07: Named a first-team All-WCHA selection ... Ranked second on the team with 45 points, and led the team with 22 goals ... His 22 goals tied for second in the WCHA ... His 12 PPGs ranked second in the league and were the second-best single-season total in team history ... A three-time WCHA Player of the Week, he was also named the InsideCollegeHockey.com National Player of the Week (1/23) ... Named to the All-WCHA Academic Team. 2005-06: Skated in 42 games and led the team with 20 goals and 40 points ... All-WCHA Academic selection ... Recorded a hat trick against Michigan Tech (2/24). 2004-05: Saw action in 38 games ... Led SCSU freshmen with nine goals and 17 points ... Scored nine points in his first seven games. 2003-04: Played in 55 games for Notre Dame (SJHL), tallying 20 goals and 44 assists ... Named Most Valuable Player in the 2004 SJHL All-Star Game. 2002-03: Recorded 20 goals and 27 assists in 58 games for Notre Dame in the SJHL ... Played in the 2003 SJHL All-Star Game.


NHL Transactions

Selected by Washington in the seventh round, 197th overall, in the 2004 Entry Draft.

Personal

Family resides in Porters Lake, Nova Scotia ... Enjoys golfing ... Supports the Dartmouth Subways Jeff Smith Memorial Golf Tournament ... Top hockey memory is winning the 2009 Calder Cup.





BOYD GORDON

Right Wing • Height: 6'1" • Weight: 200 • Shoots: Right Born: Oct. 19, 1983 (Unity, Saskatchewan)

Drafted: Capitals' first-round choice, 17th overall, in the 2002 Entry Draft



vs. ti	ne NH	IL			
	GP	G	ΑF	Pts	PIM
ANA	5	0	1	1	0
ATL	23	3	6	9	10
BOS	19	1	3	4	2
BUF	13	3	0	3	2
CGY	3	0	1	1	2
CAR	26	1	2	3	6
CHI	3	0	0	0	0
COL	2	0	1	1	0
CBJ	4	0	0	0	4
DAL	5	0	1	1	0
DET	4	0	2	2	0
EDM	2	0	2	2	0
FLA	25	0	0	0	0
LA	6	1	3	4	0
MIN	3	0	0	0	0
MTL	14	1	1	2	0
NSH	3	0	0	0	0
NJ	14	0	4	4	6
NYI	13	1	3	4	0
NYR	13	3	2	5	4
OTT	18	2	3	5	8
PHI	17	0	3	3	8
PHX	5	0	0	0	0
PIT	16	2	3	5	2
SJ	3	0	1	1	0
STL	5	0	1	1	0
TB	22	4	7	11	6
TOR	15	2	1	3	6
VAN	2	0	1	1	0

Playoffs vs. the NHL	
----------------------	--

	GP	G	ΑF	'ts	PIM
NYR	7	0	2	2	4
PHI	7	0	0	0	0
PIT	7	0	1	1	0

CAREE	R STATISTIC	S Re	gular	Seas	on								Pla	yoffs	6		
Year	Team	League	GP	G	Α	Pts	PIM	+/-	PP	SH	GW	S	GP	G	Α	Pts	PIM
1999-00	Red Deer	WHL	66	10	26	36	24	-	-	-	-	-	4	0	1	1	2
2000-01	Red Deer	WHL	72	12	27	39	39	-	-	-	-	-	22	3	6	9	2
2001-02	Red Deer	WHL	66	22	29	51	19	-	-	-	-	-	23	10	12	22	8
2002-03	Red Deer	WHL	56	33	48	81	28	-	-	-	-	-	23	8	12	20	14
	Canada	WJC	6	0	0	0	15	-	-	-	-	-	-	-	-	-	-
2003-04	CAPITALS	NHL	41	1	5	6	8	-9	0	0	0	42	-	-	-	-	-
	Portland	AHL	43	5	17	22	16	-	-	-	-	-	7	2	1	3	0
2004-05	Portland	AHL	80	17	22	39	35	-	-	-	-	-	-	-	-	-	-
2005-06	CAPITALS	NHL	25	0	1	1	4	-4	0	0	0	12	-	-	-	-	-
	Hershey	AHL	58	16	22	38	23	-	-	-	-	-	21	3	5	8	10
2006-07	CAPITALS	NHL	71	7	22	29	14	10	0	2	0	104	-	-	-	-	-
2007-08	CAPITALS	NHL	67	7	9	16	12	5	0	1	0	100	7	0	0	0	0
2008-09	CAPITALS	NHL	63	5	9	14	16	-4	0	1	2	69	14	0	3	3	4
2009-10	CAPITALS	NHL	36	4	6	10	12	4	0	0	0	40	-	-	-	-	-
	Hershey	AHL	2	0	2	2	0	-	-	-	-	-	-	-	-	-	_
NHL/CAP	TALS TOTALS		303	24	52	76	66	2	0	4	2	367	21	0	3	3	4

WHL East First All-Star Team (2003)

CAREER HIGHLIGHTS

First NHL Game: 10/9/03 (WSH 6 vs NYI 1)

First NHL Goal: 10/11/03 (WSH 3 vs ATL 4, Nurminen)

First NHL Assist: 10/9/03 (WSH 6 vs NYI 1)

Most Goals in a Game: 1 (24 times, last: 3/3/10, WSH 3 at BUF 1) Most Assists in a Game: 2 (2 times, last: 1/17/08, WSH 5 vs EDM 4) **Most Points in a Game:** 2 (10 times, last: 1/1/09, WSH 7 vs TB 4, 1G-1A)

Most Shots in a Game: 6 (2/15/07, WSH 2 at TB 3)

Most PIM in a Game: 2 (33 times, last: 1/15/10, WSH 6 vs TOR 1) **Most Ice Time in a Game:** 24:12 (10/13/03, WSH 2 at TOR 3) **Longest Goal Streak:** 2 (3 times, last: 2/2/10-2/4/10, 2G) Longest Assist Streak: 2 (7 times, last: 11/15/08-11/19/08, 2A) Longest Point Streak: 3 (3 times, last: 2/2/10-2/5/10, 2G-1A)

Penalty Shots: None Shootouts: 1/5

PLAYOFF CAREER HIGHLIGHTS

Most Assists in a Game: 1 (3 times, last: 5/8/09, WSH 3 at PIT 5) Most Points in a Game: 1 (3 times, last: 5/8/09, WSH 3 at PIT 5, 1A)

DID YOU KNOW?

Boyd Gordon is the longest-tenured Capital on the Washington roster.



BOYD GORDON

2009-10

Limited to only 36 games because of injury ... Had 10 points (4q-6a) ... Team was 4-0-0 when he scored a goal and 8-1-1 when he registered a point ... Led the team with 61.0% faceoff percentage, which would have led the league had he taken enough draws to qualify ... Third on the team averaging 2:39 of shorthanded TOI ... Scored three of his goals on the road and tallied the team's first goal of the game twice ... Had five points (2g-3a) in the third period, including one goal and two assists in the last 10 minutes of the game ... Had three points (1g-2a) in 13 January games and three points (2g-1a) in seven February games ... Had a goal 1/7 vs. OTT and an assist 1/9 at ATL ... Had points (2g-1a) in three straight games from 2/2—2/5 ... Took a season-high five shots and scored a goal 3/10 at BUF.

Career

2008-09: Recorded 14 points (5g-9a) in 63 GP ... Finished third on the team with a 56.1% faceoff percentage ... Averaged 3:39 of shorthanded ice time per game, third on the team ... Established a new career high with two GWGs ... Netted four of his five goals in the third period and five of his nine assists in the second period ... Finished tied for fourth on the team with five game-winning assists ... Caps went 12-0-1 when he recorded a point and 5-0-0 when he scored a goal ... Scored a SHG at BUF on 12/30 ... Had a goal and an assist two days later, 1/1 vs. OTT ... Missed the last 10 games of the season due to injury ... Played in all 14 Stanley Cup playoff games and had three assists ... Had an assist and was +1 in Game 5 and Game 6 in the ECQF series vs. NYR ... Had an assist and was +1 in Game 4 vs. PIT in ECSF. 2007-08: Matched career high with seven goals in 67 games ... Finished ninth in the NHL with a 55.8% faceoff success rate ... Averaged 4:00 of penalty killing ice time per game, third among NHL forwards ... Tied for seventh on the team with a +5 rating ... Had 12 points (5g-7a) and a +6 rating in 45 games after returning from a fractured hand on 12/27 at PIT ... Recorded eight points (2g-6a) and was +5 in his first nine games back from injury ... Had one goal, one assist and a +2 rating 1/1 vs. OTT ... Posted points in three straight games from 1/5—1/13 (1g-2a) ... Played in his 200th NHL game at TB (3/27) ... Played in all seven ECQF games against PHI. 2006-07: Established career highs in games (71), goals (7), assists (22) and points (29) in his first full NHL season ... His +10 rating led the team and was the best by a Capital since 2002-03 ... Ranked fifth on the team in points, fifth in assists and tied for seventh in goals ... Recorded two goals and four assists while shorthanded, ranking fourth in the NHL in shorthanded points and tied for second in shorthanded assists ... Finished fourth on the team in home scoring with 19 points (5g-14a) ... Team was 6-1-0 when he scored a goal and 15-5-4 when he recorded a point ... More than half of his points (4g-11a) came in the second period ... Had 20 of his 29 points (5g-15a) after 1/1 ... Had 11 points (3g-8a) against division foes ... Led Caps forwards (second on the team) with 3:58 of shorthanded ice time per game ... Led the team in faceoff percentage (52.0%), faceoffs (1,214) and faceoff wins (632) ... Posted his second career multiple-point game (1g-1a) and was +2 vs. NYR (11/11) ... Was +7, without a minus game, in a 16-game stretch from 11/28—12/30 ... Played in his 100th NHL game on 1/9 vs. PHI ... Posted an assist and was +2 in a season-high 22:44 of ice time 2/4 vs. NYI ... Posted two points (1q-1a) 2/8 vs. LA ... Had his first career two-assist game 2/24 at

NJ ... Had seven points (3g-4a) in 13 games in March while skating an average of 17:22 ... Was +4 in the last 15 games of the season ... Scored four of his seven goals in the last 11 games of the season (4q-3a) ... Had goals in back-to-back games for the first time in his career 3/16 vs. TOR and 3/18 vs. TB ... Posted a goal and an assist and was +2 at ATL (4/4). **2005-06**: Played 104 total regular-season and playoff games for Washington and Hershey (AHL), tied with Brooks Laich for the most in the organization ... Had five stints with Washington, totaling 25 games ... Averaged 5:06 of penalty killing time per game with the Capitals, second-best in the NHL ... Had 38 points (16g-22a) in 58 regular season games for Hershey ... Ranked third among the Bears with a +9 rating ... Played all 21 playoff games for the Bears in their run to the Calder Cup ... Scored the only goal in Game 1 of Hershey's first-round playoff series against Norfolk. 2004-05: The only player to appear in all 80 games for Portland (AHL) ... Tied for third on the team in scoring with 39 points ... Ranked third on the team in assists (22) and tied for third in goals (17) ... Tied for second on the team with seven PPGs ... Scored the game-tying and game-winning goals against Bridgeport (12/18). 2003-04: Appeared in 41 games for the Caps, tallying one goal and five assists, and 43 games for Portland, scoring five goals and 17 assists ... Started the season with Washington, making his NHL debut vs. NYI on 10/9, recording an assist ... Scored his first NHL goal and added an assist vs. ATL (10/11) ... Sent to Portland on 1/10 ... Recalled by the Capitals for one game on 3/16 and reassigned to Portland ... In seven playoff games for Portland, registered two goals and an assist.

Junior Career

Enjoyed a stellar four-year career with the Red Deer Rebels in the WHL, recording 207 points (77q-130a) in 260 GP. 2002-03: Tallied 33 goals and 48 assists in 56 games with Red Deer ... Ranked second on the team in goals, assists and points (81) ... Helped Red Deer to the WHL finals, recording eight goals and 12 assists in 23 playoff games ... Led the team in playoff goals and tied for the lead in points (20) while ranking third in assists. 2001-02: Played in 66 games for Red Deer, recording 22 goals and 29 assists ... In 23 playoff games, tallied 10 goals and 12 assists ... Ranked third on the team in playoff goals and tied for first in playoff assists, tying for second in playoff points. 2000-01: Played in all 72 games for Red Deer, scoring 12 goals and adding 27 assists ... In 22 playoff games, notched three goals and six assists as Red Deer won the WHL playoff title and captured the Memorial Cup.

International

Represented Canada in the 2003 World Junior Championship, earning a silver medal.


NHL Transactions

Selected by the Capitals in the first round, 17th overall, in the 2002 Entry Draft.

Personal

Lists baseball as his favorite sport other than hockey and soccer player Wayne Rooney as his favorite athlete ... Favorite movie is "Gladiator."





vs. the NHL

MIKE GREEN

Defense • Height: 6'1" • Weight: 204 • Shoots: Right

Born: Oct. 12, 1985 (Calgary, Alberta)

Drafted: Capitals' first-round choice, 29th overall, in the 2004 Entry Draft

	GP	G	ΑI	Pts	PIM
ANA	3	1	2	3	2
ATL	27	6	15	21	10
BOS	13	2	5	7	8
BUF	16	3	5	8	14
CGY	4	0	2	2	6
CAR	28	9	7	16	24
CHI	3	0	2	2	2
COL	4	1	0	1	0
CBJ	4	1	1	2	2
DAL	3	0	3	3	6
DET	4	1	2	3	8
EDM	4	2	2	4	2
FLA	27	4	9	13	24
LA	3	2	1	3	4
MIN	3	1	1	2	0
MTL	14	2	12	14	14
NSH	4	0	3	3	2
NJ	14	5	5	10	12
NYI	17	3	10	13	8
NYR	13	5	6	11	16
OTT	17	6	13	19	12
PHI	18	4	8	12	12
PHX	3	0	0	0	0
PIT	15	0	7	7	10
SJ	2	0	1	1	0

Playoffs vs. the NHL

9 14 23 18

STL

TB

TOR

VAN

	GP	G	ΑF	ts	PIM
NYR	7	1	4	5	8
PHI	7	3	4	7	15
DIT	7	Λ	1	1	1

CAREE	R STATISTIC	S Re	gular	Seas	on								Play	yoff	S		
Year	Team	League	GP	G	Α	Pts	PIM	+/-	PP	SH	GW	S	GP	G	Α	Pts	PIM
2000-01	Calgary	WHL	36	4	23	27	34	-	-	-	-	-	-	-	-	-	-
	Saskatoon	WHL	7	0	2	2	0	-	-	-	-	-	-	-	-	-	-
2001-02	Saskatoon	WHL	62	3	20	23	57	-	-	-	-	-	7	0	1	1	2
2002-03	Saskatoon	WHL	72	6	36	42	70	-	-	-	-	-	6	0	2	2	6
2003-04	Saskatoon	WHL	59	14	25	39	92	-	-	-	-	-	-	-	-	-	-
2004-05	Saskatoon	WHL	67	14	52	66	105	-	-	-	-	-	4	0	0	0	6
2005-06	CAPITALS	NHL	22	1	2	3	18	-8	0	0	0	13	-	-	-	-	-
	Hershey	AHL	56	9	34	43	79	-	-	_	-	-	21	3	15	18	30
2006-07	CAPITALS	NHL	70	2	10	12	36	-10	0	0	0	68	-	-	-	-	-
	Hershey	AHL	12	3	5	8	26	-	-	_	-	-	19	7	9	16	38
2007-08	CAPITALS	NHL	82	18	38	56	62	6	8	0	4	234	7	3	4	7	15
2008-09	CAPITALS	NHL	68	31	42	73	68	24	18	1	4	243	14	1	8	9	12
2009-10	CAPITALS	NHL	75	19	57	76	54	39	10	0	4	205	-	-	-	-	-
NHL/CAP	PITALS TOTALS		317	71	149	220	238	51	36	1	12	763	21	4	12	16	27

WHL East First All-Star Team (2005) • AHL All-Rookie Team (2006) • NHL First All-Star Team (2009)

CAREER HIGHLIGHTS

First NHL Game: 10/12/05 (WSH 2 at CAR 7) First NHL Goal: 2/3/06 (WSH 4 vs TOR 1, Belfour) First NHL Assist: 3/4/06 (WSH 2 at ATL 3)

Most Goals in a Game: 2 (11 times, last: 3/10/10, WSH 4 vs CAR 3 OT)

Most Assists in a Game: 3 (2/1/09, WSH 7 vs OTT 4)

Most Points in a Game: 4 (2 times, last: 12/5/09, WSH 8 at PHI 2, 2G-2A)

Most Shots in a Game: 10 (3/24/09, WSH 2 at TOR 3)

Most PIM in a Game: 4 (21 times, last: 1/15/10, WSH 6 vs TOR 1) **Most Ice Time in a Game:** 34:05 (10/18/08, WSH 3 vs NJ 4 SO) Multiple-Point Games: 42 (last: 3/14/10, WSH 4 at CHI 3 OT, 2A)

Longest Goal Streak: 8 (1/27/09-2/14/09, 10G) **Longest Assist Streak:** 8 (10/15/09-11/11/09, 9A)

Longest Point Streak: 9 (2 times, last: 1/2/10-1/19/10, 4G-9A)

Penalty Shots: None Shootouts: 0/5

PLAYOFF CAREER HIGHLIGHTS

Most Goals in a Game: 2 (4/11/08, WSH 5 vs PHI 4) Most Assists in a Game: 3 (4/15/09, WSH 3 vs NYR 4) Most Points in a Game: 3 (4/15/09, WSH 3 vs NYR 4, 3A)

DID YOU KNOW?

With 76 points, Mike Green would have led 20 NHL clubs in scoring this season.



MIKE GREEN

Has led NHL defensemen in goals for three years in a row and in points for two years ... Has 23 more goals and 27 more points than any other NHL defensemen in the last three seasons ... Only the 13th defenseman (third active) with consecutive 70-point seasons and the seventh to do it before turning 25 ... Has 149 points the last two years, the most by a defenseman in consecutive seasons since Ray Bourque, Paul Coffey and Larry Murphy (1992-93 and 1993-94) ... One of three active defenseman with a 70-point season (Nicklas Lidstrom, Chris Chelios) ... First NHL defenseman with 18 or more goals in three consecutive seasons since Sergei Gonchar (2001-02-03).

2009-10

Played in 75 games and led NHL defensemen with 76 points, 56 assists, and 19 goals (career highs in points and assists) ... His point total was the most by Capitals defenseman since 1992-93 (Kevin Hatcher, 79 points, 34g-45a) ... Second among NHL defensemen (trailing only Jeff Schultz) and third in the league at +39, the third highest plus/minus rating in team history ... Led the NHL at +35 outside the division ... Led NHL defensemen with 35 points, 25 assists, and 10 PPG ... Third on the team with 35 power-play points ... Led the team in average TOI (25:28) ... Third on the team in blocked shots (105) and hits (133) ... Registered at least a point in 56 of 75 games ... The Caps were 37-8-11 in games where Green registered a point and 10-3-3 in games when he scored a goal ... Won the Espo Award for Defenseman of the Year given out by NHL Home Ice radio ... Recorded three point-streaks of eight or more games; no other NHL defenseman had one ... Registered career-high nine-game point streak (10/12—11/1, 2g-9a) ... Started an eight-game point streak in the following week (11/11—11/25, 1g-11a) ... Recorded his second nine-game point streak (3g-9a) from 1/2—1/19 ... Had a stretch in which he had points in nine straight games he played from 1/27—3/4 (3g-10a), though it was interrupted by a three-game suspension (1/31—2/4) ... Recorded a season-high eight shots 10/30 vs. NYI ... Led the team in scoring in November with 13 points (1g-12a) ... Matched career high with four GWGs, including an overtime GWG 12/11 vs. CAR ... Tied for third on the team with seven game-winning assists ... Registered a season-high seven blocked shots 1/19 vs. DET ... Had the most ice time of any Caps player in a game this season, 2/13 at STL (33:48).

Career

2008-09: Finished second in the voting for the Norris Trophy and was the top votegetter among defensemen on the NHL First All-Star Team ... Third on the team in goals (31) and fourth in points (73) and assists (42) ... Led all defensemen and ranked seventh in the NHL (minimum 20 GP) with 1.07 points per game ... Had eight more goals and nine more points than any other NHL defenseman despite missing 14 games due to injury ... Had the most goals by an NHL defenseman since former Capital Kevin Hatcher had 34 in 1992-93 ... Had the most points by an NHL defenseman since 2005-06 (Nicklas Lidstrom, 80) ... Point total ranked fourth in Capitals history for a defenseman ... Just the seventh defenseman in NHL history to score 30 goals in a season and the first to do it while playing fewer than 70 games ... At 23, the youngest defenseman with 30 goals since Paul Coffey in 1983-84 ... His eight-game goal streak (1/27-2/14) set an NHL record for a defenseman and matched the longest streak in the NHL since 1997-98 (Teemu Selanne, 11 games) ... Finished second on the team with a +24 rating ... Led the team and ranked seventh in the league in ice time (25:45) ... Led the team in ice time in 52 of his 66 games \dots Fourth in the league with 18 PPGs, the Capitals record (and one shy of the NHL record) for PPGs by a defenseman ... His 1.07 points per game were the most by a defenseman since 1994-95 (Paul Coffey, 1.29) ... Second on the team and fourth among NHL defensemen with 243 shots ... Won the Espo Award as the best defenseman in the league from Phil Esposito on NHL Home Ice ... Voted the league's top defenseman by a panel of reporters assembled by USA Today ... Named to the Sporting News' All-NHL team by a vote of league coaches and executives ... Team went 43-16-7

with him in the lineup; 7-7-0 without him ... Team was 20-4-2 when he scored a goal and 33-5-4 when he registered a point ... Second on the team with 24 multiple-point games, including five two-goal games ... Shared the team lead with seven game-winning assists ... Scored three goals in three games vs. NYR ... Had six goals in six games vs. TB, his most goals vs. any one team ... Had 64 points (28g-36a) and a +23 rating in his last 56 games ... Finished second among all NHL players in February scoring (20 points in 13 GP); named the NHL's Second Star of the month ... Had the guickest back-to-back goals by one Capital on the season 0:52 on 10/10 at ATL ... Scored the GWG and added an assist 10/13 vs. VAN... Led the team in blocked shots nine times, including a season-high six 1/6 vs. PHI ... Scored the GWG and added another goal and an assist 2/7 vs. FLA ... Played in all 14 Stanley Cup playoff games against NYR and PIT, recording nine points (1g-8a) ... Tied for fifth among NHL defensemen with nine points through two rounds ... Recorded a four-game assist streak (4a) from 5/4—5/9. 2007-08: Posted 56 points (18q-38a) in 82 games and was one of four Capitals to play in every game ... Finished first among Caps defensemen, third on the team and seventh among NHL defensemen in scoring ... Paced NHL defensemen and ranked fourth on the team with 18 goals ... The youngest defenseman (22) to lead the NHL in goals in 25 years, since Paul Coffey ... With Alex Ovechkin, part of the first pair of teammates to lead the NHL in overall goals and goals by a defenseman since Mario Lemieux and Coffey in 1988-89 ... Named a Sporting News First-Team All-Star in a vote of his peers ... Finished seventh in the voting for the Norris Trophy ... Second on the team and third among NHL defensemen with 234 shots ... Averaged team-high 23:38 TOI, including leading the team in ice time in 33 of the team's final 53 games ... Third-best on the team with eight PPGs ... Tied for second with four GWGs ... Posted 62 PIM (sixth on team) ... Recorded 32 points at home (10g-22a) and 24 points (8g-14a) away from Verizon Center ... Posted 23 points (8g-15a) on the power play ... Washington was 28-7-2 when Green recorded a point, 11-4-0 when he scored a goal ... Recorded five points (3q-2a) in overtime ... Scored season-best 14 points (6g-8a) in January ... Recorded three multiple-goal games and 16 multiplepoint games ... Posted 15 goals and 49 points in 61 games under Bruce Boudreau ... Established the Caps single-season record for OT goals (3) and the Caps career record for OT goals by a defenseman (3) ... Recorded the most points for a Caps defensemen since Sergei Gonchar's 49 in 2003-04 and the most goals since Gonchar had 18 in 2002-03 ... Played in his 100th NHL game vs. TB (10/24) ... Posted a pair of goals at STL (10/27) ... Notched goals in back-to-back games (11/23-11/24) ... Scored two goals against ATL (12/8) ... Recorded three points (1g-2a), including game-winning goal vs. NYR (12/12) ... Tallied a pair of goals and added an assist at OTT (1/1) ... Scored gamewinner and added two assists at MTL (1/5) ... Recorded six points (3g-3a) in four games (1/13—1/19) ... Tallied a pair of assists vs. MTL (1/31) ... Recorded 11 points in 13 games from 2/6-3/3, helping Washington post a 6-4-3 record in that span ... Posted teamhigh 33:59 TOI (2/20 vs. TB) ... Notched a pair of assists vs. CGY (3/12) ... Wrapped up the regular season on a five-game point streak, netting seven points from 3/27—4/5 ... Posted two assists in consecutive games (4/1—4/3) ... Played in all seven ECQF games against PHI, recording seven points (3g-4a) and 15 PIM ... Scored two third-period goals in Game 1 ... Had points in three straight games in Games 3-5 (1g-4a) ... Shared the league lead in goals and points by a defenseman in the first round ... Led the team and ranked fifth among NHL skaters in first-round ice time (26:58). 2006-07: Played 70 games in his first full NHL season and recorded 12 points (2g-10a) with 15:29 of average ice time ... Tied for fourth in points among defensemen ... Posted nine of his 12 points at home (1q-8a) and was +3 ... Recorded six of his 10 assists on the power play ... Eight of his 12 points came in the first period (1g-7a) ... Scored his goals in back-to-back games, 10/21 vs. TB and 10/25 at COL ... Recorded game-winning assist vs. DAL (11/30) ... Was the lone rookie defenseman on the Eastern Conference NHL YoungStars team, posting three assists and a +2 rating ... Played in 12 regular-season games for Hershey (AHL) with three goals and five assists ... Finished with a +8 rating for Hershey ... Posted 16 points (7g-9a) in 19 playoff games with Hershey ... Led all defensemen and tied for 16th



MIKE GREEN

in the league in playoff scoring ... Tied for second on Hershey in playoff goals and tied for third in playoff points. **2005-06:** Made his NHL debut on his 20th birthday, 10/12 at CAR ... Averaged nearly 15 minutes per game (14:53) in 22 appearances for the Capitals ... Recorded his first career goal, Washington's first of the game, in a 4-1 win vs. TOR (2/3) ... Posted assists in back-to-back games 3/4 at ATL and 3/6 vs. NYI ... Finished with an even plus/minus rating in his 11 games with Washington from 1/31—3/8 ... Named to the AHL All-Rookie Team for his efforts in Hershey, the first Capitals prospect ever to earn that honor ... Led AHL rookie defensemen and ranked 11th among all AHL defensemen with 43 points (9g-34a) in 56 games ... Finished seventh on Hershey in scoring ... Had three PPGs and two GWGs for the Bears ... Was named the CCM Vector AHL Player of the Week for the week ending 4/16 ... Played all 21 games in Hershey's run to the Calder Cup ... Recorded 18 points in the playoffs (3g-15a), which ranked 11th among AHL players, second among rookies and second among defensemen ... Led Hershey defensemen in playoff scoring and was fourth on the team.

International Career

Participated in Canada's Olympic Orientation Camp in August. 2008: Represented Canada in the 2008 World Championship and led the tournament in scoring by a defenseman with 12 points (4g-8a) ... Helped guide Canada to a second-place finish ... Was named to the all-tournament team.

Junior Career

Had 172 points (37q-135a) in his 267-game WHL career. 2004-05: Played in 67 games for Saskatoon (WHL), where he led all defensemen and finished tied for 19th in the league in scoring with 66 points (14q-52a) ... Made the WHL East First All-Star Team ... His 52 assists were tied for third in the league and his plus/minus rating of +36 was tied for fourth in the league ... Had 105 PIM and led the Blades to a 37-23-6-6 record, good for second in the East Division. 2003-04: Led the team in assists (25) and was second in goals (14) and points (39) in 59 GP ... Led Saskatoon defensemen in scoring. 2002-03: Second among Blades defensemen with 42 points (6g-36a). 2001-02: Played 62 games as a WHL rookie, recording 23 points (3g-20a). 2000-01: First joined the Blades for seven games as a 15-yearold, recording two assists.


NHL Transactions

Selected by Washington in the first round, 29th overall, in the 2004 Entry Draft.

Personal

Enjoys golf ... Favorite sport is Ultimate Fighting ... Favorite athletes are UFC's Chuck Lidell and motocross star Travis Pastrana ... Launched Green's Gang in 2008, in which he purchases seven season tickets to Capitals home games and donates them to area youth through Most Valuable Kids ... Supports the Children's Inn at the National Institute of Health and the Garth Brooks Teammates for Kids Foundation ... Was the focus of a half-hour long program, "A Day in the Life", that aired on NHL Network in March 2009 ... His penthouse condo was featured on the cover of Home & Design magazine and has been filmed for an episode of MTV Cribs.





MILAN JURCINA

MEE-lan YEWR-chee-nah

Defense • Height: 6'4" • Weight: 236 • Shoots: Right

Born: June 7, 1983 (Liptovsky Mikulas, Slovakia)

Drafted: Boston's eighth-round selection, 241st overall, in 2001 Entry Draft Acquired: From Columbus for a conditional draft choice, March 3, 2010

vs. tl	vs. the NHL											
	GP	G	ΑF	ts	PIM							
ANA	2	0	2	2	0							
ATL	20	0	2	2	18							
BOS	11	0	1	1	10							
BUF	19	2	3	5	14							
CGY	4	0	0	0	2							
CAR	21	1	1	2	20							
CHI	6	1	1	2	2							
COL	4	0	1	1	2							
CBJ	5	0	0	0	2							
DAL	4	1	0	1	4							
DET	3	0	1	1	0							
EDM	3	0	0	0	0							
FLA	22	0	2	2	10							
LA	4	0	1	1	2							
MIN	4	0	2	2	6							
MTL	21	1	1	2	12							
NSH	7	0	1	1	2							
NJ	16	1	1	2	2							
NYI	17	1	4	5	6							
NYR	13	0	0	0	4							
OTT	17	0	0	0	16							
PHI	16	0	3	3	14							
PHX	2	0	0	0	0							
PIT	15	1	1	2	12							
SJ	5	2	1	3	6							
STL	4	0	1	1	0							
TB	20	2	3	5	18							
TOR	23	1	4	5	20							
VAN	5	1	0	1	10							
WSH	6	0	1	1	2							

Playoff vs. the NHL

	GP	G	AF	'τs	PIIVI
NYR	7	1	0	1	4
PHI	7	0	0	0	6
PIT	7	1	0	1	8

CAREE	R STATISTI	CS	Reg	ular s	Seas	son							Pla	yoffs	6		
Year	Team	League	GP	G	Α	Pts	PIM	+/-	PP	SH	GW	S	GP	G	Α	Pts	PIM
2000-01	Halifax	QMJHL	68	0	5	5	56	-	-	-	-	-	6	0	2	2	12
2001-02	Halifax	QMJHL	61	4	16	20	58	-	-	-	-	-	13	5	3	8	10
	Slovakia	WJC	7	1	1	2	14	-	-	-	-	-	-	-	-	-	-
2002-03	Halifax	QMJHL	51	15	13	28	102	-	-	-	-	-	25	6	6	12	40
	Slovakia	WJC	1	0	0	0	0	-	-	-	-	-	-	-	-	-	-
2003-04	Providence	AHL	73	5	12	17	52	-	-	-	-	-	2	0	1	1	2
2004-05	Providence	AHL	79	6	17	23	92	-	-	_	-	-	17	1	3	4	30
2005-06	Boston	NHL	51	6	5	11	54	3	2	0	0	64	-	-	-	-	-
	Providence	AHL	7	0	3	3	8	-	-	-	-	-	-	-	-	-	-
	Slovakia	Olympics	6	0	1	1	8	-	-	-	-	-	-	-	-	-	-
	Slovakia	WC	7	2	1	3	8	-	-	-	-	-	-	-	-	-	-
2006-07	Boston	NHL	40	2	1	3	20	-5	0	0	1	29	-	-	-	-	-
	CAPITALS	NHL	30	2	7	9	24	5	0	0	0	42	-	-	-	-	-
	Slovakia	WC	7	1	1	2	8	-	-	-	-	-	-	-	-	-	-
2007-08	CAPITALS	NHL	75	1	8	9	30	4	1	0	0	58	7	0	0	0	6
2008-09	CAPITALS	NHL	79	3	11	14	68	1	0	0	1	95	14	2	0	2	12
2009-10	CAPITALS	NHL	27	0	4	4	14	E	0	0	0	32	-	-	-	-	-
	Columbus	NHL	17	1	2	3	10	2	0	0	1	17	-	-	-	-	-
	Slovakia	Olympics	7	0	0	0	2	_	-	-	-	-	-	-	-	-	
CAPITALS	TOTALS		211	6	30	36	136	10	1	0	0	227	21	2	0	2	18
NHL TOTA	LS		319	15	38	53	220	10	3	0	3	337	21	2	0	2	18

CAREER HIGHLIGHTS

First NHL Game: 10/8/05 (BOS 7 at PIT 6) **First NHL Goal:** 1/7/06 (BOS 6 vs TB 3, Grahame) First NHL Assist: 11/25/05 (BOS 3 vs PHI 5)

Most Goals in a Game: 2 (2 times, last: 1/10/06, BOS 2 vs SJ 6)

Most Assists in a Game: 2 (12/4/08, WSH 5 vs NYI 2)

Most Points in a Game: 2 (3 times, last: 12/4/08, WSH 5 vs NYI 2, 0G-2A)

Most Shots in a Game: 7 (4/11/09, WSH 4 at FLA 7)

Most PIM in a Game: 6 (2 times, last: 11/12/08, WSH 5 at CAR 1) **Most Ice Time in a Game:** 28:55 (2/15/07, WSH 2 at TB 3)

Longest Goal Streak: 2 (1/7/06-1/10/06, 4G)

Longest Assist Streak: 2 (4 times, last: 2/28/09-3/1/09, 2A) Longest Point Streak: 2 (7 times, last: 2/28/09-3/1/09, 0G-2A)

Penalty Shots: None Shootouts: None

PLAYOFF CAREER HIGHLIGHTS

Most Goals in a Game: 1 (2 times, last: 5/8/09, WSH 3 at PIT 5) Most Points in a Game: 1 (2 times, last: 5/8/09, WSH 3 at PIT 5, 2G)

DID YOU KNOW?

Milan Jurcina has represented Slovakia in two World Junior Championships, two World Championships and two Olympics.



MILAN JURCINA

2009-10

Split the season between Washington and CBJ while being involved in a pair of trades between the two clubs ... Totaled seven points (1g-5a) and 24 PIM in 44 games ... Registered 88 hits and 59 blocked shots while skating an average of 17:40 per game ... Sidelined the last two months of the season with an injury ... Started the season with the Capitals and was +7 through his first 11 games, without a minus game ... Traded to CBJ on 12/28 ... Scored his only goal of the year 2/6 vs. BUF ... Had three points (1g-2a) and was +2 in the six games prior to the Olympic break ... Traded back to Washington on 3/3 with hopes that he will be healthy in the playoffs ... Helped Slovakia to a fourth-place finish at the Olympics, appearing in seven games.

Career

2008-09: Played in a career-high 79 games; first among Caps defensemen and tied for fourth on the team ... Set a career high in points (14) and assists (11), finishing second among Caps defensemen in points ... Finished the season with a +1 rating ... Seven of his 14 points came in the third period (1g-6a) \dots Team was 10-3-0 when he had a point \dots First on the team in blocked shots (131) and second in hits (157) ... Appeared in his 200th career game 10/16 at PIT ... Had two assists vs. NYI (12/4) ... Tallied three goals on the season, including the game-winner at TOR (12/6) ... Tied a career high when he took five shots vs. TB (3/27) ... Scored two goals in 14 Stanley Cup playoff games ... Second on the team in hits (52) and blocked shots (20) ... Second among Caps defensemen and third on the team at +6 ... Scored his first career playoff goal to start the scoring in Game 6 at NYR ... Finished +4 in the last three games of the ECQF series ... Scored a goal and was +2 in Game 4 of the ECSF at PIT (5/8). **2007-08:** Played 75 games; third among defensemen behind Mike Green (82) and Shaone Morrisonn (76) ... Lone goal was a PPG and came in the home opener 10/6 vs. CAR ... Had eight assists ... Second on the team in blocked shots (107) and third in hits (151) ... Finished the season with a +4 rating ... Played in all seven ECQF games against PHI and recorded six PIM. 2006-07: Played in 30 games for Washington after his acquisition from BOS (2/1) and skated more than 20 minutes 29 times ... Led Caps defensemen in ice time 19 times and led the team on 14 occasions ... Had nine points (2g-7a) with the Caps, three times as many as he had in 40 games with BOS (2g-1a) ... Averaged 23:08 of ice time with the Capitals, which would have ranked second on the team over the course of the season ... Skated at least 19:30 in every game with the Capitals ... Played an average of 10:42 in BOS ... Was +5 in his 30 games with the Caps ... Caps were 5-3-1 when he tallied a point ... Nine of his 12 points came in home games (2g-7a) ... Scored the GWG for BOS 12/23 vs. MTL ... Played in his 100th NHL game on 2/21 vs. SJ ... Recorded six points in 15 GP in March (1g-5a) ... Had assists in back-to-back games on two occasions (3/1-3/3, 3/16-3/18) ... Posted a season-high

+4 in a 7-1 win vs. TB (3/18). **2005-06:** Skated in 51 games for BOS during his rookie campaign ... Registered 11 points (6g-5a) on the season ... Made his NHL debut 10/8 vs. PIT ... Notched first NHL point with an assist on 11/25 vs. PHI ... Scored first NHL goal in two-goal effort vs. TB (1/7) ... Scored career-high two goals in consecutive games (1/7 vs. TB, 1/10 vs. SJ) ... Recorded seven of his 11 total points (2g-5a) on the season in an eight-game span (1/7—1/23) ... Had two stints with Providence (AHL), tallying three assists and eight PIM in seven games ... Did not dress in nine games and missed 10 games with a shoulder injury. **2004-05:** Spent season in Providence ... Registered 23 points (6g-17a) and 92 PIM in 79 games. **2003-04:** Began the season in BOS ... Did not dress for seven games before being sent to Providence (10/23) ... Tallied 17 points (5q-12a) and 52 PIM in 73 games with Providence.

Junior Career

Appeared in a total of 180 career games with Halifax of the QMJHL ... Posted 19 goals and 34 assists for 53 points and 216 PIM in three seasons in major juniors. 2002-03: Enjoyed his best season of junior hockey, posting career highs in goals (15), points (28) and PIM (102) for Halifax. 2001-02: Notched a career-high 16 assists. 2000-01: Played a career-high 68 games as a QMJHL rookie.

International Career

2010: Played in his second Olympics for Slovakia. 2007: Played for Slovakia at the World Championship ... Recorded one goal and one assist in seven games. 2006: Represented Slovakia in the Olympic Winter Games ... Notched one assist and eight PIM in six games in Turin ... Skated for Slovakia at the World Championship ... Registered three points (2g-1a) and eight PIM in seven games. 2003: Took the ice for Slovakia at the 2003 World Junior Championship. 2002: Tallied one goal and one assist and 14 PIM in seven games at the 2002 World Junior Championship.


NHL Transactions

Selected by Boston in the eighth round, 241st overall, in 2001 Entry Draft ... Traded to Washington by Boston for a fourth-round choice in the 2008 Entry Draft (later traded to Calgary-T.J. Brodie), Feb. 1, 2007 ... Traded to Columbus with Chris Clark for Jason Chimera, Dec. 28, 2009 ... Traded to Washington for a conditional draft choice, March 3, 2010.

Personal

Enjoys soccer, tennis and basketball ... Favorite food is steak.





BOYD KANE

Left Wing • Height: 6'2" • Weight: 229 • Shoots: Left Born: April 18, 1978 (Swift Current, Saskatchewan) Drafted: N.Y. Rangers' fourth-round choice, 114th overall, in the 1998 Entry Draft Acquired: Signed as a free agent, July 13, 2009

vs. the NHL

	GP	G	ΑF	ts	PIM
ANA	2	0	0	0	5
BOS	2	0	0	0	0
BUF	1	0	0	0	2
FLA	2	0	0	0	0
LA	2	0	1	1	4
NJ	2	0	1	1	0
NYI	1	0	0	0	0
NYR	2	0	0	0	0
NSH	1	0	0	0	0
OTT	3	0	0	0	0
PHI	3	0	1	1	4
PHX	1	0	0	0	5
PIT	3	0	0	0	2
SJ	2	0	0	0	17
TB	3	0	0	0	0
TOR	1	0	0	0	0

CAREE	R STATISTIC	S	Reg	ular S	Seas	son							Play	offs	5		
Year	Team	League	GP	G	A	Pts	PIM	+/-	PP	SH	GW	S	GP	G	Α	Pts	PIM
1994-95	Regina	WHL	25	6	5	11	6	-	-	-	-	-	4	0	0	0	0
1995-96	Regina	WHL	72	21	42	63	155	-	-	-	-	-	11	5	7	12	12
1996-97	Regina	WHL	66	25	50	75	154	-	-	-	-	-	5	1	1	2	15
1997-98	Regina	WHL	68	48	45	93	133	-	-	-	-	-	9	5	7	12	29
1998-99	Charlotte	ECHL	12	5	6	11	14	-	-	-	-	-	-	-	-	-	-
	Hartford	AHL	56	3	5	8	23	-	-	-	-	-	-	-	-	-	-
1999-00	Charlotte	ECHL	47	10	19	29	117	-	-	_	-	-	-	-	-	-	-
	Hartford	AHL	8	0	0	0	9	-	-	-	-	-	-	-	-	-	-
	Binghamton	UHL	3	0	2	2	4	-	-	_	-	-	1	0	0	0	0
2000-01	Charlotte	ECHL	12	9	8	17	6	-	-	_	-	-	-	-	-	-	-
	Hartford	AHL	56	11	17	28	81	-	-	_	-	-	5	2	0	2	2
2001-02	Hartford	AHL	78	17	22	39	193	-	-	_	-	-	10	2	1	3	50
2002-03	Springfield	AHL	72	15	22	37	121	-	-	-	-	-	6	3	1	4	8
2003-04	Philadelphia	NHL	7	0	0	0	7	-4	0	0	0	6	-	-	-	-	-
	Philadelphia	AHL	73	13	22	35	177	-	-	-	-	-	12	0	1	1	39
2004-05	Philadelphia	AHL	58	9	15	24	112	-	-	-	-	-	21	0	7	7	28
2005-06	CAPITALS	NHL	5	0	1	1	2	1	0	0	0	1	-	-	-	-	-
	Hershey	AHL	74	20	29	49	185	-6	10	2	3	160	3	0	1	1	4
2006-07	Philadelphia	NHL	15	0	2	2	28	-4	0	0	0	7	-	-	-	-	-
	Philadelphia	AHL	57	10	22	32	98	-16	3	0	1	100	-	-	-	-	-
2007-08	Philadelphia	AHL	57	18	26	44	102	7	9	0	2	99	12	4	4	8	25
2008-09	Philadelphia	AHL	58	17	26	43	74	5	7	1	3	105	4	1	1	2	6
	Philadelphia	NHL	1	0	0	0	0	E	0	0	0	0	-	-	-	-	-
2009-10	CAPITALS	NHL	3	0	0	0	2	-1	0	0	0	2	-	-	-	-	-
	Hershey	AHL	76	24	20	44	77	-	-	-	-	-	-	-	-	-	_
CAPITALS	STOTALS		8	0	1	1	4	E	0	0	0	3	-	-	-	-	-
NHL TOTA	ALS		31	0	3	3	39	-8	0	0	0	16	-	-	-	-	-

CAREER HIGHLIGHTS

First NHL Game: 10/16/03 (PHI 0 at SJ 0) First NHL Assist: 2/10/06 (WSH 4 at PHI 5)

Most Assists in a Game: 1 (3 times, last: 12/2/06, PHI 3 vs NJ 4) **Most Points in a Game:** 1 (3 times, last: 12/2/06, PHI 3 vs NJ 4, 0G-1A) Most Shots in a Game: 2 (3 times, last: 10/3/10, WSH 6 vs TOR 4)

Most PIM in a Game: 17 (11/18/06, PHI 1 at SJ 6)

DID YOU KNOW?

Boyd Kane captained consecutive Calder Cup championship teams in Philadelphia (2005) and Hershey (2006).



BOYD KANE

2009-10

Made the Capitals opening day roster out of training camp and played in the first thee games of the season ... Played in 76 games for the Hershey Bears (AHL) ... Tied for fourth on the team with 24 goals ... Tied for fifth in the AHL and was second on the team (Steve Pinizzotto, 5) with four SHG ... Scored the first goal of the game six different times ... Had a goal in his first game of the season with Hershey 10/9 at Wilkes-Barre/Scranton ... Recorded two goals on 11/27 at Adirondack and 11/29 vs. Wilkes-Barre/Scranton ... Tallied two goals 1/29 at Wilkes-Barre/Scranton ... Scored his lone GWG of the year 1/31 vs. Binghamton ... Scored twice 3/7 vs. Adirondack.

Career

2008-09: Played one NHL game with PHI ... Recorded 43 points (17g-26a) in 58 games with the Philadelphia Phantoms (AHL) ... Played in his 600th AHL game on 11/7 at Manchester ... Recorded a hat trick on 11/1 at Hershey ... Tallied three GWGs, tying a career high ... Had two or more goals in a game four times ... Recorded 10 multiple-point games ... Tallied a goal on 11/1 at Hershey to record his 300th AHL point; also added two more goals that night ... Registered a point in six straight games (4g-5a) from 3/4—3/18 ... Recorded a goal, an assist and six PIM in four playoff games for Philadelphia. 2007-**08:** Recorded 44 points (18g-26a) in 57 games with Philadelphia (AHL) ... Registered 12 multiple-point games ... Recorded nine PPGs ... Had a season-high four points (2g-2a) on 2/23 at Hershey ... Had a career-high eight points (4g-4a) in 12 playoff games ... Scored two goals in Game 2 vs. Wilkes-Barre/Scranton (5/3). 2006-07: Rejoined the PHI organization and appeared in a career-high 15 NHL games, recording two assists ... Had 32 points (10g-22a) in 57 games with Philadelphia (AHL) ... Had three two-goal games ... Registered a point in four straight games (1g-7a) from 3/23—3/30. 2005-06: Played in five games for Washington after joining the team as a free agent in the offseason ... Recorded his first NHL point (assist) 2/10 at PHI ... Ranked seventh on Hershey with 49 points (20g-29a) in 74 games ... Added an assist and four PIM in the AHL playoffs, appearing in three games as Hershey won the Calder Cup. **2004-05:** Tallied 24 points (9g-15a) and 112 PIM in 58 games for Philadelphia (AHL) ... Added seven assists and 28 PIM in the AHL playoffs, appearing in 21 games as Philadelphia won the Calder Cup. 2003-04: Made his NHL debut for PHI on 10/16 at SJ ... Had seven PIM in seven NHL games ... Registered 35 points (13g-22a) with Philadelphia (AHL) ... Led the AHL in minor penalties with 71 ... Added an assist in 12 AHL playoff games. 2002-03: Recorded 37 points (15g-22a) and 121 PIM in 72 games with Springfield (AHL) ... Had eight multiplepoint games ... Tallied four points (3g-1a) and eight PIM in six playoff games. **2001-02**: Registered AHL career highs in games (78) and PIM (193) with Hartford ... His teammates voted him the co-winner of the Wolf Pack's "Seventh Player" Award ... Recorded three

points (2q-1a) and 50 PIM in 10 playoff games. 2000-01: Split time between Hartford and Charlotte (ECHL) ... Registered 28 points (11q-17a) in 56 games with Hartford ... Added two goals and two PIM in five playoff games for Hartford ... Tallied 17 points (9g-8a) in 12 games with Charlotte. 1999-00: Split time between Hartford, Charlotte and Binghamton (UHL) ... Recorded nine PIM in eight games with Hartford ... Tallied 29 points (10g-19a) and 117 PIM in 47 games with Charlotte ... Added two assists and four PIM in three games with Binghamton ... Played one playoff game with Binghamton. 1998-99: Split time between Hartford and Charlotte ... Recorded three goals and eight points in 56 games for Hartford ... Tallied 11 points (5q-6a) in 12 games for Charlotte.

Junior Career

1997-98: Ranked 15th in the WHL with 93 points in 68 games with the Regina Pats ... Tallied 48 goals, good for 10th in the WHL and second on Regina ... Ranked second in the WHL with 11 GWGs ... Tied for third in the WHL with 20 PPGs ... Finished +38, which ranked 12th in the WHL ... Tallied 32 multiple-point games ... Registered a hat trick on opening night vs. Saskatoon ... Had points in 10 straight games (8g-10a) 10/18—11/12 ... Had four straight three-point games (7g-5a) from 3/10—3/15 ... Recorded five points (1g-4a) on 11/28 at Saskatoon ... Recorded 12 points (5g-7a) in nine playoff games. 1996-97: Tied for fourth on the team with 75 points (25g-50a) ... Led Regina at +25 ... Recorded 11 PPGs... Registered 20 multiple-point games... Recorded five assists on 11/8 vs. Edmonton ... Tallied four points (3g-1a) on 12/17 vs. Kelowna. 1995-96: Registered 63 points (21g-42a) and 155 PIM in 72 games for Regina. 1994-95: Recorded 11 points (6g-5a) and six PIM in his rookie season with Regina ... Appeared in four playoff games.


NHL Transactions

Pittsburgh's third-round choice, 72nd overall, in 1996 Entry Draft ... N.Y. Rangers' fourth-round choice, 114th overall, in 1998 Entry Draft ... Traded to Tampa Bay by N.Y. Rangers for Gordie Dwyer, Oct. 10, 2002 ... Signed as a free agent by Philadelphia, July 14, 2003 ... Signed as a free agent by Washington, Aug. 12, 2005 ... Signed as a free agent by Philadelphia, July 13, 2006 ... Signed as a free agent by Washington, July 13, 2009.

Personal

Enjoys boating in the offseason ... Favorite sport other than hockey is baseball ... Top hockey memory is winning the Calder Cup, which he did in back-to-back seasons (2005 and '06).





MIKE KNUBLE

kuh-NOO-buhl

Right Wing • Height: 6'3" • Wt.: 223 • Shoots: Right

Born: July 7, 1972 (Toronto, Ontario)

Drafted: Detroit's fourth-round choice, 76th overall, in the 1991 Entry Draft

Acquired: Signed as a free agent, July 1, 2009

vs. the NHL									
	GP	G	A	Pts	PIM				
ANA	17	10	3	13	6				
ATL	37	12	10	22	24				
BOS	24	9	8	17	22				
BUF	46	18	10	28	18				
CGY	12	4	5	9	6				
CAR	44	6	12	18	26				
CHI	17	5	1	6	8				
COL	19	6	4	10	8				
CBJ	10	2	3	5	14				
DAL	15	5	3	8	4				
DET	13	2	7	9	16				
EDM	16	2	10	12	6				
FLA	46	14	16	30	35				
LA	16	4	4	8	8				
MIN	8	2	1	3	8				
MTL	47	10	14	24	32				
NSH	14	5	5	10	8				
NJ	58	14	23	37	44				
NYI	56	10	16	26	30				
NYR	50	12	11	23	29				
OTT	46	10	6	16	23				
PHI	27	2	3	5	13				
PHX	14	4	2	6	0				
PIT	57	27	14	41	65				
SJ	18	6	8	14	10				
STL	18	4	2	6	12				
ТВ	43	8	10	18	32				
TOR	48	14	10	24	22				
VAN	15	4	3	7	8				
WSH	38	13	14	27	16				

Playoffs vs. the NHL

	GP	G	ΑF	ts	PIM
BUF	6	1	3	4	8
MTL	11	3	1	4	0
NJ	5	0	2	2	2
PHX	3	0	1	1	0
PIT	11	2	1	3	6
WSH	5	2	3	5	2

CAREE	R STATISTIC	S	Reg	gular	Seas	son							Pla	yoff	S		
Year	Team	League	GP	G	Α	Pts	PIM	+/-	PP	SH	GW	S	GP	G	Α	Pts	PIM
1991-92	Michigan	NCAA	43	7	8	15	48	-	-	-	-	-	-	-	-	-	-
1992-93	Michigan	NCAA	39	26	16	42	57	-	-	-	-	-	-	-	-	-	-
1993-94	Michigan	NCAA	41	32	26	58	71	-	-	-	_	-	-	-	-	-	-
1994-95	Michigan	NCAA	34	*38	22	60	62	-	-	-	_	-	-	-	-	-	-
	Adirondack	AHL	-	-	-	-	-	-	-	-	-	-	3	0	0	0	0
	United States	WC	6	1	2	3	2	-	-	-	-	-	-	-	-	-	-
1995-96	Adirondack	AHL	80	22	23	45	59	-	-	-	-	-	3	1	0	1	0
1996-97	Detroit	NHL	9	1	0	1	0	-1	0	0	0	10	-	-	-	-	-
	Adirondack	AHL	68	28	35	63	54	-	-	-	-	-	-	-	-	-	-
1997-98	Detroit	NHL	53	7	6	13	16	2	0	0	0	54	3	0	1	1	0
1998-99	NY Rangers	NHL	82	15	20	35	26	-7	3	0	1	113	-	-	-	-	-
	United States	WC	6	0	0	0	10	0	0	0	0	10	-	-	-	-	-
1999-00	NY Rangers	NHL	59	9	5	14	18	-5	1	0	1	50	-	-	-	-	-
	Boston	NHL	14	3	3	6	8	-2	1	0	1	28	-	-	-	-	-
2000-01	Boston	NHL	82	7	13	20	37	0	0	1	1	92	-	-	-	-	-
	United States	WC	9	2	0	2	2	-	-	-	-	-	-	-	-	-	-
2001-02	Boston	NHL	54	8	6	14	42	9	0	0	2	77	2	0	0	0	0
2002-03	Boston	NHL	75	30	29	59	45	18	9	0	4	185	5	0	2	2	2
2003-04	Boston	NHL	82	21	25	46	32	19	4	0	3	192	7	2	0	2	0
2004-05	Linkopings HC	Sweden	49	26	13	39	40	-	-	-	-	-	6	0	1	1	2
	United States	WC	7	4	2	6	8	-	-	-	-	-	-	-	-	-	-
2005-06	Philadelphia	NHL	82	34	31	65	80	25	13	2	6	217	6	1	3	4	8
	United States	Olympics	6	1	1	2	4	-	-	-	-	-	-	-	-	-	-
2006-07	Philadelphia	NHL	64	24	30	54	56	2	10	0	1	160	-	-	-	-	-
2007-08	Philadelphia	NHL	82	29	26	55	73	-3	1 5	1	3	177	12	3	4	7	6
2008-09	Philadelphia	NHL	82	27	20	47	62	5	11	0	6	173	6	2	1	3	2
2009-10	CAPITALS	NHL	69	29	24	53	59	23	6	0	5	151	-	-	-	-	
NHL TOTA	LS		889	244	238	482	553	85	73	4	34	1679	41	8	11	19	18

CCHA Second All-Star Team (1994, 1995) • NCAA West Second All-America Team (1995)

CAREER HIGHLIGHTS

First NHL Game: 3/26/97 (DET 6 vs COL 5) **First NHL Goal:** 4/5/97 (DET 4 at TOR 2) First NHL Assist: 10/3/97 (DET 8 at EDM 2) Most Goals in a Game: 3 (2/2/08, PHI 3 vs ANA 0)

Most Assists in a Game: 2 (30 times, last: 11/7/09, WSH 7 vs FLA 4) Most Points in a Game: 4 (2 times, last: 11/7/09, WSH 7 vs FLA 4, 2G-2A)

Most Shots in a Game: 7 (six times, last: 12/13/08, PHI 6 vs. PIT 3)

Most PIM in a Game: 17 (2/9/02, BOS 4 vs FLA 1)

Longest Goal Streak: 5 (2 times, last: 10/24/08-11/2/08, 6G)

Longest Assist Streak: 6 (4/3/07-10/6/07, 8A) **Longest Point Streak:** 8 (11/9/02-11/30/02, 3G-8A)

Penalty Shots: 1/1 Shootouts: 1/5

DID YOU KNOW?

Mike Knuble, the only Capital with a Stanley Cup ring, scored 23 of his 29 goals in the final 42 games of the season.

PLAYOFF CAREER HIGHLIGHTS

Most Goals in a Game: 1 (eight times, last:

4/25/09, PHI 3 vs PIT 5)

Most Assists in a Game: 2 (two times, last:

4/26/06, PHI 4 vs BUF 2)

Most Points in a Game: 2 (four times, last:

4/17/08, PHI 4 vs WSH 3, 1G-1A)



MIKE KNUBLE

A veteran of back-to-back Stanley Cup winners in his first two years in the league ... The only current Capital to have won the Cup ... The only current Capital to have faced Montreal in the playoffs.

2009-10

Played in 69 games in his first season in WSH ... Missed 12 games with a broken finger ... Sixth on the team with 53 points (29g-24a) ... Fourth on the team in goals ... Notched his seventh consecutive 20-goal season and is one of nine players to do so the last seven years ... Registered his fifth 50-plus-point season in his career ... His 29 goals led the NHL for players who are 34 or older (tied with Martin St. Louis, 34) ... Had five GWGs, one shy of his career high ... Scored nine goals against the Southeast Division ... Had six PPGs ... Led the team and ranked second in the NHL with a 19.2% shooting percentage ... Scored 23 of his goals in his last 42 games, which included five two-goal games ... Recorded 33 points (17g-16a) at home ... Team was 19-1-3 when he scored a goal and 29-3-4 when he registered a point ... Had 14 points (11g-3a) in 15 January games ... Scored Washington's first goal of the game eight times ... Registered six two-goal games and had 14 multiplepoint games ... Scored his first goal as a Cap in the home opener 10/3 vs. TOR ... Tied a career high with four points (2g-2a) against FLA on 11/7 ... Was +18 and recorded 18 points (11q-7a) in 15 games from 1/15—2/11 ... Recorded goals in three straight games from 1/26—1/29 (4g) ... Had a five-game point streak (3g-4a) from 2/2—2/10 ... Scored a goal in his final three games of the season on 4/5, 4/6 and 4/11 (3g).

Career

2008-09: One of only three players to play all 82 games for PHI and finished fifth on the team in goals (27), tied for eighth in assists (20) and sixth in points (47) ... Reached the 20-goal mark for the sixth time in his career and for the sixth consecutive season ... Tied with Teemu Selanne for the most goals by any player 35 and older ... The PHI nominee for the Masterton Trophy for perseverance and dedication to hockey ... Had 34 points (17q-17a) against non-divisional opponents ... Registered 10 points (5q-5a) against Washington's Southeast Division opponents last year ... Second on the club in GWGs (6) and third in PPGs (11) ... Led the team in shooting percentage (15.6%) for players who took 85 or more shots ... Scored 19 goals at home and eight on the road ... Averaged 18:10 TOI per game and 2:54 of power-play TOI per game ... Had two assists 10/18 at SJ ... Did not score his first goal of the season until the seventh game of the season, 10/24 at NJ, but then scored in five straight games (6g) from 10/24—11/2 ... Streak included two goals at ATL (10/28) ... Scored twice vs. DAL (11/24) ... Had two goals vs. PIT (12/13) and scored at PIT (1/13) ... Potted two goals vs. ATL (1/21) ... Recorded goals in three straight games (at NYR, vs. BUF, vs. PIT) from 2/15—2/21 ... His 11 multiple-point games were highlighted by a three-point outing (1g-2a) at BOS (3/3); game was also his 800th career NHL game ... Played in all six ECQF Stanley Cup playoff games against PIT and had three points (2g-1a) ... Scored goals in Games 5 and 6. 2007-08: Surpassed the 20-goal mark for the fifth time in his career ... Was one of only two PHI players to play all 82 games ... First on the team and tied for eighth in the NHL in PPGs (15) ... Third on the team in power-play points (30) ... Had a goal and an assist in the season opener at CGY (10/4) ... Tallied three points (1g-2a) on both 11/21 and 11/28 at CAR ... Had two goals at WSH (1/13) ... Played in 700th career NHL game and had an assist vs. FLA (1/16) ... Posted first career NHL hat trick in a 3-0 victory against ANH (2/2) ... Named NHL's Third Star of the Week for the week ending 3/2 after posting eight points (3g-5a) in four games ... Recorded a goal and an assist 3/28 at NJ ... Ended regular season with goal and assist against PIT (4/6) ... Played in Games 1-5 against WSH in the ECQF and had five points (2g-3a) ... Scored in Game 3 and also scored the 2OT GWG in Game 4 ... Injured his hamstring in Game 5 against WSH and did not play again until Game 4 of the ECSF against MTL, where he had an assist ... Scored in Game 5 as PHI eliminated MTL ... Played in all five games against PIT in the ECF. **2006-07:** Flyers' nominee for the King Clancy Memorial Trophy ... Scored at least 20 goals in a season for the fourth time in his NHL career ... Was second on the team in goals (24), assists (30), points (54) and PPGs (10) ... First on the team in shooting percentage at 15.0% ... Missed a total of 18 games because of injury ... Missed six games from 10/30—11/11 due to a broken middle finger on his left hand sustained against PIT (10/28) ... Missed 12 games from 2/19—3/13 after sustaining a fractured right cheekbone and orbital bone 2/17 at NYR ... Had two goals 10/14 at NJ ... Scored a goal in four straight games from 11/25—12/2 and had a point (5q-1a) in six straight games from 11/22—12/2 ... Notched his 300th career point, an assist on a GWG, at NYI (1/2) ... Recorded two goals and an assist 2/1 vs. NJ and 2/8 vs. PIT ... Registered at least a point (3g-5a) in five straight games from 2/8-2/17 ... Had three points (1g-2a) vs. CAR (3/28) ... Ended season with three points (1g-2a) vs. BUF (4/8). 2005-06: Only player to play all 82 games for PHI ... Led club in PPGs (13) and shooting percentage (15.7%) \dots Second on the team in goals (34) and plus/minus rating (+25); third in points (65) ... Set career highs in goals, assists (31) and points ... Reached 30-goal mark for the second time in his NHL career ... Scored a goal in the first game of the season 10/5 vs. NYR ... Had a five-game point streak (5g-4a) from 10/28—11/8 that was highlighted by two goals at OTT (10/30) ... Scored twice 11/12 vs. FLA and 12/17 at STL ... Had at least a goal (6g) in five straight games from 12/15— 12/23 ... Was +8 without a minus rating in 14 straight games, from 12/22—1/17 ... Tallied three points (1q-2a) vs. COL (1/13) ... Scored twice 2/4 vs. NYR and 3/22 at NYR ... Had two points in three straight games (at ATL, vs. NJ and at NYR) from 3/18—3/22 ... Played in all six ECQF games against BUF and had one goal and three assists. 2004-05: Had 39 points (26g-13a) and 40 PIM in 49 games for Linkopings HC (Sweden), where he was a teammate of Brendan Morrison ... Was first on the team in goals (tied for first in the league) and was third on the team in points (tied for eighth in the league). 2003-04: Recorded 46 points (21g-25a) in 82 games for BOS ... Led Bruins in plus/minus at +19 and was third on the team in goals (21) ... Recorded a plus or even rating through the first 14 games of the season (+9) ... Notched the GWG with 1:48 left in the game at LA (10/18) as Boston rallied from a three-goal deficit to win 4-3 ... Scored twice 10/19 at ANA ... Had nine multiple-point games during the season and recorded a season-high three points (1g-2a) vs. SJ (11/6) ... Had points (2q-4a) in five straight games from 1/3—1/12 ... Scored goals in four straight games (4q-2a and +6 in that span) from 3/6—3/13 and scored OT GWGs at BUF (3/11) and vs. BUF (3/13) ... Goal on 3/11 was his 20th of the season and his 100th of his career ... Goal on 3/13 came in his 500th NHL game ... Played in all seven ECQF Stanley Cup playoff games vs. MTL ... Scored in Game 1 and delivered a game-tying goal with 30.7 seconds remaining in Game 4 (BOS won in OT). 2002-03: Played in 75 games for BOS and had a breakout year ... Third on Bruins in goals (30) and tied for third in points (59) ... Second on the team in plus/minus (+18) ... Scored in the first game of the year 10/11 at MIN ... Registered at least a point (3g-8a) and was +13 in the team's eight straight wins from 11/9—11/30 ... His four multiple-goal games came after 2/13 ... Tallied four points (2q-2a) at FLA (2/14); goals were scored at 0:10 and 0:27 of the first period making him the fastest player in NHL history to score two goals from the start of a game ... Potted two goals at CHI (3/9) and also scored on his first career penalty shot (goalie: Jocelyn Thibault) ... Had two goals at LA (3/22) and vs. BUF (4/5) ... Played in all five ECQF Stanley Cup playoff games against NJ and recorded two assists. 2001-02: Played in 54 games for BOS ... Missed 13 games because of injury and did not dress for 15 games ... Had 14 points (8g-6a) and 42 PIM ... Ended the season with a plus/minus rating of +9 ... Dished out two assists 11/15 vs. NJ ... Registered three points (2g-1a) and was +4 at FLA (12/28) ... Scored the GWG at FLA (3/23) ... Played in two Stanley Cup playoff games against MTL. 2000-01: Played in all 82 games with BOS ... Had 20 points (7g-13a) ... Had a goal and an assist vs. FLA (10/9), vs. PHI (12/19) and vs. OTT (3/8) ... Scored the GWG vs. SJ (3/3). 1999-00: Split the season between the NYR (59 games) and BOS (14 games) ... Registered 20 points (12q-8a) in 73 total games ... Had 14 points (9q-5a) for NYR and six points (3g-3a) for BOS ... Tallied a goal and an assist for NYR at TB (11/24) ... Had two goals (including the GWG), one assist and was +3 for NYR at PIT (1/25) ... Registered two points (1q-1a) for BOS at MTL (3/29). 1998-99: Played in all 82 games for the first time



MIKE KNUBLE

in his career for NYR ... Had 35 points (15q-20a) ... Had three points (1q-2a) vs. TOR (12/7) ... Scored the GWG and added an assist 12/14 vs. CGY ... Registered three points (2g-1a) vs. MTL (2/17) ... Had three points (2g-1a) and was +3 at WSH (3/4). 1997-98: Played in 53 games for DET as the Red Wings won their second straight Stanley Cup ... Had 13 points (7g-6a) ... Recorded his first career NHL assist on 10/3 at EDM ... Registered his first NHL two-goal game on 10/22 at ANA ... Played in three Stanley Cup playoff games for DET and had one assist. 1996-97: Played in nine games for DET, making his NHL debut on 3/26 vs. COL ... Recorded his first NHL point/goal on 4/5 vs. TOR ... Skated in 68 games for Adirondack (AHL) ... Was second on the team in goals (28) and was third in assists (35) and points (63). 1995-96: Registered 45 points (22g-23a) and 59 PIM in 80 games for Adirondack in his first full professional season ... Ranked fourth on the team in goals and fifth in points ... Had one goal in three Calder Cup playoff games. 1994-95: Made his professional debut with Adirondack in the Calder Cup playoffs and was scoreless in three games.

International Career

Has represented the United States at five international events, including the 2006 Winter Olympics. 2006: Tallied one goal and one assist in six games for Team USA at the Winter Olympics in Torino, Italy. 2005: Recorded six points (4q-2a) in seven games at the World Championship ... Tied for first on the team in points (six). 2001: Had two goals in nine games at the World Championship. 1999: Registered 10 PIM in six games at the World Championship. 1995: Had three points (1q-2a) in six games for Team USA at the World Championship.

College Career

Played four years at the University of Michigan (CCHA) and finished his career with 175 points (103q-72a) and 238 PIM in 157 games ... Tied for eighth in school history with 103 goals ... Fourth in school history with 48 PPGs ... Ranks tied for seventh in school history with 14 GWGs ... Played in three NCAA Frozen Fours. 1991-92: Voted most colorful rookie by the team's booster club ... Had 15 points (7g-8a) and 48 PIM in 43 games as team advanced to the NCAA Frozen Four. 1992-93: Voted Most Improved Player by his teammates ... Registered 42 points (26g-16a) and 57 PIM in 39 games, as team advanced to the NCAA Frozen Four. 1993-94: Had 58 points (32g-26a) and 71 PIM in 41 games ... Tied a school record with 21 PPGs in a season ... Named to the CCHA Second All-Star Team. 1994-95; Voted team MVP by his teammates ... Recorded 60 points (38q-22a) and 62 PIM, as team advanced to NCAA Frozen Four ... Led the NCAA in goals (38) ... Tied the eighth-best mark in school history for goals in a season ... Tied the fourth-best mark in school history for goals in a season by a senior ... Tied a school record with eight GWGs ... Named to the CCHA Second All-Star Team ... Named to the NCAA West Second All-American Team.


NHL Transactions

Selected by Detroit in the fourth round, 76th overall, in the 1991 Entry Draft ... Traded to the New York Rangers by Detroit in exchange for New York's second-round draft choice in the 2000 Entry Draft (Tomas Kopecky), Oct. 1, 1998 ... Traded to Boston by the New York Rangers in exchange for Rob DiMaio, March 10, 2000 ... Signed with Philadelphia as a free agent, July 3, 2004 ... Signed with Washington as a free agent, July 1, 2009.

Personal

Created the Mike Knuble Family Foundation ... Supports a variety of children's causes ... Foundation raises money for the Van Andel Institute in Grand Rapids, Mich. (an independent research organization focusing on cancer, Parkinson and cardio-vascular disease research) ... Enjoys playing golf ... Calls playing in the 2006 Olympics his top hockey memory ... Favorite spots in Washington, D.C., are the National Air and Space Museum and Old Town Alexandria.





BROOKS LAICH

LIKE

Center • Height: 6'2" • Weight: 200 • Shoots: Left Born: June 23, 1983 (Wawota, Saskatchewan)

Drafted: Ottawa's sixth-round choice, 193rd overall, in the 2001 Entry Draft

Acquired: From Ottawa with Ottawa's second-round choice in the 2005 Entry Draft and future considerations

for Peter Bondra, Feb. 18, 2004

vs. the NHL

	GP	G	ΑI	Pts	PIM
ANA	4	0	1	1	2
ATL	35	6	10	16	10
BOS	20	9	6	15	10
BUF	20	2	5	7	6
CGY	3	0	0	0	2
CAR	32	5	7	12	22
CHI	5	2	1	3	2
COL	3	0	1	1	2
CBJ	5	2	2	4	0
DAL	4	0	2	2	0
DET	5	0	0	0	2
EDM	4	0	0	0	2
FLA	34	7	11	18	14
LA	5	2	1	3	0
MIN	4	3	3	6	4
MTL	20	4	5	9	13
NSH	5	0	1	1	4
NJ	21	5	5	10	8
NYI	19	5	4	9	0
NYR	18	2	6	8	4
OTT	18	3	6	9	4
PHI	19	7	5	12	15
PHX	4	2	2	4	2
PIT	20	5	5	10	11
SJ	4	0	0	0	0
STL	4	0	1	1	4
TB	35	7	9	16	10
TOR	20	6	4	10	4
VAN	3	0	2	2	0

Playoffs vs. the NHL

	GF	u	АГ	LS	LIIAI
NYR	7	1	2	3	2
PHI	7	1	5	6	4
PIT	7	2	2	4	8

CAREE	R STATISTIC	CS	Reg	ular s	Seas	son							Play	yoffs	3		
Year	Team	League	GP	G	Α	Pts	PIM	+/-	PP	SH	GW	S	GP	G	Α	Pts	PIM
2000-01	Moose Jaw	WHL	71	9	21	30	28	-	-	-	-	-	4	0	0	0	5
2001-02	Moose Jaw	WHL	28	6	14	20	12	-	-	-	-	-	-	-	-	-	-
	Seattle	WHL	47	22	36	58	42	-	-	-	-	-	11	5	3	8	11
2002-03	Seattle	WHL	60	41	53	94	65	-	-	-	-	-	15	5	14	19	24
	Canada	WJC	6	2	4	6	0	-	-	-	-	-	-	-	-	-	-
2003-04	Ottawa	NHL	1	0	0	0	2	0	0	0	0	1	-	-	-	-	-
	CAPITALS	NHL	4	0	1	1	0	-1	0	0	0	2	-	-	-	-	-
	Binghamton	AHL	44	15	18	33	16	-	-	-	-	-	-	-	-	-	-
	Portland	AHL	22	1	3	4	12	-	-	-	-	-	6	0	0	0	0
2004-05	Portland	AHL	68	16	10	26	33	-	-	-	-	-	-	-	-	-	-
2005-06	CAPITALS	NHL	73	7	14	21	26	-9	1	0	1	118	-	-	-	-	-
	Hershey	AHL	10	7	6	13	8	-	-	-	-	-	21	8	7	15	29
2006-07	CAPITALS	NHL	73	8	10	18	29	-2	2	3	0	119	-	-	-	-	-
2007-08	CAPITALS	NHL	82	21	16	37	35	-3	8	2	4	122	7	1	5	6	4
2008-09	CAPITALS	NHL	82	23	30	53	31	-1	9	1	3	185	14	3	4	7	10
2009-10	CAPITALS	NHL	78	25	34	59	34	16	12	1	4	222	-	-	-	-	-
CAPITALS	TOTALS		392	84	105	189	155	Е	32	7	12	768	21	4	9	13	14
NHL TOTA	LS		393	84	105	189	157	Ε	32	7	12	769	21	4	9	13	14

CAREER HIGHLIGHTS

First NHL Game: 2/3/04 (OTT 1 at NJ 2)

First NHL Goal: 11/19/05 (WSH 5 at MTL 1, Danis) First NHL Assist: 3/12/04 (WSH 3 vs CHI 4)

Most Goals in a Game: 3 (2/10/10, WSH 5 at MTL 6 OT)

Most Assists in a Game: 3 (2 times, last: 10/29/09, WSH 3 at ATL 3) **Most Points in a Game:** 4 (2/26/08, WSH 4 vs MIN 1, 2G-2A) Most Shots in a Game: 8 (3/16/10, WSH 7 at FLA 3) **Most PIM in a Game:** 6 (3/9/07, WSH 0 vs CAR 3) Most Ice Time in a Game: 25:33 (4/13/06, WSH 3 at ATL 5)

Multiple-Point Games: 32 (last: 3/16/10, WSH 7 at FLA 3, 2G-1A)

Longest Goal Streak: 3 (3/12/10-3/16/10, 4G) Longest Assist Streak: 4 (10/1/09-10/8/09, 4A) Longest Point Streak: 6 (3/10/10-3/20/10, 4G-4A)

Penalty Shots: None Shootouts: 3/14

PLAYOFF CAREER HIGHLIGHTS

Most Goals in a Game: 1 (4 times, last: 5/13/09, WSH 2 vs PIT 6)

Most Assists in a Game: 2 (4/21/08, WSH 4 at PHI 2)

Most Points in a Game: 2 (2 times, last: 5/11/09, WSH 5 at PIT 4 OT, 1G-

1A)

DID YOU KNOW?

Brooks Laich was one of the subjects of a year-long radio documentary in 2008-09 that can be heard at www.mediachameleon.org.



BROOKS LAICH

2009-10

Played in 78 games and established career highs in points (53), goals (25), assists (34), PPGs (12) and plus/minus (+16) ... Ranked second on the team in PPGs and fifth on the team in points, goals and assists ... His PPG total ranked tied for 13th in the NHL ... Had 19 points in his last 19 games (8g-11a) ... Ranked fifth on the team with 21 power-play points (12g-9a) ... Tied for second on the team with eight goals in the final 10 minutes and overtime ... Matched career-high with four GWGs ... Led the Caps with two overtime goals (10/24 vs. NYI and 4/5 vs. BOS) ... Team was 15-2-2 when he scored a goal and 30-7-7 when he recorded a point ... Second among Caps forwards with 21.4 shifts per game ... Set a new career high and finished tied for third on the team with 222 shots ... Second among Caps forwards in total shorthanded TOI (164:09) ... Began the season with a career best four-game assist streak (10/1—10/8, 3g-4a) ... Matched his career-high with three assists 10/29 at ATL ... Scored his seventh career SHG 1/17 vs. PHI ... Had his first career hat trick 2/10 at MTL ... Registered a career long six-game point streak (3/10—3/20, 4g-4a) ... Set a new career mark with goals (4g) in three straight games (3/16—3/20).

Career

2008-09: Established career highs at the time in goals (23), assists (30), points (53) and PPGs (9) ... Ranked fourth on the team in goals and PPGs and fifth in points and assists ... Had 23 points (8g-15a) in the third period ... Had 20 points in his last 21 games (9g-11a) ... Averaged more than three minutes more ice time per game (17:16) than the previous season (14:02) ... Led Caps forwards with 21.7 shifts per game ... Ranked fifth on the team with 24 power-play points (9g-15a) ... The Capitals went 14-5-2 when Laich scored a goal and 29-7-4 when he recorded a point ... Scored the team's first goal 10 times ... Had 11 multiple-point games and two two-goal games ... Recorded 14 points (7g-7a) in the last 10 minutes and overtime of the game, including one GWG and an empty netter ... Had goals in consecutive games three times ... Posted a season-high four-game point streak (1g-3a) from 10/11-10/18 ... Posted his 100th career point on 1/14 at PIT ... Recorded a SHG on 3/17 at FLA ... Appeared in his 300th career game 3/8 vs. PIT ... Posted a career-high three assists on 3/27 vs. TB ... Ended the regular season with four goals in his last four games ... Finished sixth on the team in playoff scoring with seven points (3g-4a) in 14 games ... Two goals came on the PP ... Had five points (2g-3a) in five games when the team faced elimination ... Scored goals in Games 6 and 7 of the ECSF vs. PIT (5/11—5/13) ... Assisted on the OT goal in Game 6 at PIT on 5/11. 2007-08: Had 21 goals and 16 assists ... One of only four Capitals to play in every game ... Finished third on the team in goals and seventh in points ... Tied for second on the team with four GWGs (10/8 at NYI; 1/1 vs. OTT; 3/14 vs. ATL and 4/1 vs. CAR) ... Led the team (among players who competed in at least 20 games) with a 17.2 shooting percentage ... Paced the team with two SHGs ... Led the team and ranked 17th among NHL forwards with 56 blocked shots ... Scored the Caps' first goal nine times and the game's first goal six times ... More than half of his goals (11 of 21) came in the first period ... Ended the year with 12 goals and 20 points in the last 22 games ... Played his 200th career game 1/23 at TOR ... Posted the first three two-goal games of his career (2/26, 3/3 and 3/14) and seven PPGs in the last 22 games of the year ... Recorded the first four-point game of his career on 2/26 vs. MIN (2g-2a) ... Had a SHG and an assist on the OT winner 3/27 at TB ... Tied for fourth on the team with six points (1g-5a) in seven playoff games ... Shared the team lead in playoff assists ... Tied for second on the team at +2 in the playoffs ... Averaged 18:36 of ice time in the playoffs, up 4:34 from the regular season ... Had points in each of the last five games of the ECQF vs. PHI (1g-5a, 4/15—4/25), tied for the longest point streak in the NHL in the first round ... That point streak was two games longer than his career-best streak in the regular season ... Scored his first career playoff goal in Game 3 of the ECQF at PHI (4/15) ... Had two assists, a +2 rating and six shots on goal in Game 6 at PHI. 2006-07: Tied for fifth on the team with eight goals in 73 games ... Tied for second on the team and 10th in the NHL with three SHGs ... Four of his eight goals came during the third period ... Finished fourth on the team with 119 shots ... Team was 8-6-4 when he recorded a point ... Scored his first two

career SHGs in back-to-back games (12/9 at PHI, 12/11 vs. PIT) ... Scored a goal and was a season-high +3 in a 7-3 win vs. CAR (1/27) ... Had goals in back-to-back games 2/25 vs. NJ and 2/27 vs. FLA, including a season-high five shots vs. FLA ... Posted four assists and a +4 rating, without a minus game, in the last 13 games of the season. **2005-06:** Played 104 total regular-season and playoff games for Washington and Hershey (AHL), tied with Boyd Gordon for the most in the organization ... Played in each of the 73 Capitals games after his initial recall from Hershey on 10/25 ... Ranked 11th on the team with 21 points (7g-14a) ... Ranked second among Capitals rookies in scoring ... Had 13 points in 10 regular season games with Hershey (7q-6a) ... Led Hershey and was tied for eighth in the AHL with 10 points (6q-4a) at the time of his initial recall ... Scored his first two career NHL goals in back-to-back games (11/19—11/22) ... Tallied 15 points (4g-11a) after 1/1 ... Was +7 in a stretch of 25 games (12/1—1/27) ... Went 10 games without a minus (3/18—4/5), finishing +3 in that time ... Finished the season with three points in the last two games (4/17—4/18, 1g-2a) ... Was sixth on Hershey in postseason scoring with 15 points (8g-7a) in 21 games as the Bears won the Calder Cup. 2004-05: Spent the season with Portland (AHL), where he finished fifth on the team in goals (16) and tied for eighth in points (26) in 68 games ... His eight PPGs and five GWGs were both tied for the team lead ... Scored two goals against Norfolk (11/28), including the game-winner in a sudden-death shootout ... Scored both goals in a 2-0 win against Hartford (3/13). 2003-04: His first year as a professional, split the season between OTT, Washington, Binghamton (AHL) and Portland ... Started the season with Binghamton and totaled 33 points (15g-18a) in 44 games ... Recalled by OTT and made his NHL debut at NJ (2/3) ... Was dealt to the Capitals (2/18) and was assigned to Portland ... Recalled by the Capitals on 3/12 and made his debut that night vs. CHI, recording his first NHL point, an assist ... After three games with the Capitals, was reassigned to Portland (3/18) ... Recalled by the Capitals for one game, at BOS (4/1) ... Appeared in six playoff games for Portland.

Junior Career

2002-03: His final season of major junior hockey, played in 60 games for Seattle (WHL), recording 41 goals and 53 assists for 94 points ... Led the team in goals, assists and points ... Finished the season ranked sixth in the WHL in points, tied for seventh in goals, tied for eighth in assists, tied for seventh in plus/minus and tied for third in PPGs ... Played in all 15 playoff games for Seattle, recording five goals and 14 assists ... Led the team in playoff points (19) and assists ... Represented Canada in the World Junior Championship, winning a silver medal. **2001-02:** Totaled 28 goals and 50 assists in 75 games with Seattle and Moose Jaw (WHL) ... In 11 playoff games for Seattle, tallied five goals and three assists.

International

Won a silver medal with Canada at the 2003 World Junior Championship \dots Posted six points (2g-4a) in six games.


Transactions

Selected by Ottawa in the sixth round, 193rd overall, in the 2001 Entry Draft ... Traded to the Capitals by Ottawa with Ottawa's second-round choice in the 2005 Entry Draft (later traded to Colorado-Chris Durand) and future considerations for Peter Bondra, Feb. 18, 2004.

Personal

Involved in the fight against MS ... Supports Athletes Against Autism ... Enjoys playing the guitar or drums, fishing and golfing ... Favorite sport other than hockey is baseball and is an avid Toronto Blue Jays fan ... Lists "A Time to Kill" as his favorite book.





QUINTIN LAING

Left Wing • Height: 6'3" • Weight: 193 • Shoots: Left Born: June 8, 1979 (Rosetown, Saskatchewan) Drafted: Detroit's third choice, 102nd overall, in 1997 Entry Draft Acquired: Signed as a free agent, July 18, 2006



vs.	the	NHL	
	G	P	(
ΛTΙ		Е	

	GP	G	ΑF	ts	PIM
ATL	5	0	0	0	2
BOS	3	0	0	0	0
BUF	2	0	0	0	0
CGY	1	0	1	1	0
CAR	5	0	0	0	0
CHI	1	0	0	0	0
COL	1	0	0	0	0
CBJ	3	1	0	1	2
DET	2	0	1	1	0
EDM	2	0	0	0	0
FLA	8	1	1	2	0
LA	1	0	0	0	0
MIN	2	0	0	0	0
MTL	6	0	0	0	0
NSH	2	0	1	1	0
NJ	7	1	0	1	0
NYI	4	0	0	0	2
NYR	3	0	0	0	0
OTT	3	0	0	0	0
PHI	3	0	1	1	2
PIT	4	0	1	1	2
SJ	2	0	0	0	2
STL	1	0	0	0	19
TB	5	0	2	2	0
TOR	3	0	0	0	0

CAREE	R STATISTIC	CS	Reg	ular S	Seas	son							Play	yoffs	5		
Year	Team	League	GP	G	Α	Pts	PIM	+/-	PP	SH	GW	S	GP	G	Α	Pts	PIM
1996-97	Kelowna	WHL	63	13	24	37	54	-	-	-	-	-	1	0	0	0	0
1997-98	Kelowna	WHL	59	11	24	35	47	-	-	-	-	-	7	0	1	1	8
1998-99	Kelowna	WHL	70	11	10	21	107	-	-	-	-	-	6	3	0	3	0
1999-00	Kelowna	WHL	68	22	30	52	61	-	-	-	-	-	5	1	1	2	8
2000-01	Norfolk	AHL	10	0	1	1	10	-	-	-	-	-	-	-	-	-	-
	Jackson	ECHL	60	13	24	37	39	-	-	-	-	-	5	0	0	0	0
2001-02	Norfolk	AHL	61	6	15	21	32	-	-	-	-	-	4	0	0	0	2
	Jackson	ECHL	16	4	6	10	12	-	-	-	-	-	-	-	-	-	-
2002-03	Norfolk	AHL	69	5	12	17	33	-	-	-	-	-	8	2	2	4	0
2003-04	Chicago	NHL	3	0	1	1	0	1	0	0	0	3	-	-	-	-	-
	Norfolk	AHL	78	12	10	22	74	-	-	-	-	-	8	5	1	6	4
2004-05	Norfolk	AHL	66	10	13	23	54	-	-	-	-	-	4	0	0	0	0
2005-06	Norfolk	AHL	73	14	31	45	70	-	-	-	-	-	4	0	0	0	0
2006-07	Hershey	AHL	75	15	28	43	44	-	-	-	-	-	19	2	5	7	21
2007-08	CAPITALS	NHL	39	1	5	6	10	4	0	0	1	48	-	-	-	-	-
	Hershey	AHL	20	2	6	8	28	-	-	-	-	-	-	-	-	-	-
2008-09	CAPITALS	NHL	1	0	0	0	0	1	0	0	0	2	-	-	-	-	-
	Hershey	AHL	55	9	16	25	21	-	-	-	-	-	9	2	2	4	0
2009-10	CAPITALS	NHL	36	2	2	4	21	2	0	0	0	38	-	-	-	-	-
	Hershey	AHL	2	0	0	0	0	-	-	_	-	-	-	-	-	_	
CAPITALS	S TOTALS		76	3	7	10	31	7	0	0	1	88	-	-	-	-	-
NHL TOTA	ALS		79	3	8	11	31	8	0	0	1	91	-	-	-	-	-

CAREER HIGHLIGHTS

First NHL Game: 2/29/04 (CHI 2 vs FLA 2) First NHL Goal: 12/10/07 (WSH 3 vs NJ 2, Weekes) First NHL Assist: 3/1/04 (CHI 2 at NSH 2)

Most Goals in a Game: 1 (3 times, last: 11/7/10, WSH 7 vs FLA 4) Most Assists in a Game: 1 (8 times, last: 4/6/10, WSH 6 at PIT 3) Most Points in a Game: 1 (11 times, last: 4/6/10, WSH 6 at PIT 3, 1A) Most Shots in a Game: 4 (2 times, last: 1/5/10, WSH 4 vs MTL 2) Most PIM in a Game: 19 (2/13/10, WSH 3 at STL 4 SO)

Most Ice Time in a Game: 17:21 (10/17/09, WSH 3 vs NSH 2 SO)

Penalty Shots: None Shootouts: None

DID YOU KNOW?

Quintin Laing returned from a torn spleen suffered in his only NHL game last season – to help lead the Hershey Bears to the Calder Cup.



QUINTIN LAING

2009-10

Spent his first full season at the NHL level (save a two-game conditioning stint in Hershey) ... Had four points (2g-2a), 21 PIM and was +2 in 36 games ... Both goals came in the third period ... Played each of the first 10 games and 18 of the first 21 ... Scored two goals in a four-game span (11/1 vs. CBJ and 11/7 vs. FLA) ... Suffered a broken jaw while blocking a shot 11/17 at NYR and missed the next 14 games ... Had 19 PIM when he came to the defense of teammate Matt Bradley 2/13 at STL ... Had two assists in a four-game span from 3/28-4/6.

Career

2008-09: Played in one game for Washington and suffered a torn spleen on 3/19 at TB (was recalled from Hershey on same day) ... Injury occurred on his second shift of the game, but he played the rest of the game (total of 10:19) and finished +1 ... Saw action in 55 games for Hershey and recorded 25 points (9g-16a) ... Had two goals, including the GWG, 10/26 vs. Rochester ... Recorded a goal and an assist 11/29 vs. Philadelphia ... Posted two assists 1/21 at Norfolk and 2/6 at Philadelphia ... Returned from the spleen injury on 5/22 and made his Calder Cup playoff debut in Game 3 of the Eastern Conference Finals against Providence ... Saw action in nine playoff games and had four points (2g-2a) in helping Hershey win the Calder Cup ... Had three points (1g-2a) and was +3 in Game 5 vs. Providence ... Recorded a SHG in Game 3 against Manitoba in the Calder Cup final. **2007-08:** Registered six points (1g-5a) in 39 games for Washington ... Finished second among Caps forwards with 52 blocked shots in only 39 games ... Averaged 11:33 of ice time ... Registered even or better plus/minus in 35 games ... Washington went 4-1-1 when he recorded a point ... Recalled to Washington 11/29 ... Made his Capitals debut - and his first NHL appearance since 2003-04 - at CAR (11/30) ... Scored his first career NHL goal - the eventual GWG - 12/10 vs. NJ ... Skated season-high 15:11 at TB (12/15) ... Blocked three shots while shorthanded in overtime 1/21 at PIT, helping the Caps secure a shootout win ... Played 20 games for Hershey (AHL), recording eight points (2g-6a) and a +9 rating. **2006-07:** Played first season for Hershey, appearing in 75 games, recording 43 points (15g-28a) and 44 PIM ... Named Hershey's Unsung Hero ... Picked up first point in a Bears uniform at Wilkes-Barre/Scranton (10/7) and recorded his first multiple-point game for Hershey a week later at Syracuse (10/14) ... Posted a hat trick at Albany (12/20), and recorded another multiple-point night three days later in a 4-1 win over Philadelphia ... Named AHL Player of the Week for the week ending 12/24 ... Scored the GWG 3/1 ... Recorded a goal and an assist in Game 1 of the East Division Final (5/2). 2005-06: Ranked tied for sixth on Norfolk (AHL) in scoring with 45 points (14g-31a) in 73 games ... Led the team with +19 ...

Appeared in all four postseason games. 2004-05: Appeared in 66 games for Norfolk, registering 23 points (10g-13a) ... Played in his 250th career AHL game on 12/19 at San Antonio ... Missed 10 games from 3/13—4/2 due to injury ... Played in four playoff games for Norfolk. 2003-04: Made his NHL debut with CHI on 2/29 ... Appeared in three games for CHI ... Recorded his first NHL assist/point on 3/1 at NSH ... Spent the majority of the season with Norfolk, appearing in 78 games, posting 22 points (12g-10a) and 74 PIM ... Played in eight playoff games with Norfolk, recording six points (5g-1a) and four PIM. 2002-03: Spent the entire season with Norfolk, appearing in 69 games, posting 17 points (5g-12a) and 33 PIM ... Also appeared in eight playoff games, posting four points (2g-2a), **2001-02**: Split the season between Jackson (ECHL) and Norfolk ... Played in 16 games for Jackson, posting 10 points (4q-6a) and 12 PIM ... Appeared in 61 games for Norfolk, recording 21 points (6g-15a) and 32 PIM ... Played in four playoff games for Norfolk. 2000-01: Split the season between Jackson and Norfolk ... Appeared in 60 games for Jackson, recording 37 points (13g-24a) and 39 PIM ... Played in five playoff games for Jackson ... Played in 10 games for Norfolk, posting one assist and 10 PIM.

Junior Career

Played four seasons with Kelowna (WHL), appearing in 260 games, recording 145 points (57g-145a) and 269 PIM. 1999-00: Appeared in 68 games with Kelowna, posting 52 points (22g-30a) and 61 PIM ... Appeared in five playoff games, posting one goal and one assist. 1998-99: Played in 70 games with Kelowna, registering 21 points (11q-10a) and 107 PIM ... Scored three goals in six playoff games. 1997-98: Appeared in 59 games with Kelowna recording 35 points (11g-24a) and 47 PIM. **1996-97:** Recorded 37 points (13g-24a) and 54 PIM in 63 games for Kelowna ... Appeared in one playoff game.


NHL Transactions

Detroit's fourth-round pick, 102nd overall, in the 1997 Entry Draft ... Signed as a free agent by Chicago on June 4, 2003 ... Signed as a free agent by Washington on July 18, 2006.

Personal

Supports the Make-a-Wish Foundation ... Enjoys golfing and camping in the offseason ... If he wasn't playing hockey, he may have pursued a career as a firefighter ... Top hockey memories are winning the Calder Cup and scoring his first NHL goal.





BRENDAN MORRISON

Center • Ht.: 5'11" • Wt.: 185 • Shoots: Left Born: August 15, 1975 (Pitt Meadows, British Columbia)

Drafted: New Jersey's second-round choice, 39th overall, in the 1993 Entry Draft

Acquired: Signed as a free agent, July 10, 2009



vs. the NHL											
	GP	G	A	Pts	PIM						
ANA	33	1	15	16	24						
ATL	14	6	11	17	12						
BOS	19	4	4	8	4						
BUF	22	8	10	18	8						
CGY	49	18	22	40	24						
CAR	21	4	15	19	8						
CHI	35	8	11	19	20						
COL	49	15	23	38	24						
CBJ	31	9	20	29	30						
DAL	31	10	8	18	20						
DET	36	6	16	22	20						
EDM	50	15	19	34	28						
FLA	18	7	11	18	8						
LA	40	6	16	22	40						
MIN	46	4	19	23	32						
MTL	24	4	10	14	12						
NSH	34	9	20	29	16						
NJ	11	1	4	5	8						
NYI	18	6	8	14	6						
NYR	16	5	6	11	4						
OTT	21	4	4	8	8						
PHI	19	2	8	10	6						
PHX	36	8	17	25	6						
PIT	20	3	8	11	2						
SJ	37	6	16	22	22						
STL	33	7	11	18	18						
TB	18	1	13	14	4						
TOR	23	6	8	14	10						
VAN	8	2	2	4	0						
WSH	16	2	5	7	0						

Play	yoffs	vs.	the	NHL
------	-------	-----	-----	-----

GP	G	ΑF	Pts	PIM
5	1	1	2	4
7	2	3	5	8
4	1	2	3	0
7	0	2	2	2
6	0	2	2	6
7	2	5	7	6
3	0	1	1	0
7	0	2	2	0
7	2	2	4	12
	5 7 4 7 6 7 3	5 1 7 2 4 1 7 0 6 0 7 2 3 0 7 0	5 1 1 7 2 3 4 1 2 7 0 2 6 0 2 7 2 5 3 0 1 7 0 2	5 1 1 2 7 2 3 5 4 1 2 3 7 0 2 2 6 0 2 2 7 2 5 7 3 0 1 1 7 0 2 2

CAREE	R STATISTIC	S	Reg	ular S	Seas	on							Pla	yoff	S		
Year	Team	League	GP	G	Α	Pts	PIM	+/-	PP	SH	GW	S	GP	G	Α	Pts	PIM
1992-93	Penticton	BCHL	56	35	59	94	45	-	-	-	-	-	-	-	-	-	-
1993-94	Michigan	CCHA	38	20	28	48	24	-	-	-	-	-	-	-	-	-	-
1994-95	Michigan	CCHA	39	23	*53	*76	42	-	-	-	-	-	-	-	-	-	-
1995-96	Michigan	CCHA	35	28	44	*72	41	-	-	-	-	-	-	-	-	-	-
1996-97	Michigan	CCHA	43	31	*57	*88	52	-	-	-	-	-	-	-	-	-	-
1997-98	New Jersey	NHL	11	5	4	9	0	3	0	0	1	19	3	0	1	1	0
	Albany	AHL	72	35	49	84	44	-	-	-	-	-	8	3	4	7	19
1998-99	New Jersey	NHL	76	13	33	46	18	-4	5	0	2	111	7	0	2	2	0
1999-00	Trebic	Czech-2	2	0	0	0	0	-	-	-	-	-	-	-	_	-	-
	Pardubice	Czech	6	5	2	7	2	-	-	-	-	-	-	-	_	-	-
	New Jersey	NHL	44	5	21	26	8	8	2	0	1	79	-	-	-	-	-
	Vancouver	NHL	12	2	7	9	10	4	0	0	0	17	-	-	-	-	-
2000-01	Vancouver	NHL	82	16	38	54	42	2	3	2	3	179	4	1	2	3	0
2001-02	Vancouver	NHL	82	23	44	67	26	18	6	0	4	183	6	0	2	2	6
2002-03	Vancouver	NHL	82	25	46	71	36	18	6	2	8	167	14	4	7	11	18
2003-04	Vancouver	NHL	82	22	38	60	50	16	5	1	4	161	7	2	3	5	8
2004-05	Linkopings HC	Sweden	45	16	28	44	50	-	-	-	-	-	6	0	2	2	10
2005-06	Vancouver	NHL	82	19	37	56	84	-1	8	0	5	156	-	-	-	-	-
2006-07	Vancouver	NHL	82	20	31	51	60	-9	6	2	3	139	12	1	3	4	6
2007-08	Vancouver	NHL	39	9	1 6	25	18	-3	3	0	3	54	-	-	-	-	-
2008-09	Anaheim	NHL	62	10	12	22	16	E	1	0	2	82	-	-	-	-	-
	Dallas	NHL	19	6	3	9	16	3	2	0	2	2 9	-	-	-	-	-
2009-10	CAPITALS	NHL	74	12	30	42	40	2 3	3	0	3	105	-	-	-	-	_
NHL TOTA	LS		829	187	360	547	424	78	50	7	41	1,481	53	8	20	28	38

CCHA Rookie of the Year (1994) • CCHA First All-Star Team (1995, 1996, 1997) • NCAA West First All-America Team (1995, 1996, 1997) • CCHA Player of the Year (1996, 1997) • NCAA Championship All-Tournament Team (1996) • NCAA Championship Tournament MVP (1996) • Hobey Baker Memorial Award (1997) • AHL All-Rookie Team (1998)

CAREER HIGHLIGHTS

First NHL Game: 12/4/97 (NJ 4 at PIT 0) **First NHL Goal:** 12/4/97 (NJ 4 at PIT 0) First NHL Assist: 4/5/98 (NJ 3 vs. PHX 2)

Most Goals in a Game: 3 (11/29/03, VAN 4 at CGY 4)

Most Assists in a Game: 4 (2 times, last: 12/23/05, VAN 5 vs. CGY 6) Most Points in a Game: 4 (4 times, last: 12/23/05, VAN 5 vs. CGY 6,

0G-4A)

Most Shots in a Game: 8 (2 times, last: 12/22/03, VAN 4 vs LA 4)

Most PIM in a Game: 10 (1/21/99, NJ 3 at LA 2)

Penalty Shots: None Shootouts: 7/18

PLAYOFF CAREER HIGHLIGHTS

Most Goals in a Game: 1 (8 times, last: 5/1/07, VAN 2 vs ANA 3) Most Assists in a Game: 2 (4 times, last: 4/7/04, VAN 5 vs CGY 3) Most Points in a Game: 3 (4/7/04, VAN 5 vs. CGY 3, 1G-2A)

DID YOU KNOW?

Brendan Morrison and the Capitals' other significant free-agent addition this offseason, Mike Knuble, were teammates at the University of Michigan and with Linkopings in Sweden in 2004-05.



BRENDAN MORRISON

2009-10

Played in 74 games in his first season with Washington ... Had 42 points (12g-30a) for his best offensive output since he tallied 51 points (20g-31a) in 82 games for VAN in 2006-07 ... Team was 7-2-2 when he scored a goal and 23-5-6 when he had a point ... One of 10 Caps to score 10 or more goals ... Had four goals in both October and November ... Scored five goals in both the second and third period ... Recorded three GWG, four goals at home and eight on the road ... Finished the season with a career-high +23 rating, all of which came on the road ... His +23 road rating was second best on the team to Jeff Schultz (+26) ... Notched his first goal (the GWG) and assist as a Cap vs. TOR (10/3) in the home opener ... Registered 10 points (4g-6a) in six games against FLA ... Had a fivegame point streak (2g-4a) from 11/6 at FLA to 11/14 at NJ ... Scored twice 11/6 at FLA ... Had one goal and two assists vs. FLA (12/3) ... Tallied a goal and an assist at NYI (1/26) ... Was +4 at OTT (2/11) ... Had three points (1g-2a) at FLA (3/16).

Career

2008-09: Split the season between ANA and DAL, appearing in 81 games ... Totaled 31 points (16g-15a) and a +3 rating ... Posted three three-game scoring streaks ... Recorded six points (1g-5a) in eight games against Southeast Division teams ... Played his 700th career game 12/3 at CHI ... Had back-to-back two-goal games on 12/23 at CGY and 12/27 at DAL ... Finished December with six goals in 13 games ... Was claimed by DAL off waivers on 3/4 ... His goal 3/24 vs. VAN was the 500th point of his career ... Recorded five points (3g-2a) in a three-game stretch from 3/28—3/31 ... Scored twice 3/31 at LA, both on the PP with one standing up as the GWG ... Enjoyed his best month of the season in March, with nine points (6g-3a) in 15 games. 2007-08: Appeared in his 10th NHL season, his eighth with VAN ... Was limited to 39 games due to knee and wrist injuries ... Had five multiple-point games, including three multi-assist contests ... Posted his 300th career assist 10/6 at CGY ... Tallied his second goal in as many games while skating a season-high 19:42 at CGY (11/8) ... Scored his first of three GWGs 11/25 vs. CHI ... Notched the GWG and one assist on 12/5 at CHI ... His league-leading consecutive games played streak ended at 542 games due to a wrist injury, 12/12 at LA ... Missed 38 games from 12/12—3/8 due to the injury ... Posted a season-high three points (1g-2a), including the GWG, on 3/15 at DAL. 2006-07: Played his sixth consecutive 82-game season with VAN ... Pushed his consecutive games played streak to 512, the NHL's longest active streak at the end of the 2006-07 regular season ... Finished fourth on the team in goals (20), assists (31) and points (51) ... Became the third-highest-scoring center in VAN history with 367 points ... Recorded his 400th NHL career point with an assist on 10/13 vs. SJ ... Played in his 600th career game on 1/18 at OTT ... Set a franchise record by playing his 483rd consecutive game on 2/22 at LA ... Scored his 20th goal, giving him four career 20-goal seasons, on 3/31 vs. CGY ... Collected four points (1g-3a) in 12 playoff games. 2005-06: Played his fifth straight 82-game season with VAN ... Led all VAN forwards in TOI (19:30) and takeaways (58); ranked second on the team in GWG (5) ... Finished fifth on the team in goals (19), assists (37) and points (56) ... Recorded a season-high five-game point streak (5a) from 11/16—11/24 ... Matched that streak with points in five straight games (1g-8a) from 12/15—12/23, including a careerbest four assists on 12/23 vs. CGY ... Had a goal and assist in his 400th consecutive game, 1/16 at PIT. 2004-05: Played 45 games with Linkopings in the Swedish Elite League, where he was a teammate of Mike Knuble ... Ranked second on the team in goals (16), assists (28) and points (44) ... Finished sixth in the league in scoring. 2003-**04:** Played all 82 games for the fourth consecutive season ... Finished tied for second in team scoring with 60 points (22g-38a) and had a +16 rating ... Posted a career-high nine-game point streak (5g-6a) from 10/18—11/5 ... Appeared in his 400th career NHL game, 10/31 at PHX ... Recorded his first career hat trick and his 100th NHL goal, 11/29 at CGY ... Appeared in seven WCQF games vs. CGY, recording five points (2g-3a). 2002-**03:** Established career highs in goals (25), assists (46) and points (71), each good for third on the team ... Averaged a career-best 21:13 TOI ... Matched his career best with

a +18 rating ... Second on the team with 8 GWG ... Had points in a season-high seven consecutive games (4g-8a), 11/9—11/25 ... Was named NHL Player of the Week for the week ending 2/23 after recording eight points (3g-5a) in four games ... Had back-to-back four-point games 2/23 vs. CBJ and 2/25 vs. ATL (3g-5a) ... Set playoff career highs in goals (4), assists (7), points (11) and games (14). 2001-02: Appeared in all 82 regular season games ... Finished third on VAN in goals (23), assists (44) and points (67) ... Fired a career-high 183 shots on goal ... Established a career high with a +18 rating ... Registered a seven-game point streak from 3/10—3/21 (3g-8a). 2000-01: Played all 82 games for the first time in his career ... Finished fourth on the team with 54 points (16g-38a), his first 50-point season ... Recorded a career high in points and assists (4) on 12/16 vs. CBJ ... Posted the first two-goal game of his career and added one assist 2/17 at EDM ... Made his VAN playoff debut, posting three points (1g-2a) in four games. 1999-00: Began the season in Europe before splitting the NHL campaign with NJ and VAN ... Totaled 35 points (7g-28a) in 56 games, including nine points (2g-7a) in 12 games with VAN ... Had two points (1q-1a) in his VAN debut, 3/16 vs. BUF. 1998-99: Finished second among NHL rookies with 33 assists and 46 points in 76 games with NJ ... Tied for sixth among rookies with 13 goals ... Tied for sixth in scoring for NJ. 1997-98: Made his NHL debut with NJ on 12/4 at PIT and became sixth Devil to record a goal in his first NHL appearance ... Had a six-game point streak with NJ from 4/3-4/15 (4g-4a) ... Posted one assist in his first three career NHL playoff games ... Led the Albany River Rats and was tied for eighth in the AHL with 84 points (35g-49a) ... Named to the AHL All-Rookie Team ... Set a franchise record with five goals in a game 4/1 vs. Hartford ... Averaged nearly a point per game in eight AHL playoff outings (3g-4a).

College Career

One of the most decorated college players in history for the University of Michigan (CCHA) ... A three-time Hobey Baker Award finalist, three-time first-team All-American and the CCHA's only two-time Player of the Year ... Led the nation in scoring three years in a row ... The school's all-time leader in points (284) and assists (182). **1996-97:** Led the nation in assists (57) and points (88) while scoring a career-best 31 goals in 43 games. **1995-96:** Led team to the NCAA title, earning NCAA Tournament MVP and All-Tournament Team honors ... Led the nation with 72 points (28g-44a) in 35 games ... Scored the OT goal in the national championship game vs. Colorado College. **1994-95:** Led the nation in points (76) and assists (53) in 39 games. **1993-94:** Named CCHA Rookie of the Year after posting 48 points (20g-28a) in 38 games ... Finished fourth on the team in scoring.

International

Has represented Canada three times at the World Championships (2000, 2004, 2005). **2005:** Scored four goals in nine games at the World Championship to finish third among Canadians in goals ... Won a silver medal. **2004:** Won a gold medal at the World Championship ... Shared the team lead in assists (6) and was tied for third in points (7) in nine games ... Tied for second in the tournament in assists. **2000:** Had four points (1g-3a) in seven games in his World Championship debut.

Transactions

Selected by New Jersey in the second round, 39th overall, in the 1993 Entry Draft ... Traded to Vancouver with Denis Pederson for Alexander Mogilny, March 14, 2000 ... Signed as a free agent by Anaheim, July 8, 2008 ... Claimed off waivers by Dallas, March 4, 2009 ... Signed as a free agent by Washington, July 10, 2009.

Personal

Enjoys fishing and boating in the offseason ... Winning the 1996 NCAA championship is his top hockey memory ... Favorite sport other than hockey is baseful.





SHAONE MORRISONN

SHAWN

Defense • Ht.: 6'4" • Wt.: 217 • Shoots: Left Born: Dec. 23, 1982 (Vancouver, British Columbia)

Drafted: Boston's first-round choice, 19th overall, in the 2001 Entry Draft

Acquired: From Boston with a first- and second-round choice in the 2004 Entry Draft for Sergei Gonchar,

80 132

106 63

68 405

423 36

8

March 3, 2004

vs. tl	ne NH	łL				CAREE	R STATISTIC	S	Reg	ular S	eas	on
	GP	G	ΑF	Pts	PIM	Year	Team	League	GP	G	A	Pts
ANA	3	1	2	3	0	1998-99	South Surrey	BCHL	19	0	2	2
ATL	36	0	8	8	34	1999-00	Kamloops	WHL	57	1	6	7
BOS	19	0	2	2	18	2000-01	Kamloops	WHL	61	13	25	38
BUF	23	0	2	2	25	2001-02	Kamloops	WHL	61	11	26	37
CGY	3	0	2	2	4	2002-03	Boston	NHL	11	0	0	0
CAR	35	1	5	6	38		Providence	AHL	60	5	16	21
CHI	5	0	0	0	2	2003-04	Boston	NHL	30	1	7	8
COL	4	0	0	0	2		CAPITALS	NHL	3	0	0	0
CBJ	6	0	1	1	4		Providence	AHL	18	0	2	2
DAL	4	0	0	0	2		Portland	AHL	13	1	4	5
DET	7	0	1	1	2	2004-05	Portland	AHL	71	4	14	18
EDM	3	0	0	0	7	2005-06	CAPITALS	NHL	80	1	13	14
FLA	37	0	6	6	50	2006-07	CAPITALS	NHL	78	3	10	13
LA	5	0	1	1	6	2007-08	CAPITALS	NHL	76	1	9	10
MIN	4	1	0	1	4	2008-09	CAPITALS	NHL	72	3	10	13
MTL	18	0	0	0	20	2009-10	CAPITALS	NHL	68	1	11	12
NSH	4	0	0	0	6	CAPITALS	TOTALS		377	9	53	62
NJ	19	0	3	3	12	NHL TOTA	LS		418	10	60	70
NYI	24	0	3	3	20							
NYR	21	1	2	3	33	CARE	ER HIGHL	IGHTS				
OTT	21	0	2	2	14	First NHI	L Game: 11/19/	02 (BOS 0	at TOR 2	2)		
PHI	22	1	4	5	20	First NHI	L Goal: 1/1/04 (BOS 3 vs T	OR 2, B	elfour)		
PHX	4	0	1	1	6	First NHI	L Assist: 12/29	/03 (BOS 3	at WSH	l 1)		

Playoffs vs. the NHL

22

SJ

STL

ΤB

TOR VAN

WSH

5 22

8 10

0

27

	GP	G	AF	'ts	PIM
NYR	7	0	0	0	6
PHI	7	0	1	1	6
PIT	7	0	1	1	2

Most Goals in a Game: 1 (10 times, last: 1/27/10, WSH 5 vs ANA 1) Most Assists in a Game: 2 (6 times, last: 3/16/10, WSH 7 at FLA 3) Most Points in a Game: 2 (8 times, last: 3/16/10, WSH 7 at FLA 3, 0G-2A) Most Shots in a Game: 5 (2 times, last: 2/23/08, WSH 3 at CAR 6) **Most PIM in a Game:** 17 (2 times, last: 1/15/10, WSH 6 vs TOR 1) Most Ice Time in a Game: 30:37 (3/18/06, WSH 3 vs. FLA 4)

Longest Assist Streak: 3 (2 times, last: 12/16/05-12/22/05, 3A)

Longest Point Streak: 3 (3 times, last: 10/30/06-11/4/06, 1G-3A) **Penalty Shots: None** Shootouts: None

PLAYOFF CAREER HIGHLIGHTS

Most Assists in a Game: 1 (2 times, last: 5/11/09, WSH 5 at PIT 4 OT) Most Points in a Game: 1 (2 times, last: 5/11/09, WSH 5 at PIT 4 OT, 1A)

DID YOU KNOW?

0 56

32

3 232 3 249

0 0

Shaone Morrisonn's overtime goal at the New York Rangers on Dec. 23, 2008, capped Washington's rally from a 4-0 deficit, matching the biggest comeback win in franchise history. The goal came on Morrisonn's 26th birthday.

7

21

Plavoffs

0



SHAONE MORRISONN

2009-10

Played in 68 games and had 12 points (1q-11a) ... Had six points (1q-5a) at home and six (6a) on the road ... Team was 8-1-1 when he registered a point ... His 11 assists are two off of his career high of 13 which he registered in 2005-06 with WSH ... Five (1g-4a) of his 12 points came in the third period ... Second on the team in hits (163) and fourth in blocked shots (104) ... Averaged 17:34 TOI ... Had two assists at PIT (1/21) ... Scored the GWG and had an assist vs. ANA (1/27) ... Played in his 400th NHL game 2/10 at MTL ... Had two assists 3/16 at FLA.

Career

2008-09: Played 72 games and was tied for third among Caps defensemen with 13 points (3g-10a) ... Tied his career high with three goals ... Six of his 10 assists were against division opponents ... Played his 300th NHL game 12/10 vs. BOS ... Scored the OT goal at NYR on his birthday (12/23), capping a comeback from a 4-0 deficit ... Registered a season-high five blocked shots on 12/26 vs. BUF ... Recorded his second goal of the season and was +3 on 2/14 at TB ... Had five points (2g-3a) in Feb., matching his point total from the first four months of the season ... Played a season-high 22:37 on 3/1 vs. FLA ... Posted two assists, tying a career high, and was +2 at TB (3/19) ... Appeared in all 14 Stanley Cup playoff games ... Tallied an assist in Game 6 of the ECSF at PIT (5/11). 2007-08: Played in 76 games and had 10 points (1g-9a) ... Finished the season with a +4 rating ... Fourth on the team with an average 20:16 TOI and fifth with 63 PIM ... Led the team in ice time in three games ... Ranked fourth on the team with 89 blocked shots ... Was +14 in the 55 games he played in under Bruce Boudreau ... Had an assist in each of the first two games under Boudreau (11/23 and 11/24) ... Was a +3 in a team-high 25:47 vs. OTT (1/1) ... His lone goal of the season (2/26 vs. MIN) was the GWG ... Played all seven games of the ECQF against PHI, despite suffering a broken jaw. 2006-07: Ranked third among Caps defensemen with 13 points (3g-10a) in 78 games ... Second on the team with a career-high 106 PIM ... Second on the team with 120 blocked shots ... Ranked second on the team and first among defensemen with 112 hits ... Tied for third on the team at +3 ... Had a +9 rating in the last 23 games ... Led the team with 28.8 shifts per game ... Finished third on the team in ice time, second among defensemen, at 20:57 per game ... Skated at least 20 minutes 49 times and led the team in ice time three times ... Led all Caps in shorthanded ice time at 4:15 per game ... Team was 6-2-3 when he tallied a point ... Scored all three of his goals in the first period ... Racked up 17 PIM at NYR (12/30) ... Had two assists at CGY (10/30) and at NYI (3/10) ... Was a season high +4 in a 7-1 win vs. TB (3/18) ... Played his 200th NHL game on 4/3 vs. FLA. 2005-06: Played in 80 of 82 games, including the last 76 ... Second on the team and first among defensemen with a +7 rating ... Led the team in blocked shots with 131 ... Fourth among Capitals defensemen with 14 points (1g-13a) ... Led the team in ice time in eight games ... Led the team with three shorthanded assists ... Had a +7 rating,

without a minus game, in a 12-game stretch (10/16-11/15) ... Posted his first career Capitals point with an assist at TB (10/28) ... Went 16 games without a minus rating (+3 from 11/23—1/1) ... Scored his first goal as a Capital vs. CAR (4/7) ... Went nine straight games without a minus rating from 3/22—4/7, with four points (1g-3a) and +10 in that time. 2004-05: Played 71 games for Portland (AHL) ... Led Pirates defensemen in goals (4) and finished second in points (18) ... Three of his four goals came on the power play ... Scored two goals against Springfield (11/5). 2003-04: His rookie NHL season, appeared in 30 games for BOS, three games for the Capitals and 31 combined AHL games for Providence and Portland ... Started the season with Providence, and was recalled by BOS after 18 games (12/29) ... Appeared in his first game with BOS at WSH (12/29), recording an assist, his first NHL point ... Scored his first NHL goal and added an assist for his first NHL multiple-point game vs. TOR (1/1) ... Tallied assists in a careerhigh three consecutive games from 2/1-2/5 (4a), including a career-high two assists and +3 rating at BUF (2/5) ... Made his Capitals debut vs. PHI (3/6) ... After three games with the Capitals, was reassigned to Portland (AHL) ... In 13 games with the Pirates, had five points (1g-4a) and was +8. 2002-03: His first professional season, played in 11 games for BOS and 60 games for Providence, recording five goals and 16 assists ... Was recalled five times by BOS throughout the season ... Made his NHL debut at TOR (11/19) ... Appeared in four playoff games for Providence, recording six PIM.

Junior Career

Played three seasons of major junior hockey with Kamloops (WHL), appearing in 179 games and totaling 25 goals and 57 assists for 82 points. 2001-02: His final season in the WHL, appeared in 61 games for Kamloops, recording 11 goals and 26 assists ... Led team defensemen in scoring. 2000-01: In 61 games for Kamloops, tallied 38 points (13g-25a) and 132 PIM ... Was named the team's top defenseman. 1999-00: His first season of major junior hockey, scored one goal and added six assists in 57 games.

NHL Transactions

Selected by Boston in the first round, 19th overall, in the 2001 Entry Draft ... Traded to the Capitals by Boston with a first- (Jeff Schultz) and second-round choice (Mikhail Yunkov) in the 2004 Entry Draft for Sergei Gonchar, March 3, 2004.

Personal

Avid supporter of the fight against cancer ... Enjoys traveling, surfing and fishing in his spare time ... Favorite sport is basketball and favorite athlete is Steve Nash ... Favorite tourist attraction in Washington, D.C., is the Smithsonian Natural History Museum.





MICHAL NEUVIRTH

NOY-vihrt Goaltender • Ht.: 6'1" • Wt.: 190 • Catches: Left Born: March 23, 1988 (Usi Labem, Czech Republic) Drafted: Capitals' second-round choice, 34th overall, in the 2006 Entry Draft



vs.	the	NH	L					
	GP	Min	S0	W	L	ОТ	GAA	Sv%
ANA	1	60	0	1	0	0	1.00	.968
ATL	3	179	0	3	0	0	2.01	.944
BUF	1	60	0	1	0	0	2.00	.941
CAR	1	60	0	0	1	0	5.00	.833
EDM	1	60	0	1	1	1	2.00	.929
FLA	3	130	0	1	0	0	3.23	.896
LA	1	59	0	0	1	0	2.03	.895
MTL	3	144	0	1	1	0	2.92	.887
NJ	1	60	0	1	0	0	1.00	.967
NYI	1	20	0	0	0	0	0.00	1.000
PHX	1	60	0	1	0	0	2.00	.933
SJ	1	60	0	0	1	0	5.00	.848
TB	2	80	0	1	0	0	3.75	.894
TOR	2	60	0	0	1	0	6.00	.833

CAREE	R STATISTI	CS	Re	gular	Sea	ason	1							Play	yoffs	
Year	Team	League	GP	W	L	ОТ	MIN	GA	S0	GAA	SA S	PCT	GP	W	L Min	GAA
2003-04	Sparta U17	Cze-U17	55	-	-	-	3137	96	5	1.84	-	-	3	-	- 180	4.33
2004-05	Sparta U17	Cze-U17	20	-	-	-	1178	49	3	2.50	-	-	8	-	- 482	2.12
	Sparta Jr.	Cze-Jr.	10	-	-	-	501	20	1	2.40	-	-	-	-		-
2005-06	Sparta Jr.	Cze-Jr.	42	-	-	-	2516	82	5	1.96	-	-	3	-	- 179	3.02
2006-07	Plymouth	OHL	41	26	8	4	2223	86	4	2.32	-	-	18	14	4 1080	2.44
2007-08	Plymouth	OHL	10	5	4	1	600	26	0	2.60	-	-	-	-		-
	Windsor	OHL	8	6	1	1	482	17	0	2.12	-	-	-	-		-
	Oshawa	OHL	15	6	2	6	844	57	0	4.05	-	-	9	7	2 507	2.49
	Czech Rep.	WJC	4	2	2	0	240	10	0	2.50	-	-	-	-		-
2008-09	CAPITALS	NHL	5	2	1	0	220	11	0	3.00	91 .	892	-	-		-
	Hershey	AHL	17	9	5	2	1001	45	1	2.70	-	-	22	16	6 1346	1.92
	S. Carolina	ECHL	13	6	7	0	762	29	2	2.28	-	-	-	-		-
2009-10	CAPITALS	NHL	17	9	4	0	872	40	0	2.75	464 .	914	-	-		-
	Hershey	AHL	22	17	3	1	1231	52	1	2.24	521	.919	_	-		_
NHL/CAP	ITALS TOTAL	.s	22	11	5	0	1092	51	0	2.80	566 .	910	-	-		-

OHL Second All-Star Team (2007) • Jack A. Butterfield Trophy (Playoff MVP - AHL) (2006)

CAREER HIGHLIGHTS

First NHL Game/Win: 2/14/09 (WSH 5 at TB 1)

Most Shots Faced in a Game: 45 (2/5/10, WSH 5 vs ATL 2) **Most Saves in a Game:** 43 (2/5/10, WSH 5 vs ATL 2)

Penalty Shots: 3 attempts, 3 GA

Shootouts: None

DID YOU KNOW?

Michal Neuvirth led Hershey's rally from a 3-2 playoff series deficit against Wilkes-Barre/ Scranton with shutouts in Games 6 and 7, the first AHL goaltender ever to post shutouts in Games 6 and 7 of a playoff series.



MICHAL NEUVIRTH

2009-10

Split time between Washington and the Hershey Bears (AHL) ... Played in 17 games for the Capitals ... Had a 9-4-0 record with a .914 save percentage and 2.75 GAA ... Was 7-1-0 with a 1.75 GAA and a .945 save percentage at Verizon Center ... Made his first start of the season 11/20 vs. MTL ... Recorded career-best three-game winning streak twice (12/19—12/26 and 1/27—2/5) ... Registered 38 saves 1/9 vs. ATL for his highest single-game save percentage (.974) ... Faced a career-high 45 shots and made a careerhigh 43 saves in a 5-2 win vs. ATL (2/5) ... Recorded two wins against ATL to improve to 3-0-0 lifetime against the Thrashers, his best record against any NHL opponent ... Had four wins during the franchise-best 14-game winning streak (1/13 – 2/7) ... Went 15-6-0 in 22 games with Hershey with a .919 save percentage and 2.24 GAA ... Made 42 saves in a shutout victory vs. Wilkes-Barre/Scranton (11/29) ... Had wins in five consecutive starts with Hershey (11/4-11/14).

Career

2008-09: Played in five games for Washington with a 2-1-0 record while spending the bulk of the season with Hershey (AHL) and South Carolina (ECHL) ... Named the AHL's playoff MVP (Jack A. Butterfield Trophy) after leading Hershey's run to the Calder Cup ... Made his NHL debut on 2/14 at TB and registered 31 saves in a 5-1 victory ... Only six of the 11 goals he allowed came at even strength ... Went 9-5-2 in 17 regular-season games with Hershey with a .913 save percentage and a 2.70 GAA ... Had three games of 40 or more saves, including a 47-save shutout at Binghamton (3/27) ... Made 47 saves in shootout win at Manchester (3/22) and 40 saves in shootout win at Wilkes-Barre/ Scranton (4/4) ... Played 13 games for South Carolina, posting a 6-7-0-0 record, a .918 save percentage and a 2.28 GAA ... Represented the American Conference at the 2009 ECHL All-Star Game and saved 19 of 20 shots in 20 minutes ... Recorded shutouts 11/9 at Augusta (25 saves) and 11/23 vs. Mississippi (36 saves) ... Made 46 saves in a 3-2 shootout win at Gwinnett (11/15) ... Played all 22 playoff games for Hershey, posting a 16-6 record, 1.92 GAA, .932 save percentage and four shutouts ... Led all AHL goalies in playoff wins and shutouts and had the best GAA and save percentage of any goalie who played more than one series ... Allowed two goals or fewer in 15 of 22 playoff games, including the last five games of the finals ... Won each of his first six playoff starts (4/16— 5/3) ... Posted back-to-back shutouts in Games 6 and 7 against Wilkes-Barre/Scranton (5/10 and 5/12), the first goalie in AHL history to record shutouts in Games 6 and 7 of a playoff series ... Had a 28-save shutout of Manitoba in Game 3 of the finals (6/6).

Junior Career

2007-08: Played 33 games with three teams in the OHL ... Finished a combined 17-7-5-3 and was ninth in the league with a .911 save percentage ... Enjoyed a seven-game winning streak from 10/27-11/25, including three wins with Plymouth

and wins in his first four games after being traded to Windsor ... Won back-to-back games after he was acquired by Oshawa (1/10-1/11) ... Had four outings with 50plus saves for Oshawa: two overtime losses and two shootout losses ... Stopped a season-high 55 shots in a 5-4 shootout loss to Kingston on 3/7 ... Played nine playoff games for Oshawa and posted a 7-2-0 record before suffering a seasonending injury ... Won his first five playoff starts, leading the Generals to a firstround sweep of Ottawa ... Made 46 saves in a 2-1 win at Ottawa on 3/25 ... Posted a .932 save percentage (fifth in the OHL) and a 2.49 GAA (sixth) for the playoffs .. Represented the Czech Republic in the World Junior Championship. 2006-07: Appeared in 41 regular-season games for Plymouth, going 26-8-2-2 with a 2.32 GAA and .932 save percentage ... Led the Whalers to the OHL Championship and a spot in the Memorial Cup semifinals ... Named Whalers' Rookie of the Year ... Named the OHL's second-team All-Star goaltender ... Runner-up for OHL Goaltender of the Year Award ... Won the F.W. "Dinty" Moore Trophy as the firstyear goaltender with the best GAA ... Won the Dave Pinkney Trophy with Jeremy Smith for the best team GAA ... Led the OHL in regular-season GAA (2.32) and save percentage (.932) ... Named OHL Player of the Week for recording a 1.00 GAA and .970 save percentage in two wins (4/22) ... Set the second-longest shutout streak in franchise history at 164:18 (12/28—1/6) ... Appeared in 23 postseason games, going 16-5-2 with a 2.54 GAA and .927 save percentage.

International

2008: Posted a 2-2-0 record at the World Junior Championship for the Czech Republic ... His .910 save percentage ranked fourth in the tournament ... Ranked fifth with a 2.50 GAA ... Named the player of the game in the Czechs' loss to Canada. 2006: Won a bronze medal playing for the Czech Republic at the World Under-18 Hockey Championship in Sweden, recording a 3-1-2 record with a 2.44 GAA and .927 save percentage ... Twice named player of the game and recorded one shutout.


Transactions

Selected by Washington in the second round, 34th overall, in the 2006 Entry Draft.

Personal

Learned English quickly upon his arrival in the OHL in 2006-07 ... Admires Dominik Hasek ... Played soccer and tennis growing up ... If he wasn't playing hockey, would want to coach or play tennis ... Favorite current athletes are Usain Bolt and Roger Federer ... Favorite hockey memory is winning the Calder Cup last season.





Left Wing • Ht.: 6'2" • Wt.: 233 • Shoots: Right Born: Sept. 17, 1985 (Moscow, Russia) Drafted: Capitals' first-round choice, first overall, in the 2004 Entry Draft



vs. the NHL										
	GP	G	ΑI	Pts	PIM					
ANA	4	5	6	11	8					
ATL	36	28	31	59	28					
BOS	20	11	12	23	20					
BUF	19	13	9	22	49					
CGY	4	3	4	7	0					
CAR	35	19	28	47	27					
CHI	4	3	1	4	19					
COL	4	1	1	2	0					
CBJ	6	4	0	4	10					
DAL	4	3	1	4	4					
DET	5	4	3	7	0					
EDM	4	3	2	5	0					
FLA	32	18	21	39	12					
LA	5	1	4	5	4					
MIN	3	1	1	2	2					
MTL	20	11	13	24	16					
NSH	4	4	3	7	4					
NJ	18	7	15	22	2					
NYI	18	13	6	19	12					
NYR	20	13	9	22	8					
OTT	20	16	14	30	18					
PHI	19	19	13	32	6					
PHX	4	3	3	6	2					
PIT	20	17	14	31	14					
SJ	5	3	1	4	4					
STL	4	2	3	5	0					
TB	36	24	26	50	16					
TOR	19	18	14	32	18					
VAN	4	2	2	4	2					

Playoffs	vs. th	ıe	NH	L
CD.	•		D4-	-

	ui	u		LO	
NYR	7	3	4	7	2
PHI	7	4	5	9	0
PIT	7	8	6	14	6

CAREE	AREER STATISTICS			Regular Season Playoffs													
Year	Team	League	GP	G	Α	Pts	PIM	+/-	PP	SH	GW	s	GP	G	Α	Pts	PIM
2001-02	Dyn. Moscow	Russia	22	2	2	4	4	-	-	-	-	-	3	0	0	0	0
	Dyn. Moscow 2	Russia-3	19	18	8	26	20	_	_	_	-	-	-	-	-	-	-
2002-03	Dyn. Moscow	Russia	40	8	7	15	28	_	_	_	-	-	5	0	0	0	2
	Russia	WJC	6	6	1	7	4	-	-	-	-	-	-	-	-	-	-
2003-04	Dyn. Moscow	Russia	53	13	11	24	40	-	-	-	-	-	3	0	0	0	2
	Russia	WJC	6	5	2	7	25	-	-	-	-	-	-	-	-	-	-
	Russia	WC	6	1	1	2	0	-	-	-	-	-	-	-	-	-	-
2004-05	Dyn. Moscow	Russia	37	13	13	26	32	-	-	-	-	-	10	2	4	6	31
	Russia	W-Cup	2	1	0	1	2	-	-	-	-	-	-	-	-	-	-
	Russia	WJC	6	7	4	11	4	-	-	-	-	-	-	-	-	-	-
	Russia	WC	8	5	3	8	4	-	-	-	-	-	-	-	-	-	-
2005-06	CAPITALS	NHL	81	52	54	106	52	2	21	3	5	*425	-	-	-	-	-
	Russia	Olympics	8	5	0	5	8	-	-	-	-	-	-	-	-	-	-
	Russia	WC	7	6	3	9	6	-	-	-	-	-	-	-	-	-	-
2006-07	CAPITALS	NHL	82	46	46	92	52	-19	16	0	8	*392	-	-	-	-	-
	Russia	WC	8	1	2	3	29	-	-	-	-	-	-	-	-	-	-
2007-08	CAPITALS	NHL	82	*65	47	112	40	28	22	0	11	*446	7	4	5	9	0
	Russia	WC	9	6	6	12	8	_	_	_	-	-	-	-	-	-	-
2008-09	CAPITALS	NHL	79	*56	54	110	72	8	19	1	10	*528	14	11	10	21	8
2009-10	CAPITALS	NHL	72	50	59	109	89	45	13	0	7	*368	-	-	-	-	-
	Russia	Olympics	4	2	2	4	2	_	_	_	-	-	_	_	-	-	-
NHL/CAP	PITALS TOTALS		396	269	260	529	305	64	91	4	41	2,159	21	15	15	30	8

Olympic Tournament All-Star Team (2006) • NHL All-Rookie Team (2006) • NHL First All-Star Team (2006, 2007, 2008, 2009) • Calder Memorial Trophy (2006) • World Championship All-Star Team (2006, 2008) • NHL All-Star Game (2007, 2008, 2009) • Hart Trophy (2008, 2009) • Lester B. Pearson Award (2008, 2009) • Art Ross Trophy (2008) • Maurice "Rocket" Richard Trophy (2008, 2009)

CAREER HIGHLIGHTS

First NHL Game: 10/5/05 (WSH 3 vs CBJ 2) First NHL Goal: 10/5/05 (WSH 3 vs CBJ 2, Leclaire) **First NHL Assist:** 10/7/05 (WSH 3 vs ATL 7)

Most Goals in a Game: 4 (2 times, last: 1/31/08, WSH 5 vs MTL 4)

Most Assists in a Game: 4 (1/15/10, WSH 6 vs TOR 1)

Most Points in a Game: 5 (4 times, last: 1/15/10, WSH 6 vs TOR 1, 1G-4A)

Most Shots in a Game: 15 (10/7/06, WSH 5 vs CAR 2) **Most PIM in a Game:** 20 (12/2/06, WSH 7 vs BUF 4) **Most Ice Time in a Game:** 30:09 (11/28/07, WSH 1 vs FLA 2)

Hat Tricks: 9 (last: 2/7/10, WSH 5 vs PIT 4 OT, 3G)

Multiple-Point Games: 156 | Multiple-Goal Games: 58

Longest Goal Streak: 7 (2/10/06-3/8/06, 8G)

Longest Assist Streak: 7 (2 times, last: 11/10/08-11/22/08, 10A)

Longest Point Streak: 13 (1/1/07-2/1/07, 8G-12A)

Penalty Shots: 1/6 Shootouts: 13/47

DID YOU KNOW?

Alex Ovechkin, Wayne Gretzky and Mario Lemieux are the only players in NHL history to record 200 goals and 200 assists in their first four seasons.

PLAYOFF CAREER HIGHLIGHTS

Most Goals in a Game: 3 (5/4/09, WSH 4 vs

PIT 3)

Most Assists in a Game: 3 (5/11/09, WSH 5 at

PIT 4 OT)

Most Points in a Game: 3 (3 times, last:

5/11/09, WSH 5 at PIT 4 OT, 3a)



The first player in more than a decade to win consecutive Hart Trophies (Dominik Hasek, 1997 and '98) and the first non-goaltender to do it since Wayne Gretzky won eight in a row (1980-87) ... The third-youngest player to win consecutive Hart Trophies, trailing only Gretzky and Bobby Orr ... Just the second player in league history to be named to the NHL First All-Star Team in each of his first four seasons in the league (MTL goalie Bill Durnan, 1944-47); could be the first to earn the honor in his first five years ... Has played in three NHL All-Star Games \dots Only Gretzky, Mike Bossy and Mario Lemieux scored more goals in their first five seasons than Ovechkin (269); those three, Peter Stastny and Dale Hawerchuk are the only players with more points in their first five seasons ... The only active player with four 50-goal seasons and just the fourth all-time to post four in his first five seasons (Bossy, Gretzky, Lemieux) ... Has four 100-point seasons, two more than the Capitals had in their first 30 seasons ... One of six players to record 100 points four times in his first five seasons (Gretzky, Lemieux, Hawerchuk, Stastny, Sidney Crosby) ... Joined Gretzky and Mario Lemieux as the only players to record 200 goals and 200 assists in their first four NHL seasons ... Already ranks third in career goal scoring for the Caps; ranks seventh in career points ... Has posted 39 more goals and 19 more points than any other NHLers since he entered the league ... Holds the Capitals record for career overtime goals (7) ... Has led the NHL in shots in five straight seasons, the only player to do so since the statistic was first tracked in 1967-68 ... Has had 33 games with 10 or more shots on goal in his career, more than any other active player.

2009-10

Led the NHL in points per game (1.51) and goals per game (0.69) ... Ranked tied for second in the NHL in points (109), three points off the lead, and third in goals (50), one off the lead, in 72 games ... Tied for sixth in the league in assists (59), second among wings ... Led all NHL forwards and was second behind teammate Jeff Schultz in plus/minus rating (+45), good for the second-best rating in Capitals history ... Led the league in shots (368) ... Led the league with 37 even-strength goals ... Led the team with 13 PPGs (tied for sixth in the NHL) and seven GWGs (tied for fourth) ... Had 65 points (26g-39a) and was +33 at home ... Led the league with 24 goals on the road ... His 40 goals and 80 points outside of his division were both tops in the NHL ... Led the team with 35 multiple-point games and 14 multiple-goal games ... Ranked 29th in the league with 185 hits; none of the other players in the top 30 finished among the top 67 scorers in the league ... Team was 40-8-8 when he had a point and 28-3-4 when he scored a goal ... Won the Capitals' Three Stars Award for the fourth straight year, earning a Rolex watch from Liljenguist & Beckstead Jewelers ... Scored seven goals against PIT, his most against any team ... Assisted on 15 of Nicklas Backstrom's goals and 15 of Mike Knuble's goals ... Eleven of his first 21 goals came in the first period, while 18 of the last 29 came in the third period ... Scored 14 goals in 13 October games (14q-9a) ... Began the season with three straight three-point games (10/1—10/6, 5g-4a, +6) ... Had a season-high 13 shots on goal 10/15

vs. SJ ... Had a five-point game (1g-4a) and established a career high for assists in a game 1/17 vs. TOR ... Scored his first career penalty shot goal on Ray Emery on 1/17 vs. PHI ... Had a five-game goal-scoring streak from 1/31—2/7 (8g), the team's longest of the season ... Posted his ninth career hat trick 2/7 vs. PIT to lead a comeback from a three-goal deficit and assisted on Mike Knuble's GWG ... Missed four games due to two separate suspensions (12/3—12/5, 3/16—3/18), six due to injury and most of three after being assessed game misconducts ... Represented Russia at the 2010 Olympics.

2008-09

Repeat winner of the Hart Trophy (player most valuable to his team), the Lester B. Pearson Award (most outstanding player by vote of his peers) and the Maurice "Rocket" Richard Trophy (most goals) ... Earned 115 of 133 first-place Hart Trophy votes ... Led the NHL in points per game (1.39) and finished second in points (110) ... Led the NHL in goals (56), even-strength goals (36), home goals (34), outsidethe-division goals (40) and empty-net goals (5) ... Set a Capitals record with 34 goals at home, improving on his mark of 32 from 2007-08 ... Second in the NHL in division goals (16) and tied for second in PPGs (19) and first goals of the game (9) ... Had 10 more goals than any other player; he was the only player with 50 or more goals ... Tied for third in the NHL in GWGs (10) and overtime goals (3) and was tied for fourth in road goals (22) ... Led the league with 46 power-play points, 59 points at home and 42 division points; second with 51 points on the road ... Took 528 shots, becoming only the second player in NHL history to take more than 500 shots in a single season (Esposito) ... Led the team and ranked ninth in the NHL with 243 hits ... Had the most assists of any non-center in the league ... Almost half of his goals (26 of 56) came in the third period or OT; led the NHL in thirdperiod goals (24) and points (45) ... NHL's First Star of the Month in November and Third Star in December ... NHL's First Star of the Week on 12/29 and Second Star of the Week on 11/17 ... Named the Sporting News' Player of the Year and its All-NHL team by a vote of league coaches and executives ... Named the D.C. Sportsman of the Year by the Greater Washington Sports Alliance for the second year in a row ... Won the Espo Award as the most valuable player in the league from Phil Esposito on NHL Home Ice ... Won the Kharlamov Trophy for the fourth year in a row as the top Russian player in the NHL ... Named the MVP and Best Player for the second straight year by The Hockey News ... USA Today's Clutch Scorer for the third time; voted MVP by a panel of reporters assembled by the paper ... Was nominated for two ESPYs (Best NHL Player, Best Play) ... Named to his third straight NHL All-Star Game; won the Breakaway Challenge and had a goal and two assists in the 2009 NHL All-Star Game ... Won the Capitals' Three Stars Award for the fourth straight year, earning a Rolex watch from Liljenquist & Beckstead Jewelers ... He and teammate Mike Green (31 goals) led the league for the second straight year









Alex Ovechkin has quickly become the most dynamic athlete in Washington, D.C. Left to right: he hit a hole-in-one at a team golf outing; met Nationals star Ryan Zimmerman; rode the Superman roller coaster at Six Flags at a team season-ticket holder event; and graced the cover of ESPN The Magazine.



in goal scoring overall and by a defenseman ... Ranked second on the team and first among NHL forwards with 23:00 of ice time per game ... Team was 31-5-4 when he scored a goal and 42-13-6 when he tallied a point ... Scored 46 of his 56 goals in Capitals victories ... Posted 31 multiple-point games, 13 multiple-goal games and 11 multiple-assist games ... Had 11 games where he took 10 or more shots, highlighted by a 13-shot and two-goal performance 12/23 at NYR ... Missed two games (10/28-11/1) while visiting his ailing grandfather in Russia ... Enjoyed the second best month of his career in November, with 11 goals and 25 points in 15 games ... Scored at least one goal and two points in five straight games from 11/10—11/19 (6q-9a) ... Had three streaks of 10 consecutive games with a point (11/10—11/28, 11g-11a; 1/27—2/18, 11g-5a; 2/22—3/14, 7g-7a) ... Second in the NHL with three hat tricks (11/26 vs. ATL, 2/1 vs. OTT and 2/15 at FLA) ... Scored the team's first goal 13 times and the game's first goal nine times ... Had 105 points in his last 70 games, with points in 57 of those games; had 42-33-75 in his last 53 games ... Recorded eight more points than any other player after the All-Star Game (51; Evgeni Malkin and Sidney Crosby each had 43) ... Had points in 20 of his last 22 games (14q-21a), including his third 10-game point streak of the season ... Posted seven multiple-point games in the season's last 10 outings (7g-13a) ... Registered three assists vs. CAR (11/6) as the Caps won 3-2 ... Scored a goal with one second left in regulation to force overtime on 11/15 at NJ ... Recorded his first four-point game of the season on 11/19 at ANA (1g-3a) ... Had a hat trick and four points (3g-1a) 11/26 vs. ATL; also had four points (2g-2a) 3/27 vs. TB ... Scored the GWG with 11 seconds left in overtime on 12/16 at NYI ... Had two goals and one assist to help the Caps erase a four-goal deficit to win in OT on 12/23 at NYR ... Recorded back-to-back GWGs from 12/26—12/28 and 2/14—2/15 ... Scored his first shorthanded goal since 2005-06 on 1/3 vs. NYR ... Scored his second overtime goal of the season at NYI (1/19) ... Had his second and third hat trick in February: 2/1 vs. OTT (3g) and 2/15 at FLA (3g) ... Recorded his 200th career goal 2/5 vs. LA ... Appeared in his 300th NHL game 2/15 at FLA ... Posted his 400th career point 3/17 at FLA ... Scored his 50th goal in a 5-2 win on 3/19 at TB ... Recorded his 200th career assist 4/7 at ATL ... Led the team in goals (11) and points (21) in 14 playoff games ... Through two rounds of the playoffs, led the NHL in points (tied), shots (90) and plus/minus (+10) ... Ranked second in goals through two rounds and finished the playoffs tied for fourth in goals ... Had six points (3g-3a) in five games when the Caps faced elimination ... Had 13 shots and two assists in Game 1 of the ECQF vs. NYR (4/15) ... Recorded his first career playoff hat trick in Game 2 of the ECSF vs. PIT (3g, 5/4), the first playoff hat trick for a Cap in 85 games, since 4/26/93 (Al lafrate) ... Had back-to-back three-point games vs. PIT in Games 5 (2g-1a, 5/9) and 6 (3a, 5/11).

2007-08

Won the Hart Trophy and the Lester B. Pearson Award ... The first Capital to win either award ... The second Russian to win either award (Sergei Fedorov, 1994) ... The first player in history to win the Hart Trophy, the Pearson Award, the Art Ross Trophy (most points) and the Maurice "Rocket" Richard Trophy all in one season \dots Led the NHL in points (112), goals (65), PPGs (22) and GWGs (11), all of which were career highs ... Also led the league in shots (446), which was a career high at the time ... Named the D.C. Sportsman of the Year by the Greater Washington Sports Alliance ... His 65 goals set an NHL record for goals by a left wing, breaking Luc Robitaille's mark of 63 (1992-93), and were more than any active player has ever scored besides Teemu Selanne (76, 1992-93) ... The first player since 1996 to reach 60 goals; one of only 12 players all-time to score 65 or more goals ... Set Capitals single-season records for goals and shots; tied the Capitals record for PPGs ... Scored a higher percentage of his team's goals than any other player (27.3%) and had a hand in more of his team's goals than any other player (47.1%) ... Earned 128 of 134 first-place votes in the Hart Trophy balloting ... Finished eighth in voting for the Lady Byng Trophy as the league's most gentlemanly player ... The NHL's First Star for the months of January and March; a five-time selection as one of the Three Stars of the week ... Selected for his second straight NHL All-Star Game and became the first Capitals player to score two goals in an All-Star Game ... Won the Capitals' Three Stars Award for the third straight year, earning a Rolex watch from Liljenquist & Beckstead Jewelers ... Won the Kharlamov Trophy as the top Russian player in the NHL for the third straight year ... Earned the Espo Award for the league's most valuable player from Phil Esposito on XM Radio's NHL Home Ice ... Named "Monster of the Year" by TSN's Pierre McGuire ... Selected as the MVP and best player by The Hockey News ... Named the top Clutch Scorer by USA Today and unanimous selection as MVP by the paper's panel ... Voted The Sporting News Player of the Year, earning 250 of a possible 287 votes from fellow players ... Named a Sporting News All-Star ... Was nominated for an ESPY as the Best NHL Player ... Scored more goals than the top two goal scorers on 19 of the 30 teams in the league and tied with two other teams ... He and Mike Green became the first teammates to lead the league in goal scoring overall and by a defenseman, respectively, since Hall of Famers Mario Lemieux and Paul Coffey in 1988-89 ... Ranked third on the team and third among NHL forwards with 23:06 of ice time per game ... Tied for seventh in the league with a +28 rating ... Ranked ninth in the NHL in both hits (220) and takeaways (68) ... Shared the NHL lead with three hat tricks; had two of the league's four four-goal games all season ... Had three five-point games, a new career high ... His shot total was the second-highest in NHL history at the time... Scoring totals improved as the game progressed: 31 points in the first period, 37 in the second, 40 in the third and four in OT ... One of four Capitals









Left to right: Ovechkin has launched his own clothing line; he received the key to the city from Washington, D.C., mayor Adrian Fenty the day after winning his first MVP award; he and teammate Nicklas Backstrom met LeBron James; and he drove a Zamboni in New York to celebrate the launch of the NHL 2K10 video game.



to play all 82 games ... Scored the team's first goal 19 times and the game's first goal nine times ... Team went 28-15-4 when he scored a goal and 36-22-5 when he had a point ... Registered points in each of the first six games of the season (10/5—10/18) ... Scored his 100th career goal 10/12 at NYR ... Had four straight multiple-point games 10/24-10/29, with nine points (4g-5a) in that time ... Enjoyed his season-long nine-game point streak from 11/8—11/26 (8g-3a) ... Registered his 1,000th career shot on goal 12/14 vs. BUF ... Skated in his 200th NHL game 12/26 vs. TB ... Posted his first career four-goal and five-point game 12/29 at OTT ... Scored his 30th goal 12/29 at OTT, joining Ilya Kovalchuk as the only players this decade to reach 30 goals before the end of December ... Scored in 23 of the Caps' 42 games after the New Year, and Washington went 19-3-1 in those games ... Signed a new 13-year contract, the longest in Capitals history, on 1/10 ... Had goals in six straight games from 1/13—1/23 (7g), the first six games after he signed his new contract ... Scored four goals, including the OT winner, and added an assist 1/31 vs. MTL ... Had 60 points (33g-27a) in 39 games after signing his new contract ... Had 34 points (19g-15a) in his last 21 home games ... Had 41 goals in his last 47 games and 51 goals in 61 games under Bruce Boudreau ... Posted 10 multiplepoint games in the season's last 17 outings (17g-12a) ... Enjoyed the best month of his career in March, with 14 goals and 26 points in 15 games ... Had a natural hat trick in the first period, added two assists and was +3 vs. BOS (3/3) ... Recorded his 300th career point 3/18 at NSH in his 237th game, the fastest to the milestone since Peter Forsberg ... Spearheaded the Capitals' comeback 3/21 at ATL with four points (2g-2a), including his 60th goal of the season ... Scored two goals, including the GWG in the third period, 4/3 vs. TB ... Led the team with nine points and shared the team lead with four goals in the playoffs ... Scored two GWGs, tied for the club record in a playoff series ... Finished tied for second in the NHL in first-round scoring ... Had a team-high and first-round league-high 37 shots on goal ... Posted four multiple-point games in the playoffs ... Three of his four goals came in the third period ... Made his playoff debut and had two points (1g-1a), including the GWG, in Game 1 of the ECQF vs. PHI (4/11) ... Had three goals and four points in Games 6 and 7 combined, with nine shots on goal in each game ... Won a gold medal with Russia at the World Championship ... Named to the World Championship all-tournament team.

2006-07

A member of the NHL First All-Star Team for the second straight year ... Voted a starter in the All-Star Game, the first Capital in the starting lineup since Rod Langway in 1986 ... Won the Kharlamov Trophy as the top Russian-born player in the NHL for the second year in a row ... Led the Capitals in goals (46), assists (46), points (92), GWGs (8) and shots (392) ... Finished fourth in the league in goals, tied for ninth in PPGs (16) and tied for seventh in GWGs ... Recorded the seventhhighest point total in Capitals history and tied for the 10th-best single-season goal total ... Led the NHL in shots for the second year in a row, the first player to do so in back-to-back seasons since Pavel Bure (1999-00 and '00-01) ... The only Capital to appear in all 82 games ... Led Caps forwards and ranked tied for 10th among NHL forwards with 21:23 of average ice time ... Ranked sixth among league forwards with 5:31 of power play ice time per game ... Won the Capitals' Three Stars Award, earning a Rolex watch from Liljenguist & Beckstead Jewelers ... Was named the NHL's Third Star of the week 12/11 ... Led the team and ranked ninth among NHL forwards with 184 hits ... Led the team with 27 multiple-point games. nine multiple-goal games and 10 multiple-assist games ... Scored 25 goals against division foes, the most of any player in the NHL ... Tied for the league lead with 26 goals on the road ... Scored 30 even-strength goals, tied for second in the NHL and just one behind leader Vincent Lecavalier ... Scored 19.7% of the Capitals' goals, second in the league behind only Lecavalier (21.4%) ... Had 20 more even-strength

points than any other Capital (30g-25a) ... One of nine players to lead his team in both goals and assists (Shane Doan, Martin Havlat, Dany Heatley, Marian Hossa, Jaromir Jagr, Olli Jokinen, Joe Sakic, Mats Sundin) ... His eight GWGs were the most by a Capital since 2002-03 (Jagr, nine) ... Scored the Capitals' first goal 14 times and the game's first goal six times ... Was named to the All-Monster Team by TSN's Pierre McGuire ... Had nine goals in eight games vs. ATL and six goals in four games vs. PHI ... 23 players assisted on his 46 goals ... Had at least two shots on goal in all 82 games ... Took 17.1% of the Capitals' shots on goal, tops in the league ... Had 12 points (5q-7a) in the last minute of a period, tied for the NHL lead ... Scored his first two goals of the year and had a career-high 15 shots on goal 10/7 vs. CAR ... Had goals in four straight games from 10/19—10/27 (4g-2a) ... Strung together four straight multiple-point games from 10/30—11/6 (4g-4a) ... Posted 23 points in December, his best offensive month of the season (9g-14a) ... Had 18 points in an eight-game scoring streak from 12/2—12/19 (7g-11a, +7 in that time) ... Matched a career high with three assists 12/6 vs. OTT ... Recorded his second career hat trick, scoring all three Capitals goals in a 3-2 OT win 12/15 at ATL ... His goal six seconds into OT at ATL (12/15) matched the fastest overtime goal in league history ... Finished 2006 with 54 goals in the calendar year, five more than any other player ... Recorded points in each of the first 13 games of 2007, his career-best point-scoring streak and the fourth-longest in the NHL on the year (1/1-2/1, 8g-12a) ... Tied a career-best with a +3 rating 2/8 vs. LA (0g-1a) ... Had a season-high four points (matching a career best) 2/27 vs. FLA (2g-2a) ... Scored back-to-back game-winning goals 4/3 vs. FLA and 4/4 at ATL ... Represented Russia in the World Championship in Moscow.

2005-06

Won the Calder Memorial Trophy, earning 124 of a possible 129 first-place votes in the balloting ... Named to the NHL First All-Star Team, the first rookie to earn that honor since Teemu Selanne in 1992-93 ... Named to the NHL All-Rookie Team ... Just the second NHL rookie in history to record 50 goals and 100 points, joining Teemu Selanne (1992-93) ... Set Capitals rookie records for goals (52), assists (54), points (106), PPGs (21) and shots (425) ... Set the NHL rookie record for shots (425) ... Led all NHL rookies in goals, points, PPGs, SHGs (tied, 3), power-play assists (tied, 31), power-play points (52) and shots ... Finished third in the league in points, tied for third in goals, sixth in PPGs, second in power-play points and first in shots ... Finished with the second-best single-season point total in Capitals history, tied for the third-best goal total and the second-best PPG total ... Was a finalist for the Lester B. Pearson Award (outstanding player as voted by the NHL Players Association) and two ESPY Awards (Best Breakthrough Athlete, Best Hockey Player) ... Won the Valery Kharlamov Trophy as the best Russian player in the NHL ... Won USA Today's Clutch Scoring Award ... Was named the league's best rookie by numerous media outlets, including The Hockey News, TSN, The Sporting News, Sports Illustrated and XM Radio ... Had the most points of any Russian-born rookie in history or any rookie left wing in history ... The only NHL player who had more than twice as many goals or shots than any teammate ... Scored 52 of the Capitals' 230 goals (an NHL-best 22.6%); had a hand in 106 of 230 (46.1%) ... Had a hand in 52 of Washington's 72 PPGs (72.2%) ... Recorded points in 65 of 81 games, and more than one point in 31 ... Scored a goal against every Eastern Conference team and 22 of the Capitals' 24 opponents, the most teams any NHL rookie has ever scored upon (Teemu Selanne scored on 21 teams in 1992-93) ... Scored five goals in six games at 2006 Olympics and was the lone member of the All-Tournament Team whose team didn't win a medal ... Was named NHL Offensive Player of the Month and Rookie of the Month for January, just the third player to earn both honors (Jim Carey, March 1995; Teemu Selanne, January 1993) ... Was named NHL Offensive Player of the Week twice (weeks ending 1/1 and 1/22), the only rookie to earn that



honor all season ... NHL Rookie of the Month for December ... Enjoyed his best month of the season with 24 points (11g-13a) in 15 games in March (had been January, 11q-10a in 14 games) ... Led the team and ranked second among NHL rookies with 172 hits ... Ranked 14th in the league (seventh among forwards) in hits ... Second on the team and first among rookie forwards in the NHL with 21:37 average ice time per game ... Tied for second in the league with six shootout goals (in 13 attempts); shared the league lead with three shootout-deciding goals ... Led or shared the team lead in shots 53 times, including 11 straight games (10/26— 11/19) ... Had six games with 10 or more shots on goal, including one game with 12 (4/7 vs. CAR) and one game with 13 (vs. TB 3/23) ... Scored Washington's first goal 19 times and the game's first goal an NHL-high 12 times ... He scored to give the Capitals the lead 22 times, more than any other player in the league; 10 more of his goals tied the score ... Scored two overtime goals among his five GWGs ... Set a Caps rookie record with a seven-game goal-scoring streak (2/10—3/8, 8g-5a); also had a six-game stretch from 12/22-1/1 (6g-6a) ... Set a Capitals rookie record with an 11-game point-scoring streak (3/18-4/7, 5g-12a) ... Had points in each of the last five games of the season (4/10-4/18, 4q-3a) and 16 of the last 17 games (3/18-4/18, 9g-15a) ... Had an eight-game point-scoring streak from 1/6-1/21 (9g-7a) ... Had back-to-back two-goal games twice (11/6-11/8 and 1/13-1/16) ... The first Capital ever to record a point in each of his first eight NHL games (breaking the record of four by Milan Novy in 1982 and Ryan Walter in 1978) ... Held the longest point-scoring streak to start an NHL career (eight games) since BOS's Dmitri Kvartalnov (14 games, 10/8/92-11/12/92, 12g-10a) ... Had a career-best four points twice (12/3 vs. NYR and 12/22 at ATL) ... Had eight games with three-plus points ... Became the first Capital ever to score two goals in his NHL debut vs. CBJ (10/5) ... Was the first No. 1 overall pick to score two goals in his debut ... Scored the first shootout goal in Capitals history vs. TB (10/16) ... Scored two goals, including his first SHG, at TB (10/28) ... Had two goals in each game of a home-and-home series with TOR (11/6-11/8) ... Recorded his first career hat trick at ANA (1/13), scoring all three goals including the OT winner ... Had a three-point game at PHX (1/16, 2g-1a), including a highlight-reel goal from his back that was viewed more than 100,000 times in the next week on WashingtonCaps.com and was named XM Radio's goal of the year ... Scored a goal and two assists and had 10 shots on goal vs. PIT (3/8) ... Had three points (2g-1a), 13 shots on goal and a +2 rating at TB (3/23) ... Scored his 50th goal of the season at Atlanta (4/13), just one game after recording his 100th point of the season - a game-winning overtime goal - at Boston (4/10).

European Career

Played 152 games in four seasons with Dynamo Moscow of the Russian Super League, totaling 68 points (36g-32a). 2004-05: Appeared in 37 games for Dynamo Moscow, during which he tallied 26 points (13g-13a) ... Despite missing 23 games while competing in international tournaments or recovering from injury, ranked seventh on the team in points, fifth in goals and sixth in assists ... Played in 10 playoff games, posting two goals and four assists ... Tied for third on the team in playoff scoring ... Helped lead Dynamo to the championship of the Russian Super League. 2003-04: Played in 53 games for Dynamo, notching 24 points (13g-11a) ... Led the team with 13 goals. 2002-03: Recorded 15 points (8g-7a) in 40 games for Dynamo ... Appeared in five playoff games. 2001-02: Played 22 games in his rookie year for Dynamo Moscow as a 16-year-old, posting four points (2g-2a) ... Played 19 games for Dynamo-2 in the Russia-3 league, where he recorded 26 points (18q-8a).

International

Has extensive experience representing Russia in international competition, appearing

in three World Junior Championships (2003, 2004, 2005), five World Championships (2004, 2005, 2006, 2007, 2008), the World Cup of Hockey (2004) and the 2006 and 2010 Olympics. **2010:** Recorded four points (2q-2a) in four games for Russia at the 2010 Olympics ... His hit on Jaromir Jagr set up Russia's GWG in the guarterfinal vs. Czech Republic ... Participated in the Closing Ceremonies. 2008: Led Russia to its first World Championship gold medal since 1993, recording 12 points (6q-6a) in nine games ... Named to the all-tournament team ... Finished tied for second in the tournament in goals and tied for sixth in points ... Ranked tied for fourth in the tournament with a +11 rating, only on the ice for two even-strength goals against in nine games. 2007: Registered one goal and two assists in eight games to help Russia secure the bronze medal at the World Championship in Moscow. 2006: Named to the all-tournament teams at the Olympics in Torino, Italy, and the World Championship in Latvia ... Led Russia to a fourth-place finish at the Olympics with a team-high five goals in eight games ... Team finished fifth at the World Championship ... Finished second in goals (6) and tied for fifth in points (9) at the World Championship ... Had a hat trick against Kazakhstan (5/6). 2005: Led the team in goals (5), points (8) and GWGs (2) at the World Championship in Austria ... Was named the top forward at the 2005 World Junior Championship in North Dakota ... Led Russia in goals (7) and points (11) and earned a silver medal in that tournament. 2004: Recorded seven points (5g-2a) in six games at the 2004 World Junior Championship in Finland ... Made his World Championship debut, recording two points (1q-1a) in six games ... Scored one goal in two World Cup of Hockey games. 2003: Made his World Junior Championship debut as a 17-year-old, recording six goals and one assist in six games ... Helped lead Russia to a gold medal in Halifax, Nova Scotia. 2002: Posted 14 goals and four assists (18 points) in eight games to lead Russia to the World Under-18 Championship.


NHL Transactions

Selected by Washington in the first round, first overall, in 2004 Entry Draft.

Personal

Supports Athletes Against Autism ... Joined Right To Play as an athlete ambassador in September 2006 ... Purchases eight season tickets to Capitals home games and donates them to soldiers and needy children as part of Ovi's Crazy 8s program ... Launched his own designer streetwear clothing line with CCM and designer Roger Edwards, 6/11/08 ... Received the key to the city from Washington, D.C., mayor Adrian M. Fenty on 6/13/08, the day after he won the Hart Trophy ... Has appeared on the cover of The Hockey News 11 times (including special issues) and the cover of The Washington Post Magazine once ... Cover athlete on 2K Sports' NHL 2K10 game ... Celebrated the launch of that game by driving a Zamboni down Sixth Avenue to the NHL Store in New York (9/9/09) ... Cover athlete on EA Sports' NHL 07 video game and the Russian edition of NHL 09 ... Threw out the first pitch at the Washington Nationals game on 9/27/06 ... Honorary chair of the Caps Care Classic on 10/2/06, Washington's annual charity golf tournament, where he hit a hole in one while taking practice shots on the par 3, 160-yard fourth hole at the Springfield Golf & Country Club ... Celebrated his 22nd birthday by leading a beautification project at Shaw Junior High School in Washington, D.C., on 9/18/07 ... For his 23rd birthday, he hosted the Ovi's Crazy Eights Skills Session for nearly 100 house league youth hockey players at Kettler Capitals Iceplex ... Was featured as the FOX News Sunday Power Player of the Week by Chris Wallace on 4/13/08 ... Participated in the Closing Ceremonies at the 2010 Winter Olympics ... His mother, Tatiana, won two Olympic gold medals in basketball (1976 and 1980) ... Father, Mikhail, is a former professional soccer player ... Spends his summers in Moscow ... Enjoys vacationing in Turkey ... Idolized former Soviet great Alexander Maltsev while growing up ... Listens to hip hop, R&B and techno/dance music ... Favorite American movie is Gladiator ... Likes playing video games in his spare time ... Lists basketball as his favorite sport other than hockey ... Lists pasta and sushi as his favorite foods.





MATHIEU PERREAULT

MA-tyew pair-OH

Center • Height: 5'10" • Weight: 174 • Shoots: Left

Born: Jan. 5, 1988 (Drummondville, Quebec)

Drafted: Washington's sixth-round choice, 177th overall, in the 2006 Entry Draft



vs. t	ne NF	1L			
	GP	G	ΑF	ts	PIM
ATL	1	0	0	0	0
BUF	1	0	0	0	0
CGY	1	1	0	1	0
CAR	2	0	1	1	2
FLA	3	1	0	1	0
MIN	1	0	1	1	0
MTL	2	0	1	1	2
NJ	2	1	2	3	0
NYI	1	0	0	0	0
NYR	1	0	0	0	0
OTT	2	1	0	1	2
PHI	1	0	0	0	0

ve the NHI

ΤB

TOR

CAREE	R STATISTICS	S	Reg	ular S	eas	on							Pla	yoffs	3		
Year	Team	League	GP	G	A	Pts	PIM	+/-	PP	SH	GW	S	GP	G	A	Pts	PIM
2004-05	Magog	QAAA	41	25	47	72	68	-	-	-	-	-	9	5	10	15	12
2005-06	Acadie-Bathurst	QMJHL	62	18	34	52	42	-	-	-	-	-	17	10	11	21	8
2006-07	Acadie-Bathurst	QMJHL	67	41	78	119	80	-	-	-	-	-	12	6	8	14	8
2007-08	Acadie-Bathurst	QMJHL	65	34	*80	*114	61	-	_	_	-	-	12	3	19	22	6
	Hershey	AHL	-	-	-	-	-	-	_	_	-	-	3	0	0	0	0
2008-09	Hershey	AHL	77	11	39	50	36	-	_	_	-	-	21	2	6	8	8
2009-10	CAPITALS	NHL	21	4	5	9	6	4	1	0	0	27	-	-	-	-	-
	Hershey	AHL	56	16	34	50	34	-	_	_	-	-	-	-	-	_	_
NHL/CAF	PITALS TOTALS		21	4	5	9	6	4	1	0	0	27	-	-	-	-	-

QMJHL First All-Star Team (2007) • QMJHL Player of the Year (2007) • QMJHL Second All-Star Team (2008) • Canadian Major Junior Second All-Star Team (2008)

CAREER HIGHLIGHTS

First NHL Game: 11/4/09 (WSH 2 at NJ 3)

First NHL Goal: 11/7/09 (WSH 7 vs FLA 4, Clemmensen)

First NHL Assist: 11/4/09 (WSH 2 at NJ 3)

Most Goals in a Game: 1 (4 times, last: 3/30/10, WSH 4 vs OTT 5 OT)

Most Assists in a Game: 2 (11/4/09, WSH 2 at NJ 3) **Most Points in a Game:** 2 (11/4/09, WSH 2 at NJ 3, 2A) **Most Shots in a Game:** 4 (11/14/09, WSH 2 at NJ 5)

Most PIM in a Game: 2 (3 times, last: 3/30/10, WSH 4 vs OTT 5 OT)

Longest Goal Streak: 2 (3/28/10-3/30/10, 2G)

Longest Point Streak: 2 (2 times, last: 3/28/10-3/30/10, 2G)

Penalty Shots: None Shootouts: 0/3

DID YOU KNOW?

Mathieu Perreault had two assists in his NHL debut, the first multiple-point game for a Capital in his first game since Alex Ovechkin in 2005-06.



MATHIEU PERREAULT

2009-10

Played in 21 games for WSH in two separate recalls from the Hershey Bears (AHL) ... Team was 13-4-4 when he was in the lineup ... Played in 18 games in his first recall and three games in his second ... Had two assists in his NHL debut on 11/4 at NJ ... Scored his first NHL goal 11/7 vs. FLA ... Had two goals, four assists and was +6 in his first eight NHL games ... Tallied one goal and took four shots 11/14 at NJ ... Skated a season-high 14:56 in an 8-2 win at PHI (12/5) ... Had one goal on 3/28 vs. CGY and 3/30 vs. OTT in his second recall ... Skated in 56 games for Hershey and was one of seven players to reach 50 points (16g-34a) ... Scored 13 goals at home ... Tallied seven PPGs and two GWGs ... Had nine goals in three games: two goals vs. Syracuse (12/26); three goals vs. Wilkes-Barre/Scranton (2/7); and four goals vs. Bridgeport (2/27).

Career

2008-09: Skated in 77 games for Hershey (AHL) and led club rookies in points (50) and assists (39) ... Third among rookies with 11 goals ... Had nine multiple-point games ... Began his professional career with at least a point in five straight games (2g-4a) ... Scored a goal in his first professional game at Wilkes-Barre/Scranton (10/8) ... Had two assists in his second professional game at Norfolk (10/10) ... Tallied at least a point in seven straight games from 11/14—11/28 (1g-9a) ... Registered at least a point in five straight games from 2/21—3/1 (1g-6a), which included three assists against Providence (3/1) ... Played in 21 out of 22 Calder Cup playoff games and had eight points (2g-6a) as Hershey won the Calder Cup ... Both of his goals and two of his assists came in the opening round against Philadelphia.

Junior Career

2007-08: Played in 65 games for Acadie-Bathurst (QMJHL) and led the league in points (114) and assists (80) ... Third on the team with 34 goals ... Tied for fifth in the league and third among forwards at +33 ... Won the Jean Beliveau Trophy as the league's leading scorer ... A second-team QMJHL All-Star and second-team CHL All-Star ... Member of the QMJHL team in the ADT Canada-Russia Challenge ... Named QMJHL Offensive Player of the Week twice (11/4 and 2/10) ... Established a team record with a 27-game point streak (11/28-2/15), the longest streak of the year in the QMJHL ... Honored as the Offensive Player of the Month in March ... Played in 12 playoff games, scoring three goals and recording 19 assists ... Made his professional debut in the Calder Cup playoffs, playing three games for Hershey. 2006-07: Appeared in 67 games with Acadie-Bathurst and won the Michel-Briere Trophy as the most valuable player in the QMJHL ... Ranked third in the league in points (119) and second in assists (78) ... Scored nine SHGs, tying for the league lead ... Second on his team in goals (41) and plus/minus (+28) ... A QMJHL First All-Star Team selection ... Represented the QMJHL in the ADT Canada-Russia Challenge ... Named QMJHL Offensive Player of the Week for the week ending 9/24 ... Awarded Offensive Player of the Month in November ... Played in 12 playoff games, recording 14 points. 2005-06: Skated in 62 games for Acadie-Bathurst ... Notched 52 points (18q-34a) ... Tied for fourth among QMJHL rookies in points ... Ranked fourth among rookies in assists ... Played in 17 playoff games and recorded 21 points ... Led all rookies and tied for ninth overall in playoff scoring.

NHL Transactions

Selected by Washington in the sixth round, 177th overall, in the 2006 Entry Draft.

Personal

Enjoys golfing ... If he weren't playing hockey, he would pursue a teaching career.





TOM POT

POH-tee

Defense • Height: 6'3" • Weight: 205 • Shoots: Left

Born: March 22, 1977 (Worcester, Mass.) Acquired: Signed as a free agent, July 1, 2007



vs. the NHL												
	GP	G	ΑI	Pts	PIM							
ANA	22	2	5	7	28							
ATL	38	2	12	14	22							
BOS	30	2	15	17	14							
BUF	28	3	9	12	26							
CGY	23	4	3	7	12							
CAR	37	1	9	10	22							
CHI	20	1	9	19	8							
COL	24	0	5	5	22							
CBJ	15	1	6	7	10							
DAL	17	4	6	10	13							
DET	21	1	6	7	24							
EDM	5	0	4	4	4							
FLA	38	3	10	13	28							
LA	20	3	7	10	14							
MIN	11	2	3	5	6							
MTL	31	1	6	7	35							
NSH	23	3	4	7	12							
NJ	38	4	7	11	22							
NYI	34	4	13	17	20							
NYR	21	2	7	9	16							
OTT	33	2	12	14	16							
PHI	43	1	17	18	20							
PHX	18	3	5	8	14							
PIT	39	3	16	19	40							
SJ	22	3	8	11	18							
STL	21	1	6	7	20							
TB	41	5	13	18	40							
TOR	33	3	11	14	26							
VAN	23	1	6	7	14							
WSH	18	2	11	13	10							

Playoffs vs. the NHL

	GP	G	ΑF	'ts	PIM
BUF	5	0	3	3	6
DAL	15	0	4	4	4
NJ	4	0	0	0	2
NYR	7	2	4	6	2
PHI	7	0	1	1	8
PIT	7	0	1	1	2

CAREE	R STATISTIC	S	Reg	ular S	eas	on	n						Playoffs							
Year	Team	League	GP	G	Α	Pts	PIM	+/-	PP	SH	GW	S	GP	G	Α	Pts	PIM			
1996-97	Boston Univ.	H-East	38	4	17	21	54	-	-	-	-	-	-	-	-	-	-			
	United States	WJC	6	0	3	3	0	-	-	-	-	-	-	-	-	-	-			
1997-98	Boston Univ.	H-East	38	13	29	42	60	-	-	-	-	-	-	-	-	-	-			
	United States	WJC	6	1	2	3	4	-	-	-	-	-	-	-	-	-	-			
1998-99	Edmonton	NHL	73	5	16	21	42	10	2	0	3	94	4	0	1	1	2			
1999-00	Edmonton	NHL	76	9	26	35	65	8	2	1	1	125	5	0	1	1	0			
2000-01	Edmonton	NHL	81	12	20	32	60	-4	6	0	3	161	6	0	2	2	2			
2001-02	Edmonton	NHL	55	1	16	17	42	-6	1	0	0	100	-	-	-	-	-			
	NY Rangers	NHL	11	1	7	8	2	-4	1	0	1	9	-	-	-	-	-			
	United States	Olympics	6	0	1	1	4	-	-	-	-	-	-	-	-	-	-			
2002-03	NY Rangers	NHL	80	11	37	48	58	-6	3	0	2	148	-	-	-	-	-			
2003-04	NY Rangers	NHL	67	10	14	24	47	-1	4	0	5	124	-	-	-	-	-			
2004-05		Did Not P	lay																	
2005-06	NY Rangers	NHL	73	3	20	23	70	16	2	0	2	122	4	0	0	0	2			
2006-07	NY Islanders	NHL	78	6	38	44	74	-1	6	0	1	134	5	0	3	3	6			
2007-08	CAPITALS	NHL	71	2	27	29	46	9	0	0	0	99	7	0	1	1	8			
2008-09	CAPITALS	NHL	52	3	10	13	28	3	0	0	1	48	14	2	5	7	4			
2009-10	CAPITALS	NHL	70	4	20	24	42	26	2	0	0	69	-	-	-	-	_			
CAPITALS	TOTALS		193	9	57	66	116	38	2	0	1	216	21	2	6	8	12			
NHL TOTA	LS		787	67	251	318	578	50	29	1	19	12 33	45	2	13	15	24			

NCAA Championship All-Tournament Team (1997) • Hockey East First All-Star Team (1998) • NCAA East First All-American Team (1998) • NHL All-Rookie Team (1999) • Played in NHL All-Star Game (2003)

CAREER HIGHLIGHTS

First NHL Game: 10/10/98 (EDM 1 vs LA 2) First NHL Goal: 11/18/98 (EDM 2 vs DET 6, Osgood) **First NHL Assist:** 11/29/98 (EDM 2 vs CHI 3) Most Goals in a Game: 2 (11/29/02, NYR 3 at DAL 3) Most Assists in a Game: 4 (2/19/04, NYR 6 vs NYI 2) Most Points in a Game: 4 (2/19/04, NYR 6 vs NYI 2, 0G-4A) **Most Shots in a Game:** 9 (10/13/00, EDM 3 vs BUF 2)

Most PIM in a Game: 6 (6 times, last: 3/14/09, WSH 5 vs CAR 4 SO) Multiple-Point Games: 49 (last: 2/2/10, WSH 4 at BOS 1, 2A) Longest Goal Streak: 2 (3 times, last: 12/29/03-12/30/03, 2G) Longest Assist Streak: 4 (5 times, last: 2/26/08-3/3/08, 6A) Longest Point Streak: 6 (2 times, last: 11/21/02-12/1/02, 4G-5A)

Penalty Shots: None Shootouts: 0/3

PLAYOFF HIGHLIGHTS

Most Goals in a Game: 1 (4/26/09, WSH 5 at NYR 3) Most Assists in a Game: 3 (4/26/09, WSH 5 at NYR 3) Most Points in a Game: 4 (4/26/09, WSH 5 at NYR 3, 1G-3A)

DID YOU KNOW?

Tom Poti had a four-point game (1g-3a) against his former team as the Capitals faced elimination in Game 6 at NYR (4/26/09).



TOM POTI

2009-10

Played in 70 games and tallied 24 points (4g-20a) ... Team was 13-3-4 when he recorded a point ... Had 13 points (3g-10a) in the third period ... All four of his goals and 13 assists came in his final 39 games ... Ranked fifth among NHL defensemen and third among team defensemen with a career-high +26 rating ... Led the team with an average 3:36 shorthanded TOI and was third with an overall average of 21:24 TOI per game ... Second on the team with 121 blocked shots and second among team defensemen with 35 takeaways ... Registered an assist and a +2 rating in the season opener at BOS (10/1) ... Had a +1 rating in six straight games from 10/15—10/29 ... Dished out an assist and was +3 vs. FLA (11/7) ... Had two assists 12/5 at PHI ... Recorded points (1g-6a) in five straight games from 12/30—1/9, which included one goal and two assists at ATL (1/9) ... Registered a +10 rating in six games from 1/23—2/2 ... Was +4 and had two assists at BOS (2/2).

Career

2008-09: Third on the team in average ice time (21:08) in 52 games ... Led the team in ice time 11 times ... Led the team and ranked fifth in the NHL with 4:22 of shorthanded ice time per game ... Finished tied for third among defensemen in scoring despite missing 27 games due to injury ... Team was 11-2-0 when he had a point ... Caps went 32-13-6 with him in the lineup ... All three of his goals came in the first period ... Had seven of his 10 assists in the second period ... Recorded 10 of his 13 points at Verizon Center (2g-8a) ... Scored the GWG on 11/8 vs. NYR ... Played his 700th NHL game on 2/24 vs. PHI ... Had seven blocked shots 3/17 at FLA, the most in a game by a Capital all season ... Played in all 14 Stanley Cup playoff games and had seven points (2g-5a) ... Played more than 20 minutes in 10 playoff games ... Enjoyed the best offensive round of his playoff career (2g-4a) and his first series victory in the ECQF against NYR ... Had four points (1g-3a) in Game 6 at NYR (4/26), matching his career high for a single game (regular season or playoffs) ... Had one assist and was +6 in seven games against PIT in ECSF ... Skated a playoff-high 27:18 in Game 3 at PIT. 2007-08: Finished second in points (29) and assists (27) among Caps defensemen ... Sixth on the team in assists ... Led the team with 119 blocked shots ... Finished second on the team with 23:28 of ice time per game, trailing only Mike Green (23:38) ... Led the team in ice time 33 times in 71 games played ... Skated 20-plus minutes in 61 of 71 games ... Ranked second among Caps defensemen and fifth on the team at +9 ... Was +11 on the road, third-best on the team ... Played his 600th NHL game 10/18 at NYI ... Recorded his 200th NHL assist 11/23 at PHI ... Was +16 from 1/16 through the end of the season ... Scored his first Caps goal and added an assist 2/5 at CBJ ... Was +7 with six assists during his four-game point streak from 2/26—3/8 ... Played all seven playoff games and ranked third on the team in ice time (24:00) ... Had an assist in Game 1 of the ECQF vs. PHI (4/11). 2006-07: Had the second-best offensive totals of his career in his lone season with NYI ... Tallied 44 points (6g-38a) in 78 games ... Assist total marked a career high ... Ranked first on the team in assists, eighth in points, sixth in PPGs and fourth in PIM (74) ... Second among NYI defensemen in scoring ... Netted six goals and 26 assists on the power play ... His 32 power-play points ranked 11th among NHL defensemen ... Led NYI with an average of 25:42 of ice time (11th in the league) ... Finished 14th in the NHL with 170 blocked shots ... Posted 10 multiple-point games in regular season ... Logged more than 25 minutes of ice time 41 times ... Registered season-high +3 vs. ATL (12/16) ... Recorded season-high three points twice: vs. CAR (10/21, 1g-2a) and vs. TOR (4/5, 3a) ... Posted season-best four-game point streak from 3/15-3/22 (4a) ... Skated in season-high 33:32 ice time in regular season finale vs. NJ (4/8) ... Tallied nine points in final six games of regular season (2g-7a) ... Skated at least 26 minutes in all five playoff games against BUF in the ECQF ... Had three assists, including two in Game 2. 2005-06: Tallied 23 points (3g-20a) in 73 games with NYR ... Ranked third among NYR defensemen in scoring ... Topped NYR with 123 blocked shots ... First among team defensemen with 122 shots on goal ... Tied for second on team with 49 takeaways ... Third on blueline in average

TOI, 20:46 ... Posted four multiple-point games ... Recorded season-high three-game point streak from 12/8—12/13 (4a) ... Posted 200th NHL career point against PIT (1/26) ... Appeared in 500th career NHL game vs. ATL (3/12). 2004-05: Did not play. 2003-04: Ranked second among NYR defensemen with 24 points (10g-14a) ... Led NYR and established a career high with five GWGs ... Played in 400th NHL career game on 12/7 vs. TB ... Scored GWGs in overtime on consecutive nights 12/29—12/30, becoming just the third NHL player to record an overtime goal in consecutive games (Maxim Afinogenov, Greg de Vries) ... Had four assists vs. TB (2/19). 2002-03: Recorded a career-high 48 points (11q-37a) with NYR ... Ranked second among club defensemen with 11 goals ... Led team with 37 assists ... Ranked third on the team and tied for seventh among NHL defensemen with 48 points ... Played in the NHL All-Star Game ... Posted eight multiple-point games ... Posted career-best two goals at DAL (11/29) ... Matched his career best with a six-game scoring streak (11/21—12/1, 4g-5a). **2001-02:** Began season with EDM before being traded to NYR (3/19) ... Posted six multiple-point games ... Notched back-to-back multiple-point games (11/29—12/1, 2a each game) ... Recorded 100th NHL point on 12/16 at PHI ... Won a silver medal with the U.S. at the Olympics. 2000-01: Appeared in a career-high 81 games with EDM ... Had a career-high 12 goals ... Finished second among EDM defensemen with 32 points ... Ranked third on Oilers in ice time, averaging 22:44. 1999-00: Ranked second among EDM defensemen with 35 points (9g-26a) ... Finished third on the team with 26 assists ... Second on the team with 119 blocked shots ... Skated in 100th NHL game vs. PHX (4/1). 1998-99: Named to the NHL All-Rookie Team ... Led EDM with a +10 rating ... Ranked fifth among all NHL rookies and second among rookie defensemen with 21 points (5q-16a) ... Finished first among NHL rookies with 82 blocked shots ... Made NHL debut on 10/10 vs. LA ... Scored first NHL goal/point on 11/18 vs. DET ... Tallied first NHL assist vs. CHI on 11/29.

International Career

Has represented the United States at three international events, including the 2002 Winter Olympics. 2002: Helped Team USA capture a silver medal at the Winter Olympics in Salt Lake City ... Skated in six games, posting one assist. 1997: Played for the U.S. at the World Junior Championship in Boston ... Recorded three points in six games to help the U.S. win the silver medal. 1996: Played in six games at the World Junior Championship and had three assists.

College Career

Played two years for Boston University (BU) in Hockey East, finishing with 63 points (17q-46a) in 76 games. 1997-98: Selected to the NCAA East First All-American Team and named a Hockey East First-Team All-Star ... Named Beanpot Tournament's most valuable player, becoming the first BU defenseman to win the award since 1980 (Jack O'Callahan) ... Won the New England Hockey Writer's Award given to New England's Best Defenseman. 1996-97: Helped lead BU to NCAA Championship game, falling to North Dakota in title match ... Named to the 1997 NCAA All-Tournament team

NHL Transactions

Selected by Edmonton in the third round, 59th overall, in the 1996 Entry Draft ... Traded to the New York Rangers by Edmonton with Rem Murray in exchange for Mike York and a fourth-round draft choice in the 2002 Entry Draft (Ivan Koltsov), March 19, 2002 ... Signed with the New York Islanders as a free agent, July 8, 2006 ... Signed with Washington as a free agent, July 1, 2007.

Personal

Supports the Food Allergy and Anaphylaxis Network, the Make-A-Wish Foundation and the Travis Roy Foundation ... Enjoys golfing and spending time at the beach ... Lists pancakes as his favorite food ... Favorite hockey memory is the 2002 Olympics.





JEFF SCHULTZ

Defense • Ht.: 6'6" • Wt.: 230 • Shoots: Left Born: Feb. 25, 1986 (Calgary, Alberta)

Drafted: Capitals' first-round choice, 27th overall, in the 2004 Entry Draft



vs. the NHL											
	GP	G	ΑF	ts	PIM						
ANA	2	0	2	2	0						
ATL	19	2	6	8	10						
BOS	12	0	2	2	0						
BUF	11	0	3	3	10						
CGY	3	0	3	3	0						
CAR	20	0	4	4	4						
CHI	3	0	1	1	0						
COL	3	0	0	0	4						
CBJ	3	0	1	1	2						
DAL	2	0	0	0	0						
DET	3	1	0	1	2						
EDM	3	0	4	4	0						
FLA	23	1	2	3	10						
LA	4	0	0	0	0						
MIN	2	0	1	1	0						
MTL	12	0	2	2	4						
NSH	4	0	0	0	0						
NJ	13	1	2	3	4						
NYI	11	0	1	1	5						
NYR	11	1	1	2	4						
OTT	12	1	4	5	4						
PHI	11	0	1	1	6						
PHX	2	0	0	0	4						
PIT	15	1	4	5	10						
SJ	4	0	0	0	2						
STL	2	0	0	0	0						
TB	22	0	3	3	8						
TOR	12	1	0	1	2						
VAN	3	0	0	0	2						

Playoffs vs. the NHL GP G APts PIM NYR 1 0 0 0 0												
	GP	G	ΑF	ts	PIM							
NYR	1	0	0	0	0							
DLII	2	Ο	Λ	Λ	2							

CAREE	R STATISTIC	S	Regu	ılar S	eas	on							Play	offs	;		
Year	Team	League	GP	G	Α	Pts	PIM	+/-	PP	SH	GW	S	GP	G	Α	Pts	PIM
2000-01	Calgary Hawks	СВНА	27	7	8	15	20	-	-	-	-	-	-	-	-	-	-
2001-02	Calg. Rangers	CBHL	27	5	18	23	42	-	-	-	-	-	-	-	-	-	-
2002-03	Calgary	WHL	50	2	1	3	4	-	-	-	-	-	4	0	0	0	0
2003-04	Calgary	WHL	72	11	24	35	33	-	-	-	-	-	7	1	1	2	0
2004-05	Calgary	WHL	72	2	27	29	31	-	-	-	-	-	12	2	1	3	6
2005-06	Calgary	WHL	68	7	33	40	36	-	-	-	-	-	13	4	6	10	6
	Hershey	AHL	-	-	-	-	-	-	-	-	-	-	7	1	3	4	4
2006-07	CAPITALS	NHL	38	0	3	3	16	5	0	0	0	22	-	-	-	-	-
	Hershey	AHL	44	2	10	12	39	-	-	-	-	-	19	0	1	1	18
2007-08	CAPITALS	NHL	69	5	12	17	28	12	0	0	0	36	2	0	0	0	2
	Hershey	AHL	1	0	0	0	0	-	-	-	-	-	-	-	-	-	_
2008-09	CAPITALS	NHL	64	1	11	12	21	13	0	1	0	40	1	0	0	0	0
2009-10	CAPITALS	NHL	73	3	20	23	32	*50	0	0	0	43	-	-	-	-	-
NHL/CAF	PITALS TOTALS		247	9	47	56	97	80	0	1	0	141	3	0	0	0	2

WHL East Second All-Star Team (2006)

CAREER HIGHLIGHTS

First NHL Game: 12/22/06 (WSH 1 vs NJ 4) First NHL Goal: 10/29/07 (WSH 7 at TOR 1, Toskala) First NHL Assist: 1/26/07 (WSH 2 at CAR 6)

Most Goals in a Game: 1 (9 times, last: 2/11/10, WSH 5 at OTT 6) Most Assists in a Game: 2 (4 times, last: 3/3/10, WSH 3 at BUF 1) Most Points in a Game: 3 (10/22/09, WSH 5 at ATL 4, 1G-2A) **Most Shots in a Game:** 4 (3/15/07, WSH 3 at BOS 4)

Most PIM in a Game: 5 (4/1/09, WSH 5 vs NYI 3)

Most Ice Time in a Game: 26:34 (2/11/09, WSH 4 at NYR 5 SO)

Longest Goal Streak: 3 (12/8/07-12/12/07, 3G)

Longest Assist Streak: 3 (3 times, last: 1/7/10-1/12/10, 4A) **Longest Point Streak:** 3 (4 times, last: 1/7/10-1/12/10, 4A)

Penalty Shots: None Shootouts: None

DID YOU KNOW?

Jeff Schultz (+50) is the first NHL defenseman to lead the league in plus/minus since Michael Rozsival and Wade Redden both led the league at +35 in 2005-06.



JEFF SCHULTZ

2009-10

Appeared in 73 games and recorded career highs in points (23) and assists (20) ... Led the NHL and set a franchise record with a career-high +50 ... Was +14 against ATL in six games ... First Capital to lead the NHL in plus/minus ... Averaged a career-high 19:51 TOI ... Led the team with 129 blocked shots ... Registered a career-high 32 PIM ... Recorded a career-best three points (1g-2a) at ATL (10/22) ... Was a season-high +5 in two contests this season, 1/9 at ATL and 4/5 at PIT ... Matched his career high with two three-game point streaks (10/22—10/27, 1g-4a and 1/7—1/12, 0g-4a) ... Skated a season-high 26:10 on 1/9 at ATL ... Tallied 14 points (2g-12a) on the road ... Averaged 2:38 of shorthanded TOI per game, fourth on the team.

Career

2008-09: Played in 64 games and recorded 12 points (1g-11a) ... Second among Caps defensemen and fourth on the team with a career-high +13 ... Averaged a career high 19:45 TOI ... Seven of his 12 points (1g-6a) came in the third period; recorded seven of his 11 assists in the final 10 minutes of the game or OT ... His 21 PIM were the fewest for any Cap defenseman who played more than 30 games ... Was +9 against division opponents ... Recorded 93 blocked shots, ranking fifth on the team ... Averaged 3:18 of shorthanded ice time per game, the fourth highest on the team... Team was 9-1-1 when he had a point ... Had three assists in the first six games of the season and had an assist in three straight games (11/6—11/10) ... Was a +4 at CAR (11/12) and vs. OTT (2/1) ... Suffered a broken finger 11/24 at MIN and missed 15 games ... Skated a season-high 26:34 on 2/11 at NYR... Recorded his first career shorthanded goal at PIT (1/14) ... Played only one playoff game due to injury. 2007-08: Appeared in 72 games for Washington, posting 18 points (5g-13a) and 28 PIM ... Ranked first among Caps defensemen and fourth on the team with a +12 rating ... Second among Caps defensemen with five goals ... Third among Caps defensemen averaging 18:05 of ice time ... Ranked third on the team with 90 blocked shots ... Played one game in Hershey during a brief AHL stint early in the season ... Scored first NHL goal 10/29 at TOR ... Led the team in ice time 11/2 vs. PHI (22:03) ... Registered first assist of the season 12/1 at FLA ... Posted season-high six points (4g-2a) in December ... Scored goals in three straight games from 12/8—12/12 ... Skated in season-high 25:33 1/5 at MTL ... Recorded his first career multiple-point game with two assists vs. EDM (1/17) ... Played his 100th NHL game 3/14 vs. ATL ... Limited to two playoff games due to injury. 2006-07: Played in 38 games with the Capitals in his first professional season ... Recorded three points, all assists ... Third among

Caps defensemen with 18:12 of average ice time ... Ranked 12th among NHL rookie defensemen in ice time ... Tied for second on the team in plus/minus rating with +5 ... Finished tied for eighth among NHL rookie defensemen in plus/minus rating ... Made his NHL debut vs. NJ (12/22) ... Played 34 straight games from 1/18—4/3, with a +7 rating in that time ... Recorded his first career point with an assist at CAR (1/26) ... Had a careerhigh four PIM vs. FLA (1/20) ... Posted a career high +4 vs. CAR (1/27) ... Played 44 games with Hershey (AHL) with 12 points (2g-10a) and a +20 rating ... Had one assist in 19 playoff games.

Junior Career


Posted 107 points (22q-85a) in his four-year, 262-game WHL career, all with Calgary. 2005-06: Played 68 games for the Calgary Hitmen of the WHL and shared the lead among team defensemen with 40 points (7g-33a) ... Tied for 13th among WHL defensemen in scoring ... Led the team with a +20 rating ... Scored four PPGs ... Played for Team WHL in the 2005 ADT Canada-Russia Challenge ... Shared the team lead in playoff scoring with 10 points (4g-6a) in 13 games ... Joined Hershey in the AHL playoffs at the conclusion of Calgary's season ... Played seven playoff games for the Bears in their run to the Calder Cup ... Posted four points (1q-3a), including his first pro goal in his first game, vs. Wilkes-Barre/ Scranton (5/7). 2004-05: Played in all 72 games for Calgary and was the team's second-highest scoring defenseman with 29 points (2g-27a) ... Appeared in 12 playoff games, notching two goals, one assist and six PIM. 2003-04: Played all 72 games for Calgary ... Recorded a career-best 11 goals, including four PPGs ... Ranked sixth on the team with 35 points ... Posted a +28 rating, leading Calgary defensemen and third-best on the team. 2002-03: Played 50 games as a WHL rookie ... Posted two goals and an assist.

Transactions

Selected by Washington in the first round, 27th overall, in 2004 Entry Draft.

Plays golf and video games in his spare time ... Favorite athlete is Tom Brady ... Favorite tourist attractions in Washington, D.C., are the monuments.





ALEXANDER SEMIN

Right Wing/Left Wing • Ht.: 6'2" • Wt.: 208 • Shoots: Right Born: March 3, 1984 (Krasnoyarsk, Russia) Drafted: Capitals' first-round choice, 13th overall, in the 2002 Entry Draft

vs. tl	he Ni	łL			
	GP	G	A	Pts	PIM
ANA	2	3	0	3	4
ATL	26	13	15	28	18
BOS	15	3	10	13	14
BUF	13	1	3	4	8
CGY	5	0	2	2	4
CAR	29	23	15	38	32
CHI	4	0	2	2	6
COL	4	0	1	1	2
CBJ	5	2	2	4	0
DAL	4	2	3	5	2
DET	5	1	1	2	6
EDM	5	1	1	2	10
FLA	31	13	16	29	34
LA	5	1	0	1	4
MIN	4	1	0	1	2
MTL	14	10	5	15	16
NSH	5	2	2	4	0
NJ	17	7	5	12	18
NYI	13	6	4	10	14
NYR	15	3	9	12	31
OTT	15	11	9	20	18
PHI	16	8	10	18	14
PHX	3	1	4	5	4
PIT	18	10	8	18	28
SJ	4	1	0	1	0
STL	4	1	2	3	2
TB	29	15	15	30	20
TOR	12	6	8	14	6
VAN	5	3	0	3	6

Play	Playoffs vs. the NHL									
	GP	G	ΑF	ts	PIM					
NYR	7	5	3	8	8					
PHI	7	3	5	8	8					
DIT	7	0			0					

CAREE	R STATISTIC	S	Reg	ular S	eas	on							Pla	yoff	5		
Year	Team	League	GP	G	A	Pts	PIM	+/-	PP	SH	GW	S	GP	G	Α	Pts	PIM
2001-02	Chelyabinsk	Russia-2	46	13	8	21	52	-	-	_	-	-	2	2	0	2	0
2002-03	Togliatti	Russia	47	10	7	17	36	-	-	-	-	-	10	*5	3	8	10
	Russia	WC	6	0	0	0	0	-	-	-	-	-	-	-	-	-	-
2003-04	CAPITALS	NHL	52	10	12	22	36	-2	4	0	2	92	-	-	-	-	-
	Portland	AHL	4	3	1	4	6	-	-	-	-	-	7	4	7	11	19
	Russia	WJC	6	2	2	4	10	-	-	-	-	-	-	-	-	-	-
2004-05	Togliatti	Russia	50	19	11	30	56	-	-	-	-	-	10	1	1	2	0
	Russia	WC	6	3	0	3	8	-	-	-	-	-	-	-	-	-	-
2005-06	Togliatti	Russia	16	5	4	9	52	-	-	-	-	-	-	-	-	-	-
	Mytischi	Russia	26	3	7	10	24	-	-	-	-	-	8	3	2	5	6
	Russia	WC	7	3	3	6	8	-	-	-	-	-	-	-	-	-	-
2006-07	CAPITALS	NHL	77	38	35	73	90	-7	17	0	6	243	-	-	-	-	-
2007-08	CAPITALS	NHL	63	26	16	42	54	-18	10	0	2	185	7	3	5	8	8
	Russia	WC	9	6	7	13	8	-	-	-	-	-	-	-	-	-	-
2008-09	CAPITALS	NHL	62	34	45	79	77	25	8	0	8	223	14	5	9	14	16
2009-10	CAPITALS	NHL	73	40	44	84	66	36	8	2	5	278	-	-	-	-	-
	Russia	Olympics	4	0	2	2	4	-	_	-	-	_	-	-	-	-	-
NHI /CAP	ITALS TOTALS		327	148	152	300	323	34	47	2	23	1021	21	8	14	22	24

CAREER HIGHLIGHTS

First NHL Game: 10/14/03 (WSH 1 at MTL 5)

First NHL Goal: 10/31/03 (WSH 2 vs ATL 1, Nurminen)

First NHL Assist: 10/14/03 (WSH 1 at MTL 5)

Most Goals in a Game: 3 (3 times, last: 2/11/10, WSH 5 at OTT 6) Most Assists in a Game: 3 (5 times, last: 4/9/10, WSH 5 vs ATL 2) Most Points in a Game: 5 (11/12/08, WSH 5 vs CAR 1, 2G-3A) **Most Shots in a Game:** 11 (2 times, last: 4/9/10, WSH 5 vs ATL 2) Most PIM in a Game: 6 (4 times, last: 2/2/10, WSH 4 at BOS 1) **Most Ice Time in a Game:** 26:59 (2/1/07, WSH 3 at FLA 6)

Hat Tricks: 3 (last: 2/11/10, WSH 5 at OTT 6, 3G)

Multiple-Point Games: 75 | Multiple-Goal Games: 25

Longest Goal Streak: 6 (2/26/09-3/8/09, 6G)

Longest Assist Streak: 5 (2 times, last: 1/15/10-1/23/10, 8A)

Longest Point Streak: 10 (1/15/10-2/2/10, 6G-11A)

Penalty Shots: 0/2 Shootouts: 10/31

PLAYOFF HIGHLIGHTS

Most Goals in a Game: 2 (4/20/09, WSH 4 at NYR 0)

Most Assists in a Game: 2 (2 times, last: 5/11/09, WSH 5 at PIT 4 OT) Most Points in a Game: 3 (4/20/09, WSH 4 at NYR 0, 2G-1A)

DID YOU KNOW?

Alexander Semin has the best plus/minus rating of any NHL forward in the last two seasons combined (+61).



ALEXANDER SEMIN

A fifth-year Capital who ranks tied for 19th in franchise history with 300 career points ... One of only 12 players who has posted at least 26 goals in each of the last four seasons ... Tied for 10th in the league with 138 goals in that time ... In the last two seasons combined his +61 rating is the best among NHL forwards and trails only Mike Green (+63) and Jeff Schultz (+63).

2009-10

Finished second on the team in goals (40), third in points (84) and fourth in assists (44) in 73 games ... Ranked seventh in the league in goals and 13th in points ... He and Alex Ovechkin were the only teammates who both hit the 40-goal mark and they combined for the most goals of any teammates (90) ... They also became the first Russian teammates to both score 40 goals ... Finished fifth on the team and tied for fifth in the league at +36 ... His 30 even-strength goals ranked third in the league, behind only Alex Ovechkin and Sidney Crosby ... Had a team-high two SHGs ... Tied for second on the team with five GWGs ... Second on the team and 12th in the league with 278 shots ... Had 51 of his points (23q-28a) in 39 home games ... Second on the team with 11 multiple-goal games and tied for second with 27 multiple-point games ... Fourth on the team with 27 powerplay points (8g-19a) ... Posted consecutive two-goal games 10/3 vs. TOR and 10/6 at PHI (4g-1a) ... Scored 0:08 into the game 11/11 vs. NYI, tying the Capitals record for the fastest goal to start a game ... Added a second goal in that game and had a career-high 11 shots on goal ... Had his best goal (11), assist (12) and point (23) month in January ... Enjoyed a 10-game point-scoring streak, the longest by a Capital this year, from 1/15— 2/2 (6g-11a) ... Recorded hat trick, added an assist and took nine shots 2/11 at OTT ... Matched his career highs in assists (3) and shots (11) on 4/9 vs. ATL ... Had nine goals in the last 13 games of the season (9g-7a) ... Represented Russia at the 2010 Olympics.

Career

2008-09: Averaged more than a point per game (1.274), trailing only Alex Ovechkin and PIT's Evgeni Malkin and Sidney Crosby among players who played at least 20 games ... Finished second on the team in goals (34), third in points (a career-high 79) and third in assists (a career-high 45) ... Recorded at least a point in 50 of the 62 games he played ... Led the team and tied for 14th in the league at +25, the first season of his career with a positive rating ... Third on the team with 223 shots and had at least one shot in every game he played ... Tied for 10th in the NHL with 73 takeaways ... Had eight PPGs, seven of which came in the last 22 games of the year ... Had 19 points, including four GWGs, in the final 10 minutes of the game (8g-11a) ... Had a career-best eight GWGs ... Recorded the Capitals' first goal 12 times and the game's first goal eight times, both second-best on the team ... Had a team-high three shootout goals (seven attempts), including two that decided the game ... Tallied 18 multiple-point games, six multiple-goal games and seven multiple-assist games ... Shared the team lead in assists on GWGs (7) ... The Capitals were 19-6-3 when he scored a goal and 36-9-5 when he recorded a point ... Had six goals and 13 points in five games vs. CAR ... Led the NHL with 27 points (13g-14a) in the first 15 games of the season ... Named NHL's First Star of the Month in October (8g-8a) ... Scored twice in the final 2:43 to give the Caps a 3-2 win 11/6 vs. CAR ... Set a career high for points in a game (5, 2g-3a) 11/12 at CAR ... Established a career-best five-game assist streak from 12/13—1/6 (5a)... Recorded the Caps' fastest goal to start a game of the season 2/5 vs. LA (0:15) ... Had a career-best nine-game point streak from 2/26— 3/14 (7g-9a) ... That streak began with a career-best six-game goal streak (2/26—3/8, 6g) ... Scored his 100th career goal on 3/3 vs. CAR ... Recorded his 200th career point on 3/8 vs. PIT and added his 100th career assist 3/12 at PHI ... Set new career highs in goals (5), assists (9) and points (14) in 14 playoff games for the Capitals ... Finished third on the team in points ... Led the NHL with 14 takeaways through two rounds of the playoffs ... Shared the NHL lead in goals in the first round (5) ... Had two goals, including the GWG, and added an assist in Game 3 of the ECQF vs. NYR (4/20) ... Had a six-game point streak (4g-5a) from 4/20—5/2 ... Had two assists in Game 6 of the ECSF at PIT.

2007-08: Finished second on the team in goals (26) and fifth in points (42) ... Missed 17 of the first 23 games because of an ankle injury ... Totaled 24 goals in his last 46 games and 38 points in his last 47 games ... Combined with Alex Ovechkin for the most goals by any teammates in the NHL (91) ... Team was 8-2-2 when Semin and Ovechkin scored a goal ... Shared the team lead with three shootout goals (six attempts) ... Second on the team with 10 goals against the Southeast Division and with 10 PPGs ... Had two GWGs (1/19 vs. FLA and 2/16 at TB) ... Had 13 goals at home and 13 on the road ... Scored 12 of his goals in the third period ... Scored a team-high three unassisted goals ... Recorded his 100th NHL point with an assist 12/8 vs. ATL ... Registered three points (2g-1a) on 1/15 vs. OTT ... Recorded a six-game point streak from 1/13-1/23 (6g-2a) ... Scored the game-deciding shootout goal 1/21 at PIT and 3/16 vs. BOS ... Recorded goals in five straight games (2/15-2/24; 5g) ... Tallied a goal in four of the final six games of the regular season ... Finished second on the team in playoff scoring with eight points (3g-5a) in seven games ... Second on the team in playoff shots (28) and tied for second on the team with a +2 rating ... Scored goals in Games 4, 5 and 6of the ECQF vs. PHI and added an assist in each game for three consecutive multiple-point games ... Had a fourgame point streak (3g-4a from 4/15-4/21) ... Scored the GWG in Game 5 (4/19) ... Helped lead Russia to the gold medal at the World Championship. 2006-07: Recorded 73 points (38g-35a) in 77 games ... Ranked second on the team in goals, assists and points ... Led Caps with 17 PPGs and 38 points with the man advantage ... Tied for fourth in the NHL in PPGs and tied for 14th in power-play points ... His 38 goals ranked third in the NHL among players 23 years old and younger, trailing only Alex Ovechkin and Thomas Vanek (BUF) ... Finished second on team with eight multiple-goal games and 19 multiple-point games ... Averaged 18:24 of ice time, good for sixth on the team and third among forwards ... Registered 20 minutes or more of ice time 23 times, leading the team four times ... Ranked third on the roster with 90 PIM ... Tallied six GWGs (second on team) ... Notched 44 of 73 points at home (24g-20a), leading the team in goals at Verizon Center ... Ranked second on the team in home plus/minus rating (+7) ... Registered Capitals' first goal of the game 12 times and game's first goal five times ... Team finished 15-10-4 when he scored a goal, 20-19-8 when he had a point ... Led team with nine firststar of the game selections ... Scored 16.2% of the team's goals, ranking 11th in the league ... Scored at least one goal in first six of seven games (eight goals total) to open season (10/5—10/21), becoming the first Capital to score eight goals in the season's first seven games ... Notched first of two hat tricks in first home game vs. CAR (10/7) ... Had an eight-game point streak (10/5—10/25, 8g-4a) ... Registered career-high three assists vs. OTT (11/6) ... Missed four games due to injury (11/18-11/25) ... Had a five-game point streak after returning from injury (11/28—12/8); totaled six points (4g-2a) in that span ... Peppered season-high eight shots on goal at NJ (12/29) ... Scored an NHLleading 12 goals in January, the most by a Caps player in a month in 10 years (since Peter Bondra had 12 in January 1997) ... Scored eight goals in a five-game goal streak (1/4— 1/13), with three multiple-goal games in that time ... Appeared in 100th NHL game at FLA (2/1) and skated a career-high 26:59 ... Had the lone shootout goal in Washington's only shootout win of the season, vs. NYI (2/4) ... Tallied team-high 15 points in March (6g-9a) ... Recorded back-to-back three-point games, 3/16 vs. TOR (1g-2a) and 3/18 vs. TB (3g) ... Notched a natural hat trick in the second period 3/18 vs. TB. 2005-06: Split the season between Togliatti and Mytischi in the Russian Super League ... Played 16 games for Togliatti, recording nine points (5g-4a) ... Posted 10 points (3g-7a) in 26 games with Mytischi ... Led Mytischi in playoff goals (3) and shared the team lead in playoff points (5) in eight games ... Represented Russia in the 2006 World Championship. 2004-05: Played 50 games for Togliatti in the Russian Super League ... Led the team in goals (19) and ranked second in points (30) ... Played 10 playoff games, posting a goal and an assist. 2003-04: His rookie NHL season, appeared in 52 games for the Capitals, recording 22 points (10g-12a) ... Skated in four games with Portland (AHL), recording four points (3g-1a) ... Finished fourth on the Capitals in points and PPGs (4) ... Led team rookies in goals, assists and points ... Made his NHL debut at MTL (10/14), recording an assist ... Tallied his first NHL goal, the GWG, on the power play vs. ATL (10/31) ...



ALEXANDER SEMIN

Recorded his first multiple-point game 11/4 at TB (2a) ... Scored the GWG and added an assist 1/9 vs. CAR ... Registered a five-game point streak from 3/12—3/20 (3g-4a) ... Joined Portland following the completion of the NHL season, appearing in four regularseason games ... In seven playoff games for the Pirates, led the team with four goals, seven assists and 11 points ... Scored three goals, tying a Portland playoff record, and added an assist vs. Hartford (4/23) ... Represented Russia in the World Junior Championship. 2002-03: Played in 47 games with Togliatti, tallying 10 goals and seven assists ... Ranked fifth on the team in points (17) ... In 10 playoff games, led the team with five goals and added three assists. 2001-02: Split the season between Chelyabinsk-18 of the Russian junior league and Chelyabinsk of the Russia-2 league ... Posted 21 points (13g-8a) with Chelyabinsk.

International Career

Has represented Russia in six international competitions. 2010: Had two assists in four games at the Olympics. 2008: Helped lead Russia to the gold medal at the World Championship ... Led Russia and finished tied for third in the tournament with 13 points (6q-7a) in nine games ... Goal total ranked tied for second in the tournament ... Assist total was tied for seventh in the tournament ... Tied for second on the team and fourth in the tournament at +11. 2006: Recorded six points (3g-3a) in seven games at the World Championship ... Notched a hat trick vs. Kazakhstan (5/6). 2005: Recorded three goals in six games at the World Championship. 2004: Posted four points (2g-2a) in six games at the World Junior Championship in Finland. 2003: Made his World Championship debut, skating in six games.

Transactions

Selected by Washington in the first round, 13th overall, in the 2002 Entry Draft.





TYLER SLOAN

Defense • Height: 6'4" • Weight: 204 • Shoots: Left Born: March 15, 1981 (Calgary, Alberta) Acquired: Signed as a free agent, July 2, 2008



vs. th	ne NH	IL			
	GP	G	ΑF	ts	PIM
ANA	1	0	0	0	0
ATL	3	0	1	1	2
BOS	3	0	0	0	2
BUF	4	0	0	0	2
CGY	1	0	0	0	2
CAR	4	0	0	0	2
CBJ	3	0	1	1	4
DAL	1	1	0	1	0
DET	2	0	0	0	0
EDM	1	0	1	1	0
FLA	6	1	1	2	2
LA	1	0	0	0	0
MIN	2	0	0	0	0
MTL	4	0	1	1	6
NSH	2	0	0	0	0
NJ	4	1	1	2	0
NYI	2	0	0	0	0
NYR	4	0	1	1	2
OTT	3	0	0	0	0
PHX	1	0	0	0	0
SJ	1	0	1	1	2
TB	5	0	0	0	0
TOR	2	0	0	0	2

Playoffs vs. the NHL G APts PIM

CAREE	CAREER STATISTICS Regular Season											Pla	offs	6			
Year	Team	League	GP	G	Α	Pts	PIM	+/-	PP	SH	GW	S	GP	G	A	Pts	PIM
1997-98	Calgary	AMHL	36	2	11	13	24	-	-	-	-	-	10	0	4	4	2
1999-00	Calgary	AJHL	45	5	26	31	80	-	-	-	-	-	-	-	-	-	-
2000-01	Kamloops	WHL	70	5	28	33	146	-	-	-	-	-	4	0	0	0	4
2001-02	Kamloops	WHL	70	3	29	32	89	-	-	-	-	-	4	0	0	0	15
	Syracuse	AHL	2	0	0	0	5	-	-	-	-	-	-	-	-	-	-
2002-03	Syracuse	AHL	39	2	1	3	46	-	-	-	-	-	-	-	-	-	-
	Dayton	ECHL	14	1	2	3	22	-	-	-	-	-	-	-	-	-	-
2003-04	Syracuse	AHL	69	2	4	6	50	-	-	-	-	-	7	0	0	0	8
2004-05	Dayton	ECHL	43	6	11	17	84	-	-	-	-	-	-	-	-	-	-
	Syracuse	AHL	14	0	2	2	18	-	-	-	-	-	-	-	-	-	-
2005-06	Las Vegas	ECHL	48	4	16	20	71	-	-	-	-	-	13	0	4	4	27
	Manitoba	AHL	4	0	0	0	0	-	-	-	-	-	-	-	-	-	-
	Hershey	AHL	-	-	-	-	-	-	-	-	-	-	2	0	1	1	2
2006-07	Hershey	AHL	68	2	9	11	104	-	-	-	-	-	17	0	7	7	30
2007-08	Hershey	AHL	56	1	7	8	90	-	-	-	-	-	5	0	0	0	8
2008-09	CAPITALS	NHL	26	1	4	5	14	4	0	0	0	8	2	0	1	1	0
	Hershey	AHL	46	2	10	12	61	-	-	-	-	-	16	0	5	5	14
2009-10	CAPITALS	NHL	40	2	4	6	22	-1	0	0	0	34	-	-	-	-	-
	Hershey	AHL	2	0	1	1	0	-	_	-	-	-	-	-	-	_	_
NHL/CAP	ITALS TOTALS	S	66	3	8	11	36	3	0	0	0	42	2	0	1	1	0

CAREER HIGHLIGHTS

First NHL Game: 10/21/08 (WSH 1 at CGY 2) First NHL Goal: 10/25/08 (WSH 6 at DAL 5 OT, Turco) **First NHL Assist:** 11/15/08 (WSH 5 at NJ 6 SO)

Most Goals in a Game: 1 (3 times, last: 11/6/09, WSH 4 at FLA 1) Most Assists in a Game: 1 (8 times, last: 4/3/10, WSH 3 at CBJ 2) Most Points in a Game: 1 (11 times, last: 4/3/10, WSH 3 at CBJ 2, 1A)

Most Shots in a Game: 3 (11/4/09, WSH 2 at NJ 3) **Most PIM in a Game:** 4 (1/17/10, WSH 5 vs PHI 3) **Most Ice Time in a Game:** 23:23 (4/9/10, WSH 5 vs ATL 2)

Longest Goal Streak: 2 (11/4/09-11/6/09, 2G) Longest Point Streak: 2 (11/4/09-11/6/09, 2G)

Penalty Shots: None Shootouts: None

PLAYOFF CAREER HIGHLIGHTS

Most Assists in a Game: 1 (5/4/09, WSH 4 vs PIT 3) Most Points in a Game: 1 (5/4/09, WSH 4 vs PIT 3)

DID YOU KNOW?

Tyler Sloan made his NHL debut in his hometown of Calgary last season.



TYLER SLOAN

2009-10

Played in 40 games for WSH, spending time at both defense and at forward ... Had six points (2g-4a) ... Team was 26-10-4 when he played and 4-2-0 when he had a point ... Blocked 52 shots and had 56 hits ... Was +6 on the road ... Had one assist in his first game of the year 10/8 vs. NYR ... Scored goals in consecutive games: 11/4 at NJ and 11/6 at FLA ... Was +3 at NJ (11/4) and +2 at OTT (11/23) ... Skated a career-high 23:23 in a 6-3 win at PIT (4/6) ... Played in two games on a conditioning stint with the Hershey Bears (AHL) and had one assist.

Career

2008-09: Split the season between the Capitals and Hershey (AHL) ... Recalled by the Caps five times during the regular season and once during the playoffs ... Recorded five points (1g-4a), 14 PIM and a +4 rating in 26 games with Washington ... Logged 18 or more minutes in 11 out of the 26 games for the Capitals ... Had three of his five points in the first period (3a) and four out of his five points on the road (1g-3a) ... Made NHL debut 10/21 at CGY, his hometown ... Scored his first NHL goal and point 10/25 at DAL ... Recorded his first NHL assist 11/15 at NJ ... Played in Games 2 and 3 against PIT in the ECSF and had one assist ... Had 12 points (2q-10a) in 46 games for Hershey ... Recorded an assist in three straight games from 10/10-10/17 ... Scored the GWG against Philadelphia (2/6) ... Played in 16 Calder Cup playoff games and had five assists, as Hershey won the Calder Cup ... Registered a +15 rating in the AHL playoffs and did not have a minus game. 2007-08: Skated in 56 games in his second season with Hershey, recording eight points (1g-7a) and 90 PIM ... Finished at +5 ... Had the GWG and an assist 11/9 at Norfolk ... Posted two assists and was +4 vs. Bridgeport (11/17) ... Missed 12 straight games (12/29—1/23) due to injury ... Missed another eight games due to injury in February ... Skated in practice with the Capitals prior to the Stanley Cup playoffs but did not appear in a game. **2006-07:** Recorded 11 points (2g-9a) in 68 games in his first full season in Hershey ... Scored the first goal of the season for the Bears, sparking a 7-4 win 10/4 at Wilkes-Barre/Scranton ... Scored his second goal in five games 10/29 at Philadelphia ... Had four assists in a six-game span from 3/18—3/31 ... Recorded seven assists in 17 Calder Cup playoff games ... Finished second among Bears defensemen in playoff scoring, trailing only Mike Green ... Was tied for sixth on the team in playoff assists ... Named the No. 2 star on 5/2 vs. Wilkes-Barre/Scranton ... Recorded two assists in Game 1 of the ECF (5/19) and added two more the next night in Game 2. 2005-06: Spent most of the season with Las Vegas (ECHL) ... Recorded four assists in 13 playoff games for Las Vegas ... Made his Hershey debut in the playoffs against Portland ... Played two games for the Bears and had one assist. 2004-05: Split the season between Syracuse (AHL) and Dayton (ECHL) ... Led all Dayton defensemen in goals (6) and points (20). 2003-04: Played in Syracuse and recorded six points (2g-4a) in 69 games. 2002-03: Split his first pro season between Syracuse and Dayton.

Junior Career

2001-02: Posted 32 points (3g-29a) in 70 games for Kamloops (WHL) ... Ranked second among Blazers defensemen in scoring, trailing only Shaone Morrisonn ... Made his pro debut with Syracuse (AHL) at the conclusion of his junior season. 2000-01: Recorded 33 points (5q-28a) in 70 games as a WHL rookie with Kamloops ... Trailed only Morrisonn among club defensemen in scoring ... Ranked sixth on the team with 146 PIM.


NHL Transactions

Signed by Columbus as a free agent, Sept. 24, 2000 ... Signed by Washington as a free agent, July 2, 2008.

Personal

Supports the Tara Sloan Memorial Fund and Garth Brooks Teammates for Kids ... Hobbies include music, golf and tennis ... Favorite athlete is Lance Armstrong ... Top hockey memories are playing his first NHL game and winning the 2009 Calder Cup.





DAVID STECKEL

Center • Ht.: 6'5" • Wt.: 217 • Shoots: Left Born: March 15, 1982 (West Bend, Wis.)

Drafted: Los Angeles' first-round choice, 30th overall, in the 2001 Entry Draft

Acquired: Signed as a free agent, Aug. 25, 2005



vs. tl	he NH	IL.			
	GP	G	ΑF	Pts	PIM
ANA	2	1	1	2	4
ATL	20	2	3	5	9
BOS	9	0	1	1	0
BUF	13	0	1	1	0
CGY	2	1	0	1	2
CAR	17	0	1	1	4
CHI	2	0	2	2	4
COL	3	2	0	2	2
CBJ	5	0	1	1	2
DAL	1	0	1	1	0
DET	4	1	0	1	0
EDM	3	0	0	0	0
FLA	18	0	2	2	4
LA	3	0	0	0	8
MIN	3	0	0	0	5
MTL	12	2	0	2	0
NSH	3	1	0	1	0
NJ	12	0	1	1	4
NYI	11	0	1	1	4
NYR	13	0	2	2	2
OTT	10	1	1	2	6
PHI	14	1	0	1	4
PHX	3	0	0	0	2
PIT	11	0	3	3	2
SJ	3	0	0	0	2
STL	3	0	1	1	2
TB	18	6	6	12	9
TOR	13	0	1	1	8
VAN	3	0	0	0	0

Play	offs v	s. tl	ne l	НИ	L
	GP	G	ΑF	ts	PIN
NYR	7	0	2	2	2
	_		_	_	

CAREE	R STATISTIC	S	Reg	ular S	eas	on							Pla	yoffs	6		
Year	Team	League	GP	G	Α	Pts	PIM	+/-	PP	SH	GW	S	GP	G	A	Pts	PIM
1998-99	U.S. Under-17	NAHL	51	3	14	17	18	-	-	-	-	-	-	-	-	-	-
	U.S. Under-18	USHL	2	0	0	0	2	-	-	-	-	-	-	-	-	-	-
1999-00	U.S. Under-18	USHL	52	13	13	26	94	-	-	-	-	-	-	-	-	-	-
2000-01	Ohio State	CCHA	33	17	18	35	80	-	-	-	-	-	-	-	-	-	-
2001-02	Ohio State	CCHA	36	6	16	22	75	-	-	-	-	-	-	-	-	-	-
2002-03	Ohio State	CCHA	36	10	8	18	50	-	-	-	-	-	-	-	-	-	-
2003-04	Ohio State	CCHA	41	17	13	30	44	-	-	-	-	-	-	-	-	-	-
2004-05	Manchester	AHL	63	10	7	17	26	-	-	-	-	-	6	1	1	2	4
	Reading	ECHL	9	3	6	9	2	-	-	-	-	-	-	-	-	-	-
2005-06	CAPITALS	NHL	7	0	0	0	0	1	0	0	0	6	-	-	-	-	-
	Hershey	AHL	74	14	20	34	58	-	-	-	-	-	21	10	5	15	20
2006-07	CAPITALS	NHL	5	0	0	0	2	-2	0	0	0	4	-	-	-	-	-
	Hershey	AHL	71	30	31	61	46	-	-	-	-	-	19	6	9	15	16
2007-08	CAPITALS	NHL	67	5	7	12	34	1	0	0	1	66	7	1	1	2	4
2008-09	CAPITALS	NHL	76	8	11	19	34	2	0	2	1	103	14	3	2	5	4
2009-10	CAPITALS	NHL	79	5	11	16	19	4	1	0	1	90	-	-	-	-	
NHL/CAF	PITALS TOTALS		234	18	29	47	87	6	1	2	3	269	21	4	3	7	8

CCHA All-Rookie Team (2001)

CAREER HIGHLIGHTS

First NHL Game: 12/31/05 (WSH 4 vs PHI 3) First NHL Goal: 10/24/07 (WSH 5 vs TB 3, Denis) **First NHL Assist:** 11/24/07 (WSH 5 vs CAR 2)

Most Goals in a Game: 1 (18 times, last: 3/28/10, WSH 3 vs CGY 5)

Most Assists in a Game: 2 (12/26/07, WSH 3 vs TB 2) Most Points in a Game: 3 (12/26/07, WSH 3 vs TB 2, 1G-2A) **Most Shots in a Game:** 5 (3 times, last: 12/26/09, WSH 4 vs NJ 1) **Most PIM in a Game:** 5 (3 times, last: 1/12/10, WSH 4 at TB 7) **Most Ice Time in a Game:** 22:26 (11/6/07, WSH 1 at ATL 2) Multiple-Point Games: 2 (11/19/08, WSH 6 at ANA 4, 1G-1A)

Longest Assist Streak: 2 (12/16/08-12/18/08, 2A) **Longest Point Streak:** 3 (12/30/08-1/3/09, 1G-2A)

Penalty Shots: None Shootouts: 0/1

PLAYOFF CAREER HIGHLIGHTS

Most Goals in a Game: 1 (4 times, last: 5/11/09, WSH 5 at PIT 4 OT)

Most Assists in a Game: 2 (4/26/09, WSH 5 at NYR 3)

Most Points in a Game: 2 (2 times, last: 4/26/09, WSH 5 at NYR 3, 2A)

DID YOU KNOW?

David Steckel scored the overtime winner at Pittsburgh in Game 6 of the Eastern Conference Semifinal last year, the first playoff overtime win for the Capitals in eight years.



DAVID STECKEL

2009-10

Played in 79 games, second to Nicklas Backstrom (82) ... Registered 16 points (5g-11a) ... His 11 assists tied his career high set last season ... Team was 13-1-2 when recorded a point ... Second in the NHL in faceoffs at 59.2% ... Led the league with a 63.1% faceoff success rate at home ... Ended the season with a +4 rating, a career high ... Second among team forwards with 114 hits ... Three of his five goals came in the third period ... Averaged 12:24 TOI per game and was second on the team with an average of 2:51 shorthanded TOI per game ... Scored his first NHL PPG at PHI (12/5) ... Had a goal and was +2 at COL (12/15) ... Took a season-high five shots vs. NJ (12/26) ... Scored the GWG vs. DET (1/19) ... Doled out seven hits at CHI (3/14) ... Had a goal and two assists in his last seven games.

Career

2008-09: Posted career highs in points (19), goals (8), assists (11), shots (103) and games played (76) in his second full NHL season ... Led the team and ranked fifth in the NHL with a 57.9 winning faceoff percentage ... Recorded three shorthanded points (2g-1a)... Led the team and was third among NHL forwards with 3:48 of shorthanded ice time per game ... Capitals were 6-2-0 when he scored a goal and 15-2-1 when he recorded a point \dots Tied for fourth on the team with five game-winning assists \dots Recorded a goal and an assist 11/19 at ANA ... Played his 100th career game 11/29 at CBJ ... Had a careerbest three-game point streak from 12/30—1/3 (1g-2a) ... Won nine out of his 10 faceoffs vs. COL on 1/20 ... Recorded three goals and five points in 14 Stanley Cup playoff games, with all three goals coming in the ECSF vs. PIT ... Led the team and ranked fourth in the league through two playoff rounds at 58.4% on faceoffs (finished fourth in the playoffs) ... Had two assists in Game 6 of the ECQF at NYR (4/26) ... Scored goals in each of the first two games of the ECSF vs. PIT (5/2, 5/4) ... Scored the OT winner and won 73% of his faceoffs in Game 6 at PIT in the ECSF. 2007-08: Registered 12 points (5g-7a) in 67 games in his first full NHL season ... Averaged 13:33 ice time, posting more than 15 minutes 17 times ... Led the team and ranked seventh in the league with a 56.3% faceoff percentage ... Capitals were 5-0-0 when he registered a goal and 8-2-0 when he had a point ... Recorded even or better plus-minus rating in 51 of 67 games ... Won 18 faceoffs at BUF (10/13), the most for a Caps center all year ... Posted first career NHL goal vs. TB (10/24) ... Skated career-high 22:26 at ATL (11/6) ... Recorded first career NHL assist vs. CAR (11/24) ... Scored eight seconds into the second period 12/15 at TB, the fastest Caps goal to start a period of the year ... Notched a goal and two assists 12/26 vs. TB ... Scored the GWG vs. COL (1/9) ... Posted points in back-to-back games (2/15 at FLA, 2/16 at TB) ... Scored four of his five goals against TB (10/24, 12/15, 12/26, 2/16), beating three different Lightning goaltenders (Marc Denis, Karri Ramo, Johan Holmqvist) ... The first NHL player to score his first three goals against one team but three different goaltenders since EDM's Raimo Summanen vs. LA (3/31/84—10/20/85 vs. Markus Mattsson, Bob Janecyk and Darren Eliot) ... Had a goal and an assist in seven playoff games ... Scored his first career NHL playoff goal in Game 1 of the ECQF vs. PHI (4/11). 2006-07: Saw action in five games during three NHL stints ... Won 62.0% of his faceoffs ... Was a +1, had three shots on goal and skated a season-high 19:22 at ATL (4/4) ... Played 71 games with Hershey (AHL) and was second on the team in goals (30) and plus/minus rating (+28) ... Ranked tied for 17th in the AHL in goals and third in the league in plus/minus rating ... His five shorthanded goals tied for the AHL lead ... Finished third on the Bears in assists (31) and points (61) ... Closed the AHL regular season with a 12-game point streak ... Posted 15 points (6q-9a) in 19 playoff games ... Finished tied for 10th in the AHL in playoff scoring and tied for fourth in plus/minus rating (+10) ... Led the AHL with three SHGs ... Ranked fifth on Hershey in playoff scoring, sixth in goals and first in plus/minus rating. 2005-06: Played seven games for Washington in four NHL stints ... Finished with a +1 rating and was not on the ice for an even-strength goal against ... Made his NHL debut vs. PHI (12/31) ... Skated a season-high 10:48 vs. TOR (2/3) ... Shared the team lead with 74 games played in Hershey ... Finished 13th on the Bears in scoring with 34 points (14q-20a) ... Point total doubled his output from his rookie AHL season ... Four of his goals were SHGs ... Two goals came on the power play and two were game-winners ... Played in all 21 playoff games in Hershey's run to the Calder Cup ... Finished third on the team and seventh in the AHL in playoff goals with 10 ... Ranked tied for fifth on the team and tied for 16th in the league with 15 playoff points ... Scored goals in four straight playoff games from 4/21—5/4 ... Had a two-goal game vs. Portland (5/20). 2004-05: Spent most of his first professional season playing for Manchester (AHL) ... Head coach in Manchester was Bruce Boudreau ... Posted 17 points (10g-7a) in 63 games ... Was named the Monarchs Booster Club's Player of the Month for March ... Added a goal and an assist in six playoff games ... Played nine games with Reading (ECHL) ... Recorded three goals and six assists.

College Career

Played four years at Ohio State (CCHA), surpassing the century mark in points (105). **2003-04:** Matched his career high in goals (17) and added 13 assists ... Helped lead the team to the NCAA Tournament. 2002-03: Helped lead the team to the NCAA Tournament with 18 points (10q-8a) in 36 games. 2000-01: Made an impressive debut as a freshman, recording 35 points (17g-18a) in 33 games ... Earned CCHA All-Rookie Team honors. 1998-00: Played two seasons with USA Hockey's National Team Development Program.


Transactions

Los Angeles' first-round choice, 30th overall, in the 2001 Entry Draft ... Signed as a free agent by Washington, Aug. 25, 2005.

Personal

Supports the American Cancer Society ... Spends time golfing, reading and landscaping in the offseason ... Favorite sport other than hockey is golf ... Top hockey memory is winning the 2006 Calder Cup.





JOSE THEODORE

JOE-zay THEE-uh-dohr

Goaltender • Ht.: 5'11" • Wt.: 185 • Catches: Right

Born: September 13, 1976 (Laval, Quebec)

Drafted: Montreal's second-round choice, 44th overall, in the 1994 Entry Draft

Acquired: Signed as a free agent, July 1, 2008



vs. t	he	NH	L					
	GP	Min	S0	W	L	ОТ	GAA	Sv%
ANA	11	633	1	6	4	0	2.84	.913
ATL	21	1162	0	14	5	0	2.63	.906
BOS	29	1686	2	13	12	3	2.42	.921
BUF	26	1427	1	10	13	1	2.77	.899
CGY	21	1133	1	9	8	2	2.28	.918
CAR	33	1867	4	16	12	3	2.73	.905
CHI	12	698	0	5	6	1	2.58	.899
CBJ	9	541	0	5	3	1	2.33	.917
DAL	15	816	0	3	9	3	3.38	.889
DET	9	537	1	3	6	0	2.46	.931
EDM	17	936	0	5	10	0	3.72	.869
FLA	32	1767	3	16	11	3	2.54	.915
LA	12	664	0	5	5	0	3.25	.889
MIN	9	515	1	3	4	2	2.33	.914
MTL	4	222	1	2	1	1	3.57	.877
NSH	9	404	0	4	3	0	2.53	.914
NJ	22	1247	1	6	14	2	2.75	.907
NYI	28	1562	5	16	9	2	2.11	.928
NYR	25	1464	1	13	9	3	2.54	.913
OTT	26	1533	0	8	13	4	3.21	.898
PHI	24	1328	0	14	8	1	2.75	.913
PHX	10	576	0	5	1	3	2.60	.909
PIT	25	1520	3	18	4	3	2.41	.914
SJ	13	747	0	6	6	0	2.57	.919
STL	7	385	0	1	5	1	4.20	.847
TB	19	1124	1	11	6	2	2.14	.931
TOR	27	1539	1	7	11	6	2.69	.905
VAN	25	1413	0	11	10	3	2.72	.906

Playoffs vs. the NHL

	GP	Min	S0	W	L	GAA	Sv%
ANA	4	255	0	0	4	3.53	.894
BOS	13	810	1	8	5	2.30	.929
BUF	2	85	0	1	1	0.71	.960
CAR	6	326	0	2	4	3.31	.911
DAL	5	317	0	4	1	2.65	.910
DET	4	86	0	0	4	6.92	.826
MIN	6	383	0	4	2	1.88	.940
NJ	2	168	0	1	1	2.50	.935
NYR	1	59	0	0	1	4.07	.810
PIT	2	73	0	0	0	1.64	.909
TB	4	227	0	0	4	3.44	880

CAREE	R STATISTIC	CS	Re	gul	ar 🤄	Sea	son						Playoffs	
Year	Team	League	GP	W	L	Т	MIN	GA	SO GAA	SA	SPCT	GP	W L Min	GAA
1992-93	St-Jean	QMJHL	34	12	16	2	1776	112	0 3.78	-	-	3	0 2 175	3.77
1993-94	St-Jean	QMJHL	57	20	29	6	3225	194	0 3.61	-	-	5	1 4 296	3.65
1994-95	Hull	QMJHL	58	32	22	2	3348	193	5 3.46	-	-	21	15 6 1263	2.80
	Fredericton	AHL	-	-	-	-	-	-		-	-	1	0 1 60	3.00
1995-96	Hull	QMJHL	48	33	11	2	2807	158	0 3.38	-	.889	5	2 3 299	4.01
	Montreal	NHL	1	0	0	0	8	1	0 6.69	2	.500	-		-
	Canada	WJC	4	4	0	0	240	6	0 1.50	-	-	-		-
1996-97	Fredericton	AHL	26	12	12	0	1469	87	0 3.55	-	.898	-		-
	Montreal	NHL	16	5	6	2	821	53	0 3.87	508	.896	2	1 1 168	2.50
1997-98	Fredericton	AHL	53	20	23	8	3053	145	2 2.85	854	.898	4	1 3 237	3.28
	Montreal	NHL	-	-	-	-	-	-		-	-	3	0 1 120	0.50
1998-99	Montreal	NHL	18	4	12	0	913	50	1 3.29	406	.877	-		-
	Fredericton	AHL	27	12	13	2	1609	77	2 2.87	929	-	13	8 5 694	3.03
1999-00	Montreal	NHL	30	12	13	2	1655	58	5 2.10	717	.919	-		-
	Canada	WC	8	5	3	0	478	13	2 1.63	-	-	-		-
2000-01	Quebec	AHL	3	3	0	0	180	9	0 3.00	79	.886	-		-
	Montreal	NHL	59	20	29	5	3298	141	2 2.57	1546	.909	-		-
2001-02	Montreal	NHL	67	30	24	10	3864	136	7 2.11	1972	.931	12	6 6 686	3.06
2002-03	Montreal	NHL	57	20	31	6	3419	165	2 2.90	1797	.908	-		-
2003-04	Montreal	NHL	67	33	28	5	3961	150	6 2.27	1860	.925	11	4 7 678	2.39
	Canada	W-Cup	-	-	-	-	-	-		-	-	-		-
2004-05	Djurgardens IF	Sweden	17	-	-	-	1024	42	0 2.46	-	-	12	728	2.23
2005-06	Montreal	NHL	38	17	1 5	5	2114	122	0 3.46	1025	.881	-		-
	Colorado	NHL	5	1	3	1	296	15	0 3.04	133	.887	9	4 5 573	3.04
2006-07	Colorado	NHL	33	1 3	1 5	1	1748	95	0 3.26	870	.891	-		-
2007-08	Colorado	NHL	53	28	21	3	3028	123	3 2.44	1376	.910	10	4 6 513	3.15
	Lake Erie	AHL	1	0	1	0	60	3	0 3.00	24	.875	-		-
2008-09	CAPITALS	NHL	57	32	17	5	3287	157	2 2.87	1572	.900	2	0 1 97	3.71
2009-10	CAPITALS	NHL	47	30	7	7	2586	121	1 2.81	1352	.911	-		
CAPITALS	STOTALS		104	62	24	12	5873	278	3 2.84	2924	.905	2	0 1 97	3.71
NHL TOTAL	LS		548	245	221	52	30,999	1,387	29 2.68	15,127	.908	49	19 27 2,836	2.79

QMJHL Second All-Star Team (1995, 1996) • NHL Second All-Star Team (2002) • MBNA Roger Crozier Saving Grace Award (2002) • Vezina Trophy (2002) • Hart Trophy (2002) • NHL All-Star Game (2002, 2004)



JOSE THEODORE

CAREER HIGHLIGHTS

First NHL Game: 2/21/96 (MTL 3 at HFD 5) First NHL Win: 11/6/96 (MTL 6 at ANA 5) First NHL Shutout: 4/7/99 (MTL 2 vs CAR 0)

Most Shots Faced in a Game: 50 (11/3/96, MTL 4 at PHX 4) Most Saves in a Game: 47 (2/10/97, MTL 4 vs SJ 2)

Longest Win Streak: 10 (1/13/10-2/7/10)

Longest Streak without a Regulation Loss: 23 (1/13/10-4/9/10, 20-0-3)

Longest Losing Streak: 8 (11/11/98-2/11/99) Longest Winless Streak: 8 (11/11/98-2/11/99, 0-8-0) Longest Shutout Sequence: 154:58 (2/26/04-3/1/04)

Penalty Shots: 10 attempts, 2 GA

Shootouts: 15-8 record, 20 GA on 78 attempts

A 14th-year professional and former Hart and Vezina Trophy winner ... Ranks seventh among active goalies in games played (548) and in wins (245) ... One of seven goaltenders with 30-plus wins each of the last two seasons, along with Marc-Andre Fleury, Miikka Kiprusoff, Henrik Lundqvist, Roberto Luongo, Ryan Miller and Evgeni Nabokov.

2009-10

Played 47 games with a 30-7-7 record ... Had the highest winning percentage (.761) of any goaltender in franchise history ... Ranked tied for 13th in the NHL in wins (30), his fourth 30-win season ... Became the first Caps goaltender to post back-to-back 30-win seasons since Olie Kolzig (2001-02 and 2002-03) ... Finished the season 20-0-3 with a 2.58 GAA and a .922 save percentage in games since Jan. 13 ... His 23 straight decisions without a regulation loss are the most in team history ... Had a career-best 10-straight wins, matching a Caps' franchise record (1/3-2/7) ... Posted a 2.81 GAA and a .911 save percentage ... Tied for seventh among NHL goaltenders with two assists ... Was 2-2 in shootouts ... Stopped all three penalty shots faced this season (10/27 vs. PHI, 2/2 at BOS, 3/10 vs. CAR) ... Allowed two or fewer goals on 23 occasions ... Was the opening night starter, stopping 19 BOS shots in a 2-1 win (10/1) ... Made 41 saves in a 4-2 win vs. PHI (10/27) ... Made 44 saves, his most as a Cap, in a 3-2 win vs. DET (1/19) ... Stopped 41 shots in a 4-1 win at BOS (2/2) ... Posted his 29th career shutout with 30 saves in a 2-0 win on 3/6 vs. NYR.

Career

2008-09: Played in 57 games for Washington with a 32-17-5 record... Ranked 12th in the NHL in wins (32), his third 30-win season and just one shy of his career high ... Became just the third Capitals goaltender to win 30 games in a season (Jim Carey, Olie Kolzig) ... Posted a 2.87 GAA and a .900 save percentage ... His 1,415 saves ranked tied for 17th in the NHL and only four goaltenders who played less games made more saves ... Tied for third among NHL goaltenders with three assists ... Was 4-4 in shootouts ... Allowed two or less goals on 24 occasions... Earned his first win as a Cap on 10/11 vs. CHI ... Turned away all 13 shots he faced in 40 minutes of relief duty in a 5-1 win at CAR (11/12) ... Stopped 28 shots in a 3-0 shutout of his former team on 11/28 vs. MTL ... Won a season-high six straight games from 12/23—1/6, recording a .932 save percentage during that time; the six straight wins represented the second-longest such streak of his career ... Stopped 33 PHI shots and all three shootout attempts in a 2-1 Caps win on 1/6 ... Became the 11th active goaltender with 200 career wins on 1/19 at NYI ... Turned aside 34 shots in a 4-3 OT win at BOS (2/28) ... Made a season-high 35 saves in

PLAYOFF CAREER HIGHLIGHTS

Most Shots Faced in a Game: 59 (4/24/97, MTL 4 vs NJ 3) Most Saves in a Game: 56 (4/24/97, MTL 4 vs NJ 3)

Shutouts: 1 (4/19/04, MTL 2 at BOS 0)

DID YOU KNOW?

Jose Theodore became the third Capitals goaltender to win 30 games in a season in 2008-09, joining Olie Kolzig and Jim Carey, and fell just one win shy of his career high

a 2-1 win at PHI (3/12) and at FLA (4/11) ... Posted his 28th career shutout at FLA (3/17) making 19 saves; did not see a shot in the third period ... Played in his 500th NHL game, the eighth active goaltender to do so, vs. TB (4/9) ... Played in two playoff games for the Capitals, stopping 27 out of 33 shots he faced. 2007-08: Posted his most wins (28) and appearances (57) since 2003-04 ... Ranked tied for 16th in the NHL in wins, tied for 15th in GAA (2.44) and tied for 20th in save percentage (.910) ... Recorded three shutouts ... Went 12-4-1 with a 2.27 GAA in his last 18 starts ... Was 21-13-2 in his last 37 starts with a 2.24 GAA and a .919 save percentage ... Allowed two goals or fewer in 23 of those 37 appearances ... Posted the NHL's fifth-lowest GAA since 1/1 (2.24) ... Started 20 of the final 21 games ... Went 6-1 in shootouts ... Was 4-1-0 against the Southeast Division (2.17 GAA, .925), with the lone loss coming to the Capitals ... Made a rehab start on 10/6 for Lake Erie (AHL) after recovering from knee surgery ... Made a season-high 39 saves in a 3-2 overtime win 10/26 at CGY ... Played in his 400th NHL game on 11/20 at CGY ... Started a season-high 11 straight games from 1/5-1/30, posting a 6-4-1 record, one shutout, a 1.94 GAA and a .930 save percentage ... Made 32 saves in a 3-0 win at TB (1/15), his first shutout since 2/28/04 vs. CAR ... Stopped 10 of 12 shootout attempts in a 3-2 win 2/22 at PHX, the longest shootout in COL history ... Posted his 25th career shutout with a 1-0 win vs. ANA (3/6) ... Won six straight starts from 2/26—3/8, one shy of his career-best seven game streak in 2001-02 ... Started all 10 COL playoff games ... Ranked fourth in the NHL in GAA (1.88) and save percentage (.940) in the first round ... Made 38 and 34 saves, respectively, as COL won Games 5 and 6 to close out the first-round series against MIN, allowing three goals combined in those two games. 2006-07: Played 33 games (29 starts) in his first full season in COL ... Went 2-0 in shootouts, stopping all six attempts he faced ... Stopped 41 shots in a 5-3 win at CBJ on 11/1, the most saves by a COL goaltender since 12/21/02 (Patrick Roy, 45) ... Won his last start, 4/8 vs. CGY. 2005-06: Appeared in a combined 43 games with MTL and COL ... Won his first three starts of the year ... Had three winning streaks of at least three games ... Made 34 saves and was the winning goaltender for MTL in the Heritage Classic, the first outdoor game in NHL history, 11/22 at EDM ... Acquired by COL via trade on 3/8 but missed his first 13 games with a foot injury ... Won his first start with COL, making 21 saves 4/11 vs. PHX ... Started all nine playoff games for COL, posting a 4-5 record ... Won each of his first three starts (4/22—4/26), matching his longest playoff winning streak ... Made 50 saves in a 3-2 overtime win at DAL in Game 5 to close out the WCQF (4/30). 2004-05: Played 17 games for Djurgardens IF in Sweden. 2003-**04:** Won MTL's Molson Cup for the fourth year in a row ... Posted a career-best 33 wins and matched his career high with 67 GP ... Played in the NHL All-Star Game ... NHL



JOSE THEODORE

Defensive Player of the Week for the week ending 2/29 (4-0-0, 1.21 GAA, 1 SO, .953 save percentage) ... Played all 11 playoff games for MTL, with a .919 save percentage ... Led MTL back from a 3-1 deficit in the ECQF vs. BOS ... Made 32 saves for his first career playoff shutout in Game 7 of the ECQF at BOS (4/19) ... Named to Team Canada for the 2004 World Cup of Hockey, but did not appear in a game. 2002-03: Posted his third straight 20-win season ... MTL's Molson Cup winner for the third consecutive year, the first player to do that since Guy Lafleur won six straight from 1975-80 ... Won four games in a row from 12/14—12/21, with a .950 save percentage in that time. **2001-02**: Won the Hart Trophy as the NHL's most valuable player ... Won the Vezina Trophy as the league's top goaltender ... Became just the sixth goaltender in NHL history to win the Hart Trophy and the first since Dominik Hasek won back-to-back in 1997 and '98 ... Led all goaltenders with a .931 save percentage to capture the Roger Crozier Saving Grace Award ... Named to the NHL Second All-Star Team ... Played in the NHL All-Star Game ... Tied for second in the NHL in shutouts (7) and fourth in GAA (2.11) ... Won 30 games for the first time in his career ... Recorded career bests in save percentage and shutouts ... Became the first MTL goaltender to post assists in back-to-back games (1/19 and 1/21) ... Enjoyed a career-high seven-game winning streak from 3/28—4/9 ... Started all 12 MTL playoff games, posting a 6-6 record and a .915 save percentage. **2000-01:** Recorded his first career 20-win season ... Became the sixth goaltender in NHL history to score a goal in a regular season game 1/2 at NYI ... Also posted a shutout in that game. **1999-00:** Ranked second in the NHL in save percentage (.919) in his first full NHL season ... Was edged for the Roger Crozier Saving Grace Award by Ed Belfour (.919159 to Theodore's .919107) ... Tied for third in the league in GAA (2.10), a career best, and fourth in shutouts (5). 1998-99: Split the season between MTL and Fredericton (AHL) ... Recorded his first NHL shutout 4/7 vs. CAR. 1997-98: Spent the entire regular season with Fredericton, with a 20-23-8 record in 53 games ... Appeared in three playoff games for MTL, allowing just one goal in 120 minutes. 1996-97: Played 16 games in two stints with MTL ... Made his first NHL start 11/2 at SJ (4-3 loss) ... Earned his first NHL win in his third career start, 11/6 at ANA ... Made a career-high 47 saves in a 4-2 win 2/10 vs. SJ ... Went 12-12-0 in 26 games for Fredericton ... Made his Stanley Cup playoff debut with two starts in the ECQF vs. NJ ... Stopped 56 shots in a 4-3 tripleovertime win in Game 4 of the ECQF vs. NJ (4/24). 1995-96: Made his NHL debut 2/21 at HFD, playing the final eight minutes and stopping one of two shots he faced.

Junior Career

Spent four years in the QMJHL, two with St-Jean and two with Hull. 1995-96: Named to the QMJHL Second All-Star Team ... Finished second in the league with 33 wins for Hull. 1994-95: Backstopped Hull to the QMJHL championship ... Named to the QMJHL Second All-Star Team ... Led the league in games (58), wins (32) and minutes (3,348) as well as playoff games (21), wins (15) and minutes (1,263). 1993-94: Posted 20 wins for St-Jean while finishing second in the QMJHL in games (57) and minutes (3,225). 1992-93: Posted a 12-16-2 record in his QMJHL rookie season.

International Career

Has represented Canada at three major international competitions. 2004: Named to Team Canada for the World Cup but did not play. 2000: Went 5-3-0 at the World Championship ... Led the tournament in GAA (1.63), save percentage (.932) and shutouts (2) ... Was named to the Second All-Star Team. 1996: Won the gold medal at the World Junior Championship and was named the tournament's best goaltender.

NHL Transactions

Selected by Montreal in the second round, 44th overall, in the 1994 Entry Draft ... Traded to Colorado by Montreal for David Aebischer, March 8, 2006 ... Signed as a free agent by Washington, July 1, 2008.

Personal

Spends his summers in Montreal ... Enjoys playing the guitar and golfing ... Favorite athlete is Muhammed Ali ... Favorite things about Washington, D.C., are Capitals fans and the terrific restaurants.





SEMYON VARLAMOV

SEHM-yahn var-LA-mohv

Goaltender • Ht.: 6'2" • Wt.: 209 • Catches: Left

Born: April 27, 1988 (Kuybyshev, USSR; now Samara, Russia)

Drafted: Capitals' first-round choice, 23rd overall, in the 2006 Entry Draft



vs. t	he NHL
-------	--------

	GP	Min	S0	W	L	ОТ	GAA	Sv%
ATL	5	267	0	4	0	0	2.47	.911
BOS	1	65	0	0	0	1	2.77	.921
BUF	2	122	1	1	0	1	2.46	.909
CGY	1	48	0	0	1	0	2.50	.833
CAR	2	128	0	0	0	2	2.81	.900
DAL	1	65	0	0	0	1	2.77	.885
FLA	1	60	0	1	0	0	2.00	.929
MIN	1	60	0	1	0	0	1.00	.967
MTL	2	124	0	2	0	0	1.94	.930
NSH	1	65	0	1	0	0	1.85	.917
NJ	1	59	0	0	1	0	3.05	.906
NYI	1	58	0	1	0	0	1.03	.962
NYR	1	60	0	1	0	0	2.00	.900
OTT	2	120	0	0	1	1	5.00	.846
PHI	1	34	0	0	0	0	7.06	.840
PIT	1	60	0	1	0	0	3.00	.897
SJ	1	40	0	1	0	0	0.00	1.000
STL	1	60	0	1	0	0	2.00	.935
TB	4	238	1	3	1	0	2.27	.918
TOR	2	125	0	1	0	1	2.40	.929

Playoffs vs. the NHL

	GP	IVIIN	SU	w	L	GAA	Svy
NYR	6	358	2	4	2	1.17	.952
PIT	7	401	0	3	4	3.75	.898

CAREE	R STATISTI	ICS	Re	gula	ar S	ea	son						Pla	yoffs	6	
Year	Team	League	GP	W	L	Т	MIN	GA	S0	GAA	SA	SPCT	GP	W	L Min	GAA
2004-05	Yaroslavl2	Russia3	8	-	-	-	480	15	1	1.90	-	-	-	-		-
2005-06	Yaroslavl2	Russia3	33	-	-	-	1782	60	8	2.02	-	-	-	-		-
	Russia	WJC	1	1	0	0	60	1	0	1.00	-	-	-	-		-
2006-07	Yaroslavl	Russia	31	15	7	6	1810	64	3	2.12	-	-	6	-	- 368	2.94
	Russia	WJC	6	5	1	0	358	9	2	1.51	-	-	-	-		-
2007-08	Yaroslavl	Russia	44	-	-	-	2592	106	3	2.45	-	-	16	-	- 924	1.62
2008-09	CAPITALS	NHL	6	4	0	1	329	13	0	2.37	159	.918	13	7 (6 759	2.53
	Hershey	AHL	27	19	7	1	1551	62	2	2.40	736	.916	-	-		-
2009-10	CAPITALS	NHL	26	15	4	6	1527	65	2	2.55	718	.909	-	-		-
	Hershey	AHL	3	3	0	0	185	6	0	1.95	90	.933	-	_		-
NHL/CAP	ITALS TOTAL	.s	32	19	4	7	1856	78	2	2.52	877	.911	13	7 (6 759	2.53

CAREER HIGHLIGHTS

First NHL Game: 12/13/08 (WSH 2 at MTL 1) **First NHL Win:** 12/13/08 (WSH 2 at MTL 1)

First NHL Shutout: 11/25/09 (WSH 2 vs BUF 0, 25 saves) Most Shots Faced in a Game: 41 (10/29/09, WSH 4 at ATL 3) Most Saves in a Game: 38 (2 times, last: 11/21/09, WSH 2 at TOR 1 SO)

Longest Win Streak: 5 (10/3/09-10/29/09)

Longest Streak without a Regulation Loss: 5 (2 times, last: 10/3/09-10/29/09, 5-0-0)

Penalty Shots: 1 attempt, 0 GA

Shootouts: 3-4 record, 9 GA on 33 attempts

PLAYOFF CAREER HIGHLIGHTS

Most Shots Faced in a Game: 42 (3 times, last: 5/11/09, WSH 5 at PIT 4 OT)

Most Saves in a Game: 39 (5/6/09, WSH 2 at PIT 3 OT)

Shutouts: 2 (last: 4/24/09, WSH 4 vs NYR 0)

DID YOU KNOW?

Last year Semyon Varlamov became just the fourth goaltender in NHL history to record a playoff shutout before his 21st birthday, joining Harry Lumley, Patrick Roy and Carey Price.



SEMYON VARLAMOV

In his second season in North America after posting a 7-6 playoff record for Washington last year ... Improved his career record to 19-4-7 this year.

2009-10

Spent the bulk of his rookie NHL season in WSH, ranking second on the team in games played (26) and wins (15) ... Led the Capitals in GAA (2.55) and shutouts (2) ... Had a 9-2-2 record at home with a 2.05 GAA and a .921 save percentage ... Went 3-1-1 against Western Conference teams (1.73, .925) ... Started 14 of the first 30 games ... Played 58 minutes in relief and earned the win (25 saves, 1 GA) in a 5-4 shootout win 11/11 vs. NYI ... Stopped 25 shots for his first career regular-season shutout, 2-0, on 11/25 vs. BUF ... Had his second shutout four starts later, 12/7 at TB (26 saves) ... Suffered an injury and missed 30 games, some of which was spent with Hershey (AHL) ... Made three starts for the Bears, going 3-0-0 and allowing just six goals.

Career

2008-09: Split the season between Washington and Hershey (AHL) ... Was recalled four times to the Capitals ... Finished his NHL regular season without a regulation loss in five starts (4-0-1) ... Became the first Caps goalie to win his first three NHL starts since Jim Carey (who won his first four in 1994-95) ... Made his NHL debut and earned his first win 12/13 at MTL, stopping 31 of 32 shots ... Became the youngest Russian-born goalie to start in the NHL and the first goalie to win his NHL debut at MTL in more than 30 years (since Hardy Astrom of the NYR, 2/25/78) ... Made his NHL playoff debut as the starter for Game 2 of the ECQF vs. NYR and started 13 out of 14 Stanley Cup playoff games ... Tied for first in league with two playoff shutouts ... Was fifth in the league in playoff save percentage (.918), tied for fifth in wins (7) and sixth in GAA (2.53) ... Allowed only seven goals in six games against NYR and never allowed more than three goals in a game, as the Caps erased a 3-1 series deficit to win the series in seven games ... Turned 21 the day before winning Game 7 against NYR (4/28) ... Shut out NYR in Games 3 (33 saves, 4/20) and 5 (20 saves, 4/24) to tie a team record (Olie Kolzig) with two shutouts in a playoff series ... Became only the second Caps goalie to record more than one shutout in a playoff season (Kolzig, four in 1998) ... Joined Kolzig (6) and Don Beaupre (2) as the only goalies in club history with more than one playoff shutout ... Fourth goaltender in NHL history to post a playoff shutout before he turned 21 (Harry Lumley, Patrick Roy, Carey Price) ... Beat PIT in Games 1 and 2 of the ECSF to become the first Caps goalie to win five straight playoff games ... Made 33 or more saves and had a save percentage of .905 or higher in five of seven games against PIT ... Went 19-7-1 with Hershey, posting a 2.40 GAA, a .916 save percentage and two shutouts ... Had a seven-game winning streak from 11/14—12/6 for Hershey ... Went 7-2-0 with a shutout, 2.05 GAA and a .917 save percentage in November ... Turned aside a season-high 38 shots in a 7-2 win 3/28 vs. Bridgeport.

European Career

2007-08: Played 44 games as the top goaltender for Yaroslavl in the Russian Super League ... Posted three shutouts and a 2.45 GAA ... Led Yaroslavl to the championship round of the playoffs ... Posted five shutouts in 16 playoff games ... Had a 1.62 GAA in the postseason ... Selected to Russia's 2008 World Championship team but suffered an injury just before the tournament began. 2006-07: Appeared in 31 games for Yaroslavl in an impressive first season in the Russian Super League ... Posted 15-7-6 record ... Recorded 2.12 GAA in 1,810 minutes with three shutouts ... Led Russia to a silver medal in the 2007 World Junior Championship ... Was one of the last goaltenders cut from Team Russia for the 2007 World Championship. 2005-06: Played 33 games in second season with Yaroslavl's junior team ... Posted eight shutouts ... Recorded 2.02 GAA, allowing only 60 goals in 1,782 minutes. 2004-05: Made his debut with Yaroslav's junior team ... Appeared in eight games, posting 1.90 GAA in 480 minutes ... Served as a backup netminder most of the season.

International Career

Named to the 2010 Russian Olympic team as the third goaltender but did not see action in the tournament ... Has appeared in two World Junior Championships and two Under-18 championships. 2008: Was selected to Russia's 2008 World Championship team but suffered an injury just prior to the tournament. 2007: Posted a 5-1-0 record at the World Junior Championship in Sweden ... Led Russia to finals, falling to Canada 4-2 in lone loss of tournament ... Ranked second among goaltenders in GAA (1.51) and third in save percentage (.934) ... Shared 2007 tournament lead in shutouts with two ... Was named one of Russia's top three performers ... Participated in the Canada-Russia Super Series. **2006:** Member of silver medal-winning Russian squad at the World Junior Championship in Vancouver ... Saw action in one game, a 3-1 victory over Latvia ... Posted 4-0-0 record at Five Nations Tournament, leading Team Russia to tournament title ... Allowed one goal and posted a 0.33 GAA over four games ... Named best goaltender and to the alltournament team ... Appeared in two games at the U-18 championship ... Posted 1-1-0 record and .907 save percentage. 2005: Posted 2-0-0 record and 3.52 GAA in two games at the Under-18 championship.

NHL Transactions

Selected by Washington in the first round, 23rd overall, in the 2006 Entry Draft.

Personal

Changed the English spelling of his name this summer to more accurately reflect its correct pronunciation ... Looks up to Patrick Roy ... Favorite sport outside of hockey is tennis and Roger Federer is his favorite player ... Enjoys fishing ... Top memory from last season is the Game 7 ECQF win vs. NYR ... If he wasn't playing hockey he would be attending university.





SCOTT WALKER

Right Wing • Ht.: 5'10" • Wt.: 196 • Shoots: Right Born: July 19, 1973 (Cambridge, Ontario)

Drafted: Vancouver's fifth-round choice, 124th overall, in the 1993 Entry Draft

Acquired: From Carolina for a seventh-round choice in the 2010 Entry Draft, March 3, 2010



Vs. the NHL GP G APts PIM ANA 31 6 6 12 51 ATL 24 4 9 13 37 BOS 26 1 7 8 48 BUF 20 5 3 8 63 CGY 33 2 11 13 29 CAR 17 1 3 4 33 CHI 43 6 13 19 57 COL 29 6 16 22 22 CBJ 20 6 9 15 8 DAL 37 7 10 17 48 DET 36 5 8 13 71 EDM 33 7 13 20 75									
	GP	G	ΑI	Pts	PIM				
ANA	31	6	6	12	51				
ATL	24	4	9	13	37				
BOS	26	1	7	8	48				
BUF	20	5	3	8	63				
CGY	33	2	11	13	29				
CAR	17	1	3	4	33				
CHI	43	6	13	19	57				
COL	29	6	16	22	22				
CBJ	20	6	9	15	8				
DAL	37	7	10	17	48				
DET	36	5	8	13	71				
EDM	33	7	13	20	75				
FLA	28	7	8	15	21				
LA	33	5	4	9	85				
MIN	22	10	7	17	20				
MTL	23	3	7	10	18				
NSH	2	0	0	0	2				
NJ	25	3	7	10	18				
NYI	22	3	5	8	55				
NYR	26	4	8	12	41				
OTT	23	1	5	6	38				
PHI	23	3	1	4	24				
PHX	33	11	13	24	83				
PIT	29	7	14	21	4				
SJ	36	9	20	29	32				
STL	40	5	9	14	42				
TB	31	8	7	15	40				
TOR	28	9	8	17	30				
VAN	22	3	6	9	24				
WSH	34	4	9	13	43				

Playoffs vs. the NHL

	GP	G	AF	'ts	PIM
BOS	7	1	2	3	17
DET	6	0	1	1	6
NJ	7	0	2	2	0
PIT	4	0	2	2	2
SJ	5	0	0	0	6

CAREE	R STATISTIC	CS	Reg	ular S	Seas	on							Pla	yoffs	6		
Year	Team	League	GP	G	Α	Pts	PIM	+/-	PP	SH	GW	S	GP	G	A	Pts	PIM
1991-92	Owen Sound	OHL	53	7	31	38	128	_	_	_	_	-	5	0	7	7	8
1992-93	Canada	WC	2	3	0	3	0	_	_	_	-	-	-	-	_	_	_
	Owen Sound	OHL	57	23	68	91	110	_	_	_	-	-	8	1	5	6	16
1993-94	Hamilton	AHL	77	10	29	39	272	_	_	_	-	-	4	0	1	1	25
1994-95	Vancouver	NHL	11	0	1	1	33	0	0	0	0	8	-	-	-	-	-
	Syracuse	AHL	74	14	38	52	334	-	_	_	-	-	-	-	-	-	-
1995-96	Vancouver	NHL	63	4	8	12	137	-7	0	1	1	45	-	-	-	-	-
	Syracuse	AHL	15	3	12	15	52	-	_	_	-	-	16	9	8	17	39
1996-97	Vancouver	NHL	64	3	15	18	132	2	0	0	0	55	-	-	-	-	-
1997-98	Vancouver	NHL	59	3	10	13	164	-8	0	1	1	40	-	-	-	-	-
1998-99	Nashville	NHL	71	15	25	40	103	0	0	1	2	96	-	-	-	-	-
	Canada	WC	10	2	3	5	16	-	_	_	-	-	-	_	-	-	-
1999-00	Nashville	NHL	69	7	21	28	90	-16	0	1	0	98	-	-	-	-	-
2000-01	Nashville	NHL	74	25	29	54	66	-2	9	3	1	159	-	-	-	-	-
	Canada	WC	7	3	3	6	10	-	_	_	-	-	-	_	-	-	-
2001-02	Nashville	NHL	28	4	5	9	18	-13	1	0	0	46	-	-	-	-	-
2002-03	Nashville	NHL	60	15	18	33	58	2	7	0	5	124	-	-	-	-	-
2003-04	Nashville	NHL	75	25	42	67	94	4	9	3	3	157	6	0	1	1	6
2004-05	Cambridge	OHASr	5	2	6	8	4	-	_	_	-	-	-	_	-	-	-
	Dundas	OHASr	1	1	1	2	17	-	-	-	-	-	-	-	-	-	-
	Canada	WC	9	0	0	0	4	-	-	-	-	-	-	-	-	-	-
2005-06	Nashville	NHL	33	5	11	16	36	2	1	0	0	57	5	0	0	0	6
2006-07	Carolina	NHL	81	21	30	51	45	-10	6	0	6	183	-	-	-	-	-
2007-08	Carolina	NHL	58	14	18	32	115	-3	4	2	4	122	-	-	-	-	-
2008-09	Carolina	NHL	41	5	10	15	39	-4	1	0	0	71	18	1	6	7	19
2009-10	Carolina	NHL	33	3	2	5	23	-4	1	0	0	50	-	-	-	-	-
	CAPITALS	NHL	9	2	1	3	9	1	0	0	1	13	-	-	_	-	
NHL TOTA	LS		829	151	246	397	1162	-56	39	12	24	1324	29	1	7	8	31

CAREER HIGHLIGHTS

First NHL Game: 4/13/95 (VAN 6 vs EDM 4) First NHL Goal: 10/14/95 (VAN 7 at SJ 6, Flaherty) First NHL Assist: 4/17/95 (VAN 2 at DAL 2 OT)

Most Goals in a Game: 3 (2 times, last: 12/22/03, NSH 3 vs PHX 3 OT) Most Assists in a Game: 3 (7 times, last: 3/24/07, CAR 6 vs SJ 4) Most Points in a Game: 4 (2 times, last: 2/18/04, NSH 7 vs SJ 3)

Most PIM in a Game: 39 (1/26/98, VAN 2 at PHX 4)

Shootouts: 0/1

PLAYOFF CAREER HIGHLIGHTS

Most Goals in a Game: 1 (5/14/09, CAR 3 at BOS 2)

Most Assists in a Game: 1 (7 times, last: 5/23/09, CAR 2 vs PIT 6) Most Points in a Game: 1 (8 times, last: 5/23/09, CAR 2 vs PIT 6, 1A)

DID YOU KNOW?

Scott Walker's only career playoff goal won Game 7 in overtime against Boston last season, sending Carolina to the Eastern Conference finals.



SCOTT WALKER

2009-10

Played in nine games with WSH and had three points (2g-1a) ... Team was 6-1-2 with him in the lineup ... Missed six games with a knee injury ... Scored two goals and was +2 in his WSH debut vs. TB (3/4) ... Had one assist 3/18 against his former team CAR ... Skated in 33 games for CAR and totaled five points (3g-2a) ... Missed 21 games with a shoulder injury and eight games with an upper-body injury ... Scored CAR's first goal of the season 10/3 at BOS ... Had one assist and was +3 vs. FLA (10/9) ... Recorded one goal and four hits at FLA (12/18).

Career

2008-09: Completed his 14th NHL season and third with CAR ... Sixth among CAR forwards in hits (79) despite missing 41 games due to injury ... Made his season debut at TOR (11/4) after missing the team's first 11 games due to an injury sustained during the preseason ... Scored his first goal of the season at WSH (11/6) ... Netted his second goal of the season with a PPG vs. WSH (11/12) ... Earned his first multi-point game of the season with two assists vs. PHX (11/21) ... Took a season high nine shots and had an assist at BOS (12/20) ... Had his second multi-point game of the season with a goal and an assist vs. TOR (1/15) ... Scored one goal against CGY (3/6) ... Tallied his fifth goal of the season and was +1 vs. NYI (4/7) ... Skated in all 18 of CAR's postseason contests ... Had one assist in Game 3 vs. NJ (4/19) in the ECQF ... Added another assists in Game 4 vs. NJ (4/21) ... Had one assist and nine hits in Game 3 vs. BOS (5/6) in the ECSF ... Assessed 17 PIM for an altercation with Aaron Ward in Game 5 at BOS (5/11) ... Scored the overtime, game-winning goal – his first career playoff goal – in Game 7 at BOS (5/14). 2007-08: Led CAR in penalty minutes (115) despite playing in just 58 of the team's 82 games ... Missed 23 games with an injury ... Led CAR in SHG (2) and was tied for the team lead in shorthanded points (2) ... Tied for second on the team in GWG (4) and tied for fifth in goals (14) ... Had two points (1g-1a) at TOR (10/9) ... Played his 700th NHL game at TB (12/6) ... Scored the overtime GWG vs. TOR (12/18) ... Scored the overtime GWG on the power play vs. BUF (3/8). 2006-07: Played in a career-high 81 games with CAR ... Sixth on the team in goals (21) and points (51) ... Tied for third with six GWG ... Made his CAR debut vs. BUF (10/4) ... First CAR point was an assist against WSH (10/7) ... First CAR goal was at FLA (10/11) ... Scored two goals vs. PIT (10/14) ... Registered his 300th NHL point with a goal vs. ATL (10/25) ... Earned his 200th career assist vs. NYI (1/6) ... Matched his career-high with three assists vs. SJ (3/24). 2005-06: Played in 33 games for NSH and had 16 points (5g-11a) ... Missed 49 games due to injury ... Team was 22-8-3 with him in the lineup ... Skated in his 600th NHL game vs. CBJ (4/3). 2004-05: Played with Cambridge and Dundas (OHA Sr.). 2003-04: Skated in 75 games for NSH ... Established then-franchise records with career-high totals in points (67) and multi-point games (15) ... Posted career-highs in assists (42) ... Matched career-highs in goals (25), power-play goals (9) and shorthanded goals (3) ... Led NSH in goals, assists, points and shooting percentage (15.9%) ... Ranked second on the team and tied for fifth in the NHL with five shorthanded points (3g, 2a) ... Averaged 20:03 TOI ... Played in his 500th NHL game vs. ANA (10/9) ... Notched his second career hat trick vs. PHX (12/22) ... His goal at PHX (12/27) was the first scored at the Glendale Arena ... Named the NHL Offensive Player of the Week for 12/22—12/28 (4gp, 4g, 3a, +6) ... Matched a career-best with a four-point game (1g-3a) vs. SJ (2/18) ... Posted a career-high seven-game pointscoring streak (2g-7a) from 3/1—3/13 ... Notched his 100th NHL goal vs. ANA (3/23) ... With two assists at NYR (3/25), he passed Cliff Ronning as NSH's all-time leading scorer with 227 points ... Made his NHL playoff debut at DET (4/7) and appeared in all six firstround games ... Named NSH's 2004 Chevy Man of the Year (community service). 2002-03: Played in 60 games for NSH and had 33 points (15g-18a) ... Missed 22 games due to injury ... Led team forwards with an average 19:49 TOI ... Tied a career single-game high with three assists - including his 200th NHL point - vs. CBJ (2/8) ... Served as NSH interim captain from 1/12—1/25. 2001-02: Limited to only 28 games ... Missed 54 games while recovering from post-concussion syndrome ... Had nine points (4g-5a)

while averaging 18:38 TOI. 2000-01: Played in 74 games for NSH and registered a career-high in goals (25) ... Led the club in goals (25), PPG (9), SHG (3) and shorthanded points (5) ... Second on the team in points (54) and power-play points (23) ... Fourth on the club and led team forwards with 19:17 TOI ... Tallied his first career hat trick and became the first-ever Predator to record a hat trick at the Gaylord Entertainment Center vs. COL (12/26) ... Hat trick was also part of his first career four-point game (3g, 1a) ... Recorded his 100th NHL assist at SJ (1/13). 1999-00: Skated in 69 games for NSH ... Had 28 points (7g-21a) ... Second on the team and led all forwards with 90 PIM. 1998-99: Played in 71 games for NSH and ranked third on the club in assists (25) and fourth in points (40) ... Collected 100 PIM for the fourth straight season ... Made his NSH debut on 10/10 vs. FLA ... Recorded the first SHG in NSH franchise history at CHI (10/24) ... Set a franchise single-game record by collecting 25 PIM vs. LA (3/4). 1997-98: Appeared in 59 games for VAN totaling 13 points (3g, 10a) ... Was plus or even in 42 of his 59 games played ... Finished sixth on the club with 164 PIM ... Notched the first NHL goal scored outside of North America when he scored at 12:10 of the first period of VAN's 1997-98 season opener against Anaheim in Tokyo, Japan ... The puck now resides in the Hockey Hall of Fame. 1996-97: Notched 18 points (3g-15a) in 64 games with VAN ... Ranked third on the team with 132 PIM ... Played his 100th career game vs. FLA (1/14). 1995-96: Finished second on VAN with 137 PIM in only 63 games ... Scored his first NHL goal vs. SJ (10/14) ... Had 15 points (3g-12) in 15 games with Syracuse (AHL) ... Had 17 points (9g-8a) in 16 playoff games for Syracuse. 1994-95: Made his NHL debut with VAN vs. EDM (4/13) ... Notched his first NHL point, an assist, vs. DAL (4/17) ... Played 74 games for Syracuse and had 52 points (14g-38a) ... Led the AHL with 334 PIM. 1993-94: Appeared in 77 games for Hamilton (AHL) and had 39 points (10g-29a).

Junior Career

1992-93: Finished the season with 91 points (23g-68a) in 57 games for Owen Sound (OHL) ... Named to the OHL Second Team All-Star... Played two games for the Canadian National Junior team and had three goals. 1991-92: Tallied 38 points (7g-31a) in 53 regular games for Owen Sound ... Had seven assists in five playoff games.

International Career

2005: Played in nine games for Team Canada at the World Championship and helped lead Canada to the silver medal. 2001: Competed in seven games for Team Canada at the World Championship ... Was an assistant captain ... Second on the team with six points (3g-3a) ... Had 10 PIM. 1999: Skated in 10 games for Team Canada at the World Championship ... Had five points (2g-3a) and 16 PIM.

NHL Transactions

Selected by Vancouver in the fourth round, 124th overall, in the 1993 NHL Entry Draft ... Claimed by Nashville from Vancouver in the Expansion Draft, June 26, 1998 ... Traded to Carolina by Nashville for Josef Vasicek, July 18, 2006 ... Traded to Washington by Carolina for a seventh-round pick in the 2010 NHL Entry Draft, March 3, 2010.

Personal

Has worked with the Garth Brooks Teammates for Kids Foundation, Goals and Dreams and Kids Can Play ... His biggest hockey influence was his dad ... Most memorable goal came with Carolina and was his overtime, series-clinching goal in Game 7 of the 2009 Eastern Conference Semifinals in Boston ... Emulated Paul Coffey growing up ... First job was working at McDonald's ... Favorite movie is Good Will Hunting ... Favorite television show is Wipeout and favorite band is Rascal Flatts ... Would be a teacher if he were not playing hockey.





KYLE WILSON

Center • Height: 6'1" • Weight: 201 · Shoots: Right

Born: Dec. 15, 1984 (Oakville, Ontario)

Drafted: Minnesota's ninth-round choice, 272nd overall, in the 2004 Entry Draft

Acquired: Signed as a free agent, July 5, 2007



	GP	G	ΑF	'ts	PIM
COL	1	0	2	2	0
VAN	1	0	0	0	0

CAREER HIGHLIGHTS

First NHL Game: 12/15/09 (WSH 6 at COL 1)

First NHL Assist: 12/15/09

(WSH 6 at COL 1)

Most Assists/Points in a Game: 2 (12/15/09, WSH 6 at

COL 1)

CAREE	R STATISTIC	S	Regu	ılar S	eas	on							Play	offs/	,		
Year	Team	League	GP	G	Α	Pts	PIM	+/-	PP	SH	GW	S	GP	G	Α	Pts	PIM
2002-03	Colgate	ECACHL	33	4	2	6	15	-	-	-	-	-	-	-	-	_	-
2003-04	Colgate	ECACHL	37	14	17	31	23	-	-	-	-	-	-	-	-	_	-
2004-05	Colgate	ECACHL	30	5	18	23	12	-	-	-	-	-	-	-	-	_	-
2005-06	Colgate	ECACHL	39	23	18	41	22	-	-	-	-	-	-	-	-	_	-
2006-07	San Antonio	AHL	7	1	0	1	2	-	-	-	-	-	-	-	-	_	-
	South Carolina	ECHL	5	3	2	5	4	-	-	-	-	-	-	-	-	_	-
	Hershey	AHL	54	24	30	54	26	-	-	-	-	-	19	7	9	16	8
2007-08	Hershey	AHL	80	30	31	61	26	-	-	-	-	-	5	0	3	3	2
2008-09	Hershey	AHL	80	28	30	58	31	-	-	-	-	-	22	3	7	10	2
2009-10	Hershey	AHL	77	24	29	53	23	-	-	-	-	-	-	-	-	-	-
	CAPITALS	NHL	2	0	2	2	0	1	0	0	0	1	-	-	-	-	_
NHL/CAF	PITALS TOTALS		2	0	2	2	0	1	0	0	0	1	_	-	-	_	-

ECACHL Second All-Star Team (2006)

2009-10

Played in two games for WSH ... Made his NHL debut on his 25th birthday at COL (12/15) and had two assists ... Skated in 77 games for the Hershey Bears (AHL) ... Tied for fourth on the team with 24 goals and fifth in scoring with 53 points ... Eighth on the team with 29 assists ... Recorded 12 multiple-point games and had two six-game point streaks.

2008-09: Ranked fifth on Hershey (AHL) with 58 points and third with 28 goals ... Registered 17 multiple-point games ... Posted seven PPGs ... Had a season-high three points twice (11/8 at Wilkes-Barre/Scranton and 1/21 at Norfolk; both 2g-1a) ... Recorded assists in five straight games from 10/10—10/25; 6a) ... Had two points in three straight games from 2/21—2/28; 3q-3a) ... Had a pair of three-game goal streaks (11/15—11/22, 4g, and 12/13—12/27, 4g) ... Added 10 points (3g-7a) in the AHL playoffs, appearing in 22 games as Hershey won the Calder Cup ... Recorded two assists in the deciding Game 6 of the Calder Cup finals at Manitoba. **2007-08:** Finished second on Hershey in goals (30) and third in points (61) ... The only Bear to play in all 80 games ... Had a team-high eight GWGs ... Ranked tied for 11th in the AHL in goals and third in GWGs ... Recorded three points (1q-2a) on 12/14 at Norfolk ... Had five multiple-goal games, including a hat trick 1/19 vs. Springfield ... Added an assist in that game vs. Springfield, one of two four-point games on the year (also 2/16 at Binghamton, 2g-2a) ... Scored five goals in a five-game span from 2/16—2/24 ... Had points in seven of the last eight games of the season (5q-6a from 3/29-4/13) ... Recorded three assists in five playoff games. 2006-**07:** Appeared in 54 games with Hershey, posting 24 goals and 54 points ... Finished fifth in points and tied for third in goals ... His 10 PPGs were good for second on the roster ... Ranked fourth on Bears with 30 assists ... Named the team's rookie of the year ... Registered 17 multiple-point games ... Tallied three or more points in six games ... Posted a season-high nine-game point streak from 3/16—4/1 (7g-10a) ... Scored at least two goals in four games ... Posted a hat trick on 3/18 vs. Binghamton ... Notched four points twice over three games (1g-3a, 3/16; 3g-1a, 3/18) ... Recorded seven goals and 16 points in 19 playoff games ... Finished tied for third on the team and tied for seventh in the AHL in playoff scoring ... Shared the lead in playoff scoring among AHL rookies ... Ranked second in goals and tied for second in assists in team playoff scoring race ... Skated in five games (11/19-11/26) with South Carolina (ECHL) before being called up to Hershey ... Tallied five points (3g-2a) during time with Stingrays ... Began season with San Antonio (AHL), scoring one goal in seven games.

College Career

2005-06: Recorded 41 points (23g-18a) in 39 games as a senior at Colgate (ECACHL) ... Led team in scoring ... Tied for third in ECACHL in points ... Led the league in goals ... Tied for second in league and 15th in nation with 10 PPGs ... Earned second-team All-ECAC Hockey League honors. 2004-05: Appeared in 30 games as a junior with the Raiders ... Missed first five games of season with knee injury ... Posted 23 points (5g-18a) on year ... Ranked fifth on the team in scoring ... Tied for team lead in assists. **2003-04:** Skated in 37 games as a sophomore ... Posted 31 points (14g-17a) ... Ranked third in team scoring race ... Tied for second on roster with 14 goals and second with seven PPGs. 2002-03: Appeared in 33 games as a freshman ... Tallied six points (4g-2a) on year ... Four goals led all Colgate rookies ... Finished third among Raiders rookies in points ... Tallied the OT GWG in the longest game in Colgate hockey history, a 4-3 quadruple-overtime win over Dartmouth in the ECACHL quarterfinals (3/18).

NHL Transactions

Selected by Minnesota in the ninth round, 272nd overall, in the 2004 Entry Draft ... Signed by Washington as a free agent, July 5, 2007.

Personal

Enjoys playing golf ... Favorite athlete is Joe Sakic ... Favorite sport outside of hockey is football ... Lists winning the Calder Cup as his top hockey memory.



Players In The System



FRANCOIS BOUCHARD

frahn-SWUH BOO-shahrd

Right Wing • Ht.: 6'1" • Wt.: 195 • Shoots: Left

Born: April 26, 1988 (Sherbrooke, Quebec)

Drafted: Capitals' second-round choice, 35th overall, in the 2006 Entry Draft

2009-10: Posted career highs in goals (21), assists (31), points (52) and games played (77) in his second season with Hershey (AHL) ... Ranked sixth on the Bears in scoring, seventh in goals and seventh in assists ... Finished +21 ... Posted four points (1g-3a) on 10/30 at Hartford and three points (1g-2a) the next night vs. Albany ... Had an eight-game point-scoring streak from 12/19—1/3 (3g-7a).

CAREER	STATISTICS		Regu	lar Sea	ison			Play	offs			
Year	Team	League	GP	G	Α	Pts	PIM	GP	G	Α	Pts	PIM
2004-05	Baie-Comeau	QMJHL	54	11	13	24	13	6	1	1	2	2
2005-06	Baie-Comeau	QMJHL	69	33	69	102	66	4	1	0	1	6
2006-07	Baie-Comeau	QMJHL	68	45	*80	*125	72	11	7	11	18	4
2007-08	Baie-Comeau	QMJHL	68	36	56	92	70	5	1	1	2	6
	Hershey	AHL	4	1	0	1	2	1	0	0	0	2
2008-09	Hershey	AHL	64	15	20	35	34	11	1	2	3	8
2009-10	Hershey	AHL	77	21	31	52	55	-	-	-	-	-

Jean Beliveau Trophy (2007) • QMJHL Second All-Star Team (2007)



TREVOR BRUESS

Center • Ht.: 6'0" • Wt.: 205 • Shoots: Right


Born: Jan. 6, 1986 (Minneapolis, Minn.)

Acquired: Signed as a free agent, March 20, 2009

2009-10: Split his first pro season between South Carolina (ECHL) and Hershey (AHL) ... Began the season with the Bears and posted a goal and an assist in 14 AHL games ... Points came in back-to-back games, including his first professional goal 11/20 at Binghamton ... Compiled 25 points (8g-17a) in 46 games for the Stingrays ... Scored his first ECHL goal and added two more for his first professional hat trick 1/17 vs. Gwinnett ... Had three more points the next game, all assists, 1/22 vs. Reading.

CAREER	STATISTICS		Regul	lar Sea	son			Play	offs			
Year	Team	League	GP	G	Α	Pts	PIM	GP	G	Α	Pts	PIM
2004-05	Fargo-Moorhead	NAHL	51	11	17	28	72	-	-	-	-	-
2005-06	Lincoln	USHL	56	10	17	27	108	9	1	0	1	8
2006-07	Minnesota St.	WCHA	37	3	11	14	102	-	-	-	-	-
2007-08	Minnesota St.	WCHA	38	9	21	30	54	-	-	-	-	-
2008-09	Minnesota St.	WCHA	35	12	5	17	117	-	-	-	-	-
2009-10	Hershey	AHL	14	1	1	2	15	-	-	-	-	-
	South Carolina	ECHL	46	8	17	25	74	-	-	-	-	-





SEAN COLLINS

Defense • Ht.: 6'1" • Wt.: 207 • Shoots: Right

Born: Oct. 30, 1983 (Troy, Mich.)

Acquired: Signed as a free agent, March 17, 2007

2009-10: Played 63 games for Hershey (AHL) in his third pro season ... Scored a goal and added 17 assists ... Finished +26, good for eighth on the team ... His goal was the first of the game 3/17 at Binghamton.

CAREER	STATISTICS		Regul	ar Sea	ison								Play	offs			
Year	Team	League	GP	G	Α	Pts	PIM	+/-	PP	SH	GW	S	GP	G	Α	Pts	PIM
2002-03	Sioux City	USHL	59	6	22	28	89	-	-	-	-	-	4	0	1	1	2
2003-04	Ohio State	CCHA	41	3	12	15	57	-	-	-	-	-	-	-	-	-	-
2004-05	Ohio State	CCHA	40	9	17	26	40	-	-	-	-	-	-	-	-	-	-
2005-06	Ohio State	CCHA	39	7	11	18	63	-	-	-	-	-	-	-	-	-	-
2006-07	Ohio State	CCHA	37	9	19	28	50	-	-	-	-	-	-	-	-	-	-
	Hershey	AHL	3	0	0	0	2	-	-	-	-	-	-	-	-	-	-
2007-08	Hershey	AHL	12	0	0	0	11	-	-	-	-	-	-	-	-	-	-
	South Carolina	ECHL	31	1	13	14	16	-	-	-	-	-	20	1	8	9	24
2008-09	CAPITALS	NHL	15	1	1	2	12	1	0	0	0	-	-	-	-	-	-
	Hershey	AHL	39	1	7	8	38	-	-	_	-	-	6	0	2	2	2
2009-10	Hershey	AHL	63	1	17	18	55	_	_	_	_	-	-	-	-	-	-
NHL/CAF	PITALS TOTALS		15	1	1	2	12	1	0	0	0	-	-	-	-	-	-

CCHA Second All-Star Team (2007)

STEFAN DELLA ROVERE

DEHL-ah ROH-vair

Left Wing • Height: 5'11" • Weight: 199 • Shoots: Left

Born: Feb. 25, 1990 (Richmond Hill, Ontario)

Drafted: Capitals' seventh-round choice, 204th overall, in the 2008 Entry Draft

2009-10: Captained the Barrie Colts (OHL) ... Recorded 41 points (18g-23a) in 57 games ... Ranked second on the team with 125 PIM ... Played in the OHL All-Star Classic and had five points (2g-3a) ... Represented Canada in the World Junior Championship for the second year in a row ... Had three goals and three assists in six games as he helped Canada to a silver medal ... Finished +9, tied for the team lead and tied for third in the tournament.

CAREER	STATISTICS		Regul	lar Sea	son			Play	offs			
Year	Team	League	GP	G	Α	Pts	PIM	GP	G	Α	Pts	PIM
2006-07	Barrie	OHL	48	7	7	14	37	6	0	0	0	0
2007-08	Barrie	OHL	68	13	19	32	171	9	1	2	3	16
2008-09	Barrie	OHL	57	27	24	51	146	5	2	2	4	19
	S. Carolina	ECHL	2	0	1	1	6	-	-	-	-	-
	Canada	WJC	6	1	1	2	26	-	-	-	-	-
2009-10	Barrie	OHL	57	18	23	41	125	-	-	-	-	-
	Canada	WJC	6	3	3	6	8	-	-	-	-	-



CODY EAKIN

Center • Height: 5'11" • Weight: 180 • Shoots: Left


Born: May 24, 1991 (Winnipeg, Manitoba)

Drafted: Capitals' third-round choice, 85th overall, in the 2009 Entry Draft

2009-10: Tied for third in the WHL with 47 goals and ninth with 91 points in 70 games ... Led the Swift Current Broncos in goals, points, PPGs (17) and SHGs (4) ... Ranked fourth in the league with 17 PPGs ... Had nine multiple-goal games, including a hat trick 10/23 vs. Saskatoon ... Named to the WHL Eastern Conference Second All-Star Team ... Joined Hershey (AHL) at the end of his junior season and scored a goal in his first professional game, 3/31 at Syracuse ... Signed an entry-level contract with the Capitals on 10/20.

CAREER	STATISTICS		Regul	lar Sea	son			Play	offs			
Year	Team	League	GP	G	Α	Pts	PIM	GP	G	Α	Pts	PIM
2007-08	Swift Current	WHL	55	11	6	17	52	12	3	4	7	6
2008-09	Swift Current	WHL	54	24	24	48	42	7	3	0	3	10
2009-10	Swift Current	WHL	70	47	44	91	71	4	1	1	2	2
	Hershey	AHL	4	2	0	2	2	-	-	-	-	-





JOE FINLEY

Defense / Left Wing • Height: 6'8" • Weight: 247 • Shoots: Left

Born: June 29, 1987 (Edina, Minn.)

Drafted: Capitals' first-round choice, 27th overall, in the 2005 Entry Draft

2009-10: Played 17 games for South Carolina (ECHL) in an injury-plagued first professional season ... Scored a goal, added three assists and had 43 PIM ... His first professional goal came 10/24 vs. Gwinnett.

CAREER	STATISTICS		Regul	ar Sea	son			Play	offs			
Year	Team	League	GP	G	Α	Pts	PIM	GP	G	Α	Pts	PIM
2004-05	Sioux Falls	USHL	55	3	10	13	181	-	-	-	-	-
2005-06	North Dakota	WCHA	43	0	3	3	96	-	-	-	-	-
2006-07	North Dakota	WCHA	41	1	6	7	72	-	-	-	-	-
2007-08	North Dakota	WCHA	43	4	11	15	79	-	-	-	-	-
2008-09	North Dakota	WCHA	27	2	8	10	56	-	-	-	-	-
	Hershey	AHL	1	0	0	0	7	-	-	-	-	-
2009-10	South Carolina	ECHL	17	1	3	4	43	-	-	-	-	-



JOSH GODFREY

Defense • Height: 6'1" • Weight: 202 • Shoots: Right

Born: Jan. 15, 1988 (Collingwood, Ontario)

Drafted: Washington's second-round choice, 34th overall, in the 2007 Entry Draft

2009-10: Ranked second among South Carolina (ECHL) defensemen with five goals despite being limited to 29 games ... Added 11 assists and was fifth among club defensemen in points (16) ... Finished +10 ... Also played two games for Hershey (AHL).

CAREER	STATISTICS		Regu	lar Sea	son			Play	otts			
Year	Team	League	GP	G	Α	Pts	PIM	GP	G	Α	Pts	PIM
2004-05	Guelph	OHL	18	0	4	4	9	1	0	0	0	0
2005-06	Guelph	OHL	33	2	8	10	38	-	-	-	-	-
	Sault Ste. Marie	OHL	30	6	5	11	26	1	0	1	1	0
2006-07	Sault Ste. Marie	OHL	68	24	33	57	80	13	9	5	14	18
2007-08	Sault Ste. Marie	OHL	60	17	34	51	61	14	5	1	6	20
	Hershey	AHL	-	-	-	-	-	1	0	0	0	0
	Canada	WJC	7	0	5	5	8	-	-	-	-	-
2008-09	Hershey	AHL	13	0	6	6	21	-	-	-	-	-
	South Carolina	ECHL	37	5	20	25	30	6	1	3	4	10
2009-10	Hershey	AHL	2	0	0	0	0	-	-	-	-	-
	South Carolina	ECHL	29	5	11	16	20	-	-	-	-	-



ANTON GUSTAFSSON

Center • Height: 6'2" • Weight: 193 • Shoots: Left

Born: Feb. 25, 1990 (Karlskoga, Sweden)

Drafted: Capitals' first-round choice, 21st overall, in the 2008 Entry Draft

2009-10: Played for Boras HC in Hockey Allsvenskan, the second division Swedish league ... Joined Hershey after his European season ended and had two assists in his first North American game, 4/4 vs. Norfolk.

CAREER	STATISTICS		Regul	lar Sea	son			Play	offs			
Year	Team	League	GP	G	Α	Pts	PIM	GP	G	Α	Pts	PIM
2006-07	Frolunda U18	SweU18	8	3	4	7	8	6	3	1	4	2
	Frolunda Jr.	SweJr.	26	5	3	8	24	8	0	0	0	8
2007-08	Frolunda U18	SweU18	1	0	1	1	2	-	-	-	-	-
	Frolunda Jr.	SweJr.	33	15	17	32	55	2	1	0	1	2
	Frolunda	Sweden	1	0	0	0	0	-	-	-	-	-
2008-09	Bofors	Sweden	25	6	4	10	22	-	-	-	-	-
	Frolunda	SweJr.	2	0	0	0	4	5	3	4	7	8
2009-10	Boras HC	Sweden-2			N/A							
	Hershey	AHL	1	0	2	2	0	_	-	_	_	_





JAKE HAUSWIRTH

Center • Height: 6'5" • Weight: 209 • Shoots: Left

Born: Feb. 16, 1988 (Merrill, Wisc.)

Acquired: Signed as a free agent, May 26, 2009

2009-10: Spent his first professional season with South Carolina (ECHL), finishing fifth on the team with 44 points (17g-27a) ... Ranked fourth on the team in assists and was fourth at +17 ... Ranked second among Stingray rookies and 16th among all ECHL rookies in scoring ... Had 10 multiple-point games ... Had

eight points in a four-game stretch from 2/20-2/28 (2g-6a).

CAREER	STATISTICS		Regul	lar Sea	son			Play	offs			
Year	Team	League	GP	G	Α	Pts	PIM	GP	G	Α	Pts	PIM
2006-07	Marquette	NAHL	55	21	19	40	74	-	-	-	-	-
2007-08	Omaha	USHL	57	13	10	23	36	13	2	4	6	10
2008-09	Omaha	USHL	58	28	24	52	22	3	1	0	1	0
2009-10	South Carolina	ECHL	62	17	27	44	24	-	-	-	-	-



BRADEN HOLTBY

Goaltender • Height: 6'1" • Weight: 209 • Shoots: Left

Born: Sept. 16, 1989 (Lloydminster, Saskatchewan)

Drafted: Capitals' fourth-round choice, 93rd overall, in the 2008 Entry Draft

2009-10: Dressed in five games as the Capitals' backup goaltender ... Split his first professional season between Hershey (AHL) and South Carolina (ECHL) ... Played in the 2009-10 ECHL All-Star Game ... Led Hershey in wins with a 24-8-2 record ... Ranked fourth in the AHL, first among rookies, with a 2.32 goalsagainst average ... His .917 save percentage was 10th in the league and led all rookies ... Won nine games in a row from 12/12—1/9, holding opponents to one goal five times and two goals three times in that stretch ... Had a season-high 44 saves in a 5-3 win 3/17 at Binghamton ... Posted a 7-2-1-2 mark for South Carolina.

CAREER	STATISTICS		Regu	ılar Sea	son							Play	offs			
Year	Team	League	GP	W	L	O/T	MIN	GA	SO GAA	SA	SPCT	GP	W	L	Min	GAA
2005-06	Saskatoon	WHL	1	0	1	0	59	4	0 4.07	53	.925	-	-	-	-	-
2006-07	Saskatoon	WHL	51	17	29	3	2725	146	0 3.21	1394	.895	-	-	-	-	-
2007-08	Saskatoon	WHL	64	25	29	0	3632	172	1 2.84	1875	.908	-	-	-	-	-
2008-09	Saskatoon	WHL	61	40	16	4	3571	156	6 2.62	1732	.910	7	3	4	414	2.32
2009-10	Hershey	AHL	37	24	8	2	2146	83	2 2.32	1000	.917	-	-	-	-	-
	South Carolina	ECHL	12	7	2	3	712	35	0 2.95	392	.911	-	-	-	-	-



DMITRY KUGRYSHEV

Right Wing • Height: 6'0" • Weight: 185 • Shoots: Right

Born: Jan. 18, 1990 (Balakovo, Russia)

Drafted: Capitals' second-round choice, 58th overall, in the 2008 Entry Draft

2009-10: Spent his second season with Quebec (QMJHL), finishing sixth in the league with 87 points in 66 games ... His 58 assists were tied for the league lead ... Had 23 multiple-point games, including a six-point game and a five-point game ... Had a stretch from 12/12—12/27 with five straight multiple-point games

(6g-12a) ... Had a four-assist game in the playoffs, 3/19 vs. Acadie-Bathurst ... Signed an entry-level contract with the Capitals on 3/9.

CAREER	STATISTICS		Regu	lar Sea	son			Play	offs			
Year	Team	League	GP	G	Α	Pts	PIM	GP	G	Α	Pts	PIM
2007-08	CSKA 2	Russ3	29	25	25	50	60	7	5	6	11	6
	Russia	WJC	7	1	3	4	4	-	-	-	-	-
2008-09	Quebec	QMJHL	57	34	40	74	38	17	6	14	20	24
	Russia	WJC	7	1	1	2	6	-	-	-	-	-
2009-10	Quebec	QMJHL	66	29	58	87	52	9	4	6	10	0





PATRICK McNEILL

Defense • Height: 6'0" • Weight: 198 • Shoots: Left

Born: March 17, 1987 (Strathroy, Ontario)

Drafted: Capitals' fourth-round choice, 118th overall, in the 2005 Entry Draft

2009-10: Established career highs in goals (8), assists (27), points (35) and games (62) for Hershey (AHL) ... Led Hershey defensemen in goals and ranked second in points ... Had a +20 rating ... Had six multiple-point games, including a four-point effort (1g-3a) on 1/16 vs. Wilkes-Barre/Scranton.

CAREER	STATISTICS		Regul	lar Sea	ISON			Play	offs			
Year	Team	League	GP	G	Α	Pts	PIM	GP	G	Α	Pts	PIM
2003-04	Saginaw	OHL	57	3	11	14	28	-	-	-	-	-
2004-05	Saginaw	OHL	66	7	26	33	31	-	-	-	-	-
2005-06	Saginaw	OHL	68	21	56	77	64	4	1	3	4	6
2006-07	Saginaw	OHL	58	22	36	58	49	6	3	2	5	6
2007-08	Hershey	AHL	48	1	13	14	16	2	0	0	0	0
	South Carolina	ECHL	19	5	11	16	16	5	0	2	2	4
2008-09	Hershey	AHL	46	3	15	18	20	10	0	3	3	4
2009-10	Hershey	AHL	62	8	27	35	36	-	-	-	-	-



ZACH MISKOVIC

Defense • Height: 6'1" • Weight: 190 • Shoots: Right

Born: May 8, 1985 (River Forest, III.)

Acquired: Signed as a free agent, March 25, 2009

2009-10: Played 59 games for Hershey (AHL) in his first pro season ... Finished second among Bears rookies and tied for 11th among first-year defensemen in the AHL with 26 points (6g-20a) ... Had a +18 rating ... Scored a pair of PPGs.

CAREER	STATISTICS		Regul	lar Sea	son			Play	offs			
Year	Team	League	GP	G	Α	Pts	PIM	GP	G	Α	Pts	PIM
2002-03	Cedar Rapids	USHL	60	2	6	8	91	7	0	0	0	12
2003-04	Cedar Rapids	USHL	60	6	15	21	139	4	1	1	2	2
2004-05	Cedar Rapids	USHL	60	4	16	20	149	8	1	0	1	14
2005-06	St. Lawrence	ECAC	40	1	15	16	30	-	-	-	-	-
2006-07	St. Lawrence	ECAC	39	2	10	12	48	-	-	-	-	-
2007-08	St. Lawrence	ECAC	37	8	12	20	36	-	-	-	-	-
2008-09	St. Lawrence	ECAC	38	16	9	25	32	-	-	-	-	-
2009-10	Hershey	AHL	59	6	20	26	25	-	-	-	-	-

NCAA East First All-America Team (2009) • First-Team All-ECAC Hockey (2009) • Third-Team All-ECAC Hockey (2008)



STEVE PINIZZOTTO

Right Wing • Height: 6'1" • Weight: 200 • Shoots: Right

Birthday: April 26, 1984 (Mississauga, Ontario)

Acquired: Signed as a free agent, March 16, 2007

2009-10: Spent all year with Hershey (AHL) in his third pro season, playing a career-high 69 games ... Led AHL forwards and was third in the league, first on the Bears, at +40 ... Tied for third on the Bears with 124 PIM ... Had a career-best three points (2g-1a) 12/6 vs. Hartford ... Put together an eight-game point streak from 3/12—3/31 (3g-6a).

CAREER	STATISTICS		Regul	lar Sea	son			Play	offs			
Year	Team	League	GP	G	Α	Pts	PIM	GP	G	Α	Pts	PIM
2002-03	Oakville	OPJHL	44	16	24	40	152	-	-	-	-	-
2003-04	Oakville	OPJHL	39	17	34	51	177	-	-	-	-	-
2004-05	Oakville	OPJHL	48	33	62	95	86	-	-	-	-	-
2005-06	RIT	Atlantic	20	7	6	13	32	-	-	-	-	-
2006-07	RIT	Atlantic	34	13	31	44	76	-	-	-	-	-
	Hershey	AHL	5	0	0	0	4	-	-	-	-	-
2007-08	Hershey	AHL	23	0	4	4	12	5	0	0	0	13
	South Carolina	ECHL	40	15	17	32	58	10	1	2	3	34
2008-09	Hershey	AHL	45	4	7	11	61	21	3	2	5	28
	South Carolina	ECHL	11	4	6	10	19	-	-	-	-	-
2009-10	Hershey	AHL	69	13	28	41	124	-	-	-	-	-



Drafted Prospects

North America	n Junior	'S			Re	gula	r			
Player	Pos	Acquired	Team	League	GP	G	Α	Pts	PIM	
Joel Broda	С	Draft '08	Calgary	WHL	66	39	34	73	65	
	Tied fo	r 10th in the	league in goa	ls						
Benjamin Casavant	LW	Draft '09	PEI	QMJHL	60	32	24	56	51	
	Tied fo	r 17th in the	QMJHL in go	als Led his	team	in go	als a	nd wa	s secon	d in points Named Team MVP Named QMJHL
	Player	of the Week	on 3/2							
Brett Flemming	D	Draft '09	Mississauga	OHL	68	1	23	24	90	
	Sixth o	n the team i	n assists and	10th in points	Fo	urth c	n th	e team	in PIM	Fifth on the team at +22
Eric Mestery	D	Draft '08	Lethbridge	WHL	21	2	5	7	21	
			Tri-City	WHL	47	1	5	6	15	
Garrett Mitchell	RW	Draft '09	Regina	WHL	57	15	16	31	110	
	10th or	n the team ir	scorina Fo	urth on the te	eam in	PIM				

North American College

Player	Pos.	Acquired	Team	League	GP	G	Α	Pts	PIM	
Greg Burke	LW	Draft '08	New Hampshire	ECAC	32	2	8	10	18	
Phil DeSimone	С	Draft '07	New Hampshire	ECAC	39	10	27	37	38	
	Second	d on the tear	m in assists and	l fourth in po	ints	Cen	tered	d a line	e featurii	ng Hobey Baker finalist Bobby Butler
Andrew Glass	LW	Draft '07	Boston	Hockey East	24	1	1	2	14	
Nick Larson	F	Draft '07	Minnesota	WCHA	33	4	4	8	10	
Patrick Wey	D	Draft '09	Boston College	Hockey East	27	0	5	5	24	
	Team v	won the NCA	AA championshi	ip						

European

Player	Pos	Acquired	Team	League	GP	G	Α	Pts	PIM	
Oscar Hedman	D	Draft '04	Frolunda	SEL	52	2	5	7	12	
Igor Ignatushkin	F	Draft '02	Khabarovsk	KHL	47	10	10	20	20	
Marcus Johansson	С	Draft '09	Farjestads	SEL	42	10	10	20	10	
	Tied fo	or fourth on th	ne team in goal	s and sixth	in poin	ts				
Ivan Nepriayev	С	Draft '00	Dynamo	KHL	44	4	9	13	46	
Dmitri Orlov	D	Draft '09	Novokuznetsk	KHL	41	4	3	7	49	
Maxim Orlov	С	Draft '99	Saratov	Russia 2	37	10	6	16	-	
Pasi Salonen	LW	Draft '04	Ilves Tampere	Finland	57	7	13	20	30	
Igor Shchadilov	D	Draft '99	Kazan Ak-Bars	KHL	17	0	0	0	8	
Artem Ternavsky	D	Draft '01	Vityaz	KHL	27	0	2	2	18	
Mikhail Yunkov	С	Draft '04	Kazan Ak-Bars	KHL	32	0	3	3	12	
Sergei Zimakov	D	Draft '96	MHK Krylja	Russia-2	-	-	-	-	-	

Goaltending Prospect

Player	Pos.	Acquired	Team	League	GP	W-L-T	Min	SO	GAA	SV%
Dan Dunn	G	Draft '07	St. Cloud State	WCHA	21	12-5-2	1139:56	0	2.58	.915
	Third-te	eam All-WCI	HA selection							



Anaheim Ducks

CLUB INFORMATION

Founded	1993-94
Home Arena	Honda Center (17,174)
Stanley Cups	2007
Chief Executive Officer	Michael Schulman
Executive Vice President/General Manag	er Bob Murray
Head Coach	Randy Carlyle
Assistant Coaches	Newell Brown, Dave Farrish
Director of Media & Communications	Alex Gilchrist
2008-09 Playoffs	W. Conf. semifinals (def. by DET 4-3)

Honda Center 2695 E. Katella Ave. Anaheim, CA 92806 714.940.2900 Fax: 714.940.2953 http://ducks.nhl.com



2009-10 MEETING

Jan. 27 at Washington - W, 5-1

ALL-TIME SERIES HISTORY

				TO	TALS							Н	OME							ΑW	/AY			
YEAR	GP	W	L	Т	ОТ	PTS	GF	GA	GP	W	L	Т	ОТ	PTS	GF	GA	GP	W	L	Т	ОТ	PTS	GF	GA
93-94	2	2	0	0	-	4	8	2	1	1	0	0	-	2	3	0	1	1	0	0	-	2	5	2
94-95										Tea	ms did	d not	meet i	n 1994-9	95									
95-96	2	0	1	1	-	1	3	4	1	0	1	0	-	0	1	2	1	0	0	1	-	1	2	2
96-97	2	0	2	0	-	0	5	9	1	0	1	0	-	0	1	4	1	0	1	0	-	0	4	5
97-98	2	1	1	0	-	2	7	8	1	1	0	0	-	2	3	2	1	0	1	0	-	0	4	6
98-99	2	1	1	0	-	2	1	1	1	1	0	0	-	2	1	0	1	0	1	0	-	0	0	1
99-00	2	0	2	0	0	0	3	12	1	0	1	0	0	0	1	7	1	0	1	0	0	0	2	5
00-01	2	1	1	0	0	2	4	5	1	0	1	0	0	0	0	2	1	1	0	0	0	2	4	3
01-02	2	1	1	0	0	2	5	3	1	1	0	0	0	2	4	1	1	0	1	0	0	0	1	2
02-03	1	0	1	0	0	0	0	3	0	0	0	0	0	0	0	0	1	0	1	0	0	0	0	3
03-04	1	0	1	0	0	0	2	4	1	0	1	0	0	0	2	4	0	0	0	0	0	0	0	0
05-06	1	1	0	-	0	2	3	2	0	0	0	-	0	0	0	0	1	1	0	-	0	2	3	2
06-07	1	0	1	-	0	0	1	6	1	0	1	-	0	0	1	6	0	0	0	-	0	0	0	0
07-08										Tea	ms did	d not	meet i	n 2007-(80									
08-09	1	1	0	-	0	2	6	4	0	0	0	-	0	0	0	0	1	1	0	-	0	2	6	4
09-10	1	1	0	-	0	2	5	1	1	1	0	-	0	2	5	1	0	0	0	-	0	0	0	0
Totals	22	9	12	1	0	19	53	64	11	5	6	0	0	10	22	29	11	4	6	1	0	9	31	35

SERIES INFORMATION

	Overall	at Washington	at Anaheim
All-Time Series (W-L-T-OT)	WSH trails, 9-12-1-0	WSH trails, 5-6-0-0	WSH trails, 4-6-1-0
Current Streak	2 WSH wins (11/19/08-1/27/10)	1 WSH win (1/27/10)	2 WSH wins (1/13/06-11/19/08)
Last Washington Win	1/27/10 (5-1)	1/27/10 (5-1)	11/19/08 (6-4)
Last Anaheim Win	12/8/06 (6-1)	12/8/06 (6-1)	12/11/02 (3-0)
Last Tie	11/29/95 (2-2)	none	11/29/95 (2-2)
Last Overtime Game	1/13/06 (W, 3-2)	none	1/13/06 (W, 3-2)
Overtime Record	1-0-1	0-0-0	1-0-1
Last 10 Games (W-L-T-OT)	5-5-0-0	4-6-0-0	3-6-1-0
Longest Unbeaten Streak	3 (10/29/93-11/29/95)	2 (1/1/98-10/10/98)	2 (two times)
Longest Winning Streak	2 (three times)	2 (1/1/98-10/10/98)	2 (1/13/06-11/19/08)
Longest Winless Streak	5 (11/29/95-2/28/97)	2 (three times)	5 (11/29/95-10/28/99)
Longest Losing Streak	4 (12/13/96-2/28/97)	2 (three times)	4 (12/13/96-10/28/99)
Washington Shutouts (Last)	2 (10/10/98)	2 (10/10/98)	none
Anaheim Shutouts (Last)	3 (12/11/02)	1 (3/13/01)	2 (12/11/02)
Last Washington Hat Trick	A. Ovechkin (1/13/06)	none	A. Ovechkin (1/13/06)
Last Anaheim Hat Trick	none	none	none
Most Washington Goals	6 (11/19/08)	5 (1/27/10)	6 (11/19/08)
Most Anaheim Goals	7 (10/19/99)	7 (10/19/99)	6 (12/12/97)



Anaheim Ducks

WASHINGTON CAPITALS VS. ANAHEIM DUCKS

CAPITALS WON SEASON SERIES, 1-0-0 • ANAHEIM 0-1-0

WASHINGTON				C	APIT	ALS				ATTEND	GOA	LTEN	DER	S				W.	GOA	L					
JAN 27, 2010		1					5					18,277	MICHAL NEU	/IRTH	/ J-S	GIG	UER	E S	SHAC	DNE I	MOR	RISC	NNC		
CAPITALS	GP	G	Α	Р	+/-	PIM	PP	SH	GW	EN	S	%	DUCKS	GF	, G	-	. P	+/-	PIM	PP	SH C	3W	EN	S	%
ALEX OVECHKIN	1	1	2	3	2	0	0	0	0	0	4	25.0	DAN SEXTON	•	l 1	() 1	-1	0	0	0	0	0	1	100.0
ALEXANDER SEMIN	1	2	0	2	0	2	1	0	0	0	6	33.3	SHELDON BROOKBA	NK '	1 () 1	1	0	0	0	0	0	0	1	0.0
MIKE KNUBLE	1	1	1	2	2	0	0	0	0	0	1	100.0	SCOTT NIEDERMAY	ER ′	1 () () (-1	0	0	0	0	0	1	0.0
SHAONE MORRISONN	l 1	1	1	2	0	0	0	0	1	0	2	50.0	MATT BELESKEY		1 () () C	-1	2	0	0	0	0	5	0.0
MIKE GREEN	1	0	1	1	2	2	0	0	0	0	7	0.0	BRETT FESTERLING	•	1 () () (-1	0	0	0	0	0	1	0.0
JEFF SCHULTZ	1	0	1	1	2	0	0	0	0	0	1	0.0	BOBBY RYAN	•	1 () () (-1	2	0	0	0	0	2	0.0
BROOKS LAICH	1	0	1	1	0	2	0	0	0	0	2	0.0	MIKE BROWN		1 () () (0	5	0	0	0	0	2	0.0
NICKLAS BACKSTRON	<i>l</i> 1	0	1	1	2	0	0	0	0	0	4	0.0	KYLE CHIPCHURA		1 () () (-1	0	0	0	0	0	0	0.0
ERIC FEHR	1	0	0	0	1	4	0	0	0	0	6	0.0	PETTERI NOKELAIN	EN '	1 () () (0	0	0	0	0	0	2	0.0
BOYD GORDON	1	0	0	0	0	0	0	0	0	0	2	0.0	TROY BODIE		1 () () (-1	0	0	0	0	0	1	0.0
TOMAS FLEISCHMANI	N 1	0	0	0	0	0	0	0	0	0	1	0.0	COREY PERRY		1 () () (-1	8	0	0	0	0	5	0.0
DAVID STECKEL	1	0	0	0	0	0	0	0	0	0	2	0.0	RYAN GETZLAF		1 () () C	-1	6	0	0	0	0	1	0.0
BRIAN POTHIER	1	0	0	0	0	0	0	0	0	0	3	0.0	RYAN WHITNEY		1 () () C	-1	0	0	0	0	0	2	0.0
JOHN ERSKINE	1	0	0	0	1	0	0	0	0	0	4	0.0	JAMES WISNIEWSKI		1 () () C	-2	0	0	0	0	0	2	0.0
JASON CHIMERA	1	0	0	0	1	0	0	0	0	0	0	0.0	STEVE EMINGER		1 () () (-1	0	0	0	0	0	3	0.0
MATT BRADLEY	1	0	0	0	0	5	0	0	0	0	1	0.0	EVGENY ARTYUKHII	١ .	1 () () C	0	0	0	0	0	0	0	0.0
TOM POTI	1	0	0	0	1	4	0	0	0	0	2	0.0	TODD MARCHANT		1 () () (-1	0	0	0	0	0	1	0.0
BRENDAN MORRISON	1 1	0	0	0	1	0	0	0	0	0	1	0.0	SAKU KOIVU		1 () () (-1	2	0	0	0	0	1	0.0
GOALTENDER	GP	MIN	G	4	GAA	SC	o v	V L	. 01	Г	SA	SV%	GOALTENDER	GF	MI	N (GΑ	GAA	SC) W	/ L	ОТ	- 8	βA	SV%
MICHAL NEUVIRTH	1	60		1	1.00	(0	1 () ()	31	.968	J-S GIGUERE	•	1 6	0	5	5.00	(0 0) 1	C) 4	49	.898
POWER PLAY 1 - 5 (20%)				ı	PENA	LTY	KILL	ING		2	- 2 (100%)	POWER PLAY	0 -	2 (0%	b)		PENA	LTY	KILLI	NG		4	- 5	(80%)



Atlanta Thrashers

CLUB INFORMATION

Founded
Home Arena
Stanley Cupsnone
President
General Manager
Senior Director of Public Relations Rob Koch
Director, Thrashers Media Relations
Media Relations Assistant
2008-09 Playoffs

Philips Arena One Philips Drive Atlanta, GA 30303 404.878.3000, Fax: 404.827.5909 http://thrashers.nhl.com



2009-10 MEETINGS

Oct. 22 at Atlanta - W. 5-4 Oct. 29 at Atlanta - W, 4-3 Jan. 9 at Atlanta - W, 8-1 Feb. 5 at Washington - W, 5-1 April 1 at Washington - W, 2-1 April 9 at Washington - W, 5-2

ALL-TIME SERIES HISTORY

				то	TALS							НС	OME							ΑV	/AY			
YEAR	GP	W	L	Т	ОТ	PTS	GF	GA	GP	W	L	Т	ОТ	PTS	GF	GA	GP	W	L	Т	ОТ	PTS	GF	GA
99-00	5	4	1	0	0	8	18	7	2	2	0	0	0	4	8	2	3	2	1	0	0	4	10	5
00-01	5	2	1	2	0	6	14	10	3	2	0	1	0	5	10	5	2	0	1	1	0	1	4	5
01-02	5	3	1	1	0	7	14	6	2	2	0	0	0	4	8	2	3	1	1	1	0	3	6	4
02-03	5	3	1	1	0	7	26	19	3	2	0	1	0	5	17	13	2	1	1	0	0	2	9	6
03-04	6	2	3	1	0	5	16	15	3	1	1	1	0	3	7	7	3	1	2	0	0	2	9	8
05-06	8	3	4	-	1	7	26	39	4	2	2	-	0	4	14	18	4	1	2	-	1	3	12	21
06-07	8	3	3	-	2	8	22	25	4	1	2	-	1	3	11	14	4	2	1	-	1	5	11	11
07-08	8	4	2	-	2	10	22	20	4	2	2	-	0	4	11	11	4	2	0	-	2	6	11	9
08-09	6	4	2	-	0	8	24	24	3	3	0	-	0	6	15	10	3	1	2	-	0	2	9	14
09-10	6	6	0	-	0	12	29	13	3	3	0	-	0	6	12	5	3	3	0	-	0	6	17	8
Totals	62	34	18	5	5	78	211	199	31	20	7	3	1	44	113	87	31	14	11	2	4	34	98	91

SERIES INFORMATION

All-Time Series (W-L-T-OT) Current Streak Last Washington Win Last Atlanta Win Last Tie Last Overtime Game Overtime Record Last 10 Games (W-L-OT) Longest Unbeaten Streak Longest Winning Streak Longest Winless Streak Longest Losing Streak Washington Shutouts (Last) Atlanta Shutouts (Last) Last Washington Hat Trick Last Atlanta Hat Trick Most Washington Goals Most Atlanta Goals

WSH leads, 34-18-5-5 8 WSH wins (4/5/09-4/9/10) 4/9/10 (5-2) 3/16/09 (5-1) 3/20/04 (2-2) 2/13/08 (L, 3-2 so) 5-5-5 9-1-0 8 (4/5/09-4/9/10)

8 (4/5/09-4/9/10) 5 (3/14/04-10/8/05) 4 (10/14/06-11/22/06) 5 (12/16/03) 2 (2/2/08)

A. Ovechkin (11/26/08) I. Kovalchuk (12/6/02)

8 (1/9/10) 8 (10/8/05)

Overall

at Washington WSH leads, 20-7-3-1 7 WSH wins (3/14/08-4/9/10)

4/9/10 (5-2) 2/2/08 (2-0) 3/20/04 (2-2) 1/6/07 (W, 3-2) 3-1-3 8-2-0

10 (1/8/00-3/6/03) 7 (3/14/08-4/9/10) 3 (10/14/06-11/22/06) 3 (10/14/06-11/22/06) 2 (11/10/01) 1 (2/2/08)

A. Ovechkin (11/26/08) I. Kovalchuk (12/6/02)

7 (12/6/02) 7 (10/7/05) at Atlanta

WSH leads, 14-11-2-4 4 WSH wins (4/7/09-4/9/10)

1/9/10 (8-1) 3/16/09 (5-1) 12/6/01 (3-3) 2/13/00 (L, 3-2 so) 2-4-2 6-2-2

4 (4/7/09-4/9/10) 4 (4/7/09-4/9/10) 3 (two times) 3 (two times) 3 (12/16/03) 1 (10/26/01)

A. Ovechkin (12/15/06)

none 8 (1/9/10) 8 (10/8/05)



Atlanta Thrashers

WASHINGTON CAPITALS VS. ATLANTA THRASHERS

CAPITALS WON SEASON SERIES, 6-0-0 • ATLANTA 0-6-0

ATLANTA	TI	HRAS	HEF	RS		C	APIT	ALS				ATTEND	GOALI	ENE	ERS					w.	GOA	L			
OCT 22, 2009		4					5					13,192	SEMYON VARLAMOV	/ / P/	WELE	С, Н	ED	BERG	С	HRI	S CL	ARK			
OCT 29, 2009		3	,				4					12,893	SEMYON VARLAMO	V / C	ONDR	EJ P	AVE	LEC	M	IKE	KNU	BLE			
JAN 9, 2010		1					8					16,767	MICHAL NEUVIRTH	/ HE	DBER	G, P	AVE	ELEC /	ALEX	XAN	DER	SEN	ΛIN		
WASHINGTON	TI	HRAS	HEF	RS		C/	APIT	ALS				ATTEND	GOALT	END	ERS					w.	GOA	L			
FEB 5, 2010		2					5					18,277	MICHAL NEUVIRTH	1/0	NDRE	J PA	VEI	EC /	ALE)	XAN	DER	SEN	ΛIN		
APR 1, 2010		1					2					18,277	SEMYON VARLAMO	V / (ONDR	EJ P	AVE	LEC	MA	ATT I	BRAI	DLE'	Y		
APR 9, 2010		2					5					18,277	JOSE THEODORE	/ ON	NDRE.	J PA\	/EL	EC	ALE	EX C	OVEC	HKI	N		
OADITAL O	0.0			_	, ,	D.1.4		011	0147		•	0/			_		_							_	
CAPITALS	GP	G	A	P	+/-						S	%	THRASHERS	GP	G	A	P				SHG			S	%
ALEX OVECHKIN	6	5	5	10	6	6	2	0	1		29	17.2	RICH PEVERLEY	6	1	3	4	-5	2	0	1	0	0	10	10.0
NICKLAS BACKSTROM		5	3	8	6	0	1	0	0		15	33.3	TOBIAS ENSTROM	6	1	3	4	-4	0	0	0	0	0	11	9.1
ALEXANDER SEMIN	5	3	5	8	7	2	0	1	2		21	14.3	ZACH BOGOSIAN	6	3	0	3	-4	0	1	1	0		17	17.6
MIKE GREEN	6	1	6	7	7	2	0	0	0	1		7.7	MAXIM AFINOGENOV	6	2	1	3	-8	4	1	0	0	0	18	11.1
JEFF SCHULTZ	6	1	5	6	14	4	0	0	0	0	6	16.7	NIK ANTROPOV	4	0	3	3	-4	2	0	0	0	0	6	0.0
BROOKS LAICH	6	0	5	5	2	0	0	0	0	0	15	0.0	VYACHESLAV KOZLOV	4	0	3	3	-2	2	0	0	0	0	13	0.0
JASON CHIMERA	4	3	1	4	1	0	0	0	0	0	5	60.0	ILYA KOVALCHUK	2	2	0	2	-4	0	1	0	0	0	14	14.3
MIKE KNUBLE	5	3	1	4	4	4	0	0	1	1	7	42.9	TODD WHITE	4	1	1	2	-4	0	0	0	0	0	5	20.0
MATT BRADLEY	5	2	2	4	3	0	0	0	1	0	10	20.0	COLBY ARMSTRONG	6	0	2	2	-3	8	0	0	0	0	7	0.0
DAVID STECKEL	5	1	2	3	3	2	0	0	0	0	5	20.0	TIM STAPLETON	1	1	0	1	1	0	0	0	0	0	2	50.0
TOM POTI	5	1	2	3	4	2	1	0	0	0	7	14.3	CLARKE MACARTHUR	2	1	0	1	1	0	0	1	0	0	2	50.0
BRENDAN MORRISON	5	1	2	3	0	4	1	0	0	0	13	7.7	EVGENY ARTYUKHIN	2	1	0	1	-1	2	0	0	0	0	3	33.3
ERIC FEHR	5	1	1	2	-3	0	0	0	0	0	12	8.3	ARTURS KULDA	1	0	1	1	0	0	0	0	0	0	3	0.0
KEITH AUCOIN	2	0	2	2	1	0	0	0	0	0	1	0.0	RON HAINSEY	6	0	1	1	-4	2	0	0	0	0	9	0.0
BOYD GORDON	3	0	2	2	3	2	0	0	0	0	4	0.0	JOHN ODUYA	3	0	1	1	-3	2	0	0	0	0	3	0.0
ALEXANDRE GIROUX	1	1	0	1	1	0	0	0	0	0	2	50.0	PAVEL KUBINA	4	0	1	1	-2	8	0	0	0	0	11	0.0
CHRIS CLARK	2	1	0	1	0	0	0	0	1	0	1	100.0	JIM SLATER	5	0	1	1	-2	6	0	0	0	0	10	0.0
JOE CORVO	2	0	1	1	2	0	0	0	0	0	3	0.0	CHRISTOPH SCHUBER	T 3	0	0	0	-4	2	0	0	0	0	5	0.0
ERIC BELANGER	2	0	1	1	1	0	0	0	0	0	5	0.0	CHRIS THORBURN	6	0	0	0	-1	9	0	0	0	0	4	0.0
SHAONE MORRISONN	6	0	1	1	1	4	0	0	0	0	4	0.0	MARK POPOVIC	3	0	0	0	-2	2	0	0	0	0	1	0.0
BRIAN POTHIER	3	0	1	1	1	0	0	0	0	0	6	0.0	CHRIS CHELIOS	1	0	0	0	-1	0	0	0	0	0	0	0.0
TOMAS FLEISCHMANN	5	0	1	1	2	0	0	0	0	0	8	0.0	NICKLAS BERGFORS	3	0	0	0	-3	0	0	0	0	0	10	0.0
JOHN CARLSON	1	0	0	0	0	0	0	0	0	0	1	0.0	BORIS VALABIK	1	0	0	0	0	0	0	0	0	0	1	0.0
SCOTT WALKER	1	0	0	0	0	2	0	0	0	0	1	0.0	ANSSI SALMELA	2	0	0	0	-2	2	0	0	0	0	3	0.0
MATHIEU PERREAULT	1	0	0	0	0	0	0	0	0	0	0	0.0	MARTY REASONER	6	0	0	0	-4	2	0	0	0	0	5	0.0
MILAN JURCINA	2	0	0	0	1	4	0	0	0	0	1	0.0	ERIC BOULTON	4	0	0	0	-1	2	0	0	0	0	2	0.0
KARL ALZNER	1	0	0	0	1	0	0	0	0	0	0	0.0	EVANDER KANE	5	0	0	0	-5	4	0	0	0	0	11	0.0
JOHN ERSKINE	3	0	0	0	1	11	0	0	0	0	2	0.0	BRYAN LITTLE	6	0	0	0	-3	0	0	0	0	0	16	0.0
QUINTIN LAING	2	0	0	0	1	0	0	0	0	0	2	0.0													
TYLER SLOAN	2	0	0	0	-1	2	0	0	0	0	1	0.0	GOALTENDER	GP	MIN	GΑ		GAA	so	W	L	ОТ	. ;	SA	SV%
													JOHAN HEDBERG	2	50	4		4.73	1	0	1	0)	23	.826
GOALTENDER	GP	MIN	G	4	GAA	SO	V	/ L	- 0	Г :	SA	SV%	ONDREJ PAVELEC	6	304	23		4.53	0	0	5	0) 1	75	.869
SEMYON VARLAMOV	3	179		8	2.67	C) (3 () (0	87	.908													
MICHAL NEUVIRTH	2	119	:	3	1.51	C) 2	2 () (0	84	.964	POWER PLAY 3 - 2	1 (14	1.3%)		- 1	PENAL	TY K	(ILLI	NG	2	21 - 2	26 (8	0.8%)
JOSE THEODORE	1	60		2	2.00	C) 1	I () (0	31	.935													
POWER PLAY 5 - 2	POWER PLAY 5 - 26 (19.2%)									18 - :	21 (8	35.7%)													



Boston Bruins

CLUB INFORMATION

General Manager Peter Chiarelli Assistant Coaches Doug Houda, Craig Ramsay, Geoff Ward 2008-09 Playoffs. E. Conf. semifinals (def. by CAR 4-3) TD Garden 100 Legends Way Boston, MA 02114 617.624.1900 Fax: 617.523.7184 www.bostonbruins.com



Oct. 1 at Boston - W. 4-1 Feb. 2 at Boston - W, 4-1 April 5 at Washington - W, 3-2 ot April 9 at Washington - L, 3-4 so



ALL-TIME SERIES HISTORY

				TC	OTALS							Н	OME							ΑV	VAY			
YEAR	GP	W	L	Т	ОТ	PTS	GF	GA	GP	W	L	Т	ОТ	PTS	GF	GA	GP	W	L	Т	ОТ	PTS	GF	GA
74-75	5	0	4	1	-	1	10	41	2	0	1	1	-	1	3	11	3	0	3	0	-	0	7	30
75-76	5	0	4	1	-	1	14	20	3	0	2	1	-	1	9	13	2	0	2	0	-	0	5	7
76-77	5	0	4	1	-	1	12	20	2	0	2	0	-	0	3	7	3	0	2	1	-	1	9	13
77-78	5	0	4	1	-	1	10	25	3	0	2	1	-	1	9	15	2	0	2	0	-	0	1	10
78-79	4	0	3	1	-	1	10	20	2	0	1	1	-	1	6	9	2	0	2	0	-	0	4	11
79-80	4	1	2	1	-	3	13	15	2	1	1	0	-	2	8	9	2	0	1	1	-	1	5	6
80-81	4	1	2	1	-	3	9	18	2	0	1	1	-	1	3	9	2	1	1	0	-	2	6	9
81-82	3	0	3	0	-	0	8	16	1	0	1	0	-	0	4	7	2	0	2	0	-	0	4	9
82-83	3	3	0	0	-	6	12	8	2	2	0	0	-	4	10	7	1	1	0	0	-	2	2	1
83-84	3	1	2	0	-	2	5	9	1	0	1	0	-	0	1	4	2	1	1	0	-	2	4	5
84-85	3	2	1	0	-	4	12	8	2	1	1	0	-	2	7	4	1	1	0	0	-	2	5	4
85-86	3	2	0	1	-	5	10	6	1	1	0	0	-	2	6	3	2	1	0	1	-	3	4	3
86-87	3	1	1	1	-	3	8	8	2	1	0	1	-	3	6	5	1	0	1	0	-	0	2	3
87-88	3	2	1	0	-	4	10	5	1	1	0	0	-	2	4	1	2	1	1	0	-	2	6	4
88-89	3	1	1	1	-	3	11	7	2	0	1	1	-	1	4	5	1	1	0	0	-	2	7	2
89-90	3	1	2	0	-	2	13	13	1	0	1	0	-	0	3	5	2	1	1	0	-	2	10	8
90-91	3	1	1	1	-	3	11	11	2	0	1	1	-	1	6	8	1	1	0	0	-	2	5	3
91-92	3	1	1	1	-	3	12	12	2	1	1	0	-	2	7	7	1	0	0	1	-	1	5	5
92-93	3	1	2	0	-	2	13	11	1	1	0	0	-	2	6	2	2	0	2	0	-	0	7	9
93-94	4	0	4	0	-	0	10	23	2	0	2	0	-	0	5	9	2	0	2	0	-	0	5	14
94-95	3	2	0	1	-	5	6	3	1	1	0	0	-	2	2	1	2	1	0	1	-	3	4	2
95-96	4	2	2	0	-	4	11	11	2	0	2	0	-	0	5	9	2	2	0	0	-	4	6	2
96-97	4	1	1	2	-	4	11	11	2	0	0	2	-	2	5	5	2	1	1	0	-	2	6	6
97-98	4	1	2	1	-	3	5	7	2	1	1	0	-	2	4	4	2	0	1	1	-	1	1	3
98-99	4	1	3	0	-	2	13	14	2	1	1	0	-	2	6	5	2	0	2	0	-	0	7	9
99-00	4	1	1	2	0	4	7	7	2	0	1	1	0	1	2	5	2	1	0	1	0	3	5	2
00-01	4	2	1	1	0	5	7	7	2	1	0	1	0	3	4	3	2	1	1	0	0	2	3	4
01-02	4	2	2	0	0	4	7	12	2	2	0	0	0	4	3	1	2	0	2	0	0	0	4	11
02-03	4	1	1	1	1	4	14	18	2	1	1	0	0	2	7	10	2	0	0	1	1	2	7	8
03-04	4	1	2	1	0	3	12	14	2	1	1	0	0	2	7	8	2	0	1	1	0	1	5	6
05-06	4	1	2	-	1	3	9	11	2	0	1	-	1	1	5	7	2	1	1	-	0	2	4	4
06-07	4	0	0	-	4	4	9	10	2	0	0	-	2	2	4	4	2	0	0	-	2	2	5	6
07-08	4	2	2	-	0	4	13	7	2	2	0	-	0	4	12	3	2	0	2	-	0	0	1	4
08-09	4	3	0	-	1	7	11	8	2	2	0	-	0	4	5	2	2	1	0	-	1	3	6	6
09-10	4	3	0	-	1	7	14	8	2	1	0	-	1	3	6	6	2	2	0	-	0	4	8	2
Totals	131	41	61	21	8	111	362	444	65	22	27	12	4	60	187	213	66	19	34	9	4	51	175	231

SERIES INFORMATION

All-Time Series (W-L-T-OT) Current Streak Last Washington Win Last Boston Win Last Tie Last Overtime Game Overtime Record Last 10 Games (W-L-OT) Longest Unbeaten Streak Longest Winning Streak Longest Winless Streak Longest Losing Streak Washington Shutouts (Last) Boston Shutouts (Last) Last Washington Hat Trick Last Boston Hat Trick Most Washington Goals Most Boston Goals

Overall

WSH trails, 41-61-21-8 1 BOS win (4/11/10) 4/5/10 (3-2 ot) 4/11/10 (4-3 so) 4/1/04 (3-3) 4/11/10 (L, 4-3 so) 6-11-14 7-1-2 4 (four times) 4 (2/28/09-4/5/10) 26 (11/7/74-11/15/79) 6 (two times) 5 (1/14/02) 7 (1/3/08) A. Ovechkin (3/3/08) C. Neely (1/2/94) 10 (3/3/08) 12 (12/14/74)

at Washington

WSH trails, 22-27-12-4 1 BOS win (4/11/10) 4/5/10 (3-2 ot) 4/11/10 (4-3 so) 1/20/03 (3-3) 4/11/10 (L, 4-3 so) 3-4-7 5-1-4 5 (two times) 5 (3/3/08-4/5/10) 13 (1/7/75-10/13/79) 5 (12/29/03-2/6/07) 1 (1/14/02) 3 (2/25/00) A. Ovechkin (3/3/08) R. Middleton (12/23/81) 10 (3/3/08) 8 (3/4/75)

at Boston WSH trails, 19-34-9-4 3 WSH wins (2/28/09-2/2/10) 2/2/10 (4-1) 1/27/09 (3-2 ot) 4/1/04 (3-3) 2/28/09 (W, 4-3 ot) 3-7-7 4-3-3 4 (two times) 3 (three times) 15 (11/7/74-12/7/80) 6 (two times) 4 (12/2/00) 4 (1/3/08) C. Clark (3/15/07) C. Neely (1/2/94) 7 (two times) 12 (12/14/74)



Boston Bruins

WASHINGTON CAPITALS VS. BOSTON BRUINS

CAPITALS WON SEASON SERIES, 3-0-1 • BOSTON 1-2-1

BOSTON		BRU	INS			CA	APIT	ALS			,	ATTEND	GOAL	TEND	ERS					w.	GOA	L			
OCT 1, 2009		1					4					17,565	JOSE THEODO	RE/	тім т	HON	MAS	;	AL	EX C	VEC	HKI	N		
FEB 2, 2010		1					4					17,565	JOSE THEODO	RE/	TIM T	HON	MAS	;	ВІ	ROOI	KS L	AICH	ł		
WASHINGTON		BRU	INS			C	APIT	ALS			,	ATTEND	GOAL	TEND	ERS					W.	GOA	L			
APR 5, 2010		2	2				3 (O	T)				18,277	JOSE THEODO	RE/1	UUK	KA F	RASI	K	ВІ	ROOI	KS L	AICH	1		
APR 11, 2010		4 (8	SO)				3					18,277	TIM THOMAS / S	EMY	N V	ARLA	AMC	V		DAVID	KRI	EJCI			
CAPITALS	GP	G	Α	Р	+/-	PIM	PP	SH C	W	EN	S	%	BRUINS	GP	G	Α	Р	+/- F	PIM	PP S	SH G	W E	EN	s	%
NICKLAS BACKSTROM	4	1	6	7	3	2	0	0	0	0	11	9.1	PATRICE BERGERON	3	2	1	3	-3	2	0	0	0	0	11	18.2
BROOKS LAICH	4	4	2	6	3	2	3	0	2	0	14	28.6	DENNIS WIDEMAN	4	1	2	3	-3	4	0	0	0	0	9	11.1
ALEX OVECHKIN	4	3	3	6	3	6	0	0	1	1	18	16.7	MICHAEL RYDER	4	2	0	2	-1	2	1	0	0	0	12	16.7
ALEXANDER SEMIN	4	1	4	5	3	6	0	0	0	0	12	8.3	DAVID KREJCI	4	1	1	2	0	2	1	0	0	0	13	7.7
MIKE KNUBLE	4	3	1	4	4	2	0	0	0	0	12	25.0	MILAN LUCIC	4	0	2	2	-2	0	0	0	0	0	6	0.0
TOM POTI	4	0	4	4	7	0	0	0	0	0	5	0.0	MARCO STURM	4	1	0	1	0	4	0	0	0	0	8	12.5
BOYD GORDON	3	1	1	2	1	0	0	0	0	0	5	20.0	ZDENO CHARA	3	0	1	1	-3	2	0	0	0	0	7	0.0
ERIC BELANGER	2	1	0	1	1	0	0	0	0	0	5	20.0	STEVE BEGIN	4	0	1	1	-1	2	0	0	0	0	3	0.0
BRIAN POTHIER	2	0	1	1	-1	0	0	0	0	0	1	0.0	MARC SAVARD	2	0	1	1	-2	0	0	0	0	0	5	0.0
MATT BRADLEY	4	0	1	1	0	2	0	0	0	0	3	0.0	MARK RECCHI	3	0	1	1	-3	0	0	0	0	0	3	0.0
MIKE GREEN	2	0	1	1	3	2	0	0	0	0	8	0.0	MARK STUART	1	0	1	1	1	0	0	0	0	0	0	0.0
JOHN CARLSON	1	0	1	1	0	2	0	0	0	0	1	0.0	ZACH HAMILL	1	0	1	1	1	0	0	0	0	0	1	0.0
JOHN ERSKINE	3	0	0	0	2	7	0	0	0	0	3	0.0	ANDREW BODNARCHU	JK 2	0	0	0	-1	2	0	0	0	0	0	0.0
SCOTT WALKER	2	0	0	0	0	0	0	0	0	0	3	0.0	ANDREW FERENCE	1	0	0	0	0	0	0	0	0	0	1	0.0
QUINTIN LAING	1	0	0	0	-1	0	0	0	0	0	0	0.0	BRAD MARCHAND	2	0	0	0	-2	0	0	0	0	0	5	0.0
JEFF SCHULTZ	3	0	0	0	4	0	0	0	0	0	1	0.0	SHAWN THORNTON	3	0	0	0	-1	5	0	0	0	0	5	0.0
ERIC FEHR	2	0	0	0	0	0	0	0	0	0	3	0.0	VLADIMIR SOBOTKA	1	0	0	0	0	0	0	0	0	0	0	0.0
BOYD KANE	1	0	0	0	0	0	0	0	0	0	0	0.0	ADAM MCQUAID	3	0	0	0	-2	0	0	0	0	0	2	0.0
TOMAS FLEISCHMANN	1 2	0	0	0	1	0	0	0	0	0	1	0.0	DANIEL PAILLE	3	0	0	0	-1	0	0	0	0	0	1	0.0
TYLER SLOAN	2	0	0	0	0	2	0	0	0	0	1	0.0	JOHNNY BOYCHUK	3	0	0	0	1	0	0	0	0	0	10	0.0
CHRIS CLARK	1	0	0	0	-1	0	0	0	0	0	1	0.0	DEREK MORRIS	2	0	0	0	-3	0	0	0	0	0	1	0.0
JASON CHIMERA	3	0	0	0	0	14	0	0	0	0	5	0.0	MIROSLAV SATAN	3	0	0	0	0	0	0	0	0	0	8	0.0
BRENDAN MORRISON	3	0	0	0	3	0	0	0	0	0	4	0.0	MATT HUNWICK	4	0	0	0	-2	0	0	0	0	0	5	0.0
MILAN JURCINA	1	0	0	0	1	2	0	0	0	0	1	0.0	BLAKE WHEELER	4	0	0	0	-1	2	0	0	0	0	7	0.0
DAVID STECKEL	4	0	0	0	-2	0	0	0	0	0	2	0.0	BYRON BITZ	1	0	0	0	0	0	0	0	0	0	1	0.0
SHAONE MORRISONN	4	0	0	0	-2	2	0	0	0	0	4	0.0	JEFFREY PENNER	1	0	0	0	0	0	0	0	0	0	1	0.0
JOE CORVO	2	0	0	0	-2	0	0	0	0	0	3	0.0	CHUCK KOBASEW	1	0	0	0	-1	0	0	0	0	0	2	0.0
													TRENT WHITFIELD	1	0	0	0	-2	0	0	0	0	0	3	0.0
GOALTENDER	GP	MIN	G/	4	GAA	so) W	/ L	ОТ		SA	SV%													
JOSE THEODORE	3	180	4	4	1.33	C) 3	3 0	C)	92	.957	GOALTENDER	GP	MIN	G/	A	GAA	so	W	L	от	S	A	SV%
SEMYON VARLAMOV	1	65	;	3	2.77	C) (0 0	1		38	.921	TIM THOMAS	3	183	10)	3.26	C) 1	2	0	Ş	96	.896
													TUUKKA RASK	1	60	3	3	2.96	C	0	0	1	3	30	.900
POWER PLAY 3	- 12 (25%)			PENA	LTY I	KILL	ING	1	5 - 1	17 (8	38.2%)													
													POWER PLAY 2 - 1	17 (11	.8%)		F	PENAI	TY I	KILLII	NG		9 -	12	(75%)



Buffalo Sabres

CLUB INFORMATION

Stanley Cupsnone Head Coach Lindy Ruff Associate Coach Brian McCutcheon Assistant Coach James Patrick Director of Public Relations Michael Gilbert Manager of Publications & Hockey Information......Kevin Snow HSBC Arena One Seymour H. Knox III Plaza Buffalo, NY 14203 716.855.4100 Fax: 303.855.4162 www.sabres.com



Nov. 25 at Washington - W, 2-0 Dec. 9 at Buffalo - L, 0-3 Dec. 23 at Washington - W, 5-2 March 3 at Buffalo - W, 3-1



ALL-TIME SERIES HISTORY

				TC	TALS							Н	OME							ΑV	VAY			
YEAR	GP	W	L	Т	ОТ	PTS	GF	GA	GP	W	L	Т	ОТ	PTS	GF	GA	GP	W	L	Т	OT	PTS	GF	GA
74-75	5	0	5	0	-	0	12	34	3	0	3	0	-	0	7	18	2	0	2	0	-	0	5	16
75-76	5	0	4	1	-	1	14	32	2	0	1	1	-	1	5	8	3	0	3	0	-	0	9	24
76-77	5	1	4	0	-	2	11	18	2	0	2	0	-	0	4	9	3	1	2	0	-	2	7	9
77-78	5	1	3	1	-	3	17	23	3	1	1	1	-	3	14	14	2	0	2	0	-	0	3	9
78-79	4	0	3	1	-	1	9	17	2	0	2	0	-	0	4	8	2	0	1	1	-	1	5	9
79-80	4	0	4	0	-	0	7	19	2	0	2	0	-	0	4	11	2	0	2	0	-	0	3	8
80-81	4	0	2	2	-	2	13	19	2	0	1	1	-	1	7	10	2	0	1	1	-	1	6	9
81-82	3	0	3	0	-	0	7	12	1	0	1	0	-	0	2	4	2	0	2	0	-	0	5	8
82-83	3	0	3	0	-	0	6	16	2	0	2	0	-	0	4	13	1	0	1	0	-	0	2	3
83-84	3	0	2	1	-	1	6	11	1	0	1	0	-	0	2	4	2	0	1	1	-	1	4	7
84-85	3	1	2	0	-	2	5	9	2	1	1	0	-	2	3	6	1	0	1	0	-	0	2	3
85-86	3	1	1	1	-	3	7	7	1	0	0	1	-	1	2	2	2	1	1	0	-	2	5	5
86-87	3	1	2	0	-	2	8	12	2	0	2	0	-	0	5	10	1	1	0	0	-	2	3	2
87-88	3	0	2	1	-	1	11	14	1	0	0	1	-	1	3	3	2	0	2	0	-	0	8	11
88-89	3	3	0	0	-	6	17	9	2	2	0	0	-	4	11	5	1	1	0	0	-	2	6	4
89-90	3	1	1	1	-	3	10	8	1	0	0	1	-	1	1	1	2	1	1	0	-	2	9	7
90-91	3	0	3	0	-	0	6	13	2	0	2	0	-	0	4	8	1	0	1	0	-	0	2	5
91-92	3	1	1	1	-	3	8	10	1	1	0	0	-	2	3	1	2	0	1	1	-	1	5	9
92-93	4	2	2	0	-	4	14	13	2	2	0	0	-	4	10	5	2	0	2	0	-	0	4	8
93-94	4	2	1	1	-	5	12	15	2	1	0	1	-	3	7	6	2	1	1	0	-	2	5	9
94-95	3	1	2	0	-	2	6	4	2	1	1	0	-	2	5	2	1	0	1	0	-	0	1	2
95-96	4	2	1	1	-	5	10	6	2	1	1	0	-	2	3	3	2	1	0	1	-	3	7	3
96-97	4	1	2	1	-	3	12	13	2	0	2	0	-	0	2	8	2	1	0	1	-	3	10	5
97-98	4	2	2	0	-	4	11	12	2	1	1	0	-	2	6	5	2	1	1	0	-	2	5	7
98-99	4	2	2	0	-	4	4	6	2	1	1	0	-	2	3	3	2	1	1	0	-	2	1	3
99-00	4	2	1	1	0	5	8	9	2	1	0	1	0	3	3	2	2	1	1	0	0	2	5	7
00-01	4	1	2	1	0	3	8	8	2	0	1	1	0	1	4	5	2	1	1	0	0	2	4	3
01-02	4	2	1	0	1	5	11	12	2	0	1	0	1	1	4	8	2	2	0	0	0	4	7	4
02-03	4	3	1	0	0	6	12	10	2	2	0	0	0	4	7	5	2	1	1	0	0	2	5	5
03-04	4	0	4	0	0	0	4	21	2	0	2	0	0	0	1	9	2	0	2	0	0	0	3	12
05-06	4	1	3	-	0	2	14	19	2	0	2	-	0	0	6	9	2	1	1	-	0	2	8	10
06-07	4	1	3	-	0	2	12	17	2	1	1	-	0	2	7	6	2	0	2	-	0	0	5	11
07-08	4	1	3	-	0	2	10	16	2	0	2	-	0	0	4	8	2	1	1	-	0	2	6	8
08-09	4	2	1	-	1	5	11	14	2	1	0	-	1	3	7	7	2	1	1	-	0	2	4	7
09-10	4	3	1	-	0	6	10	6	2	2	0	-	0	4	7	2	2	1	1	-	0	2	3	4
Totals	132	38	77	15	2	93	343	484	66	19	36	9	2	49	171	228	66	19	41	6	0	44	172	256

SERIES INFORMATION

All-Time Series (W-L-T-OT) **Current Streak** Last Washington Win Last Buffalo Win Last Tie Last Overtime Game Overtime Record Last 10 Games (W-L-OT) Longest Unbeaten Streak Longest Winning Streak Longest Winless Streak Longest Losing Streak Washington Shutouts (Last) Buffalo Shutouts (Last) Last Washington Hat Trick Last Buffalo Hat Trick Most Washington Goals

Most Buffalo Goals

WSH trails, 38-77-15-2 2 WSH wins (12/23/09-3/3/10) 3/3/10 (3-1) 12/9/09 (3-0) 12/20/00 (2-2) 4/3/09 (L, 5-4 ot) 1-2-10 6-3-1 4 (three times) 3 (two times) 22 (11/11/78-11/16/84) 10 (1/24/81-1/7/84) 3 (11/25/09) 12 (12/9/09) J. Svejkovsky (4/13/97) T. Pyatt (11/17/05) 8 (4/13/97)

14 (12/21/75)

at Washington

WSH trails, 19-36-9-2 2 WSH wins (11/25/09-12/23/09) 12/23/09 (5-2) 4/3/09 (5-4 ot) 12/20/00 (2-2) 4/3/09 (L, 5-4 ot) 0-2-6 4-5-1 5 (10/5/91-2/20/94) 4 (10/5/91-10/16/93) 10 (11/11/78-1/7/84) 5 (1/24/81-1/7/84) 2 (11/25/09) 8 (4/7/07) none M. Satan (3/1/98) 7 (12/2/06)

at Buffalo WSH trails, 19-41-6-0

1 WSH win (3/3/10) 3/3/10 (3-1) 12/9/09 (3-0) 2/2/97 (2-2) 3/26/02 (W, 4-3) 1-0-4 4-6-0 4 (12/8/95-4/13/97) 2 (two times) 14 (11/20/77-11/16/84) 7 (11/20/74-12/26/76) 1 (10/23/98)

4 (12/9/09) J. Svejkovsky (4/13/97) T. Pyatt (11/17/05) 8 (4/13/97) 14 (12/21/75)



Buffalo Sabres

WASHINGTON CAPITALS VS. BUFFALO SABRES

CAPITALS WON SEASON SERIES, 3-1-0 • BUFFALO 1-3-0

BUFFALO		SABI	RES			CA	APITA	ALS			,	ATTEND	GOALTENDERS W. GOAL
DEC 9, 2009		3					0					17,982	RYAN MILLER / JOSE THEODORE STEVE MONTADOR
MAR 3, 2010		1					3					18,690	JOSE THEODORE / RYAN MILLER MIKE GREEN
WASHINGTON		SABI	RES			CA	\PIT/	ALS			-	ATTEND	GOALTENDERS W. GOAL
NOV 25, 2009		0)				2					18,277	SEMYON VARLAMOV / RYAN MILLER ALEX OVECHKIN
DEC 23, 2009		2					5					18,277	MICHAL NEUVIRTH / RYAN MILLER BRENDAN MORRISON
CAPITALS	GP	G	Α	Р	+/- F	NIC	DD	еu <i>(</i>	-14/	ENI	s	%	SABRES GP G A P +/- PIM PP SH GW EN S %
MIKE GREEN	4	2	2	4	/-	4	0	0	1	0	14	14.3	DEREK ROY 4 0 4 4 -1 2 0 0 0 0 8 0.0
ALEX OVECHKIN	4	2	2	4	1	17	1	0	1	0	18	11.1	STEVE MONTADOR 4 1 1 2 -2 0 0 0 1 0 6 16.7
ERIC FEHR	4	1	2	3	3	0	0	0	0	0	13	7.7	NATHAN GERBE 1 1 1 2 1 0 1 0 0 0 2 50.0
JEFF SCHULTZ	4	0	3	3	3	2	0	0	0	0	2	0.0	JASON POMINVILLE 4 0 2 2 0 2 0 0 0 0 11 0.0
NICKLAS BACKSTROM		2	0	2	1	0	1	0	0	0	13	15.4	PAUL GAUSTAD 2 1 0 1 2 2 0 0 0 0 4 25.0
BRENDAN MORRISON	4	1	1	2	1	2	0	0	1	0	9	11.1	TIM CONNOLLY 4 1 0 1 1 0 0 0 0 10 10.0
TOMAS FLEISCHMANN		0	2	2	4	0	0	0	0	0	10	0.0	HENRIK TALLINDER 4 1 0 1 -2 0 0 0 0 0 3 33.3
ALEXANDER SEMIN	3	0	2	2	1	2	0	0	0	0	8	0.0	JOCHEN HECHT 4 1 0 1 -2 0 0 0 0 7 14.3
BOYD GORDON	1	1	0	1	1	0	0	0	0	1	5	20.0	MIKE GRIER 3 0 1 1 0 0 0 0 0 5 0.0
JASON CHIMERA	1	1	0	1	2	0	0	0	0	0	2	50.0	DREW STAFFORD 4 0 1 1 -1 4 0 0 0 0 8 0.0
CHRIS CLARK	3	0	1	1	-1	0	0	0	0	0	3	0.0	TONI LYDMAN 4 0 1 1 0 0 0 0 0 0 4 0.0
BROOKS LAICH	4	0	1	1	-1	0	0	0	0	0	8	0.0	TYLER MYERS 4 0 0 0 -2 0 0 0 0 3 0.0
MIKE KNUBLE	2	0	1	1	0	2	0	0	0	0	5	0.0	CRAIG RIVET 4 0 0 0 -2 4 0 0 0 0 4 0.0
JAY BEAGLE	1	0	0	0	0	0	0	0	0	0	1	0.0	TIM KENNEDY 4 0 0 0 -2 2 0 0 0 0 4 0.0
KARL ALZNER	2	0	0	0	-1	0	0	0	0	0	0	0.0	CHRIS BUTLER 2 0 0 0 -2 0 0 0 0 1 0.0
MATHIEU PERREAULT	1	0	0	0	0	0	0	0	0	0	0	0.0	PATRICK KALETA 3 0 0 0 -1 0 0 0 0 4 0.0
JOHN CARLSON	1	0	0	0	0	0	0	0	0	0	1	0.0	CLARKE MACARTHUR 3 0 0 0 -1 0 0 0 0 5 0.0
MILAN JURCINA	2	0	0	0	-1	0	0	0	0	0	3	0.0	THOMAS VANEK 3 0 0 0 -2 0 0 0 0 9 0.0
QUINTIN LAING	1	0	0	0	0	0	0	0	0	0	1	0.0	MATT ELLIS 4 0 0 0 -2 0 0 0 0 5 0.0
DAVID STECKEL	4	0	0	0	0	0	0	0	0	0	2	0.0	NATHAN PAETSCH 1 0 0 0 0 0 0 0 0 1 0.0
TYLER SLOAN	2	0	0	0	-1	2	0	0	0	0	1	0.0	ANDREJ SEKERA 3 0 0 0 1 0 0 0 0 4 0.0
KEITH AUCOIN	1	0	0	0	-1	0	0	0	0	0	1	0.0	ADAM MAIR 3 0 0 0 0 0 0 0 0 3 0.0
BRIAN POTHIER	2	0	0	0	0	0	0	0	0	0	2	0.0	
SHAONE MORRISONN	3	0	0	0	2	2	0	0	0	0	1	0.0	GOALTENDER GP MIN GA GAA SO W L OT SA SV%
JOHN ERSKINE	3	0	0	0	0	0	0	0	0	0	2	0.0	RYAN MILLER 4 237 9 2.27 1 1 3 0 136 .934
ALEXANDRE GIROUX	1	0	0	0	-1	0	0	0	0	0	2	0.0	
MATT BRADLEY	3	0	0	0	1	0	0	0	0	0	6	0.0	POWER PLAY 1 - 11 (9.1%) PENALTY KILLING 3 - 5 (60%)
TOM POTI	3	0	0	0	-2	2	0	0	0	0	4	0.0	
GOALTENDER		MIN			GAA	so			ОТ		SA	SV%	
MICHAL NEUVIRTH	1			2	2.00	0					34	.941	
SEMYON VARLAMOV	1			0	.00	1					25	.000	
JOSE THEODORE	2	119	4	4	2.00	0	1	1	0		52	.923	
POWER PLAY 2		ı	PENAI	_TY k	KILLI	NG	1	0 -	11 (9	90.9%)			



Calgary Flames

CLUB INFORMATION

General Manager Darryl Sutter Assistant Coaches Ryan McGill, Dave Lowry, Rob Cookson 2008-09 Playoffs. W. Conf. quarterfinals (def. by CHI, 4-2) Pengrowth Saddledome P.O. Box 1540, Station M Calgary, Alb. T2P 3B9 403.777.4636 Fax: 403.777.2171 www.calgaryflames.com



March 28 at Washington - L, 3-5



ALL-TIME SERIES HISTORY

				т	OTALS							Н	OME							ΑV	/AY			
YEAR	GP	W	L	Т	ОТ	PTS	GF	GA	GP	W	L	Т	ОТ	PTS	GF	GA	GP	W	L	Т	ОТ	PTS	GF	GA
74-75	4	0	3	1	-	1	5	14	2	0	1	1	-	1	2	7	2	0	2	0	-	0	3	7
75-76	4	0	4	0	-	0	4	18	2	0	2	0	-	0	2	7	2	0	2	0	-	0	2	11
76-77	4	1	3	0	-	2	10	22	2	1	1	0	-	2	8	9	2	0	2	0	-	0	2	13
77-78	4	2	1	1	-	5	13	11	2	1	0	1	-	3	6	4	2	1	1	0	-	2	7	7
78-79	4	1	2	1	-	3	17	21	2	1	1	0	-	2	11	13	2	0	1	1	-	1	6	8
79-80	4	0	3	1	-	1	8	15	2	0	1	1	-	1	6	8	2	0	2	0	-	0	2	7
80-81	4	1	3	0	-	2	9	19	2	1	1	0	-	2	7	8	2	0	2	0	-	0	2	11
81-82	3	3	0	0	-	6	22	12	2	2	0	0	-	4	17	9	1	1	0	0	-	2	5	3
82-83	3	2	1	0	-	4	12	11	1	1	0	0	-	2	5	3	2	1	1	0	-	2	7	8
83-84	3	2	1	0	-	4	12	7	2	2	0	0	-	4	10	4	1	0	1	0	-	0	2	3
84-85	3	2	1	0	-	4	11	11	1	1	0	0	-	2	4	3	2	1	1	0	-	2	7	8
85-86	3	0	3	0	-	0	9	13	2	0	2	0	-	0	7	9	1	0	1	0	-	0	2	4
86-87	3	1	2	0	-	2	9	12	1	0	1	0	-	0	3	6	2	1	1	0	-	2	6	6
87-88	3	1	2	0	-	2	11	17	2	1	1	0	-	2	9	9	1	0	1	0	-	0	2	8
88-89	3	0	2	1	-	1	5	10	1	0	1	0	-	0	1	2	2	0	1	1	-	1	4	8
89-90	3	1	0	2	-	4	11	8	2	1	0	1	-	3	8	5	1	0	0	1	-	1	3	3
90-91	3	1	2	0	-	2	10	19	1	1	0	0	-	2	4	2	2	0	2	0	-	0	6	17
91-92	3	2	0	1	-	5	13	7	2	2	0	0	-	4	9	3	1	0	0	1	-	1	4	4
92-93	2	1	1	0	-	2	7	7	1	0	1	0	-	0	4	6	1	1	0	0	-	2	3	1
93-94	2	0	1	1	-	1	6	7	1	0	0	1	-	1	4	4	1	0	1	0	-	0	2	3
94-95									1	1	0	0	-	2	3	2								
95-96	2	1	0	1	-	3	7	6		Te	eams o		t mee				1	0	0	1	-	1	4	4
96-97	2	1	1	0	-	2	4	6	1	1	0	0	-	2	2	1	1	0	1	0	-	0	2	5
97-98	2	1	1	0	-	2	7	5	1	1	0	0	-	2	5	2	1	0	1	0	-	0	2	3
98-99	2	0	1	1	-	1	4	5	1	0	1	0	-	0	4	5	1	0	0	1	-	1	0	0
99-00	1	1	0	0	0	2	2	1	1	1	0	0	0	2	2	1	0	0	0	0	0	0	0	0
00-01	1	0	0	1	0	1	4	4	0	0	0	0	0	0	0	0	1	0	0	1	0	1	4	4
01-02	1	1	0	0	0	2	3	2	1	1	0	0	0	2	3	2	0	0	0	0	0	0	0	0
02-03	2	2	0	0	0	4	8	3	1	1	0	0	0	2	4	2	1	1	0	0	0	2	4	1
03-04	1	0	0	1	0	1	3	3	1	0	0	1	0	1	3	3	0	0	0	0	0	0	0	0
05-06												did no		t in 2005										
06-07	1	1	0	-	0	2	4	2	0	0	0	-	0	0	0	0	1	1	0	-	0	2	4	2
07-08	1	1	0	-	0	2	3	2	1	1	0	-	0	2	3	2	0	0	0	-	0	0	0	0
08-09	1	0	1	-	0	0	1	2	0	0	0	-	0	0	0	0	1	0	1	-	0	0	1	2
09-10	1	0	1	-	0	0	3	5	1	0	1	-	0	0	3	5	0	0	0	-	0	0	0	0
Totals	83	30	40	13	0	73	257	307	43	22	15	6	0	50	159	146	40	8	25	7	0	23	98	161

SERIES INFORMATION

All-Time Series (W-L-T-OT)
Current Streak
Last Washington Win
Last Calgary Win
Last Tie
Last Overtime Game
Overtime Record
Last 10 Games (W-L-T-OT)
Longest Unbeaten Streak
Longest Winning Streak
Longest Winless Streak
Longest Losing Streak
Washington Shutouts (Last)
Calgary Shutouts (Last)
Last Washington Hat Trick
Last Calgary Hat Trick
Most Washington Goals

Most Calgary Goals

WSH trails, 30-40-13-0 2 CGY wins (10/21/08-3/28/10) 3/12/08 (3-2) 3/28/10 (5-3) 1/14/04 (3-3) 1/14/04 (T, 3-3) 2-2-9 6-2-2-0 8 (1/26/00-3/12/08) 4 (12/2/81-11/16/82) 8 (11/12/74-3/28/76) 7 (11/13/74-3/28/76) 1 (10/30/98) 6 (10/30/98) D. Christian (12/8/87) T. Lysiak (10/14/78)

9 (12/2/81)

9 (10/27/90)

at Washington WSH leads, 22-15-6-0 1 CGY win (3/28/10) 3/12/08 (3-2) 3/28/10 (5-3) 1/14/04 (3-3) 1/14/04 (T, 3-3) 2-1-3 7-1-1-1 6 (12/2/81-10/30/84) 6 (12/2/81-10/30/84) 4 (two times) 4 (11/9/85-12/8/87) none 1 (3/23/75) D. Christian (12/8/87) T. Lysiak (10/14/78) 9 (12/2/81) 7 (11/14/78)

at Calgary WSH trails, 8-25-7-0 1 CGY win (10/21/08) 10/30/06 (4-2) 10/21/08 (2-1) 2/13/01 (4-4) 2/13/01 (T, 4-4) 0-1-6 3-3-3-1 4 (10/30/98-10/30/06) 2 (3/20/03-10/30/06) 7 (two times) 6 (11/13/74-11/24/76) 1 (10/30/98) 5 (10/30/98) A. Haworth (2/24/83) 6 (10/26/77) 9 (10/27/90)



Calgary Flames

WASHINGTON CAPITALS VS. CALGARY FLAMES

CAPITALS LOST SEASON SERIES, 0-1-0 • CALGARY 1-0-0

WASHINGTON FLAMES						CA	PIT	ALS			,	ATTEND	GOA	LTEND	ERS					w.	GOA	L			
MAR 28, 2010		5					3					18,277	MIIKKA KIPRUSOFF	/ VARL	AMO'	V, TH	HEO	DORE	NIK	KLAS	HAC	MA	N		
CAPITALS	GP	G	Α	Р	+/- F	PIM	PP	SH G	W	EN	s	%	FLAMES	GP	G	Α	Р	+/- F	PIM	PP	SH (3W	EN	s	%
ALEX OVECHKIN	1	1	1	2	-1	0	1	0	0	0	7	14.3	RENE BOURQUE	1	1	2	3	3	0	0	0	0	0	4	25.0
DAVID STECKEL	1	1	0	1	-1	0	0	0	0	0	2	50.0	IAN WHITE	1	1	1	2	1	0	1	0	0	0	1	100.0
MATHIEU PERREAULT	1	1	0	1	-1	0	1	0	0	0	3	33.3	MIKAEL BACKLUND	1	0	2	2	3	0	0	0	0	0	3	0.0
QUINTIN LAING	1	0	1	1	-1	0	0	0	0	0	0	0.0	NIKLAS HAGMAN	1	1	0	1	1	0	0	0	1	0	1	100.0
MIKE KNUBLE	1	0	1	1	-1	0	0	0	0	0	2	0.0	ALES KOTALIK	1	1	0	1	3	2	0	0	0	0	1	100.0
NICKLAS BACKSTROM	1 1	0	1	1	-1	0	0	0	0	0	3	0.0	JAY BOUWMEESTER	1	1	0	1	1	0	0	0	0	0	1	100.0
JEFF SCHULTZ	1	0	1	1	0	0	0	0	0	0	1	0.0	DAVID MOSS	1	0	1	1	-1	0	0	0	0	0	2	0.0
ALEXANDER SEMIN	1	0	1	1	0	0	0	0	0	0	3	0.0	JAROME IGINLA	1	0	1	1	1	0	0	0	0	0	5	0.0
JOHN ERSKINE	1	0	0	0	-1	0	0	0	0	0	1	0.0	CRAIG CONROY	1	0	1	1	0	0	0	0	0	0	0	0.0
JASON CHIMERA	1	0	0	0	-1	5	0	0	0	0	0	0.0	MATT STAJAN	1	0	1	1	0	0	0	0	0	0	1	0.0
JOE CORVO	1	0	0	0	-2	0	0	0	0	0	2	0.0	ROBYN REGEHR	1	0	0	0	0	0	0	0	0	0	0	0.0
MATT BRADLEY	1	0	0	0	0	0	0	0	0	0	1	0.0	CORY SARICH	1	0	0	0	2	7	0	0	0	0	0	0.0
ERIC BELANGER	1	0	0	0	0	0	0	0	0	0	4	0.0	JAMAL MAYERS	1	0	0	0	0	2	0	0	0	0	0	0.0
TOM POTI	1	0	0	0	-2	0	0	0	0	0	1	0.0	STEVE STAIOS	1	0	0	0	0	2	0	0	0	0	0	0.0
JOHN CARLSON	1	0	0	0	-1	0	0	0	0	0	1	0.0	BRETT SUTTER	1	0	0	0	0	0	0	0	0	0	1	0.0
MIKE GREEN	1	0	0	0	0	2	0	0	0	0	1	0.0	MARK GIORDANO	1	0	0	0	2	2	0	0	0	0	1	0.0
ERIC FEHR	1	0	0	0	-2	0	0	0	0	0	2	0.0	NIGEL DAWES	1	0	0	0	-1	0	0	0	0	0	0	0.0
TOMAS FLEISCHMANN	l 1	0	0	0	0	2	0	0	0	0	0	0.0	ERIC NYSTROM	1	0	0	0	0	0	0	0	0	0	1	0.0
										_						_							_		
GOALTENDER	GP	MIN	-		GAA	so			-		SA	SV%	GOALTENDER	-	MIN	G/		GAA	SC			•	_	SA	SV%
JOSE THEODORE	1	10			17.03	0			(10	.700	MIIKKA KIPRUSOFF	1	60	3	3	3.00	() 1	0	C) (34	.912
SEMYON VARLAMOV	1	47	2	2	2.52	0	0	1	()	12	.833	DOWED DLAV	1 2 /	500/.\			DENIAL	TV	י ו ווע	INIC		၁	F	(60%)
POWER PLAY 2 - 5 (40%)				DENIAI	TV k	(11 1 1	NG		1	. 2	(50%)	IOWLKFLAI	1 - 2 (JU /0)			LINAL	-1 1 1	IXILLI	110		3	- 3	(00 /0)	
POWER PLAY 2	1 2 - 5 (47 40%)	2	2	2.52 PENAL	0 TY k			(12	.833	POWER PLAY	1 - 2 (50%)		ı	PENAL	TY I	KILL	ING		3	- 5	(60%)



Carolina Hurricanes

CLUB INFORMATION

Founded 1972-73 (WHA), 1979-80 (Hartford- NHL), 1997-98 (Carolina) President & General Manager Jim Rutherford Assistant Coach Tom Barrasso, Kevin McCarthy, Tom Rowe Director of Media Relations Mike Sundheim Manager of Media Relations/Broadcast Coordinator...... Kyle Hanlin 2008-09 Playoffs. E. Conf. finals (def. by PIT, 4-0)

RBC Center 1400 Edwards Mill Rd. Raleigh, NC 27607 919.467.7825 Fax: 919.462.7030 www.carolinahurricanes.com



2009-10 MEETINGS

Nov. 30 at Carolina - W, 3-2 Dec. 11 at Washington - W, 4-3 ot Dec. 28 at Washington - L, 3-6 March 10 at Washington - W, 4-3 ot March 18 at Carolina - L, 3-4 ot March 25 at Carolina - L, 2-3 so

ALL-TIME SERIES HISTORY

				TOTALS							H	OME							A۷	VAY				
YEAR	GP	W	L	Т	ОТ	PTS	GF	GA	GP	W	L	Т	OT	PTS	GF	GA	GP	W	L	Т	ОТ	PTS	GF	GA
79-80	4	2	1	1	-	5	22	16	2	1	0	1	-	3	12	8	2	1	1	0	-	2	10	8
80-81	4	3	1	0	-	6	19	13	2	1	1	0	-	2	6	7	2	2	0	0	-	4	13	6
81-82	3	2	1	0	-	4	13	7	1	1	0	0	-	2	7	1	2	1	1	0	-	2	6	6
82-83	3	2	0	1	-	5	15	10	2	2	0	0	-	4	11	6	1	0	0	1	-	1	4	4
83-84	3	2	1	0	-	4	8	8	1	1	0	0	-	2	4	2	2	1	1	0	-	2	4	6
84-85	3	1	2	0	-	2	4	7	2	1	1	0	-	2	4	5	1	0	1	0	-	0	0	2
85-86	3	2	0	1	-	5	15	12	1	1	0	0	-	2	4	2	2	1	0	1	-	3	11	10
86-87	3	1	2	0	-	2	9	9	2	0	2	0	-	0	3	8	1	1	0	0	-	2	6	1
87-88	3	2	1	0	-	4	14	10	1	1	0	0	-	2	6	2	2	1	1	0	-	2	8	8
88-89	3	3	0	0	-	6	12	4	2	2	0	0	-	4	4	2	1	1	0	0	-	2	8	2
89-90	3	1	2	0	-	2	9	10	1	0	1	0	-	0	3	4	2	1	1	0	-	2	6	6
90-91	3	0	3	0	-	0	6	10	2	0	2	0	-	0	4	6	1	0	1	0	-	0	2	4
91-92	3	1	1	1	-	3	7	12	1	0	1	0	-	0	2	8	2	1	0	1	-	3	5	4
92-93	4	3	1	0	-	6	18	13	2	2	0	0	-	4	9	5	2	1	1	0	-	2	9	8
93-94	4	2	2	0	-	4	9	12	2	1	1	0	-	2	5	7	2	1	1	0	-	2	4	5
94-95	4	2	1	1	-	5	15	8	2	1	1	0	-	2	9	7	2	1	0	1	-	3	6	1
95-96	4	2	1	1	-	5	9	6	2	1	0	1	-	3	5	2	2	1	1	0	-	2	4	4
96-97	4	2	1	1	-	5	9	8	2	2	0	0	-	4	8	5	2	0	1	1	-	1	1	3
97-98	4	4	0	0	-	8	9	5	2	2	0	0	-	4	3	1	2	2	0	0	-	4	6	4
98-99	5	2	2	1	-	5	11	11	2	1	1	0	-	2	6	4	3	1	1	1	-	3	5	7
99-00	5	2	1	2	0	6	12	10	3	2	0	1	0	5	9	6	2	0	1	1	0	1	3	4
00-01	5	2	1	1	1	6	15	11	2	1	1	0	0	2	7	3	3	1	0	1	1	4	8	8
01-02	5	2	1	2	0	6	19	15	3	1	1	1	0	3	13	10	2	1	0	1	0	3	6	5
02-03	5	4	1	0	0	8	14	8	2	2	0	0	0	4	7	3	3	2	1	0	0	4	7	5
03-04	6	4	1	1	0	9	22	11	3	2	1	0	0	4	12	4	3	2	0	1	0	5	10	7
05-06	8	3	3	-	2	8	26	29	4	1	2	-	1	3	11	14	4	2	1	-	1	5	15	15
06-07	8	3	5	-	0	6	23	29	4	2	2	-	0	4	13	12	4	1	3	-	0	2	10	17
07-08	8	4	4	-	0	8	21	22	4	3	1	-	0	6	12	5	4	1	3	-	0	2	9	17
08-09	6	3	3	-	0	6	17	19	3	2	1	-	0	4	10	11	3	1	2	-	0	2	7	8
09-10	6	3	1	-	2	8	19	21	3	2	1	-	0	4	11	12	3	1	0	-	2	4	8	9
Totals	132	69	44	14	5	157	421	366	65	39	21	4	1	83	220	172	67	30	23	10	4	74	201	194

SERIES INFORMATION

All-Time Series (W-L-T-OT)
Current Streak
Last Washington Win
Last Carolina Win
Last Tie
Last Overtime Game
Overtime Record
Last 10 Games (W-L-OT)
Longest Unbeaten Streak
Longest Winning Streak
Longest Winless Streak
Longest Losing Streak
Washington Shutouts (Last)
Carolina Shutouts (Last)
Last Washington Hat Trick
Last Carolina Hat Trick
Most Washington Goals
Most Carolina Goals

Overall

WSH leads, 69-44-14-5 2 CAR wins (3/18/10-3/25/10) 3/10/10 (4-3 ot) 3/25/10 (3-2 so) 2/12/04 (3-3) 3/25/10 (L, 3-2 so) 7-6-12 4-4-2 6 (3/2/03-2/12/04) 5 (two times) 4 (two times) 4 (3/2/90-3/12/91) 8 (10/6/07) 9 (11/5/07) A. Semin (10/7/06) C. Stillman (11/5/07) 9 (3/8/80) 8 (3/24/92)

at Washington

WSH leads, 39-21-4-1 1 WSH win (3/10/10) 3/10/10 (4-3 ot) 12/28/09 (6-3) 12/30/01 (5-5) 3/10/10 (W, 4-3 ot) 4-2-3 7-3-0 7 (4/21/95-4/19/98) 5 (2/27/82-12/29/84) 4 (3/2/90-3/24/92) 4 (3/2/90-3/24/92) 6 (10/6/07) 2 (3/9/07) A. Semin (10/7/06) P. Verbeek (12/7/93) 9 (3/8/80) 8 (3/24/92)

at Carolina

WSH leads, 30-23-10-4 2 CAR wins (3/18/10-3/25/10) 11/30/09 (3-2) 3/25/10 (3-2 so) 2/12/04 (3-3) 3/25/10 (L, 3-2 so) 3-4-9 3-5-2 4 (three times) 4 (1/4/80-11/14/81) 5 (two times) 5 (1/26/07-2/23/08) 2 (3/20/95) 7 (11/5/07) D. Ciccarelli (3/18/89) C. Stillman (11/5/07) 8 (two times) 7 (10/12/05)



Carolina Hurricanes

WASHINGTON CAPITALS VS. CAROLINA HURRICANES

CAPITALS WON SEASON SERIES, 3-1-2 • CAROLINA 2-1-2

CAROLINA	s		CAI	PITA	LS				ATTEND	GOAL	TEND	ERS						W.	. GO	AL					
NOV 30, 2009				3					12,797	JOSE THEODORE	/ MIC	HAEL	LE	IGH	TON		NICK	KLAS	BAC	CKS	ΓRO	М			
MAR 18, 2010		4 (C	OT)				3					18,144	JUSTIN PETERS /	SEM	YON '	VAR	LAN	10V			RAY	WHI	TNE	Υ	
MAR 25, 2010		3 (S	•				2					18,046	MANNY LEGACE /	SEM	YON	VAR	LAN	10V			CHAE				
-,		- (-	- /									-,-													
WASHINGTON	HU	IRRIC	CANE	ES		CAI	PITA	LS			-	ATTEND	GOAL	TEND	ERS						W.	GO	AL		
DEC 11, 2009		3				4	(OT)				18,277	JOSE THEOD	ORE /	CAM	I WA	RD				MIKE	E GR	REEN	٧	
DEC 28, 2009		6					3					18,277	CAM WARD /	JOSE	THE	ODC	RE			BR	AND	ON S	SUT	TER	
MAR 10, 2010		3				4	(OT)				18,277	JOSE THEODOR	RE / M	ANN	/ LE	GAC	E		TOM	AS F	LEIS	SCHI	MAN	IN
																								_	
CAPITALS	GP	G	Α	Р	+/- P		P S				S	%	HURRICANES	GP	G	Α	Р			PP				S	%
NICKLAS BACKSTROM		2	6	8	1	6	0	0	1	0	12	16.7	ERIC STAAL	6	4	6	10	3	6	1	0	0	1	28	14.3
ALEX OVECHKIN	5	0	7	7	1	17	0	0	0	0	25	0.0	JUSSI JOKINEN	6	2	7	9	4	0	1	0	0	0	7	28.6
MIKE GREEN	6	4	1	5	-2	2	3	0	1	0	18	22.2	TUOMO RUUTU	5	2	3	5	1	2	1	0	0	0	9	22.2
ALEXANDER SEMIN	5	4	0	4	1	4	0	0	0	0	21	19.0	MATT CULLEN	3	1	2	3	2	0	0	0	0	0	8	12.5
ERIC FEHR	5	3	1	4	1	4	0	0	0	0	12	25.0	RAY WHITNEY	6	1	2	3	1	2	0	0	1	0	12	8.3
TOMAS FLEISCHMANN	6	2	2	4	-2	4	0	0	1	0	18	11.1	TOM KOSTOPOULOS	6	0	3	3	-2	4	0	0	0	0	11	0.0
BROOKS LAICH	5	1	3	4	0	6	1	0	0	0	18	5.6	JONI PITKANEN	6	0	3	3	2	2	0	0	0	0	12	0.0
BRENDAN MORRISON	6	0	3	3	0	2	0	0	0	0	4	0.0	CHAD LAROSE	3	1	1	2	3	0	0	0	0	0	11	9.1
JOE CORVO	3	2	0	2	0	2	1	0	0	0	7	28.6	BRANDON SUTTER	6	1	1	2	1	0	0	0	1	0	11	9.1
JOHN CARLSON	3	1	1	2	1	0	0	0	0	0	4	25.0	PATRICK DWYER	6	1	1	2	1	0	0	0	0	0	5	20.0
JOHN ERSKINE	4	0	2	2	2	2	0	0	0	0	8	0.0	JAMIE MCBAIN	2	1	1	2	2	0	1	0	0	0	6	16.7
SCOTT WALKER	2	0	1	1	1	2	0	0	0	0	3	0.0	JOE CORVO	1	1	0	1	0	0	1	0	0	0	1	100.0
ALEXANDRE GIROUX	1	0	1	1	3	0	0	0	0	0	1	0.0	SERGEI SAMSONOV	5	1	0	1	-1	6	0	0	0	0	15	6.7
MATT BRADLEY	6	0	1	1	0	0	0	0	0	0	5	0.0	JIRI TLUSTY	1	1	0	1	-1	0	0	0	0	0	1	100.0
MATHIEU PERREAULT	2	0	1	1	-1	2	0	0	0	0	3	0.0	BRETT CARSON	5	1	0	1	2	6	0	0	0	0	1	100.0
JEFF SCHULTZ	5	0	1	1	-2	0	0	0	0	0	2	0.0	BRYAN RODNEY	1	1	0	1	0	0	0	0	0	0	1	100.0
JASON CHIMERA	2	0	1	1	-1	0	0	0	0	0	7	0.0	TIM GLEASON	4	1	0	1	3	14	0	1	0	0	6	16.7
ERIC BELANGER	3	0	1	1	0	0	0	0	0	0	3	0.0	JAY HARRISON	4	0	1	1	-5	0	0	0	0	0	4	0.0
DAVID STECKEL	6	0	0	0	0	2	0	0	0	0	6	0.0	AARON WARD	3	0	1	1	-1	2	0	0	0	0	1	0.0
BOYD GORDON	2	0	0	0	-1	0	0	0	0	0	1	0.0	ERIK COLE	3	0	0	0	-2	2	0	0	0	0	1	0.0
TYLER SLOAN	3	0	0	0	-1	2	0	0	0	0	2	0.0	ALEXANDRE PICARD	2	0	0	0	0	4	0	0	0	0	2	0.0
QUINTIN LAING	2	0	0	0	0	0	0	0	0	0	3	0.0	BRIAN POTHIER	3	0	0	0	-3	0	0	0	0	0	5	0.0
BRIAN POTHIER	1	0	0	0	2	0	0	0	0	0	3	0.0	STEPHANE YELLE	3	0	0	0	-1	0	0	0	0	0	1	0.0
SHAONE MORRISONN	4	0	0	0	0	4	0	0	0	0	0	0.0	SCOTT WALKER	2	0	0	0	-1	0	0	0	0	0	0	0.0
TOM POTI	4	0	0	0	1	4	0	0	0	0	4	0.0	ROD BRIND'AMOUR	6	0	0	0	-5	2	0	0	0	0	3	0.0
MIKE KNUBLE	5	0	0	0	-5	4	0	0	0	0	15	0.0	DRAYSON BOWMAN	1	0	0	0	0	2	0	0	0	0	2	0.0
CHRIS CLARK	2	0	0	0	0	0	0	0	0	0	4	0.0	ANDREW ALBERTS	3	0	0	0	1	6	0	0	0	0	1	0.0
KARL ALZNER	2	0	0	0	-3	0	0	0	0	0	3	0.0	ZACH BOYCHUK	3	0	0	0	1	0	0	0	0	0	5	0.0
MILAN JURCINA	2	0	0	0	0	0	0	0	0	0	2	0.0	NICLAS WALLIN	2	0	0	0	0	0	0	0	0	0	5	0.0
													OSKAR OSALA	1	0	0	0	0	0	0	0	0	0	1	0.0
GOALTENDER	GP	MIN	GA	١.	GAA	so	W	L	ОТ	•	SA	SV%													
JOSE THEODORE	4	243	13	3	3.20	0	3	1	0	1	15	.887	GOALTENDER		MIN			GAA	SO) W	/ L	ОТ		SA	SV%
SEMYON VARLAMOV	2	127	6	6	2.82	0	0	0	2		60	.900	MANNY LEGACE	2	128		6	2.81	C) 1	0	1		82	.927
										_			JUSTIN PETERS	1	64		3	2.81	C) 1	0	0	:	28	.893
POWER PLAY 5 - 23	3 (21	.7%)		ı	PENAL	ΓΥ KI	ILLIN	١G	2	3 - 2	28 (8	32.1%)	CAM WARD	2	121		7	3.46	C) 1	0	1		71	.901
													MICHAEL LEIGHTON	1	57		3	3.12	C	0 0) 1	0) ;	33	.909
												POWER PLAY 5 - 2	28 (17	.9%)		ı	PENAI	∟TY I	KILLI	NG	1	8 - 2	23 (7	(8.3%)	



Chicago Blackhawks

CLUB INFORMATION

Head Coach Joel Quenneville Media Relations Director Brandon Faber **United Center** 1901 W. Madison Chicago, IL 60612 312.455.7000 Fax: 312.455.7041 www.chicagoblackhawks.com

2009-10 MEETING

March 14 at Chicago - W, 4-3 ot



ALL-TIME SERIES HISTORY

				TO	OTALS							Н	OME							ΑV	VAY			
YEAR	GP	W	L	Т	OT	PTS	GF	GA	GP	W	L	Т	ОТ	PTS	GF	GA	GP	W	L	Т	ОТ	PTS	GF	GA
74-75	4	1	3	0	-	2	11	22	2	1	1	0	-	2	6	9	2	0	2	0	-	0	5	13
75-76	4	2	2	0	-	4	15	17	2	1	1	0	-	2	6	8	2	1	1	0	-	2	9	9
76-77	4	1	2	1	-	3	19	18	2	1	1	0	-	2	11	9	2	0	1	1	-	1	8	9
77-78	4	0	3	1	-	1	7	16	2	0	1	1	-	1	4	8	2	0	2	0	-	0	3	8
78-79	4	1	2	1	-	3	11	12	2	1	1	0	-	2	6	5	2	0	1	1	-	1	5	7
79-80	4	2	2	0	-	4	14	13	2	2	0	0	-	4	12	4	2	0	2	0	-	0	2	9
80-81	4	1	1	2	-	4	13	15	2	1	0	1	-	3	7	5	2	0	1	1	-	1	6	10
81-82	3	1	2	0	-	2	12	15	2	1	1	0	-	2	9	8	1	0	1	0	-	0	3	7
82-83	3	2	0	1	-	5	13	9	1	1	0	0	-	2	4	2	2	1	0	1	-	3	9	7
83-84	3	1	1	1	-	3	9	9	2	1	0	1	-	3	7	5	1	0	1	0	-	0	2	4
84-85	3	3	0	0	-	6	13	5	1	1	0	0	-	2	5	0	2	2	0	0	-	4	8	5
85-86	3	2	1	0	-	4	16	13	2	1	1	0	-	2	12	11	1	1	0	0	-	2	4	2
86-87	3	1	1	1	-	3	10	11	1	1	0	0	-	2	3	2	2	0	1	1	-	1	7	9
87-88	3	2	1	0	-	4	12	10	2	2	0	0	-	4	8	5	1	0	1	0	-	0	4	5
88-89	3	2	1	0	-	4	14	13	1	1	0	0	-	2	6	3	2	1	1	0	-	2	8	10
89-90	3	1	2	0	-	2	6	4	2	1	1	0	-	2	6	3	1	0	1	0	-	0	0	1
90-91	3	0	3	0	-	0	7	10	1	0	1	0	-	0	3	4	2	0	2	0	-	0	4	6
91-92	2	0	2	0	-	0	4	11	1	0	1	0	-	0	2	7	1	0	1	0	-	0	2	4
92-93	3	1	1	1	-	3	7	9	2	1	0	1	-	3	5	3	1	0	1	0	-	0	2	6
93-94	2	2	0	0	-	4	10	4	1	1	0	0	-	2	4	1	1	1	0	0	-	2	6	3
94-95										Т	eams o		ot mee	et in 1994	4-95									
95-96	2	1	1	0	-	2	4	6	1	0	1	0	-	0	1	4	1	1	0	0	-	2	3	2
96-97	2	0	2	0	-	0	5	10	1	0	1	0	-	0	2	5	1	0	1	0	-	0	3	5
97-98	2	2	0	0	-	4	5	2	1	1	0	0	-	2	3	2	1	1	0	0	-	2	2	0
98-99	2	1	1	0	-	2	5	5	1	0	1	0	-	0	2	4	1	1	0	0	-	2	3	1
99-00	2	1	0	1	0	3	7	6	1	0	0	1	0	1	2	2	1	1	0	0	0	2	5	4
00-01	2	0	2	0	0	0	3	6	1	0	1	0	0	0	2	3	1	0	1	0	0	0	1	3
01-02	1	1	0	0	0	2	3	1	1	1	0	0	0	2	3	1	0	0	0	0	0	0	0	0
02-03	1	0	0	1	0	1	2	2	0	0	0	0	0	0	0	0	1	0	0	1	0	1	2	2
03-04	2	1	1	0	0	2	7	4	1	0	1	0	0	0	3	4	1	1	0	0	0	2	4	0
05-06	1	0	0	-	1	1	3	4	1	0	0	-	1	1	3	4	0	0	0	-	0	0	0	0
06-07												did no		et in 2006										
07-08	1	0	1	-	0	0	0	5	0	0	0	-	0	0	0	0	1	0	1	-	0	0	0	5
08-09	1	1	0	-	0	2	4	2	1	1	0	-	0	2	4	2	0	0	0	-	0	0	0	0
09-10	1	1	0	-	0	2	4	3	0	0	0	-	0	0	0	0	1	1	0	-	0	2	4	3
Totals	85	35	38	11	1	82	275	292	43	22	15	5	1	50	151	133	42	13	23	6	0	32	124	159

SERIES INFORMATION

All-Time Series (W-L-T-OT) Current Streak Last Washington Win Last Chicago Win Last Tie Last Overtime Game Overtime Record Last 10 Games (W-L-T-OT) Longest Unbeaten Streak Longest Winning Streak Longest Winless Streak Longest Losing Streak Washington Shutouts (Last) Chicago Shutouts (Last) Last Washington Hat Trick Last Chicago Hat Trick Most Washington Goals

Most Chicago Goals

Overall

WSH trails, 35-38-11-1 2 WSH wins (10/11/08-3/14/10) 3/14/10 (4-3 ot) 3/19/08 (5-0) 11/15/03 (2-2) 3/14/10 (W, 4-3 ot) 1-2-5 4-4-1-1 6 (1/30/82-1/20/84) 5 (10/14/84-11/5/85) 7 (11/2/77-1/7/79) 5 (10/25/90-1/12/92) 5 (2/15/04) 3 (3/19/08) M. Gartner (10/10/87)

D. Savard (1/17/88)

8 (11/5/85)

10 (2/22/75)

at Washington

WSH leads, 22-15-5-1 1 WSH win (10/11/08) 10/11/08 (4-2) 1/10/06 (4-3 ot) 12/27/99 (2-2) 1/10/06 (L, 4-3) 0-1-3 3-5-1-1 6 (1/30/82-11/5/85) 4 (two times) 3 (three times) 2 (five times) 3 (2/27/90) none M. Gartner (10/10/87) S. Ludzik (12/28/85) 8 (11/5/85) 7 (three times)

at Chicago

WSH trails, 13-23-6-0

1 WSH win (3/14/10) 3/14/10 (4-3 ot) 3/19/08 (5-0) 11/15/03 (2-2) 3/14/10 (W, 4-3 ot) 1-1-2 6-3-1-0 4 (10/14/84-11/12/86) 3 (two times) 13 (2/8/76-11/3/82) 6 (2/15/89-1/21/93) 2 (2/15/04) 3 (3/19/08) T. White (10/26/75) D. Savard (1/17/88) 7 (10/26/75) 10 (2/22/75)



Chicago Blackhawks

WASHINGTON CAPITALS VS. CHICAGO BLACKHAWKS

CAPITALS WON SEASON SERIES, 1-0-0 • CHICAGO 0-1-0

CHICAGO	BL	KS		С	APIT					ATTEND	GOALTE									GO					
MAR 14, 2010		3	3				4 (0	T)				22,289	JOSE THEODOR	RE /	ANTT	I NIE	EMI		1	NICK	LAS	BAC	KST	ROI	VI
CAPITALS	GP	G	Α	Р	+/-	PIM	PP	SH	ЭW	EN	s	%	BLACKHAWKS	GP	G	Α	Р	+/- P	IM	PP	SH (3W	EN	s	%
NICKLAS BACKSTROI	M 1	2	1	3	0	0	0	0	1	0	4	50.0	JONATHAN TOEWS	1	2	0	2	-1	0	1	0	0	0	4	50.0
MIKE GREEN	1	0	2	2	2	0	0	0	0	0	1	0.0	PATRICK KANE	1	0	2	2	0	0	0	0	0	0	4	0.0
ERIC FEHR	1	1	0	1	1	0	0	0	0	0	1	100.0	JOHN MADDEN	1	1	0	1	1	0	0	0	0	0	2	50.0
BROOKS LAICH	1	1	0	1	1	0	1	0	0	0	5	20.0	DUNCAN KEITH	1	0	1	1	-1	0	0	0	0	0	1	0.0
DAVID STECKEL	1	0	1	1	0	0	0	0	0	0	1	0.0	PATRICK SHARP	1	0	1	1	1	0	0	0	0	0	3	0.0
JOE CORVO	1	0	1	1	0	0	0	0	0	0	1	0.0	NIKLAS HJALMARSSON	1	0	1	1	0	0	0	0	0	0	0	0.0
JOHN CARLSON	1	0	1	1	0	0	0	0	0	0	0	0.0	TROY BROUWER	1	0	0	0	-1	0	0	0	0	0	1	0.0
ALEX OVECHKIN	1	0	0	0	0	15	0	0	0	0	1	0.0	KRIS VERSTEEG	1	0	0	0	0	0	0	0	0	0	2	0.0
BOYD GORDON	1	0	0	0	0	0	0	0	0	0	1	0.0	DAVE BOLLAND	1	0	0	0	-1	0	0	0	0	0	0	0.0
ALEXANDER SEMIN	1	0	0	0	1	4	0	0	0	0	2	0.0	ANDREW LADD	1	0	0	0	1	2	0	0	0	0	0	0.0
TOMAS FLEISCHMAN	N 1	0	0	0	0	0	0	0	0	0	0	0.0	DUSTIN BYFUGLIEN	1	0	0	0	-1	0	0	0	0	0	4	0.0
SHAONE MORRISON	N 1	0	0	0	0	0	0	0	0	0	1	0.0	COLIN FRASER	1	0	0	0	-1	4	0	0	0	0	1	0.0
JASON CHIMERA	1	0	0	0	0	0	0	0	0	0	3	0.0	BRENT SEABROOK	1	0	0	0	-1	0	0	0	0	0	1	0.0
MATT BRADLEY	1	0	0	0	0	0	0	0	0	0	2	0.0	ADAM BURISH	1	0	0	0	0	2	0	0	0	0	0	0.0
ERIC BELANGER	1	0	0	0	0	2	0	0	0	0	1	0.0	TOMAS KOPECKY	1	0	0	0	0	0	0	0	0	0	0	0.0
TOM POTI	1	0	0	0	0	0	0	0	0	0	2	0.0	BRIAN CAMPBELL	1	0	0	0	1	0	0	0	0	0	0	0.0
MIKE KNUBLE	1	0	0	0	0	0	0	0	0	0	4	0.0	BRENT SOPEL	1	0	0	0	-1	0	0	0	0	0	0	0.0
JEFF SCHULTZ	1	0	0	0	0	0	0	0	0	0	0	0.0	JORDAN HENDRY	1	0	0	0	-1	4	0	0	0	0	0	0.0
GOALTENDER	GP	MIN	G	Δ	GAA	SC	o W	, ,	. 01	г 9	SA	SV%	COALTENDED	0 D		•		044	00		, .	o-			C) /0/
JOSE THEODORE	1	63	-	3	2.85		0		-		23	.870			MIN	GA	•	GAA	so			•	_	A	SV%
JOOL HILODOKE	'	03		J	2.00	,	U		, (,	20	.070	ANTTI NIEMI	1	63	4	1	3.80	0	0 0) 0	1	3	30	.867
POWER PLAY 1 - 5 (20%)				PENA	LTY	KILL	ING		2 -	3 (6	66.7%)	POWER PLAY 1 - 3	3 (33	.3%)		1	PENAL	TY I	KILLI	NG		4	- 5	(80%)	



Colorado Avalanche

CLUB INFORMATION

President Pierre Lacroix Executive Vice President & General Manager..... Greg Sherman Head Coach Joe Sacco Assistant Coach Sylvain Lefebvre, Steve Konowalchuk Senior Vice President, Communications & Business Operations......Jean Martineau Director of Communications.......Damen Zier

Pepsi Center 1000 Chopper Place Denver, CO 80204 303.405.1100 Fax: 303.893.0614 www.coloradoavalanche.com



2009-10 MEETING

Dec. 15 at Colorado - W, 6-1

ALL-TIME SERIES HISTORY

				Т	OTAL	S						Н	OME							A ¹	WAY			
YEAR	GP	W	L	Т	ОТ	PTS	GF	GA	GP	W	L	Т	ОТ	PTS	GF	GA	GP	W	L	Т	ОТ	PTS	GF	GA
79-80	4	1	1	2	-	4	12	8	2	1	0	1	-	3	8	3	2	0	1	1	-	1	4	5
80-81	4	0	4	0	-	0	17	30	2	0	2	0	-	0	11	17	2	0	2	0	-	0	6	13
81-82	3	0	2	1	-	1	8	14	2	0	1	1	-	1	8	11	1	0	1	0	-	0	0	3
82-83	3	1	1	1	-	3	15	13	1	0	1	0	-	0	4	5	2	1	0	1	-	3	11	8
83-84	3	1	2	0	-	2	10	13	2	1	1	0	-	2	7	7	1	0	1	0	-	0	3	6
84-85	3	2	1	0	-	4	16	8	1	0	1	0	-	0	3	5	2	2	0	0	-	4	13	3
85-86	3	3	0	0	-	6	14	8	2	2	0	0	-	4	7	3	1	1	0	0	-	2	7	5
86-87	3	0	2	1	-	1	8	12	1	0	1	0	-	0	1	4	2	0	1	1	-	1	7	8
87-88	3	2	1	0	-	4	9	7	2	1	1	0	-	2	7	6	1	1	0	0	-	2	2	1
88-89	3	2	0	1	-	5	12	6	1	1	0	0	-	2	4	1	2	1	0	1	-	3	8	5
89-90	3	3	0	0	-	6	19	5	2	2	0	0	-	4	16	5	1	1	0	0	-	2	3	0
90-91	3	2	1	0	-	4	12	8	1	1	0	0	-	2	5	3	2	1	1	0	-	2	7	5
91-92	3	3	0	0	-	6	17	7	1	1	0	0	-	2	3	1	2	2	0	0	-	4	14	6
92-93	3	2	0	1	-	5	14	8	2	1	0	1	-	3	8	4	1	1	0	0	-	2	6	4
93-94	4	2	2	0	-	4	12	10	2	1	1	0	-	2	5	5	2	1	1	0	-	2	7	5
94-95	4	2	2	0	-	4	13	15	2	2	0	0	-	4	10	6	2	0	2	0	-	0	3	9
95-96	2	1	1	0	-	2	5	5	1	1	0	0	-	2	3	1	1	0	1	0	-	0	2	4
96-97	2	1	1	0	-	2	6	4	1	1	0	0	-	2	6	3	1	0	1	0	-	0	0	1
97-98	2	0	1	1	-	1	9	10	1	0	0	1	-	1	6	6	1	0	1	0	-	0	3	4
98-99	2	0	2	0	-	0	3	6	1	0	1	0	-	0	2	3	1	0	1	0	-	0	1	3
99-00	1	1	0	0	0	2	2	1	1	1	0	0	0	2	2	1	0	0	0	0	0	0	0	0
00-01	2	1	0	0	1	3	6	5	1	0	0	0	1	1	3	4	1	1	0	0	0	2	3	1
01-02	1	1	0	0	0	2	3	0	0	0	0	0	0	0	0	0	1	1	0	0	0	2	3	0
02-03	2	1	0	1	0	3	4	3	1	1	0	0	0	2	2	1	1	0	0	1	0	1	2	2
03-04	1	0	1	0	0	0	1	4	0	0	0	0	0	0	0	0	1	0	1	0	0	0	1	4
05-06												did no		et in 200										
06-07	1	1	0	-	0	2	5	3	0	0	0	-	0	0	0	0	1	1	0	-	0	2	5	3
07-08	1	1	0	-	0	2	2	1	1	1	0	-	0	2	2	1	0	0	0	-	0	0	0	0
08-09	1	0	1	-	0	0	1	4	1	0	1	-	0	0	1	4	0	0	0	-	0	0	0	0
09-10	1	1	0	-	0	2	6	1	0	0	0	-	0	0	0	0	1	1	0	-	0	2	6	1
Totals	71	35	26	9	1	80	261	219	35	19	11	4	1	43	134	110	36	16	15	5	0	37	127	109

SERIES INFORMATION

All-Time Series (W-L-T-OT) Current Streak Last Washington Win Last Colorado Win Last Tie Last Overtime Game Overtime Record Last 10 Games (W-L-T-OT) Longest Unbeaten Streak Longest Winning Streak Longest Winless Streak Longest Losing Streak Washington Shutouts (Last) Colorado Shutouts (Last) Last Washington Hat Trick Last Colorado Hat Trick Most Washington Goals Most Colorado Goals

Overall WSH leads, 35-26-9-1

1 WSH win (12/15/09) 12/15/09 (6-1) 2/20/09 (4-1) 12/16/03 (2-2) 12/16/03 (T, 2-2) 0-2-5 6-2-1-1 9 (12/22/87-11/6/90) 5 (3/14/91-11/22/92) 9 (1/20/80-2/7/82) 6 (11/18/80-1/5/82) 4 (3/19/02) 2 (10/28/96) P. Bondra (3/6/97) C. Lemieux (11/18/97) 12 (2/6/90)

11 (2/22/81)

at Washington WSH leads, 19-11-4-1 1 COL win (2/20/09) 1/9/08 (2-1) 2/20/09 (4-1) 11/18/97 (6-6) 10/17/00 (L, 4-3)

0-2-2 6-2-1-1 9 (3/4/88-11/9/93) 6 (3/4/88-12/17/91) 7 (1/26/80-10/16/83) 3 (2/22/81-10/21/81) 1 (11/23/85) none

P. Bondra (3/6/97) C. Lemieux (11/18/97) 12 (2/6/90) 11 (2/22/81)

at Colorado

WSH leads, 16-15-5-0 2 WSH wins (10/25/06-12/15/09) 12/15/09 (6-1) 12/8/03 (4-1) 12/16/03 (2-2) 12/16/03 (T, 2-2) 0-0-3 4-5-1-0 5 (12/22/87-11/6/90) 3 (two times) 6 (1/24/95-3/26/99) 6 (1/24/95-3/26/99) 3 (3/19/02) 2 (10/28/96) none none 10 (11/10/91) 7 (3/4/81)



Colorado Avalanche

WASHINGTON CAPITALS VS. COLORADO AVALANCHE

CAPITALS WON SEASON SERIES, 1-0-0 • COLORADO 0-1-0

COLORADO							APIT	ALS				ATTEND	GOAL	TEND	ERS						W.	GO	AL		
DEC 15, 2009		1					6					14,172	JOSE THEODORE	/ AND	ERS	ON,	BU	DAJ		I	MIKE	KNU	JBLE	•	
CAPITALS	GP	G	Α	Р	+/- I	PIM	PP	SH	GW	EN	S	%	AVALANCHE	GP	G	Α	Р	+/-	PIM	PP	SH C	SW I	EN	S	%
TOMAS FLEISCHMANN	l 1	2	0	2	2	0	0	0	0	0	3	66.7	T.J. GALIARDI	1	1	0	1	-2	0	1	0	0	0	4	25.0
NICKLAS BACKSTROM	1	1	1	2	1	0	1	0	0	0	4	25.0	KYLE QUINCEY	1	0	1	1	-1	0	0	0	0	0	2	0.0
MATT BRADLEY	1	1	1	2	2	0	0	0	0	0	3	33.3	MATT DUCHENE	1	0	1	1	-2	0	0	0	0	0	2	0.0
KYLE WILSON	1	0	2	2	2	0	0	0	0	0	1	0.0	WOJTEK WOLSKI	1	0	0	0	-1	0	0	0	0	0	0	0.0
CHRIS CLARK	1	0	2	2	2	0	0	0	0	0	1	0.0	JOHN-MICHAEL LILES	1	0	0	0	-3	0	0	0	0	0	3	0.0
MIKE KNUBLE	1	1	0	1	1	0	0	0	1	0	2	50.0	DAVID KOCI	1	0	0	0	-1	20	0	0	0	0	0	0.0
DAVID STECKEL	1	1	0	1	2	0	0	0	0	0	1	100.0	MATT HENDRICKS	1	0	0	0	-1	0	0	0	0	0	0	0.0
ALEX OVECHKIN	1	0	1	1	1	0	0	0	0	0	2	0.0	SCOTT HANNAN	1	0	0	0	-2	0	0	0	0	0	1	0.0
ERIC FEHR	1	0	1	1	2	2	0	0	0	0	2	0.0	BRETT CLARK	1	0	0	0	-2	0	0	0	0	0	1	0.0
JOHN ERSKINE	1	0	1	1	3	17	0	0	0	0	0	0.0	DARCY TUCKER	1	0	0	0	-1	0	0	0	0	0	0	0.0
TOM POTI	1	0	1	1	2	2	0	0	0	0	1	0.0	ADAM FOOTE	1	0	0	0	-1	2	0	0	0	0	0	0.0
BRENDAN MORRISON	1	0	1	1	0	0	0	0	0	0	1	0.0	RYAN O'REILLY	1	0	0	0	-1	0	0	0	0	0	3	0.0
MIKE GREEN	1	0	0	0	2	0	0	0	0	0	0	0.0	RYAN WILSON	1	0	0	0	-1	0	0	0	0	0	1	0.0
JEFF SCHULTZ	1	0	0	0	0	2	0	0	0	0	0	0.0	CHRIS STEWART	1	0	0	0	-2	0	0	0	0	0	3	0.0
ALEXANDER SEMIN	1	0	0	0	0	2	0	0	0	0	1	0.0	JUSTIN MERCIER	1	0	0	0	0	0	0	0	0	0	1	0.0
BROOKS LAICH	1	0	0	0	0	2	0	0	0	0	2	0.0	RYAN STOA	1	0	0	0	-2	0	0	0	0	0	3	0.0
SHAONE MORRISONN	1	0	0	0	1	0	0	0	0	0	0	0.0	PAUL STASTNY	1	0	0	0	-1	0	0	0	0	0	1	0.0
KARL ALZNER	1	0	0	0	2	0	0	0	0	0	1	0.0	CODY MCLEOD	1	0	0	0	-1	0	0	0	0	0	3	0.0
GOALTENDER	GP	MIN	G	Ą	GAA	SC) W	/ L	- 0	Т	SA	SV%	GOALTENDER	GP	MIN	G	4	GAA	so	W	L	ОТ	S	A	SV%
JOSE THEODORE	1	60		1	1.00	(0 ′	1 ()	0	28	.964	PETER BUDAJ	1	20		1	3.00	0	0	0	0		4	.750
													CRAIG ANDERSON	1	40		5	7.50	0	0	1	0	2	21	.762
POWER PLAY 1 - 2 (50%)				1	PENA	LTY	KILL	ING		4	4 - 5	(80%)													
1 2 (5575)													POWER PLAY	1 - 5 (2	20%)		- 1	PENA	LTY Ł	KILLI	NG		1	- 2	(50%)



Columbus Blue Jackets

CLUB INFORMATION

Founded	
Home Arena	Nationwide Arena (18,144)
Stanley Cups	none
President/Alternate Governor	Mike Priest
General Manager	Scott Howson
Vice President of Public Relations	Todd Sharrock
Director of Communications	Karen Davis
Manager of Communications	Ryan Holtmann
2008-09 Playoffs	W. Conf. quarterfinals (def. by DET, 4-0)

Nationwide Arena 200 W. Nationwide Blvd. Columbus, OH 43215 614.246.4625 Fax: 614.246.4007 www.bluejackets.com

2009-10 MEETINGS

Nov. 1 at Washington - L, 4-5 ot April 3 at Columbus - W, 3-2



ALL-TIME SERIES HISTORY

				T	OTALS	6						Н	OME							A۷	VAY			
YEAR	GP	W	L	Т	OT	PTS	GF	GA	GP	W	L	Т	ОТ	PTS	GF	GA	GP	W	L	Т	ОТ	PTS	GF	GA
00-01	1	0	1	0	0	0	1	3	0	0	0	0	0	0	0	0	1	0	1	0	0	0	1	3
01-02	2	2	0	0	0	4	11	5	1	1	0	0	0	2	6	3	1	1	0	0	0	2	5	2
02-03	2	1	0	1	0	3	6	5	1	0	0	1	0	1	2	2	1	1	0	0	0	2	4	3
03-04	1	1	0	0	0	2	5	3	0	0	0	0	0	0	0	0	1	1	0	0	0	2	5	3
05-06	1	1	0	-	0	2	3	2	1	1	0	-	0	2	3	2	0	0	0	-	0	0	0	0
06-07										Te	eams (did no	ot mee	t in 2006	6-07									
07-08	1	1	0	-	0	2	4	3	0	0	0	-	0	0	0	0	1	1	0	-	0	2	4	3
08-09	2	0	2	-	0	0	0	6	1	0	1	-	0	0	0	3	1	0	1	-	0	0	0	3
09-10	2	1	0	-	1	3	7	7	1	0	0	-	1	1	4	5	1	1	0	-	0	2	3	2
Totals	12	7	3	1	1	16	37	34	5	2	1	1	1	6	15	15	7	5	2	0	0	10	22	19

SERIES INFORMATION

All-Time Series (W-L-T-OT) Current Streak
Last Washington Win
Last Columbus Win
Last Tie
Last Overtime Game
Overtime Record
Last 10 Games (W-L-T-OT)
Longest Unbeaten Streak
Longest Winning Streak
Longest Winless Streak
Longest Losing Streak
Washington Shutouts (Last)
Columbus Shutouts (Last)
Last Washington Hat Trick
Last Columbus Hat Trick
Most Washington Goals
Most Columbus Goals

Overall
WSH leads, 7-3-1-1
1 WSH win (4/3/10)
4/3/10 (3-2)
11/1/09 (5-4 ot)
1/3/03 (2-2)
11/1/09 (L, 5- 4 ot)
2-1-1
6-2-1-1
7 (1/09/02-2/5/08)
3 (two times)
3 (11/29/08-11/1/09)
3 (11/29/08-11/1/09)
none
2 (1/9/09)
P. Bondra (11/29/03)
none
6 (1/9/02)
5 (11/1/09)
- ()

at Washington WSH leads, 2-1-1-1 2 CBJ wins (1/9/09-11/1/
2 CB3 Wills (1/9/09-11/1/ 10/5/05 (3-2)
11/1/09 (5-4 ot)
1/3/03 (2-2)
11/1/09 (L, 5-4 ot)
0-1-1
2-1-1-1
3 (1/9/02-10/5/05)
1 (two times)
2 (1/9/09-11/1/09)
2 (1/9/09-11/1/09)
none
1 (1/9/09)
none
none
6 (1/9/02)
5 (11/1/09)

at Columbus WSH leads, 5-2-0-0
1 WSH win (4/3/10)
4/3/10 (3-2)
11/29/08 (3-0)
none
2/5/08 (W, 4-3)
2-0-0
5-2-0-0
4 (3/23/02-2/5/08)
4 (3/23/02-2/5/08)
1 (two times)
1 (two times)
none
1 (11/29/08)
P. Bondra (11/29/03)
none
5 (two times)
3 (five times)



Columbus Blue Jackets

WASHINGTON CAPITALS VS. COLUMBUS BLUE JACKETS

CAPITALS WON SEASON SERIES, 1-0-1 • COLUMBUS 1-1-0

COLUMBUS APR 3, 2010	BLU	JE JA		ETS		CA	APIT .	ALS			,	ATTEND 16,957	GOAL JOSE THEODOI			MA	SON	٧		ı	W . MIKE	GO		1	
WASHINGTON NOV 1, 2009	BLU	JE JA		ETS		CA	APITA 4	ALS			,	ATTEND 18,277	GOAL MASON, GARON			EOD	OR	E		R.	W. J. UI	GO . MBE		₽R	
CAPITALS	GP	G	Α	Р	+/- F	PIM	PP	SH	ЭW	EN	s	%	BLUE JACKETS	GP	G	Α	Р	+/-	PIM	PP :	SH C	w	EN	s	%
BROOKS LAICH	2	2	1	3	0	0	1	0	0	0	7	28.6	RICK NASH	2	1	4	5	1	0	0	0	0	0	11	9.1
ALEXANDER SEMIN	2	1	2	3	1	0	0	0	0	0	9	11.1	R.J. UMBERGER	2	2	0	2	1	2	2	0	1	0	10	20.0
MIKE GREEN	2	1	1	2	-1	0	1	0	1	0	8	12.5	ANTOINE VERMETTE	2	2	0	2	-1	0	0	1	0	0	4	50.0
TOMAS FLEISCHMANN	1 2	1	1	2	1	0	0	0	0	0	5	20.0	RAFFI TORRES	1	2	0	2	1	0	0	0	0	0	3	66.7
NICKLAS BACKSTROM	1 2	1	0	1	-2	0	0	0	0	0	8	12.5	JASON CHIMERA	1	0	2	2	1	2	0	0	0	0	3	0.0
QUINTIN LAING	2	1	0	1	1	0	0	0	0	0	2	50.0	JAKUB VORACEK	2	0	2	2	1	0	0	0	0	0	3	0.0
MATT BRADLEY	2	0	1	1	1	0	0	0	0	0	2	0.0	SAMMY PAHLSSON	2	0	1	1	0	4	0	0	0	0	4	0.0
TOM POTI	2	0	1	1	1	0	0	0	0	0	3	0.0	DERICK BRASSARD	2	0	1	1	1	2	0	0	0	0	8	0.0
BRENDAN MORRISON	1	0	1	1	1	0	0	0	0	0	1	0.0	ANTON STRALMAN	2	0	1	1	-2	2	0	0	0	0	3	0.0
MIKE KNUBLE	2	0	1	1	-1	4	0	0	0	0	2	0.0	MARC METHOT	2	0	1	1	-1	2	0	0	0	0	3	0.0
DAVID STECKEL	2	0	1	1	1	2	0	0	0	0	1	0.0	FEDOR TYUTIN	2	0	1	1	2	0	0	0	0	0	2	0.0
ERIC FEHR	1	0	1	1	0	0	0	0	0	0	1	0.0	ROSTISLAV KLESLA	1	0	0	0	-2	4	0	0	0	0	1	0.0
TYLER SLOAN	1	0	1	1	0	2	0	0	0	0	0	0.0	GREG MOORE	1	0	0	0	0	0	0	0	0	0	2	0.0
JASON CHIMERA	1	0	0	0	0	2	0	0	0	0	0	0.0	MIKE COMMODORE	2	0	0	0	0	2	0	0	0	0	1	0.0
JOE CORVO	1	0	0	0	0	0	0	0	0	0	4	0.0	ANDREW MURRAY	1	0	0	0	0	0	0	0	0	0	3	0.0
CHRIS CLARK	1	0	0	0	-1	0	0	0	0	0	1	0.0	NATHAN PAETSCH	1	0	0	0	0	0	0	0	0	0	1	0.0
ERIC BELANGER	1	0	0	0	0	0	0	0	0	0	1	0.0	KRISTIAN HUSELIUS	2	0	0	0	0	0	0	0	0	0	2	0.0
JEFF SCHULTZ	2	0	0	0	0	2	0	0	0	0	1	0.0	DEREK DORSETT	2	0	0	0	0	0	0	0	0	0	1	0.0
ALEX OVECHKIN	2	0	0	0	-2	4	0	0	0	0	3	0.0	JARED BOLL	1	0	0	0	0	12	0	0	0	0	1	0.0
KEITH AUCOIN	1	0	0	0	-1	0	0	0	0	0	0	0.0	KRIS RUSSELL	1	0	0	0	0	0	0	0	0	0	0	0.0
MILAN JURCINA	1	0	0	0	1	0	0	0	0	0	1	0.0	MICHAEL BLUNDEN	2	0	0	0	-1	0	0	0	0	0	0	0.0
SHAONE MORRISONN	2	0	0	0	-1	2	0	0	0	0	2	0.0	TOMAS KANA	1	0	0	0	0	2	0	0	0	0	0	0.0
BRIAN POTHIER	1	0	0	0	1	2	0	0	0	0	1	0.0	GRANT CLITSOME	1	0	0	0	-1	0	0	0	0	0	2	0.0
										_											_				0 1/0/
GOALTENDER		MIN	G/		GAA	so	-				SA	SV%	GOALTENDER	GP	MIN	GA		GAA	SO		_	-		SA	SV%
JOSE THEODORE 2 121					3.46	0) 1	C) 1	(86	.897	STEVE MASON	2	107	5		2.78	0		1	C		59	.915
											MATHIEU GARON	2	12	2	2	9.73	1	0	0	C)	4	.500		
POWER PLAY 2 - 1		PENAI	LTY F	KILLI	NG		7 -	9 (7	7.8%)	POWER PLAY 2	- 9 (22	2.2%)		ı	PENA	LTY F	KILLII	NG		9 - '	11 (8	31.8%)			



Dallas Stars

CLUB INFORMATION

Home Arena American Airlines Center (18,532) PresidentJeff Cogen General Manager Joe Nieuwendyk Head Coach Marc Crawford Assistant Coaches Stu Barnes, Charlie Huddy Director of Media Relations Jason Rademan Manager of Media and Publications. Erin Chenderlin American Airlines Center 2500 Victory Avenue Dallas, TX 75219 214.387.5500 Fax: 214.387.5610 www.dallasstars.com



2009-10 MEETING

March 8 at Washington - L, 3-4 so

ALL-TIME SERIES HISTORY

				TC	TALS							Н	ЭМЕ							A۷	VAY			
YEAR	GP	W	L	Т	ОТ	PTS	GF	GA	GP	W	L	Т	OT	PTS	GF	GA	GP	W	L	Т	ОТ	PTS	GF	GA
74-75	4	0	3	1	-	1	9	21	2	0	1	1	-	1	5	9	2	0	2	0	-	0	4	12
75-76	4	0	2	2	-	2	11	17	2	0	0	2	-	2	5	5	2	0	2	0	-	0	6	12
76-77	4	1	1	2	-	4	12	14	2	1	0	1	-	3	7	4	2	0	1	1	-	1	5	10
77-78	4	1	2	1	-	3	8	14	2	1	1	0	-	2	2	5	2	0	1	1	-	1	6	9
78-79	4	2	2	0	-	4	10	18	2	1	1	0	-	2	6	10	2	1	1	0	-	2	4	8
79-80	4	0	3	1	-	1	10	18	2	0	2	0	-	0	7	9	2	0	1	1	-	1	3	9
80-81	4	0	3	1	-	1	6	11	2	0	1	1	-	1	4	5	2	0	2	0	-	0	2	6
81-82	3	0	2	1	-	1	8	17	1	0	1	0	-	0	1	6	2	0	1	1	-	1	7	11
82-83	3	1	1	1	-	3	8	8	2	1	1	0	-	2	4	4	1	0	0	1	-	1	4	4
83-84	3	3	0	0	-	6	15	2	1	1	0	0	-	2	5	1	2	2	0	0	-	4	10	1
84-85	3	2	0	1	-	5	12	8	2	1	0	1	-	3	9	6	1	1	0	0	-	2	3	2
85-86	3	2	1	0	-	4	16	13	1	1	0	0	-	2	7	5	2	1	1	0	-	2	9	8
86-87	3	2	0	1	-	5	14	6	2	2	0	0	-	4	12	4	1	0	0	1	-	1	2	2
87-88	3	2	0	1	-	5	10	4	1	1	0	0	-	2	4	1	2	1	0	1	-	3	6	3
88-89	3	1	1	1	-	3	11	10	2	1	1	0	-	2	7	6	1	0	0	1	-	1	4	4
89-90	3	3	0	0	-	6	13	9	1	1	0	0	-	2	5	3	2	2	0	0	-	4	8	6
90-91	3	1	1	1	-	3	7	8	2	1	0	1	-	3	5	3	1	0	1	0	-	0	2	5
91-92	3	1	2	0	-	2	8	10	2	0	2	0	-	0	4	8	1	1	0	0	-	2	4	2
92-93	2	1	1	0	-	2	7	7	1	0	1	0	-	0	4	5	1	1	0	0	-	2	3	2
93-94	2	0	2	0	-	0	5	12	1	0	1	0	-	0	3	6	1	0	1	0	-	0	2	6
94-95										Te	eams o	did no	ot mee											
95-96	2	2	0	0	-	4	6	4	1	1	0	0	-	2	2	1	1	1	0	0	-	2	4	3
96-97	2	0	2	0	-	0	5	10	1	0	1	0	-	0	2	5	1	0	1	0	-	0	3	5
97-98	2	0	2	0	-	0	4	6	1	0	1	0	-	0	3	4	1	0	1	0	-	0	1	2
98-99	2	1	1	0	-	2	2	5	1	1	0	0	-	2	2	1	1	0	1	0	-	0	0	4
99-00	2	0	1	1	0	1	3	4	1	0	0	1	0	1	2	2	1	0	1	0	0	0	1	2
00-01	1	0	1	0	0	0	0	2	0	0	0	0	0	0	0	0	1	0	1	0	0	0	0	2
01-02	2	1	1	0	0	2	5	7	1	0	1	0	0	0	2	5	1	1	0	0	0	2	3	2
02-03	2	0	2	0	0	0	3	11	1	0	1	0	0	0	1	6	1	0	1	0	0	0	2	5
03-04	1	0	1	0	0	0	2	4	0	0	0	0	0	0	0	0	1	0	1	0	0	0	2	4
05-06	1	0	1	-	0	0	1	4	0	0	0	-	0	0	0	0	1	0	1	-	0	0	1	4
06-07	1	1	0	-	0	2	4	3	1	1_	0		0	2	4	3	0	0	0	-	0	0	0	0
07-08			_		_			_				did no		t in 200					_				_	_
08-09	1	1	0	-	0	2	6	5	0	0	0	-	0	0	0	0	1	1	0	-	0	2	6	5
09-10	1	0	0	-	1	1	3	4	1	0	0	-	1	1	3	4	0	0	0	-	0	0	0	0
Totals	85	29	39	16	1	75	244	296	42	16	17	8	1	41	127	136	43	13	22	8	0	34	117	160

SERIES INFORMATION

All-Time Series (W-L-T-OT) Current Streak Last Washington Win Last Dallas Win Last Tie Last Overtime Game Overtime Record Last 10 Games (W-L-T-OT) Longest Unbeaten Streak Longest Winning Streak Longest Winless Streak Longest Losing Streak Washington Shutouts (Last) Dallas Shutouts (Last) Last Washington Hat Trick Last Dallas Hat Trick Most Washington Goals

Most Dallas Goals

WSH trails. 29-39-16-1 1 DAL win (3/8/10) 10/25/08 (6-5 ot) 3/8/10 (4-3 so) 11/17/99 (2-2) 3/8/10 (L, 4-3 so) 4-2-6 3-6-0-1 10 (1/21/86-1/30/89) 4 (2/3/83-3/21/84) 13 (11/3/79-12/16/82) 5 (two times) 2 (2/20/88) 5 (10/14/00) none R. Eriksson (11/27/76) 8 (10/24/86) 7 (four times)

at Washington WSH trails, 16-17-8-1 1 DAL win (3/8/10) 11/30/06 (4-3) 3/8/10 (4-3 so) 11/17/99 (2-2) 3/8/10 (L, 4-3 so) 1-1-3 3-5-1-1 9 (2/3/83-11/15/88) 6 (1/14/85-11/15/88) 6 (12/12/79-10/23/82) 4 (1/7/92-4/3/94) none 1 (1/29/78) none none 8 (10/24/86) 6 (four times)

at Dallas

WSH trails, 13-22-8-0 1 WSH win (10/25/08) 10/25/08 (6-5 ot) 1/12/06 (4-1) 1/30/89 (4-4) 10/25/08 (W, 6-5 ot) 3-1-3 2-8-0-0 7 (1/25/86-3/18/90) 3 (2/13/84-12/12/84) 8 (two times) 5 (two times) 2 (2/20/88) 4 (10/14/00) R. Eriksson (11/27/76) 6 (three times) 7 (four times)



Dallas Stars

WASHINGTON CAPITALS VS. DALLAS STARS

CAPITALS LOST SEASON SERIES, 0-0-1 • DALLAS 1-0-0

WASHINGTON	RS			С	APIT	ALS				ATTEND	GOAL	TEND	ERS						W	l. G0	DAL				
MAR 8, 2010		4 (S	O)				3					18,277	MARTY TURCO /	SEMY	ON \	/ARI	LAM	OV		L	OUI	ERI	KSSC	NC	
																	_							_	
CAPITALS G	P	G	Α	Р	+/-	PIM	PP	SH	ЭW	EN	S	%	STARS	GP	G	Α	Р		PIM	PP				S	%
ALEX OVECHKIN	1	2	0	2	0	0	1	0	0	0	10	20.0	BRAD RICHARDS	1	1	1	2	0	0	1	0	0	0		100.0
NICKLAS BACKSTROM	1	0	2	2	0	0	0	0	0	0	4	0.0	JAMES NEAL	1	1	0	1	0	0	0	0	0	0		100.0
TOM POTI	1	1	0	1	2	0	0	0	0	0	2	50.0	TREVOR DALEY	1	1	0	1	-1	0	1	0	0	0	2	50.0
MIKE GREEN	1	0	1	1	1	2	0	0	0	0	4	0.0	MATT NISKANEN	1	0	1	1	0	0	0	0	0	0	1	0.0
ALEXANDER SEMIN	1	0	1	1	1	0	0	0	0	0	7	0.0	LOUI ERIKSSON	1	0	1	1	0	0	0	0	0	0	2	0.0
DAVID STECKEL	1	0	1	1	1	0	0	0	0	0	2	0.0	MIKE RIBEIRO	1	0	1	1	-1	0	0	0	0	0	1	0.0
MATT BRADLEY	1	0	1	1	1	2	0	0	0	0	0	0.0	STEPHANE ROBIDAS	1	0	1	1	0	2	0	0	0	0	1	0.0
MIKE KNUBLE	1	0	0	0	-1	0	0	0	0	0	1	0.0	JERE LEHTINEN	1	0	1	1	1	0	0	0	0	0	3	0.0
JEFF SCHULTZ	1	0	0	0	-1	0	0	0	0	0	0	0.0	MIKE MODANO	1	0	0	0	-2	0	0	0	0	0	1	0.0
ERIC FEHR	1	0	0	0	0	0	0	0	0	0	4	0.0	MARK FISTRIC	1	0	0	0	0	0	0	0	0	0	2	0.0
BOYD GORDON	1	0	0	0	1	0	0	0	0	0	3	0.0	BRANDON SEGAL	1	0	0	0	0	0	0	0	0	0	0	0.0
BROOKS LAICH	1	0	0	0	0	0	0	0	0	0	7	0.0	JEFF WOYWITKA	1	0	0	0	-1	0	0	0	0	0	0	0.0
JOHN ERSKINE	1	0	0	0	0	0	0	0	0	0	0	0.0	STEVE OTT	1	0	0	0	0	2	0	0	0	0	0	0.0
JASON CHIMERA	1	0	0	0	0	0	0	0	0	0	1	0.0	TOBY PETERSEN	1	0	0	0	-1	0	0	0	0	0	3	0.0
JOE CORVO	1	0	0	0	0	0	0	0	0	0	0	0.0	KARLIS SKRASTINS	1	0	0	0	0	2	0	0	0	0	2	0.0
ERIC BELANGER	1	0	0	0	0	0	0	0	0	0	2	0.0	KRYSTOPHER BARCH	1	0	0	0	-1	0	0	0	0	0	0	0.0
BRENDAN MORRISON	1	0	0	0	0	0	0	0	0	0	2	0.0	BRENDEN MORROW	1	0	0	0	0	0	0	0	0	0	4	0.0
JOHN CARLSON	1	0	0	0	0	0	0	0	0	0	3	0.0	JAMIE BENN	1	0	0	0	1	0	0	0	0	0	2	0.0
GOALTENDER G	P	MIN	G/	4	GAA	SC) V	V L	. 0	т :	SA	SV%	GOALTENDER	GP	MIN	G	A	GAA	A SC) W	V L	- 0	Г 5	SA	SV%
SEMYON VARLAMOV	1	65	;	3	2.77	(0 (0 0)	1	26	.885	MARTY TURCO	1	65	:	3	2.77	7 () ′	1 ()	0 :	52	.942
POWER PLAY 1 - 3 (.3%)		ı	PENA	LTY	KILL	ING			0 - 2	2 (0%)	POWER PLAY 2	- 2 (10	00%)		-	PENA	ALTY	KILL	ING		2 -	3 (6	66.7%)	



Detroit Red Wings

CLUB INFORMATION

Home Arena Joe Louis Arena (20,066) General Manager Ken Holland Head Coach Mike Babcock Media Relations Manager Todd Beam 2008-09 Playoffs. Stanley Cup finals (def. by PIT, 4-3) Joe Louis Arena 600 Civic Center Drive Detroit, MI 48226 313.396.7544 Fax: 313.567.0296 www.detroitredwings.com



2009-10 MEETINGS

Oct.10 at Detroit - L, 2-3 Jan. 19 at Washington - W, 3-2

ALL-TIME SERIES HISTORY

				TOTALS								Н	OME							A۷	VAY			
YEAR	GP	W	L	Т	ОТ	PTS	GF	GA	GP	W	L	Т	ОТ	PTS	GF	GA	GP	W	L	Т	ОТ	PTS	GF	GA
74-75	6	1	5	0	-	2	20	33	3	1	2	0	-	2	11	14	3	0	3	0	-	0	9	19
75-76	6	3	3	0	-	6	24	25	3	2	1	0	-	4	16	13	3	1	2	0	-	2	8	12
76-77	6	3	0	3	-	9	20	10	3	2	0	1	-	5	12	4	3	1	0	2	-	4	8	6
77-78	6	1	4	1	-	3	12	23	3	1	2	0	-	2	7	12	3	0	2	1	-	1	5	11
78-79	8	2	3	3	-	7	25	25	4	1	2	1	-	3	12	12	4	1	1	2	-	4	13	13
79-80	4	1	2	1	-	3	10	12	2	1	1	0	-	2	7	6	2	0	1	1	-	1	3	6
80-81	4	2	1	1	-	5	20	14	2	1	1	0	-	2	11	7	2	1	0	1	-	3	9	7
81-82	3	1	0	2	-	4	14	11	2	1	0	1	-	3	9	6	1	0	0	1	-	1	5	5
82-83	3	2	1	0	-	4	17	12	1	1	0	0	-	2	5	2	2	1	1	0	-	2	12	10
83-84	3	1	2	0	-	2	6	9	2	1	1	0	-	2	5	5	1	0	1	0	-	0	1	4
84-85	3	2	1	0	-	4	11	6	1	1	0	0	-	2	4	0	2	1	1	0	-	2	7	6
85-86	3	2	1	0	-	4	8	13	2	2	0	0	-	4	8	6	1	0	1	0	-	0	0	7
86-87	3	2	0	1	-	5	13	6	1	1	0	0	-	2	8	2	2	1	0	1	-	3	5	4
87-88	3	0	2	1	-	1	3	9	2	0	1	1	-	1	2	3	1	0	1	0	-	0	1	6
88-89	3	1	1	1	-	3	10	10	1	0	1	0	-	0	3	4	2	1	0	1	-	3	7	6
89-90	3	3	0	0	-	6	16	8	2	2	0	0	-	4	11	5	1	1	0	0	-	2	5	3
90-91	3	3	0	0	-	6	11	7	1	1	0	0	-	2	6	4	2	2	0	0	-	4	5	3
91-92	3	0	3	0	-	0	9	14	1	0	1	0	-	0	4	5	2	0	2	0	-	0	5	9
92-93	3	2	1	0	-	4	13	10	1	0	1	0	-	0	5	7	2	2	0	0	-	4	8	3
93-94	2	1	0	1	-	3	8	5	1	1	0	0	-	2	6	3	1	0	0	1	-	1	2	2
94-95										Т	eams	did no	ot mee	et in 1994										
95-96	2	0	2	0	-	0	5	8	1	0	1	0	-	0	2	4	1	0	1	0	-	0	3	4
96-97	2	0	2	0	-	0	4	7	1	0	1	0	-	0	0	2	1	0	1	0	-	0	4	5
97-98	2	0	2	0	-	0	2	6	1	0	1	0	-	0	2	4	1	0	1	0	-	0	0	2
98-99	1	0	1	0	-	0	2	3	1	0	1	0	-	0	2	3	0	0	0	0	-	0	0	0
99-00	2	1	0	1	0	3	6	4	1	0	0	1	0	1	2	2	1	1	0	0	0	2	4	2
00-01	2	1	0	0	1	3	7	4	1	1	0	0	0	2	6	2	1	0	0	0	1	1	1	2
01-02	1	0	1	0	0	0	1	3	0	0	0	0	0	0	0	0	1	0	1	0	0	0	1	3
02-03	1	0	1	0	0	0	1	5	1	0	1	0	0	0	1	5	0	0	0	0	0	0	0	0
03-04	2	1	1	0	0	2	5	6	1	0	1	0	0	0	1	5	1	1	0	0	0	2	4	1
05-06	1	0	1	-	0	0	3	4	1	0	1	-	0	0	3	4	0	0	0	-	0	0	0	0
06-07												did no		et in 2000										
07-08	1	0	0	-	1	1	3	4	0	0	0	-	0	0	0	0	1	0	0	-	1	1	3	4
08-09	1	1	0	-	0	2	4	2	1	1	0	-	0	2	4	2	0	0	0	-	0	0	0	0
09-10	2	1	1	-	0	2	5	5	1	1	0	-	0	2	3	2	1	0	1	-	0	0	2	3
Totals	98	38	42	16	2	94	318	323	49	23	21	5	0	51	178	155	49	15	21	11	2	43	140	168

SERIES INFORMATION

All-Time Series (W-L-T-OT) Current Streak Last Washington Win Last Detroit Win Last Tie Last Overtime Game Overtime Record Last 10 Games (W-L-T-OT) Longest Unbeaten Streak Longest Winning Streak Longest Winless Streak Longest Losing Streak Washington Shutouts (Last) Detroit Shutouts (Last) Last Washington Hat Trick Last Detroit Hat Trick Most Washington Goals Most Detroit Goals

Overall

WSH trails, 38-42-16-2 1 WSH win (1/19/10) 1/19/10 (3-2) 10/10/09 (3-2) 3/3/00 (2-2) 12/17/07 (L, 4-3 so) 3-4-5 9 (3/30/76-12/23/77) 6 (11/29/89-1/22/91) 9 (3/25/94-3/3/00) 7 (1/13/96-10/13/98) 3 (12/9/84)

6 (1/11/98) R. Zednik (10/31/00) S. Fedorov (12/26/96) 9 (2/25/90) 8 (three times)

at Washington

WSH leads, 23-21-5-0 2 WSH wins (1/31/09-1/19/10) 1/19/10 (3-2) 12/9/05 (4-3) 3/3/00 (2-2) 3/3/00 (T, 2-2) 1-1-2 3-6-1-0 6 (2/15/76-12/23/77) 3 (two times) 5 (1/13/96-3/3/00) 4 (1/13/96-10/13/98) 1 (12/9/84) 3 (12/4/96) R. Zednik (10/31/00) M. Bergeron (12/12/75) 9 (2/25/90) 8 (2/15/76)

at Detroit

WSH trails, 15-21-11-2 2 DET wins (12/17/07-10/10/09) 11/24/03 (4-1) 10/10/09 (3-2) 3/25/94 (2-2) 12/17/07 (L, 4-3 so) 2-3-3 2-5-1-2 5 (11/1/88-1/22/91) 4 (11/27/88-1/22/91) 5 (two times) 4 (10/19/74-12/31/75) 2 (3/26/81) 3 (1/11/98) T. White (2/21/76) S. Fedorov (12/26/96) 7 (two times) 8 (two times)



Detroit Red Wings

WASHINGTON CAPITALS VS. DETROIT RED WINGS

CAPITALS TIED SEASON SERIES, 1-1-0 • DETROIT 1-1-0

DETROIT OCT 10, 2009	R	ED W		s		C	APIT.	ALS			,	ATTEND 19,122	GOAL CHRIS OSGOOD	!E		TON	W MAS	. GO HOL		RON	М				
WASHINGTON JAN 19, 2010	R	ED W		s		C	APIT .	ALS			,	ATTEND 18,277	GOAL JOSE THEODOR			oso	GOC	D		D	W DAVID	. GO ST		EL	
CAPITALS	GP	G	Α	Р	+/-	PIM	PP	SH (3W	EN	s	%	RED WINGS	GP	G	Α	Р	+/- I	PIM	PP	SH (ЭW	EN	s	%
MATT BRADLEY	2	2	0	2	2	0	0	0	0	0	3	66.7	VALTTERI FILPPULA	2	0	4	4	3	0	0	0	0	0	5	0.0
ALEX OVECHKIN	2	0	2	2	-1	0	0	0	0	0	9	0.0	BRIAN RAFALSKI	2	1	1	2	1	0	0	0	0	0	2	50.0
BOYD GORDON	2	0	2	2	2	0	0	0	0	0	1	0.0	DAN CLEARY	2	1	1	2	3	2	0	0	0	0	8	12.5
DAVID STECKEL	2	1	0	1	2	0	0	0	1	0	3	33.3	JASON WILLIAMS	1	1	0	1	0	0	1	0	0	0	2	50.0
BRENDAN MORRISON	2	1	0	1	0	0	1	0	0	0	1	100.0	TOMAS HOLMSTROM	1	0	1	0	0	1	0	1	0	3	33.3	
NICKLAS BACKSTROM	1 2	1	0	1	-2	0	1	0	0	0	5	20.0	VILLE LEINO	2	1	0	1	0	0	0	0	0	0	2	50.0
MIKE GREEN	2	0	1	1	-1	6	0	0	0	0	1	0.0	NIKLAS KRONWALL	1	0	1	1	0	2	0	0	0	0	2	0.0
ALEXANDER SEMIN	2	0	1	1	-1	4	0	0	0	0	4	0.0	PAVEL DATSYUK	2	0	1	1	0	0	0	0	0	0	7	0.0
KARL ALZNER	1	0	1	1	1	0	0	0	0	0	1	0.0	KRIS DRAPER	2	0	0	0	-1	0	0	0	0	0	4	0.0
TOM POTI	2	0	1	1	0	0	0	0	0	0	2	0.0	JUSTIN ABDELKADER	2	0	0	0	-1	0	0	0	0	0	5	0.0
MIKE KNUBLE	2	0	0	0	0	4	0	0	0	0	6	0.0	PATRICK EAVES	2	0	0	0	-3	0	0	0	0	0	7	0.0
ERIC FEHR	2	0	0	0	0	0	0	0	0	0	1	0.0	JONATHAN ERICSSON	2	0	0	0	-2	0	0	0	0	0	1	0.0
MILAN JURCINA	1	0	0	0	1	0	0	0	0	0	0	0.0	DEREK MEECH	2	0	0	0	-1	2	0	0	0	0	1	0.0
BROOKS LAICH	2	0	0	0	-1	0	0	0	0	0	2	0.0	HENRIK ZETTERBERG	2	0	0	0	0	0	0	0	0	0	9	0.0
SHAONE MORRISONN	1 2	0	0	0	1	0	0	0	0	0	2	0.0	BRAD STUART	2	0	0	0	1	0	0	0	0	0	4	0.0
TYLER SLOAN	2	0	0	0	-2	0	0	0	0	0	1	0.0	DARREN HELM	1	0	0	0	-1	0	0	0	0	0	4	0.0
BRIAN POTHIER	1	0	0	0	-1	0	0	0	0	0	1	0.0	BRETT LEBDA	1	0	0	0	-1	2	0	0	0	0	2	0.0
QUINTIN LAING	1	0	0	0	1	0	0	0	0	0	1	0.0	TODD BERTUZZI	2	0	0	0	0	2	0	0	0	0	7	0.0
JEFF SCHULTZ	1	0	0	0	0	2	0	0	0	0	0	0.0	DREW MILLER	1	0	0	0	1	0	0	0	0	0	2	0.0
TOMAS FLEISCHMANN	N 1	0	0	0	-1	2	0	0	0	0	1	0.0	BRAD MAY	1	0	0	0	-1	0	0	0	0	0	0	0.0
CHRIS CLARK	1	0	0	0	0	2	0	0	0	0	0	0.0	KIRK MALTBY	1	0	0	0	0	0	0	0	0	0	1	0.0
JASON CHIMERA	1	0	0	0	0	0	0	0	0	0	2	0.0	NICKLAS LIDSTROM	2	0	0	0	2	4	0	0	0	0	5	0.0
GOALTENDER	GP	MIN	G	Δ.	GAA	sc) W	/ L	ОТ		SA	SV%	GOALTENDER	GP	MIN	G/	١.	GAA	sc) W	, L	. 01	. 8	SA	SV%
JOSE THEODORE		118		5	2.53	(83	.940	CHRIS OSGOOD		119		5	2.52	(47	.894
	- 7 (28			-	PENA							(80%)	POWER PLAY								' KILI	LING	5 5 -	7 (7	1.4%)



Edmonton Oilers

CLUB INFORMATION

President of Hockey Operations Kevin Lowe Assistant Coaches Tom Renney, Kelly Buchberger, Wayne Fleming Vice President of Communications & Broadcast Allan Watt Manager of Communications & Media Relations......J.J. Hebert

Rexall Place 11230-110 Street Edmonton, Alb. T5G 3H7 780 414 4000 Fax: 780.409.5848 www.edmontonoilers.com



2009-10 MEETING

Dec. 19 at Edmonton - W, 4-2

ALL-TIME SERIES HISTORY

				TC	DTALS							H	OME							A۱	VAY				
YEAR	GP	W	L	Т	ОТ	PTS	GF	GA	GP	W	L	Т	ОТ	PTS	GF	GA	GP	W	L	Т	ОТ	PTS	GF	GA	
79-80	4	1	3	0	-	2	13	22	2	0	2	0	-	0	5	10	2	1	1	0	-	2	8	12	
80-81	4	2	1	1	-	5	17	14	2	2	0	0	-	4	12	6	2	0	1	1	-	1	5	8	
81-82	3	0	2	1	-	1	10	15	2	0	1	1	-	1	7	10	1	0	1	0	-	0	3	5	
82-83	3	0	2	1	-	1	9	14	1	0	1	0	-	0	3	5	2	0	1	1	-	1	6	9	
83-84	3	1	2	0	-	2	16	20	2	1	1	0	-	2	13	9	1	0	1	0	-	0	3	11	
84-85	3	0	1	2	-	2	11	14	1	0	1	0	-	0	5	8	2	0	0	2	-	2	6	6	
85-86	3	3	0	0	-	6	15	8	2	2	0	0	-	4	10	6	1	1	0	0	-	2	5	2	
86-87	3	2	1	0	-	4	13	11	1	1	0	0	-	2	5	2	2	1	1	0	-	2	8	9	
87-88	3	2	1	0	-	4	8	5	2	2	0	0	-	4	6	2	1	0	1	0	-	0	2	3	
88-89	3	2	1	0	-	4	16	9	1	1	0	0	-	2	5	3	2	1	1	0	-	2	11	6	
89-90	3	1	2	0	-	2	11	13	2	0	2	0	-	0	7	10	1	1	0	0	-	2	4	3	
90-91	3	3	0	0	-	6	12	6	1	1	0	0	-	2	6	3	2	2	0	0	-	4	6	3	
91-92	2	2	0	0	-	4	12	7	1	1	0	0	-	2	6	2	1	1	0	0	-	2	6	5	
92-93	2	1	1	0	-	2	6	7	1	1	0	0	-	2	4	3	1	0	1	0	-	0	2	4	
93-94	2	1	0	1	-	3	5	4	1	0	0	1	-	1	2	2	1	1	0	0	-	2	3	2	
94-95										Te	eams (did no	ot mee	t in 199	4-95										
95-96	2	2	0	0	-	4	8	4	1	1	0	0	-	2	6	3	1	1	0	0	-	2	2	1	
96-97	2	0	2	0	-	0	2	7	1	0	1	0	-	0	1	3	1	0	1	0	-	0	1	4	
97-98	2	1	1	0	-	2	4	5	1	1	0	0	-	2	2	1	1	0	1	0	-	0	2	4	
98-99	2	1	1	0	-	2	6	11	1	1	0	0	-	2	4	3	1	0	1	0	-	0	2	8	
99-00	1	0	1	0	0	0	2	6	0	0	0	0	0	0	0	0	1	0	1	0	0	0	2	6	
00-01	1	1	0	0	0	2	4	0	1	1	0	0	0	2	4	0	0	0	0	0	0	0	0	0	
01-02	2	1	1	0	0	2	5	6	1	1	0	0	0	2	4	2	1	0	1	0	0	0	1	4	
02-03	1	0	1	0	0	0	3	5	0	0	0	0	0	0	0	0	1	0	1	0	0	0	3	5	
03-04	1	1	0	0	0	2	1	0	1	1_	0	0	0	2	1	0	0	0	0	0	0	0	0	0	
05-06												did no		t in 200											
06-07	1	0	1	-	0	0	0	4	0	0	0	-	0	0	0	0	1	0	1	-	0	0	0	4	
07-08	1	1	0	-	0	2	5	4	1	1	0	-	0	2	5	4	0	0	0	-	0	0	0	0	
08-09	1	0	1	-	0	0	2	5	1	0	1	-	0	0	2	5	0	0	0	-	0	0	0	0	
09-10	1	1	0	-	0	2	4	2	0	0	0	-	0	0	0	0	1	1	0	-	0	2	4	2	
Totals	62	30	26	6	0	66	220	228	31	19	10	2	0	40	125	102	31	11	16	4	0	26	95	126	

SERIES INFORMATION

All-Time Series (W-L-T-OT) Current Streak Last Washington Win Last Edmonton Win Last Tie Last Overtime Game Overtime Record Last 10 Games (W-L-T-OT) Longest Unbeaten Streak Longest Winning Streak Longest Winless Streak Longest Losing Streak Washington Shutouts (Last) Edmonton Shutouts (Last) Last Washington Hat Trick Last Edmonton Hat Trick Most Washington Goals Most Edmonton Goals

Overall

WSH leads, 30-26-6-0 1 WSH win (12/19/09) 12/19/09 (4-2) 1/13/09 (5-2) 2/15/94 (2-2) 1/17/08 (W, 5-4 so) 3-2-3 5-5-0-0 6 (2/14/90-3/22/92) 6 (2/14/90-3/22/92) 8 (1/13/82-11/9/83) 4 (2/23/83-11/9/83) 4 (1/11/04) 1 (10/28/06) P. Bondra (3/10/02) E. Cole (1/13/09) 9 (2/5/84) 11 (11/2/83)

at Washington WSH leads, 19-10-2-0 1 EDM win (1/13/09) 1/17/08 (5-4 so) 1/13/09 (5-2) 2/15/94 (2-2) 1/17/08 (W, 5-4 so) 2-1-1 7-2-1-0 6 (two times) 6 (two times) 4 (1/13/82-11/9/83) 3 (2/28/82-11/9/83) 3 (1/11/04) none P. Bondra (3/10/02) E. Cole (1/13/09) 9 (2/5/84)

at Edmonton

WSH trails, 11-16-4-0 1 WSH win (12/19/09) 12/19/09 (4-2) 10/28/06 (4-0) 10/24/84 (3-3) 10/24/93 (W, 3-2) 1-1-2 3-7-0-0 5 (2/17/89-10/23/91) 5 (2/17/89-10/23/91) 9 (2/15/80-2/23/85) 7 (2/9/97-10/28/06) 1 (10/28/90) 1 (10/28/06) none F. Pisani (3/22/03) 8 (2/17/89) 11 (11/2/83)

8 (11/9/84)



Edmonton Oilers

WASHINGTON CAPITALS VS. EDMONTON OILERS

CAPITALS WON SEASON SERIES, 1-0-0 • EDMONTON 0-1-0

EDMONTON		OILI	ERS			С	API	TALS				ATTEND	GOAL					W	. GO	AL					
DEC 19, 2009		2	2				4	1				16,839	MICHAL NEUVIRTH /	JEFF	DD	ESL	AUF	RIERS	٦	ГОМ	AS F	LEIS	SCHI	ЛAN	N
CAPITALS	GP	G	Α	Р	+/-	PIM	PP	SH	GW	EN	S	%	OILERS	GP	G	Α	Р	+/- P	IM	PP	SH (GW	EN	S	%
ALEX OVECHKIN	1	2	1	3	1	0	0	0	0	0	9	22.2	ANDREW COGLIANO	1	1	0	1	1	0	0	0	0	0	1	100.0
JEFF SCHULTZ	1	0	2	2	1	0	0	0	0	0	0	0.0	SHAWN HORCOFF	1	1	0	1	-2	0	0	0	0	0	5	20.0
NICKLAS BACKSTROI	M 1	1	0	1	1	0	0	0	0	0	2	50.0	RYAN POTULNY	1	0	1	1	1	0	0	0	0	0	0	0.0
TOMAS FLEISCHMAN	N 1	1	0	1	1	2	0	0	1	0	2	50.0	PATRICK O'SULLIVAN	1	0	1	1	-1	0	0	0	0	0	4	0.0
KARL ALZNER	1	0	1	1	0	0	0	0	0	0	2	0.0	SHELDON SOURAY	1	0	1	1	1	0	0	0	0	0	6	0.0
MIKE KNUBLE	1	0	1	1	1	0	0	0	0	0	3	0.0	ETHAN MOREAU	1	0	0	0	0	0	0	0	0	0	1	0.0
MIKE GREEN	1	0	1	1	1	0	0	0	0	0	4	0.0	SAM GAGNER	1	0	0	0	-1	4	0	0	0	0	3	0.0
TYLER SLOAN	1	0	1	1	1	0	0	0	0	0	2	0.0	STEVE STAIOS	1	0	0	0	-2	5	0	0	0	0	1	0.0
BRENDAN MORRISON	N 1	0	0	0	1	0	0	0	0	0	4	0.0	GILBERT BRULE	1	0	0	0	0	0	0	0	0	0	0	0.0
ERIC FEHR	1	0	0	0	0	0	0	0	0	0	2	0.0	LADISLAV SMID	1	0	0	0	-1	0	0	0	0	0	0	0.0
ALEXANDER SEMIN	1	0	0	0	1	0	0	0	0	0	3	0.0	DUSTIN PENNER	1	0	0	0	-1	2	0	0	0	0	3	0.0
MILAN JURCINA	1	0	0	0	1	0	0	0	0	0	1	0.0	ZACK STORTINI	1	0	0	0	0	0	0	0	0	0	0	0.0
BROOKS LAICH	1	0	0	0	0	0	0	0	0	0	2	0.0	RYAN STONE	1	0	0	0	-1	0	0	0	0	0	1	0.0
DAVID STECKEL	1	0	0	0	0	0	0	0	0	0	0	0.0	ROBERT NILSSON	1	0	0	0	-2	0	0	0	0	0	1	0.0
QUINTIN LAING	1	0	0	0	0	0	0	0	0	0	1	0.0	DENIS GREBESHKOV	1	0	0	0	-2	0	0	0	0	0	0	0.0
MATT BRADLEY	1	0	0	0	0	0	0	0	0	0	2	0.0	TOM GILBERT	1	0	0	0	1	2	0	0	0	0	0	0.0
ТОМ РОТІ	1	0	0	0	0	2	0	0	0	0	0	0.0	LUBOMIR VISNOVSKY	1	0	0	0	-1	0	0	0	0	0	2	0.0
CHRIS CLARK	1	0	0	0	0	5	0	0	0	0	3	0.0	JASON STRUDWICK	1	0	0	0	0	0	0	0	0	0	0	0.0
GOALTENDER	GP	MIN	G	Α	GAA	S	٥ ١	N I	L O	Т	SA	SV%	GOALTENDER	GP	MIN	G	4	GAA	so	V	/ L	. 01		SA	SV%
MICHAL NEUVIRTH	1	60		2	2.00		0	1	0	0	28	.929	JEFF DDESLAURIERS	S 1	58		4	4.10	0) () 1	1 () 4	42	.905
POWER PLAY	0 - 4	(0%)			PENA	LTY	KILI	ING		2	- 2 (100%)	POWER PLAY			PENAL	TY Ł	KILL	ING		4 -	· 4 (100%)		



Florida Panthers

CLUB INFORMATION

Stanley Cups none Assistant General Manager Randy Sexton Head Coach Peter DeBoer Assistant Coaches Jim Hulton, Mike Kitchen Manager of Communications Justin Copertino

BankAtlantic Center 1 Panthers Way Sunrise, FL 33323 954.835.7000 Fax: 954.835.7700 www.floridapanthers.com

2009-10 MEETINGS

Nov. 6 at Florida - W, 4-1 Nov. 7 at Washington - W, 7-4 Dec. 3 at Washington - W, 6-2 Jan. 13 at Florida - W, 5-4 so Jan. 29 at Washington - W, 4-1 March 16 at Florida - W, 7-3



ALL-TIME SERIES HISTORY

				TO	TALS							НС	OME							ΑV	VAY			
YEAR	GP	W	L	Т	OT	PTS	GF	GA	GP	W	L	Т	ОТ	PTS	GF	GA	GP	W	L	Т	ОТ	PTS	GF	GA
93-94	5	2	2	1	-	5	13	15	2	1	0	1	-	3	7	5	3	1	2	0	-	2	6	10
94-95	4	2	1	1	-	5	9	9	2	2	0	0	-	4	6	2	2	0	1	1	-	1	3	7
95-96	5	1	3	1	-	3	16	18	3	0	3	0	-	0	9	12	2	1	0	1	-	3	7	6
96-97	5	2	1	2	-	6	13	11	2	0	0	2	-	2	4	4	3	2	1	0	-	4	9	7
97-98	6	3	3	0	-	6	20	19	3	2	1	0	-	4	9	9	3	1	2	0	-	2	11	10
98-99	5	3	1	1	-	7	15	7	3	1	1	1	-	3	8	7	2	2	0	0	-	4	7	0
99-00	5	3	2	0	0	6	14	11	2	2	0	0	0	4	7	4	3	1	2	0	0	2	7	7
00-01	5	4	1	0	0	8	14	10	3	3	0	0	0	6	10	4	2	1	1	0	0	2	4	6
01-02	5	3	2	0	0	6	12	13	2	1	1	0	0	2	5	5	3	2	1	0	0	4	7	8
02-03	5	4	0	1	0	9	20	5	3	3	0	0	0	6	17	3	2	1	0	1	0	3	3	2
03-04	6	1	2	2	1	5	11	13	3	0	1	1	1	2	4	6	3	1	1	1	0	3	7	7
05-06	8	1	5	-	2	4	16	26	4	0	2	-	2	2	8	16	4	1	3	-	0	2	8	10
06-07	8	3	3	-	2	8	24	28	4	2	1	-	1	5	12	11	4	1	2	-	1	3	12	17
07-08	8	4	3	-	1	9	20	17	4	2	1	-	1	5	12	10	4	2	2	-	0	4	8	7
08-09	6	3	3	-	0	6	19	21	3	1	2	-	0	2	8	12	3	2	1	-	0	4	11	9
09-10	6	6	0	-	0	12	33	15	3	3	0	-	0	6	17	7	3	3	0	-	0	6	16	8
Totals	92	45	32	9	6	105	269	238	46	23	13	5	5	56	143	117	46	22	19	4	1	49	126	121

SERIES INFORMATION

All-Time Series (W-L-T-OT) **Current Streak** Last Washington Win Last Florida Win Last Tie Last Overtime Game Overtime Record Last 10 Games (W-L-OT) Longest Unbeaten Streak Longest Winning Streak Longest Winless Streak Longest Losing Streak Washington Shutouts (Last) Florida Shutouts (Last) Last Washington Hat Trick Last Florida Hat Trick Most Washington Goals Most Florida Goals

Overall WSH leads. 45-32-9-6 6 WSH wins (11/6/09-3/16/10) 3/16/10 (7-3) 4/11/09 (7-4) 2/21/04 (2-2) 1/13/10 (W, 5-4 so) 6-6-9 8-2-0 7 (1/2/02-4/1/03) 6 (two times) 8 (3/2/04-3/22/06) 8 (3/2/04-3/22/06) 9 (3/17/09) 3 (2/7/06) A. Ovechkin (2/15/09)

O. Jokinen (2/27/07)

12 (1/11/03)

7 (two times)

WSH leads, 23-13-5-5 3 WSH wins (11/7/09-1/29/10) 1/29/10 (4-1) 3/1/09 (6-2) 2/21/04 (2-2) 11/28/07 (L, 2-1 so) 3-5-5 6-3-1 6 (4/1/99-4/5/01) 6 (4/1/99-4/5/01) 7 (11/22/03-3/18/06) 5 (3/2/04-3/18/06) 4 (4/3/07) 3 (2/7/06) C. Clark (3/18/06) O. Jokinen (2/27/07) 12 (1/11/03) 6 (3/1/09)

at Washington

at Florida WSH leads, 22-19-4-1 3 WSH wins (11/16/09-3/16/10) 3/16/10 (7-3) 4/11/09 (7-4) 12/17/03 (2-2) 1/13/10 (W, 5-4 so) 3-1-4 7-3-0 4 (1/12/02-12/17/03) 3 (two times) 4 (1/13/07-11/15/07) 4 (1/13/07-11/15/07) 5 (3/17/09) none A. Ovechkin (2/15/09) S. Weiss (1/13/07) 7 (3/16/10) 7 (two times)



Florida Panthers

WASHINGTON CAPITALS VS. FLORIDA PANTHERS

CAPITALS WON SEASON SERIES, 6-0-0 • FLORIDA 5-0-1

FLORIDA	Р	ANTH	IER:	S		CA	APIT.	ALS			,	ATTEND	GOAL			w	. GO	AL						
NOV 6, 2009		1					4					15,877	JOSE THEODORI	E / T0	OUN		BRI	ENDA	N M	ORR	ISOI	N		
JAN 13, 2010		4				5	5 (S	O)				14,776	JOSE THEODORI	E / T0	OMAS	VOK	OUN		TON	ЛAS F	FLEIS	SCHI	MAN	N
MAR 16, 2010		3					7					15,123	JOSE THEODORE / V	OKC	UN, C	CLEM	MENS	SEN		ER	IC FI	EHR		
WASHINGTON	P	ANTH	IER	S		CA	PIT	ALS			-	ATTEND	GOAL	TEND	ERS					W	. GO	AL		
NOV 7, 2009		4					7					18,277	JOSE THEODORE /	sco	TT CL	EMN	IENSE	ΞN	TON	ЛAS F	LEIS	SCH	MAN	N
DEC 3, 2009		2					6					18,277	SEMYON VARLAMOV	/ CL	EMME	NSE	N, SA	LAK		MATT	BRA	ADL	ΞY	
JAN 29, 2010		1					4					18,277	MICHAL NEUVIRT	H / T	OMAS	S VO	KOUN			MIKE	E KN	UBL	E	
CAPITALS	GP	G	Α	Р	+/- F	ли.	DD	en c	-\A/	EN	s	%	PANTHERS	GP	G	Α	P +/	- PIM	DD	SH (2W	EN	s	%
BRENDAN MORRISON	6	4	6	10	+/ - F	6	1	0	1	1	12	33.3	STEPHEN WEISS	6	3	2	5 -			0	0	0	9	33.3
NICKLAS BACKSTROM		4	6	10	7	2	2	0	0	0	25	16.0	DMITRY KULIKOV	5	1	3	4			0	0	0	6	16.7
MIKE KNUBLE	5	4	5	9	4	2	0	0	1	0	16		MICHAEL FROLIK	6	2	1	3 -			0	0	0	14	14.3
												25.0	GREGORY CAMPBELL	6	1	2	3 -			0	0	0	8	12.5
BROOKS LAICH	6	3	5	8	2	4	2	0	0	0	22	13.6												
ALEXANDER SEMIN	6	3	4	7	4	8	2	0	0	0	18	16.7	KAMIL KREPS	4	1	2	3			0	0	0	8	12.5
TOMAS FLEISCHMANN	-	3	2	5	3	0	0	0	1	0	11	27.3	CORY STILLMAN	5	1	2	3 -			0	0	0	12	8.3
BRIAN POTHIER	5	2	3	5	8	2	1	0	0	0	9	22.2	BRYAN MCCABE	6	0	3	3 -			0	0	0	14	0.0
MIKE GREEN	5	0	4	4	1	4	0	0	0	0	5	0.0	MICHAL REPIK	4	2	0		2 2		0	0	0	3	66.7
JASON CHIMERA	3	2	1	3	3	5	0	0	0	0	8	25.0	NATHAN HORTON	4	1	1	2 -			0	0	0	10	10.0
ERIC FEHR	5	1	2	3	3	0	0	0	1	0	11	9.1	STEVEN REINPRECHT	6	1	1	2 -			0	0	0	12	8.3
SHAONE MORRISONN	5	0	3	3	3	17	0	0	0	0	3	0.0	DOMINIC MOORE	3	1	1	2 -			0	0	0	8	12.5
CHRIS CLARK	3	0	3	3	1	4	0	0	0	0	7	0.0	BRYAN ALLEN	6	1	1	2 -	1 12	0	0	0	0	8	12.5
TYLER SLOAN	5	1	1	2	1	2	0	0	0	0	6	16.7	VICTOR ORESKOVICH	4	0	2	2	0 0	0	0	0	0	9	0.0
ALEX OVECHKIN	2	1	1	2	2	0	0	0	0	0	9	11.1	DENNIS SEIDENBERG	5	0	2	2 -	3 2	0	0	0	0	6	0.0
MATT BRADLEY	6	1	1	2	-1	5	0	1	1	0	9	11.1	KENNDAL MCARDLE	3	0	1	1 -	1 5	0	0	0	0	4	0.0
QUINTIN LAING	4	1	0	1	1	0	0	0	0	0	7	14.3	JEFF TAFFE	3	0	1	1 () 2	0	0	0	0	4	0.0
MATHIEU PERREAULT	3	1	0	1	1	0	0	0	0	0	4	25.0	JORDAN LEOPOLD	5	0	1	1 -	6 0	0	0	0	0	7	0.0
JEFF SCHULTZ	5	1	0	1	4	0	0	0	0	0	2	50.0	RADEK DVORAK	4	0	1	1 -	1 0	0	0	0	0	13	0.0
JOHN CARLSON	1	0	1	1	2	0	0	0	0	0	1	0.0	ROSTISLAV OLESZ	6	0	0	0 -	3 0	0	0	0	0	17	0.0
JOE CORVO	1	0	1	1	0	0	0	0	0	0	1	0.0	KEATON ELLERBY	1	0	0	0 -	1 0	0	0	0	0	0	0.0
ERIC BELANGER	1	0	1	1	0	0	0	0	0	0	3	0.0	DAVID BOOTH	1	0	0	0 -	2 0	0	0	0	0	3	0.0
TOM POTI	4	0	1	1	4	2	0	0	0	0	1	0.0	KEITH BALLARD	6	0	0	0 -	5 8	0	0	0	0	5	0.0
MILAN JURCINA	3	0	0	0	-4	0	0	0	0	0	5	0.0	SHAWN MATTHIAS	2	0	0	0) 2	0	0	0	0	3	0.0
DAVID STECKEL	5	0	0	0	-2	2	0	0	0	0	12	0.0	JASON GARRISON	2	0	0	0 -	1 0	0	0	0	0	1	0.0
BOYD GORDON	2	0	0	0	-1	0	0	0	0	0	0	0.0	NICK TARNASKY	2	0	0	0) 2	0	0	0	0	2	0.0
KARL ALZNER	1	0	0	0	-1	2	0	0	0	0	3	0.0	MIKE DUCO	1	0	0	0 -	1 27	0	0	0	0	1	0.0
ALEXANDRE GIROUX	1	0	0	0	0	0	0	0	0	0	6	0.0	VILLE KOISTINEN	2	0	0	0 -	1 0	0	0	0	0	1	0.0
JOHN ERSKINE	3	0	0	0	4	4	0	0	0	0	1	0.0												
													GOALTENDER	GA	G	AA S	o v	V L	. от		SA	SV%		
GOALTENDER	GP	MIN	G	Ą	GAA	so	W	L	01	Г :	SA	SV%	ALEXANDER SALAK	4	4.	99	0	0 1	C)	33	.879		
JOSE THEODORE	4	214		8	2.24	1	4	1 0	() 1	09	.927	SCOTT CLEMMENSEN 3 97 11 6.75 0 0 1)	61	.820
MICHAL NEUVIRTH	2	89		5	3.34	0	1	0	()	51	.902	TOMAS VOKOUN	4	216	16	4.	43	0	0 3	3 1	1 1	22	.869
SEMYON VARLAMOV	1	59	:	2	2.01	0	1	0	()	28	.929												
													POWER PLAY 2 -	20 (10%)		PE	NALTY	KILL	ING	1	18 - 2	26 (6	9.2%)
POWER PLAY 8 - 2	6 (30	.8%)			PENAL	TY k	KILLI	ING		18	- 20	(90%)	, ,											



Los Angeles Kings

CLUB INFORMATION

Home Arena Staples Center (18,500) Stanley Cups none President & General Manager Dean Lombardi Head Coach Terry Murray Assistant Coaches Mark Hardy, Jamie Kompon Vice President of Communications and Broadcasting Mike Altieri Senior Director of Communications Jeff Moeller Manager of Communications Mike Kalinowski

Staples Center 1111 South Figueroa Street Los Angeles, CA 90015 213.742.7100 Fax: 301.535.4525 www.lakings.com



2009-10 MEETING

Jan. 2 at Los Angeles - L, 1-2

ALL-TIME SERIES HISTORY

				TO	OTALS							Н	OME							A۱	WAY			
YEAR	GP	W	L	Т	ОТ	PTS	GF	GA	GP	W	L	Т	ОТ	PTS	GF	GA	GP	W	L	Т	OT	PTS	GF	GA
74-75	6	0	5	1	-	1	10	28	3	0	2	1	-	1	4	13	3	0	3	0	-	0	6	15
75-76	6	1	4	1	-	3	13	19	3	1	1	1	-	3	10	7	3	0	3	0	-	0	3	12
76-77	6	0	5	1	-	1	12	32	3	0	2	1	-	1	9	12	3	0	3	0	-	0	3	20
77-78	6	2	4	0	-	4	13	22	3	1	2	0	-	2	6	9	3	1	2	0	-	2	7	13
78-79	8	4	3	1	-	9	33	34	4	3	1	0	-	6	23	14	4	1	2	1	-	3	10	20
79-80	4	3	1	0	-	6	21	16	2	2	0	0	-	4	13	9	2	1	1	0	-	2	8	7
80-81	4	1	2	1	-	3	12	13	2	1	1	0	-	2	6	5	2	0	1	1	-	1	6	8
81-82	3	1	1	1	-	3	11	9	1	0	0	1	-	1	3	3	2	1	1	0	-	2	8	6
82-83	3	1	1	1	-	3	17	14	2	1	1	0	-	2	14	11	1	0	0	1	-	1	3	3
83-84	3	3	0	0	-	6	13	4	1	1	0	0	-	2	5	0	2	2	0	0	-	4	8	4
84-85	3	2	1	0	-	4	13	9	2	2	0	0	-	4	11	4	1	0	1	0	-	0	2	5
85-86	3	2	1	0	-	4	11	10	1	0	1	0	-	0	2	5	2	2	0	0	-	4	9	5
86-87	3	0	3	0	-	0	13	18	2	0	2	0	-	0	9	11	1	0	1	0	-	0	4	7
87-88	3	2	1	0	-	4	21	10	1	1	0	0	-	2	10	3	2	1	1	0	-	2	11	7
88-89	3	1	1	1	-	3	17	13	2	0	1	1	-	1	10	11	1	1	0	0	-	2	7	2
89-90	3	0	3	0	-	0	9	15	1	0	1	0	-	0	4	7	2	0	2	0	-	0	5	8
90-91	3	1	1	1	-	3	9	11	2	1	0	1	-	3	7	6	1	0	1	0	-	0	2	5
91-92	3	1	1	1	-	3	12	12	1	1	0	0	-	2	7	4	2	0	1	1	-	1	5	8
92-93	2	2	0	0	-	4	17	6	1	1	0	0	-	2	7	3	1	1	0	0	-	2	10	3
93-94	2	2	0	0	-	4	12	4	1	1	0	0	-	2	6	3	1	1	0	0	-	2	6	1
94-95											eams o		t mee	t in 1994	1-95									
95-96	2	0	2	0	-	0	6	10	1	0	1	0	-	0	4	7	1	0	1	0	-	0	2	3
96-97	2	0	1	1	-	1	7	8	1	0	1	0	-	0	3	4	1	0	0	1	-	1	4	4
97-98	2	1	0	1	-	3	5	4	1	1	0	0	-	2	3	2	1	0	0	1	-	1	2	2
98-99	2	0	2	0	-	0	4	8	1	0	1	0	-	0	3	6	1	0	1	0	-	0	1	2
99-00	2	0	1	1	0	1	4	7	1	0	0	1	0	1	2	2	1	0	1	0	0	0	2	5
00-01	2	1	1	0	0	2	5	7	1	0	1	0	0	0	1	4	1	1	0	0	0	2	4	3
01-02	1	1	0	0	0	2	3	2	0	0	0	0	0	0	0	0	1	1	0	0	0	2	3	2
02-03	1	0	1	0	0	0	1	3	1	0	1	0	0	0	1	3	0	0	0	0	0	0	0	0
03-04	2	0	2	0	0	0	5	10	1	0	1	0	0	0	2	3	1	0	1	0	0	0	3	7
05-06	1	1	0	-	0	2	3	2	0	0	0	-	0	0	0	0	1	1	0	-	0	2	3	2
06-07	1	1	0	-	0	2	4	3	1	1_	0	-	0	2	4	3	0	0	0	-	0	0	0	0
07-08	_				_						eams o	did no		t in 2007		_							_	_
08-09	2	0	2	-	0	0	6	10	1	0	1	-	0	0	4	5	1	0	1	-	0	0	2	5
09-10	1	0	1	-	0	0	1	2	0	0	0	-	0	0	0	0	_1	0	1	-	0	0	1	2
Totals	98	34	51	13	0	81	343	375	48	19	22	7	0	45	193	179	50	15	29	6	0	36	150	196

SERIES INFORMATION

All-Time Series (W-L-T-OT) Current Streak Last Washington Win Last Los Angeles Win Last Tie Last Overtime Game Overtime Record Last 10 Games (W-L-T-OT) Longest Unbeaten Streak Longest Winning Streak Longest Winless Streak Longest Losing Streak Washington Shutouts (Last) Los Angeles Shutouts (Last) Last Washington Hat Trick Last Los Angeles Hat Trick Most Washington Goals

Most Los Angeles Goals

WSH trails, 34-51-13-0 3 LA wins (11/20/08-1/2/10)

2/8/07 (4-3, ot) 1/2/10 (2-1) 10/9/99 (2-2) 2/8/07 (W, 4-3) 2-1-6 4-6-0-0 6 (2/19/83-2/8/85) 5 (12/18/83-2/8/85) 10 (1/27/76-11/29/77) 8 (12/19/74-11/5/75) 3 (12/18/83)

3 (3/10/77) R. Burridge (10/22/93) J. Kurri (10/12/96) 10 (two times) 10 (12/4/78)

at Washington

WSH trails, 19-22-7-0 1 LA win (2/5/09) 2/8/07 (4-3, ot) 2/5/09 (5-4) 10/9/99 (2-2) 2/8/07 (W, 4-3) 1-1-3 2-7-1-0 5 (two times) 5 (1/3/79-2/26/80) 5 (two times) 3 (three times) 3 (12/18/83) R. Burridge (10/22/93) WSH trails, 15-29-6-0 2 LA wins (11/20/08-1/2/10) 12/14/05 (3-2) 1/2/10 (2-1) 12/13/97 (2-2) 10/16/01 (W, 3-2) 1-0-3 3-5-2-0 4 (2/17/82-2/16/84) 2 (three times) 10 (12/19/74-11/29/77)

at Los Angeles

10 (12/19/74-11/29/77) none 3 (3/10/77) B. Kelly (2/7/81) B. Goring (2/1/78) 10 (2/13/93) 10 (12/4/78)

J. Kurri (10/12/96) 10 (12/6/87)



Los Angeles Kings

WASHINGTON CAPITALS VS. LOS ANGELES KINGS

CAPITALS LOST SEASON SERIES, 0-1-0 • LOS ANGELES 1-0-0

LOS ANGELES		KIN	GS			C	APIT	ALS			-	ATTEND	GOAL					W.	GO	AL					
JAN 2, 2010		2	2				1					18,118	JONATHAN QUICI	< / MIC	CHAL	NEU	JVIF	TH		MI	CHAI	L HA	NDZ	.US	
CAPITALS	GP	G	Α	Р	+/- F	PIM	PP	SH	SW	EN	S	%	KINGS	GP	G	Α	Р	+/- F	MI	PP	SH C	₩	EN	S	%
MIKE GREEN	1	1	0	1	-1	0	1	0	0	0	3	33.3	MICHAL HANDZUS	1	1	0	1	1	2	0	1	1	0	3	33.3
TOM POTI	1	0	1	1	0	0	0	0	0	0	0	0.0	RYAN SMYTH	1	1	0	1	0	2	1	0	0	0	3	33.3
MIKE KNUBLE	1	0	0	0	0	0	0	0	0	0	0	0.0	ANZE KOPITAR	1	0	1	1	0	0	0	0	0	0	1	0.0
NICKLAS BACKSTRON	<i>l</i> 1	0	0	0	0	0	0	0	0	0	0	0.0	BRAD RICHARDSON	1	0	1	1	1	0	0	0	0	0	2	0.0
JEFF SCHULTZ	1	0	0	0	0	0	0	0	0	0	1	0.0	DREW DOUGHTY	1	0	1	1	1	0	0	0	0	0	1	0.0
ALEX OVECHKIN	1	0	0	0	-1	2	0	0	0	0	7	0.0	SEAN O'DONNELL	1	0	0	0	0	2	0	0	0	0	1	0.0
BOYD GORDON	1	0	0	0	0	0	0	0	0	0	1	0.0	DAVIS DREWISKE	1	0	0	0	0	0	0	0	0	0	0	0.0
ALEXANDER SEMIN	1	0	0	0	-1	2	0	0	0	0	6	0.0	WAYNE SIMMONDS	1	0	0	0	0	0	0	0	0	0	1	0.0
TOMAS FLEISCHMANI	N 1	0	0	0	0	0	0	0	0	0	1	0.0	OSCAR MOLLER	1	0	0	0	0	0	0	0	0	0	1	0.0
BROOKS LAICH	1	0	0	0	0	0	0	0	0	0	3	0.0	PETER HARROLD	1	0	0	0	0	0	0	0	0	0	0	0.0
DAVID STECKEL	1	0	0	0	0	2	0	0	0	0	0	0.0	JACK JOHNSON	1	0	0	0	0	2	0	0	0	0	1	0.0
SHAONE MORRISONN	1 1	0	0	0	0	0	0	0	0	0	0	0.0	SCOTT PARSE	1	0	0	0	0	2	0	0	0	0	1	0.0
JOHN ERSKINE	1	0	0	0	0	2	0	0	0	0	1	0.0	DUSTIN BROWN	1	0	0	0	0	0	0	0	0	0	0	0.0
JASON CHIMERA	1	0	0	0	-1	2	0	0	0	0	2	0.0	MATT GREENE	1	0	0	0	0	0	0	0	0	0	0	0.0
QUINTIN LAING	1	0	0	0	0	0	0	0	0	0	0	0.0	BRANDON SEGAL	1	0	0	0	0	0	0	0	0	0	1	0.0
MATT BRADLEY	1	0	0	0	0	0	0	0	0	0	1	0.0	RAITIS IVANANS	1	0	0	0	0	0	0	0	0	0	0	0.0
BRENDAN MORRISON	l 1	0	0	0	-1	0	0	0	0	0	1	0.0	ALEXANDER FROLOV	1	0	0	0	0	0	0	0	0	0	3	0.0
KARL ALZNER	1	0	0	0	0	0	0	0	0	0	0	0.0	ROB SCUDERI	1	0	0	0	1	0	0	0	0	0	0	0.0
GOALTENDER	GP	MIN	G	A	GAA	SO) W	/ L	. 01		SA	SV%	GOALTENDER	MIN	GA	١	GAA	SO) W	L	ОТ	S	SA	SV%	
MICHAL NEUVIRTH	1	59		2	2.03	C) () 1	C)	19	.895	JONATHAN QUICK	1	59	1		1.00	0) 1	0	0	2	27	.963
POWER PLAY	1 - 5 (20%)			PENAL	TY I	KILL	ING		4	- 5	(80%)	POWER PLAY	1 - 5 (2	20%)			PENAL	TY Ł	KILLI	NG		4	- 5	(80%)



Minnesota Wild

CLUB INFORMATION

Founded 2000- Home Arena Xcel Energy Center (18,06	
Stanley Cups nor	ne
General Manager	er
Head Coach	ds
Assistant Coaches Mike Ramsey, Dave Ba	arr
Vice President of Communications and BroadcastingBill Roberts	on
Communications Manager	an
Media Relations Coordinator	on
2008-09 Playoffs	1Q

Xcel Energy Center 317 Washington Street St. Paul, MN 55102 651.602.6000 Fax: 651.293.9574 www.wild.com



2009-10 MEETING

Nov. 13 at Washington - W, 3-1

ALL-TIME SERIES HISTORY

				TO	TALS							Н	OME							ΑW	ΙΑΥ			
YEAR	GP	W	L	Т	OT	PTS	GF	GA	GP	W	L	Т	OT	PTS	GF	GA	GP	W	L	Т	OT	PTS	GF	GA
00-01	2	1	1	0	0	2	2	4	1	1	0	0	0	2	2	1	1	0	1	0	0	0	0	3
01-02	1	1	0	0	0	2	2	1	1	1	0	0	0	2	2	1	0	0	0	0	0	0	0	0
02-03	2	0	2	0	0	0	3	5	1	0	1	0	0	0	3	4	1	0	1	0	0	0	0	1
03-04	1	0	1	0	0	0	1	2	0	0	0	0	0	0	0	0	1	0	1	0	0	0	1	2
05-06										Te	ams c	lid no	ot mee	t in 2005	-06									
06-07	1	0	0	-	1	1	2	3	0	0	0	-	0	0	0	0	1	0	0	-	1	1	2	3
07-08	1	1	0	-	0	2	4	1	1	1	0	-	0	2	4	1	0	0	0	-	0	0	0	0
08-09	1	0	1	-	0	0	3	4	0	0	0	-	0	0	0	0	1	0	1	-	0	0	3	4
09-10	1	1	0	-	0	2	3	1	1	1	0	-	0	2	3	1	0	0	0	-	0	0	0	0
Totals	10	4	5	0	1	9	20	21	5	4	1	0	0	8	14	8	5	0	4	0	1	1	6	13

SERIES INFORMATION

	Overall	at Washington	at Minnesota
All-Time Series (W-L-T-OT)	WSH trails, 4-5-0-1	WSH leads, 4-1-0-0	WSH trails, 0-4-0-1
Current Streak	1 WSH win (11/13/09)	2 WSH wins (2/26/08-11/13/09)	5 MIN wins (1/10/01-11/24/08)
Last Washington Win	11/13/09 (3-1)	11/13/09 (3-1)	none
Last Minnesota Win	11/24/08 (4-3)	11/21/02 (4-3)	11/24/08 (4-3)
Last Tie	none	none	none
Last Overtime Game	10/12/06 (L, 3-2 so)	none	10/12/06 (L, 3-2 so)
Overtime Record	0-1-0	none	0-1-0
Last 10 Games (W-L-OT)	4-5-1	4-1-0	0-4-1
Longest Unbeaten Streak	1 (four times)	2 (two times)	none
Longest Winning Streak	1 (four times)	2 (two times)	none
Longest Winless Streak	4 (11/16/02-10/12/06)	1 (11/1/03)	5 (1/10/01-11/24/08)
Longest Losing Streak	4 (11/16/02-10/12/06)	1 (11/1/03)	5 (1/10/01-11/24/08)
Washington Shutouts (Last)	none	none	none
Minnesota Shutouts (Last)	2 (11/16/02)	none	2 (11/16/02)
Last Washington Hat Trick	none	none	none
Last Minnesota Hat Trick	none	none	none
Most Washington Goals	4 (2/26/08)	4 (2/26/08)	3 (11/24/08)
Most Minnesota Goals	4 (two times)	4 (11/21/03)	4 (11/24/08)



Minnesota Wild

WASHINGTON CAPITALS VS. MINNESOTA WILD

CAPITALS WON SEASON SERIES, 1-0-0 • MINNESOTA 0-1-0

WASHINGTON		WII	_D			C	APIT	ALS				ATTEND	GOA	LTEND	ERS						W.	GO	AL		
NOV 13, 2009		1					3					18,277	SEMYON VARLA	MOV /	JOSH	н на	RDI	NG		В	RIAN	I PO	THIE	R	
CAPITALS	GP	G	Α	Р	+/- F	PIM	PP	SH	ЭW	ΕN	S	%	WILD	GP	G	Α	Р	+/- F	PIM	PP	SH (SW	EN	S	%
BROOKS LAICH	1	1	0	1	0	2	0	0	0	1	5	20.0	CAL CLUTTERBUCK	1	1	0	1	0	0	0	0	0	0	3	33.3
BRIAN POTHIER	1	1	0	1	1	0	0	0	1	0	3	33.3	KYLE BRODZIAK	1	0	1	1	0	0	0	0	0	0	4	0.0
MIKE GREEN	1	1	0	1	0	0	1	0	0	0	2	50.0	BRENT BURNS	1	0	1	1	0	0	0	0	0	0	2	0.0
TOMAS FLEISCHMANN	1	0	1	1	0	0	0	0	0	0	2	0.0	ROBERT EARL	1	0	0	0	-1	0	0	0	0	0	0	0.0
BRENDAN MORRISON	1	0	1	1	0	0	0	0	0	0	4	0.0	DEREK BOOGAARD	1	0	0	0	-1	0	0	0	0	0	0	0.0
MATHIEU PERREAULT	1	0	1	1	1	0	0	0	0	0	1	0.0	MAREK ZIDLICKY	1	0	0	0	0	0	0	0	0	0	2	0.0
ERIC FEHR	1	0	1	1	1	0	0	0	0	0	2	0.0	MIKKO KOIVU	1	0	0	0	-1	0	0	0	0	0	1	0.0
ALEXANDER SEMIN	1	0	0	0	1	0	0	0	0	0	4	0.0	ANTTI MIETTINEN	1	0	0	0	-1	2	0	0	0	0	1	0.0
DAVID STECKEL	1	0	0	0	0	0	0	0	0	0	4	0.0	GREG ZANON	1	0	0	0	1	0	0	0	0	0	1	0.0
SHAONE MORRISONN	1	0	0	0	-1	0	0	0	0	0	0	0.0	NICK SCHULTZ	1	0	0	0	-1	4	0	0	0	0	0	0.0
TYLER SLOAN	1	0	0	0	0	0	0	0	0	0	1	0.0	MARTIN HAVLAT	1	0	0	0	0	0	0	0	0	0	8	0.0
JOHN ERSKINE	1	0	0	0	1	0	0	0	0	0	2	0.0	ERIC BELANGER	1	0	0	0	0	0	0	0	0	0	0	0.0
QUINTIN LAING	1	0	0	0	1	0	0	0	0	0	1	0.0	KIM JOHNSSON	1	0	0	0	-1	0	0	0	0	0	2	0.0
MATT BRADLEY	1	0	0	0	0	0	0	0	0	0	2	0.0	ANDREW BRUNETTE	1	0	0	0	-1	0	0	0	0	0	1	0.0
TOM POTI	1	0	0	0	1	0	0	0	0	0	1	0.0	JOHN SCOTT	1	0	0	0	-1	0	0	0	0	0	0	0.0
CHRIS CLARK	1	0	0	0	-1	0	0	0	0	0	4	0.0	OWEN NOLAN	1	0	0	0	0	0	0	0	0	0	4	0.0
MIKE KNUBLE	1	0	0	0	0	0	0	0	0	0	0	0.0	JAMES SHEPPARD	1	0	0	0	0	0	0	0	0	0	0	0.0
NICKLAS BACKSTROM	1	0	0	0	0	2	0	0	0	0	3	0.0	BENOIT POULIOT	1	0	0	0	1	0	0	0	0	0	1	0.0
GOALTENDER GP MIN			G/	4	GAA	SC) W	/ L	. 01	Γ \$	SA	SV%	GOALTENDER	GP	MIN	G/	4	GAA	SC) W	L	ОТ	8	SA	SV%
SEMYON VARLAMOV 1 60				1	1.00	C) 1	1 0) ()	30	.967	JOSH HARDING	1	59	:	2	2.01	C	0 0) 1	0	4	40	.950
POWER PLAY 1 -	3.3%)			PENAL	TY I	KILL	ING		3	- 3 (100%)	POWER PLAY	0 - 3	(0%)			PENAI	_TY !	KILLI	NG		2 -	3 (6	6.7%)	



Montreal Canadiens

CLUB INFORMATION

Executive Vice President & General Manager......Bob Gainey Head Coach Jaques Martin Assistant Coaches Perry Pearn, Kirk Muller Vice President of Communications

Bell Centre 1260 de La Gauchetiere St. West Montreal, Que H3B 5E8 514.932.2582 Fax: 514.932.8285 www.canadiens.com

2009-10 MEETINGS

Nov. 20 at Washington - L, 2-3 Nov. 28 at Montreal - W, 4-3 so Jan. 5 at Washington - W, 4-2 Feb. 10 at Montreal - L, 5-6 ot



ALL-TIME SERIES HISTORY

				TC	TALS							Н	OME							ΑV	VAY			
YEAR	GP	W	L	Т	ОТ	PTS	GF	GA	GP	W	L	Т	ОТ	PTS	GF	GA	GP	W	L	Т	ОТ	PTS	GF	GA
74-75	6	0	6	0	-	0	9	49	3	0	3	0	-	0	3	21	3	0	3	0	-	0	6	28
75-76	6	0	6	0	-	0	9	34	3	0	3	0	-	0	5	13	3	0	3	0	-	0	4	21
76-77	6	0	6	0	-	0	5	34	3	0	3	0	-	0	1	11	3	0	3	0	-	0	4	23
77-78	6	0	5	1	-	1	13	31	3	0	2	1	-	1	9	17	3	0	3	0	-	0	4	14
78-79	8	0	7	1	-	1	17	43	4	0	3	1	-	1	11	24	4	0	4	0	-	0	6	19
79-80	4	1	2	1	-	3	8	11	2	1	0	1	-	3	5	3	2	0	2	0	-	0	3	8
80-81	4	0	2	2	-	2	10	18	2	0	0	2	-	2	5	5	2	0	2	0	-	0	5	13
81-82	3	2	1	0	-	4	11	9	2	2	0	0	-	4	8	3	1	0	1	0	-	0	3	6
82-83	3	0	1	2	-	2	7	10	1	0	0	1	-	1	3	3	2	0	1	1	-	1	4	7
83-84	3	3	0	0	-	6	11	3	2	2	0	0	-	4	6	1	1	1	0	0	-	2	5	2
84-85	3	1	1	1	-	3	7	6	1	1	0	0	-	2	3	1	2	0	1	1	-	1	4	5
85-86	3	2	0	1	-	5	12	9	2	2	0	0	-	4	8	5	1	0	0	1	-	1	4	4
86-87	3	3	0	0	-	6	10	6	1	1	0	0	-	2	3	1	2	2	0	0	-	4	7	5
87-88	3	1	1	1	-	3	8	8	2	1	1	0	-	2	6	6	1	0	0	1	-	1	2	2
88-89	3	1	1	1	-	3	6	4	1	1	0	0	-	2	4	1	2	0	1	1	-	1	2	3
89-90	3	2	1	0	-	4	12	10	2	1	1	0	-	2	8	7	1	1	0	0	-	2	4	3
90-91	3	0	3	0	-	0	5	11	1	0	1	0	-	0	3	4	2	0	2	0	-	0	2	7
91-92	3	3	0	0	-	6	11	6	2	2	0	0	-	4	7	4	1	1	0	0	-	2	4	2
92-93	3	2	0	1	-	5	8	3	1	1	0	0	-	2	4	0	2	1	0	1	-	3	4	3
93-94	4	1	2	1	-	3	8	12	2	0	1	1	-	1	2	6	2	1	1	0	-	2	6	6
94-95	3	1	2	0	-	2	7	8	1	1	0	0	-	2	5	1	2	0	2	0	-	0	2	7
95-96	4	3	1	0	-	6	13	7	2	2	0	0	-	4	9	2	2	1	1	0	-	2	4	5
96-97	4	4	0	0	-	8	11	4	2	2	0	0	-	4	6	3	2	2	0	0	-	4	5	1
97-98	4	2	1	1	-	5	13	12	2	0	1	1	-	1	7	8	2	2	0	0	-	4	6	4
98-99	4	1	1	2	-	4	7	9	2	0	1	1	-	1	2	5	2	1	0	1	-	3	5	4
99-00	4	3	1	0	0	6	10	2	2	1	1	0	0	2	6	2	2	2	0	0	0	4	4	0
00-01	4	3	1	0	0	6	15	11	2	2	0	0	0	4	7	4	2	1	1	0	0	2	8	7
01-02	4	1	3	0	0	2	10	13	2	1	1	0	0	2	7	6	2	0	2	0	0	0	3	7
02-03	4	2	1	1	0	5	9	7	2	1	1	0	0	2	4	3	2	1	0	1	0	3	5	4
03-04	4	1	3	0	0	2	8	16	2	1	1	0	0	2	6	7	2	0	2	0	0	0	2	9
05-06	4	2	1	-	1	5	13	10	2	1	1	-	0	2	6	6	2	1	0	-	1	3	7	4
06-07	4	1	3	-	0	2	10	14	2	1	1	-	0	2	6	5	2	0	2	-	0	0	4	9
07-08	4	2	2	-	0	4	12	17	2	1	1	-	0	2	7	9	2	1	1	-	0	2	5	8
08-09	4	3	1	-	0	6	13	9	2	2	0	-	0	4	7	3	2	1	1	-	0	2	6	6
09-10	4	2	1	-	1	5	15	14	2	1	1	-	0	2	6	5	2	1	0	-	1	3	9	9
Totals	139	53	67	17	2	125	353	470	69	32	28	9	0	73	195	205	70	21	39	8	2	52	158	265

SERIES INFORMATION

All-Time Series (W-L-T-OT) Current Streak Last Washington Win Last Montreal Win Last Tie Last Overtime Game Overtime Record Last 10 Games (W-L-OT) Longest Unbeaten Streak Longest Winning Streak Longest Winless Streak Longest Losing Streak Washington Shutouts (Last) Montreal Shutouts (Last) Last Washington Hat Trick Last Montreal Hat Trick Most Washington Goals Most Montreal Goals

Overall

WSH trails, 53-67-17-2 1 MTL win (2/10/10) 1/5/10 (4-2) 2/10/10 (6-5 ot) 1/25/03 (1-1) 2/10/10 (L, 6-5 ot) 9-2-10 6-3-1 8 (11/11/91-12/11/93) 7 (3/27/96-11/15/97) 34 (10/31/74-11/5/79) 23 (10/31/74-3/25/78) 10 (11/28/08) 19 (1/29/08) B. Laich (2/10/10) P. Turgeon (4/17/95) 6 (three times) 11 (two times)

at Washington

WSH leads, 32-28-9-0 1 WSH win (1/5/10) 1/5/10 (4-2) 11/20/09 (3-2) 10/16/98 (2-2) 2/18/09 (W, 4-3 so) 2-0-3 6-4-0 14 (3/5/79-12/6/86) 6 (12/10/83-12/6/86) 16 (10/31/74-10/30/79) 10 (10/31/74-2/17/78) 4 (11/28/08) A. Ovechkin (1/31/08) 4 goals V. Damphousse (2/4/94) 6 (two times) 8 (three times)

at Montreal

WSH trails, 21-39-8-2 1 MTL win (2/10/10) 11/28/09 (4-3 so) 2/10/10 (6-5 ot) 1/25/03 (1-1) 2/10/10 (L, 6-5 ot) 7-2-7 4-4-2 9 (3/27/96-2/26/00) 5 (3/27/96-11/15/97) 23 (10/31/74-2/26/83) 22 (11/10/74-12/14/81) 6 (2/26/00) 10 (1/31/08) B. Laich (2/10/10) P. Turgeon (4/17/95) 6 (2/17/01) 11 (two times)



Montreal Canadiens

WASHINGTON CAPITALS VS. MONTREAL CANADIENS

CAPITALS WON SEASON SERIES, 2-1-1 • MONTREAL 2-1-1

MONTREAL	С	ANAI	DIEN	s		C	APIT	ALS				ATTEND	GOALT	END	ERS						w	. GO	AL		
NOV 28, 2009		3	3				4 (S	O)				21,273	SEMYON VARLAM	10V /	CAR	EY I	PRIC	Œ		NICK	(LAS	BAC	CKST	ΓRΟΙ	M
FEB 10, 2010		6 (0	OT)				5	,				21,273	CAREY PRICE / NE	UVIR	TH, 1	ГΗΕ	ODC	RE		ТО	MAS	S PLE	EKAN	NEC	
WASHINGTON	С	ANA	DIEN	S		C	APIT	ALS				ATTEND	GOALT	END	ERS						W	. GO	AL		
NOV 20, 2009		3	3				2					18,277	CAREY PRICE / I	MICH	AL N	EUV	IRTI	Н		MICH	HAEL	CAN	ИΜА	LLEI	RI
JAN 5, 2010		2	2				4					18,277	MICHAL NEUVIR	TH/	CARE	ΥP	RIC	Е		ALE	1AXE	NDE	R SE	MIN	
CAPITALS	GP	G	Α	Р	+/- I	PIM	PP	SH	GW	EN	S	%	CANADIENS	GP	G	Α	Р	+/-	PIM	PP	SH	3W	EN	S	%
BROOKS LAICH	4	3	2	5	2	4	0	0	0	0	11	27.3	TOMAS PLEKANEC	4	4	1	5	-1	2	0	0	1	0	18	22.2
MIKE GREEN	4	1	4	5	5	0	1	0	0	0	12	8.3	ROMAN HAMRLIK	4	0	4	4	0	2	0	0	0	0	2	0.0
TOMAS FLEISCHMANN	1 4	1	4	5	0	0	1	0	0	0	10	10.0	TRAVIS MOEN	4	2	1	3	1	0	1	0	0	0	7	28.6
ERIC FEHR	4	4	0	4	3	0	1	0	0	0	8	50.0	MICHAEL CAMMALLERI	3	1	2	3	-1	0	1	0	1	0	12	8.3
NICKLAS BACKSTROM	4	1	3	4	2	0	0	0	0	0	9	11.1	SERGEI KOSTITSYN	2	0	3	3	2	2	0	0	0	0	1	0.0
ALEX OVECHKIN	4	1	3	4	2	0	0	0	0	0	24	4.2	TOM PYATT	3	1	1	2	0	0	0	0	0	0	9	11.1
ALEXANDER SEMIN	2	2	1	3	0	2	0	0	1	0	10	20.0	JAROSLAV SPACEK	4	1	1	2	0	4	1	0	0	0	7	14.3
BRENDAN MORRISON	4	1	0	1	0	6	0	0	0	0	6	16.7	SCOTT GOMEZ	3	1	1	2	-1	2	0	0	0	0	7	14.3
MATHIEU PERREAULT	2	0	1	1	1	2	0	0	0	0	3	0.0	M-A BERGERON	3	0	2	2	0	0	0	0	0	0	4	0.0
MIKE KNUBLE	2	0	1	1	1	4	0	0	0	0	6	0.0	MAX PACIORETTY	3	0	2	2	-1	4	0	0	0	0	5	0.0
KARL ALZNER	2	0	1	1	-1	0	0	0	0	0	0	0.0	MAXIM LAPIERRE	4	1	0	1	-1	4	0	0	0	0	3	33.3
TOM POTI	3	0	1	1	-2	2	0	0	0	0	2	0.0	JOSH GORGES	4	1	0	1	0	2	0	0	0	0	1	100.0
ALEXANDRE GIROUX	1	0	1	1	1	4	0	0	0	0	1	0.0	BENOIT POULIOT	1	1	0	1	-1	2	1	0	0	0	2	50.0
JAY BEAGLE	2	0	0	0	-1	2	0	0	0	0	3	0.0	GLEN METROPOLIT	4	1	0	1	-1	2	1	0	0	0	8	12.5
JEFF SCHULTZ	4	0	0	0	3	2	0	0	0	0	4	0.0	RYAN O'BYRNE	3	0	1	1	-1	2	0	0	0	0	0	0.0
BOYD GORDON	1	0	0	0	0	0	0	0	0	0	2	0.0	DAVID DESHARNAIS	1	0	1	1	0	0	0	0	0	0	0	0.0
SHAONE MORRISONN	2	0	0	0	2	0	0	0	0	0	2	0.0	ANDREI KOSTITSYN	1	0	1	1	0	0	0	0	0	0	3	0.0
DAVID STECKEL	4	0	0	0	0	0	0	0	0	0	3	0.0	ANDREI MARKOV	2	0	1	1	2	0	0	0	0	0	6	0.0
JASON CHIMERA	1	0	0	0	0	2	0	0	0	0	2	0.0	BRIAN GIONTA	2	0	1	1	-1	2	0	0	0	0	5	0.0
TYLER SLOAN	1	0	0	0	0	0	0	0	0	0	1	0.0	HAL GILL	2	0	1	1	-1	2	0	0	0	0	2	0.0
QUINTIN LAING	2	0	0	0	0	0	0	0	0	0	4	0.0	PAUL MARA	3	0	1	1	-4	2	0	0	0	0	3	0.0
BRIAN POTHIER	3	0	0	0	0	0	0	0	0	0	1	0.0	RYAN WHITE	2	0	0	0	-2	0	0	0	0	0	0	0.0
JOHN ERSKINE	4	0	0	0	-3	5	0	0	0	0	2	0.0	G. LATENDRESSE	1	0	0	0	0	2	0	0	0	0	0	0.0
MATT BRADLEY	4	0	0	0	-1	0	0	0	0	0	9	0.0	BEN MAXWELL	1	0	0	0	0	2	0	0	0	0	0	0.0
MILAN JURCINA	1	0	0	0	-1	0	0	0	0	0	0	0.0	MATHIEU DARCHE	1	0	0	0	0	0	0	0	0	0	1	0.0
CHRIS CLARK	2	0	0	0	-1	0	0	0	0	0	2	0.0	MATT D'AGOSTINI	2	0	0	0	0	0	0	0	0	0	3	0.0
JOHN CARLSON	1	0	0	0	0	0	0	0	0	0	1	0.0	JAMES WYMAN	1	0	0	0	0	0	0	0	0	0	0	0.0
													KYLE CHIPCHURA	1	0	0	0	0	0	0	0	0	0	2	0.0
GOALTENDER	GP	MIN	G	4	GAA	SC) W	L	. 01	Г :	SA	SV%	JAY LEACH	1	0	0	0	0	0	0	0	0	0	0	0.0
SEMYON VARLAMOV	1	63	;	3	2.82	C) 1	() ()	24	.875	GEORGES LARAQUE	2	0	0	0	0	5	0	0	0	0	0	0.0
MICHAL NEUVIRTH	3	144		7	2.91	C) 1	1	()	62	.887													
JOSE THEODORE	1	37		4	6.44	C) () () 1		25	.840	GOALTENDER	GP	MIN	G/	A	GAA	sc) W	L	. от		SΑ	SV%
													CAREY PRICE	4	248	14	1	3.39	() 2	. 1	1	13	38	.899
POWER PLAY 3 - 1	17 (17	7.6%)			PENA	LTY I	KILLI	NG		9 -	14 (6	64.3%)													
											POWER PLAY 5 - 1	4 (35	.7%)		F	PENA	LTY	KILLI	NG	1	4 - 1	7 (8	2.4%)		



Nashville Predators

CLUB INFORMATION

Founded
Home Arena
Stanley Cupsnone
Executive Vice President & General Manager David Poile
Head Coach Barry Trotz
Associate Coach Brent Peterson
Assistant Coach
Senior Vice President of Communications & Development Gerry Helper
Communications Manager
Communications CoordinatorKevin Wilson
2008-09 Playoffs

Sommet Center 501 Broadway Nashville, TN 37203 615.770.2300 Fax: 615.770.2309 www.nashvillepredators.com



2009-10 MEETING

Oct. 17 at Washington - W, 3-2 so

ALL-TIME SERIES HISTORY

				TC	TALS							H	OME							A۷	VAY			
YEAR	GP	W	L	Т	OT	PTS	GF	GA	GP	W	L	Т	OT	PTS	GF	GA	GP	W	L	Т	ОТ	PTS	GF	GA
98-99	2	0	2	0	-	0	3	6	1	0	1	0	-	0	2	3	1	0	1	0	-	0	1	3
99-00	2	2	0	0	0	4	5	2	1	1	0	0	0	2	1	0	1	1	0	0	0	2	4	2
00-01	2	1	1	0	0	2	3	4	1	1	0	0	0	2	2	1	1	0	1	0	0	0	1	3
01-02	1	0	0	1	0	1	3	3	0	0	0	0	0	0	0	0	1	0	0	1	0	1	3	3
02-03	1	1	0	0	0	2	5	4	1	1	0	0	0	2	5	4	0	0	0	0	0	0	0	0
03-04	1	0	1	0	0	0	2	5	0	0	0	0	0	0	0	0	1	0	1	0	0	0	2	5
05-06	1	0	1	-	0	0	2	5	1	0	1	-	0	0	2	5	0	0	0	-	0	0	0	0
06-07										Te	eams	did no	ot mee	t in 2000	6-07									
07-08	1	1	0	-	0	2	4	2	0	0	0	-	0	0	0	0	1	1	0	-	0	2	4	2
08-09	2	2	0	-	0	4	6	4	1	1	0	-	0	2	4	3	1	1	0	-	0	2	2	1
09-10	1	1	0	-	0	2	3	2	1	1	0	-	0	2	3	2	0	0	0	-	0	0	0	0
Totals	14	8	5	1	0	17	36	37	7	5	2	0	0	10	19	18	7	3	3	1	0	7	17	19

SERIES INFORMATION

All-Time Series (W-L-T-OT)
Current Streak
Last Washington Win
Last Nashville Win
Last Tie
Last Overtime Game
Overtime Record
Last 10 Games (W-L-T-OT)
Longest Unbeaten Streak
Longest Winning Streak
Longest Winless Streak
Longest Losing Streak
Washington Shutouts (Last)
Nashville Shutouts (Last)
Last Washington Hat Trick
Last Nashville Hat Trick
Most Washington Goals
Most Nashville Goals

Overall
WSH leads 8-5-1-0
4 WSH wins (3/18/08-10/17/09)
10/17/09 (3-2 so)
12/7/05 (5-2)
2/8/02 (3-3)
10/17/09 (W, 3-2 so)
3-0-1
6-3-1-0
4 (3/18/08-10/17/09)
4 (3/18/08-10/17/09)
2 (two times)
2 (two times)
1 (11/26/99)
none
none
none
5 (10/11/02)
5 (two times)

at Nashville
Tied 3-3-1-0
2 WSH wins (3/18/08-3/10/0
3/10/09 (2-1 ot)
2/13/04 (5-2)
2/8/02 (3-3)
3/10/09 (W, 2-1 ot)
1-0-1
3-3-1-0
2 (3/18/08-3/10/09)
2 (3/18/08-3/10/09)
3 (10/13/00-2/13/04)
1 (three times)
none
none
none
none
4 (two times)
5 (2/13/04)
,



Nashville Predators

WASHINGTON CAPITALS VS. NASHVILLE PREDATORS

CAPITALS WON SEASON SERIES, 1-0-0 • NASHVILLE 0-0-1

WASHINGTON	TOF	RS		C	APIT	ALS			,	ATTEND	GOA	LTEND	ERS						W	. GO	AL				
OCT 17, 2009		2					3 (SC))				18,277	SEMYON VAR	LAMO	/ / DA	AN E	LLIS	3		Al	LEX	OVE	CHK	IN	
																	_							_	
CAPITALS	GP	G	Α	Р	+/-	PIM	PP	SH C	3W	EN	S	%	PREDATORS	GP	G	Α	Р	+/- F	PIM	PP	SH	€W	EN	S	%
ALEX OVECHKIN	1	2	0	2	0	0	1	0	0	0	6	33.3	SHEA WEBER	1	1	0	1	1	0	0	0	0	0	3	33.3
MIKE KNUBLE	1	0	2	2	1	0	0	0	0	0	2	0.0	J.P. DUMONT	1	1	0	1	1	0	0	0	0	0	1	100.0
MIKE GREEN	1	0	1	1	0	2	0	0	0	0	3	0.0	PATRIC HORNQVIST	1	0	1	1	2	0	0	0	0	0	3	0.0
BRENDAN MORRISON	1	0	1	1	0	0	0	0	0	0	1	0.0	MARCEL GOC	1	0	1	1	0	0	0	0	0	0	1	0.0
JEFF SCHULTZ	1	0	0	0	-1	0	0	0	0	0	0	0.0	JASON ARNOTT	1	0	0	0	0	2	0	0	0	0	3	0.0
ERIC FEHR	1	0	0	0	0	0	0	0	0	0	1	0.0	CAL O'REILLY	1	0	0	0	1	0	0	0	0	0	1	0.0
ALEXANDER SEMIN	1	0	0	0	0	0	0	0	0	0	4	0.0	CODY FRANSON	1	0	0	0	0	0	0	0	0	0	1	0.0
KEITH AUCOIN	1	0	0	0	0	0	0	0	0	0	0	0.0	TEEMU LAAKSO	1	0	0	0	-1	0	0	0	0	0	0	0.0
MILAN JURCINA	1	0	0	0	0	0	0	0	0	0	2	0.0	KEVIN KLEIN	1	0	0	0	0	0	0	0	0	0	1	0.0
BROOKS LAICH	1	0	0	0	-1	2	0	0	0	0	5	0.0	RYAN SUTER	1	0	0	0	1	0	0	0	0	0	1	0.0
DAVID STECKEL	1	0	0	0	0	0	0	0	0	0	2	0.0	JOEL WARD	1	0	0	0	0	0	0	0	0	0	3	0.0
TYLER SLOAN	1	0	0	0	-1	0	0	0	0	0	1	0.0	JERRED SMITHSON	1	0	0	0	1	2	0	0	0	0	0	0.0
BRIAN POTHIER	1	0	0	0	-1	2	0	0	0	0	0	0.0	MARTIN ERAT	1	0	0	0	-1	0	0	0	0	0	2	0.0
QUINTIN LAING	1	0	0	0	0	0	0	0	0	0	3	0.0	DAVID LEGWAND	1	0	0	0	0	0	0	0	0	0	1	0.0
MATT BRADLEY	1	0	0	0	-1	0	0	0	0	0	2	0.0	FRANCIS BOUILLON	1	0	0	0	1	0	0	0	0	0	0	0.0
TOM POTI	1	0	0	0	1	0	0	0	0	0	1	0.0	STEVE SULLIVAN	1	0	0	0	0	0	0	0	0	0	2	0.0
CHRIS CLARK	1	0	0	0	-1	0	0	0	0	0	1	0.0	WADE BELAK	1	0	0	0	0	2	0	0	0	0	0	0.0
NICKLAS BACKSTROM	1 1	0	0	0	-1	2	0	0	0	0	1	0.0	COLIN WILSON	1	0	0	0	-1	0	0	0	0	0	1	0.0
GOALTENDER	GP	MIN	G	4	GAA	SC	o w	L	ОТ		SA	SV%	GOALTENDER	GP	MIN	G/	4	GAA	SC	W	L	ОТ	S	A	SV%
SEMYON VARLAMOV	1	64	:	2	1.85	(0 1	0	C) :	24	.917	DAN ELLIS	1	64	2	2	1.85	C	0	0	1	3	35	.943
POWER PLAY 1 -	3 (33	.3%)			PENA	LTY	KILLI	NG		4 -	- 4 (100%)	POWER PLAY	0 - 4	(0%)			PENAL	TY I	KILLI	NG		2 -	3 (6	6.7%)



New Jersey Devils

CLUB INFORMATION

Founded 1974-75 (Kansas City), 1976-77 (Colorado), 1982-83 (N.J.) CEO, President and General Manager Lou Lamoriello Assistant Coaches Mario Tremblay, Tommy Albelin Senior Vice President of Communications......Mike Levine Director of Communications...... Jeff Altstadter Assistant Director of Communications Pete Albietz 2008-09 Playoffs. E. Conf. quaterfinals (def. by CAR, 4-3) Prudential Center 165 Mulberry Street Newark, NJ 07102 973.757.6100 Fax: 973.757.6399 www.newjerseydevils.com

2009-10 MEETINGS

Oct. 12 at Washington - L, 2-3 so Nov. 4 at New Jersey - L, 2-3 Nov. 14 at New Jersey - L, 2-5 Dec. 26 at Washington - W, 4-1



ALL-TIME SERIES HISTORY

				TO	OTALS							Н	OME							A۷	VAY			
YEAR	GP	W	L	Т	ОТ	PTS	GF	GA	GP	W	L	Т	ОТ	PTS	GF	GA	GP	W	L	Т	ОТ	PTS	GF	GA
74-75	4	1	3	0	-	2	11	15	2	1	1	0	-	2	7	5	2	0	2	0	-	0	4	10
75-76	4	1	2	1	-	3	14	16	2	0	1	1	-	1	7	9	2	1	1	0	-	2	7	7
76-77	4	3	1	0	-	6	11	5	2	2	0	0	-	4	8	1	2	1	1	0	-	2	3	4
77-78	4	2	1	1	-	5	15	18	2	1	0	1	-	3	10	7	2	1	1	0	-	2	5	11
78-79	4	3	1	0	-	6	24	9	2	1	1	0	-	2	11	5	2	2	0	0	-	4	13	4
79-80	4	1	1	2	-	4	9	8	2	1	1	0	-	2	5	4	2	0	0	2	-	2	4	4
80-81	4	3	0	1	-	7	19	15	2	2	0	0	-	4	12	9	2	1	0	1	-	3	7	6
81-82	3	1	2	0	-	2	14	12	1	1	0	0	-	2	7	1	2	0	2	0	-	0	7	11
82-83	7	6	0	1	-	13	29	18	4	4	0	0	-	8	16	8	3	2	0	1	-	5	13	10
83-84	7	5	0	2	-	12	26	13	3	2	0	1	-	5	17	9	4	3	0	1	-	7	9	4
84-85	7	4	2	1	-	9	25	17	4	4	0	0	-	8	18	7	3	0	2	1	-	1	7	10
85-86	7	6	1	0	-	12	32	20	3	3	0	0	-	6	18	9	4	3	1	0	-	6	14	11
86-87	7	6	1	0	-	12	31	20	4	4	0	0	-	8	15	8	3	2	1	0	-	4	16	12
87-88	7	5	2	0	-	10	28	22	3	2	1	0	-	4	13	11	4	3	1	0	-	6	15	11
88-89	7	3	4	0	-	6	30	35	4	2	2	0	-	4	22	21	3	1	2	0	-	2	8	14
89-90	7	4	3	0	-	8	27	25	3	2	1	0	-	4	16	14	4	2	2	0	-	4	11	11
90-91	7	4	3	0	-	8	22	17	4	4	0	0	-	8	17	5	3	0	3	0	-	0	5	12
91-92	7	5	2	0	-	10	29	25	3	2	1	0	-	4	11	12	4	3	1	0	-	6	18	13
92-93	7	2	5	0	-	4	25	25	4	1	3	0	-	2	17	16	3	1	2	0	-	2	8	9
93-94	5	2	3	0	-	4	15	18	3	1	2	0	-	2	7	12	2	1	1	0	-	2	8	6
94-95	4	0	3	1	-	1	6	11	2	0	2	0	-	0	1	4	2	0	1	1	-	1	5	7
95-96	5	0	5	0	-	0	5	14	2	0	2	0	-	0	3	5	3	0	3	0	-	0	2	9
96-97	6	2	3	1	-	5	15	13	3	1	1	1	-	3	6	6	3	1	2	0	-	2	9	7
97-98	5	2	2	1	-	5	10	8	3	2	0	1	-	5	7	2	2	0	2	0	-	0	3	6
98-99	5	2	3	0	-	4	8	12	2	0	2	0	-	0	2	7	3	2	1	0	-	4	6	5
99-00	4	3	1	0	0	6	15	11	2	2	0	0	0	4	8	4	2	1	1	0	0	2	7	7
00-01	4	2	2	0	0	4	14	14	2	1	1	0	0	2	9	8	2	1	1	0	0	2	5	6
01-02	4	2	1	0	1	5	13	9	2	1	0	0	1	3	9	5	2	1	1	0	0	2	4	4
02-03	4	1	1	0	2	4	6	10	2	1	1	0	0	2	4	6	2	0	0	0	2	2	2	4
03-04	4	1	1	1	1	4	6	8	2	1	0	1	0	3	5	3	2	0	1	0	1	1	1	5
05-06	4	0	3	-	1	1	10	18	2	0	1	-	1	1	6	8	2	0	2	-	0	0	4	10
06-07	4	1	3	-	0	2	10	13	2	0	2	-	0	0	3	7	2	1	1	-	0	2	7	6
07-08	4	2	1	-	1	5	10	7	2	1	0	-	1	3	4	4	2	1	1	-	0	2	6	3
08-09	4	2	0	-	2	6	16	13	2	1	0	-	1	3	6	5	2	1	0	-	1	3	10	8
09-10	4	1	2	40	1	3	10	12	2	1	0	-	1	3	6	4	2	0	2	-	0	0	4	8
Totals	178	88	68	13	9	198	590	526	89	52	26	6	5	115	333	251	89	36	42	7	4	83	257	275

SERIES INFORMATION

All-Time Series (W-L-T-OT)
Current Streak
Last Washington Win
Last New Jersey Win
Last Tie
Last Overtime Game
Overtime Record
Last 10 Games (W-L-OT)
Longest Unbeaten Streak
Longest Winning Streak
Longest Winless Streak
Longest Losing Streak
Washington Shutouts (Last)
New Jersey Shutouts (Last)
Last Washington Hat Trick
Last New Jersey Hat Trick
Most Washington Goals
Most New Jersey Goals

WSH leads, 88-68-13-9 1 WSH win (12/26/09) 12/26/09 (4-1) 11/14/09 (5-2) 1/1/04 (2-2) 10/12/09 (L, 3-2 so) 4-13-7 4-2-4 17 (11/8/82-12/4/84) 8 (two times) 10 (2/15/95-11/12/96) 7 (4/12/95-11/12/96) 10 (2/29/08) 7 (12/4/03) M. Ridley (12/7/90) J. Madden (2/5/03) 9 (four times)

8 (10/28/77)

at Washington WSH leads, 52-26-6-5 1 WSH win (12/26/09) 12/26/09 (4-1) 10/12/09 (3-2 so) 1/1/04 (2-2) 10/12/09 (L, 3-2 so) 1-7-4 3-3-4 24 (3/18/80-3/1/88) 14 (3/28/84-3/1/88) 4 (two times) 4 (three times) 6 (3/20/98) 3 (12/1/98) M. Ridley (12/7/90) J. Madden (2/5/03) 9 (three times)

at New Jersey WSH trails, 36-42-7-4 2 NJ wins (11/4/09-11/14/09) 2/3/09 (5-2) 11/14/09 (5-2) 2/25/95 (3-3) 11/15/08 (L, 6-5 so) 3-6-3 3-6-1 8 (11/8/82-11/10/84) 4 (12/30/87-11/19/88) 7 (12/28/02-12/29/06) 7 (12/28/02-12/29/06) 4 (2/29/08) 4 (12/4/03) none P. Stastny (12/29/91) 9 (2/15/79) 8 (10/28/77)



New Jersey Devils

WASHINGTON CAPITALS VS. NEW JERSEY DEVILS

CAPITALS LOST SEASON SERIES, 1-2-1 • NEW JERSEY 3-1-0

NEW JERSEY		DEV	ILS			C	API	TALS				ATTEND	GOALT	END	ERS						W	. GO	AL		
NOV 4, 2009		3	3				2					13,498	MARTIN BRODEUR	/ SEI	NOVN	I VAI	RLA	MOV		NICI	KLAS	S BE	RGF	ORS	3
NOV 14, 2009		5	5				2					16,521	MARTIN BRODEUF	R / JC	SE T	HEC	DO	RE			ZACI	H PA	RISE	Ξ	
WASHINGTON		DEV	'ILS			C	API1	TALS				ATTEND	GOALT	END	ERS						W	. GO	AL		
OCT 12, 2009		3 (5	SO)				2					18,277	MARTIN BRODEUF	R / JC	OSE T	HEC	DO	RE	J	AMIE	LAN	IGE1	NBRU	JNN	ER
DEC 26, 2009		1					4					18,277	MICHAL NEUVIRTH	I / MA	ARTIN	I BR	ODE	UR		N	1ATT	BRA	ADLE	ΞY	
															_		_							_	
CAPITALS	GP	G	Α	Р	+/-	PIM	PP	SH	GW	ΕN	S	%	DEVILS	GP	G	Α	P			PP :				S	%
ALEX OVECHKIN	2	1	4	5	5	0	0	0	0	0	12	8.3	NICKLAS BERGFORS	4	2	3	5	0	0	2	0	1		13	15.4
MIKE GREEN	4	2	2	4	1	2	0	0	0	0	13	15.4	TRAVIS ZAJAC	4	0	4	4	0	0	0	0	0	0	8	0.0
MATHIEU PERREAULT	2	1	2	3	2	0	0	0	0	0	6	16.7	JAMIE LANGENBRUNNER	4	1	2	3	0	2	1	0	0	0	7	14.3
NICKLAS BACKSTROM	1 4	1	2	3	2	2	0	0	0	0	9	11.1	BRIAN ROLSTON	4	2	0	2	-2	0	0	0	0		13	15.4
TOMAS FLEISCHMANN	1 3	2	0	2	-3	0	1	0	0	0	3	66.7	ZACH PARISE	4	1	1	2	0	0	0	0	1		21	4.8
MATT BRADLEY	4	1	1	2	2	0	0	0	1	0	5	20.0	COLIN WHITE	4	1	1	2	3	0	0	0	0	0	1	100.0
MIKE KNUBLE	3	1	1	2	3	4	0	0	0	0	9	11.1	CORY MURPHY	2	1	1	2	-1	0	0	0	0	0	2	50.0
TYLER SLOAN	2	1	0	1	1	0	0	0	0	0	3	33.3	DAINIUS ZUBRUS	3	0	2	2	1	0	0	0	0	0	3	0.0
BROOKS LAICH	4	0	1	1	-3	0	0	0	0	0	9	0.0	ROB NIEDERMAYER	3	0	2	2	0	0	0	0	0	0	2	0.0
DAVID STECKEL	4	0	1	1	1	0	0	0	0	0	7	0.0	DAVID CLARKSON	3	1	0	1	-1	5	0	0	0	0	7	14.3
KARL ALZNER	1	0	1	1	1	0	0	0	0	0	2	0.0	MATT HALISCHUK	2	1	0	1	1	2	0	0	0	0	3	33.3
CHRIS CLARK	4		1	1	-1	10	0	0	0	0	5	0.0	ROD PELLEY	4	1	0	1	1	5	0	0	0	0	4	25.0
BRENDAN MORRISON	4		1	1	-2	4	0	0	0	0	6	0.0	ILKKA PIKKARAINEN	3	0	1	1	1	2	0	0	0	0	3	0.0
ALEXANDER SEMIN	4		1	1	-2	8	0	0	0	0	12	0.0	TIM SESTITO	1	0	1	1	0	0	0	0	0	0	0	0.0
MILAN JURCINA	3		0	0	1	2	0	0	0	0	6	0.0	ANDY GREENE	4	0	1	1	0	2	0	0	0	0	6	0.0
SHAONE MORRISONN			0	0	-1	4	0	0	0	0	1	0.0	JOHN ODUYA	2	0	0	0	-4	2	0	0	0	0	2	0.0
BRIAN POTHIER	2		0	0	-1	2	0	0	0	0	2	0.0	PAUL MARTIN	1	0	0	0	-2	0	0	0	0	0	0	0.0
JOHN ERSKINE	3		0	0	3	0	0	0	0	0	2	0.0	VLADIMIR ZHARKOV	1	0	0	0	1	0	0	0	0	0	1	0.0
QUINTIN LAING	4		0	0	1	0	0	0	0	0	5	0.0	ANDREW PETERS	2	0	0	0	0	0	0	0	0	0	1	0.0
TOM POTI	3		0	0	-3	0	0	0	0	0	3	0.0	DEAN MCAMMOND	1	0	0	0	-3	0	0	0	0	0	2	0.0
JEFF SCHULTZ	3		0	0	0	2	0	0	0	0	3	0.0	MIKE MOTTAU	4	0	0	0	3	0	0	0	0	0	6	0.0
ERIC FEHR	3		0	0	-1	0	0	0	0	0	7	0.0	PATRIK ELIAS	2	0	0	0	0	0	0	0	0	0	4	0.0
					-1	-				0			BRYCE SALVADOR	4	0	0	0	-1	4	0	0	0	0	0	0.0
BOYD GORDON	2	0	0	0	U	2	0	0	0	U	0	0.0	MARK FRASER	3	0	0	0	0	0	0	0	0	0	1	0.0
00417511050			_									O) (0)	JAY PANDOLFO	2	0	0	0	-2	0	0	0	0	0	3	0.0
GOALTENDER		MIN			GAA	SC			. 01		SA	SV%	P-L LETOURNEAU-LEBLOI	ND1	0	0	0	0	0	0	0	0	0	1	0.0
MICHAL NEUVIRTH	1			1	1.01	(1 (30	.967													
SEMYON VARLAMOV	1			3	3.07			0 1			32	.906	GOALTENDER	GP	MIN	G/	1	GAA	sc	w	L	ОТ	s	iΑ	SV%
JOSE THEODORE	2	125		7	3.36	()	0 1	1		52	.865	MARTIN BRODEUR	4	244	10)	2.45	() 3	1	0	13	30	.923
POWER PLAY 1 -	- 9 (1 ⁻	1.1%)			PENA	LTY	KILL	.ING	1	4 -	17 (8	32.4%)	POWER PLAY 3 - 1					PENA							8.9%)



New York Islanders

CLUB INFORMATION

Assistant Coaches Dean Chynoweth, Scott Allen Vice President of Communications Josh Bernstein Director of Communications......Seth Sylvan Nassau Veterans Memorial Coliseum 1255 Hempstead Turnpike Uniondale, NY 11553 516.501.6700 Fax: 516.501.6746 www.newyorkislanders.com

2009-10 MEETINGS

Oct. 24 at N.Y. Islanders - W, 3-2 ot Oct. 30 at Washington - L, 3-4 ot Nov. 11 at Washington - W, 5-4 so Jan. 26 at N.Y. Islanders - W, 7-2



ALL-TIME SERIES HISTORY

				TC	TALS							Н	OME							A۷	VAY			
YEAR	GP	W	L	Т	ОТ	PTS	GF	GA	GP	W	L	Т	ОТ	PTS	GF	GA	GP	W	L	Т	ОТ	PTS	GF	GA
74-75	4	0	4	0	-	0	3	22	2	0	2	0	-	0	0	12	2	0	2	0	-	0	3	10
75-76	4	0	4	0	-	0	8	22	2	0	2	0	-	0	2	9	2	0	2	0	-	0	6	13
76-77	4	0	1	3	-	3	8	9	2	0	0	2	-	2	4	4	2	0	1	1	-	1	4	5
77-78	4	0	4	0	-	0	3	19	2	0	2	0	-	0	0	10	2	0	2	0	-	0	3	9
78-79	4	1	3	0	-	2	11	18	2	1	1	0	-	2	8	8	2	0	2	0	-	0	3	10
79-80	4	2	2	0	-	4	13	9	2	2	0	0	-	4	10	2	2	0	2	0	-	0	3	7
80-81	4	0	4	0	-	0	10	17	2	0	2	0	-	0	5	7	2	0	2	0	-	0	5	10
81-82	8	0	7	1	-	1	20	39	4	0	3	1	-	1	8	14	4	0	4	0	-	0	12	25
82-83	7	2	4	1	-	5	20	32	3	1	1	1	-	3	7	11	4	1	3	0	-	2	13	21
83-84	7	3	4	0	-	6	27	28	4	2	2	0	-	4	22	15	3	1	2	0	-	2	5	13
84-85	7	4	3	0	-	8	27	26	3	2	1	0	-	4	10	10	4	2	2	0	-	4	17	16
85-86	7	4	3	0	-	8	30	26	4	2	2	0	-	4	16	15	3	2	1	0	-	4	14	11
86-87	7	3	2	2	-	8	18	23	3	1	0	2	-	4	7	6	4	2	2	0	-	4	11	17
87-88	7	2	4	1	-	5	24	26	4	1	2	1	-	3	15	15	3	1	2	0	-	2	9	11
88-89	7	4	3	0	-	8	29	27	3	3	0	0	-	6	14	10	4	1	3	0	-	2	15	17
89-90	7	3	4	0	-	6	24	25	4	2	2	0	-	4	14	13	3	1	2	0	-	2	10	12
90-91	7	7	0	0	-	14	30	17	3	3	0	0	-	6	12	9	4	4	0	0	-	8	18	8
91-92	7	4	2	1	-	9	28	24	4	2	1	1	-	5	16	11	3	2	1	0	-	4	12	13
92-93	7	4	3	0	-	8	23	18	3	0	3	0	-	0	6	11	4	4	0	0	-	8	17	7
93-94	5	1	3	1	-	3	12	17	3	1	1	1	-	3	8	7	2	0	2	0	-	0	4	10
94-95	4	4	0	0	-	8	20	14	2	2	0	0	-	4	11	7	2	2	0	0	-	4	9	7
95-96	5	4	1	0	-	8	21	14	2	2	0	0	-	4	10	8	3	2	1	0	-	4	11	6
96-97	5	1	4	0	-	2	7	14	3	1	2	0	-	2	6	6	2	0	2	0	-	0	1	8
97-98	6	5	0	1	-	11	20	9	3	2	0	1	-	5	10	5	3	3	0	0	-	6	10	4
98-99	4	4	0	0	-	8	16	8	2	2	0	0	-	4	9	4	2	2	0	0	-	4	7	4
99-00	4	4	0	0	0	8	15	10	2	2	0	0	0	4	8	5	2	2	0	0	0	4	7	5
00-01	4	3	0	1	0	7	13	7	2	1	0	1	0	3	5	4	2	2	0	0	0	4	8	3
01-02	4	2	1	1	0	5	16	14	2	2	0	0	0	4	7	4	2	0	1	1	0	1	9	10
02-03	4	4	0	0	0	8	12	5	2	2	0	0	0	4	7	3	2	2	0	0	0	4	5	2
03-04	4	2	2	0	0	4	14	10	2	1	1	0	0	2	10	6	2	1	1	0	0	2	4	4
05-06	4	1	3	-	0	2	11	17	2	1	1	-	0	2	8	7	2	0	2	-	0	0	3	10
06-07	4	1	3	-	0	2	6	16	2	1	1	-	0	2	3	7	2	0	2	-	0	0	3	9
07-08	4	1	1	-	2	4	8	12	2	0	1	-	1	1	4	8	2	1	0	-	1	3	4	4
08-09	4	4	0	-	0	8	17	10	2	2	0	-	0	4	10	5	2	2	0	-	0	4	7	5
09-10	4	3	0	-	1	7	18	12	2	1	0	-	1	3	8	8	2	2	0	-	0	4	10	4
Totals	182	87	79	13	3	190	582	616	91	45	33	11	2	103	300	286	91	42	46	2	1	87	282	330

SERIES INFORMATION

All-Time Series (W-L-T-OT) Current Streak Last Washington Win Last New York Win Last Tie Last Overtime Game Overtime Record Last 10 Games (W-L-OT) Longest Unbeaten Streak Longest Winning Streak Longest Winless Streak Longest Losing Streak Washington Shutouts (Last) New York Shutouts (Last) Last Washington Hat Trick Last New York Hat Trick Most Washington Goals Most New York Goals

Overall

WSH leads, 87-79-13-3 2 WSH wins (11/11/09-1/26/10) 1/26/10 (7-2) 10/30/09 (4-3 ot) 11/27/01 (5-5) 11/11/09 (W, 5-4 so) 11-7-8 22 (4/12/97-3/30/02) 11 (3/12/98-3/15/00) 19 (10/20/74-1/16/79) 9 (10/20/74-1/15/77) 6 (2/7/03) 11 (4/8/06) A. Oates (10/8/97) M. Czerkawski (11/27/01) 8 (1/1/92) 8 (four times)

at Washington WSH leads, 45-33-11-2

1 WSH win (11/11/09) 11/11/09 (5-4 so) 10/30/09 (4-3 ot) 10/21/00 (4-4) 11/11/09 (W, 5-4 so) 6-4-7 5-3-2 15 (4/12/97-10/9/03) 6 (11/24/00-10/9/03) 9 (10/24/74-11/17/78) 4 (10/20/74-2/22/76) 3 (2/7/03) 7 (3/2/97) P. Bondra (2/3/96) D. King (1/1/92) 8 (1/1/92) 8 (10/8/83)

at NY Islanders WSH trails, 42-46-2-1 4 WSH wins (12/16/08-1/26/10) 1/26/10 (7-2) 12/22/07 (3-2 ot) 11/27/01 (5-5) 10/24/09 (W, 3-2 ot) 5-3-1 5-4-1 10 (10/8/97-11/27/01) 9 (10/8/97-3/6/01) 19 (1/2/75-10/21/82) 13 (2/4/78-10/21/82) 3 (4/13/98) 4 (4/8/06) A. Oates (10/8/97) M. Czerkawski (11/27/01) 7 (three times) 8 (three times)



New York Islanders

WASHINGTON CAPITALS VS. NEW YORK ISLANDERS

CAPITALS WON SEASON SERIES, 3-0-1 • NY ISLANDERS 1-1-2

NEW YORK	IS	SLAN	DER	s		C	APIT	ALS				ATTEND	GOAL	TEND	ERS						W	. GO	AL		
OCT 24, 2009		2	!				3 (O	T)				11,541	JOSE THEODORE	/ DW	AYNE	RO	LOS	SON		Е	BROG	OKS	LAIC	Н	
JAN 26, 2010		2	:				7					12,549	JOSE THEODORE	/ DW	AYNE	RO	LOS	SON			MIKE	E KN	UBLI	E	
WASHINGTON	IS	SLAN	DER	S		C	APIT	ALS				ATTEND	GOAL	TEND	ERS						W	. GO	AL		
OCT 30, 2009		4 (C	OT)				3					18,277	DWAYNE ROLOSO	N/J	OSE	THE	ODO	DRE			MAR	K S1	REI	Т	
NOV 11, 2009		4					5 (S	O)				18,277	THEODORE, VARLAM	OV /	DWA	YNE	RO	LOSOI	V		CHR	IS C	LARI	K	
CAPITALS	GP	G	Α	Р	+/- F			SH (SW	EN	S	%	ISLANDERS	GP	G	Α	Р				SH G			S	%
MIKE GREEN	4	1	5	6	2	2	0	0	0	0	15	6.7	FRANS NIELSEN	4	2	2	4	3	0	0	0	0	0	7	28.6
TOMAS FLEISCHMANN	3	3	2	5	0	4	2	0	0	0	7	42.9	MARK STREIT	4	2	2	4	1	4	0	0	1	0	15	13.3
ALEXANDER SEMIN	3	4	0	4	3	2	1	0	0	0	18	22.2	SEAN BERGENHEIM	4	1	2	3	3	2	0	0	0	0	9	11.1
BROOKS LAICH	4	2	1	3	4	0	0	0	1	0	15	13.3	JOHN TAVARES	4	0	3	3	0	0	0	0	0	0	11	0.0
ERIC FEHR	3	1	2	3	4	0	0	0	0	0	2	50.0	KYLE OKPOSO	3	2	0	2	2	4	0	0	0	0	12	16.7
BRENDAN MORRISON	4	1	2	3	4	4	0	0	0	0	4	25.0	ROB SCHREMP	2	1	1	2	0	0	1	0	0	0	6	16.7
MIKE KNUBLE	4	1	2	3	-2	2	1	0	1	0	6	16.7	RADEK MARTINEK	2	1	1	2	2	2	0	1	0	0	1	100.0
NICKLAS BACKSTROM	4	0	3	3	-4	0	0	0	0	0	13	0.0	TRENT HUNTER	2	1	1	2	0	0	1	0	0	0	2	50.0
KEITH AUCOIN	2	1	1	2	0	0	0	0	0	0	1	100.0	MATT MOULSON	4	1	0	1	0	0	0	0	0	0	7	14.3
JASON CHIMERA	1	1	1	2	3	0	0	0	0	0	2	50.0	JEFF TAMBELLINI	3	1	0	1	-1	0	0	0	0	0	7	14.3
JOHN ERSKINE	2	1	1	2	3	0	0	0	0	0	3	33.3	BLAKE COMEAU	2	0	1	1	-3	2	0	0	0	0	1	0.0
ALEX OVECHKIN	3	1	1	2	-2	2	1	0	0	0	19	5.3	BRUNO GERVAIS	4	0	1	1	-3	0	0	0	0	0	4	0.0
CHRIS CLARK	3	0	2	2	-1	2	0	0	0	0	4	0.0	ANDY SUTTON	4	0	1	1	0	2	0	0	0	0	1	0.0
SHAONE MORRISONN	4	0	1	1	-2	4	0	0	0	0	1	0.0	DOUG WEIGHT	2	0	1	1	-3	0	0	0	0	0	2	0.0
JEFF SCHULTZ	3	0	1	1	3	0	0	0	0	0	3	0.0	BRENDAN WITT	3	0	1	1	0	0	0	0	0	0	3	0.0
MILAN JURCINA	3	0	0	0	-3	2	0	0	0	0	6	0.0	JOSH BAILEY	4	0	1	1	-2	2	0	0	0	0	5	0.0
DAVID STECKEL	4	0	0	0	0	2	0	0	0	0	5	0.0	NATE THOMPSON	3	0	0	0	-2	2	0	0	0	0	4	0.0
KARL ALZNER	1	0	0	0	0	0	0	0	0	0	0	0.0	TIM JACKMAN	3	0	0	0	1	4	0	0	0	0	6	0.0
BOYD GORDON	1	0	0	0	-1	0	0	0	0	0	1	0.0	ANDREW MACDONALD) 1	0	0	0	0	2	0	0	0	0	2	0.0
BRIAN POTHIER	3	0	0	0	0	0	0	0	0	0	4	0.0	FREDDY MEYER	2	0	0	0	-3	0	0	0	0	0	1	0.0
ALEXANDRE GIROUX	1	0	0	0	0	0	0	0	0	0	0	0.0	JON SIM	4	0	0	0	-2	2	0	0	0	0	8	0.0
MATHIEU PERREAULT	1	0	0	0	1	0	0	0	0	0	0	0.0	RICHARD PARK	4	0	0	0	-3	0	0	0	0	0	6	0.0
QUINTIN LAING	2	0	0	0	0	0	0	0	0	0	1	0.0	JACK HILLEN	4	0	0	0	-1	0	0	0	0	0	2	0.0
MATT BRADLEY	4	0	0	0	-3	0	0	0	0	0	5	0.0		-				•	•	•				_	
TOM POTI	4	0	0	0	2	0	0	0	0	0	3	0.0	GOALTENDER	GP	MIN	G/	Δ.	GAA	so	w	L	ОТ	S	A	SV%
TYLER SLOAN	1	0	0	0	-1	0	0	0	0	0	0	0.0	DWAYNE ROLOSON	4	206	14		4.06	0		1	2			.880
TTEEN GLOAN	'	U	U	U	-1	U	U	U	U	U	U	0.0	RICK DIPIETRO	1	39			4.52	0					21	.857
GOALTENDED	GOALTENDER GP MIN) W	/ L	ОТ	- ,	SA	SV%	MON DII ILINO	'	00	`		7.02	Ü	. 0	. 0	U		• •	.001
JOSE THEODORE	4	168	G A		GAA 3.92	SC					85	.871	POWER PLAY 2 - 1	3 (15	4%)			PENAL	TV I	(NG	1	0 - 1	5 (6	6.7%)
SEMYON VARLAMOV			,										TOWERTERS Z-1	LINAL		VILLI	. 10	'	J - I	J (U	J. 1 70)				
	1	57 20	(1.04	1					26	.962													
MICHAL NEUVIRTH	MICHAL NEUVIRTH 1 20							0) C	,	11	.000													
POWER PLAY 5 - 1			PENAI	LTY I	KILLI	ING	1	11 - 1	13 (8	34.6%)															



New York Rangers

CLUB INFORMATION

Home Arena Madison Square Garden (18,200) Head Coach John Tortorella Assistant Coaches Benoit Allaire, Mike Sullivan Director of Public Relations Brendan McIntyre Public Relations Coordinator Dino Ticinelli 2008-09 Playoffs. E. Conf. quarterfinals (def. by WSH, 4-3) Madison Square Garden Two Pennsylvania Plaza New York, NY 10121 212.465.6486 Fax: 212.465.6494 www.newyorkrangers.com

2009-10 MEETINGS

Oct. 8 at Washington- L, 3-4 Nov. 17 at N.Y. Rangers - W, 4-2 Feb. 4 at N.Y. Rangers - W, 6-5 March 6 at Washington - W, 2-0



ALL-TIME SERIES HISTORY

				TC	OTALS							Н	OME							ΑV	VAY			
YEAR	GP	W	L	Т	ОТ	PTS	GF	GA	GP	W	L	Т	ОТ	PTS	GF	GA	GP	W	L	Т	ОТ	PTS	GF	GA
74-75	4	1	2	1	-	3	19	23	2	1	0	1	-	3	13	10	2	0	2	0	-	0	6	13
75-76	4	2	2	0	-	4	18	23	2	2	0	0	-	4	12	7	2	0	2	0	-	0	6	16
76-77	4	2	2	0	-	4	17	16	2	1	1	0	-	2	9	7	2	1	1	0	-	2	8	9
77-78	4	0	2	2	-	2	14	27	2	0	1	1	-	1	7	14	2	0	1	1	-	1	7	13
78-79	4	1	1	2	-	4	17	18	2	1	0	1	-	3	7	3	2	0	1	1	-	1	10	15
79-80	4	2	2	0	-	4	15	18	2	1	1	0	-	2	8	10	2	1	1	0	-	2	7	8
80-81	4	2	2	0	-	4	21	17	2	2	0	0	-	4	15	5	2	0	2	0	-	0	6	12
81-82	8	2	3	3	-	7	28	30	4	0	3	1	-	1	12	16	4	2	0	2	-	6	16	14
82-83	7	3	3	1	-	7	26	28	3	1	1	1	-	3	9	11	4	2	2	0	-	4	17	17
83-84	7	3	3	1	-	7	26	23	4	3	0	1	-	7	17	8	3	0	3	0	-	0	9	15
84-85	7	5	2	0	-	10	32	21	3	2	1	0	-	4	16	9	4	3	1	0	-	6	16	12
85-86	7	3	3	1	-	7	24	21	4	2	1	1	-	5	13	9	3	1	2	0	-	2	11	12
86-87	7	3	4	0	-	6	27	27	3	1	2	0	-	2	12	11	4	2	2	0	-	4	15	16
87-88	7	5	2	0	-	10	31	23	4	2	2	0	-	4	14	14	3	3	0	0	-	6	17	9
88-89	7	2	3	2	-	6	15	25	3	1	1	1	-	3	7	8	4	1	2	1	-	3	8	17
89-90	7	4	3	0	-	8	21	20	4	3	1	0	-	6	15	13	3	1	2	0	-	2	6	7
90-91	7	2	4	1	-	5	23	28	3	1	2	0	-	2	8	12	4	1	2	1	-	3	15	16
91-92	7	5	2	0	-	10	35	24	4	2	2	0	-	4	20	16	3	3	0	0	-	6	15	8
92-93	9	5	4	0	-	10	32	28	5	3	2	0	-	6	18	17	4	2	2	0	-	4	14	11
93-94	6	1	5	0	-	2	12	19	3	0	3	0	-	0	5	10	3	1	2	0	-	2	7	9
94-95	4	2	2	0	-	4	16	13	2	2	0	0	-	4	8	3	2	0	2	0	-	0	8	10
95-96	6	3	2	1	-	7	17	19	3	1	1	1	-	3	8	12	3	2	1	0	-	4	9	7
96-97	5	3	2	0	-	6	13	12	3	2	1	0	-	4	8	7	2	1	1	0	-	2	5	5
97-98	5	3	1	1	-	7	15	11	2	1	1	0	-	2	5	4	3	2	0	1	-	5	10	7
98-99	5	2	2	1	-	5	12	11	3	1	2	0	-	2	8	9	2	1	0	1	-	3	4	2
99-00	4	3	0	0	1	7	15	9	2	1	0	0	1	3	8	6	2	2	0	0	0	4	7	3
00-01	4	1	3	0	0	2	13	17	2	1	1	0	0	2	8	8	2	0	2	0	0	0	5	9
01-02	4	3	1	0	0	6	19	12	2	2	0	0	0	4	11	4	2	1	1	0	0	2	8	8
02-03	4	2	0	1	1	6	12	7	2	1	0	0	1	3	8	4	2	1	0	1	0	3	4	3
03-04	4	2	1	0	1	5	10	10	2	1	0	0	1	3	6	6	2	1	1	0	0	2	4	4
05-06	4	2	1	-	1	5	14	11	2	2	0	-	0	4	8	3	2	0	1	-	1	1	6	8
06-07	4	1	3	-	0	2	8	15	2	1	1	-	0	2	5	6	2	0	2	-	0	0	3	9
07-08	4	2	2	-	0	4	9	11	2	2	0	-	0	4	8	6	2	0	2	-	0	0	1	5
08-09	4	3	0	-	1	7	14	11	2	2	0	-	0	4	5	2	2	1	0	-	1	3	9	9
09-10	4	3	1	-	0	6	15	11	2	1	1	-	0	2	5	4	2	2	0	-	0	4	10	7
Totals	186	88	75	18	5	199	655	639	94	50	32	9	3	112	346	294	92	38	43	9	2	87	309	345

SERIES INFORMATION

All-Time Series (W-L-T-OT) Current Streak Last Washington Win Last New York Win Last Tie Last Overtime Game Overtime Record Last 10 Games (W-L-OT) Longest Unbeaten Streak Longest Winning Streak Longest Winless Streak Longest Losing Streak Washington Shutouts (Last) New York Shutouts (Last) Last Washington Hat Trick Last New York Hat Trick Most Washington Goals

Most New York Goals

WSH leads, 88-75-18-5 3 WSH wins (11/17/09-3/6/10) 3/6/10 (2-0) 10/8/09 (4-3) 1/4/03 (2-2) 2/11/09 (L, 5-4 so) 8-1-1 6 (12/23/88-12/23/89) 5 (two times) 5 (two times) 4 (three times) 6 (3/6/10) 6 (11/1/07) P. Bondra (3/9/01) M. Messier (12/13/91)

8 (four times)

11 (two times)

at Washington WSH leads, 50-32-9-3

1 WSH win (3/6/10) 3/6/10 (2-0) 10/8/09 (4-3) 1/5/96 (4-4) 2/10/08 (W, 3-2) 3-4-4 8-2-0

5 (4/3/83-3/3/84) 4 (12/12/07-1/3/09) 6 (11/7/81-1/1/83) 3 (two times) 5 (3/6/10) 4 (12/23/93) P. Bondra (3/9/01)

M. Messier (12/13/91) 8 (three times) 11 (3/24/78)

at NY Rangers WSH trails, 38-43-9-2 2 WSH wins (11/17/09-2/4/10) 2/4/10 (6-5) 2/11/09 (5-4 so) 1/4/03 (2-2) 2/11/09 (L, 5-4 so) 5-2-5 3-5-2 7 (12/2/97-3/23/00) 4 (4/1/87-3/16/88) 7 (3/5/04-11/1/07) 7 (3/5/04-11/1/07) 1 (4/14/93) 2 (11/1/07) P. Bondra (1/8/98)

8 (3/16/88) 11 (2/18/76)

J. Mullen (10/19/88)



New York Rangers

WASHINGTON CAPITALS VS. NEW YORK RANGERS

CAPITALS WON SEASON SERIES, 3-1-0 • NY RANGERS 1-3-0

NEW YORK	F	RANG	ERS	6		C	APIT/	ALS				ATTEND	GOALT	END	ERS						W	. GO	AL		
NOV 17, 2009		2					4					18,200	SEMYON VARLAMOV	′ / HE	ENRIK	(LU	NDO	QVIST		N	IATT	BRA	ADLE	Υ	
FEB 4, 2010		5					6					18,200	JOSE THEODORE /	HEN	IRIK I	LUN	DQ\	/IST		NICK	LAS	BAC	CKST	ROI	M
WASHINGTON	F	RANG	ERS	3		C	APIT/	ALS			1	ATTEND	GOALT	END	ERS						W	GO	AL		
OCT 8, 2009		4					3					18,277	HENRIK LUNDQVIS	T/J	OSE	THE	ODO	ORE		MA	RIA	N GA	ΑВО	RIK	
MAR 6, 2010		0					2					18,277	JOSE THEODO	RE /	ALE	X AL	LD				ER	C FE	EHR		
CAPITALS	GP	G	Α	Р	+/- F	PIM	PP :	SH G	SW E	EΝ	s	%	RANGERS	GP	G	Α	P	+/- F	PIM	PP :	SH C	₩	EN	s	%
NICKLAS BACKSTROM	4	3	4	7	1	4	2	0	1	0	14	21.4	MARIAN GABORIK	4	4	2	6	1	2	2	0	1	0	17	23.5
ALEX OVECHKIN	4	3	1	4	-1	0	2	0	0	0	22	13.6	VINNY PROSPAL	4	2	3	5	2	0	1	0	0	0	9	22.2
TOMAS FLEISCHMANN	3	0	4	4	1	4	0	0	0	0	1	0.0	RYAN CALLAHAN	4	2	1	3	-2	2	1	0	0	0	12	16.7
ALEXANDER SEMIN	3	1	2	3	1	2	0	0	0	0	11	9.1	OLLI JOKINEN	2	1	1	2	-1	6	1	0	0	0	10	10.0
BROOKS LAICH	4	1	2	3	3	0	1	0	0	0	3	33.3	MARC STAAL	4	0	2	2	2	2	0	0	0	0	1	0.0
BRIAN POTHIER	3	1	1	2	3	2	0	0	0	1	4	25.0	MICHAEL DEL ZOTTO	4	0	2	2	-2	2	0	0	0	0	6	0.0
MATT BRADLEY	4	1	1	2	3	7	0	0	1	0	4	25.0	ARTEM ANISIMOV	4	0	2	2	-1	0	0	0	0	0	4	0.0
MIKE KNUBLE	3	1	1	2	1	2	0	0	0	0	3	33.3	BRANDON DUBINSKY	3	1	0	1	-1	6	1	0	0	0	10	10.0
MIKE GREEN	3	0	2	2	1	2	0	0	0	0	10	0.0	ALES KOTALIK	2	1	0	1	0	4	0	0	0	0	3	33.3
BOYD GORDON	2	1	0	1	0	2	0	0	0	0	1	100.0	ENVER LISIN	3	0	1	1	0	0	0	0	0	0	3	0.0
ERIC BELANGER	1	1	0	1	1	2	0	0	0	0	2	50.0	PIERRE PARENTEAU	1	0	1	1	0	0	0	0	0	0	0	0.0
TOM POTI	4	1	0	1	-1	2	1	0	0	0	4	25.0	SEAN AVERY	3	0	1	1	-2	4	0	0	0	0	3	0.0
ERIC FEHR	3	1	0	1	0	0	1	0	1	0	6	16.7	MATT GILROY	4	0	1	1	-3	0	0	0	0	0	5	0.0
DAVID STECKEL	4	0	1	1	0	0	0	0	0	0	5	0.0	DAN GIRARDI	4	0	1	1	3	6	0	0	0	0	5	0.0
JOE CORVO	1	0	1	1	0	0	0	0	0	0	0	0.0	BRIAN BOYLE	4	0	0	0	-2	0	0	0	0	0	3	0.0
TYLER SLOAN	2	0	1	1	1	0	0	0	0	0	2	0.0	CHRISTOPHER HIGGINS	S 2	0	0	0	-3	2	0	0	0	0	8	0.0
JAY BEAGLE	1	0	1	1	1	0	0	0	0	0	1	0.0	AARON VOROS	2	0	0	0	0	9	0	0	0	0	2	0.0
CHRIS CLARK	2	0	1	1	-2	0	0	0	0	0	2	0.0	JODY SHELLEY	1	0	0	0	0	0	0	0	0	0	1	0.0
JOHN CARLSON	1	0	0	0	1	0	0	0	0	0	1	0.0	BRANDON PRUST	2	0	0	0	-1	0	0	0	0	0	1	0.0
SHAONE MORRISONN	4	0	0	0	1	2	0	0	0	0	1	0.0	ERIK CHRISTENSEN	2	0	0	0	1	2	0	0	0	0	1	0.0
SCOTT WALKER	1	0	0	0	0	0	0	0	0	0	0	0.0	MICHAL ROZSIVAL	4	0	0	0	-2	4	0	0	0	0	1	0.0
JOHN ERSKINE	3	0	0	0	2	2	0	0	0	0	3	0.0	WADE REDDEN	4	0	0	0	-3	0	0	0	0	0	5	0.0
JASON CHIMERA	2	0	0	0	0	2	0	0	0	0	5	0.0	CHRIS DRURY	3	0	0	0	-2	4	0	0	0	0	6	0.0
QUINTIN LAING	2	0	0	0	-1	0	0	0	0	0	1	0.0	DONALD BRASHEAR	2	0	0	0	-1	2	0	0	0	0	1	0.0
MATHIEU PERREAULT	1	0	0	0	0	0	0	0	0	0	1	0.0													
BRENDAN MORRISON	3	0	0	0	0	2	0	0	0	0	6	0.0	GOALTENDER	GP	MIN	G/	١.	GAA	SC	w	L	ОТ		A	SV%
JEFF SCHULTZ	4	0	0	0	0	2	0	0	0	0	1	0.0	HENRIK LUNDQVIST	3	177	12	2	4.05	() 1	2	0		35	.859
													ALEX AULD	1	59	2	2	2.03	(0	1	0		28	.929
GOALTENDER	GP	MIN	G/	4	GAA	so	w	L	от	5	SA	SV%													
JOSE THEODORE	3	177	(9	3.03	1	2	1	0		97	.907	POWER PLAY 6 - 17		-	PENA	LTY I	KILLII	NG	1	9 - 2	6 (7	3.1%)		
SEMYON VARLAMOV	1	59	2	2	2.00	C) 1	0	0		20	.900													
ı																									
POWER PLAY 7 - 2	ı	PENAL	TY I	KILLII	NG	11	1 - 1	17 (6	64.7%)																



Ottawa Senators

CLUB INFORMATION

Stanley Cups none General Manager Bryan Murray

Scotiabank Place 1000 Palladium Drive Kanata, Ont. K2V 1A5 613 599 0250 Fax: 613.599.0358 www.ottawasenators.com

2009-10 MEETINGS

Nov. 23 at Ottawa - L, 3-4 ot Jan. 7 at Washington - W, 5-2 Feb. 11 at Ottawa - L, 5-6 March 30 at Washington - L, 4-5 ot



ALL-TIME SERIES HISTORY

				то	TALS							Н	OME							A۷	VAY			
YEAR	GP	W	L	Т	ОТ	PTS	GF	GA	GP	W	L	Т	OT	PTS	GF	GA	GP	W	L	Т	OT	PTS	GF	GA
92-93	4	4	0	0	-	8	21	13	2	2	0	0	-	4	11	5	2	2	0	0	-	4	10	8
93-94	4	3	1	0	-	6	30	13	2	2	0	0	-	4	19	6	2	1	1	0	-	2	11	7
94-95	3	1	0	2	-	4	8	7	2	1	0	1	-	3	3	2	1	0	0	1	-	1	5	5
95-96	4	4	0	0	-	8	19	6	2	2	0	0	-	4	11	1	2	2	0	0	-	4	8	5
96-97	4	0	4	0	-	0	3	17	2	0	2	0	-	0	2	8	2	0	2	0	-	0	1	9
97-98	4	1	3	0	-	2	5	10	2	1	1	0	-	2	4	3	2	0	2	0	-	0	1	7
98-99	4	1	3	0	-	2	13	15	2	0	2	0	-	0	4	8	2	1	1	0	-	2	9	7
99-00	4	3	1	0	0	6	9	9	2	2	0	0	0	4	5	2	2	1	1	0	0	2	4	7
00-01	4	2	1	1	0	5	16	12	2	1	0	1	0	3	7	6	2	1	1	0	0	2	9	6
01-02	4	1	2	1	0	3	9	17	2	0	1	1	0	1	5	11	2	1	1	0	0	2	4	6
02-03	4	1	3	0	0	2	8	18	2	0	2	0	0	0	3	11	2	1	1	0	0	2	5	7
03-04	4	0	3	1	0	1	5	15	2	0	1	1	0	1	2	5	2	0	2	0	0	0	3	10
05-06	4	1	3	-	0	2	5	15	2	0	2	-	0	0	3	8	2	1	1	-	0	2	2	7
06-07	4	2	2	-	0	4	14	13	2	2	0	-	0	4	10	5	2	0	2	-	0	0	4	8
07-08	4	4	0	-	0	8	22	12	2	2	0	-	0	4	10	5	2	2	0	-	0	4	12	7
08-09	4	2	1	-	1	5	15	10	2	2	0	-	0	4	12	5	2	0	1	-	1	1	3	5
09-10	4	1	1	-	2	4	17	17	2	1	0	-	1	3	9	7	2	0	1	-	1	1	8	10
Totals	67	31	28	5	3	70	219	219	34	18	11	4	1	41	120	98	33	13	17	1	2	29	99	121

SERIES INFORMATION

All-Time Series (W-L-T-OT) Current Streak Last Washington Win Last Ottawa Win Last Tie Last Overtime Game Overtime Record Last 10 Games (W-L-OT) Longest Unbeaten Streak Longest Winning Streak Longest Winless Streak Longest Losing Streak Washington Shutouts (Last) Ottawa Shutouts (Last) Last Washington Hat Trick Last Ottawa Hat Trick Most Washington Goals Most Ottawa Goals

Overall

WSH leads, 31-28-5-1 2 OTT wins (2/11/10-3/30/10) 1/7/10 (5-2) 3/30/10 (5-4 ot) 2/17/04 (1-1) 3/30/10 (L, 5-4 ot) 2-3-5 5-2-3 8 (4/9/94-4/6/96)

8 (4/3/03-3/12/06) 6 (11/27/96-12/27/97) 5 (4/1/06) 5 (4/5/02) A. Semin (2/11/10) M. Fisher (12/29/07) 11 (12/17/93) 11 (11/13/01)

6 (10/16/92-12/17/93)

at Washington

WSH leads, 18-11-4-1 1 OTT win (3/30/10) 1/7/10 (5-2) 3/30/10 (5-4 ot) 2/17/04 (1-1) 3/30/10 (L, 5-4 ot) 1-1-4

7-2-1 8 (10/16/92-3/29/96) 7 (11/6/06-1/7/10) 8 (11/1/01-3/12/04) 3 (two times) 4 (4/5/02) 2 (4/5/02) A. Ovechkin (2/1/09)

D. Alfredsson (11/13/01) 11 (12/17/93) 11 (11/13/01)

at Ottawa WSH trails, 13-17-1-2 4 OTT wins (11/4/08-2/11/10) 12/29/07 (8-6) 2/11/10 (6-5) 2/23/95 (5-5) 11/23/09 (L, 4-3 ot) 1-2-1 3-5-2 3 (two times) 3 (12/7/92-12/4/93) 4 (two times) 4 (two times) 1 (4/1/06) 3 (4/4/00) A. Semin (2/11/10) M. Fisher (12/29/07) 8 (two times)

7 (3/2/06)



Ottawa Senators

WASHINGTON CAPITALS VS. OTTAWA SENATORS

CAPITALS LOST SEASON SERIES, 1-1-2 • OTTAWA 3-1-0

OTTAWA	5	SENA	ΓOR	S		C/	APIT	ALS				ATTEND	GOALT	END	ERS						W.	GO	AL		
NOV 23, 2009		4 (C	OT)				3					16,210	BRIAN ELLIOTT / S	SEMY	ON V	/ARL	.AM	OV		1	MIKE	FIS	HEF	3	
FEB 11, 2010		6					5					19,682	BRIAN ELLIOTT / S	SEMY	ON V	/ARL	.AM	OV		AL	EXE	I KO	VAL	EV	
WASHINGTON		SENA	rop:	2		C/	\ DIT	ALS				ATTEND	GOALT	END	FDS						w	GO	ΔI		
JAN 7, 2010	•	2		,		O,	5	ALO			,	18,277	JOSE THEODORE			LEC	ΙΔΙ	DE		NICK				rp∩i	M
MAR 30, 2010		5 (C					4					18,277	BRIAN ELLIOTT									I KO			vi
WAI 30, 2010		3 (0	,,,				7					10,277	DIVIAN ELLIOTT	300		LOD	OI	_		AL	LAL	.1100	, v AL	L V	
CAPITALS	GP	G	Α	Р	+/- F	PIM	PP	SH	GW	EN	s	%	SENATORS	GP	G	Α	Р	+/-	PIM	PP S	SH C	SW	EN	s	%
ALEXANDER SEMIN	3	5	1	6	1	2	1	0	0	0	17	29.4	JASON SPEZZA	3	3	4	7	-3	0	2	0	0	0	10	30.0
ALEX OVECHKIN	4	1	5	6	5	6	0	0	0	0	19	5.3	FILIP KUBA	3	0	6	6	-3	0	0	0	0	0	4	0.0
MIKE GREEN	4	1	4	5	3	2	0	0	0	0	11	9.1	DANIEL ALFREDSSON	3	1	4	5	-1	0	1	0	0	0	10	10.0
NICKLAS BACKSTROM	4	2	2	4	2	2	0	0	1	0	10	20.0	ALEXEI KOVALEV	3	2	2	4	-4	2	2	0	2	0	9	22.2
BRENDAN MORRISON	3	1	1	2	5	4	0	0	0	0	4	25.0	MILAN MICHALEK	3	1	3	4	-2	0	0	0	0	0	5	20.0
JEFF SCHULTZ	4	1	1	2	2	0	0	0	0	0	3	33.3	CHRIS PHILLIPS	4	2	1	3	-1	0	0	0	0	0	7	28.6
BROOKS LAICH	3	0	2	2	1	0	0	0	0	0	1	0.0	PETER REGIN	4	2	1	3	4	2	0	0	0	0	7	28.6
TOM POTI	2	0	2	2	2	2	0	0	0	0	1	0.0	CHRIS NEIL	4	2	0	2	1	2	0	0	0	0	6	33.3
MATT BRADLEY	4	0	2	2	1	2	0	0	0	0	7	0.0	MIKE FISHER	4	1	1	2	-2	4	0	0	1	0	15	6.7
ERIC FEHR	4	0	2	2	1	0	0	0	0	0	7	0.0	ALEXANDRE PICARD	3	1	1	2	0	0	1	0	0	0	5	20.0
TOMAS FLEISCHMANN	4	1	0	1	-2	0	0	0	0	0	4	25.0	ERIK KARLSSON	2	0	2	2	-1	4	0	0	0	0	5	0.0
BOYD GORDON	2	1	0	1	0	0	0	0	0	0	4	25.0	JESSE WINCHESTER	4	0	2	2	0	0	0	0	0	0	5	0.0
MIKE KNUBLE	3	1	0	1	3	0	0	0	0	0	3	33.3	JONATHAN CHEECHOO	3	1	0	1	-2	0	0	0	0	0	9	11.1
CHRIS CLARK	1	1	0	1	1	2	0	0	0	0	2	50.0	CHRIS CAMPOLI	3	1	0	1	1	0	0	0	0	0	3	33.3
JAY BEAGLE	1	1	0	1	-1	0	0	0	0	0	1	100.0	MATT CULLEN	1	0	1	1	-1	0	0	0	0	0	2	0.0
MATHIEU PERREAULT	2	1	0	1	1	2	0	0	0	0	2	50.0	SHEAN DONOVAN	1	0	1	1	0	0	0	0	0	0	0	0.0
DAVID STECKEL	4	0	1	1	0	0	0	0	0	0	3	0.0	NICK FOLIGNO	3	0	1	1	0	4	0	0	0	0	4	0.0
SHAONE MORRISONN	2	0	1	1	0	0	0	0	0	0	0	0.0	RYAN SHANNON	3	0	1	1	-1	0	0	0	0	0	4	0.0
BRIAN POTHIER	3	0	1	1	0	0	0	0	0	0	4	0.0	CHRIS KELLY	4	0	0	0	-4	4	0	0	0	0	3	0.0
JASON CHIMERA	2	0	1	1	1	0	0	0	0	0	2	0.0	ZACK SMITH	1	0	0	0	0	0	0	0	0	0	0	0.0
CHRIS BOURQUE	1	0	0	0	-2	0	0	0	0	0	1	0.0	MATT CARKNER	4	0	0	0	1	0	0	0	0	0	3	0.0
TYLER SLOAN	2	0	0	0	2	0	0	0	0	0	1	0.0	ANDY SUTTON	1	0	0	0	-2	0	0	0	0	0	1	0.0
JOHN ERSKINE	3	0	0	0	1	2	0	0	0	0	2	0.0	JARKKO RUUTU	4	0	0	0	-1	2	0	0	0	0	2	0.0
JOHN CARLSON	2	0	0	0	1	0	0	0	0	0	0	0.0	ANTON VOLCHENKOV	2	0	0	0	-3	0	0	0	0	0	4	0.0
ANDREW GORDON	1	0	0	0	-1	0	0	0	0	0	0	0.0	BRIAN LEE	2	0	0	0	-2	0	0	0	0	0	1	0.0
QUINTIN LAING	1	0	0	0	0	0	0	0	0	0	0	0.0													
JOE CORVO	1	0	0	0	0	0	0	0	0	0	0	0.0	GOALTENDER	GP	MIN	G/	4	GAA	SO	W	L	ОТ		SA	SV%
ERIC BELANGER	1	0	0	0	0	0	0	0	0	0	2	0.0	BRIAN ELLIOTT	3	185	12	2	3.88	0	3	0	0		73	.836
KARL ALZNER	1	0	0	0	-1	0	0	0	0	0	0	0.0	PASCAL LECLAIRE	1	60	Ę	5	5.00	C	0	1	0) ;	38	.868
GOALTENDER	GP	MIN	G/	١	GAA	so	· W	/ L	. 0	г :	SA	SV%	POWER PLAY 6 -	12 (50%)		ı	PENA	LTY I	KILLII	NG	1	2 - 1	13 (9	2.3%)
JOSE THEODORE		124	7		3.37	0		I (59	.881													•
SEMYON VARLAMOV									1 '		65	.846													
POWER PLAY 1 -		ı	PENAL	_TY ŀ	KILL	ING		6	- 12	(50%)															



Philadelphia Flyers

CLUB INFORMATION

General Manager Paul Holmgren Assistant Coaches Kevin McCarthy, Joe Mullen, Craig Berube Senior Director of Communications Zack Hill Manager of Communications and New Media......Kevin Kurz 2008-09 Playoffs. E. Conf. quarterfinals (def. by PIT, 4-2)

Wachovia Center 3601 South Broad Street Philadelphia, PA 19148 215 465 4500 Fax: 215.389.9403 www.philadelphiaflyers.com

2009-10 MEETINGS

Oct. 6 at Philadelphia - L, 5-6 ot Oct. 27 at Washington - W, 4-2 Dec. 5 at Philadelphia - W, 8-2 Jan. 17 at Washington - W, 5-3



ALL-TIME SERIES HISTORY

				TC	TALS							Н	OME							ΑV	VAY			
YEAR	GP	W	L	Т	ОТ	PTS	GF	GA	GP	W	L	Т	ОТ	PTS	GF	GA	GP	W	L	Т	ОТ	PTS	GF	GA
74-75	4	0	4	0	-	0	5	21	2	0	2	0	-	0	3	11	2	0	2	0	-	0	2	10
75-76	4	0	3	1	-	1	16	28	2	0	1	1	-	1	10	12	2	0	2	0	-	0	6	16
76-77	4	0	2	2	-	2	13	23	2	0	0	2	-	2	9	9	2	0	2	0	-	0	4	14
77-78	4	0	4	0	-	0	4	17	2	0	2	0	-	0	2	9	2	0	2	0	-	0	2	8
78-79	4	0	3	1	-	1	12	21	2	0	1	1	-	1	6	9	2	0	2	0	-	0	6	12
79-80	4	0	2	2	-	2	13	18	2	0	0	2	-	2	7	7	2	0	2	0	-	0	6	11
80-81	4	2	2	0	-	4	14	15	2	0	2	0	-	0	3	13	2	2	0	0	-	4	11	2
81-82	8	4	3	1	-	9	34	33	4	2	1	1	-	5	24	16	4	2	2	0	-	4	10	17
82-83	7	4	3	0	-	8	23	22	4	2	2	0	-	4	13	13	3	2	1	0	-	4	10	9
83-84	7	4	3	0	-	8	30	24	3	2	1	0	-	4	14	9	4	2	2	0	-	4	16	15
84-85	7	1	5	1	-	3	26	31	4	1	3	0	-	2	14	13	3	0	2	1	-	1	12	18
85-86	7	2	5	0	-	4	17	25	3	2	1	0	-	4	13	11	4	0	4	0	-	0	4	14
86-87	7	1	5	1	-	3	13	28	4	1	3	0	-	2	7	16	3	0	2	1	-	1	6	12
87-88	7	4	2	1	-	9	19	15	3	2	1	0	-	4	8	6	4	2	1	1	-	5	11	9
88-89	7	4	3	0	-	8	21	19	4	3	1	0	-	6	15	10	3	1	2	0	-	2	6	9
89-90	7	5	1	1	-	11	26	17	3	2	1	0	-	4	14	8	4	3	0	1	-	7	12	9
90-91	7	5	1	1	-	11	28	14	4	3	0	1	-	7	18	6	3	2	1	0	-	4	10	8
91-92	7	3	4	0	-	6	30	27	3	2	1	0	-	4	18	14	4	1	3	0	-	2	12	13
92-93	7	1	5	1	-	3	21	32	3	0	2	1	-	1	7	12	4	1	3	0	-	2	14	20
93-94	6	4	1	1	-	9	20	14	2	0	1	1	-	1	3	7	4	4	0	0	-	8	17	7
94-95	4	0	3	1	-	1	8	14	2	0	1	1	-	1	3	5	2	0	2	0	-	0	5	9
95-96	5	2	2	1	-	5	12	11	3	2	0	1	-	5	8	4	2	0	2	0	-	0	4	7
96-97	6	2	3	1	-	5	16	19	3	1	2	0	-	2	8	9	3	1	1	1	-	3	8	10
97-98	5	2	2	1	-	5	14	12	2	1	0	1	-	3	6	3	3	1	2	0	-	2	8	9
98-99	4	0	4	0	-	0	3	11	2	0	2	0	-	0	1	5	2	0	2	0	-	0	2	6
99-00	4	2	2	0	0	4	10	11	2	2	0	0	0	4	7	4	2	0	2	0	0	0	3	7
00-01	4	2	1	1	0	5	14	11	2	2	0	0	0	4	10	5	2	0	1	1	0	1	4	6
01-02	4	0	4	0	0	0	4	18	2	0	2	0	0	0	1	7	2	0	2	0	0	0	3	11
02-03	4	2	2	0	0	4	8	7	2	2	0	0	0	4	6	2	2	0	2	0	0	0	2	5
03-04	4	1	3	0	0	2	6	14	2	1	1	0	0	2	3	5	2	0	2	0	0	0	3	9
05-06	4	1	3	-	0	2	10	19	2	1	1	-	0	2	5	6	2	0	2	-	0	0	5	13
06-07	4	4	0	-	0	8	20	9	2	2	0	-	0	4	10	3	2	2	0	-	0	4	10	6
07-08	4	2	2	-	0	4	14	15	2	0	2	-	0	0	6	9	2	2	0	-	0	4	8	6
08-09	4	2	2	-	0	4	7	13	2	1	1	-	0	2	4	5	2	1	1	-	0	2	3	8
09-10	4	3	0	-	1	7	22	13	2	2	0	-	0	4	9	5	2	1	0	-	1	3	13	8
Totals	183	69	94	19	1	158	557	641	90	39	38	13	0	91	295	288	93	30	56	6	1	67	258	353

SERIES INFORMATION

All-Time Series (W-L-T-OT) Current Streak Last Washington Win Last Philadelphia Win Last Tie Last Overtime Game Overtime Record Last 10 Games (W-L-OT) Longest Unbeaten Streak Longest Winning Streak Longest Winless Streak Longest Losing Streak Washington Shutouts (Last) Philadelphia Shutouts (Last) Last Washington Hat Trick Last Philadelphia Hat Trick Most Washington Goals

Most Philadelphia Goals

WSH trails, 69-94-19-1 3 WSH wins (10/27/09-1/17/10) 1/17/10 (5-3) 10/6/09 (6-5 ot) 10/29/00 (1-1) 10/6/09 (L, 6-5 ot) 8-2-12 8 (12/5/89-1/4/91) 5 (two times) 25 (11/9/74-12/20/80) 6 (three times) 8 (1/30/00) 10 (11/15/01) S. Konowalchuk (11/18/00) M. Richards (10/6/09) 10 (11/21/81) 11 (4/1/76)

at Washington WSH leads, 39-38-13-0 2 WSH wins (10/27/09-1/17/10) 1/17/10 (5-3) 2/24/09 (4-2) 10/31/97 (2-2) 1/6/09 (W, 2-1 so) 6-0-6 6-4-0 7 (1/28/90-2/22/92) 4 (two times) 15 (12/26/74-10/14/81) 3 (four times) 5 (1/30/00) 5 (10/30/01) P. Bondra (10/12/99) M. Recchi (10/20/01) 10 (11/21/81) 8 (1/4/81)

at Philadelphia

WSH trails, 30-56-6-1 1 WSH win (12/5/09) 12/5/09 (8-2) 10/6/09 (6-5 ot) 10/29/00 (1-1) 10/6/09 (L, 6-5 ot) 2-2-6 6-3-1 5 (12/5/89-10/23/90) 4 (11/4/06-2/6/08) 16 (3/5/98-2/10/06) 12 (11/9/74-4/3/80) 3 (3/28/91) 5 (11/15/01) S. Konowalchuk (11/18/00) M. Richards (10/6/09) 8 (12/5/09) 11 (4/1/76)



Philadelphia Flyers

WASHINGTON CAPITALS VS. PHILADELPHIA FLYERS

CAPITALS WON SEASON SERIES, 3-0-1 • PHILADELPHIA 1-3-0

PHILADELPHIA		FLYE	ERS			C	APIT	ALS				ATTEND	GOALTE	END	ERS						W	. GO	AL		
OCT 6, 2009		6 (C	OT)				5					19,567	RAY EMERY / VARL	_AM	OV, T	HEC	DO	RE			ANN	IY B	RIEF	RE	
DEC 5, 2009		2	2				8					19,789	JOSE THEODOF	RE/	RAY	EME	RY				MIKI	E GF	REEI	N	
WASHINGTON		FLYE	ERS			C	APIT	ALS				ATTEND	GOALTE	END	ERS						W	. GO	AL		
OCT 27, 2009		2	2				4					18,277	JOSE THEODOF	RE/	RAY	EME	RY			ALE	1AX	NDE	R SE	MIN	l
JAN 17, 2010		3	3				5					18,277	JOSE THEODOR	RE /	RAY	EME	RY			В	ROC	OKS	LAIC	CH	
CAPITALS	GP	G	Α	Р	+/- F	PIM	PP	SH	GW	EN	s	%	FLYERS	GP	G	Α	Р	+/-	PIM	PP	SH (3W	EN	s	%
NICKLAS BACKSTROM	4	2	10	12	7	2	1	0	0	0	10	20.0	MIKE RICHARDS	4	3	2	5	-6	0	2	0	0	0	18	16.7
ALEXANDER SEMIN	4	4	5	9	6	2	2	0	1	0	14	28.6	KIMMO TIMONEN	4	1	4	5	-3	2	0	0	0	0	12	8.3
ALEX OVECHKIN	3	5	2	7	7	0	0	0	0	1	16	31.2	MATT CARLE	4	0	4	4	-3	0	0	0	0	0	8	0.0
MIKE GREEN	4	2	5	7	7	2	1	0	1	0	12	16.7	SCOTT HARTNELL	4	3	0	3	-6	6	2	0	0	0	8	37.5
BROOKS LAICH	4	3	2	5	3	2	1	1	1	0	11	27.3	DANNY BRIERE	4	2	0	2	-5	2	1	0	1	0	14	14.3
TOMAS FLEISCHMANN	1 2	2	1	3	3	0	1	0	0	0	5	40.0	JEFF CARTER	4	1	1	2	-4	4	1	0	0	0	18	5.6
TOM POTI	4	0	3	3	-1	2	0	0	0	0	1	0.0	BRAYDON COBURN	4	1	1	2	-2	0	1	0	0	0	10	10.0
BRENDAN MORRISON	4	1	1	2	1	4	0	0	0	0	3	33.3	JAMES VAN RIEMSDYK	4	1	1	2	-1	0	0	0	0	0	11	9.1
ERIC FEHR	2	0	2	2	1	0	0	0	0	0	4	0.0	SIMON GAGNE	2	0	2	2	0	0	0	0	0	0	6	0.0
MATT BRADLEY	4	0	2	2	1	5	0	0	0	0	1	0.0	CHRIS PRONGER	4	0	2	2	-4	2	0	0	0	0	8	0.0
DAVID STECKEL	4	1	0	1	-1	0	1	0	0	0	7	14.3	MIKA PYORALA	3	1	0	1	1	2	0	0	0	0	7	14.3
CHRIS CLARK	3	1	0	1	2	2	0	0	0	0	6	16.7	DANIEL CARCILLO	4	0	1	1	1	29	0	0	0	0	2	0.0
MIKE KNUBLE	3	1	0	1	0	2	0	0	0	0	8	12.5	JONATHON KALINSKI	1	0	1	1	1	0	0	0	0	0	3	0.0
MILAN JURCINA	3	0	1	1	0	2	0	0	0	0	2	0.0	ANDREAS NODL	1	0	1	1	1	0	0	0	0	0	1	0.0
KARL ALZNER	1	0	1	1	1	2	0	0	0	0	0	0.0	OSKARS BARTULIS	2	0	1	1	0	0	0	0	0	0	2	0.0
SHAONE MORRISONN	3	0	1	1	5	2	0	0	0	0	2	0.0	ARRON ASHAM	3	0	1	1	0	0	0	0	0	0	3	0.0
KEITH AUCOIN	1	0	1	1	0	0	0	0	0	0	1	0.0	CLAUDE GIROUX	4	0	1	1	-5	0	0	0	0	0	8	0.0
JEFF SCHULTZ	4	0	1	1	4	4	0	0	0	0	4	0.0	RYAN PARENT	2	0	0	0	-1	0	0	0	0	0	1	0.0
BOYD GORDON	2	0	0	0	-2	2	0	0	0	0	2	0.0	DANNY SYVRET	2	0	0	0	-2	0	0	0	0	0	2	0.0
JOHN CARLSON	1	0	0	0	2	0	0	0	0	0	0	0.0	BLAIR BETTS	2	0	0	0	0	0	0	0	0	0	3	0.0
JASON CHIMERA	1	0	0	0	0	0	0	0	0	0	2	0.0	OLE-KRIS. TOLLEFSEN	2	0	0	0	-1	2	0	0	0	0	0	0.0
MATHIEU PERREAULT	1	0	0	0	-1	0	0	0	0	0	3	0.0	RILEY COTE	1	0	0	0	0	0	0	0	0	0	1	0.0
JOHN ERSKINE	2	0	0	0	-2	4	0	0	0	0	4	0.0	IAN LAPERRIERE	4	0	0	0	-2	5	0	0	0	0	0	0.0
QUINTIN LAING	1	0	0	0	0	0	0	0	0	0	0	0.0	DARROLL POWE	3	0	0	0	-1	6	0	0	0	0	7	0.0
BOYD KANE	1	0	0	0	0	2	0	0	0	0	0	0.0													
TYLER SLOAN	3	0	0	0	0	8	0	0	0	0	2	0.0	GOALTENDER	GΡ	MIN	G/	A	GA/	A SO	W	L	ОТ		SA	SV%
BRIAN POTHIER	1	0	0	0	0	0	0	0	0	0	0	0.0	RAY EMERY	4	212	18	3	5.09	9 0) 1	3	0) 1	10	.836
ALEXANDRE GIROUX	2	0	0	0	-1	0	0	0	0	0	4	0.0	BRIAN BOUCHER	1	28	(3	6.26	6 0	0	0	0)	13	.769
GOALTENDER		MIN		A	GAA	SC) W	<i>I</i>	L O	Т	SA	SV%	POWER PLAY 7 - 2	20 (3	35%)		F	PEN	ALTY I	KILLI	NG		9 - ′	16 (5	6.2%)
JOSE THEODORE	4	209		9	2.58	C) (3	0	1 1	28	.930													
SEMYON VARLAMOV	1	33		4	7.06	C) ()	0	0	25	.840													
POWER PLAY 7 - 1	6 (43	3.8%)			PENAI	LTY I	KILL	ING		13	- 20	(65%)													



Phoenix Coyotes

CLUB INFORMATION

Stanley Cups none Head Coach Dave Tippett Jobing.com Arena 9400 W. Maryland Ave. Glendale, AZ 85303 623.463.8800 Fax: 480.463.8810 www.phoenixcoyotes.com



Jan. 23 at Washington - W, 4-2



ALL-TIME SERIES HISTORY

				TC	TALS							Н	OME							ΑV	VAY			
YEAR	GP	W	L	Т	ОТ	PTS	GF	GA	GP	W	L	Т	ОТ	PTS	GF	GA	GP	W	L	Т	ОТ	PTS	GF	GA
79-80	4	3	0	1	-	7	18	11	2	2	0	0	-	4	11	7	2	1	0	1	-	3	7	4
80-81	4	3	0	1	-	7	17	11	2	2	0	0	-	4	8	4	2	1	0	1	-	3	9	7
81-82	3	2	1	0	-	4	13	9	1	1	0	0	-	2	7	3	2	1	1	0	-	2	6	6
82-83	3	1	0	2	-	4	12	7	2	1	0	1	-	3	9	4	1	0	0	1	-	1	3	3
83-84	3	2	1	0	-	4	18	10	1	1	0	0	-	2	8	3	2	1	1	0	-	2	10	7
84-85	3	1	2	0	-	2	14	14	2	1	1	0	-	2	11	9	1	0	1	0	-	0	3	5
85-86	3	1	1	1	-	3	16	17	1	1	0	0	-	2	5	3	2	0	1	1	-	1	11	14
86-87	3	1	1	1	-	3	11	10	2	1	1	0	-	2	8	7	1	0	0	1	-	1	3	3
87-88	3	1	2	0	-	2	10	6	1	0	1	0	-	0	2	3	2	1	1	0	-	2	8	3
88-89	3	2	1	0	-	4	14	9	2	2	0	0	-	4	12	6	1	0	1	0	-	0	2	3
89-90	3	0	3	0	-	0	8	16	1	0	1	0	-	0	3	4	2	0	2	0	-	0	5	12
90-91	3	2	1	0	-	4	7	6	2	1	1	0	-	2	5	5	1	1	0	0	-	2	2	1
91-92	3	0	2	1	-	1	11	13	1	0	0	1	-	1	3	3	2	0	2	0	-	0	8	10
92-93	2	1	1	0	-	2	10	12	1	1	0	0	-	2	8	6	1	0	1	0	-	0	2	6
93-94	2	1	1	0	-	2	8	9	1	1	0	0	-	2	4	3	1	0	1	0	-	0	4	6
94-95										Te	eams (did no	ot mee	t in 199	4-95									
95-96	2	1	0	1	-	3	7	2	1	0	0	1	-	1	1	1	1	1	0	0	-	2	6	1
96-97	2	1	1	0	-	2	6	4	1	1	0	0	-	2	3	0	1	0	1	0	-	0	3	4
97-98	2	1	0	1	-	3	5	4	1	1	0	0	-	2	2	1	1	0	0	1	-	1	3	3
98-99	2	0	2	0	-	0	3	6	1	0	1	0	-	0	1	2	1	0	1	0	-	0	2	4
99-00	2	1	0	1	0	3	5	4	1	1	0	0	0	2	3	2	1	0	0	1	0	1	2	2
00-01	1	0	0	1	0	1	2	2	1	0	0	1	0	1	2	2	0	0	0	0	0	0	0	0
01-02	2	0	1	1	0	1	4	7	1	0	0	1	0	1	2	2	1	0	1	0	0	0	2	5
02-03	2	1	0	0	1	3	5	5	1	0	0	0	1	1	1	2	1	1	0	0	0	2	4	3
03-04	1	0	1	0	0	0	0	3	1	0	1	0	0	0	0	3	0	0	0	0	0	0	0	0
05-06	1	1	0	-	0	2	6	1	0	0	0	-	0	0	0	0	1	1	0	-	0	2	6	1
06-07	1	0	1	-	0	0	2	3	1	0_	1	-	0	0	2	3	0	0	0	-	0	0	0	0
07-08												did no	ot mee											
08-09	1	0	1	-	0	0	1	2	0	0	0	-	0	0	0	0	1	0	1	-	0	0	1	2
09-10	1	1	0	-	0	2	4	2	1	1	0	-	0	2	4	2	0	0	0	-	0	0	0	0
Totals	65	28	24	12	1	69	237	205	33	19	8	5	1	44	125	90	32	9	16	7	0	25	112	115

SERIES INFORMATION

All-Time Series (W-L-T-OT)
Current Streak
Last Washington Win
Last Phoenix Win
Last Tie
Last Overtime Game
Overtime Record
Last 10 Games (W-L-T-OT)
Longest Unbeaten Streak
Longest Winning Streak
Longest Winless Streak
Longest Losing Streak
Washington Shutouts (Last)
Phoenix Shutouts (Last)
Last Washington Hat Trick
Last Phoenix Hat Trick
Most Washington Goals
Most Phoenix Goals

Overall WSH leads, 28-24-12-1 1 WSH win (1/23/10) 1/23/10 (4-2) 10/23/08 (2-1) 11/2/01 (2-2) 1/1/03 (L, 2-1) 1-3-7 3-4-2-1 9 (11/2/79-12/4/81) 4 (11/7/79-10/10/80) 4 (10/27/91-10/26/92) 3 (10/25/89-1/23/90) 2 (1/3/97) 2 (1/7/04) S. Konowalchuk (12/10/95) D. Langkow (10/13/01) 8 (two times) 7 (three times)

at Washington WSH leads, 19-8-5-1 1 WSH win (1/23/10) 1/23/10 (4-2) 1/1/07 (3-2) 11/2/01 (2-2) 1/1/03 (L, 2-1) 1-1-3 4-3-2-1 8 (11/7/79-1/17/84) 5 (11/7/79-12/4/81) 5 (11/14/00-1/1/07) 3 (1/1/03-1/1/07) 1 (1/3/97) 1 (1/7/04) D. Maruk (12/4/81) T. Selanne (12/11/92) 8 (two times) 7 (12/7/84)

at Phoenix WSH trails, 9-16-7-0 1 PHX win (10/23/08) 1/16/06 (6-1) 10/23/08 (2-1) 10/23/99 (2-2) 10/23/99 (T, 2-2) 0-2-4 3-5-2-0 4 (11/2/79-12/31/80) 2 (12/13/02-1/16/06) 6 (2/19/84-10/30/87) 4 (10/27/91-10/6/93) 1 (2/19/88) 1 (1/20/82)

S. Konowalchuk (12/10/95) D. Langkow (10/13/01) 7 (two times) 7 (two times)



Phoenix Coyotes

WASHINGTON CAPITALS VS. PHOENIX COYOTES

CAPITALS WON SEASON SERIES, 1-0-0 • PHOENIX 0-1-0

WASHINGTON								ALS				ATTEND	GOA	TEND	ERS						W	. GO	AL		
JAN 23, 2010		2	2				4					18,277	MICHAL NEUVIR	TH / IL	YA BI	RYZ	GAL	OV		ALE	EXAN	NDE	R SE	MIN	
CAPITALS	GP	G	Α	Р	+/-	PIM	PP	SH	ЭW	ΕN	S	%	COYOTES	GP	G	Α	Р	+/-	PIM	PP	SH C	3W	EN	S	%
ALEXANDER SEMIN	1	1	3	4	2	2	0	0	1	0	2	50.0	LAURI KORPIKOSKI	1	2	0	2	1	0	0	0	0	0	5	40.0
ALEX OVECHKIN	1	1	1	2	1	0	0	0	0	1	6	16.7	ROBERT LANG	1	0	2	2	1	0	0	0	0	0	2	0.0
ERIC FEHR				2	-2	2	1	0	0	0	3	33.3	JAMES VANDERMEER	. 1	0	1	1	0	0	0	0	0	0	1	0.0
BROOKS LAICH	ROOKS LAICH 1 1				1	0	1	0	0	0	5	20.0	PETER MUELLER	1	0	1	1	1	0	0	0	0	0	1	0.0
TOMAS FLEISCHMANI	N 1	0	1	1	1	2	0	0	0	0	3	0.0	PAUL BISSONNETTE	1	0	0	0	-1	0	0	0	0	0	1	0.0
SHAONE MORRISONN	1 1	0	1	1	1	2	0	0	0	0	0	0.0	SCOTTIE UPSHALL	1	0	0	0	-1	2	0	0	0	0	3	0.0
BOYD GORDON	1	0	0	0	1	0	0	0	0	0	0	0.0	PETR PRUCHA	1	0	0	0	0	0	0	0	0	0	0	0.0
DAVID STECKEL	1	0	0	0	0	0	0	0	0	0	2	0.0	ZBYNEK MICHALEK	1	0	0	0	1	4	0	0	0	0	0	0.0
JOHN ERSKINE	1	0	0	0	0	0	0	0	0	0	0	0.0	VERNON FIDDLER	1	0	0	0	-1	0	0	0	0	0	4	0.0
JASON CHIMERA	1	0	0	0	-2	0	0	0	0	0	2	0.0	MATTHEW LOMBARD	1	0	0	0	0	2	0	0	0	0	0	0.0
MATT BRADLEY	1	0	0	0	0	0	0	0	0	0	1	0.0	RADIM VRBATA	1	0	0	0	0	0	0	0	0	0	2	0.0
TOM POTI	1	0	0	0	1	0	0	0	0	0	0	0.0	TAYLOR PYATT	1	0	0	0	-1	0	0	0	0	0	0	0.0
BRENDAN MORRISON	l 1	0	0	0	-2	0	0	0	0	0	3	0.0	SHANE DOAN	1	0	0	0	0	2	0	0	0	0	4	0.0
KARL ALZNER	1	0	0	0	1	0	0	0	0	0	0	0.0	ED JOVANOVSKI	1	0	0	0	0	2	0	0	0	0	3	0.0
MIKE KNUBLE	1	0	0	0	0	0	0	0	0	0	0	0.0	ADRIAN AUCOIN	1	0	0	0	0	0	0	0	0	0	0	0.0
NICKLAS BACKSTRON	1 1	0	0	0	0	2	0	0	0	0	4	0.0	KEITH YANDLE	1	0	0	0	-1	0	0	0	0	0	4	0.0
MIKE GREEN	1	0	0	0	-1	0	0	0	0	0	3	0.0	MARTIN HANZAL	1	0	0	0	0	0	0	0	0	0	0	0.0
JEFF SCHULTZ	1	0	0	0	-2	2	0	0	0	0	0	0.0	SAMI LEPISTO	1	0	0	0	0	4	0	0	0	0	0	0.0
GOALTENDER	GP	MIN	G	A	GAA	SC) W	/ L	. 01	Γ :	SA	SV%	GOALTENDER	GP	MIN	G	A	GAA	SO	W	L	. 01	5	SA	SV%
MICHAL NEUVIRTH	1	60	:	2	2.00	(0 1	1 () ()	30	.933	ILYA BRYZGALOV	1	58	:	3	3.08	0	0	1	C) ;	33	.909
POWER PLAY 2	3.6%)			PENA	LTY	KILL	ING		5	- 5 (100%)	POWER PLAY	0 - 5	(0%)		- 1	PENA	LTY k	(ILLI	NG		5 -	7 (7	1.4%)	



Pittsburgh Penguins

CLUB INFORMATION

Communications Coordinator..... Erik Heasley 2008-09 Playoffs. Stanley Cup finals (def. DET, 4-3)

Mellon Arena 66 Mario Lemieux Plaza Pittsburgh, PA 15219 412.642.1300 Fax: 412.542.1322 www.pittsburghpenguins.com

2009-10 MEETINGS

Jan. 21 at Pittsburgh - W, 6-3 Feb. 7 at Washington - W, 5-4 ot March 25 at Washington - W, 4-3 so April 6 at Pittsburgh - W, 6-3



ALL-TIME SERIES HISTORY

				TC	TALS							НС	OME							A۷	VAY			
YEAR	GP	W	L	Т	ОТ	PTS	GF	GA	GP	W	L	Т	ОТ	PTS	GF	GA	GP	W	L	Т	ОТ	PTS	GF	GA
74-75	6	1	5	0	-	2	13	36	3	1	2	0	-	2	10	13	3	0	3	0	-	0	3	23
75-76	6	1	4	1	-	3	23	36	3	0	2	1	-	1	11	17	3	1	2	0	-	2	12	19
76-77	6	4	1	1	-	9	22	16	3	2	0	1	-	5	12	8	3	2	1	0	-	4	10	8
77-78	6	4	1	1	-	9	20	15	3	2	1	0	-	4	7	7	3	2	0	1	-	5	13	8
78-79	8	3	4	1	-	7	28	32	4	2	2	0	-	4	17	18	4	1	2	1	-	3	11	14
79-80	4	1	3	0	-	2	10	16	2	1	1	0	-	2	9	7	2	0	2	0	-	0	1	9
80-81	4	1	2	1	-	3	14	18	2	0	2	0	-	0	7	13	2	1	0	1	-	3	7	5
81-82	8	2	5	1	-	5	33	40	4	1	3	0	-	2	17	19	4	1	2	1	-	3	16	21
82-83	7	5	1	1	-	11	36	23	4	3	0	1	-	7	22	13	3	2	1	0	-	4	14	10
83-84	7	6	1	0	-	12	28	12	3	2	1	0	-	4	15	5	4	4	0	0	-	8	13	7
84-85	7	6	0	1	-	13	44	20	4	4	0	0	-	8	29	9	3	2	0	1	-	5	15	11
85-86	7	6	1	0	-	12	27	22	3	3	0	0	-	6	14	9	4	3	1	0	-	6	13	13
86-87	7	3	4	0	-	6	26	30	4	3	1	0	-	6	15	13	3	0	3	0	-	0	11	17
87-88	7	1	5	1	-	3	23	32	3	1	2	0	-	2	13	14	4	0	3	1	-	1	10	18
88-89	7	3	4	0	-	6	35	31	4	2	2	0	-	4	19	13	3	1	2	0	-	2	16	18
89-90	7	2	5	0	-	4	28	34	3	1	2	0	-	2	14	16	4	1	3	0	-	2	14	18
90-91	7	2	4	1	-	5	26	29	4	1	2	1	-	3	19	22	3	1	2	0	-	2	7	7
91-92	7	5	2	0	-	10	35	21	4	3	1	0	-	6	19	15	3	2	1	0	-	4	16	6
92-93	7	1	5	1	-	3	22	32	4	1	2	1	-	3	11	14	3	0	3	0	-	0	11	18
93-94	4	2	1	1	-	5	18	14	2	1	0	1	-	3	11	7	2	1	1	0	-	2	7	7
94-95	4	2	2	0	-	4	11	10	2	1	1	0	-	2	8	6	2	1	1	0	-	2	3	4
95-96	4	1	3	0	-	2	8	12	2	1	1	0	-	2	6	5	2	0	2	0	-	0	2	7
96-97	4	1	3	0	-	2	11	14	2	1	1	0	-	2	7	7	2	0	2	0	-	0	4	7
97-98	4	1	1	2	-	4	9	9	2	0	1	1	-	1	3	6	2	1	0	1	-	3	6	3
98-99	4	2	2	0	-	4	12	17	2	2	0	0	-	4	9	7	2	0	2	0	-	0	3	10
99-00	4	1	2	0	1	3	8	12	2	1	0	0	1	3	6	6	2	0	2	0	0	0	2	6
00-01	4	2	2	0	0	4	13	14	2	1	1	0	0	2	7	8	2	1	1	0	0	2	6	6
01-02	4	0	2	2	0	2	11	16	2	0	0	2	0	2	6	6	2	0	2	0	0	0	5	10
02-03	4	3	1	0	0	6	13	8	2	2	0	0	0	4	7	4	2	1	1	0	0	2	6	4
03-04	4	2	2	0	0	4	12	13	2	2	0	0	0	4	8	5	2	0	2	0	0	0	4	8
05-06	4	1	3	-	0	2	14	22	2	1	1	-	0	2	9	9	2	0	2	-	0	0	5	13
06-07	4	0	3	-	1	1	9	13	2	0	1	-	1	1	7	8	2	0	2	-	0	0	2	5
07-08	4	1	2	-	1	3	12	15	2	0	2	-	0	0	3	6	2	1	0	-	1	3	9	9
08-09	4	3	0	-	1	7	18	12	2	1	0	-	1	3	8	6	2	2	0	-	0	4	10	6
09-10	4	4	0	-	0	8	21	13	2	2	0	-	0	4	9	7	2	2	0	-	0	4	12	6
Totals	189	83	86	16	4	186	693	709	96	49	35	9	3	110	394	348	93	34	51	7	1	76	299	361

SERIES INFORMATION

All-Time Series (W-L-T-OT) Current Streak Last Washington Win Last Pittsburgh Win Last Tie Last Overtime Game Overtime Record Last 10 Games (W-L-OT) Longest Unbeaten Streak Longest Winning Streak Longest Winless Streak Longest Losing Streak Washington Shutouts (Last) Pittsburgh Shutouts (Last) Last Washington Hat Trick Last Pittsburgh Hat Trick Most Washington Goals Most Pittsburgh Goals

Overall

WSH trails, 83-86-16-4 4 WSH wins (1/21/10-4/6/10) 4/6/10 (6-3) 3/8/09 (4-3 so) 12/22/01 (4-4) 3/24/10 (W, 4-3 so) 6-9-9 15 (10/25/83-11/20/85) 9 (12/2/84-11/20/85) 8 (11/28/92-11/26/93) 7 (2/2/88-11/30/98) 4 (10/29/91) 7 (2/3/07) A. Ovechkin (2/7/10) M. Straka (1/8/01)

9 (two times)

12 (3/15/75)

at Washington WSH leads, 49-35-9-3 2 WSH wins (2/8/10-3/24/10) 3/24/10 (4-3 so) 3/8/09 (4-3 so) 12/22/01 (4-4) 3/24/10 (W, 4-3 so) 4-5-6 4-4-2 9 (3/1/84-4/1/86) 9 (3/1/84-4/1/86) 4 (two times) 4 (12/11/06-3/9/08) 2 (1/2/89) 2 (10/14/83) A. Ovechkin (2/7/10) M. Straka (1/8/01) 9 (two times) 7 (eight times)

at Pittsburgh

WSH trails, 34-51-7-1 5 WSH wins (1/21/08-4/6/10) 4/6/10 (6-3) 12/27/07 (4-3 ot) 2/4/98 (2-2) 1/21/08 (W, 6-5 so) 2-4-3 11 (12/18/82-11/20/85) 6 (12/18/82-3/5/84) 9 (10/9/86-11/30/88) 7 (3/16/04-12/27/07) 2 (10/29/91) 5 (2/3/07) R. Burridge (3/15/94) M. Lemieux (3/18/93) 8 (10/29/91) 12 (3/15/75)



Pittsburgh Penguins

WASHINGTON CAPITALS VS. PITTSBURGH PENGUINS

CAPITALS WON SEASON SERIES, 4-0-0 • PITTSBURGH 0-2-2

PITTSBURGH	P	ENG	UINS	S		C	APIT	ALS				ATTEND	GOALT	ΓΕΝΕ	ERS						W	. GO	AL		
JAN 21, 2010		3					6					17,132	JOSE THEODORE	/BF	RENT	JOH	NS	NC		TOM	IAS F	LEIS	SCH	MAN	N
APR 6, 2010		3					6					17,132	SEMYON VARLAMO	OV / E	BREN	T JO	HN:	SON		N	MATT	BRA	ADLI	ΕY	
WASHINGTON	P	ENG	UINS	S		C	APIT	ALS				ATTEND	GOALT	ΓΕΝΕ	ERS						W	. GO	AL		
FEB 7, 2010		4					5 (O	T)				18,277	JOSE THEODORE / I	MAR	C-AN	DRE	FLE	EURY			MIKE	KN	UBL	E.	
MAR 24, 2010		3					4 (S	O)				18,277	JOSE THEODORE	/ FLI	EURY,	JOH	HNS	ON			MIKE	KN	UBL	E.	
CAPITALS	GP	G	Α	Р	+/- F	NIC	DD	en (~\A/	ENI	s	%	PENGUINS	GP	G	Α	Р	+/- F	PIM	DD	SH C	2W/	ENI	s	%
ALEX OVECHKIN	4	7	3	10	8	- 11 v i	2	0	0	2	22	31.8	SIDNEY CROSBY	4	4	3	7	-1 -1	0	2	0	0	0	19	21.1
NICKLAS BACKSTROM		1	6	7	6	12	1	0	0	0	11	9.1	EVGENI MALKIN	2	0	5	5	0	0	0	0	0	0	4	0.0
MIKE KNUBLE	4	4	2	6	6	19	1	0	1	0	13	30.8	JORDAN STAAL	4	3	0	3	-1	0	0	0	0	0	14	21.4
ALEXANDER SEMIN	4	2	2	4	2	8	0	1	0	0	13	15.4	JORDAN LEOPOLD	2	2	1	3	1	0	0	0	0	0	7	28.6
ERIC FEHR	4	3	0	3	1	4	0	0	0	0	12	25.0	RUSLAN FEDOTENKO	4	0	3	3	0	0	0	0	0	0	11	0.0
TOMAS FLEISCHMANN	-	2	1	3	1	4	0	0	1	0	7	28.6	BILL GUERIN	4	1	1	2	-8	4	1	0	0	0	13	7.7
JEFF SCHULTZ	4	0	3	3	8	4	0	0	0	0	1	0.0	ALEX GOLIGOSKI	4	0	2	2	4	0	0	0	0	0	8	0.0
DAVID STECKEL	4	0	2	2	0	0	0	0	0	0	2	0.0	MAXIME TALBOT	2	1	0	1	-2	0	0	0	0	0	1	100.0
SHAONE MORRISONN	4	0	2	2	-1	2	0	0	0	0	2	0.0	KRIS LETANG	4	1	0	1	-6	6	0	0	0	0	11	9.1
MIKE GREEN	2	0	2	2	5	0	0	0	0	0	6	0.0	NICK JOHNSON	1	1	0	1	-1	0	0	0	0	0	3	33.3
BRENDAN MORRISON	3	0	2	2	-2	0	0	0	0	0	4	0.0	BROOKS ORPIK	4	0	1	1	-5	12	0	0	0	0	3	0.0
MATT BRADLEY	4	1	0	1	-3	0	0	0	1	0	4	25.0	ALEXEI PONIKAROVSK	Y 2	0	1	1	-3	0	0	0	0	0	5	0.0
QUINTIN LAING	2	0	1	1	0	0	0	0	0	0	1	0.0	MATT COOKE	4	0	1	1	0	0	0	0	0	0	5	0.0
JASON CHIMERA	4	0	1	1	-1	0	0	0	0	0	6	0.0	CRAIG ADAMS	4	0	1	1	2	5	0	0	0	0	7	0.0
ERIC BELANGER	1	0	1	1	0	0	0	0	0	0	1	0.0	CHRIS KUNITZ	2	0	1	1	-2	2	0	0	0	0	5	0.0
TOM POTI	4	0	1	1	1	4	0	0	0	0	2	0.0	PASCAL DUPUIS	3	0	1	1	-1	0	0	0	0	0	4	0.0
JOHN CARLSON	2	0	1	1	2	2	0	0	0	0	2	0.0	SERGEI GONCHAR	3	0	1	1	-4	2	0	0	0	0	6	0.0
BROOKS LAICH	3	0	0	0	0	2	0	0	0	0	6	0.0	TYLER KENNEDY	4	0	1	1	-4	10	0	0	0	0	11	0.0
JAY BEAGLE	1	0	0	0	0	0	0	0	0	0	1	0.0	ERIC GODARD	1	0	0	0	0	0	0	0	0	0	0	0.0
JOHN ERSKINE	1	0	0	0	0	0	0	0	0	0	0	0.0	MARK EATON	4	0	0	0	-1	2	0	0	0	0	1	0.0
TYLER SLOAN	3	0	0	0	-1	0	0	0	0	0	5	0.0	MIKE RUPP	4	0	0	0	2	0	0	0	0	0	6	0.0
JOE CORVO	2	0	0	0	-1	0	0	0	0	0	0	0.0	MARK LETESTU	1	0	0	0	-2	0	0	0	0	0	0	0.0
BRIAN POTHIER	1	0	0	0	0	0	0	0	0	0	3	0.0	JAY MCKEE	4	0	0	0	-1	0	0	0	0	0	0	0.0
KARL ALZNER	1	0	0	0	-2	0	0	0	0	0	2	0.0	DUSTIN JEFFREY	1	0	0	0	0	0	0	0	0	0	0	0.0
BOYD GORDON	2	0	0	0	1	0	0	0	0	0	2	0.0													
													GOALTENDER	GP	MIN	GΑ	١.	GAA	SO) W	/ L	ОТ		SA	SV%
GOALTENDER	GP	MIN	G/	4	GAA	SC) V	V L	. 0	г :	SA	SV%	MARC-ANDRE FLEURY	3	153	11		4.29	C) (0 0	2	2	78	.859
JOSE THEODORE	3	187	10	0	3.20	() ;	3 () () 1	15	.913	BRENT JOHNSON	2	90	7	,	4.63	C) () 2	0)	48	.854
SEMYON VARLAMOV	SEMYON VARLAMOV 1 60 3 3.00) ()	29	.897													
													POWER PLAY 3 - 1	9 (15	5.8%)		ı	PENAI	_TY ŀ	KILL	ING		4	1 - 8	(50%)
POWER PLAY 4	- 8 (50%)			PENAI	LTY	KILL	ING		16 -	19 (8	34.2%)													



St. Louis Blues

CLUB INFORMATION

Home Arena Scottrade Center (19,022) Stanley Cups none Senior Vice President & General Manager Larry Pleau Head Coach Davis Payne Vice President of Public Relations, Team Services Mike Caruso Assistant Director of Public Relations, Team Services Rich Jankowski

Scottrade Center 1401 Clark Ave. St. Louis, MO 63103 314.622.2500 Fax: 314.622.2533 www.stlouisblues.com



2009-10 MEETING

Feb. 13 at St. Louis - L, 3-4 so

ALL-TIME SERIES HISTORY

	TOTALS									HOME								AWAY								
YEAR	GP	W	L	Т	ОТ	PTS	GF	GA	GP	W	L	Т	ОТ	PTS	GF	GA	GP	W	L	Т	ОТ	PTS	GF	GA		
74-75	4	0	4	0	-	0	6	25	2	0	2	0	-	0	3	10	2	0	2	0	-	0	3	15		
75-76	4	0	4	0	-	0	7	20	2	0	2	0	-	0	3	7	2	0	2	0	-	0	4	13		
76-77	4	3	1	0	-	6	14	10	2	2	0	0	-	4	8	4	2	1	1	0	-	2	6	6		
77-78	4	1	1	2	-	4	9	9	2	1	1	0	-	2	4	4	2	0	0	2	-	2	5	5		
78-79	4	2	2	0	-	4	14	16	2	1	1	0	-	2	8	8	2	1	1	0	-	2	6	8		
79-80	4	2	2	0	-	4	14	18	2	2	0	0	-	4	11	7	2	0	2	0	-	0	3	11		
80-81	4	0	2	2	-	2	12	16	2	0	1	1	-	1	5	6	2	0	1	1	-	1	7	10		
81-82	3	2	1	0	-	4	21	12	2	2	0	0	-	4	17	5	1	0	1	0	-	0	4	7		
82-83	3	1	1	1	-	3	12	12	1	0	1	0	-	0	3	4	2	1	0	1	-	3	9	8		
83-84	3	2	1	0	-	4	12	8	2	1	1	0	-	2	8	6	1	1	0	0	-	2	4	2		
84-85	3	2	0	1	-	5	14	10	1	1	0	0	-	2	7	5	2	1	0	1	-	3	7	5		
85-86	3	3	0	0	-	6	14	9	2	2	0	0	-	4	9	5	1	1	0	0	-	2	5	4		
86-87	3	2	0	1	-	5	14	10	1	1	0	0	-	2	5	3	2	1	0	1	-	3	9	7		
87-88	3	0	2	1	-	1	5	9	2	0	1	1	-	1	4	6	1	0	1	0	-	0	1	3		
88-89	3	2	0	1	-	5	13	10	1	1	0	0	-	2	4	3	2	1	0	1	-	3	9	7		
89-90	3	0	2	1	-	1	2	6	2	0	1	1	-	1	2	5	1	0	1	0	-	0	0	1		
90-91	3	0	2	1	-	1	7	12	1	0	1	0	-	0	1	2	2	0	1	1	-	1	6	10		
91-92	3	2	1	0	-	4	15	12	1	1	0	0	-	2	6	4	2	1	1	0	-	2	9	8		
92-93	2	2	0	0	-	4	15	8	1	1	0	0	-	2	5	2	1	1	0	0	-	2	10	6		
93-94	2	2	0	0	-	4	9	5	1	1	0	0	-	2	5	2	1	1	0	0	-	2	4	3		
94-95										Te	eams (did no	ot mee	t in 1994	4-95											
95-96	2	2	0	0	-	4	7	2	1	1	0	0	-	2	4	1	1	1	0	0	-	2	3	1		
96-97	2	2	0	0	-	4	9	6	1	1	0	0	-	2	3	2	1	1	0	0	-	2	6	4		
97-98	2	1	1	0	-	2	6	7	1	1	0	0	-	2	4	2	1	0	1	0	-	0	2	5		
98-99	2	0	2	0	-	0	4	8	1	0	1	0	-	0	2	4	1	0	1	0	-	0	2	4		
99-00	2	0	1	1	0	1	2	3	1	0	0	1	0	1	1	1	1	0	1	0	0	0	1	2		
00-01	1	0	1	0	0	0	0	2	0	0	0	0	0	0	0	0	1	0	1	0	0	0	0	2		
01-02	2	0	2	0	0	0	2	8	1	0	1	0	0	0	1	4	1	0	1	0	0	0	1	4		
02-03	1	0	1	0	0	0	3	5	1	0	1	0	0	0	3	5	0	0	0	0	0	0	0	0		
03-04	1	0	1	0	0	0	1	4	0	0	0	0	0	0	0	0	1	0	1	0	0	0	1	4		
05-06	1	1	0	-	0	2	5	4	1	1	0	-	0	2	5	4	0	0	0	-	0	0	0	0		
06-07										Te		did no	ot mee	t in 2000	6-07											
07-08	1	0	1	-	0	0	3	4	0	0	0	-	0	0	0	0	1	0	1	-	0	0	3	4		
08-09	1	1	0	-	0	2	4	2	1	1	0	-	0	2	4	2	0	0	0	-	0	0	0	0		
09-10	1	0	0	-	1	1	3	4	0	0	0	-	0	0	0	0	1	0	0	-	1	1	3	4		
Totals	84	35	36	12	1	83	278	296	41	22	15	4	0	48	145	123	43	13	21	8	1	35	133	173		

...

SERIES INFORMATION

All-Time Series (W-L-T-OT) Current Streak Last Washington Win Last St. Louis Win Last Tie Last Overtime Game Overtime Record Last 10 Games (W-L-T-OT) Longest Unbeaten Streak Longest Winning Streak Longest Winless Streak Longest Losing Streak Washington Shutouts (Last) St. Louis Shutouts (Last) Last Washington Hat Trick Last St. Louis Hat Trick Most Washington Goals Most St. Louis Goals

Overall WSH trails, 35-36-12-1 1 STL win (2/13/10) 12/18/08 (4-2) 2/13/10 (4-3 so) 1/1/00 (1-1) 2/13/10 (L, 4-3 so) 2-1-7 2-7-0-1 11 (3/25/84 - 12/20/87) 9 (3/17/92 - 3/25/97) 9 (11/28/98-10/18/03) 8 (12/7/74 - 2/13/76) none 3 (11/2/00) D. Khristich (2/11/93) B. Hull (2/27/92) 10 (2/11/93)

9 (11/15/75)

at Washington WSH leads, 22-15-4-0 2 WSH wins (1/19/06-12/18/08) 12/18/08 (4-2) 1/28/03 (5-3) 1/1/00 (1-1) 1/19/06 (W, 5-4 so) 2-0-3 6-3-1-0 6 (3/17/92 - 12/29/97) 6 (3/17/92 - 12/29/97) 4 (two times) 4 (12/8/74-2/13/76) none 1 (2/13/76) M. Gartner (10/29/85) none 9 (2/25/82) 7 (2/23/75)

at St. Louis

WSH trails, 13-21-8-1 8 STL wins (10/25/97-2/13/10) 10/26/96 (6-4) 2/13/10 (4-3 so) 12/20/90 (3-3) 2/13/10 (L, 4-3 so) 0-1-4 2-7-0-1 9 (10/30/82-3/14/87) 4 (2/11/93-10/26/96) 8 (10/25/97-2/13/10) 8 (10/25/97-2/13/10) none 2 (11/2/00) D. Khristich (2/11/93)

B. Hull (2/27/92) 10 (2/11/93) 9 (11/15/75)



St. Louis Blues

WASHINGTON CAPITALS VS. ST. LOUIS BLUES

CAPITALS LOST SEASON SERIES, 0-0-1 • ST. LOUIS 1-0-0

ST LOUIS B			BLUES CAPITALS								ATTEND GOALTENDERS							W. GOAL								
FEB 13, 2010 4 (S			O) 3							19,150			CHRIS MASON / JOSE THEODORE						DAVID PERRON							
CAPITALS	GP	G	Α	Р	+/-	PIM	PP	SH (ЭW	ΕN	S	%	BLUES	GP	G	Α	Р	+/-	PIM	PP	SH C	SW	ΕN	S	%	
MIKE KNUBLE	1	2	0	2	0	2	2	0	0	0	3	66.7	T.J. OSHIE	1	1	1	2	0	0	0	0	0	0	4	25.0	
ALEXANDER SEMIN	1	1	1	2	1	0	0	0	0	0	5	20.0	PATRIK BERGLUND	1	1	0	1	1	0	0	0	0	0	3	33.3	
MIKE GREEN	1	0	2	2	0	0	0	0	0	0	4	0.0	ERIK JOHNSON	1	1	0	1	-1	0	1	0	0	0	4	25.0	
BROOKS LAICH	1	0	1	1	0	0	0	0	0	0	4	0.0	ROMAN POLAK	1	0	1	1	1	2	0	0	0	0	1	0.0	
BRENDAN MORRISON	1	0	1	1	1	0	0	0	0	0	0	0.0	MIKE WEAVER	1	0	1	1	1	0	0	0	0	0	1	0.0	
NICKLAS BACKSTROM	1 1	0	1	1	-1	0	0	0	0	0	2	0.0	ANDY MCDONALD	1	0	1	1	0	0	0	0	0	0	3	0.0	
JEFF SCHULTZ	1	0	0	0	-1	0	0	0	0	0	0	0.0	BARRET JACKMAN	1	0	1	1	1	2	0	0	0	0	2	0.0	
ALEX OVECHKIN	1	0	0	0	0	0	0	0	0	0	8	0.0	PAUL KARIYA	1	0	1	1	0	2	0	0	0	0	4	0.0	
ERIC FEHR	1	0	0	0	0	0	0	0	0	0	1	0.0	DAVID BACKES	1	0	0	0	0	0	0	0	0	0	2	0.0	
BOYD GORDON	1	0	0	0	-1	0	0	0	0	0	1	0.0	BRANDON CROMBEEN	1 1	0	0	0	0	0	0	0	0	0	2	0.0	
TOMAS FLEISCHMANN	1 1	0	0	0	-1	2	0	0	0	0	2	0.0	ALEX STEEN	1	0	0	0	1	2	0	0	0	0	6	0.0	
DAVID STECKEL	1	0	0	0	0	2	0	0	0	0	2	0.0	CAM JANSSEN	1	0	0	0	0	20	0	0	0	0	0	0.0	
SHAONE MORRISONN	1	0	0	0	0	0	0	0	0	0	0	0.0	JAY MCCLEMENT	1	0	0	0	0	0	0	0	0	0	0	0.0	
BRIAN POTHIER	1	0	0	0	-1	0	0	0	0	0	0	0.0	CARLO COLAIACOVO	1	0	0	0	1	0	0	0	0	0	0	0.0	
QUINTIN LAING	1	0	0	0	-1	19	0	0	0	0	1	0.0	BRAD WINCHESTER	1	0	0	0	0	0	0	0	0	0	0	0.0	
MATT BRADLEY	1	0	0	0	0	0	0	0	0	0	0	0.0	BRAD BOYES	1	0	0	0	0	2	0	0	0	0	0	0.0	
JOHN CARLSON	1	0	0	0	0	2	0	0	0	0	0	0.0	ERIC BREWER	1	0	0	0	-1	0	0	0	0	0	0	0.0	
KARL ALZNER	1	0	0	0	0	4	0	0	0	0	1	0.0	DAVID PERRON	1	0	0	0	0	0	0	0	0	0	4	0.0	
GOALTENDER	GP	MIN	G/	4	GAA	sc) W	L	. 01	Γ 5	SA	SV%	GOALTENDER	GP	MIN	GA	A	GAA	SC) W	L	. 01	г s	SA	SV%	
JOSE THEODORE	1	65	;	3	2.77	. (0 0	0) 1		36	.917	CHRIS MASON	1	65	3	3	2.77	(0 1	0	() ;	34	.912	
POWER PLAY 2 -	6 (33	3.3%)			PENA	LTY	KILLI	NG		5 -	6 (8	33.3%)	POWER PLAY 1 -	6 (16	.7%)		-	PENA	LTY	KILLI	NG		4 -	6 (6	6.7%)	



San Jose Sharks

CLUB INFORMATION

Stanley Cups none Executive Vice President & General Manager................... Doug Wilson Assistant Coaches Matt Shaw, Jay Woodcroft, Trent Yawney Director of Media Relations Scott Emmert Media Relations and Team Services Coordinator Ryan Stenn 2008-09 Playoffs. W. Conf. quarterfinals (def. by ANA, 4-2)

HP Pavillion at San Jose 525 West Santa Clara Street San Jose, CA 95113 408 287 7070 Fax: 408.999.5797 www.sjsharks.com

2009-10 MEETINGS

Oct. 15 at Washington - W, 4-1 Dec. 30 at San Jose - L, 2-5



ALL-TIME SERIES HISTORY

				TO	TALS							Н	OME							A۷	VAY			
YEAR	GP	W	L	Т	ОТ	PTS	GF	GA	GP	W	L	Т	ОТ	PTS	GF	GA	GP	W	L	Т	ОТ	PTS	GF	GA
91-92	2	2	0	0	-	4	10	4	1	1	0	0	-	2	6	2	1	1	0	0	-	2	4	2
92-93	2	2	0	0	-	4	9	6	1	1	0	0	-	2	5	3	1	1	0	0	-	2	4	3
93-94	2	1	1	0	-	2	5	4	1	0	1	0	-	0	1	2	1	1	0	0	-	2	4	2
94-95										Te	eams o	did no	ot meet	t in 1994	4-95									
95-96	2	1	1	0	-	2	6	7	1	1	0	0	-	2	3	2	1	0	1	0	-	0	3	5
96-97	2	1	1	0	-	2	5	5	1	1	0	0	-	2	3	2	1	0	1	0	-	0	2	3
97-98	2	0	1	1	-	1	5	8	1	0	1	0	-	0	2	5	1	0	0	1	-	1	3	3
98-99	2	1	1	0	-	2	4	3	1	1	0	0	-	2	3	1	1	0	1	0	-	0	1	2
99-00	2	0	2	0	0	0	3	5	1	0	1	0	0	0	2	3	1	0	1	0	0	0	1	2
00-01	1	0	1	0	0	0	3	5	1	0	1	0	0	0	3	5	0	0	0	0	0	0	0	0
01-02	2	0	2	0	0	0	6	10	1	0	1	0	0	0	2	5	1	0	1	0	0	0	4	5
02-03	2	0	2	0	0	0	2	5	1	0	1	0	0	0	2	3	1	0	1	0	0	0	0	2
03-04	1	0	1	0	0	0	2	3	1	0	1	0	0	0	2	3	0	0	0	0	0	0	0	0
05-06	1	0	1	-	0	0	1	4	0	0	0	-	0	0	0	0	1	0	1	-	0	0	1	4
06-07	1	0	0	-	1	1	2	2	1	0	0	-	1	1	2	3	0	0	0	-	0	0	0	0
07-08										Te	eams o	did no	ot meet	t in 2007	7-08									
08-09	1	0	1	-	0	0	2	7	0	0	0	-	0	0	0	0	1	0	1	-	0	0	2	7
09-10	2	1	1	-	0	2	6	6	1	1	0	-	0	2	4	1	1	0	1	-	0	0	2	5
Totals	27	9	16	1	1	20	71	85	14	6	7	0	1	13	40	40	13	3	9	1	0	7	31	45

SERIES INFORMATION

All-Time Series (W-L-T-OT) **Current Streak** Last Washington Win Last San Jose Win Last Tie Last Overtime Game Overtime Record Last 10 Games (W-L-T-OT) Longest Unbeaten Streak Longest Winning Streak Longest Winless Streak Longest Losing Streak Washington Shutouts (Last) San Jose Shutouts (Last) Last Washington Hat Trick Last San Jose Hat Trick Most Washington Goals Most San Jose Goals

Overall

WSH trails, 9-16-1-1 1 SJ win (12/30/09) 10/15/09 (4-1) 12/30/09 (5-2) 12/10/97 (3-3) 2/21/07 (L, 3-2 so) 0-1-1 1-8-0-1 5 (2/9/92-10/30/93) 5 (2/9/92-10/30/93)

11 (10/16/99-11/22/08) 11 (10/16/99-11/22/08) none 1 (12/14/02) J. Druce (2/9/92) T. Harvey (12/18/00) 6 (2/9/92) 7 (11/22/08)

at Washington

WSH trails, 6-7-0-1 1 WSH win (10/15/09) 10/15/09 (4-1) 2/21/07 (3-2, so) none 2/21/07 (L, 3-2 so) 0-1-0 3-6-0-1 2 (two times) 2 (two times) 6 (10/16/99-2/21/07) 6 (10/16/99-2/21/07)

none J. Druce (2/9/92) T. Harvey (12/18/00) 6 (2/9/92) 5 (three times)

none

at San Jose

WSH trails, 3-9-1-0 10 SJ unbeaten (12/2/95-12/30/09)

10/30/93 (4-2) 12/30/09 (5-2) 12/10/97 (3-3) 12/10/97 (T, 3-3) 0-0-1 0-9-1-0 3 (2/18/92-10/30/93)

3 (2/18/92-10/30/93) 10 (12/2/95-12/30/09) 7 (12/12/98-12/30/09) none 1 (12/14/02) none none 4 (four times) 7 (11/22/08)



San Jose Sharks

WASHINGTON CAPITALS VS. SAN JOSE SHARKS

CAPITALS TIED SEASON SERIES, 1-1-0 • SAN JOSE 1-1-0

SAN JOSE DEC 30, 2009		SHA				CA	APIT.	ALS			,	ATTEND 17,562	GOAL EVGENI NABOKO	TEND		NEU	JVIF	тн		R		GO.		E	
WASHINGTON OCT 15, 2009		SHA				CA	APIT	ALS			,	ATTEND 18,277	GOAL SEMYON VARLAM	.TEND OV / E		NI NA	ABO	KOV		AL		GO.		IN	
,												-,													
CAPITALS	GP	G	Α	Р	+/- F	PIM	PP	SH	ЭW	EN	S	%	SHARKS	GP	G	Α	Р	+/- P	IM		SH C	₩	EN	S	%
ALEX OVECHKIN	2	3	0	3	2	2	0	0	1	0	16	18.8	JOE PAVELSKI	1	2	0	2	0	0	0	0	0	0	6	33.3
MIKE KNUBLE	2	1	2	3	1	0	0	0	0	0	6	16.7	KENT HUSKINS	2	0	2	2	0	4	0	0	0	0	3	0.0
BRENDAN MORRISON	2	0	2	2	2	0	0	0	0	0	1	0.0	BENN FERRIERO	1	1	0	1	-1	0	0	0	0	0		100.0
NICKLAS BACKSTROM	1 2	0	2	2	0	2	0	0	0	0	5	0.0	RYANE CLOWE	2	1	0	1	2	0	0	0	1	0	3	33.3
ALEXANDER SEMIN	2	1	0	1	1	0	1	0	0	0	9	11.1	TORREY MITCHELL	1	1	0	1	1	0	0	0	0	0	2	50.0
MATT BRADLEY	2	1	0	1	1	0	0	0	0	0	2	50.0	JOE THORNTON	2	1	0	1	-1	0	0	0	0	0	2	50.0
MIKE GREEN	2	0	1	1	-1	0	0	0	0	0	5	0.0	DEVIN SETOGUCHI	2	0	1	1	-1	0	0	0	0	0	4	0.0
MILAN JURCINA	1	0	1	1	1	2	0	0	0	0	1	0.0	DANY HEATLEY	2	0	1	1	1	0	0	0	0	0	5	0.0
TOM POTI	2	0	1	1	2	0	0	0	0	0	3	0.0	FRAZER MCLAREN	1	0	1	1	1	0	0	0	0	0	1	0.0
JASON CHIMERA	1	0	1	1	0	0	0	0	0	0	1	0.0	SCOTT NICHOL	2	0	1	1	0	2	0	0	0	0	1	0.0
JEFF SCHULTZ	2	0	0	0	1	0	0	0	0	0	1	0.0	JASON DEMERS	2	0	1	1	2	0	0	0	0	0	0	0.0
ERIC FEHR	2	0	0	0	-2	0	0	0	0	0	1	0.0	ROB BLAKE	2	0	0	0	-1	0	0	0	0	0	6	0.0
KEITH AUCOIN	1	0	0	0	-1	0	0	0	0	0	0	0.0	JAMIE MCGINN	2	0	0	0	0	0	0	0	0	0	6	0.0
BROOKS LAICH	2	0	0	0	-1	0	0	0	0	0	2	0.0	DEREK JOSLIN	1	0	0	0	0	2	0	0	0	0	2	0.0
DAVID STECKEL	2	0	0	0	1	0	0	0	0	0	1	0.0	MARC-EDOUARD VLA	SIC 2	0	0	0	-1	0	0	0	0	0	3	0.0
SHAONE MORRISONN	2	0	0	0	0	4	0	0	0	0	0	0.0	BRAD STAUBITZ	1	0	0	0	0	0	0	0	0	0	2	0.0
BRIAN POTHIER	1	0	0	0	1	0	0	0	0	0	1	0.0	STEVEN ZALEWSKI	1	0	0	0	0	0	0	0	0	0	2	0.0
QUINTIN LAING	2	0	0	0	1	2	0	0	0	0	2	0.0	JED ORTMEYER	2	0	0	0	-1	4	0	0	0	0	3	0.0
KARL ALZNER	1	0	0	0	-1	0	0	0	0	0	1	0.0	MANNY MALHOTRA	2	0	0	0	1	0	0	0	0	0	2	0.0
TOMAS FLEISCHMANN	N 1	0	0	0	-1	0	0	0	0	0	2	0.0	DAN BOYLE	2	0	0	0	-1	4	0	0	0	0	3	0.0
JOHN ERSKINE	1	0	0	0	-1	2	0	0	0	0	1	0.0	PATRICK MARLEAU	2	0	0	0	-3	2	0	0	0	0	4	0.0
CHRIS CLARK	1	0	0	0	-1	0	0	0	0	0	1	0.0	DOUGLAS MURRAY	1	0	0	0	-1	0	0	0	0	0	0	0.0
			_	_						_			0041751:5-5										_		0)/0/
GOALTENDER	GP	MIN			GAA	SO	W			,	SA	SV%	GOALTENDER		MIN	GA	-	GAA	SO		L			A	SV%
SEMYON VARLAMOV	1	40		0	.00	1	1				15	.000	EVGENI NABOKOV	2	119	6	5	3.00	0) 1	1	0	6	52	.903
JOSE THEODORE	1	19		1	3.00	C) () () ()	13	.923													
MICHAL NEUVIRTH	1	60		5	5.00	C) () 1	C)	33	.848	POWER PLAY	0 - 6	(0%)		ı	PENAL	TY	KILLII	٧G		8 -	9 (8	88.9%)
POWER PLAY 1 -	9 (11	.1%)			PENAL	TY I	KILLI	NG		6	- 6 (100%)													



Tampa Bay Lightning

CLUB INFORMATION

Executive Vice President, Hockey Operations.....Brian Lawton Executive Vice President of Communications Bill Wickett Media Relations Manager Brian Breseman

St. Pete Times Forum 401 Channelside Drive Tampa, FL 33602 813 301 6500 Fax: 813.301.1480 www.tampabaylightning.com

2009-10 MEETINGS

Dec. 7 at Tampa Bay - W, 3-0 Jan. 12 at Tampa Bay - L, 4-7 Jan. 31 at Washington - W, 3-2 March 4 at Washington - W, 5-4 March 12 at Washington - L. 2-3 March 20 at Tampa Bay - W, 3-1



ALL-TIME SERIES HISTORY

				то	TALS							Н	ЭМЕ							A۷	VAY			
YEAR	GP	W	L	Т	OT	PTS	GF	GA	GP	W	L	Т	ОТ	PTS	GF	GA	GP	W	L	Т	ОТ	PTS	GF	GA
92-93	2	1	0	1	-	3	7	5	1	0	0	1	-	1	2	2	1	1	0	0	-	2	5	3
93-94	5	3	1	1	-	7	21	13	3	1	1	1	-	3	14	12	2	2	0	0	-	4	7	1
94-95	4	3	0	1	-	7	11	4	2	1	0	1	-	3	4	2	2	2	0	0	-	4	7	2
95-96	6	2	2	2	-	6	10	9	3	1	1	1	-	3	3	3	3	1	1	1	-	3	7	6
96-97	5	4	1	0	-	8	17	12	2	2	0	0	-	4	11	6	3	2	1	0	-	4	6	6
97-98	5	2	3	0	-	4	15	16	3	1	2	0	-	2	10	9	2	1	1	0	-	2	5	7
98-99	5	3	2	0	-	6	27	13	2	1	1	0	-	2	12	6	3	2	1	0	-	4	15	7
99-00	5	5	0	0	0	10	25	10	3	3	0	0	0	6	15	5	2	2	0	0	0	4	10	5
00-01	5	4	1	0	0	8	16	11	2	2	0	0	0	4	6	2	3	2	1	0	0	4	10	9
01-02	5	4	0	1	0	9	15	7	3	3	0	0	0	6	10	4	2	1	0	1	0	3	5	3
02-03	5	3	2	0	0	6	14	9	2	2	0	0	0	4	6	2	3	1	2	0	0	2	8	7
03-04	6	2	4	0	0	4	15	21	3	1	2	0	0	2	7	12	3	1	2	0	0	2	8	9
05-06	8	4	2	-	2	10	21	24	4	3	0	-	1	7	12	10	4	1	2	-	1	3	9	14
06-07	8	2	4	-	2	6	32	30	4	1	2	-	1	3	19	16	4	1	2	-	1	3	13	14
07-08	8	6	2	-	0	12	26	23	4	3	1	-	0	6	14	11	4	3	1	-	0	6	12	12
08-09	6	6	0	-	0	12	30	14	3	3	0	-	0	6	16	9	3	3	0	-	0	6	14	5
09-10	6	4	2	-	0	8	20	17	3	2	1	-	0	4	10	9	3	2	1	-	0	4	10	8
Totals	94	58	26	6	4	126	322	238	47	30	11	4	2	66	171	120	47	28	15	2	2	60	151	118

SERIES INFORMATION

All-Time Series (W-L-T-OT) Current Streak Last Washington Win Last Tampa Bay Win Last Tie Last Overtime Game Overtime Record Last 10 Games (W-L-OT) Longest Unbeaten Streak Longest Winning Streak Longest Winless Streak Longest Losing Streak Washington Shutouts (Last) Tampa Bay Shutouts (Last) Last Washington Hat Trick Last Tampa Bay Hat Trick Most Washington Goals Most Tampa Bay Goals

Overall

WSH leads, 58-26-6-4 1 WSH win (3/20/10) 3/20/10 (3-1) 3/12/10 (3-2) 10/23/01 (1-1) 3/27/08 (W, 4-3 ot) 5-4-6 12 (12/15/07-12/5/09) 12 (12/15/07-12/5/09) 4 (two times) 4 (12/19/06-3/1/07) 5 (12/5/09) 2 (2/4/06) A. Semin (3/18/07) none 10 (2/3/99) 7 (1/12/10)

at Washington WSH leads, 30-11-4-2 1 TB win (3/12/10) 3/4/10 (5-4) 3/12/10 (3-2) 3/31/96 (1-1) 3/1/07 (L, 5-4 so) 3-2-4 11 (2/3/99-12/23/02) 11 (2/3/99-12/23/02) 3 (10/21/06-3/1/07) 3 (10/21/06-3/1/07) 2 (12/23/03)

none A. Semin (3/18/07) none 10 (2/3/99) 6 (10/21/06)

at Tampa Bay

WSH leads, 28-15-2-2 1 WSH win (3/20/10) 3/20/10 (3-1) 1/12/10 (7-4) 10/23/01 (1-1) 3/27/08 (W, 4-3 ot) 2-2-2 7 (12/15/07-12/5/09) 7 (12/15/07-12/5/09) 5 (2/28/04-3/23/06) 5 (2/28/04-3/23/06) 3 (12/5/09) 2 (2/4/06) J. Jagr (2/4/03) none 8 (3/2/99) 7 (1/12/10)



Tampa Bay Lightning

WASHINGTON CAPITALS VS. TAMPA BAY LIGHTNING

CAPITALS WON SEASON SERIES, 4-2-0 • TAMPA BAY 2-4-0

TAMPA BAY	L	.IGHT	NIN	G		C	APIT	ALS				ATTEND	GOAL	TEN	DERS	;					v	/. G0	DAL		
DEC 7, 2009		0)				3					12,400	SEMYON VARLA	MO	V / MI	KE S	MIT	Н		,	ALEX	OV	ECH	KIN	
JAN 12, 2010		7	,				4					13,891	ANTERO NIITTYMA	KI/	JOSE	THE	OD	ORE		Ν	1ART	IN S	T LC	OUIS	;
MAR 20, 2010		1					3					19,844	JOSE THEODORE	/ AN	TERC	NIIT	TYN	/AKI		,	ALEX	OV	ECH	KIN	
WASHINGTON	L	.IGHT	NIN	G		C	APIT	ALS				ATTEND	GOAL	TEN	DERS	;					V	/. G	DAL		
JAN 31, 2010		2	:				3					18,277	JOSE THEODO	DRE	/ MIK	E SN	1ITH			1	ALEX	OV	ECH	KIN	
MAR 4, 2010		4					5					18,277	SEMYON VARLA	MO	V / MI	KE S	MIT	Н			SCO	TT V	/ALk	ŒR	
MAR 12, 2010		3	,				2					18,277	ANTERO NIITTYMAK	I/S	EMYC	N V	ARL	AMO	V	VIN	ICEN	T LE	CA\	/ALIE	≣R
CAPITALS	GP	G	Α	Р	+/-	PIM	PP	SH	GW	EN	S	%	LIGHTNING	GP	G	Α	Р	+/-	PIM	PP	SH G	₩	EN	S	%
ALEX OVECHKIN	6	4	6	10	1	6	1	0	3	0	27	14.8	MARTIN ST LOUIS	6	2	6	8	-2	0	1	0	1	0	22	9.1
TOMAS FLEISCHMANN	6	2	5	7	2	2	1	0	0	0	10	20.0	VINCENT LECAVALIER	6	5	1	6	1	8	1	0	1	0	26	19.2
ALEXANDER SEMIN	6	2	4	6	-2	2	0	0	0	0	20	10.0	STEVEN STAMKOS	6	4	2	6	-3	2	3	0	0	0	27	14.8
MIKE GREEN	5	2	3	5	-2	6	2	0	0	0	14	14.3	KURTIS FOSTER	6	1	5	6	-2	4	0	0	0	0	15	6.7
NICKLAS BACKSTROM	6	1	4	5	2	8	1	0	0	0	12	8.3	BRANDON BOCHENSKI	3	1	4	5	1	0	0	0	0	0	6	16.7
ERIC FEHR	6	3	1	4	4	6	0	0	0	0	14	21.4	TEDDY PURCELL	3	0	3	3	0	2	0	0	0	0	5	0.0
BROOKS LAICH	6	2	2	4	0	6	1	0	0	0	20	10.0	MATT WALKER	5	1	1	2	-1	4	0	0	0	0	3	33.3
MIKE KNUBLE	5	2	1	3	2	2	0	0	0	0	9	22.2	STEPHANE VEILLEUX	6	1	1	2	0	2	0	0	0	0	7	14.3
BRENDAN MORRISON	6	0	3	3	3	0	0	0	0	0	6	0.0	ALEX TANGUAY	5	0	2	2	-1	2	0	0	0	0	3	0.0
SCOTT WALKER	3	2	0	2	0	5	0	0	1	0	6	33.3	STEVE DOWNIE	6	1	0	1	0	31	1	0	0	0	11	9.1
JASON CHIMERA	5	0	2	2	0	2	0	0	0	0	9	0.0	JEFF HALPERN	3	1	0	1	-2	2	1	0	0	0	1	100.0
TOM POTI	6	0	1	1	3	6	0	0	0	0	6	0.0	TODD FEDORUK	4	0	1	1	1	0	0	0	0	0	0	0.0
JEFF SCHULTZ	5	0	1	1	7	4	0	0	0	0	3	0.0	MIKE LUNDIN	5	0	1	1	1	2	0	0	0	0	4	0.0
DAVID STECKEL	5	0	1	1	0	5	0	0	0	0	3	0.0	VICTOR HEDMAN	6	0	1	1	-4	4	0	0	0	0	1	0.0
BOYD GORDON	3	0	1	1	1	0	0	0	0	0	3	0.0	MATTIAS OHLUND	4	0	1	1	0	2	0	0	0	0	1	0.0
ALEXANDRE GIROUX	1	0	0	0	0	0	0	0	0	0	1	0.0	ANDREJ MESZAROS	6	0	1	1	0	2	0	0	0	0	7	0.0
JOHN ERSKINE	4	0	0	0	-1	4	0	0	0	0	7	0.0	NATE THOMPSON	4	0	1	1	0	0	0	0	0	0	8	0.0
MATT BRADLEY	3	0	0	0	-1	19	0	0	0	0	2	0.0	JAMES WRIGHT	2	0	0	0	1	0	0	0	0	0	3	0.0
CHRIS CLARK	1	0	0	0	0	0	0	0	0	0	2	0.0	PAUL SZCZECHURA	4	0	0	0	0	4	0	0	0	0	7	0.0
MATHIEU PERREAULT	1	0	0	0	0	0	0	0	0	0	1	0.0	ZENON KONOPKA	5	0	0	0	-1	10	0	0	0	0	3	0.0
JOHN CARLSON	2	0	0	0	2	2	0	0	0	0	2	0.0	LUKAS KRAJICEK	1	0	0	0	-1	0	0	0	0	0	1	0.0
JOE CORVO	2	0	0	0	-1	0	0	0	0	0	2	0.0	DAVID HALE	2	0	0	0	-1	0	0	0	0	0	4	0.0
SHAONE MORRISONN	6	0	0	0	-1	0	0	0	0	0	3	0.0	MARK PARRISH	3	0	0	0	-2	2	0	0	0	0	2	0.0
ERIC BELANGER	2	0	0	0	0	0	0	0	0	0	2	0.0	RYAN MALONE	4	0	0	0	-5	2	0	0	0	0	8	0.0
TYLER SLOAN	4	0	0	0	1	0	0	0	0	0	4	0.0	MATT SMABY	3	0	0	0	0	0	0	0	0	0	4	0.0
BRIAN POTHIER	3	0	0	0	0	0	0	0	0	0	5	0.0													
													GOALTENDER	GP	MIN	GΑ		GAA	SC) W	/ L	ОТ	• ;	SA	SV%
GOALTENDER	GP	MIN	G	Α	GAA	SC) V	V L	. 0	т :	SA	SV%	ANTERO NIITTYMAKI	3	152	7	,	2.75	(0 2	2 1	C)	82	.915
SEMYON VARLAMOV	3	178		7	2.35	1	l	2 ′	1 (0	82	.915	MIKE SMITH	4	205	13	3	3.80	(0 () 3	C) 1	11	.883
JOSE THEODORE	3	159		6	2.26	C)	2 ′	1 (0	82	.927													
MICHAL NEUVIRTH	1	20		4	12.00	C)	0 () (0	15	.733	POWER PLAY 7 - 23	3 (30).4%)		F	PENA	LTY	KILL	ING	1	7 - 2	23 (7	73.9%)
POWER PLAY 6 - 2	3 (26	6.1%)			PENA	LTY I	KILL	.ING		16 - :	23 (6	69.6%)													



Toronto Maple Leafs

CLUB INFORMATION

Home Arena Air Canada Centre (18,819) Assistant Coaches Keith Acton, Tim Hunter, Rob Zettler Senior Vice President of Communications John Lashway Director of Media Relations Pat Park

Air Canada Centre 40 Bay Street, Suite 400 Toronto, Ont. M5J 2X2 416.815.5700, Fax: 416.359.9331 www.mapleleafs.com

2009-10 MEETINGS

Oct. 3 at Washington - W, 6-4 Nov. 21 at Toronto - L, 1-2 so Dec. 12 at Toronto - L, 3-6 Jan. 15 at Washington - W, 6-1



ALL-TIME SERIES HISTORY

				TC	TALS							Н	OME							A۷	VAY			
YEAR	GP	W	L	Т	ОТ	PTS	GF	GA	GP	W	L	Т	ОТ	PTS	GF	GA	GP	W	L	Т	ОТ	PTS	GF	GA
74-75	5	1	4	0	-	2	13	21	3	1	2	0	-	2	8	9	2	0	2	0	-	0	5	12
75-76	5	0	4	1	-	1	13	26	2	0	2	0	-	0	4	11	3	0	2	1	-	1	9	15
76-77	5	3	2	0	-	6	15	21	3	3	0	0	-	6	14	8	2	0	2	0	-	0	1	13
77-78	5	0	4	1	-	1	9	21	2	0	2	0	-	0	3	8	3	0	2	1	-	1	6	13
78-79	4	1	1	2	-	4	16	19	2	1	0	1	-	3	9	8	2	0	1	1	-	1	7	11
79-80	4	1	3	0	-	2	14	17	2	0	2	0	-	0	5	9	2	1	1	0	-	2	9	8
80-81	4	3	1	0	-	6	23	13	2	2	0	0	-	4	13	5	2	1	1	0	-	2	10	8
81-82	3	2	1	0	-	4	21	15	1	1	0	0	-	2	11	2	2	1	1	0	-	2	10	13
82-83	3	2	1	0	-	4	11	9	2	1	1	0	-	2	6	6	1	1	0	0	-	2	5	3
83-84	3	3	0	0	-	6	17	2	1	1	0	0	-	2	6	1	2	2	0	0	-	4	11	1
84-85	3	2	0	1	-	5	11	4	2	1	0	1	-	3	7	3	1	1	0	0	-	2	4	1
85-86	3	2	1	0	-	4	11	12	1	1	0	0	-	2	3	2	2	1	1	0	-	2	8	10
86-87	3	2	1	0	-	4	16	12	2	2	0	0	-	4	14	4	1	0	1	0	-	0	2	8
87-88	3	1	1	1	-	3	11	11	1	1	0	0	-	2	4	2	2	0	1	1	-	1	7	9
88-89	3	2	1	0	-	4	7	5	2	1	1	0	-	2	4	3	1	1	0	0	-	2	3	2
89-90	3	1	2	0	-	2	12	17	1	1	0	0	-	2	2	1	2	0	2	0	-	0	10	16
90-91	3	1	2	0	-	2	10	13	2	1	1	0	-	2	7	8	1	0	1	0	-	0	3	5
91-92	3	3	0	0	-	6	13	7	2	2	0	0	-	4	8	3	1	1	0	0	-	2	5	4
92-93	2	2	0	0	-	4	9	6	1	1	0	0	-	2	3	1	1	1	0	0	-	2	6	5
93-94	2	0	2	0	-	0	2	9	1	0	1	0	-	0	1	2	1	0	1	0	-	0	1	7
94-95										Т	eams	did no	ot mee	et in 199	4-95									
95-96	2	1	1	0	-	2	5	9	1	1	0	0	-	2	4	3	1	0	1	0	-	0	1	6
96-97	2	2	0	0	-	4	9	4	1	1	0	0	-	2	6	3	1	1	0	0	-	2	3	1
97-98	2	2	0	0	-	4	9	4	1	1	0	0	-	2	5	3	1	1	0	0	-	2	4	1
98-99	4	3	1	0	-	6	16	11	2	2	0	0	-	4	8	4	2	1	1	0	-	2	8	7
99-00	4	1	2	1	0	3	14	15	2	1	1	0	0	2	8	7	2	0	1	1	0	1	6	8
00-01	3	2	0	0	1	5	10	9	2	1	0	0	1	3	7	7	1	1	0	0	0	2	3	2
01-02	4	1	2	1	0	3	11	13	2	0	1	1	0	1	5	6	2	1	1	0	0	2	6	7
02-03	4	0	3	0	1	1	10	19	2	0	2	0	0	0	3	10	2	0	1	0	1	1	7	9
03-04	4	0	2	2	0	2	7	11	2	0	1	1	0	1	4	5	2	0	1	1	0	1	3	6
05-06	4	3	1	-	0	6	18	14	2	2	0	-	0	4	9	5	2	1	1	-	0	2	9	9
06-07	4	2	2	-	0	4	9	13	2	1	1	-	0	2	6	8	2	1	1	-	0	2	3	5
07-08	4	2	2	-	0	4	13	8	2	1	1	-	0	2	4	4	2	1	1	-	0	2	9	4
08-09	4	2	1	-	1	5	9	7	2	1	1	-	0	2	5	3	2	1	0	-	1	3	4	4
09-10	4	2	1	-	1	5	16	13	2	2	0	-	0	4	12	5	2	0	1	-	1	1	4	8
Totals	118	55	49	10	4	124	410	410	58	35	20	4	1	75	218	169	58	20	29	6	3	49	192	241

SERIES INFORMATION

All-Time Series (W-L-T-OT) Current Streak Last Washington Win Last Toronto Win Last Tie Last Overtime Game Overtime Record Last 10 Games (W-L-OT) Longest Unbeaten Streak Longest Winning Streak Longest Winless Streak Longest Losing Streak Washington Shutouts (Last) Toronto Shutouts (Last) Last Washington Hat Trick Last Toronto Hat Trick Most Washington Goals Most Toronto Goals

Overall

WSH leads, 55-49-10-4 1 WSH win (1/15/10) 1/15/10 (6-1) 12/12/09 (6-3) 12/19/03 (2-2) 11/21/09 (L, 2-1 so) 1-4-6 5-3-2 8 (12/17/83-12/10/85) 7 (2/16/96-1/1/99) 8 (11/26/03-1/21/04) 4 (two times) 4 (11/1/91) 3 (3/6/07) P. Bondra (2/1/01) G. Leeman (1/8/90) 11 (12/11/81)

10 (2/12/77)

at Washington

WSH leads, 35-20-4-1 2 WSH wins (10/3/09-1/15/10) 1/15/10 (6-1) 3/5/09 (2-1) 12/19/03 (2-2) 12/19/03 (T, 2-2) 0-1-3 7-3-0 7 (1/27/84-12/18/87) 6 (2/16/96-11/5/99) 7 (3/1/01-1/21/04) 3 (two times) 3 (11/1/91) none P. Bondra (2/1/01) none 11 (12/11/81) 7 (11/2/06)

at Toronto

WSH trails, 20-29-6-3

3 TOR wins (3/24/09-12/12/09) 12/6/08 (2-1) 12/12/09 (6-3) 10/13/03 (2-2) 11/21/09 (L, 2-1 so) 1-3-3 4-4-2 6 (4/3/82-10/16/85) 6 (4/3/82-10/16/85) 12 (11/30/74-3/28/79) 4 (3/20/76-11/16/77) 1 (1/28/84) 3 (3/6/07) G. Charron (12/26/79) G. Leeman (1/8/90) 8 (two times) 10 (2/12/77)



Toronto Maple Leafs

WASHINGTON CAPITALS VS. TORONTO MAPLE LEAFS

CAPITALS WON SEASON SERIES, 2-1-1 • TORONTO 2-2-0

TORONTO	MA	PLE	LEA	FS		CA	APIT	ALS				ATTEND	GOALTI	END	ERS						W.	GO	AL		
NOV 21, 2009		2 (S	(O)				1					19,455	VESA TOSKALA / S	EM	/ON \	/ARI	_AM	OV		P	HILI	P KE	SSE	ΞL	
DEC 12, 2009		6					3					19,316	VESA TOSKALA / I	MIC	HAL N	۱EU	/IRT	Ή		1	MAT	T ST	ALA	N	
WASHINGTON	MA	PLE	LEA	FS		CA	APIT	ALS				ATTEND	GOALTI	END	ERS						W.	GO	AL		
OCT 3, 2009		4					6					18,277	SEMYON VARLAMOV	/ JO	NAS	GUS	TAV	SSON	I	BRE	NDA	N M	ORR	ISO	N
JAN 15, 2010		1					6					18,277	JOSE THEODORE	E / V	ESA	TOS	KAL	Α			ERI	C FE	HR		
CAPITALS	GP	G	Α	Р	+/-	PIM	PP	SH (₩	EN	S	%	MAPLE LEAFS	GP	G	Α	Р	+/- F	PIM	PP :	SH G	W I	EN	S	%
ALEX OVECHKIN	4	4	8	12	6	2	1	0	0	0	17	23.5	ALEXEI PONIKAROVSKY	Y 4	2	2	4	0	4	1	0	0	0	12	16.7
ALEXANDER SEMIN	3	2	4	6	3	0	0	0	0	0	11	18.2	MIKHAIL GRABOVSKI	3	1	3	4	4	0	0	0	0	0	13	7.7
NICKLAS BACKSTROM	4	2	4	6	5	2	0	0	0	0	6	33.3	PHILIP KESSEL	3	1	3	4	1	0	1	0	0	0	7	14.3
MIKE GREEN	4	0	5	5	1	10	0	0	0	0	6	0.0	NIKLAS HAGMAN	4	3	0	3	1	2	0	0	0	0	21	14.3
MIKE KNUBLE	3	3	0	3	1	0	2	0	0	0	6	50.0	LEE STEMPNIAK	4	2	1	3	-2	2	0	1	0	0	7	28.6
BROOKS LAICH	4	1	2	3	0	0	0	0	0	0	16	6.2	MATT STAJAN	4	2	1	3	-3	0	0	0	1	0	8	25.0
TOMAS FLEISCHMANN	3	1	1	2	-2	0	1	0	0	0	4	25.0	TOMAS KABERLE	4	1	2	3	-2	0	1	0	0	0	9	11.1
BRENDAN MORRISON	4	1	1	2	1	2	0	0	1	0	4	25.0	IAN WHITE	4	0	2	2	-1	0	0	0	0	0	6	0.0
MILAN JURCINA	2	0	2	2	2	0	0	0	0	0	1	0.0	FRANCOIS BEAUCHEMI	N 4	0	2	2	-5	0	0	0	0	0	5	0.0
ERIC FEHR	3	1	0	1	1	2	0	0	1	0	6	16.7	JOHN MITCHELL	3	0	1	1	-3	0	0	0	0	0	7	0.0
TOM POTI	3	1	0	1	2	2	0	0	0	0	7	14.3	JEFF FINGER	3	0	1	1	1	0	0	0	0	0	2	0.0
JASON CHIMERA	1	0	1	1	1	17	0	0	0	0	2	0.0	JASON BLAKE	4	0	1	1	-1	6	0	0	0	0	9	0.0
JOHN ERSKINE	3	0	1	1	0	2	0	0	0	0	2	0.0	LUKE SCHENN	3	0	1	1	0	2	0	0	0	0	2	0.0
CHRIS CLARK	3	0	1	1	0	0	0	0	0	0	8	0.0	JAMAL MAYERS	4	0	0	0	-1	8	0	0	0	0	4	0.0
BOYD GORDON	2	0	0	0	-1	4	0	0	0	0	1	0.0	VIKTOR STALBERG	1	0	0	0	-1	0	0	0	0	0	3	0.0
DAVID STECKEL	4	0	0	0	-2	0	0	0	0	0	2	0.0	MIKE KOMISAREK	2	0	0	0	-1	2	0	0	0	0	3	0.0
SHAONE MORRISONN	3	0	0	0	1	17	0	0	0	0	0	0.0	COLTON ORR	4	0	0	0	-1	7	0	0	0	0	3	0.0
JOHN CARLSON	2	0	0	0	1	0	0	0	0	0	3	0.0	TYLER BOZAK	1	0	0	0	0	0	0	0	0	0	0	0.0
BRIAN POTHIER	2	0	0	0	0	0	0	0	0	0	4	0.0	JAY ROSEHILL	1	0	0	0	0	7	0	0	0	0	0	0.0
JAY BEAGLE	1	0	0	0	0	0	0	0	0	0	3	0.0	RICKARD WALLIN	2	0	0	0	-1	0	0	0	0	0	1	0.0
MATHIEU PERREAULT	2	0	0	0	0	0	0	0	0	0	0	0.0	GARNET EXELBY	2	0	0	0	1	0	0	0	0	0	0	0.0
QUINTIN LAING	1	0	0	0	-1	0	0	0	0	0	2	0.0	CARL GUNNARSSON	2	0	0	0	1	0	0	0	0	0	3	0.0
ANDREW GORDON	1	0	0	0	-1	0	0	0	0	0	0	0.0	NIKOLAI KULEMIN	3	0	0	0	-1	0	0	0	0	0	4	0.0
MATT BRADLEY	4	0	0	0	-2	0	0	0	0	0	4	0.0	WAYNE PRIMEAU	3	0	0	0	-2	0	0	0	0	0	6	0.0
JEFF SCHULTZ	3	0	0	0	1	0	0	0	0	0	3	0.0													
BOYD KANE	1	0	0	0	-1	0	0	0	0	0	2	0.0	GOALTENDER	GP	MIN	G/	A	GAA	so	w	L	ОТ	S	SA	SV%
TYLER SLOAN	2	0	0	0	0	2	0	0	0	0	0	0.0	VESA TOSKALA	4	204	13	3	3.82	C) 2	1	0	10	01	.871
													JONAS GUSTAVSSON	1	38	;	3	4.71	C	0	1	0		19	.842
GOALTENDER	GP	MIN	G	Α	GAA	so	w	L	ОТ	. ;	SA	SV%													
JOSE THEODORE	1	59		1	1.01	0) 1	0	0)	29	.966	POWER PLAY 3 - 17	7 (17	.6%)		ı	PENAL	TY I	KILLII	NG	1	1 - 1	5 (7	3.3%)
SEMYON VARLAMOV	2	125		5	2.40	0) 1	0	1		70	.929													
MICHAL NEUVIRTH	1	59		6	6.02	0	0)	36	.833													
POWER PLAY 4 - 1	5 (26	5.7%)			PENA	LTY F	KILLI	NG	1	4 -	17 (8	32.4%)													



Vancouver Canucks

CLUB INFORMATION

Stanley Cups none General Manager Mike Gillis Assistant Coaches Ryan Walter, Darryl Williams 2008-09 Playoffs. W. Conf. semifinals (def by CHI, 4-2)

General Motors Place 800 Griffiths Place Vancouver, BC V6B 6G1 604 899 4600 Fax: 604.899.4640 www.canucks.com



Dec. 18 at Vancouver - L, 2-3



ALL-TIME SERIES HISTORY

				то	TALS							Н	OME							ΑV	VAY			
YEAR	GP	W	L	Т	ОТ	PTS	GF	GA	GP	W	L	Т	ОТ	PTS	GF	GA	GP	W	L	Т	ОТ	PTS	GF	GA
74-75	4	0	4	0	-	0	9	19	2	0	2	0	-	0	5	10	2	0	2	0	-	0	4	9
75-76	4	0	4	0	-	0	9	21	2	0	2	0	-	0	5	10	2	0	2	0	-	0	4	11
76-77	4	2	2	0	-	4	11	14	2	2	0	0	-	4	8	5	2	0	2	0	-	0	3	9
77-78	4	0	4	0	-	0	7	16	2	0	2	0	-	0	4	9	2	0	2	0	-	0	3	7
78-79	4	3	1	0	-	6	19	15	2	1	1	0	-	2	6	8	2	2	0	0	-	4	13	7
79-80	4	3	1	0	-	6	17	13	2	2	0	0	-	4	9	5	2	1	1	0	-	2	8	8
80-81	4	1	1	2	-	4	11	11	2	1	1	0	-	2	5	5	2	0	0	2	-	2	6	6
81-82	3	1	1	1	-	3	11	11	2	1	0	1	-	3	11	8	1	0	1	0	-	0	0	3
82-83	3	1	1	1	-	3	6	7	1	0	0	1	-	1	1	1	2	1	1	0	-	2	5	6
83-84	3	2	1	0	-	4	13	11	2	1	1	0	-	2	7	7	1	1	0	0	-	2	6	4
84-85	3	3	0	0	-	6	14	6	1	1	0	0	-	2	3	2	2	2	0	0	-	4	11	4
85-86	3	2	0	1	-	5	11	8	2	2	0	0	-	4	7	4	1	0	0	1	-	1	4	4
86-87	3	3	0	0	-	6	14	7	1	1	0	0	-	2	3	2	2	2	0	0	-	4	11	5
87-88	3	3	0	0	-	6	13	6	2	2	0	0	-	4	10	4	1	1	0	0	-	2	3	2
88-89	3	2	1	0	-	4	9	6	1	1	0	0	-	2	3	0	2	1	1	0	-	2	6	6
89-90	3	0	2	1	-	1	7	12	2	0	2	0	-	0	3	8	1	0	0	1	-	1	4	4
90-91	3	2	1	0	-	4	9	8	1	1	0	0	-	2	5	3	2	1	1	0	-	2	4	5
91-92	3	1	1	1	-	3	11	10	2	1	0	1	-	3	10	7	1	0	1	0	-	0	1	3
92-93	2	0	1	1	-	1	6	7	1	0	0	1	-	1	3	3	1	0	1	0	-	0	3	4
93-94	2	2	0	0	-	4	7	4	1	1	0	0	-	2	3	2	1	1	0	0	-	2	4	2
94-95										٦	eams	did no	ot mee	et in 1994	4-95									
95-96	2	1	0	1	-	3	13	4	1	1	0	0	-	2	9	0	1	0	0	1	-	1	4	4
96-97	2	2	0	0	-	4	9	3	1	1	0	0	-	2	4	1	1	1	0	0	-	2	5	2
97-98	2	2	0	0	-	4	5	3	1	1	0	0	-	2	2	1	1	1	0	0	-	2	3	2
98-99	2	0	2	0	-	0	2	6	1	0	1	0	-	0	1	2	1	0	1	0	-	0	1	4
99-00	1	0	1	0	0	0	3	6	0	0	0	0	0	0	0	0	1	0	1	0	0	0	3	6
00-01	2	2	0	0	0	4	7	5	1	1	0	0	0	2	3	2	1	1	0	0	0	2	4	3
01-02	1	0	1	0	0	0	1	5	1	0	1	0	0	0	1	5	0	0	0	0	0	0	0	0
02-03	1	0	1	0	0	0	0	6	0	0	0	0	0	0	0	0	1	0	1	0	0	0	0	6
03-04	1	0	1	0	0	0	1	6	1	0_	_ 1	0	0	0	_ 1	6	0	0	0	0	0	0	0	0
05-06											eams	did no												
06-07	1	0	0	-	1	1	2	2	0	0	0	-	0	0	0	0	1	0	0	-	1	1	2	2
07-08	1	0	1	-	0	0	2	3	1	0	1	-	0	0	2	3	0	0	0	-	0	0	0	0
08-09	1	1	0	-	0	2	5	1	1	1	0	-	0	2	5	1	0	0	0	-	0	0	0	0
09-10	1	0	1	-	0	0	2	3	0	0	0	-	0	0	0	0	1	0	1	-	0	0	2	3
Totals	83	39	34	9	1	88	266	265	42	23	15	4	0	50	139	124	41	16	19	5	1	38	127	141

SERIES INFORMATION

All-Time Series (W-L-T-OT) Current Streak Last Washington Win Last Vancouver Win Last Tie Last Overtime Game Overtime Record Last 10 Games (W-L-T-OT) Longest Unbeaten Streak Longest Winning Streak Longest Winless Streak Longest Losing Streak Washington Shutouts (Last) Vancouver Shutouts (Last) Last Washington Hat Trick Last Vancouver Hat Trick Most Washington Goals

Most Vancouver Goals

Overall

WSH leads, 39-34-9-1 1 VAN win (12/18/09) 10/13/08 (5-1) 12/18/09 (3-2) 2/10/96 (4-4) 10/27/06 (L, 3-2 so) 4-1-5 2-0-2 3-6-0-1 6-4-0-0 13 (10/28/84-10/25/88) 7 (10/28/86-10/25/88) 9 (12/17/74-10/13/76) 9 (12/17/74-10/13/76) 2 (3/12/96) 2 (3/23/03) none M. Gartner (2/20/87) none D. Lever (2/1/75) none 9 (3/12/96) 7 (two times)

at Washington

WSH leads, 23-15-4-0 1 WSH win (10/13/08) 10/13/08 (5-1) 10/26/07 (3-2) 3/2/93 (3-3) 11/22/00 (W, 3-2) 8 (2/5/91-11/4/97) 7 (2/26/85-3/5/89) 4 (1/23/75-1/6/76) 4 (1/23/75-1/6/76) 2 (3/12/96) 9 (3/12/96) 7 (3/2/75)

at Vancouver

WSH trails, 16-19-5-1 3 VAN wins (3/23/03-12/18/09) 2/14/01 (4-3 ot) 12/18/09 (3-2) 2/10/96 (4-4) 10/27/06 (L, 3-2 so) 2-1-3 4-4-1-1 9 (2/18/83-10/25/88) 4 (two times) 8 (12/17/74-1/31/78) 8 (12/17/74-1/31/78) none 2 (3/23/03) M. Gartner (2/20/87) D. Lever (2/1/75) 7 (12/9/78) 7 (10/14/75)



Vancouver Canucks

WASHINGTON CAPITALS VS. VANCOUVER CANUCKS

CAPITALS LOST SEASON SERIES, 0-1-0 • VANCOUVER 1-0-0

VANCOUVER		CANL	JCK	3		С	APIT	ALS				ATTEND	GOALTENDERS W. GOAL	
DEC 18, 2009		3	3				2					18,810	ROBERTO LUONGO / JOSE THEODORE MASON RAYMON	1D
CAPITALS	GP	G	Α	Р	+/-	PIM	PP	SH	ЭW	EN	s	%	CANUCKS GP G A P +/- PIM PP SH GW EN	S %
ALEXANDER SEMIN	1	1	0	1	1	0	0	0	0	0	7	14.3	MASON RAYMOND 1 2 0 2 1 0 1 0 1 0	3 66.7
CHRIS CLARK	1	1	0	1	1	0	0	0	0	0	1	100.0	RYAN KESLER 1 1 1 2 1 0 0 0 0 0	3 33.3
ERIC FEHR	1	0	1	1	1	0	0	0	0	0	1	0.0	ANNIK HANSEN 1 0 1 1 1 0 0 0 0 0	0.0
BROOKS LAICH	1	0	1	1	1	0	0	0	0	0	2	0.0	CHRISTIAN EHRHOFF 1 0 1 1 0 0 0 0 0 0	2 0.0
BRENDAN MORRISON	N 1	0	0	0	1	0	0	0	0	0	0	0.0	HENRIK SEDIN 1 0 1 1 0 2 0 0 0 0	1 0.0
KARL ALZNER	1	0	0	0	1	0	0	0	0	0	0	0.0	VILLIE MITCHELL 1 0 0 0 0 0 0 0 0 0	0.0
MIKE KNUBLE	1	0	0	0	-2	0	0	0	0	0	1	0.0	RYAN JOHNSON 1 0 0 0 0 2 0 0 0 0	0.0
NICKLAS BACKSTRO	M 1	0	0	0	-1	0	0	0	0	0	3	0.0	RICK RYPIEN 1 0 0 0 1 2 0 0 0 0	0.0
KYLE WILSON	1	0	0	0	-1	0	0	0	0	0	0	0.0	TANNER GLASS 1 0 0 0 -1 0 0 0 0 0	1 0.0
MIKE GREEN	1	0	0	0	-1	0	0	0	0	0	2	0.0	SHANE O'BRIEN 1 0 0 0 -1 0 0 0 0	0.0
JEFF SCHULTZ	1	0	0	0	0	0	0	0	0	0	0	0.0	STEVE BERNIER 1 0 0 0 -1 0 0 0 0 0	1 0.0
ALEX OVECHKIN	1	0	0	0	-1	0	0	0	0	0	3	0.0	ALEXANDRE BURROWS 1 0 0 0 1 0 0 0 0 0	2 0.0
TOMAS FLEISCHMAN	N 1	0	0	0	-1	0	0	0	0	0	0	0.0	ARON ROME 1 0 0 0 1 0 0 0 0	2 0.0
DAVID STECKEL	1	0	0	0	1	0	0	0	0	0	3	0.0	XEVIN BIEKSA 1 0 0 0 0 2 0 0 0 0	1 0.0
SHAONE MORRISON	N 1	0	0	0	-1	0	0	0	0	0	1	0.0	YLE WELLWOOD 1 0 0 0 -1 0 0 0 0	1 0.0
JOHN ERSKINE	1	0	0	0	1	2	0	0	0	0	0	0.0	DANIEL SEDIN 1 0 0 0 -1 0 0 0 0	1 0.0
MATT BRADLEY	1	0	0	0	0	0	0	0	0	0	2	0.0	MIKAEL SAMUELSSON 1 0 0 0 -1 0 0 0 0 0	2 0.0
TOM POTI	1	0	0	0	0	4	0	0	0	0	1	0.0	SAMI SALO 1 0 0 0 0 0 0 0 0	0.0
GOALTENDER	GP	MIN	G	A	GAA	S	o w	/ L	. 0	Т	SA	SV%	GOALTENDER GP MIN GA GAA SO W L OT SA	A SV%
JOSE THEODORE	1	58		3	3.07	(0 () 1	(0	20	.850	ROBERTO LUONGO 1 59 2 2.01 0 1 0 0 2	7 .926
POWER PLAY	0 - 4	(0%)			PENA	LTY	KILL	ING		2 -	3 (6	66.7%)	POWER PLAY 1 - 3 (33.3%) PENALTY KILLING 4 -	4 (100%)



Updated Career Leaders

GAMES PLAYED

1.	Calle Johansson	983
2.	Peter Bondra	
3.	Kelly Miller	940
4.	Dale Hunter	872
5.	Michal Pivonka	825
6.	Mike Gartner	758
7.	Rod Langway	726
8.	Olie Kolzig	711
9.	Steve Konowalchuk	693
10	Kevin Hatcher	685

GOALS

_	
1.	Peter Bondra472
2.	Mike Gartner 397
3.	Alex Ovechkin269
4.	Mike Ridley218
5.	Bengt Gustafsson 196
6.	Dave Christian 193
7.	Bob Carpenter188
8.	Dennis Maruk182
9.	Dale Hunter 181
	Michal Pivonka 181

ASSISTS

1.	Michal Pivonka	418
2.	Mike Gartner	392
3.	Dale Hunter	375
4.	Calle Johansson	361
5.	Peter Bondra	360
6.	Bengt Gustafsson	359
7.	Scott Stevens	331
8.	Mike Ridley	329
9.	Kevin Hatcher	277
10.	Sergei Gonchar	272

PENALTY MINUTES

Dale Hunter	2,003
Scott Stevens	1,628
Craig Berube	1,202
Alan May	1,189
Brendan Witt	1,035
Kevin Hatcher	999
Mike Gartner	770
Yvon Labre	756
Greg Adams	694
Joe Reekie	688
	Dale Hunter

POWER-PLAY GOALS

1.	Peter Bondra137
2.	Mike Gartner98
3.	Alex Ovechkin91
4.	Dale Hunter72

SHORTHANDED GOALS

Peter Bondra32
Mike Ridley17
Bengt Gustafsson 17
Kelly Miller15

GAME-WINNING GOALS

1.	Peter Bondra7	13
2.	Mike Gartner5	, 4
3.	Alex Ovechkin4	11
4.	Bengt Gustafsson3	33
	3	

PLUS/MINUS RATING

1.	Rod Langway+117
2.	Scott Stevens+88
3.	Joe Reekie+86
4.	Jeff Schultz+80
5.	Kelly Miller+75
6.	Peter Bondra+74

GOALTENDING (MINIMUM 3,000 MIN.)

GAMES PLAYED

1.	Olie Kolzig/ I
2.	Don Beaupre26
3.	Al Jensen 17

MINUTES

1.	Olie Kolzig41,259
2.	Don Beaupre 15,186
3.	Al Jensen 9,614

WINS

1.	Olie Kolzig30
2.	Don Beaupre128
3.	Al Jensen94

GOALS-AGAINST AVERAGE

1.	Jim Carey2.37
2.	Rick Tabaracci2.55
3.	Olie Kolzig2.70

SAVE PERCENTAGE

1.	Olie Kolzig	90
2.	Jose Theodore	90
3.	Rick Tabaracci	899

SAVES

1.	Olie Kolzig	18,013
2.	Don Beaupre	6,040
3.	Ron Low	4,630

SHUTOUTS

1.	Olie Kolzig	
	Jim Carey	
3.	Don Beaupre	

TOP 50 POINT SCORERS

	.	• • • • • • • • • • • • • • • • • • • •													
No.	Player	Years	GP	G	Α	P	PIM	No.	Player	Years	GP	G	Α	P	PIM
1.	Peter Bondra	1990-04	961	472	353	825	679	26.	Alan Haworth	1982-87	346	129	139	268	249
2.	Mike Gartner	1979-89	758	397	392	789	770	27.	Nicklas Backstrom	2007-	246	69	189	258	120
3.	Michal Pivonka	1986-99	825	181	418	599	478	28.	Joe Juneau	1993-99	321	63	173	236	100
4.	Dale Hunter	1987-99	872	181	375	556	2003	29.	Gaetan Duchesne	1981-87	451	87	138	225	251
5.	Bengt Gustafsson	1979-89	629	196	359	555	196	30.	Mike Green	2005-	317	71	149	220	238
6.	Mike Ridley	1986-94	588	218	329	547	250	31.	Dainius Zubrus	2000-07	331	86	130	216	260
7.	Alex Ovechkin	2005-	396	269	260	529	305	32.	Jeff Halpern	1999-06	438	87	127	214	351
8.	Calle Johansson	1989-03	983	113	361	474	449	33.	Dino Ciccarelli	1988-92	223	112	97	209	278
9.	Dennis Maruk	1978-83	343	182	249	431	365	34.	Rod Langway	1982-93	726	25	177	202	502
10.	Scott Stevens	1982-90	601	98	331	429	1628	35.	Jaromir Jagr	2001-04	190	83	118	201	106
11.	Kevin Hatcher	1984-94	685	149	277	426	999	36.	Brooks Laich	2004-	393	84	105	189	157
12.	Dave Christian	1983-90	504	193	224	417	107	37.	Al lafrate	1990-94	256	58	118	176	616
13.	Sergei Gonchar	1994-04	654	144	272	416	517	38.	Andrei Nikolishin	1996-02	407	58	113	171	174
14.	Kelly Miller	1986-99	940	162	246	408	436	39.	Rick Green	1976-82	377	31	127	158	381
15.	Bob Carpenter	1981-87, '92-93	490	188	207	395	462	40.	Robert Picard	1977-80	230	42	114	156	308
16.	Adam Oates	1997-01	387	73	290	363	126	41.	Geoff Courtnall	1988-90	159	77	77	154	216
17.	Larry Murphy	1983-89	453	85	259	344	332	42.	Greg Adams	1983-88	331	55	98	153	694
18.	Steve Konowalchuk	1992-04	693	146	196	342	619	43.	Chris Simon	1996-02	320	72	79	151	666
19.	Alexander Semin	2003-	327	148	152	300	323	44.	Gerry Meehan	1975-79	208	65	79	144	33
	Dmitri Khristich	1990-02	419	140	160	300	218	45.	Darren Veitch	1980-86	319	25	118	143	181
21.	Craig Laughlin	1982-88	428	110	173	283	284	46.	Robert Lang	2002-04	145	51	92	143	46
22.	Ryan Walter	1978-82	307	114	163	277	468	47.	Ulf Dahlen	1999-02	217	53	84	138	22
23.	Bobby Gould	1981-89	600	134	142	276	476	48.	Richard Zednik	1995-07	289	69	65	134	213
24.	Guy Charron	1976-81	320	118	156	274	54	49.	Tomas Fleischmann	2005-	260	56	72	128	74
25.	Sylvain Cote	1991-02	622	75	195	270	336		Michael Nylander	2002-04, '07-09	186	37	91	128	100



Updated Single-Season Leaders

GAMES PLAYED

1.	Craig Berube (1993-94)	84
	Sylvain Cote (1993-94)	84
	Calle Johansson (1993-94)	84
	Kelly Miller (1993-94)	84
	Dale Hunter (1992-93)	84
	Kelly Miller (1992-93)	84
	Mike Ridley (1992-93)	84

POINTS

1.	Dennis Maruk (1981-82)	136
2.	Alex Ovechkin (2007-08)	112
3.	Alex Ovechkin (2008-09)	110
4.	Alex Ovechkin (2009-10)	109
5.	Alex Ovechkin (2005-06)	106
6.	Mike Gartner (1984-85)	102
7.	Nicklas Backstrom (2009-10)	101
8.	Dennis Maruk (1980-81)	97
9.	Bob Carpenter (1984-85)	95
10.	Mike Gartner (1980-81)	94

GOALS

1.	Alex Ovechkin (2007-08)	6
2.	Dennis Maruk (1981-82)	60
3.	Alex Ovechkin (2008-09)	56
4.	Bob Carpenter (1984-85)	53
5.	Alex Ovechkin (2005-06)	52
	Peter Bondra (1997-98)	52
	Peter Bondra (1995-96)	52
8.	Alex Ovechkin (2009-10)	50
	Mike Gartner (1984-85)	50
	Dennis Maruk (1980-81)	50

ASSISTS

1.	Dennis Maruk (1981-82)	76
2.	Adam Oates (2000-01)	69
3.	Nicklas Backstrom (2009-10)	68
4.	Nicklas Backstrom (2008-09)	66
5.	Michal Pivonka (1995-96)	65
6.	Scott Stevens (1988-89)	61
7.	Scott Stevens (1987-88)	60
	Adam Oates (1996-97)	60
9.	Alex Ovechkin (2009-10)	59
	Dale Hunter (1992-93)	59
	Dennis Maruk (1978-79)	59

PENALTY MINUTES

1.	Alan May (1989-90)	339
2.	Craig Berube (1993-94)	305
3.	Neil Sheehy (1989-90)	29
4.	Scott Stevens (1986-87)	285
5.	Randy Holt (1980-81)	275
6.	Alan May (1992-93)	268
7.	Alan May (1990-91)	264
8.	Randy Holt (1981-82)	250
9.	Paul Mulvey (1979-80)	240
10.	Dale Hunter (1987-88)	238
	• •	

ועע	ER-PLAY GUALS	
1.	Alex Ovechkin (2007-08)	22
	Peter Bondra (2000-01)	22
2.	Alex Ovechkin (2005-06)	21
3.	Dennis Maruk (1981-82)	20
4.	Alex Ovechkin (2008-09)	19
	Mike Gartner (1987-88)	19
	Ryan Walter (1981-82)	19
7.	Mike Green (2008-09)	18
	Dave Christian (1985-86)	18
	Chris Valentine (1981-82)	18

SHORTHANDED GOALS

1.	Peter Bondra (1994-95)	6
	Mike Gartner (1986-87)	ć
3.	Matt Pettinger (2005-06)	ō
	Peter Bondra (1997-98)	ō
	Mike Ridley (1991-92)	ō
	Mike Ridley (1990-91)	ō
	Bengt Gustafsson (1987-88)	ō

GAME-WINNING GOALS

1.	Peter Bondra (1997-98)	13
2.	Alex Ovechkin (2007-08)	11
	Mike Gartner (1984-85)	11
3.	Alex Ovechkin (2008-09) .	10
	Mike Gartner (1986-87)	10
5.		
	Mike Ridley (1988-89)	9

PLUS/MINUS RATING

	mintoo it/tilito	
1.	Jeff Schultz (2009-10)	+50
2.	Alex Ovechkin (2009-10)	+45
3.	Mike Green (2009-10)	+39
4.	Nicklas Backstrom (2009-10)	+37
5.	Alexander Semin (2009-10)	+36
	Alan Haworth (1985-86)	+36
7.	Rod Langway (1984-85)	+35
8.	Darren Veitch (1984-85)	+31
9.	Sylvain Cote (1993-94)	+30
10.	Dmitri Khristich (1992-93)	+29
	Bengt Gustafsson (1983-84).	+29

GOALTENDING

GAMES PLAYED

1.	Olie Kolzig (1999-00)73
2.	Olie Kolzig (2000-01)72
3.	Jim Carey (1995-96)71
	Olie Kolzig (2001-02)71

MINUTES

1.	Olie Kolzig (1999-00)4,371
2.	Olie Kolzig (2000-01)4,278
3.	Olie Kolzig (2001-02)4,131

WINS

1.	Olie Kolzig (1999-00)	41
2.	Olie Kolzig (2000-01)	37
3.	Jim Carey (1995-96)	35

GOALS-AGAINST AVERAGE

1.	Jim Carey (1994-95)	2.13
2.	Olie Kolzig (1997-98)	2.20
3.	Olie Kolzig (1999-00)	2.24

SAVE PERCENTAGE

1.	Olie Kolzig (1997-98)	920
2.	Olie Kolzig (2002-03)	919
3.	Olie Kolzig (1999-00)	917

SHUTOUTS

1.	Jim Carey (1995-96)9
2.	Olie Kolzig (2001-02)6
3.	Olie Kolzig (2000-01)5
	Olie Kolzig (1999-00)5
	Olie Kolzig (1997-98)5
	Don Beaupre (1990-91) 5

TOP CAREER GOALTENDERS

MINIMUM 3,000 MINUTES PLAYED; RANKED BY GOALS-AGAINST AVERAGE

No.	Player	Years	GP	MIN	w	L	T/OT	GA	GAA	SO	SA	PCT
1.	Jim Carey	1994-97	139	7,966	70	48	15	315	2.37	14	3,269	.904
2.	Rick Tabaracci	1992-99	69	3,700	21	31	7	157	2.55	6	1,656	.905
3.	Olie Kolzig	1989-08	711	41,259	301	293	86	1,860	2.70	35	19,873	.906
4.	Jose Theodore	2008-	104	5,873	62	24	12	278	2.84	3	2,924	.905
5.	Pat Riggin	1982-86	143	8,217	67	46	19	414	3.02	6	3,550	.883
6.	Don Beaupre	1988-94	269	15,186	128	96	27	773	3.05	12	6,813	.887
7.	Pete Peeters	1985-89	139	7,773	70	41	15	396	3.06	7	3,496	.887
8.	Bob Mason	1983-90	76	4,155	35	29	7	219	3.16	1	1,978	.889
9.	Brent Johnson	2005-09	96	5,220	34	41	12	279	3.21	1	2,827	.901
10.	Al Jensen	1981-87	173	9,614	94	48	18	523	3.26	8	N/A	N/A
11.	Clint Malarchuk	1987-89	96	5,354	40	38	11	295	3.31	5	2,485	.881
12.	Mike Liut	1989-92	64	3,435	27	27	5	201	3.51	2	1,561	.871
13.	Jim Hrivnak	1989-93	59	3,067	28	19	3	180	3.52	0	1,470	.878
14.	Gary Inness	1978-81	54	3,014	16	24	12	183	3.64	0	N/A	N/A
15.	Wayne Stephenson	1979-81	76	4,156	22	31	15	253	3.65	1	N/A	N/A
16.	Jim Bedard	1977-79	73	4,232	17	40	13	278	3.94	1	N/A	N/A
17.	Mike Palmateer	1980-81	60	3,263	20	26	11	219	4.03	2	N/A	N/A
18.	Dave Parro	1980-84	77	4,015	21	36	10	274	4.09	2	N/A	N/A
19.	Bernie Wolfe	1975-79	120	6,104	20	61	21	424	4.17	1	N/A	N/A
20.	Ron Low	1974-77	145	7,795	30	94	9	631	4.86	1	N/A	N/A



TEAM RECORDS - SEASON	MOST LOSSES	MOST GOALS SCORED	MOST TIMES SHUTOUT
	67 1974-75 (8-67-5)	330 1991-92	12 1974-75
MOST POINTS 121 2009-10 (54-15-13)	59 1975-76 (11-59-10)	325 1992-93	11 1998-99
108 2008-09 (50-24-8)	49 1977-78 (17-49-14)	322 1984-85	9 Twice; most recent 1996-97
107 1985-86 (50-23-7)	At Home	At Home	At Home
At Home	28 1974-75 (7-28-5)	189 1981-82	9 1974-75
66 2009-10 (30-5-6)	26 1975-76 (6-26-8)	179 1983-84	5 1975-76
62 1999-00 (26-5-8-2)	23 Twice; most recent 1998-99	176 1985-86	4 Four times; most recent 1998-99
1985-86 (30-8-2)	(16-23-2)	On Road	On Road
On Road	On Road	159 1991-92	7 1998-99
55 2009-10 (24-10-7)	39 1974-75 (1-39-0) 33 1975-76 (5-33-2)	158 1992-93 157 2009-10	5 Three times; most recent 1996-97
47 2008-09 (21-15-5)	33 1975-76 (5-33-2) 27 1976-77 (7-27-6)	157 2009-10	1990-97
46 1983-84 (22-16-2)	27 1770-77 (7-27-0)	FEWEST GOALS SCORED	FEWEST TIMES SHUTOUT
	MOST TIES	136 1994-95	0 Four times; most recent 1991-92
FEWEST POINTS	18 1980-81 (26-36-18)	181 1974-75	At Home
21 1974-75 (8-67-5)	16 1982-83 (39-25-16)	195 1977-78	0 11 times; most recent 2009-10
32 1975-76 (11-59-10) 48 1977-78 (17-49-14)	15 1978-79 (24-41-15)	At Home	On Road
48 1977-78 (17-49-14) At Home	At Home	75 1994-95	0 Five times; most recent 1991-92
19 1974-75 (7-28-5)	9 1993-94 (17-15-9)	97 2003-04	
20 1975-76 (6-26-8)	8 Four times; most recent	98 1974-75	50-PLUS GOAL SCORERS
27 1977-78 (10-23-7)	1999-00 (26-5-8-2)	On Road	2 1984-85 (Carpenter, Gartner)
On Road	On Road	61 1994-95	40 0044 00000000
2 1974-75 (1-39-0)	11 1980-81 (10-19-11) 10 1982-83 (17-13-10)	83 1974-75 89 Twice: most recent 2003-04	40-PLUS GOAL SCORERS 3 1988-89 (Ciccarelli, Courtnall,
12 1975-76 (5-33-2)	10 1982-83 (17-13-10) 9 1978-79 (9-22-9)	89 Twice; most recent 2003-04	Ridley)
19 1994-95 (7-12-5)	Since 1983-84 (OT established)	FEWEST GOALS ALLOWED	Riuley)
	12 1999-00 (44-26-12-2)	120 1994-95	30-PLUS GOAL SCORERS
MOST WINS	1997-98 (40-30-12)	194 1999-00	5 1981-82 (Maruk, Walter, Gartner,
54 2009-10 (54-15-13)	(202 1997-98	Carpenter, Valentine)
50 2008-09 (50-24-8) 1985-86 (50-23-7)	FEWEST TIES	At Home	
At Home	5 1983-84 (48-27-5)	48 1994-95	20-PLUS GOAL SCORERS
30 2009-10 (30-5-6)	1974-75 (8-67-5)	83 1999-00	9 1992-93 (Bondra, Hatcher,
1985-86 (30-8-2)	6 Twice; most recent 1998-99	94 1997-98	Khristich, Ridley, Iafrate, Elynuik,
29 2008-09 (29-9-3)	(31-45-6)	On Road	Cote, Pivonka, Hunter)
On Road	At Home	72 1994-95 107 1998-99	LONGEST LINDE ATEN STDE AV
24 2009-10 (24-10-7)	2 1998-99 (16-23-2) 1985-86 (30-8-2)	107 1998-99	LONGEST UNBEATEN STREAK 14 1/13/10 to 2/7/10 (14-0-0)
22 1983-84 (22-16-2)	1984-85 (27-11-2)	1773-70	1/17/84 to 2/18/84 (13-0-1)
21 Three times; most recent	On Road	MOST GOALS ALLOWED	11/24/82 to 12/23/82 (9-0-5)
2008-09 (21-15-5)	0 1974-75 (1-39-0)	446 1974-75	At Home
FEWEST WINS	1 1993-94 (21-19-1)	394 1975-76	13 1/5/10 to 3/6/10 (13-0-0)
8 1974-75 (8-67-5)	1992-93 (21-19-1)	338 Twice; most recent 1981-82	12/27/99 to 2/23/00 (11-0-2)
11 1975-76 (11-59-10)		At Home	11/25/92 to 1/31/93 (9-0-4)
17 1977-78 (17-49-14)	MOST OVERTIME GAMES	191 1974-75	On Road
At Home	24 2009-10 (11-7-6)	166 1975-76	10 11/24/82 to 1/8/83 (6-0-4)
6 1975-76 (6-26-8)	21 2005-06 (9-6-6) 20 2002-03 (6-6-8)	162 1978-79 On Road	9 2/7/01 to 3/7/01 (8-0-1)
7 1974-75 (7-28-5)	20 2002-03 (6-6-8) At Home	256 1974-75	11/21/84 to 12/20/84 (6-0-3)
10 1977-78 (10-23-7)	13 2009-10 (7-3-3)	223 1975-76	LONGEST WINNING STREAK
On Road	1999-00 (3-2-8)	186 1981-82	14 1/13/10 to 2/7/10 (14-0-0)
1 1974-75 (1-39-0)	12 2005-06 (5-2-5)	1701 02	10 1/27/84 to 2/18/84
5 1975-76 (5-33-2) 7 Four times; most recent	On Road	MOST SHUTOUTS	8 3/9/89 to 3/26/89
1994-95 (7-12-5)	11 2009-10 (4-4-3)	9 1995-96	2/25/86 to 3/11/86
1774-73 (7-12-3)	2008-09 (6-5)	8 1983-84	At Home
FEWEST LOSSES	2007-08 (6-5)	7 1999-00	13 1/5/10 to 3/6/10 (13-0-0)
15 2009-10 (54-15-13)	1988-89 (2-2-7)	At Home	10 1/4/00 to 2/23/00
18 1994-95 (22-18-8)	1986-87 (3-1-7)	7 1995-96	9 12/4/08 to 1/6/09
23 1985-86 (50-23-7)	FEMERA OVERTIME CAMER	4 Three times; most recent	On Road
At Home	FEWEST OVERTIME GAMES 9 1994-95 (0-1-8)	2000-01 On Road	6 2/26/84 to 4/1/84 5 Five times; most recent
5 2009-10 (30-5-6)	1989-90 (2-1-6)	5 1998-99	5 Five times; most recent 1/13/10 to 2/4/10
1999-00 (26-5-8-2)	1983-84 (1-3-5)	1983-84	1/13/10 to 2/4/10
6 1994-95 (15-6-3)	At Home	4 Twice; most recent 1999-00	LONGEST WINLESS STREAK
On Road	3 1984-85 (1-0-2)	· · · · · · · · · · · · · · · · · · ·	25 11/29/75 to 1/21/76 (0-22-3)
10 2009-10 (24-10-7) 12 1994-95 (7-12-5)	4 Three times; most recent	FEWEST SHUTOUTS	20 10/28/77 to 12/6/77 (0-15-5)
13 1982-83 (17-13-10)	1994-95 (0-1-3)	0 Four times; most recent 1991-92	17 Twice; most recent2/18/75 to
1702 00 (17 10 10)	On Road	At Home	3/26/75 (0-17-0)
	3 1992-93 (1-1-1)	0 Six times; most recent 2005-06	At Home
	1983-84 (0-1-2)	On Road	14 12/3/75 to 1/21/76 (0-11-3)
	4 1993-94 (2-1-1)	0 Ten times; most recent 2006-07	11 10/19/77 to 12/6/77 (0-9-2) 2/18/75 to 3/30/75 (0-11-0)
			On Road
			37 10/9/74 to 3/26/75 (0-37-0)
			16 11/1/75 to 1/27/76 (0-16-0)
			12 2/2/77 to 3/13/77 (0-8-4)



_
LONGEST LOSING STREAK 17
37 10/9/74 to 3/26/75 16 11/1/75 to 1/27/76 9 3/6/07 to 3/31/07 (0-8-1)
LONGEST SHUTOUT STREAK 203:52 1/27/84 to 2/3/84 200:04 3/26/96 to 3/31/96 184:04 3/18/95 to 3/25/95
MOST CONSECUTIVE GAMES POSTING A SHUTOUT 2 Eight times; most recent 3/18/98 to 3/20/98
LONGEST SCORELESS STREAK 181:15 10/25/89 - 10/31/89
MOST CONSECUTIVE GAMES BEING SHUT OUT 2 Eight times; most recent 3/6/07 to 3/9/07
MOST CONSECUTIVE GAMES WITHOUT BEING SHUTOUT 244 10/31/89 to 11/11/192 At Home
194 11/14/78 to 10/8/83 On Road 96 3/15/86 to 12/7/88
BEST POWER PLAY PERCENTAGE 25.23 2009-10 (79-313) 25.22 2008-09 (85-337) 23.87 1984-85 (79-331)
WORST POWER PLAY PERCENTAGE 12.2 1977-78 (34-278) 12.9 1974-75 (48-372) 13.3 1976-77 (39-293)
BEST PENALTY KILLING PERCENTAGE 89.2 1997-98 (39-361) 86.7 1983-84 (39-293) 86.2 1999-00 (47-341)
WORST PENALTY KILLING PERCENTAGE 71.3 1974-75 (94-328) 71.9 1977-78 (73-260) 73.8 1979-80 (65-248)
MOST POWER-PLAY GOALS 97 1992-93 (445 PP, 21.8) 96 1988-89 (443 PP, 21.7) 94 1987-88 (469 PP, 20.0)
FEWEST POWER-PLAY GOALS 34 1977-78 (278 PP, 12.2) 39 1976-77 (293 PP, 13.3) 43 1999-00 (287 PP, 15.0)
MOST POWER-PLAY CHANCES 490 2005-06 (72 PPG, 14.7) 469 1987-88 (94 PPG, 20.0) 445 1992-93 (97 PPG, 21.8)
FEWEST POWER-PLAY CHANCES 226 1994-95 (45 PPG, 19.9) 278 1977-78 (34 PPG, 12.2) 287 1999-00 (43 PPG, 15.0)

FEWEST PO	OWER-PLAY GOALS ALLOWED
34 39	1994-95 (220 PPA, 84.5) 1997-98 (361 PPA, 89.2)
37	1983-84 (293 PPA, 86.7)
MOST POW	ER-PLAY GOALS ALLOWED
116	2005-06 (550 PPA, 78.9)
94 83	1974-75 (328 PPA, 71.3) 1980-81 (318 PPA, 73.9)
MOST TIME 550	S SHORTHANDED 2005-06 (116 PPGA, 78.9)
433	1992-93 (74 PPGA, 82.9)
414	2006-07 (82 PPGA, 80.2)
	MES SHORTHANDED 1994-95 (34 PPGA, 84.5)
220 248	1979-80 (65 PPGA, 73.8)
252	1975-76 (64 PPGA, 74.6)
MOST SHO	RTHANDED GOALS
15 14	2005-06 1997-98
14	1991-92
FEWEST SH	HORTHANDED GOALS
2	1977-78, 2001-02
3	1975-76 1982-83
EEWEST SL	HORTHANDED GOALS ALLOWED
2	1994-95
3	1999-00 1975-76
MOST SHO	RTHANDED GOALS ALLOWED 2005-06
	1983-84
15	1974-75 Six times; most recent 1991-92
	ALTY MINUTES
2,204	1989-90
2,007 1,922	1993-94 1981-82
FEWEST PE 940	ENALTY MINUTES 2009-10
951	1975-76
975	2007-08
TEAM F	RECORDS – GAME
MOST GOA	LS
12 At Home	2/6/90 in a 12-2 win vs. QUE
12	2/6/90 in a 12-2 win vs. QUE
On Road 10	Three times; most recent
	2/13/93 in a 10-3 win @ LA
MOST GOA	LS, BOTH TEAMS
18 At Home	2/22/81 in an 11-7 loss vs. QUE
18	2/22/81 in an 11-7 loss vs. QUE
On Road 16	Twice; most recent 2/11/93 in a
	10-6 win @ STL
MOST GOA	LS ALLOWED
14	12/21/75 in a 14-2 loss @ BUF
12	3/15/75 in a 12-1 loss @ PIT
	12/14/74 in a 12-1 loss @ BOS
At Home	
11	12/14/74 in a 12-1 loss @ BOS Four times; most recent 11/13/02 in an 11-5 loss vs. OTT
	Four times; most recent 11/13/02

MOST ASSI:	STS 3/3/08 in a 10-2 win vs. BOS 2/6/90 in a 12-2 win vs. QUE
At Home 20	3/3/08 in a 10-2 win vs. BOS 2/6/90 in a 12-2 win vs. QUE
On Road 17	2/13/93 in a 10-3 win @ LA
MOST POIN	TS 2/6/90 in a 12-2 win vs. QUE
At Home 32 On Road	2/6/90 in a 12-2 win vs. QUE
27	2/13/93 in a 10-3 win @ LA
9	NSWERED GOALS Four times; most recent 2/3/99 in a 10-1 win vs. TB
At Home 9	Four times; most recent 2/3/99 in a 10-1 win vs. TB
On Road 8	Twice; most recent 10/29/91 in an 8-0 win @ PIT
MOST UNAN 11 10	NSWERED GOALS ALLOWED 4/2/77 in an 11-0 loss @ MTL 1/4/75 in a 10-0 loss @ MTL
BIGGEST W 10 9	INNING MARGIN 2/6/90 in a 12-2 win vs. QUE Four times; most recent 2/3/99 in a 10-1 win vs. TB
At Home 10 9	2/6/90 in a 12-2 win vs. QUE Four times; most recent 2/3/99 in a 10-1 win vs. TB
On Road 8	10/29/91 in an 8-0 win @ PIT 1/2/89 in an 8-0 win @ PIT 1/28/84 in an 8-0 win @ TOR
9	INNING MARGIN, SHUTOUT 3/12/96 in a 9-0 win vs. VAN
At Home 9 On Road	3/12/96 in a 9-0 win vs. VAN
8	10/29/91 in an 8-0 win @ PIT 1/2/89 in an 8-0 win @ PIT 1/28/84 in an 8-0 win @ TOR
BIGGEST LO	DSING MARGIN 12/21/75 in 14-2 loss @ BUF
11	Three times; most recent 4/22/77 in an 11-0 loss @ MTL
At Home 10 On Road	11/10/79 in an 11-1 loss vs. MTL
12 11	12/21/74 in 14-2 loss @ BUF Three times; most recent 4/22/77 in an 11-0 loss @ MTL
BIGGEST LO 11 At Home	OSING MARGIN, SHUTOUT 4/22/77 in an 11-0 loss @ MTL
8 On Road	3/4/75 in an 8-0 loss vs. BOS
11 10	4/22/77 in an 11-0 loss @ MTL 1/4/75 in a 10-0 loss @ MTL
HIGHEST TI 7-7	E SCORE 10/25/85 @ WPG 11/26/80 @ DET
SCORELES: 0-0	S TIE 4/5/02 vs. OTT 10/30/98 @ CGY 12/10/88 @ MTL

,	3/13/07 III d 10 2 WIII V3. 1010
MOST POW BOTH TEAM	ER-PLAY GOALS,
8	Three times; most recent 3/13/87 (10-2 win vs. TOR)
MOST POW 5	ER-PLAY GOALS ALLOWED Twice; most recent 1/4/75 in a 10-0 loss @ MTL
MOST SHOW	RTHANDED GOALS Three times; most recent 1/10/92 in a 7-4 win vs. LA
	RTHANDED GOALS,
BOTH TEAN 4	1S 12/15/83 in a 3-1 loss @ PHI
MOST SHOR	RTHANDED GOALS ALLOWED Four times; most recent 4/7/06 in a 4-3 loss vs. CAR
MOST PENA 177	ALTY MINUTES 12/21/80 in a 6-0 win @ PHI
At Home 147	2/10/91 in a 5-2 win vs. PHI
On Road 177	12/21/80 in a 6-0 win @ PHI
MOST PENA	ALTY MINUTES, BOTH TEAMS 12/21/80 in a 6-0 win @ PHI
At Home 294	2/10/91 in a 5-2 win vs. PHI
On Road 344	12/21/80 in a 6-0 win @ PHI
MOST PENA	ALTY MINUTES, OPPONENT 12/21/80 in a 6-0 win @ PHI
At Home 147	2/10/91 in a 5-2 win vs. PHI
On Road 167	12/21/80 in a 6-0 win @ PHI
	ENALTY MINUTES, BOTH TEAMS
2	Twice; most recent 2/17/78 in a 2-0 loss vs. MTL
At Home 2	Twice; most recent 2/17/78 in a
On Road	2-0 loss vs. MTL
4	2/15/75 in a 7-1 loss @ STL
MOST SHO	TS 12/18/05 (3-2 loss vs. FLA)
53	12/11/81 (11-2 win vs. TOR)
52	Twice, most recent 3/8/10 (4-3 SO loss vs. DAL)
At Home 55	12/18/05 (3-2 loss vs. FLA)
53 52	12/11/81 (11-2 win vs. TOR) 3/8/10 (4-3 SO loss vs. DAL)
On Road 52	12/8/96 (2-2 tie @ BUF)
MOST SHO	TS, BOTH TEAMS
97 90	4/15/06 (2-1 SO win at FLA) Three times; most recent 1/13/93 (2-1 loss @ NYR)
At Home 89 84	12/18/05 (3-2 loss vs. FLA) 3/25/88 (5-3 win vs. PHI)
On Road 97 90	4/15/06 (2-1 SO win at FLA) Three times; most recent 1/13/93 (2-1 loss @ NYR)
	7

MOST POWER-PLAY GOALS

3/13/87 in a 10-2 win vs. TOR



MOST SHOTS ALLOWED 3/15/75 in a 12-1 loss @ PIT 65 At Home 12/19/75 in a 7-5 loss vs. PHI 54 On Road 3/15/75 in a 12-1 loss @ PIT 65 **FEWEST SHOTS** 2/12/78 in a 4-1 loss @ PHI At Home 13 3/9/75 in a 4-2 loss vs. TOR On Road 2/12/78 in a 4-1 loss @ PHI 7 FEWEST SHOTS, BOTH TEAMS 12/11/90 in a 4-1 win vs. PHI 29 At Home 29 12/11/90 in a 4-1 win vs. PHI On Road 11/27/98 in a 4-0 loss @ DAL 30 FEWEST SHOTS ALLOWED

10/13/08 in a 5-1 win vs. VAN 10 11/3/95 in a 3-2 loss vs. FLA 11 At Home 10/13/08 in a 5-1 win vs. VAN 10 11 11/3/95 in a 3-2 loss vs. FLA On Road

1/17/96 in a 3-2 win @ CHI

BIGGEST COMEBACK WIN At Home 12/15/79 in a 5-4 win vs. NYR On Road

12/23/08 in a 5-4 ot win at NYR 10/23/91 in a 6-5 win at EDM 2/2/86 in a 5-4 win at HFD

TEAM RECORDS – PERIOD

MOST GOALS 2/3/99 in a 10-1 win vs. TB 8 At Home 2/3/99 in a 10-1 win vs. TB On Road 2/13/93 in a 10-3 win at LA

MOST GOALS, BOTH TEAMS Five times: most recent 2/3/98 in

a 10-1 win vs. TB At Home 9 Three times; most recent 2/3/98 in a 10-1 win vs. TB

On Road 1/8/90 in an 8-6 loss at TOR 11/26/80 in a 7-7 tie @ DFT

MOST GOALS ALLOWED 12/21/75 in a 14-2 loss at Buffalo At Home

Three times: most recent 6 12/23/81 in a 7-4 loss vs. BOS On Road

12/21/75 in a 14-2 loss at Buffalo 8

22 2/3/99 in a 10-1 win vs. TB At Home 2/3/99 in a 10-1 win vs. TB

MOST POINTS

111

On Road 20 2/13/93 in a 10-3 win at LA

MOST PENALTY MINUTES 11/21/98 in a 5-4 loss at BOS At Home

On Road 143 11/21/98 in a 5-4 loss at BOS

3/27/82 in a 4-4 tie vs. PHI

MOST PENALTY MINUTES, BOTH TEAMS 264 11/21/98 in a 5-4 loss at BOS At Home 3/27/82 in a 4-4 tie vs. PHI 222

On Road 11/21/98 in a 5-4 loss at BOS 264

MOST SHOTS 12/20/08 in a 7-1 loss at PHI 25 2/3/98 in a 10-1 win vs TB 24 4/15/06 in a 2-1 SO win at FLA

At Home 25 2/3/98 in a 10-1 win vs. TB On Road 12/20/08 in a 7-1 loss at PHI 25

24 4/15/06 in a 2-1 SO win at FLA 23 Three times; most recent 3/21/08 in a 5-3 win at ATL

FEWEST SHOTS 15 times: most recent 11/19/05 in a 5-1 win at MTI

At Home Seven times; most recent 3/20/03 in 2-2 tie vs. ATL

On Road 1 Eight times; most recent 11/19/05 in a 5-1 win at MTL

MOST SHOTS, BOTH TEAMS 38 12/11/81 in an 11-2 win vs. TOR At Home 38 12/11/81 in an 11-2 win vs. TOR

On Road 35 Three times; most recent 4/15/06 in a 2-1 SO win at FLA

FEWEST SHOTS, BOTH TEAMS 12/11/90 in a 3-1 loss vs. PHI At Home

4 12/11/90 in a 3-1 loss vs. PHI On Road

Six times: most recent 2/9/99 in a 2-1 win at NYI

MOST SHOTS ALLOWED 10/20/05 in a 3-2 loss at FLA 28

1/13/07 in a 7-3 loss at FLA 27 3/15/75 in a 12-1 loss at PIT At Home

12/8/95 in a 2-2 tie vs. BUF 23 On Road 10/20/05 in a 3-2 loss at FLA 28

1/13/07 in a 7-3 loss at FLA 27 3/15/75 in a 12-1 loss at PIT

FEWEST SHOTS ALLOWED 0

3/17/09 in a 3-0 win at FLA 2/15/03 in a 2-1 win at FLA 2/24/94 in a 2-1 win at FL Δ 12/26/75 in a 1-1 tie vs. MIN At Home

12/26/75 in a 1-1 tie vs. MIN 0 On Road 3/17/09 in a 3-0 win at FLA 0 2/15/03 in a 2-1 win at FLA

2/24/94 in a 2-1 win at FLA

TEAM RECORDS -FASTEST GOALS

FASTEST GOAL, START OF A GAME 0.08 Alexander Semin, 11/11/09 in a 5-4 shootout win vs. NYI Gaetan Duchesne, 3/14/87in a 3-3 tie at STI

FASTEST GOAL AGAINST, START OF A **GAMF**

Greg Paslawski, 10/29/85 in a 0:08 6-3 win vs. STI

FASTEST GOAL, START OF A PERIOD Bengt Gustafsson, 1/18/83 in a 4-1 win vs. PHI

FASTEST GOAL AGAINST, START OF A PERIOD

> Garry Unger, 12/8/74 in a 3-1 Loss vs. STL

FASTEST GOAL, START OF OVERTIME 0.06 Alex Ovechkin 12/15/06 in a 3-2 win at ATI

FASTEST TWO GOALS, BOTH TEAMS Valeri Kamensky (NYR) and Peter 0.06 Bondra (WSH), 11/9/00 in a 5-3

Loss vs. NYR 0:07 Twice; most recent Chris Valentine (WSH) and Glenn Anderson (EDM), 11/2/83 in an 11-3 loss at EDM

FASTEST TWO GOALS, CAPITALS PLAYER Stephen Leach, 11/23/90 in a 7-3 0:10 win vs. PIT

FASTEST TWO GOALS, CAPITALS TEAM 0:06 Mike Ridley and Kelly Miller, 11/14/87 in a 4-1 win vs. MIN Gaeten Duchesne and Mark Taylor, 10/27/85 in a 4-2 win @ CHI

FASTEST TWO GOALS, OPPOSING TEAM Don Luce and Gary McAdam, 3/20/77 in a 6-2 loss vs. BUF

FASTEST THREE GOALS, BOTH TEAMS 0:27 Don Jackson (EDM), Chris Valentine (WSH) and Glenn Anderson (EDM), 11/2/83 in an 11-3 loss at FDM

FASTEST THREE GOALS, CAPITALS PLAYER 2.06 Peter Bondra, 2/5/94 in a 6-3 win vs. TB

FASTEST THREE GOALS, CAPITALS TEAM Michal Pivonka and Stephen 0.21 L each (2), 11/23/90 in a 7-3 win vs PIT

FASTEST THREE GOALS, OPPOSING TEAM Larry Murphy and Kevin Stevens 0:29(2), 1/26/93 in a 6-3 loss at PIT

FASTEST FOUR GOALS, BOTH TEAMS Andre Boudrias (VAN), Mike 1:26 Marson (WSH), Tracy Pratt (VAN) and Gerry O'Flaherty (VAN), 12/17/74 in a 4-2 loss at VAN

FASTEST FOUR GOALS, CAPITALS PLAYER Peter Bondra, 2/5/94 in a 6-3 4:12 win vs TB

FASTEST FOUR GOALS, CAPITALS TEAM Garry Galley, David Jensen (2), Ed Kastelic, 3/13/87 in a 10-2 win vs. TOR

FASTEST FOUR GOALS, OPPOSING TEAM Yvon Lambert, Steve Shutt, Guy L apointe and Bob Gainey, 4/2/77 in an 11-0 loss at MTI

FASTEST FIVE GOALS, BOTH TEAMS Mike Gartner, Garry Galley, David Jensen (2) and Ed Kastelic, 3/13/87 in a 10-2 win vs. TOR

FASTEST FIVE GOALS CAPITALS PLAYER Peter Bondra, 2/5/94 in a 6-3 win vs. TB

FASTEST FIVE GOALS, CAPITALS TEAM 3.03 Mike Gartner, Garry Galley, David Jensen (2) and Ed Kastelic, 3/13/87 in a 10-2 win vs. TOR

FASTEST FIVE GOALS, OPPOSING TEAM Rick Martin (2), Gil Perreault, 4.57 Danny Gare and Don Luce. 12/21/75 in a 14-2 loss at BUF

INDIVIDUAL - CAREER

MOST SEASONS Olie Kolzia 16 14 Peter Bondra Calle Johansson

MOST GAMES PLAYED Calle Johansson 983 961 Peter Bondra 940 Kelly Miller By Defenseman

983 Calle Johansson Rod Langway 726 Kevin Hatcher 685

MOST POINTS Peter Bondra 825 789 Mike Gartner Michal Pivonka 599 By Defenseman

474 Calle Johansson Scott Stevens 429 426 Kevin Hatcher

472 Peter Bondra 397 Mike Gartner 269 Alex Ovechkin By Defenseman

MOST GOALS

149 Kevin Hatcher 144 Sergei Gonchar 110 Calle Johansson

MOST ASSISTS 418 Michal Pivonka

Mike Gartner 392 375 Dale Hunter By Defenseman

361 Calle Johansson 331 Scott Stevens Kevin Hatcher 277

MOST POWER-PLAY GOALS 137 Peter Bondra 98 Mike Gartner 91 Alex Ovechkin

By Defenseman 53 Sergei Gonchar Calle Johansson 51 50 Kevin Hatcher



MOST SHORTHANDED GOALS

32 Peter Bondra Mike Ridley Bengt Gustafsson

By Defenseman

73

5 Sylvain Cote Kevin Hatcher Calle Johansson

MOST GAME-WINNING GOALS

Peter Bondra

Mike Gartner 54 Alex Ovechkin By Defenseman

24 Kevin Hatcher 17 Sergei Gonchar 16 Calle Johansson

MOST OVERTIME GOALS

Alex Ovechkin Peter Bondra 5 Kelly Miller By Defenseman

Mike Green

MOST HAT TRICKS

19 Peter Bondra 13 Mike Gartner Dennis Maruk 10 By Defenseman

Sergei Gonchar Kevin Hatcher

BEST PLUS-MINUS RATING

Rod Langway +88 Scott Stevens Joe Reekie +86

MOST PENALTY MINUTES

Dale Hunter 2003 1630 Scott Stevens Craig Berube 1220 By Defenseman 1630 Scott Stevens

999 Kevin Hatcher Yvon Labre

GOALTENDER - CAREER

MOST SEASONS

Olie Kolzig 16 Don Beaupre Al Jensen

MOST GAMES PLAYED

Olie Kolzia 269 Don Beaupre Al Jensen

MOST MINUTES

41.259 Olie Kolzig 15,186 Don Beaupre Al Jensen 9,614

MOST WINS

Olie Kolzig 301 128 Don Beaupre 94 Al Jensen

MOST LOSSES

Olie Kolzig 293 96 Don Beaupre 94 Ron Low

MOST TIES

63 Olie Kolzig Don Beaupre 27 21 Bernie Wolfe

HIGHEST WINNING PERCENTAGE

.694 Jose Theodore (62-24-12) .644 Al Jensen (94-48-18) Pete Peeters (70-41-15) .615

MOST SHUTOUTS

Olie Kolzig 35 14 Jim Carey Don Beaupre 12

LOWEST GAA

Jim Carey 2.37 Rick Tabaracci 2.55 2.70 Olie Kolzig

MOST GOALS AGAINST

1,860 Olie Kolzig Don Beaupre 773 631 Ron Low

HIGHEST SAVE PERCENTAGE

.906 Olie Kolzig Jose Theodore .905 Rick Tabaracci

MOST SHOTS FACED

19,873 Olie Kolzig 6,813 Don Beaupre 5,261 Ron Low

MOST SAVES MADE

Olie Kolzia 18.013 6.040 Don Beaupre 4,630 Ron Low

MOST ASSISTS

Olie Kolzig 17 Mike Palmateer 9 Pete Peeters

MOST PENALTY MINUTES

Don Beaupre 114 107 Olie Kolzig 44 Ron Low

INDIVIDUAL - SEASON

MOST POINTS

Dennis Maruk (1981-82) 136 Alex Ovechkin (2007-08) 112 110 Alex Ovechkin (2008-09) By Defenseman

81 By Rookie

Alex Ovechkin (2005-06) 106 69 Nicklas Backstrom (2007-08)

Larry Murphy (1986-87)

MOST GOALS

Alex Ovechkin (2007-08) 65 60 Dennis Maruk (1981-82) Alex Ovechkin (2008-09) 56

By Defenseman

Kevin Hatcher (1992-93) 34 By Rookie

52

Alex Ovechkin (2005-06) At Home

34 Alex Ovechkin (2008-09) 32 Alex Ovechkin (2007-08)

On Road

Alex Ovechkin (2007-08) 33

MOST ASSISTS

76 Dennis Maruk (1981-82) Adam Oates (2000-01) 69 Nicklas Backstrom (2009-10) 68 By Defenseman Scott Stevens (1988-89)

61 By Rookie

55 Nicklas Backstrom (2007-08) MOST POWER-PLAY GOALS

Alex Ovechkin (2007-08) 22 Peter Bondra (2000-01) Alex Ovechkin (2005-06) 21

By Defenseman

18 Mike Green (2008-09) Scott Stevens (1984-85) 16

By Rookie

Alex Ovechkin (2005-06)

MOST SHORT-HANDED GOALS

Mike Gartner (1986-87) 6 Peter Bondra (1994-95) Five times; most recent Matt Pettinger (2005-06)

By Defenseman

Six times; most recent Sylvain Cote (1993-94)

By Rookie

Jeff Halpern (1999-00)

MOST GAME-WINNING GOALS

Peter Bondra (1997-98) 13 11 Alex Ovechkin (2007-08) Mike Gartner (1984-85)

By Defenseman

Kevin Hatcher (1992-93)

By Rookie

Alex Ovechkin (2005-06) Chris Valentine (1981-82)

MOST OVERTIME GOALS

3 Mike Green (2007-08)

HIGHEST SHOOTING PERCENTAGE

28.9 Bill Riley (1976-77) Craig Laughlin (1985-86) 26.3 Wes Jarvis (1979-80) 25.6

MOST PENALTY MINUTES

Alan May (1989-90) 339 Craig Berube (1993-94) 305 291 Neil Sheehy (1989-90)

By Defenseman

291 Neil Sheehy (1989-90) By Rookie

207

Gord Lane (1976-77)

BEST PLUS-MINUS RATING

+48 Jeff Schultz (2009-10) Alex Ovechkin (2009-10) +46 +38 Nicklas Backstrom (2009-10)

MOST SHOTS ON GOAL

Alex Ovechkin (2008-09) 528 446 Alex Ovechkin (2007-08) Alex Ovechkin (2005-06) 425

MOST HAT TRICKS

Peter Bondra (1995-96) 4 Dennis Maruk (1981-82) Dennis Maruk (1980-81)

By Defenseman

Sergei Gonchar (1999-00) Kevin Hatcher (1992-93)

By Rookie

Tony White (1975-76) Six times; most recent Alex Ovechkin (2005-06)

MOST CONSECUTIVE GAMES WITH A POINT

Mike Gartner, 10/13/84 to 11/21/84, 12-16-28

> Mike Gartner, 2/26/81 to 4/4/81, 17-9-26

By Defenseman

Al lafrate, 11/25/92 to 12/12/92, 10

> Robert Picard, 12/17/78 to 1/9/79, 7-13-20

By Rookie

Alex Ovechkin, 3/18/06 to 11 4/7/06, 5-12-17

MOST CONSECUTIVE GAMES WITH A POINT TO BEGIN A CAREER

Alex Ovechkin, 10/5/05 to 10/20/05, 6-4-10

MOST CONSECUTIVE GAMES WITH A GOAL

Mike Gartner, 1/17/87 to 2/1/87, 12 goals

Alan Haworth, 10/25/85 to 11/12/85, 11 goals

By Defenseman

Mike Green, 1/27/09 to 2/14/09, 8

10 goals

By Rookie

Alex Ovechkin, 2/10/06 to 3/8/06, 8 goals

MOST CONSECUTIVE GAMES WITH

AN ASSIST

Dave Christian, 2/6/87 to 3/1/87, 11 assists

Bengt Gustafsson, 11/6/85 to 11/27/85, 11 assists

MOST CONSECUTIVE GAMES PLAYED Bob Carpenter, 10/7/81 to

GOALTENDER - SEASON

MOST GAMES PLAYED

Olie Kolzig (1999-00) 73 Olie Kolzig (2000-01) 72 71 Jim Carey (1995-96)

MOST MINUTES

Olie Kolzig (1999-00) 4,371 4.278 Olie Kolzig (2000-01) 4,069 Jim Carey (1995-96)

MOST WINS

41 Olie Kolzig (1999-00) 37 Olie Kolzig (2000-01) 35 Jim Carey (1995-96)

MOST LOSSES

Ron Low (1974-75) 36 Olie Kolzig (2003-04) 35 31 Olie Kolzig (1998-99) Ron Low (1975-76)

MOST TIES

Olie Kolzig (1999-00) 11 10 Olie Kolzig (1997-98) Wayne Stephenson (1979-80)

HIGHEST WINNING PERCENTAGE

Jose Theodore (2009-10) .761 .738 Al Jensen (1985-86) Jim Carey (1994-95) .722



MOST SHUTOUTS

Jim Carey (1995-96) Olie Kolzig (2000-01) Olie Kolzig (1999-00) Olie Kolzig (1997-98) Don Beaupre (1990-91)

LOWEST GAA

Jim Carey (1994-95) 2.13 Olie Kolzig (1997-98) 2.20 Olie Kolzig (1999-00)

MOST GOALS AGAINST

Ron Low (1974-75) 235 Ron Low (1975-76) 208 Olie Kolzig (2005-06) Dave Parro (1981-82)

HIGHEST SAVE PERCENTAGE

Olie Kolzig (1997-98) .920 Olie Kolzig (1999-00) .917 .913 Jim Carey (1994-95)

MOST SHOTS FACED

Olie Kolzig (2001-02) 1.997 Olie Kolzig (2005-06) 1,957 Olie Kolzig (1999-00)

MOST SAVES MADE

Olie Kolzig (2001-02 1.805 Olie Kolziğ (1999-00) 1.781 Olie Kolzig (2005-06)

MOST ASSISTS

Mike Palmateer (1980-81) 8 Pete Peeters (1986-87) 4 Four times; most recent: Jose 3 Theodore (2008-09)

MOST PENALTY MINUTES

Don Beaupre (1991-92) Don Beaupre (1989-90) 30 24 Al Jensen (1983-84)

MOST CONSECUTIVE GAMES PLAYED

Wayne Stephenson, 2/23/80 to 22 4/5/80 (11-8-3)

LONGEST WINNING STREAK

Jose Theodore, 1/13/10 to 2/7/10 Pat Riggin, 1/27/84 to 2/18/84

LONGEST UNBEATEN STREAK

Pat Riggin, 1/27/84 to 2/18/84 (12-0-1)

LONGEST SHUTOUT STREAK

203:52 Pat Riggin, 1/27/84 to 2/3/84 Jim Carey, 3/26/96 to 3/31/96 Jim Carey, 3/18/95 to 3/25/95

INDIVIDUAL – GAME

MOST POINTS

Jaromir Jagr, 1/11/03 in a 12-2 win vs. FLA Dino Ciccarelli, 3/18/89 in an 8-2 win at HFD

At Home

Jaromir Jagr, 1/11/03 in a 12-2win vs. FLA

On Road

Dino Ciccarelli, 3/18/89 in an 8-2 win at HFD

By Defenseman

Scott Stevens, 12/6/87 in a 10-3 win vs. LA Greg Theberge, 11/21/81 in a

By Rookie

Greg Theberge, 11/21/81 in a 10-4 win vs. PHI

10-4 win vs. PHI

MOST GOALS

Peter Bondra, 2/5/94 in a 6-3 win vs TB Bengt Gustafsson, 1/8/84 in a 7-1 win at PHI

19 times; most recent Alex Ovechkin, 1/31/08 in a 5-4 OT win vs MTI

At Home

5 Peter Bondra, 2/5/94 in a 6-3 win vs. TB

On Road

Bengt Gustafsson, 1/8/84 in a 5 7-1 win at PHI

By Defenseman

Sergei Gonchar, 1/4/00 in a 6-1 win vs. MTL Kevin Hatcher, 1/13/93 in a 5-4 loss at NYR

By Rookie

Jaroslav Svejkovsky, 4/13/97 in an 8-3 win at BUF Chris Valentine, 2/27/82 in a 7-1 win vs HFD Bob Carpenter, 2/25/82 in a 9-1 win vs. STL

MOST ASSISTS

Mike Ridley, 1/7/89 in a 6-3 win 6 vs. CHI

By Defenseman

Scott Stevens, 12/6/87 in a 10-3

By Rookie

6-5 SO win at PIT Nicklas Backstrom, 1/19/08 in a 5-3 win vs. FLA Rolf Edberg, 3/10/79 in a 7-5 win

Nicklas Backstrom, 1/21/08 in a

MOST PENALTY MINUTES

vs. STI

34 Randy Holt, 3/27/82 in a 4-4 tie

MOST SAVES

52 Olie Kolzig, 3/3/00 in a 2-2 tie vs. DET Michel Belhumeur, 12/7/74 in an 8-2 loss at STL

INDIVIDUAL - PERIOD

MOST POINTS

5 Dennis Maruk, 3/5/82 in an 8-6 win vs. CGY

MOST GOALS

Peter Bondra, 2/5/94 in a 6-3 win vs. TB

MOST ASSISTS

Five times; most recent Adam Oates, 1/6/98 in a 5-3 win vs.

MOST PENALTY MINUTES

Randy Holt, 3/27/82 in a 4-4 tie vs PHI



Playoff History

YEAR-BY-YEAR PLAYOFF RECORDS

Year	Series	W	L	GP	W	L	GF	GA	Result
2008-09	2	1	1	14	7	7	41	38	Reached ECSF
2007-08	1	0	1	7	3	4	20	23	Reached ECQF
2002-03	1	0	1	6	2	4	15	14	Reached ECQF
2000-01	1	0	1	6	2	4	10	14	Reached ECQF
1999-00	1	0	1	5	1	4	8	17	Reached ECQF
1997-98	4	3	1	21	12	9	53	42	Reached SCF
1995-96	1	0	1	6	2	4	17	22	Reached ECQF
1994-95	1	0	1	7	3	4	27	29	Reached ECQF
1993-94	2	1	1	11	5	6	32	32	Reached ECSF
1992-93	1	0	1	6	2	4	22	23	Reached DSF
1991-92	1	0	1	7	3	4	27	23	Reached DSF
1990-91	2	1	1	11	5	6	29	34	Reached DF
1989-90	3	2	1	15	8	7	48	48	Reached CF
1988-89	1	0	1	6	2	4	19	25	Reached DSF
1987-88	2	1	1	14	7	7	55	51	Reached DF
1986-87	1	0	1	7	3	4	19	19	Reached DSF
1985-86	2	1	1	9	5	4	36	25	Reached DF
1984-85	1	0	1	5	2	3	12	14	Reached DSF
1983-84	2	1	1	8	4	4	28	26	Reached DF
1982-83	1	0	1	4	1	3	11	19	Reached DSF
20 Voor Totale	. 24	4.4	20	475	70	0.0	E20	E20	

ALL-TIME PLAYOFF RECORD VS. OPPONENTS – SERIES

Opponent	Series	W	L	Last Meeting	Round	Result
Boston	2	1	1	1997-98	ECQF	W 4-2
Buffalo	1	1	0	1997-98	ECF	W 4-2
Detroit	1	0	1	1997-98	SCF	L 0-4
New Jersey	2	1	1	1989-90	ECQF	W 4-2
NY Islanders	6	1	5	1992-93	DSF	L 2-4
NY Rangers	5	3	2	2008-09	ECQF	W 4-3
Ottawa	1	1	0	1997-98	ECSF	W 4-1
Philadelphia	4	2	2	2007-08	ECQF	L 3-4
Pittsburgh	8	1	7	2008-09	ECSF	L 3-4
Tampa Bay	1	2	4	2002-03	ECQF	L 2-4

ALL-TIME PLAYOFF RECORD VS. OPPONENTS - GAMES

			TOTAL	_				HOM	E				AWA	Υ	
Opponent	GP	W	L	GF	GA	GP	W	L	GF	GA	GP	W	L	GF	GA
Boston	10	4	6	21	28	5	1	4	9	16	5	3	2	12	12
Buffalo	6	4	2	13	11	3	1	2	4	6	3	3	0	9	5
Detroit	4	0	4	7	13	2	0	2	2	6	2	0	2	5	7
New Jersey	13	7	6	44	43	7	3	4	15	17	6	4	2	31	26
NY Islanders	30	12	18	89	98	18	8	10	47	53	12	4	8	45	47
NY Rangers	29	15	14	94	82	14	8	6	46	34	15	7	8	50	49
Ottawa	5	4	1	18	7	3	3	0	13	3	2	1	1	5	4
Philadelphia	23	12	11	85	78	13	8	5	39	38	10	4	6	35	35
Pittsburgh	49	19	29	143	164	25	11	14	65	73	24	8	16	82	93
Tampa Bay	6	2	4	15	14	3	0	3	5	9	3	2	1	10	5
Totals	175	79	96	529	538	93	43	50	245	255	82	36	46	284	283

PLAYOFF RECORDS BY GAME

GAME 1:	20-11	Home: 13-5	Road: 7-6
GAME 2:	14-17 When Leading, When Trailing, C		Road: 5-9
GAME 3:	11-20 When Leading, 3 When Tied, 1-1: When Trailing, 0	7-11	Road: 8-10
GAME 4:	14-15 When Leading, When Leading, When Trailing, 1	2-1: 8-6 -2: 4-7	Road: 7-8
GAME 5:	8-18 When Leading, When Tied, 2-2: When Trailing, 1	2-8	Road: 3-7
GAME 6:	10-9 When Leading, When Trailing, 2		Road: 7-6
GAME 7:	2-6	Home: 2-5	Road: 0-1



All-Time Playoff Scoring

	Player	GP	G	Α	PTS	PIM	PP	SH	GW		Player	GP	G	Α	PTS	PIM	PP	SH	GW
1.	Dale Hunter	100	25	47	72	372	11	0	2		Tim Bergland	26	2	2	4	20	0	0	0
2.	Mike Ridley	76	19	41	60	40	3	1	2		Andrew Brunette	6	1	3	4	0	0	0	0
3.	Peter Bondra	73	30	26	56	54	13	0	6		Glen Currie	12	1	3	4	4	0	0	0
	Michal Pivonka	95	19	36	55	86	5	1	1		Randy Burridge	17	1	3	4	12	0	0	0
4. 5.	Calle Johansson	95	12	42	54	42	4	0	1		Trevor Linden	6	0	4	4	14	0	0	0
7.	Scott Stevens	67	9	44	53	180	4	0	2				0	4			0	0	0
						224			1	72	Phil Housley	18		1	4	4	0	0	1
8.	Kevin Hatcher	83	16	32	48	59	4	2		73.	Robert Lang	6	2		3	2		_	-
9.	Kelly Miller	100	17	30	47		1	4	2		John Barrett	9	2	1	3	35	0	0	1
10.	Mike Gartner	47	16	27	43	61	4	0	1		Bob Joyce	14	2	1	3	9	0	0	0
11.	Joe Juneau	44	13	28	41	22	3	1	5		Greg Smith	25	2	1	3	43	0	1	0
12.	Dave Christian	49	17	19	36	17	4	0	1		Lou Franceschetti	33	2	1	3	83	0	0	1
13.	Dino Ciccarelli	32	21	14	35	54	8	0	3		Jorgen Pettersson	8	1	2	3	2	1	0	0
14.	Sergei Gonchar	51	13	18	31	48	5	1	3		Mike Lalor	10	1	2	3	22	0	0	0
	Alex Ovechkin	21	15	15	30	8	4	0	3		Mark Tinordi	28	1	2	3	60	0	0	0
16.	Bengt Gustafsson	32	9	19	28	16	6	0	1		Ken Klee	34	1	2	3	38	0	0	0
17.	Dmitri Khristich	45	9	17	26	33	4	0	1		Alan May	49	1	2	3	80	0	0	1
	Larry Murphy	42	9	17	26	51	5	0	2		John Erskine	19	0	3	3	22	0	0	0
19.	Bob Gould	50	12	12	24	50	1	2	1		Boyd Gordon	21	0	3	3	4	0	0	0
20.	Bobby Carpenter	32	10	13	23	53	3	0	1	85.	Peter Sundstrom	14	2	0	2	6	0	0	1
21.	Alexander Semin	21	8	14	22	24	3	0	2		Milan Jurcina	21	2	0	2	18	0	1	0
22.	Nicklas Backstrom	21	7	14	21	10	5	0	0		Donald Brashear	11	1	1	2	18	0	0	0
23.	John Druce	34	16	4	20	32	9	1	5		Dennis Maruk	4	1	1	2	2	0	0	0
	Geoff Courtnall	21	6	14	20	44	2	0	2		Mike Grier	6	1	1	2	2	0	0	0
	Adam Oates	32	6	14	20	12	1	1	1		John Slaney	11	1	1	2	2	1	0	0
	Sylvain Cote	40	6	14	20	30	1	0	0		Nick Kypreos	16	1	1	2	53	0	0	0
27.	Alan Haworth	32	8	11	19	24	2	0	1		Jeff Brown	2	0	2	2	0	0	0	0
28.	Rod Langway	78	2	16	18	55	1	0	1		Brian Engblom	4	0	2	2	2	0	0	0
29.	Steve Konowalchuk	39	5	12	17	44	2	2	0		Paul Cavallini	6	0	2	2	18	0	0	0
30.	Al lafrate	23	11	5	16	40	4	0	2		Kip Miller	6	0	2	2	2	0	0	0
	Gaetan Duchesne	33	10	6	16	39	0	1	1		Darren Veitch	10	0	2	2	19	0	0	0
	Mike Green	21	4	12	16	27	3	0	0		Ulf Dahlen	11	0	2	2	4	0	0	0
	Andrei Nikolishin	32	1	15	16	18	1	0	0		Jim Johnson	13	0	2	2	14	0	0	0
34.	Brian Bellows	21	6	7	13	6	2	0	1		Brian Pothier	13	0	2	2	8	0	0	0
	Brooks Laich	21	4	9	13	14	2	0	0		Shaone Morrisonn	21	0	2	2	14	0	0	0
	Sergei Fedorov	21	2	11	13	20	0	0	1	101	. Steve Eminger	5	1	0	1	2	0	0	0
	Greg Adams	36	2	11	13	132	1	0	0		Eric Fehr	14	1	0	1	0	0	0	0
38.	Todd Krygier	35	8	4	12	36	0	1	2		Grant Martin	1	1	0	1	2	0	0	0
	Stephen Leach	44	6	6	12	28	1	0	1		Rob Pearson	3	1	0	1	17	0	0	1
40.	Richard Zednik	22	7	3	10	21	2	0	0		Jason Woolley	4	1	0	1	4	0	0	1
	Craig Laughlin	27	6	4	10	18	1	0	4		Ken Houston	4	1	0	1	4	0	0	0
42.	Jeff Halpern	17	4	5	9	19	2	0	2		Ed Kastelic	6	1	0	1	32	1	0	0
	Viktor Kozlov	21	4	5	9	8	0	0	1		Chris Clark	8	1	0	1	8	0	0	0
	Keith Jones	26	4	5	9	75	1	0	0		Gary Sampson	12	1	0	1	0	0	0	0
45.	Matt Bradley	21	2	6	8	2	0	1	1		Shawn Anderson	14	1	0	1	12	0	0	0
	Tom Poti	21	2	6	8	16	1	0	0		Grant Ledyard	14	1	0	1	28	0	0	0
	John Tucker	12	1	7	8	0	0	0	0		Craig Berube	38	1	0	1	90	0	0	1
48.	Bob Rouse	21	4	3	7	46	1	0	0		Ivan Ciernik	2	0	1	1	6	0	0	0
	David Steckel	21	4	3	7	8	0	0	1		Chris Felix	2	0	1	1	0	0	0	0
	Doug Jarvis	17	3	4	7	8	0	0	0		Tyler Sloan	2	0	1	1	0	0	0	0
	Joe Reekie	48	3	4	7	57	0	1	1		Greg Theberge	4	0	1	1	0	0	0	0
	Jaromir Jagr	6	2	5	7	2	1	0	0		Randy Holt	4	0	1	1	20	0	0	0
53.	Esa Tikkanen	21	3	3	6	20	1	0	0		Peter Anderson	5	0	1	1	2	0	0	0
	Garry Galley	15	2	4	6	13	0	0	0		Mike McEwen	5	0	1	1	4	0	0	0
	Dave Tippett	17	2	4	6	8	0	0	0		Sergei Berezin	6	0	1	1	0	0	0	0
	Yvon Corriveau	18	1	5	6	34	0	0	0		John Blum	6	0	1	1	4	0	0	0
	Mike Eagles	25	1	5	6	8	0	0	0		Jason Doig	6	0	1	1	6	0	0	0
58.	Pat Elynuik	6	2	3	5	19	0	0	0		Brad Schlegel	7	0	1	1	2	0	0	0
	Bryan Erickson	8	2	3	5	7	1	0	0		Paul MacDermid	7	0	1	1	22	0	0	0
	Michael Nylander	9	3	2	5	10	1	0	1		Dave Shand	8	0	1	1	13	0	0	0
61.	Brendan Witt	31	4	0	4	26	1	0	0		Al Jensen	12	0	1	1	4	0	0	0
	Tomas Fleischmann	16	3	1	4	4	1	0	1		Neil Sheehy	21	0	1	1	130	0	0	0
	Chris Simon	28	3	1	4	54	0	0	0		Don Beaupre	36	0	1	1	4	0	0	0
	Dainius Zubrus	12	2	2	4	6	1	0	0	129	. Craig Billington	1	0	0	0	0	0	0	0
	Dave Poulin	13	2	2	4	19	0	0	0	12/	Jim McKenzie	1	0	0	0	0	0	0	0
	Pat Peake	13	2	2	4	20	2	0	0		Ted Bulley	1	0	0	0	0	0	0	0
		.0	_	-	•		_	J	-		j		•	3	J	J	5	3	•



All-Time Playoff Scoring

Player	GP	G	Α	PTS	PIM	PP	SH	GW	
Grant Jennings	1	0	0	0	0	0	0	0	
Mikko Leinonen	1	0	0	0	0	0	0	0	
Steve Maltais	1	0	0	0	0	0	0	0	
Jeff Toms	1	0	0	0	0	0	0	0	
Jaroslav Svejkovsky	1	0	0	0	2	0	0	0	
Nolan Baumgartner	1	0	0	0	10	0	0	0	
Jeff Schultz	3	0	0	0	2	0	0	0	
Andre Hidi	2	0	0	0	0	0	0	0	
Milan Novy	2	0	0	0	0	0	0	0	
Jose Theodore	2	0	0	0	0	0	0	0	
Igor Ulanov	2	0	0	0	4	0	0	0	
Chris Valentine	2	0	0	0	4	0	0	0	
Jeff Greenlaw	2	0	0	0	21	0	0	0	
Byron Dafoe	3	0	0	0	0	0	0	0	
Scott Kleinendorst	3	0	0	0	0	0	0	0	
Mark Taylor	3	0	0	0	0	0	0	0	
Jeff Nelson	3	0	0	0	4	0	0	0	
Dwight Schofield	3	0	0	0	14	0	0	0	
Glen Metropolit	3	0	0	0	2	0	0	0	
Terry Yake	3	0	0	0	0	0	0	0	
Jay Beagle	4	0	0	0	0	0	0	0	
Clint Malarchuk	4	0	0	0	2	0	0	0	
Bob Mason	4	0	0	0	0	0	0	0	
Kent Paynter	4	0	0	0	10	0	0	0	
Todd Nolcon	1	Λ	Λ	Λ	0	Λ	Λ	Λ	

Player	GP	G	Α	PTS	PIM	PP	SH	GW
Dmitri Mironov	4	0	0	0	4	0	0	0
Joe Murphy	5	0	0	0	8	0	0	0
Doug Wickenheiser	5	0	0	0	2	0	0	0
Stefan Ustorf	5	0	0	0	0	0	0	0
Brian Sutherby	5	0	0	0	10	0	0	0
Joel Kwiatkowski	6	0	0	0	2	0	0	0
Rick Tabaracci	6	0	0	0	4	0	0	0
Eric Charron	6	0	0	0	0	0	0	0
Steve Poapst	6	0	0	0	0	0	0	0
Matt Cooke	7	0	0	0	4	0	0	0
Cristobal Huet	7	0	0	0	2	0	0	0
Kevin Kaminski	8	0	0	0	52	0	0	0
Rob Murray	9	0	0	0	18	0	0	0
Pat Riggin	10	0	0	0	2	0	0	0
Jim Carey	10	0	0	0	4	0	0	0
Joe Sacco	11	0	0	0	6	0	0	0
Rob Zettler	11	0	0	0	2	0	0	0
Dave Jensen	11	0	0	0	2	0	0	0
Mike Liut	11	0	0	0	0	0	0	0
Ken Sabourin	11	0	0	0	34	0	0	0
Trent Whitfield	12	0	0	0	2	0	0	0
Timo Blomqvist	13	0	0	0	24	0	0	0
Semyon Varlamov	13	0	0	0	2	0	0	0
Pete Peeters	30	0	0	0	10	0	0	0
Olie Kolzig	45	0	0	0	12	0	0	0

CAREER LEADERS

GAMES PLAYED

1.	Dale Hunter100
	Kelly Miller 100
3.	Michal Pivonka95
	Calle Johansson 95
5.	Kevin Hatcher 83
6.	Mike Ridley 76
7.	Peter Bondra73
8.	Scott Stevens 67
9.	Bob Gould50
10.	Dave Christian 49
	Alan May 49

GOALS

1.	Peter Bondra30
١.	Peter Buriura30
2.	Dale Hunter25
3.	Dino Ciccarelli21
4.	Mike Ridley 19
	Michal Pivonka 19
6.	Kelly Miller 17
	Dave Christian 17
8.	Kevin Hatcher 16
	Mike Gartner16
	John Druce 16

ASSISTS

1.	Dale Hunter	47
2.	Scott Stevens	44
3.	Calle Johansson	42
4.	Mike Ridley	41
5.	Michal Pivonka	36
6.	Kevin Hatcher	32
7.	Kelly Miller	30
8.	Joe Juneau	28
9.	Mike Gartner	27
10.	Peter Bondra	26

PENALTY MINUTES

1.	Dale Hunter 372
2.	Kevin Hatcher 224
3.	Scott Stevens 180
4.	Greg Adams 132
5.	Neil Sheehy 130
6.	Craig Berube90
7.	Michal Pivonka86
8.	Lou Franceschetti83
9.	Alan May80
10.	Keith Jones 75

1.	Peter Bondra 13
2	Dale Hunter11
3.	John Druce9
4.	Dino Ciccarelli8
5.	Bengt Gustafsson6

_	
1.	Kelly Miller 4
2.	Bob Gould2
	Kevin Hatcher 2
	Steve Konowalchuk 2
5	Several tied 1

POWER-PLAY GOALS SHORTHANDED GOALS GAME-WINNING GOALS

1.	Peter Bondra	t
2.	John Druce	5
	Joe Juneau	E
4.	Craig Laughlin	4
5.		
	Sergei Gonchar	3
	Alex Ovechkin	



All-Time Playoff Goaltending

PLAYOFF GOALTENDING BY GOALS-AGAINST AVERAGE

Player	GP	MIN	W	L	GA	AVG	S0	SA	PCT
Bob Mason	4	309	2	2	9	1.75	1	143	.937
Olie Kolzig	45	2,797	20	24	100	2.15	6	1386	.928
Semyon Varlamov	13	759	7	6	32	2.53	2	389	.918
Byron Dafoe	3	138	0	2	6	2.61	0	42	.857
Rick Tabaracci	6	415	1	5	20	2.89	0	210	.905
Pat Riggin	10	454	2	5	22	2.91	0	177	.876
Cristobal Huet	7	451	3	4	22	2.93	0	242	.909
Don Beaupre	36	1,992	18	15	99	2.98	2	948	.896
Craig Billington	1	20	0	0	1	3.00	0	6	.833
Pete Peeters	10	1,737	15	15	91	3.14	0	816	.888
Al Jensen	12	597	5	5	32	3.22	0	280	.886
Mike Liut	11	555	4	5	32	3.46	0	252	.873
Jose Theodore	2	97	0	1	6	3.71	0	33	.818
Clint Malarchuk	4	193	0	2	15	4.62	0	95	.842
Jim Carey	10	455	2	5	35	4.66	0	190	.816

GAMES PLAYED

1.	Olie Kolzig45
2.	
3.	Pete Peeters30
4.	Semyon Varlamov 13
5	Al Jensen 12

MINUTES

1.	Olie Kolzig2,797
2.	Don Beaupre1,992
3.	Pete Peeters 1,737
4.	Semyon Varlamov 759
5.	Al Jensen 597

WINS

1.	Olie Kolzig2
2.	Don Beaupre1
3.	Bob Mason1
4.	Semyon Varlamov
5.	Al Jensen

SHUTOUTS

1.	Olie Kolzig6
2.	Don Beaupre2
	Semyon Varlamov 2
4.	Bob Mason1

ALL-TIME SHUTOUTS

Shutouts For (11)

Shuttouts For (III)									
Date	Opponent	Score	Goaltender						
4/24/09	NY Rangers	4-0	Semyon Varlamov						
4/20/09	@ NY Rangers	4-0	Semyon Varlamov						
4/10/03	@ Tampa Bay	3-0	Olie Kolzig						
4/12/01	Pittsburgh	1-0	Olie Kolzig						
5/30/98	@ Buffalo	2-0	Olie Kolzig						
5/15/98	Ottawa	3-0	Olie Kolzig						
5/13/98	@ Ottawa	2-0	Olie Kolzig						
4/28/98	@ Boston	3-0	Olie Kolzig						
4/21/94	Pittsburgh	2-0	Don Beaupre						
4/5/91	@ NY Rangers	3-0	Don Beaupre						
4/11/87	@ NY Islanders	2-0	Bob Mason						

Shutouts Against (10)

Date	Opponent	Score					
4/18/09	NY Rangers	0-1					
4/13/08	Philadelphia	0-2					
4/16/01	@ Pittsburgh	0-3					
4/13/00	Pittsburgh	0-7					
5/23/98	Buffalo	0-2					
5/1/98	Boston	0-4					
5/18/95	@ Pittsburgh	0-3					
5/5/94	NY Rangers	0-3					
4/7/91	NY Rangers	0-6					
5/5/90	@ Boston	0-3					

Goaltender

Henrik Lundqvist Martin Biron Johan Hedberg Ron Tugnutt Dominik Hasek Byron Dafoe Ken Wregget Mike Richter Mike Richter Andy Moog



Playoff Overtimes

CAPITALS OVERTIME WINS

	Date	Opponent	Goal Scorer	Time	Game	Score
1.	4/10/85	NY Islanders	Alan Haworth	2:28	1	4-3
2.	4/11/85	NY Islanders (2 OT)	Mike Gartner	21:23	2	2-1
3.	4/16/88	Philadelphia	Dale Hunter	5:57	7	5-4
4.	4/8/89	Philadelphia	Kelly Miller	:51	3	4-3
5.	4/5/90	@ New Jersey	Dino Ciccarelli	5:34	1	5-4
6.	4/25/90	NY Rangers	Rod Langway	:34	4	4-3
7.	4/27/90	@ NY Rangers	John Druce	6:48	5	2-1
	4/11/91	@ NY Rangers	Dino Ciccarelli	6:44	5	5-4
9.	4/26/98	@ Boston (2 OT)	Joe Juneau	26:31	3	3-2
10.	5/3/98	@ Boston	Brian Bellows	15:24	6	3-2
11.	5/25/98	Buffalo	Todd Krygier	3:01	2	3-2
12.	5/28/98	@ Buffalo	Peter Bondra	9:37	3	4-3
13.	6/4/98	@ Buffalo	Joe Juneau	6:24	6	3-2
14.	4/18/01	@ Pittsburgh	Jeff Halpern	4:01	4	4-3
15.	5/11/09	@ Pittsburgh	David Steckel	6:22	6	5-4

CAP	ITALS OVER	TIME LOSSES				
	Date	Opponent	Goal Scorer	Time	Game	Score
1.	4/13/84	@ NY Islanders	Anders Kallur	7:35	2	4-5
2.	4/17/86	NY Rangers	Brian MacLellan	1:16	1	3-4
3.	4/23/86	@ NY Rangers	Bob Brooke	2:40	4	5-6
4.	4/18/87	NY Islanders (4 OT)	Pat LaFontaine	68:47	7	2-3
5.	4/10/88	@ Philadelphia	Murray Craven	1:18	4	4-5
6.	4/19/91	@ Pittsburgh	Kevin Stevens	8:10	2	6-7
7.	4/20/93	NY Islanders (2 OT)	Brian Mullen	34:50	2	4-5
8.	4/22/93	@ NY Islanders	Ray Ferraro	4:46	3	3-4
9.	4/24/93	@ NY Islanders (2 OT)	Ray Ferraro	25:40	4	3-4
10.	5/14/95	@ Pittsburgh	Luc Robitaille	4:30	5	5-6
11.	4/24/96	Pittsburgh (4 OT)	Petr Nedved	79:15	4	2-3
12.	4/24/98	Boston (2 OT)	Darren Van Impe	20:54	2	3-4
13.	6/11/98	@ Detroit	Kris Draper	15:24	2	4-5
14.	4/15/00	@ Pittsburgh	Jaromir Jagr	5:49	2	1-2
15.	4/24/01	@ Pittsburgh	Martin Straka	13:04	6	3-4
16.	4/15/03	Tampa Bay	Vincent Lecavalier	2:29	3	3-4
17.	4/20/03	Tampa Bay (3 OT)	Martin St. Louis	44:03	6	1-2
18.	4/17/08	Philadelphia (2 OT)	Mike Knuble	26:40	4	3-4
19.	4/22/08	Philadelphia	Joffrey Lupul	6:06	7	2-3
20.	5/6/09	@ Pittsburgh	Kris Letang	11:23	3	2-3
21.	5/9/09	Pittsburgh	Evgeni Malkin	3:28	5	3-4

OVERTIME RECORD BY YEAR

		Total	l		Home	•		Awa	y
Year	GP	W	L	GP	W	L	GP	W	L
2008-09	3	1	2	1	0	1	2	1	1
2007-08	2	0	2	1	0	1	1	0	1
2002-03	2	0	2	2	0	2	0	0	0
2000-01	2	1	1	0	0	0	2	1	1
1999-00	1	0	1	0	0	0	1	0	1
1997-98	7	5	2	2	1	1	5	4	1
1995-96	1	0	1	1	0	1	0	0	0
1994-95	1	0	1	0	0	0	1	0	1
1993-94	0	0	0	0	0	0	0	0	0
1992-93	3	0	3	1	0	1	2	0	2
1991-92	0	0	0	0	0	0	0	0	0
1990-91	2	1	1	0	0	0	2	1	1
1989-90	3	3	0	1	1	0	2	2	0
1988-89	1	1	0	1	1	0	0	0	0
1987-88	2	1	1	1	1	0	1	0	1
1986-87	1	0	1	1	0	1	0	0	0
1985-86	2	0	2	1	0	1	1	0	1
1984-85	2	2	0	2	2	0	0	0	0
1983-84	1	0	1	0	0	0	1	0	1
Totals	36	15	21	15	6	9	21	9	12

OVERTIME RECORD BY OPPONENT

		Total	l	Home		Away		y	
Year	GP	W	L	GP	W	L	GP	W	L
Boston	3	2	1	1	0	1	2	2	0
Buffalo	3	3	0	1	1	0	2	2	0
Detroit	1	0	1	0	0	0	1	0	1
New Jersey	1	1	0	0	0	0	1	1	0
NY Islanders	7	2	5	4	2	2	3	0	3
NY Rangers	5	3	2	2	1	1	3	2	1
Ottawa	0	0	0	0	0	0	0	0	0
Philadelphia	5	2	3	3	2	1	2	0	2
Pittsburgh	9	2	7	2	0	2	7	2	5
Tampa Bay	2	0	2	2	0	2	0	0	0
Totals	36	15	21	15	6	9	21	9	12



W, 4-3

Marc-Andre Fleury

Playoff Hat Tricks & Penalty Shots

CAPITA	LS HAT T	RICKS			
	Date	Player	Opponent	Score	Goaltender
1989-90					
1.	4/5/90	Dino Ciccarelli	@ New Jersey	W, 5-4	Sean Burke
2.	4/21/90	John Druce	@ NY Rangers	W, 6-3	John Vanbiesbrouck, Mike Richter
1991-92			-		
3.	4/25/92	Dino Ciccarelli (4)	@ Pittsburgh	W, 7-2	Tom Barrasso, Ken Wregget
1992-93					
4.	4/20/93	Dale Hunter	NY Islanders	L, 4-5 2 OT	Glenn Healy
5.	4/26/93	Al lafrate	NY Islanders	W, 6-4	Glenn Healy, Mark Fitzpatrick
					•

Pittsburgh

6. 5/4/09 Alex Ovechkin

2008-09

OPPON	OPPONENTS HAT TRICKS											
	Date	Player	Opponent	Score	Goaltender							
1987-88												
1.	4/20/88	Aaron Broten	New Jersey	L, 2-5	Pete Peeters							
2.	4/22/88	Mark Johnson (4)	@ New Jersey	L, 4-10	Clint Malarchuk, Pete Peeters							
3.	4/22/88	Patrik Sundstrom	@ New Jersey	L, 4-10	Clint Malarchuk, Pete Peeters							
1989-90												
4.	4/19/90	Bernie Nicholls	@ NY Rangers	L, 3-7	Mike Liut							
1992-93												
5.	4/26/93	Ray Ferraro (4)	NY Islanders	W, 6-4	Don Beaupre							
1997-98												
6.	5/11/98	Daniel Alfredsson	@ Ottawa	L, 3-4	Olie Kolzig							
2008-09												
7.	5/4/09	Sidney Crosby	Pittsburgh	W, 4-3	Semyon Varlamov							
			_		-							

CAPITALS PENALTY SHOTS

	Date	Player	Opponent	Score	Result	Goalie
1.	4/14/85	Bob Carpenter	@ NY Islanders	L, 4-6	Failed	Billy Smith
2.	5/10/95	Michal Pivonka	Pittsburgh	W, 6-2	Failed	Tom Barrasso
3.	4/24/96	Joe Juneau	Pittsburgh	L, 2-3 4 OT	Failed	Ken Wregget

OPPONENTS PENALTY SHOTS

	Date	Player	Opponent	Score	Result	Goalie
1.	4/9/83	Denis Potvin	NY Islanders	L, 2-6	Failed	Al Jensen
2.	4/15/08	Mike Richards	@ Philadelphia	L, 3-6	Goal	Cristobal Huet



GM Date Opponent Result Series PP PK SF-SA GWG Goalies 1 4/15 NY Rangers L 3-4 0-1 2-7 2-4 35-21 Dubinsky Theodore/Lundqvist 2 4/18 NY Rangers L 0-1 0-2 0-3 5-5 35-24 Callahan Varlamov/Lundqvist 3 4/20 @ NY Rangers W 4-0 1-2 2-6 6-6 40-33 Semin Varlamov/Lundqvist 4 4/22 @ NY Rangers L 1-2 1-3 0-6 3-3 39-21 Drury Varlamov/Lundqvist 5 4/24 NY Rangers W 4-0 2-3 0-7 4-4 21-20 Bradley Varlamov/Lundqvist, Valiquette 6 4/26 @ NY Rangers W 2-1 4-3 0-2 1-1 24-15 Fedorov Varlamov/Lundqvist Eastern Conference Semifinals – Washington vs. Pittsburgh (best-of-seven) – Pittsburgh wins series 4-3 3 1 5/2 Pittsburgh W 4-3 <th>Easte</th> <th>ern Confe</th> <th>rence Quarterfinals</th> <th>– Washington</th> <th>vs. New Yo</th> <th>rk Rangers (</th> <th>best-of-seve</th> <th>en) – Washin</th> <th>igton wins series 4-3</th> <th></th>	Easte	ern Confe	rence Quarterfinals	– Washington	vs. New Yo	rk Rangers (best-of-seve	en) – Washin	igton wins series 4-3	
2 4/18 NY Rangers L 0-1 0-2 0-3 5-5 35-24 Callahan Varlamov/Lundqvist 3 4/20 @ NY Rangers W 4-0 1-2 2-6 6-6 40-33 Semin Varlamov/Lundqvist 4 4/22 @ NY Rangers L 1-2 1-3 0-6 3-3 39-21 Drury Varlamov/Lundqvist 5 4/24 NY Rangers W 4-0 2-3 0-7 4-4 21-20 Bradley Varlamov/Lundqvist, Valiquette 6 4/26 @ NY Rangers W 5-3 3-3 2-2 6-8 22-32 Kozlov Varlamov/Lundqvist 7 4/28 NY Rangers W 2-1 4-3 0-2 1-1 24-15 Fedorov Varlamov/Lundqvist Eastern Conference Semifinals – Washington vs. Pittsburgh (best-of-seven) – Pittsburgh wins series 4-3 1 5/2 Pittsburgh W 3-2 1-0 1-2 5-5 26-36 Fleischmann Varlamov/Fleury 2 5/4 Pittsburgh </td <td>GM</td> <td>Date</td> <td>Opponent</td> <td>Result</td> <td>Series</td> <td>PP</td> <td>PK</td> <td>SF-SA</td> <td>GWG</td> <td>Goalies</td>	GM	Date	Opponent	Result	Series	PP	PK	SF-SA	GWG	Goalies
3 4/20 @ NY Rangers W 4-0 1-2 2-6 6-6 40-33 Semin Varlamov/Lundqvist 4 4/22 @ NY Rangers L 1-2 1-3 0-6 3-3 39-21 Drury Varlamov/Lundqvist 5 4/24 NY Rangers W 4-0 2-3 0-7 4-4 21-20 Bradley Varlamov/Lundqvist, Valiquette 6 4/26 @ NY Rangers W 5-3 3-3 2-2 6-8 22-32 Kozlov Varlamov/Lundqvist 7 4/28 NY Rangers W 2-1 4-3 0-2 1-1 24-15 Fedorov Varlamov/Lundqvist Eastern Conference Semifinals – Washington vs. Pittsburgh (best-of-seven) – Pittsburgh wins series 4-3 1 5/2 Pittsburgh W 3-2 1-0 1-2 5-5 26-36 Fleischmann Varlamov/Fleury 2 5/4 Pittsburgh W 4-3 2-0 1-5 3-5 33-36 Ovechkin Varlamov/Fleury 3 5/6 @ Pittsburgh <td>1</td> <td>4/15</td> <td>NY Rangers</td> <td>L 3-4</td> <td>0-1</td> <td>2-7</td> <td>2-4</td> <td>35-21</td> <td>Dubinsky</td> <td>Theodore/Lundqvist</td>	1	4/15	NY Rangers	L 3-4	0-1	2-7	2-4	35-21	Dubinsky	Theodore/Lundqvist
4 4/22 @ NY Rangers L 1-2 1-3 0-6 3-3 39-21 Drury Varlamov/Lundqvist 5 4/24 NY Rangers W 4-0 2-3 0-7 4-4 21-20 Bradley Varlamov/Lundqvist, Valiquette 6 4/26 @ NY Rangers W 5-3 3-3 2-2 6-8 22-32 Kozlov Varlamov/Lundqvist 7 4/28 NY Rangers W 2-1 4-3 0-2 1-1 24-15 Fedorov Varlamov/Lundqvist Eastern Conference Semifinals – Washington vs. Pittsburgh (best-of-seven) – Pittsburgh wins series 4-3 Varlamov/Fleury 1 5/2 Pittsburgh W 3-2 1-0 1-2 5-5 26-36 Fleischmann Varlamov/Fleury 2 5/4 Pittsburgh W 4-3 2-0 1-5 3-5 33-36 Ovechkin Varlamov/Fleury 3 5/6 @ Pittsburgh L 2-3 OT 2-1 1-2 6-7 23-42 Letang Varlamov/Fleury 5 5/9	2	4/18	NY Rangers	L 0-1	0-2	0-3	5-5	35-24	Callahan	Varlamov/Lundqvist
5 4/24 NY Rangers W 4-0 2-3 0-7 4-4 21-20 Bradley Varlamov/Lundqvist, Valiquette 6 4/26 @ NY Rangers W 5-3 3-3 2-2 6-8 22-32 Kozlov Varlamov/Lundqvist 7 4/28 NY Rangers W 2-1 4-3 0-2 1-1 24-15 Fedorov Varlamov/Lundqvist Eastern Conference Semifinals – Washington vs. Pittsburgh (best-of-seven) – Pittsburgh wins series 4-3 Varlamov/Fleury 1 5/2 Pittsburgh W 3-2 1-0 1-2 5-5 26-36 Fleischmann Varlamov/Fleury 2 5/4 Pittsburgh W 4-3 2-0 1-5 3-5 33-36 Ovechkin Varlamov/Fleury 3 5/6 @ Pittsburgh L 2-3 OT 2-1 1-2 6-7 23-42 Letang Varlamov/Fleury 4 5/8 @ Pittsburgh L 3-4 OT 2-3 1-2 1-2 31-42 Malkin Varlamov/Fleury 5 5/9	3	4/20	@ NY Rangers	W 4-0	1-2	2-6	6-6	40-33	Semin	Varlamov/Lundqvist
6 4/26 @ NY Rangers W 5-3 3-3 2-2 6-8 22-32 Kozlov Varlamov/Lundqvist 7 4/28 NY Rangers W 2-1 4-3 0-2 1-1 24-15 Fedorov Varlamov/Lundqvist Eastern Conference Semifinals – Washington vs. Pittsburgh (best-of-seven) – Pittsburgh wins series 4-3 1 5/2 Pittsburgh W 3-2 1-0 1-2 5-5 26-36 Fleischmann Varlamov/Fleury 2 5/4 Pittsburgh W 4-3 2-0 1-5 3-5 33-36 Ovechkin Varlamov/Fleury 3 5/6 @ Pittsburgh L 2-3 OT 2-1 1-2 6-7 23-42 Letang Varlamov/Fleury 4 5/8 @ Pittsburgh L 3-5 2-2 0-4 5-6 22-28 Crosby Varlamov/Fleury 5 5/9 Pittsburgh L 3-4 OT 2-3 1-2 1-2 31-42 Malkin Varlamov/Fleury 6 5/11 @ Pittsburgh W 5-4 OT 3-3 1-4 3-5 24-42 Steckel Varlamov/Fleury	4	4/22	@ NY Rangers	L 1-2	1-3	0-6	3-3	39-21	Drury	Varlamov/Lundqvist
7 4/28 NY Rangers W 2-1 4-3 0-2 1-1 24-15 Fedorov Varlamov/Lundqvist Eastern Conference Semifinals – Washington vs. Pittsburgh (best-of-seven) – Pittsburgh wins series 4-3 1 5/2 Pittsburgh W 3-2 1-0 1-2 5-5 26-36 Fleischmann Varlamov/Fleury 2 5/4 Pittsburgh W 4-3 2-0 1-5 3-5 33-36 Ovechkin Varlamov/Fleury 3 5/6 @ Pittsburgh L 2-3 OT 2-1 1-2 6-7 23-42 Letang Varlamov/Fleury 4 5/8 @ Pittsburgh L 3-5 2-2 0-4 5-6 22-28 Crosby Varlamov/Fleury 5 5/9 Pittsburgh L 3-4 OT 2-3 1-2 1-2 31-42 Malkin Varlamov/Fleury 6 5/11 @ Pittsburgh W 5-4 OT 3-3 1-4 3-5 24-42 Steckel Varlamov/Fleury	5	4/24	NY Rangers	W 4-0	2-3	0-7	4-4	21-20	Bradley	Varlamov/Lundqvist, Valiquette
Eastern Conference Semifinals – Washington vs. Pittsburgh (best-of-seven) – Pittsburgh wins series 4-3 1 5/2 Pittsburgh W 3-2 1-0 1-2 5-5 26-36 Fleischmann Varlamov/Fleury 2 5/4 Pittsburgh W 4-3 2-0 1-5 3-5 33-36 Ovechkin Varlamov/Fleury 3 5/6 @ Pittsburgh L 2-3 OT 2-1 1-2 6-7 23-42 Letang Varlamov/Fleury 4 5/8 @ Pittsburgh L 3-5 2-2 0-4 5-6 22-28 Crosby Varlamov/Fleury 5 5/9 Pittsburgh L 3-4 OT 2-3 1-2 1-2 31-42 Malkin Varlamov/Fleury 6 5/11 @ Pittsburgh W 5-4 OT 3-3 1-4 3-5 24-42 Steckel Varlamov/Fleury	6	4/26	@ NY Rangers	W 5-3	3-3	2-2	6-8	22-32	Kozlov	Varlamov/Lundqvist
1 5/2 Pittsburgh W 3-2 1-0 1-2 5-5 26-36 Fleischmann Varlamov/Fleury 2 5/4 Pittsburgh W 4-3 2-0 1-5 3-5 33-36 Ovechkin Varlamov/Fleury 3 5/6 @ Pittsburgh L 2-3 OT 2-1 1-2 6-7 23-42 Letang Varlamov/Fleury 4 5/8 @ Pittsburgh L 3-5 2-2 0-4 5-6 22-28 Crosby Varlamov/Fleury 5 5/9 Pittsburgh L 3-4 OT 2-3 1-2 1-2 31-42 Malkin Varlamov/Fleury 6 5/11 @ Pittsburgh W 5-4 OT 3-3 1-4 3-5 24-42 Steckel Varlamov/Fleury	7	4/28	NY Rangers	W 2-1	4-3	0-2	1-1	24-15	Fedorov	Varlamov/Lundqvist
2 5/4 Pittsburgh W 4-3 2-0 1-5 3-5 33-36 Ovechkin Varlamov/Fleury 3 5/6 @ Pittsburgh L 2-3 OT 2-1 1-2 6-7 23-42 Letang Varlamov/Fleury 4 5/8 @ Pittsburgh L 3-5 2-2 0-4 5-6 22-28 Crosby Varlamov/Fleury 5 5/9 Pittsburgh L 3-4 OT 2-3 1-2 1-2 31-42 Malkin Varlamov/Fleury 6 5/11 @ Pittsburgh W 5-4 OT 3-3 1-4 3-5 24-42 Steckel Varlamov/Fleury	Easte	ern Confe	rence Semifinals – V	Vashington vs.	Pittsburgh	(best-of-sev	en) – Pittsbu	urgh wins se	ries 4-3	
3 5/6 @ Pittsburgh L 2-3 OT 2-1 1-2 6-7 23-42 Letang Varlamov/Fleury 4 5/8 @ Pittsburgh L 3-5 2-2 0-4 5-6 22-28 Crosby Varlamov/Fleury 5 5/9 Pittsburgh L 3-4 OT 2-3 1-2 1-2 31-42 Malkin Varlamov/Fleury 6 5/11 @ Pittsburgh W 5-4 OT 3-3 1-4 3-5 24-42 Steckel Varlamov/Fleury	1	5/2	Pittsburgh	W 3-2	1-0	1-2	5-5	26-36	Fleischmann	Varlamov/Fleury
4 5/8 @ Pittsburgh L 3-5 2-2 0-4 5-6 22-28 Crosby Varlamov/Fleury 5 5/9 Pittsburgh L 3-4 OT 2-3 1-2 1-2 31-42 Malkin Varlamov/Fleury 6 5/11 @ Pittsburgh W 5-4 OT 3-3 1-4 3-5 24-42 Steckel Varlamov/Fleury	2	5/4	Pittsburgh	W 4-3	2-0	1-5	3-5	33-36	Ovechkin	Varlamov/Fleury
5 5/9 Pittsburgh L 3-4 OT 2-3 1-2 1-2 31-42 Malkin Varlamov/Fleury 6 5/11 @ Pittsburgh W 5-4 OT 3-3 1-4 3-5 24-42 Steckel Varlamov/Fleury	3	5/6	@ Pittsburgh	L 2-3 OT	2-1	1-2	6-7	23-42	Letang	Varlamov/Fleury
6 5/11 @ Pittsburgh W 5-4 OT 3-3 1-4 3-5 24-42 Steckel Varlamov/Fleury	4	5/8	@ Pittsburgh	L 3-5	2-2	0-4	5-6	22-28	Crosby	Varlamov/Fleury
· · · · · · · · · · · · · · · · · · ·	5	5/9	Pittsburgh	L 3-4 OT	2-3	1-2	1-2	31-42	Malkin	Varlamov/Fleury
7 5/13 Pittsburgh L 2-6 3-4 0-0 2-4 21-30 Guerin Varlamov, Theodore/Fleury	6	5/11	@ Pittsburgh	W 5-4 OT	3-3	1-4	3-5	24-42	Steckel	Varlamov/Fleury
	7	5/13	Pittsburgh	L 2-6	3-4	0-0	2-4	21-30	Guerin	Varlamov, Theodore/Fleury

2007-08

Easte	Eastern Conference Quarterfinals – Washington vs. Philadelphia (best-of-seven) – Philadelphia wins series 4-3											
GM	Date	Opponent	Result	Series	PP	PK	SF-SA	GWG	Goalies			
1	4/11	Philadelphia	W 5-4	1-0	1-3	2-3	27-22	Ovechkin	Huet/Biron			
2	4/13	Philadelphia	L 0-2	1-1	0-6	5-5	24-41	Umberger	Huet/Biron			
3	4/15	@ Philadelphia	L 3-6	1-2	1-7	6-7	19-33	Briere	Huet/Biron			
4	4/17	@ Philadelphia	L 3-4 2 OT	1-3	2-4	6-7	41-46	Knuble	Huet/Biron			
5	4/19	Philadelphia	W 3-2	2-3	2-6	2-3	26-32	Semin	Huet/Biron			
6	4/21	@ Philadelphia	W 4-2	3-3	1-5	3-5	40-35	Ovechkin	Huet/Biron			
7	4/22	Philadelphia	L 2-3 OT	3-4	1-4	4-6	41-34	Lupul	Huet/Biron			

2002-03

East	Eastern Conference Quarterfinals – Washington vs. Tampa Bay (best-of-seven) – Tampa Bay wins series 4-2											
GM	Date	Opponent	Result	Series	PP	PK	SF-SA	GWG	Goalies			
1	4/10	@ Tampa Bay	W 3-0	1-0	0-3	4-4	22-28	Lang	Kolzig/Khabibulin			
2	4/12	@ Tampa Bay	W 6-3	2-0	3-6	4-4	31-43	Nylander	Kolzig/Khabibulin			
3	4/15	Tampa Bay	L 3-4 OT	2-1	1-4	3-4	19-28	Lecavalier	Kolzig/Khabibulin			
4	4/16	Tampa Bay	L 1-3	2-2	0-3	6-6	23-25	St. Louis	Kolzig/Khabibulin			
5	4/18	@ Tampa Bay	L 1-2	2-3	0-4	2-3	23-22	St. Louis	Kolzig/Khabibulin			
6	4/24	Tampa Bay	L 1-2 3OT	2-4	1-7	4-6	61-46	St. Louis	Kolzig/Khabibulin			

2000-01

Easte	astern Conference Quarterfinals – Washington vs. Pittsburgh (best-of-seven) – Pittsburgh wins series 4-2											
GM	Date	Opponent	Result	Series	PP	PK	SF-SA	GWG	Goalies			
1	4/12	Pittsburgh	W 1-0	1-0	1-5	1-1	27-16	Bondra	Kolzig/Hedberg			
2	4/14	Pittsburgh	L 1-2	1-1	1-3	1-2	18-27	Lemieux	Kolzig/Hedberg			
3	4/16	@ Pittsburgh	L 0-3	1-2	0-4	4-4	34-24	Stevens	Kolzig/Hedberg			
4	4/18	@ Pittsburgh	W 4-3 OT	2-2	3-4	3-5	29-32	Halpern	Kolzig/Hedberg			
5	4/21	Pittsburgh	L 1-2	2-3	1-3	3-3	22-18	Lemieux	Kolzig/Hedberg			
6	4/23	@ Pittsburgh	L 3-4 OT	2-4	1-3	4-6	31-36	Straka	Kolzig/Hedberg			

EdSit	in Come	rence Quarternnais	– Pillsburgii vs	i. wasiiiigu	nii (ne2i-ni-2	seven) – Pilli	Spargii wiiis	Series 4-1	
GM	Date	Opponent	Result	Series	PP	PK	SF-SA	GWG	Goalies
1	4/13	Pittsburgh	L 0-7	0-1	0-5	5-8	32-26	Laukkanen	Kolzig, Billington/Tugnutt
2	4/15	@ Pittsburgh	L 1-2 OT	0-2	1-5	8-9	38-21	Jagr	Kolzig/Tugnutt
3	4/17	@ Pittsburgh	L 3-4	0-3	1-3	4-5	27-22	Slegr	Kolzig/Tugnutt
4	4/19	Pittsburgh	W 3-2	1-3	1-6	3-4	37-23	Halpern	Kolzig/Tugnutt
5	4/21	Pittsburgh	L 1-2	1-4	0-2	3-3	26-17	Jagr	Kolzig/Tugnutt



	1-90 orn Confe	oronoo Ouertorfinale	Machinatan	us Dostor	(boot of o	ouan) Mac	hington wine	corios 4.2	
		erence Quarterfinals	_				-		Caallaa
GM	Date	Opponent	Result	Series	PP	PK	SF-SA	GWG	Goalies
1	4/22	Boston	W 3-1	1-0	0-2	3-4	28-28	Gonchar	Kolzig/Dafoe
2	4/24	Boston	L 3-4 2 OT	1-1	1-2	6-7	28-40	Van Impe	Kolzig/Dafoe
3	4/26	@ Boston	W 3-2 OT	2-1	1-5	8-10	27-54	Juneau	Kolzig/Dafoe
4	4/28	@ Boston	W 3-0	3-1	1-3	7-7	18-38	Oates	Kolzig/Dafoe
5	5/1	Boston	L 0-4	3-2	0-5	4-6	26-30	Samsonov	Kolzig/Dafoe
6	5/3	@ Boston	W 3-2 2 OT	4-2	0-3	6-6	33-49	Bellows	Kolzig/Dafoe
East	ern Confe	erence Semifinals -	Washington vs	. Ottawa (b	est-of-sev	en) – Washir	ngton wins se	ries 4-1	-
1	5/7	Ottawa	W 4-2	1-0	0-2	4-5	23-38	Bondra	Kolzig/Rhodes, Tugnutt
2	5/9	Ottawa	W 6-1	2-0	1-4	7-7	18-31	Juneau	Kolzig/Tugnutt
3	5/11	@ Ottawa	L 3-4	2-1	2-4	2-5	17-34	Yashin	Kolzig/Rhodes
4	5/13	@ Ottawa	W 2-0	3-1	0-3	5-5	11-36	Gonchar	Kolzig/Rhodes
5	5/15	Ottawa	W 3-0	4-1	1-3	4-4	21-29	Juneau	Kolzig/Rhodes
		erence Finals – Was							Roizig/Riloues
	5/23		-			_			Kalaia/Hasak
1		Buffalo	L 0-2	0-1	0-5	7-7	19-20	Grosek	Kolzig/Hasek
2	5/25	Buffalo	W 3-2 OT	1-1	1-7	3-4	39-33	Krygier	Kolzig/Hasek
3	5/28	@ Buffalo	W 4-3 OT	2-1	2-4	4-5	30-30	Bondra	Kolzig/Hasek
4	5/30	@ Buffalo	W 2-0	3-1	0-4	7-7	19-30	Berube	Kolzig/Hasek
5	6/2	Buffalo	L 1-2	3-2	1-5	4-4	35-16	Woolley	Kolzig/Hasek
6	6/4	@ Buffalo	W 3-2 OT	4-2	1-6	6-6	38-41	Juneau	Kolzig/Hasek
Stan	ley Cup F	inals – Washington	vs. Detroit (be:	st-of-seven) – Detroit	wins series 4	4-0		
1	6/9	@ Detroit	L 1-2	0-1	0-4	3-3	17-31	Lidstrom	Kolzig/Osgood
2	6/11	@ Detroit	L 4-5 OT	0-2	1-4	4-4	33-60	Draper	Kolzig/Osgood
3	6/13	Detroit	L 1-2	0-3	1-5	5-5	18-34	Fedorov	Kolzig/Osgood
4	6/16	Detroit	L 1-4	0-4	0-4	2-5	31-38	Lapointe	Kolzig/Osgood
								'	3 3
199	5-96								
		erence Quarterfinals	s – Washington	vs Pittshi	ırah (hest-a	nf-seven) – F	Pittshurah win	s series 4-2	
GM	Date	Opponent	Result	Series	PP	PK PK	SF-SA	GWG	Goalies
1	4/17	@ Pittsburgh	W 6-4	1-0	1-5	5-6	35-28	Krygier	Carey, Kolzig/Barrasso
2	4/19	@ Pittsburgh	W 5-3	2-0	3-6	6-7	34-36	Bondra	Kolzig/Barrasso
3	4/19		L 1-4	2-0	1-10	5-6	39-19		
		Pittsburgh						Murray	Carey/Wregget
4	4/24	Pittsburgh	L 2-3 4 OT	2-2	2-8	8-10	63-65	Nedved	Kolzig/Wregget
5	4/26	@ Pittsburgh	L 1-4	2-3	0-5	9-9	40-32	Leroux	Kolzig/Wregget
6	4/28	Pittsburgh	L 2-3	2-4	0-4	2-4	37-26	Francis	Carey, Kolzig/Wregget
	4-95								
East	ern Confe	erence Quarterfinals	s – Washington	vs. Pittsbu	irgh (best-d	of-seven) – F	Pittsburgh win	s series 4-3	
GM	Date	Opponent	Result	Series	PP	PK	SF-SA	GWG	Goalies
1	5/6	@ Pittsburgh	W 5-4	1-0	0-6	4-7	34-27	Gonchar	Carey, Kolzig/Wregget
2	5/8	@ Pittsburgh	L 3-5	1-1	1-5	4-6	22-33	Stevens	Carey/Wregget
3	5/10	Pittsburgh	W 6-2	2-1	3-10	8-9	28-25	Bondra	Carey/Wregget, Barrasso
4	5/12	Pittsburgh	W 6-2	3-1	0-8	5-5	31-22	Pearson	Carey/Barrasso
5	5/14	@ Pittsburgh	L 5-6 OT	3-2	2-6	4-5	28-31	Robitaille	Carey/Wregget
6	5/16	Pittsburgh	L 1-7	3-3	0-6	4-6	31-21	Jagr	Carey, Kolzig, Dafoe/Wregget
7		@ Pittsburgh						•	
1	5/18	@ PillSburgii	L 0-3	3-4	0-3	3-4	33-18	MacIver	Carey/Wregget
400									
	3-94			B 1					
		erence Quarterfinals	_						
GM	Date	Opponent	Result	Series	PP	PK	SF-SA	GWG	Goalies
1	4/17	@ Pittsburgh	W 5-3	1-0	0-5	4-4	31-30	Juneau	Beaupre/Barrasso
2	4/19	@ Pittsburgh	L 1-2	1-1	1-7	5-6	35-17	Tocchet	Dafoe/Barrasso
3	4/21	Pittsburgh	W 2-0	2-1	0-6	7-7	17-27	Reekie	Beaupre/Barrasso
4	4/23	Pittsburgh	W 4-1	3-1	1-2	2-2	30-22	Bondra	Beaupre/Barrasso
5	4/25	@ Pittsburgh	L 2-3	3-2	0-5	3-3	28-22	Jagr	Dafoe/Barrasso
6	4/27	Pittsburgh	W 6-3	4-2	1-4	5-6	29-22	Johansson	Beaupre/Barrasso
		erence Semifinals –							_ 111p. 1 11. 4000
1	5/1	@ NY Rangers	L 3-6	0-1	1-6	6-7	30-24	Noonan	Beaupre/Richter
2	5/3	@ NY Rangers	L 3-0 L 2-5	0-1	0-4	4-4	24-25	Tikkanen	Tabaracci/Richter
3	5/5	-	L 2-3 L 0-3	0-2	0-4	2-4	24-25	Leetch	Beaupre/Richter
		NY Rangers							•
4	5/7	NY Rangers	W 4-2	1-3	1-6	5-6	23-27	Woolley	Beaupre/Richter, Healy
5	5/9	@ NY Rangers	L 3-4	1-4	0-5	4-4	31-36	Leetch	Beaupre, Tabaracci/Richter



3

4

4/8

4/9

4/11

4/13

@ Philadelphia

@ Philadelphia

@ Philadelphia

Philadelphia .

W 4-3 OT

L 2-5

L 5-8

L 3-4

2-1

2-2

2-3

2-5

1-9

3-9

5-6

4-6

3-5

199	2 -93								
Patri	ck Divisio	on Semifinals – NY Is	slanders vs. Wa						
GM	Date	Opponent	Result	Series	PP	PK	SF-SA	GWG	Goalies
1	4/18	NY Islanders	W 3-1	1-0	2-5	5-5	27-23	Hunter	Tabaracci/Healy
2	4/20	NY Islanders	L 4-5 2 OT	1-1	2-5	5-5	45-61	Mullen	Tabaracci/Healy
3	4/22	@ NY Islanders	L 3-4 OT	1-2	0-2	4-4	25-30	Ferraro	Tabaracci/Healy
4	4/24	@ NY Islanders	L 3-4 2 OT	1-3	2-6	4-5	40-46	Ferraro	Tabaracci/Healy
5	4/26	NY Islanders	W 6-4	2-3	2-4	4-4	26-32	lafrate	Beaupre/Healy, Fitzpatrick
6	4/28	@ NY Islanders	L 3-5	2-4	1-4	6-6	26-33	Green	Beaupre/Healy
	1-92								
Patri	ck Divisio	n Semifinals – Pittsl							
GM	Date	Opponent	Result	Series	PP	PK	SF-SA	GWG	Goalies
1	4/19	Pittsburgh	W 3-1	1-0	0-3	2-2	31-33	Druce	Beaupre/Barrasso
2	4/21	Pittsburgh	W 6-2	2-0	3-8	5-7	31-35	Pivonka	Beaupre/Barrasso
3	4/23	@ Pittsburgh	L 4-6	2-1	2-11	9-12	34-29	Lemieux	Beaupre/Barrasso
4	4/25	@ Pittsburgh	W 7-2	3-1	1-3	5-5	35-33	Khristich	Beaupre/Barrasso, Wregget
5	4/27	Pittsburgh	L 2-5	3-2	0-4	1-2	23-25	Murphy	Beaupre/Barrasso
6	4/29	@ Pittsburgh	L 4-6	3-3	1-6	1-5	29-39	Lemieux	Beaupre/Barrasso
7	5/1	Pittsburgh	L 1-3	3-4	0-1	0-1	19-21	Jagr	Beaupre/Barrasso
199	0-91								
Patri	ck Divisio	n Semifinals – Wasl	nington vs. NY	Rangers (b	est-of-seve	n) – Washin	gton wins se	ries 4-2	
GM	Date	Opponent	Result	Series	PP	PK	SF-SA	GWG	Goalies
1	4/3	@ NY Rangers	L 1-2	0-1	0-5	5-5	29-30	Nicholls	Beaupre/Richter
2	4/5	@ NY Rangers	W 3-0	1-1	1-7	8-8	32-36	Ciccarelli	Beaupre/Richter
3	4/7	NY Rangers	L 0-6	1-2	0-5	7-9	37-38	King	Beaupre, Liut/Richter
4	4/9	NY Rangers	W 3-2	2-2	0-2	4-4	26-21	May	Beaupre/Richter
5	4/11	@ NY Rangers	W 5-4 OT	3-2	1-5	5-6	55-35	Ciccarelli	Beaupre/Richter
6	4/13	NY Rangers	W 4-2	4-2	0-3	3-4	26-25	Ridley	Beaupre/Richter, Vanbiesbrouck
Patri	ck Divisio	on Final – Washingto	n vs. Pittsburg	h (best-of-s	seven) – Pitt	sburgh wins	series 4-1	,	
1	4/17	@ Pittsburgh	W 4-2	1-0	2-4	1-3	31-26	lafrate	Beaupre/Pietrangelo
2	4/19	@ Pittsburgh	L 6-7 OT	1-1	3-6	4-6	42-43	Stevens	Beaupre, Liut/Pietrangelo
3	4/21	Pittsburgh	L 1-3	1-2	1-6	4-4	27-22	Stevens	Beaupre/Barrasso
4	4/23	Pittsburgh	L 1-3	1-3	0-4	5-6	39-19	Stevens	Beaupre/Barrasso
5	4/25	@ Pittsburgh	L 1-4	1-4	0-2	4-4	34-31	Francis	Beaupre/Barrasso
198	9-90								
Patri	ck Divisio	n Semifinals – Wasl	hington vs. Nev	w Jersey (b	est-of-sever	n) – Washing	iton wins ser	ies 4-2	
GM	Date	Opponent	Result	Series	PP	PK	SF-SA	GWG	Goalies
1	4/5	@ New Jersey	W 5-4 OT	1-0	1-6	6-7	24-30	Ciccarelli	Liut/Burke
2	4/7	@ New Jersey	L 5-6	1-1	1-5	6-8	26-39	Stastny	Liut, Beaupre/Terreri
3	4/9	New Jersey	L 1-2	1-2	1-8	4-5	21-10	Shanahan	Liut/Terreri
4	4/11	New Jersey	W 3-1	2-2	1-5	4-4	33-24	Druce	Beaupre/Burke
5	4/13	@ New Jersey	W 4-3	3-2	0-2	3-4	24-20	Courtnall	Beaupre/Terreri
6	4/15	New Jersey	W 3-2	4-2	0-3	3-3	32-34	Druce	Beaupre/Terreri
Patri	ck Divisio	n Finals – Washingt	on vs. NY Ran	gers (best-	of-seven) – '	Washington	wins series	4-1	
1	4/19	@ NY Rangers	L 3-7	0-1	0-3	3-6	35-38	Ogrodnick	Liut/Vanbiesbrouck
2	4/21	@ NY Rangers	W 6-3	1-1	2-3	5-6	25-28	Druce	Beaupre/Vanbiesbrouck, Richter
3	4/23	NY Rangers	W 7-1	2-1	3-9	7-7	49-19	Courtnall	Beaupre, Liut/Richter
4	4/25	NY Rangers	W 4-3 OT	3-1	2-7	7-8	25-33	Langway	Liut/Richter, Vanbiesbrouck
5	4/27	@ NY Rangers	W 2-1 OT	4-1	0-6	5-5	34-29	Druce	Liut/Vanbiesbrouck
Wale	s Confer	ence Finals – Washi	ngton vs. Bosto	on (best-of-	seven) – Bo	ston wins se	eries 4-0		
1	5/3	@ Boston	L 3-5	0-1	1-3	4-5	26-35	Propp	Liut/Moog
2	5/5	@ Boston	L 0-3	0-2	0-4	3-3	28-30	Carpenter	Beaupre/Moog
3	5/7	Boston	L 1-4	0-3	1-6	4-5	26-24	Janney	Beaupre/Moog
4	5/9	Boston	L 2-3	0-4	0-1	2-3	14-17	Neely	Liut/Moog
								3	-
	8-89								
		n Semifinals – Wasl	-						
GM	Date	Opponent	Result	Series	PP	PK	SF-SA	GWG	Goalies
1	4/5	Philadelphia	W 3-2	1-0	1-8	4-5	36-29	Franceschetti	Peeters/Hextall
2	4/6	Philadelphia	L 2-3	1-1	1-8	2-4	21-26	Propp	Peeters/Hextall
3	4/8	@ Philadelnhia	W 4-3 OT	2-1	2-5	5-6	44-24	Miller	Peeters/Hextall

34-28 - **203**

44-24

32-31

34-26

Miller

Murphy

Eklund

Peeters/Hextall

Peeters/Hextall

Peeters/Hextall

Peeters/Hextall



	1-00 alı Diviala	on Comifinale - Maal	himatan ua. Dhi	ا/ مامامامام		\ \ \ \ \ \ \ \ \ \ \ \ \ \ \ \ \ \		wine 4.0	
		on Semifinals – Wasi							Capling
GM	Date	Opponent	Result	Series	PP	PK	SF-SA	GWG	Goalies
1	4/6	Philadelphia	L 2-4	0-1	2-8	3-4	37-31	Poulin	Peeters/Hextall
2	4/7	Philadelphia	W 5-4	1-1	0-4	5-5	28-35	Miller	Peeters/Hextall
3	4/9	@ Philadelphia	L 3-4	1-2	1-6	5-6	17-29	Samuelsson	Peeters/Hextall
4	4/10	@ Philadelphia	L 4-5 OT	1-3	0-4	5-5	26-30	Craven	Malarchuk/Hextall, Laforest
5	4/12	Philadelphia	W 5-2	2-3	0-8	7-8	32-33	Hatcher	Peeters/Hextall, Laforest
6	4/14	@ Philadelphia	W 7-2	3-3	4-9	7-8	28-26	Gustafsson	Peeters/Hextall
7	4/16	Philadelphia	W 5-4 OT	4-3	1-8	4-5	40-33	Hunter	Peeters/Hextall
									reeters/Hextall
		on Finals – Washingt		-					De atoro/Durles
1	4/18	New Jersey	W 3-1	1-0	1-3	4-4	31-34	Murphy	Peeters/Burke
2	4/20	New Jersey	L 2-5	1-1	1-9	5-8	30-30	Broten	Peeters/Burke
3	4/22	@ New Jersey	L 4-10	1-2	1-11	4-7	32-31	Carlsson	Malarchuk, Peeters/Burke
4	4/24	@ New Jersey	W 4-1	2-2	1-9	5-6	31-25	Sundstrom	Peeters, Malarchuk/Burke
5	4/26	New Jersey	L 1-3	2-3	0-6	4-5	29-31	Kurvers	Malarchuk/Sauve
6	4/28	@ New Jersey	W 7-2	3-3	2-9	3-3	31-27	Leach	Peeters/Burke, Sauve
7	4/30	New Jersey	L 2-3	3-4	0-5	3-3	32-26	MacLean	Peeters/Burke
,	4750	New Sersey	L Z 3	5 4	0 0	3 3	32 20	MacLean	1 ectors/burke
	6-87								
Patri		on Semifinals – Was							
GM	Date	Opponent	Result	Series	PP	PK	SF-SA	GWG	Goalies
1	4/8	NY Islanders	W 4-3	1-0	0-5	5-6	32-28	Ridley	Peeters/Hrudey
2	4/9	NY Islanders	L 1-3	1-1	0-5	3-4	28-24	Trottier	Peeters/Hrudey
3	4/11	@ NY Islanders	W 2-0	2-1	0-4	6-6	32-26	Murphy	Mason/Hrudey
4	4/12	@ NY Islanders	W 4-1	3-1	0-10	5-6	37-26	Christian	Mason/Hrudey
5	4/14	NY Islanders	L 2-4	3-2	1-6	5-5	42-24	Gilbert	Peeters/Hrudey
6	4/16	@ NY Islanders	L 4-5	3-3	1-2	3-4	27-34	Lafontaine	Mason/Hrudey
7	4/18	NY Islanders	L 2-3 4 OT	3-4	0-2	1-1	75-57	Lafontaine	Mason/Hrudey
198	5-86								
		on Semifinals – Wasi	hington vs. NV	Islanders I	hest-of-five	a) _ Washin	nton wins serie	os 3-0	
GM	Date	Opponent	Result	Series	PP	PK	SF-SA	GWG	Goalies
	4/9				0-5				
1		NY Islanders	W 3-1	1-0		5-5	36-33	Carpenter	Peeters/Hrudey
2	4/10	NY Islanders	W 5-2	2-0	0-2	1-2	34-29	Stevens	Peeters/Smith
3	4/12	@ NY Islanders	W 3-1	3-0	-	-	23-28	Stevens	Peeters/Hrudey
Patri	ck Divisio	on Finals – Washingt	ton vs. NY Ran	gers (best-	of-seven) –	 NY Range 	rs win series 4	1-2	
1	4/17	NY Rangers	L 3-4 OT	0-1	0-3	3-3	27-23	MacLellan	Peeters/Vanbiesbrouck
2	4/19	NY Rangers	W 8-1	1-1	2-7	7-7	39-20	Laughlin	Peeters/Vanbiesbrouck, Hanlon
3	4/21	@ NY Rangers	W 6-3	2-1	_	_	28-42	Barrett	Peeters/Vanbiesbrouck
4	4/23	@ NY Rangers	L 5-6 OT	2-2	_		29-30	Brooke	Peeters/Vanbiesbrouck
						2.2			
5	4/25	NY Rangers	L 2-4	2-3	2-6	2-3	32-27	Sandstrom	Peeters/Vanbiesbrouck
6	4/27	@ NY Rangers	L 1-2	2-4	-	-	28-21	Larouche	Peeters/Vanbiesbrouck
198	4-85								
		on Semifinals – Was	hington vs. NY	Islanders	best-of-five	e) – NY Islai	nders win serie	es 3-2	
GM	Date	Opponent	Result	Series	PP	PK	SF-SA	GWG	Goalies
1	4/10	NY Islanders	W 4-3 OT	1-0	2-10	4-5	42-17	Haworth	Riggin/Smith
		NY Islanders							
2	4/11		W 2-1 2 OT	2-0	0-5	2-2	41-37	Gartner	Jensen/Hrudey
3	4/13	@ NY Islanders	L 1-2	2-1	0-2	3-3	16-15	Sutter	Jensen/Smith
4	4/14	@ NY Islanders	L 4-6	2-2	2-5	4-6	33-34	Trottier	Jensen/Smith
5	4/16	NY Islanders	L 1-2	2-3	0-4	3-3	31-32	Sutter	Riggin/Smith
198	3-84								
Patri	ck Divisio	on Semifinals – Was	hington vs. Phi	ladelphia (l	best-of-five) – Washind	iton wins serie	es 3-0	
GM	Date	Opponent	Result	Series	PP '	PK	SF-SA	GWG	Goalies
1	4/4	Philadelphia	W 4-2	1-0	0-3	0-1	26-21	Duchesne	Riggin/Froese, Lindbergh
2	4/5	Philadelphia	W 6-2	2-0	2-6	2-2	32-32	Laughlin	Jensen/Froese
3	4/7	@ Philadelphia	W 5-1	3-0	1-2	4-4	32-38	Laughlin	Jensen/Lindbergh, Froese
		on Finals – Washingt							
1	4/12	@ NY Islanders	W 3-2	1-0	2-6	2-3	27-18	Laughlin	Jensen/Smith, Melanson
2	4/13	@ NY Islanders	L 4-5 OT	1-1	4-7	4-5	35-22	Kallur	Jensen, Riggin/Smith
3	4/15	NY Islanders	L 1-3	1-2	0-3	3-3	33-19	Sutter	Riggin/Smith
4	4/16	NY Islanders	L 2-5	1-3	0-4	2-2	24-23	Boutilier	Riggin, Jensen/Smith
5	4/18	@ NY Islanders	L 3-5	1-4	1-7	3-5	26-28	Flatley	Jensen, Riggin/Smith
	-					-	-	,	. 55



1982-83

Patrick Division Semifinals – Washington vs. NY Islanders (best-of-five) – NY Islanders win series 3-1 Date Opponent Result Series PΚ 4/6 @ NY Islanders L 2-5 Tonelli 2 4/7 @ NY Islanders W 4-2 1-1 39-32 Gould 3 1 2-6 28-28 4/9 NY Islanders 1-2 Trottier 4 4/10 L 3-6 1-3 31-37 Hallin NY Islanders

Goalies Riggin/Smith Jensen/Smith Jensen, Riggin/Smith Jensen, Riggin/Smith

Year-by-Year Playoff Statistics

2008-09

Player Α PTS PIM Alex Ovechkin 11 8 14 10 Nicklas Backstrom 14 12 15 8 Alexander Semin 14 5 9 14 16 Mike Green 8 9 12 Sergei Fedorov Brooks Laich 10 14 3 7 Tom Poti 14 Viktor Kozlov 14 6 6 Matt Bradley 14 6 0 David Steckel Tomas Fleischmann 14 3 4 Boyd Gordon 0 3 14 Milan Jurcina n 2 12 Brian Pothier 13 0 8 Chris Clark 0 8 Shaone Morrisonn 0 8 1 John Frskine 12 16 0 Tyler Sloan 0 1 0 Semvon Varlamov 13 0 Λ 0 2 Eric Fehr 9 0 0 0 0 0 Donald Brashear 0 18 0 Jay Beagle 0 0 Michael Nylander 0 0 0 Jose Theodore 0 0 0 0 Jeff Schultz 0 0 0

Goaltender L GAA SO SA PCT 6 2.53 Semyon Varlamov 13 759 7 2 389 .918 Jose Theodore 97 0 1 3.71 0 33 818

2007-08

Goaltender

Cristobal Huet

GP G Α PTS PIM Player Alex Ovechkin 9 0 Alexander Semin 5 8 8 Mike Green 15 Nicklas Backstrom 6 2 Brooks Laich Sergei Fedorov 5 8 Viktor Kozlov n 3 Donald Brashear 0 David Steckel 4 2 Matt Bradley John Frskine Λ 2 6 Steve Eminger Eric Fehr 0 1 0 Tom Poti Shaone Morrisonn 0 1 6 Tomas Fleischmann 0 0 0 0 Jeff Schultz Λ n 0 Matt Cooke 0 0 0 Cristobal Huet 0 0 2 0 Milan Jurcina 0 6 0 0 0 Boyd Gordon 0

7 451

GP MIN W L GAA SO SAPCT

0 242 909

3 4 2.93

2002-03

Player G Α PTS Jaromir Jagr 6 2 5 Peter Bondra 6 4 Michael Nylander 3 5 8 Sergei Gonchar 0 Dainius Zubrus 6 Robert Lang 2 6 Mike Grier 6 Brendan Witt 0 0 Ivan Ciernik 2 0 Sergei Berezin 0 Jason Doig 6 0 6 Jeff Halpern 6 0 Calle Johansson Λ 6 n Brian Sutherby 5 0 0 0 10 Ken Klee 0 0 0 Steve Konowalchuk 0 0 0 6 6 Joel Kwiatkowski 0 0 0 6 Trent Whitfield 0 10 6 0 0

Goaltender GP MIN W L GAA SO SAPCT Olie Kolzig 6 404 2 4 2.08 1 192 .927

2000-01

PTS GP G PIM Α Player Steve Konowalchuk 2 3 5 14 Jeff Halpern 17 Sergei Gonchar 6 Trevor Linden 0 14 6 Calle Johansson 6 1 3 Peter Bondra 6 2 0 Brendan Witt 2 0 12 Ulf Dahlen 0 Ken Klee 0 6 Chris Simon 6 0 1 Glen Metropolit 0 n n Dmitri Khristich 3 0 0 0 0 Joe Reekie 0 0 0 Sylvain Cote 0 Trent Whitfield 5 0 0 0 Adam Oates 0 0 6 0 Joe Sacco 6 0 0 n Rob Zettler 6 0 0 0 0 Andrei Nikolishin 0 Dainius Zubrus 6

Goaltender GP MIN W L GAA SO SAPCT Olie Kolzig 6 375 2 4 2.24 1 153 .908

1999-00

Player A PTS PIM Jeff Halpern 5 2 0 3 Calle Johansson 2 3 0 Adam Oates 0 3 3 Chris Simon 4 2 0 2 24 Peter Bondra Andrei Nikolishin 5 0 Sergei Gonchar Steve Konowalchuk 0 **Ulf Dahlen** 0 Ken Klee Joe Reekie 5 0 Jim McKenzie 0 0 0 Glen Metropolit 2 Λ n n Trent Whitfield 3 0 0 0 0 Brendan Witt 0 0 0 Terry Yake 3 0 0 0 0 Dmitri Mironov 0 0 0 Joe Murphy 0 8 5 0 0 Joe Sacco 0 Λ Λ 4 Richard Zednik 0 0 0 Rob Zettler 0 0 0

MIN W L GAA SO SA PCT Goaltender GP Craig Billington 20 0 0 3 00 0 5.833 Olie Kolzig 284 1 4 3.40 0 87 .845

1997-98

Player GP G Α PTS PIM Joe Juneau 10 17 Adam Oates 21 6 11 17 Andrei Nikolishin 21 13 12 14 Brian Bellows 21 13 Peter Bondra 17 5 12 12 Sergei Gonchar 21 11 30 Richard Zednik Calle Johansson 21 8 10 16 Esa Tikkanen 21 20 6 Phil Housley 18 0 Dale Hunter 21 0 4 30 Todd Krygier 13 Joe Reekie 21 3 20 Mark Tinordi 3 21 42 Michal Piyonka 13 Λ 3 3 n Jeff Brown 0 0 Mike Eagles 12 0 10 Ken Klee 0 Brendan Witt 14 16 1 Chris Simon 18 0 26 1 1 Craig Berube 21 n 21 Kelly Miller 10 0 Jeff Toms 0 0 0 0 Jaroslav Svejkovsky 21 0 0 0 Olie Kolzig

GP MIN W I GAA SO SAPCT Goaltender Olie Kolzig 21 1351 12 9 1.95



Year-by-Year Playoff Statistics

1995-96						
Player	GP	G	Α	PTS	PIM	
Joe Juneau	5	0	7	7	6	
Sergei Gonchar	6	2	4	6	4	
Dale Hunter	6	1	5	6	24	
Peter Bondra	6	2	3	5	8	
Michal Pivonka	6	3	2	5	18	
Andrew Brunette	6	1	3	4	0	
Pat Peake	5	2	1	3	12	
Sylvain Cote	6	2	0	2	12	
Todd Krygier	6	2	0	2	12	
Mike Eagles	6	1	1	2	2	
Steve Konowalchuk	2	0	2	2	0	
Kelly Miller	6	0	1	1	4	
Ken Klee	1	0	0	0	0	
Nolan Baumgartner	1	0	0	0	10	
Craig Berube	2	0	0	0	19	
Keith Jones	2	0	0	0	7	
Kevin Kaminski	3	0	0	0	16	
Jeff Nelson	3	0	0	0	4	
Jim Carey	3	0	0	0	0	
Olaf Kolzig	5	0	0	0	4	
Stefan Ustorf	5	0	0	0	0	
Jim Johnson	6	0	0	0	6	
Mark Tinordi	6	0	0	0	16	
Eric Charron	6	0	0	0	8	
Steve Poapst	6	0	0	0	0	

Goaltender	GP	MIN	W	L GAA	SO	SA PCT
Jim Carey	3	97	0	1 6.19	0	39 .744
Olie Kolzig	5	341	2	3 1.94	0	167 .934

1994-95

Player	GP	G	Α	PIS	PIM	
Peter Bondra	7	5	3	8	10	
Dale Hunter	7	4	4	8	24	
Keith Jones	7	4	4	8	22	
Joe Juneau	7	2	6	8	2	
Steve Konowalchuk	7	2	5	7	12	
Dmitri Khristich	7	1	4	5	0	
Michal Pivonka	7	1	4	5	21	
Calle Johansson	7	3	1	4	0	
Sergei Gonchar	7	2	2	4	2	
Sylvain Cote	7	1	3	4	2	
Kelly Miller	7	0	3	3	4	
Mike Eagles	7	0	2	2	4	
Jim Johnson	7	0	2	2	8	
Rob Pearson	3	1	0	1	17	
Mark Tinordi	1	0	0	0	2	
Dave Poulin	2	0	0	0	0	
Igor Ulanov	2	0	0	0	4	
Kevin Kaminski	5	0	0	0	36	
Craig Berube	7	0	0	0	29	
Joe Reekie	7	0	0	0	2	
Ken Klee	7	0	0	0	4	
Jim Carey	7	0	0	0	4	

Goaltender	GP	MIN	W	L GAA	SO	SA PCT
Olie Kozig	2	44	1	0 1.36	0	21 .952
Byron Dafoe	1	20	0	0 3.00	0	3 .667
Jim Carey	7	358	2	4 4.19	0	151 .834

1993-94

Player	GP	G	Α	PTS	PIM	
Mike Ridley	11	4	6	10	6	
Joe Juneau	11	4	5	9	6	
Kelly Miller	11	2	7	9	0	
Sylvain Cote	9	1	8	9	6	
Michal Pivonka	7	4	4	8	4	
Kevin Hatcher	11	3	4	7	37	
Peter Bondra	9	2	4	6	4	
Dmitri Khristich	11	2	3	5	10	
Dave Poulin	11	2	2	4	19	
Calle Johansson	6	1	3	4	4	
Joe Reekie	11	2	1	3	29	
Dale Hunter	7	0	3	3	14	
Todd Krygier	5	2	0	2	10	
John Slaney	11	1	1	2	2	
Randy Burridge	11	0	2	2	12	
Jason Woolley	4	1	0	1	4	
Shawn Anderson	8	1	0	1	12	
Pat Peake	8	0	1	1	8	
Keith Jones	11	0	1	1	36	
Steve Konowalchuk	11	0	1	1	10	
Todd Nelson	4	0	0	0	0	
Don Beaupre	8	0	0	0	2	
Craig Berube	8	0	0	0	21	

Goaltender	GP	MIN	W	L GAA	SO	SA PCT
Byron Dafoe	2	118	0	2 2.54	0	39 .872
Don Beaupre	8	429	5	2 2.94	1	191 .890
Rick Tabaracci	2	111	0	2 3.24	0	50 .880

1992-93

Player	GP	G	Α	PTS	PIM	
Dale Hunter	6	7	1	8	35	
Dmitri Khristich	6	2	5	7	2	
Al lafrate	6	6	0	6	4	
Mike Ridley	6	1	5	6	0	
Peter Bondra	6	0	6	6	0	
Pat Elynuik	6	3	2	5	19	
Calle Johansson	6	0	5	5	6	
Kelly Miller	6	0	3	3	2	
Sylvain Cote	6	1	1	2	4	
Todd Krygier	6	1	1	2	4	
Paul Cavallini	6	0	2	2	18	
Michal Pivonka	6	0	2	2	0	
Randy Burridge	4	1	0	1	0	
Steve Konowalchuk	2	0	1	1	0	
Kevin Hatcher	6	0	1	1	14	
Alan May	6	0	1	1	6	
Don Beaupre	2	0	0	0	0	
Rick Tabaracci	4	0	0	0	4	
Shawn Anderson	6	0	0	0	0	
Keith Jones	6	0	0	0	10	

Goaltender	GP	MIN	W	L	GAA	SO	SA PCT
Rick Tabaracci	4	304	1	3	2.76	0	160 .913
Don Beaupre	2	119	1	1	4.54	0	65 .862

1991-92

T33T-35						
Player	GP	G	Α	PTS	PIM	
Mike Ridley	7	0	11	11	0	
Dino Ciccarelli	7	5	4	9	14	
Peter Bondra	7	6	2	8	4	
Al lafrate	7	4	2	6	14	
Kevin Hatcher	7	2	4	6	19	
Michal Pivonka	7	1	5	6	13	
Dmitri Khristich	7	3	2	5	15	
Dale Hunter	7	1	4	5	16	
Calle Johansson	7	0	5	5	4	
Todd Krygier	5	2	1	3	4	
Sylvain Cote	7	1	2	3	4	
Kelly Miller	7	1	2	3	4	
John Druce	7	1	0	1	2	
Randy Burridge	2	0	1	1	0	
Rod Langway	7	0	1	1	2	
Paul MacDermid	7	0	1	1	22	
Dave Tippett	7	0	1	1	0	
Brad Schlegel	7	0	1	1	2	
Alan May	7	0	0	0	0	

Goaltender GP MIN W L GAA SO SA PCT Don Beaupre 7 419 3 4 3.15 0 212.896

1990-91

Player	GP	G	Α	PTS	PIM	
Dale Hunter	11	1	9	10	41	
Dino Ciccarelli	11	5	4	9	22	
Calle Johansson	10	2	7	9	8	
Mike Ridley	11	3	4	7	8	
Kelly Miller	11	4	2	6	6	
Kevin Hatcher	11	3	3	6	8	
Dave Tippett	10	2	3	5	8	
Michal Pivonka	11	2	3	5	8	
Al lafrate	10	1	3	4	22	
Dmitri Khristich	11	1	3	4	6	
Stephen Leach	9	1	2	3	8	
Mike Lalor	10	1	2	3	8	
Tim Bergland	11	1	1	2	12	
John Druce	11	1	1	2	7	
Alan May	11	1	1	2	37	
Rod Langway	11	0	2	2	6	
Peter Bondra	4	0	1	1	2	
Nick Kypreos	9	0	1	1	38	
Jeff Greenlaw	1	0	0	0	2	
Kent Paynter	1	0	0	0	0	
Mike Liut	2	0	0	0	0	
Neil Sheehy	2	0	0	0	19	
Ken Sabourin	11	0	0	0	34	

 Goaltender
 GP
 MIN
 W
 L
 GAA
 SO
 SA PCT

 Don Beaupre
 11
 624
 5
 5
 2.79
 1
 294 .901

 Mike Liut
 2
 48
 0
 1
 5.00
 0
 30 .867



Year-by-Year Playoff Statistics

1	19	89	-9	0
ı	Pla	ver		

Player	GP	G	Α	PTS	PIM
John Druce	15	14	3	17	23
Geoff Courtnall	15	4	9	13	32
Dale Hunter	15	4	8	12	61
Dino Ciccarelli	8	8	3	11	6
Scott Stevens	15	2	7	9	25
Kelly Miller	15	3	5	8	23
John Tucker	12	1	7	8	0
Kevin Hatcher	11	0	8	8	32
Mike Ridley	14	3	4	7	8
Calle Johansson	15	1	6	7	4
Bob Rouse	15	2	3	5	47
Rod Langway	15	1	4	5	12
Stephen Leach	14	2	2	4	8
Bob Joyce	14	2	1	3	9
Tim Bergland	15	1	1	2	10
Michal Pivonka	11	0	2	2	6
Nick Kypreos	7	1	0	1	15
Neil Sheehy	10	0	1	1	92
Steve Maltais	1	0	0	0	0
Scott Kleinendorst	3	0	0	0	0
Kent Paynter	3	0	0	0	10
Don Beaupre	8	0	0	0	2
Rob Murray	9	0	0	0	18
Alan May	15	0	0	0	37

Goaltender GP MIN W L GAA SO SA PCT Don Beaupre 8 401 4 3 2.69 0 187.904 Mike Liut 9 507 4 4 3.31 0 223.874

1988-89

T300-03						
Player	GP	G	Α	PTS	PIM	
Geoff Courtnall	6	2	5	7	12	
Dino Ciccarelli	6	3	3	6	12	
Bengt Gustafsson	4	2	3	5	6	
Kevin Hatcher	6	1	4	5	20	
Scott Stevens	6	1	4	5	11	
Mike Ridley	6	0	5	5	2	
Michal Pivonka	6	3	1	4	10	
Dale Hunter	6	0	4	4	27	
Calle Johansson	6	1	2	3	0	
Bob Rouse	6	2	0	2	4	
Dave Christian	6	1	1	2	0	
Bob Gould	6	0	2	2	0	
Lou Franceschetti	6	1	0	1	8	
Stephen Leach	6	1	9	1	12	
Kelly Miller	6	1	0	1	2	
Chris Felix	1	0	1	1	0	
Yvon Corriveau	1	0	0	0	0	
John Druce	1	0	0	0	0	
Doug Wickenheiser	5	0	0	0	2	
Rod Langway	6	0	0	0	6	
Pete Peeters	6	0	0	0	2	
Neil Sheehy	6	0	0	0	19	

Goaltender GP MIN W L GAA SO SA PCT Pete Peeters 6 359 2 4 4.01 0 164 .853 1987-88

Player	GP	G	Α	PTS	PIM
Bengt Gustafsson	14	4	9	13	6
Michal Pivonka	14	4	9	13	4
Dale Hunter	14	7	5	12	98
Kevin Hatcher	14	5	7	12	55
Scott Stevens	13	1	11	12	46
	14				
Mike Ridley		6	5	11	10
Dave Christian	14	5	6	11	6
Larry Murphy	13	4	4	8	33
Kelly Miller	13	4	4	8	10
Mike Gartner	14	3	4	7	14
Garry Galley	13	2	4	6	13
Greg Adams	14	0	5	5	58
Bob Gould	14	3	1	4	21
Stephen Leach	3	2	1	3	0
Yvon Corriveau	13	1	2	3	30
Peter Sundstrom	14	2	0	2	6
Grant Ledyard	14	1	0	1	3
Chris Felix	1	0	0	0	0
Jeff Greenlaw	1	0	0	0	19
Grant Jennings	1	0	0	0	0
Ed Kastelic	1	0	0	0	19
Lou Franceschetti	4	0	0	0	14
Clint Malarchuk	4	0	0	0	2
Rod Langway	6	0	0	0	8
Greg Smith	9	0	0	0	23
Pete Peeters	12	0	0	0	4
		-	-	_	

 Goaltender
 GP
 MIN
 W
 L
 GAA
 SO
 SA PCT

 Pete Peeters
 12
 654
 7
 5
 3.12
 0
 326.895

 Clint Malarchuk
 4
 193
 0
 2
 4.66
 0
 95.842

T300-01						
Player	GP	G	Α	PTS	PIM	
Mike Gartner	7	4	3	7	14	
Scott Stevens	7	0	5	5	19	
Kelly Miller	7	2	2	4	0	
Larry Murphy	7	2	2	4	6	
Greg Adams	7	1	3	4	38	
Dave Christian	7	1	3	4	6	
Gaetan Duchesne	7	3	0	3	14	
Mike Ridley	7	2	1	3	6	
Alan Haworth	6	0	3	3	7	
Bob Gould	7	0	3	3	8	
Michal Pivonka	7	1	1	2	2	
Grant Martin	1	1	0	1	2	
Ed Kastelic	5	1	0	1	13	
Kevin Hatcher	7	1	0	1	20	
John Blum	6	0	1	1	4	
Rod Langway	7	0	1	1	2	
Craig Laughlin	1	0	0	0	0	
Garry Galley	2	0	0	0	0	
Pete Peeters	3	0	0	0	2	
Lou Franceschetti	7	0	0	0	23	
Dave Jensen	7	0	0	0	2	
Greg Smith	7	0	0	0	11	

GP MIN W L GAA SO SAPCT Goaltender 4 309 2 2 1.75 1 143 .937 3 180 1 2 3.00 0 76 .880 Bob Mason Pete Peeters

1985-86

Player	GP	G	Α	PTS	PIM
Mike Gartner	9	2	10	12	4
Scott Stevens	9	3	8	11	12
Alan Haworth	9	4	6	10	11
Bob Carpenter	9	5	4	9	12
Dave Christian	9	4	4	8	0
Gaetan Duchesne	9	4	3	7	12
Bob Gould	9	4	3	7	11
Larry Murphy	9	1	5	6	6
Greg Adams	9	1	3	4	27
John Barrett	9	1	2	3	35
Greg Smith	9	1	2	3	9
Jorgen Pettersson	8	1	2	3	2
Rod Langway	9	1	2	3	6
Craig Laughlin	9	1	2	3	10
Yvon Corriveau	4	0	3	3	2
Kevin Hatcher	9	1	1	2	19
Stephen Leach	6	0	1	1	0
Dwight Schofield	3	0	0	0	14
Marc Taylor	3	0	0	0	0
Dave Jensen	4	0	0	0	0
Lou Franceschetti	8	0	0	0	15
Pete Peeters	9	0	0	0	2

Goaltender GP MIN W L GAA SO SAPCT Pete Peeters 9 544 5 4 2.65 0 253.905

1984-85

Player	GP	G	Α	PTS	PIM
Mike Gartner	5	4	3	7	9
Larry Murphy	5	2	3	5	0
Bob Carpenter	5	1	4	5	8
Bengt Gustafsson	5	1	3	4	0
Dave Christian	5	1	1	2	0
Lou Franceschetti	5	1	1	2	15
Alan Haworth	5	1	0	1	0
Doug Jarvis	5	1	0	1	0
Gaetan Duchesne	5	0	1	1	7
Bob Gould	5	0	1	1	2
Rod Langway	5	0	1	1	6
Mike McEwen	5	0	1	1	4
Scott Stevens	5	0	1	1	20
Darren Veitch	5	0	1	1	4
Kevin Hatcher	1	0	0	0	0
Mikko Leinonen	1	0	0	0	0
Peter Anderson	2	0	0	0	0
Timo Blomquist	2	0	0	0	0
Al Jensen	3	0	0	0	2
Gary Sampson	4	0	0	0	0
Greg Adams	5	0	0	0	9
Craig Laughlin	5	0	0	0	2

Goaltender GP MIN W L GAA SO SA PCT 3 201 1 2 2.39 0 86.906 Al Jensen Pat Riggin $2 \quad 122 \quad 1 \quad 1 \quad 2.46 \qquad 0 \quad 39 \ .872$



Year-by-Year Playoff Statistics

1983-84 Player

1983-84					
Player	GP	G	Α	PTS	PIM
Mike Gartner	8	3	7	10	16
Dave Christian	8	5	4	9	5
Scott Stevens	8	1	8	9	5
Craig Laughlin	8	4	2	6	6
Alan Haworth	8	3	2	5	4
Bengt Gustafsson	8	2	3	5	0
Bryan Erickson	8	3	2	5	7
Doug Jarvis	8	2	3	5	6
Rod Langway	8	0	5	5	7
Bobby Carpenter	8	2	1	3	25
Gaetan Duchesne	8	2	1	3	2
Larry Murphy	8	0	3	3	6
Bob Gould	5	0	2	2	4
Glen Currie	8	1	0	1	0
Gary Sampson	8	1	0	1	0
Peter Andersson	3	0	1	1	2
Darren Veitch	5	0	1	1	15
Al Jensen	6	0	1	1	2
Dave Shand	8	0	1	1	13
Greg Adams	1	0	0	0	0
Andre Hidi	2	0	0	0	0
Lou Franceschetti	3	0	0	0	8
Pat Riggin	5	0	0	0	2
Timo Blomqvist	8	0	0	0	8

 Goaltender
 GP
 MIN
 W
 L GAA
 SO
 SA
 PCT

 Pat Riggin
 5
 230
 1
 3
 2.35
 0
 81
 .888

 Al Jensen
 6
 258
 3
 1
 3.26
 0
 120
 .882

1982-83

Player	GP	G	Α	PTS	PIM
Bob Gould	4	5	0	5	4
Glen Currie	4	0	3	3	4
Gaetan Duchesne	4	1	1	2	4
Dennis Maruk	4	1	1	2	2
Brian Engblom	4	0	2	2	2
Bobby Carpenter	4	1	0	1	2
Ken Houston	4	1	0	1	4
Craig Laughlin	4	1	0	1	0
Scott Stevens	4	1	0	1	26
Bengt Gustafsson	4	1	0	1	4
Randy Holt	4	0	1	1	20
Doug Jarvis	4	0	1	1	0
Greg Theberge	4	0	1	1	0
Ted Bulley	1	0	0	0	0
Milan Novy	2	0	0	0	0
Chris Valentine	2	0	0	0	4
Timo Blomquist	3	0	0	0	16
Mike Gartner	4	0	0	0	4
Alan Haworth	4	0	0	0	2
Rod Langway	4	0	0	0	0

GP MIN W L GAA SO SAPCT Goaltender Al Jensen 3 139 1 2 4.32 0 75 .867
Pat Riggin 3 101 0 1 4.75 0 59 .864 Pat Riggin



Playoff Record Book

PLAYOFF - TEAM

ALL-TIME APPEARANCES 20

STANLEY CUP FINAL APPEARANCES

CONFERENCE FINALS APPEARANCES 2 1998, 1990

TEAM - SEASON

MOST GOALS

54 1988

53 1998

48 1990

At Home

25 1998 1988

21 Three times; most recent 2009

On Road

29 1988

28 1998

1990

MOST GOALS AGAINST

50 1988

48 1990

42 1998

At Home

26 1988

24 1998

21 2009

On Road

32 1990

24 1988

23 1994

MOST POWER-PLAY GOALS

14 1998

1988

At Home

8 1990

On Road

9 1988

MOST POWER-PLAY ATTEMPTS

99 1988 At Home

51 1988 On Road

48 1988

MOST POWER-PLAY GOALS

ALLOWED

15 1998

13 Three times: most recent 2009

At Home 9 1998

On Road

9 1990

MOST SHORTHANDED GOALS

4 1988

MOST SHORTHANDED GOALS

ALLOWED

3 1990

MOST SHOTS

529 1998

424 1988

MOST SHOTS ALLOWED

740 1998

422 2009

421 1988

MOST PENALTY MINUTES

529 1988

MOST PENALTY MINUTES,

OPPONENTS

647 1988

MOST SHUTOUTS

4 1998

2009

MOST TIMES SHUTOUT

2 1998

1 Eight times; most recent 2009

MOST CONSECUTIVE SHUTOUTS

2 5/13/98 to 5/15/98

FEWEST GOALS

8 2000

10 2001

1983 11

At Home

3 2001

2000

5 Three times; most recent 2003

On Road

4 2000

5 1985

1983 6

FEWEST GOALS AGAINST

14 Three times: most recent 2003

2000

At Home

4 2001

1985

Twice; most recent 2003

On Road

5 2003

Twice: most recent 2000 6

FEWEST POWER-PLAY GOALS

1 1983

FEWEST POWER-PLAY GOALS

ALLOWED

3 Twice: most recent 1983

FEWEST POWER-PLAY ATTEMPTS

21 2000

22 2001

25 1983

FEWEST POWER-PLAY ATTEMPTS.

OPPONENTS

17 1985

FEWEST SHOTS 127 1983

FEWEST SHOTS ALLOWED

109 2000

125 1985

FEWEST PENALTY MINUTES

83 2000

84 2003

87 2008

FEWEST PENALTY MINUTES, **OPPONENTS**

78 2001 88 1983

TEAM - SERIES

MOST GOALS

31 1988 vs. PHI

27 1992 vs. PIT

26 1995 vs. PIT

At Home

17 1988 vs. PHI

On Road

15 1992 vs. PIT

1988 vs. NJ

MOST GOALS AGAINST

29 1995 vs. PIT

25 Four times: most recent 1992

vs. PIT

At Home

14 1988 vs. PHI On Road

18 1995 vs. PIT

MOST POWER-PLAY GOALS

9 1993 vs. NYI

1989 vs. PHI

At Home

6 1993 vs. NYI

On Road 7 1984 vs. NYI

MOST POWER-PLAY ATTEMPTS 52 1988 vs. NJ

MOST POWER-PLAY GOALS

ALLOWED

10 1995 vs. PIT

At Home

5 2009 vs. PIT

1996 vs. PIT 1989 vs. PHI

On Road 6 1995 vs. PIT

MOST POWER-PLAY ATTEMPTS, OPPONENT

42 1996 vs. PIT

1995 vs. PIT

MOST SHORTHANDED GOALS

3 1988 vs. PHI

MOST SHORTHANDED GOALS ALLOWED

2 1996 vs. PIT 1990 vs. NYR

MOST SHOTS

273 1987 vs. NYI

MOST SHOTS ALLOWED 256 2009 vs. PIT

MOST PENALTY MINUTES

305 1988 vs. NJ

MOST PENALTY MINUTES, OPPONENT

349 1988 vs. NJ

FEWEST GOALS

6 1989 vs. BOS

1998 vs. DET 2000 vs. PIT

At Home

2 1998 vs. DET

1991 vs. PIT On Road

3 Twice: most recent 1990 vs. BOS

FEWEST GOALS AGAINST 4 1986 vs. NYI

5 1984 vs. PHI

1998 vs. OTT

At Home

3 1998 vs. OTT 1986 vs. NYI

On Road

1 1986 vs. NYI

1984 vs. PHI

FEWEST POWER-PLAY GOALS

1 1983 vs. NYI

FEWEST POWER-PLAY ATTEMPTS 11 1984 vs. PHI

FEWEST POWER-PLAY GOALS

ALLOWED Twice: most recent 1986 vs.

NVI

FEWEST POWER-PLAY ATTEMPTS, **OPPONENT**

7 1984 vs. PHI

FEWEST SHOTS 90 1998 vs. OTT

1984 vs. PHI

FEWEST SHOTS AGAINST 90 1986 vs. NYI

FEWEST PENALTY MINUTES

FEWEST PENALTY MINUTES.

40 1998 vs. DET

OPPONENT 42 1998 vs. DET



Playoff Record Book

TEAM - GAME

MOST GOALS At Home

> 4/19/86 vs. NYR 8

4/23/90 vs. NYR

On Road

4/25/92 at PIT 4/14/88 at PHI 4/28/88 at NJ

MOST GOALS AGAINST At Home

8 4/11/89 vs. PHI

4/13/00 vs. PIT 7 5/16/95 vs. PIT

On Road

10 4/22/88 at NJ

4/11/89 at PHI 8

4/19/91 at PIT 4/19/90 at NYR

MOST POWER-PLAY GOALS At Home

Four times, most recent 4/19/96 vs. PIT

On Road

Twice, most recent 4/14/88 at

MOST POWER-PLAY GOALS **ALLOWED**

At Home

Three times: most recent 6/16/98 vs. DET

On Road

4/29/92 at PIT 4

MOST POWER-PLAY GOALS, BOTH TEAMS

Several times: most recent 4/18/01 at PIT

MOST POWER-PLAY ATTEMPTS At Home

11 4/9/83 vs. NYI On Road

11 4/22/88 at NJ

MOST POWER-PLAY ATTEMPTS, OPPONENT

At Home

10 4/24/96 vs. PIT On Road

12 4/23/92 at PIT

MOST SHORTHANDED GOALS

19 times, most recent 5/30/98 at BUF

MOST SHORTHANDED GOALS ALLOWED

15 times, most recent 4/16/03 vs. TB

MOST SHOTS At Home

75 4/18/87 vs. NYI On Road

55 4/11/91 at NYR

MOST SHOTS IN A REGULATION GAME

At Home

49 4/23/90 vs. NYR

On Road

40 4/20/09 at NYR 4/21/08 at PHI 4/26/96 at PIT

MOST SHOTS ALLOWED

At Home

65 4/24/96 vs. PIT

On Road

60 6/11/98 at DET

MOST SHOTS ALLOWED IN A REGULATION GAME

At Home

41 4/13/08 vs. PHI

On Road

43 4/12/03 at TB

MOST PENALTY MINUTES

At Home

80 4/20/88 vs. NJ

On Road

123 4/22/88 at NJ

MOST PENALTY MINUTES, OPPONENT

At Home

82 4/20/88 vs. NJ

On Road

80 4/22/88 at NJ

FEWEST GOALS

At Home

Six times; most recent 4/18/09 vs. NYR

On Road

Four times; most recent 4/16/01 at PIT

FEWEST GOALS ALLOWED At Home

> Four times: most recent 4/24/09 vs. NYR

On Road

Seven times; most recent 4/20/09 at NYR

FEWEST POWER-PLAY ATTEMPTS

0 5/13/09 vs. PIT

FEWEST POWER-PLAY ATTEMPTS. OPPONENT

1 Four times: most recent 4/28/09 vs. NYR

FEWEST SHOTS

At Home

14 5/9/90 vs. BOS

On Road

11 5/13/98 at OTT

FEWEST SHOTS ALLOWED

At Home

10 4/9/90 vs. NJ

On Road

4/13/85 at NYI

FEWEST PENALTY MINUTES At Home

> 4/28/09 vs. NYR 5/1/92 vs. PIT

On Road

6 4/22/09 at NYR 6/9/98 at DET 4/12/84 at NYI

FEWEST PENALTY MINUTES. OPPONENT

At Home

0 5/13/09 vs. PIT

On Road

5/6/09 at PIT 5/9/90 at BOS

TEAM - PERIOD

MOST GOALS

At Home

4 Twice: most recent 5/9/98 vs. OTT

On Road

4 Twice; most recent 2/25/92 at

MOST GOALS ALLOWED

At Home

4 4/11/89 vs. PHI

On Road 5 4/22/88 at NJ

MOST POWER-PLAY GOALS

3 4/14/88 vs. PHI

MOST POWER-PLAY GOALS ALLOWED

3 4/23/92 vs. PIT

MOST POWER-PLAY ATTEMPTS 7 4/28/88 vs. NJ

MOST POWER-PLAY ATTEMPTS. **OPPONENT**

6 4/7/91 vs. NYR

MOST SHOTS

At Home

19 Four times; most recent 4/30/90 vs. NYR

On Road

19 4/22/09 at NYR

MOST SHOTS ALLOWED

At Home

19 4/24/96 vs. PIT

On Road

21 4/21/08 at PHI

FEWEST SHOTS

0 5/7/94 vs. NYR

At Home On Road

2 5/13/98 at OTT

FEWEST SHOTS ALLOWED At Home

4/28/09 vs. NYR 4/21/01 vs. PIT 4/22/96 vs. PIT

On Road

1 4/19/94 at PIT

MOST PENALTY MINUTES

At Home

51 4/7/84 vs. NYI

On Road

77 4/22/88 at NJ

MOST PENALTY MINUTES, OPPONENT At Home

63 4/7/84 vs. NYI

On Road

60 4/22/88 at NJ

FASTEST GOALS

FASTEST GOAL, START OF A GAME 0:15 Mike Gartner. 4/8/87 in a 4-3 win vs. NYI

FASTEST GOAL AGAINST, START OF

A GAME 0:14 Kirk Muller.

4/30/88 in a 3-2 loss vs. NJ

FASTEST GOAL, START OF A PERIOD 0:15 Mike Gartner, 1st period 4/8/97 in a 4-3 win vs. NJ

FASTEST GOAL AGAINST, START OF

A PERIOD 0:14 Kirk Muller, 1st period 4/30/88 in a 3-2 loss vs. NJ

FASTEST TWO GOALS, BOTH TEAMS 0:09 Bryan Trottier (NYI) and Scott Stevens (WSH), 4/10/86 in a 5-2 win vs. NYI

FASTEST TWO GOALS, CAPITALS

PI AYFR 0:16 Larry Murphy,

FASTEST TWO GOALS, OPPOSING

4/10/85 in a 4-3 win vs. NYI

PLAYER 0:11 Petr Nedved.

4/17/96 in a 6-4 win at PIT

FASTEST TWO GOALS, TWO CAPITALS PLAYERS

0:32 Craig Laughlin and Dave Christian, 4/5/84 in a 6-2 win vs. PHI

FASTEST TWO GOALS, OPPOSING

0:08 Sidney Crosby and Craig Adams, 5/13/09



Playoff Record Book

FASTEST THREE GOALS, BOTH **TEAMS**

1:14 Dave Christian (WSH), Scott Stevens (WSH) and Pierre Larouche (NYR), 4/25/86 in a 4-2 loss vs. NYR

FASTEST THREE GOALS, CAPITALS **TEAM**

2:09 Mike Gartner and Larry Murphy (2), 4/10/85 in a 4-3 win

FASTEST FOUR GOALS, BOTH TEAMS

2:33 Danny Briere (PHI), Eric Fehr (WSH), Scott Hartnell (PHI) and Sami Kapanen (PHI), 4/15/08 in a 6-3 loss at PHI

INDIVIDUAL - SEASON

MOST GAMES PLAYED 21 12 players, 1998

MOST POINTS

21 Alex Ovechkin, 2009

Joe Juneau, 1998 Adam Oates, 1998 John Druce, 1990

MOST GOALS

14 John Druce, 1990

Alex Ovechkin, 2009

Dino Ciccarelli, 1990

MOST ASSISTS

13 Andrei Nikolishin, 1998

12 Nicklas Backstrom, 2009

Adam Oates, 1998 Mike Ridley, 1992

MOST PENALTY MINUTES

98 Dale Hunter, 1988

Neil Sheehy, 1990

Dale Hunter, 1990

MOST POWER-PLAY GOALS

John Druce, 1990

MOST SHORTHANDED GOALS

Bob Gould, 1988

MOST GAME-WINNING GOALS

Joe Juneau, 1998 John Druce, 1990

BEST PLUS/MINUS RATING

+10 Alex Ovechkin, 2009

Calle Johansson, 1998 Dave Christian, 1988 Scott Stevens, 1986

MOST CONSECUTIVE GAMES WITH A POINT

Nicklas Backstrom, 4/24/09 to 5/11/09 vs. NYR, PIT

Geoff Courtnall, 4/13/90 to 4/27/90 vs. NJ, NYR

MOST CONSECUTIVE GAMES WITH A GOAL

John Druce, 4/15/90 to 5/3/90 vs. NJ, NYR, BOS

MOST CONSECUTIVE GAMES WITH AN ASSIST

Mike Ridley, 4/21/92 to 5/1/92 vs. PIT Scott Stevens, 4/14/87 to

4/9/88 vs. NYI, PHI **GOALTENDER - SEASON**

MOST GAMES PLAYED

Olie Kolzig, 1998

Semyon Varlamov, 2009

Pete Peeters, 1988

MOST MINUTES

1,351 Olie Kolzig, 1998

Semvon Varlamov, 2009

Pete Peeters, 1988 654

MOST WINS

12 Olie Kolzig, 1998

Semyon Varlamov, 2009 Pete Peeters, 1988

MOST SHUTOUTS

Olie Kolzig, 1998

Semyon Varlamov, 2009

LOWEST GAA (minimum 60 minutes)

1.75 Bob Mason, 1987

1.94 Olie Kolzig, 1996

1.95 Olie Kolzig, 1998

HIGHEST SAVE PERCENTAGE

.941 Olie Kolzig, 1998

.937 Bob Mason, 1987

.934 Olie Kolzig, 1996

MOST SHOTS AGAINST

740 Olie Kolzig, 1998

389 Semyon Varlamov, 2009

326 Pete Peeters, 1988

MOST SAVES MADE

696 Olie Kolzig, 1998

357 Semyon Varlamov, 2009

MOST CONSECUTIVE STARTS. **GOALTENDER**

38 Olie Kolzig, 4/22/98 to 4/20/03

MOST CONSECUTIVE GAMES PLAYED, GOALTENDER

41 Olie Kolzig, 4/24/96 to 4/20/03

MOST CONSECUTIVE WINS, **GOALTENDER**

Semvon Varlamov, 4/24/09 to 5/4/09 vs. NYR. PIT

MOST CONSECUTIVE SHUTOUT **MINUTES**

168:42 Olie Kolzig, 5/11/98 to 5/23/98

INDIVIDUAL - SERIES

MOST POINTS

14 Alex Ovechkin, 2009 vs. PIT

Dino Ciccarelli, 1990 vs. NJ John Druce, 1990 vs. NYR Mike Ridley, 1992 vs. PIT

MOST GOALS

John Druce, 1990 vs. NYR

MOST ASSISTS

11 Mike Ridley, 1992 vs. PIT

MOST PENALTY MINUTES

58 Neil Sheehy, 1990 vs. NYR

MOST POWER-PLAY GOALS

John Druce, 1990 vs. NYR

MOST SHORTHANDED GOALS

Bob Gould, 1988 vs. PHI

MOST GAME-WINNING GOALS

Several times: most recent Alex Ovechkin, 2008 vs. PHI

INDIVIDUAL - GAME

MOST POINTS

5 Alan Haworth, 4/19/86 vs. NYR

MOST GOALS

4 Dino Ciccarelli, 4/25/92 at PIT

MOST ASSISTS

Andrei Nikolishin, 5/28/98 at BUF Scott Stevens, 4/28/88 at NJ

MOST POWER-PLAY GOALS

Seven times; most recent Steve Konowalchuk, 4/18/01 at PIT

MOST PENALTY MINUTES

32 Dale Hunter, 4/22/88 at NJ

MOST POINTS, OPPONENT

8 Patrik Sundstrom, 4/22/88 at

MOST GOALS, OPPONENT

Mark Johnson, 4/22/88 at NJ Ray Ferraro, 4/26/93 vs. NYI

MOST ASSISTS, OPPONENT

Patrik Sundstrom, 4/22/88 at

MOST POWER-PLAY GOALS, **OPPONENT**

Mark Johnson, 4/22/88 at NJ

MOST PENALTY MINUTES, OPPONENT

37 Jim Korn, 4/28/88 at NJ

GOALTENDER - GAME

MOST SAVES

62 Olie Kolzig, 4/24/96 in a 3-2 loss vs. PIT

MOST SHOTS AGAINST IN A REGULATION GAME

48 Olie Kolzig, 6/11/98 at DET

MOST SHOTS AGAINST IN AN **OVERTIME GAME**

63 Olie Kolzig, 4/24/96 vs. PIT

INDIVIDUAL - PERIOD

MOST POINTS

Several times; most recent Jaromir Jagr, 4/12/03 at TB

3 Dino Ciccarelli, 4/25/92 at PIT

MOST ASSISTS

3 Several times; most recent Joe Juneau, 4/19/96 at PIT

MOST PENALTY MINUTES

24 Dale Hunter, 4/22/88 at NJ

MOST POINTS, OPPONENT

Mario Lemieux, 4/23/92 at PIT

MOST GOALS, OPPONENT

Ray Ferraro, 4/26/93 vs. NYI

MOST ASSISTS, OPPONENT

Ron Francis, 5/8/95 at PIT Brian Leetch, 5/9/94 at NYR Paul Coffey, 4/19/91 at PIT

MOST PENALTY MINUTES, OPPONENT

27 Jim Korn, 4/28/88 at NJ Greg Smyth, 4/14/88 at PHI