ANAHEIM DUCKS 2011-12 SEASON IN REVIEW





ONE CAR. 25 MVPs.



Only one vehicle has won the automotive equivalent of the MVP award a record 25 times. Presenting a Car and Driver's 10Best winner, yet again.





Honda is the official vehicle of the NHL.

ANAHEM DUCKS TABLE OF CONTENTS NHL Upcoming Events...... Staff Directory

MIL Opcoming Events	∠
NHL Upcoming EventsStaff Directory	3
Coaching Staff	5
Player Bios	8
Opening and Closing Rosters	
How the Ducks Were Built	
Player Game-by-Game	
Season in Review	
Regular Season Statistics	
Home/Road Statistics	
Statistical Breakdown	
Season Highs and Lows	
Transactions	
Game-by-Game Summaries	
Game Recaps	77
Record Book	89
Season Series Results	
NHL Finals Standings/Scoring Leaders	
Prospect Report	
Team Photo	105



ANAHEIM DUCKS 2011-12 SEASON IN REVIEW



This guide is a summary of the 2011-12 NHL regular season for the Anaheim Ducks Hockey Club. For more information, please contact the Anaheim Ducks communications department.

Alex Gilchrist

Director of Media & Communications

Office: (714) 940-2911

E-mail: agilchrist@anaheimducks.com

Steve Hoem

Media & Communications Manager

Office: (714) 940-2909

E-mail: shoem@anaheimducks.com

Lauren O'Gorman

Media & Communications Manager

Office: (714) 940-2890

E-mail: logorman@anaheimducks.com

Written and edited by: Steve Hoem, Alex Gilchrist, Lauren O'Gorman & Steven Brown

Design & layout: Adam Brady Cover design: Mariana Stoopen

Special thanks to the Elias Sports Bureau

Copyright ©2012 Anaheim Ducks



UPCOMING NHL EVENTS

May 4-20	IIHF World Cham	nionchin	(Finland	Stockholm)
Wav 4-20	THER WORLD CHAIR	DIOHSHID	triillanu.	JUUCKHOHIII

May 28-June 2 NHL Combine (Toronto, Ontario)

June 15 Last possible day for 2012 Stanley Cup Final

TBA Deadline for first club-elected salary arbitration (later than June 15 or 48 hours following

the conclusion of the Stanley Cup Final, 2 p.m. PT)

June 20 NHL Awards Show (Las Vegas, NV)

June 22 NHL Entry Draft (Consol Energy Center, Pittsburgh) – first round June 23 NHL Entry Draft (Consol Energy Center, Pittsburgh) – rounds 2-7

July 1 Free agency period begins

July 5 Deadline for player-elected salary arbitration notification (2 p.m. PT)
July 6 Deadline for club-elected salary arbitration notification (2 p.m. PT)

July 20-August 4 Salary arbitration hearings held

August 6 Deadline for salary arbitration decisions to be rendered

MISCELLANEOUS Home Ice ... Honda Center (opened 1993) Capacity ... 17,174 PA Announcer ... Phil Hulett Team Colors ... Black and Gold with Orange and Silver Accents Practice Facilities . Anaheim ICE (300 W. Lincoln Ave.) & Honda Center (2695 E. Katella Ave.) Founded ... 1993



ANAHEIM DUCKS STAFF DIRECTORY

EXECUTIVE MANAGEMENT	BROADCASTING DEPARTMENT
Owners Henry and Susan Samueli	Television, FSN Prime Ticket (Cable),
Chief Executive Officer Michael Schulman	KDOC-TV John Ahlers, Brian Hayward
Executive Vice President/General Manager Bob Murray	Radio, KLAA AM 830 & Anaheim Ducks
Executive Vice President/Chief Operating Officer Tim Ryan	Radio Network Steve Carroll, Dan Wood
Senior Vice President of Hockey Operations David McNab	Host/Producer Kent French
Chief Financial Officer/Vice President of FinanceDoug Heller	Broadcasting Coordinator Tiffany Frish
Vice President of Human Resources Jay Scott	
Vice President of Operations,	COMMUNICATIONS DEPARTMENT
Anaheim Arena Management Kevin Starkey	Director of Media & Communications Alex Gilchrist
Vice President of Multi-Media &	Media & Communications Managers Steve Hoem,
Community Development	Lauren O'Gorman
Vice President of Finance,	Media & Communications Intern Steven Brown
Anaheim Arena Management Angela Wergechik	Game Night Communications Staff Chelsea Gonye, Lisa Parris,
Senior Manager of Hockey Operations Maureen Norvall	Courtney Strayer, Larry Woodard
Executive Assistant to the Executive	
Vice President/COO	COMMUNITY RELATIONS DEPARTMENT
Executive Assistant to the Vice President of	Director of Community Relations
Multi-Media & Community Development Janet Conley	Community Relations Manager Jesse Bryson
	Community Relations Intern Ashley Forbes
COACHING STAFF	
Head Coach Bruce Boudreau	ENTERTAINMENT DEPARTMENT
Assistant Coach	Director of Production & Entertainment Rich Cooley
Assistant Coach	Entertainment Manager
Goaltending Consultant	Arena Vision Editor/Producer
Video Coordinator	ProducerPeter Uvalle
HOOVEY OLUB OPER ATIONS	Associate Producer
HOCKEY CLUB OPERATIONS	Production CoordinatorSarah Moews
Director of Player Personnel	EANI DEVELOPMENT DEDARTMENT
Director of Amateur Scouting	FAN DEVELOPMENT DEPARTMENT Director of Fan Development
Director of Player Development	Director of Fan Development
Hockey Operations Consultant Scott Niedermayer	Senior Manager of Fan Development & Education Joseph Hwang
Scouting Staff Dave Baseggio, Alain Chainey, Glen Cochrane, Jeff Crisp,	Manager, Fan Development & Youth Hockey Champ Baginski Fan Development Coordinators Jason Cooper, Mike Hermosa
Jan-Åke Danielson, Casey Hankinson,	Fan Development Intern
Konstantin Krylov, Matt Laatsch,	ran Development intern
Steve Lyons, Kevin Murray,	LEGAL
Jim Norgate, Jim Pappin, Jim Sandlak	General Counsel Bernard Schneider
Manager of Hockey Operations	Assistant General Counsel
Coordinator of Minor League Hockey OperationsJillian Samueli	110010tulit Gelieful Coulibei
Head Athletic Trainer	FINANCE
Strength & Conditioning Coach	Controller Melody Martin
Assistant Athletic Trainer	Financial Analyst
Massage TherapistJames Partida	Payroll Supervisor
Equipment ManagerDoug Shearer	Accounting Assistant Rob Dumlao
Assistant Equipment Manager	8
Equipment Assistant	HUMAN RESOURCES
Hockey Operations Intern	Human Resources Managers Wendy Mulhall, Donna Vass
Medical Director	Human Resources Coordinator Lisa Monson
Team Physician Dr. Orr Limpisvasti	
Oral Surgeon	CORPORATE PARTNERSHIPS
·	Director of Corporate Partnerships
SYRACUSE CRUNCH (AHL) STAFF	Corporate Sales ManagersRobert Flanigan, Keith Herbers
Assistant General Manager Bob Ferguson	Greg Morrison, Graham Siderius
Associate Head Coach Trent Yawney	
Associate CoachMark Holick	CORPORATE PARTNERSHIP ACTIVATION
Assistant Coach Marty Wilford	Director of Corporate Partnership Activation Alex Anderson
Equipment Manager Joey Guilmet	Managers, Corporate Partnership Activation Sara Morales, Erin
Assistant Equipment Manager Matt Brayfield	Moreno
Athletic Trainer Joe Huff	Media Services Coordinator Randy Bernabe
Strength Consultant Mark Powell	Corporate Partnership Activation Coordinators Jennifer Boris,
Video AssistantBrett Ferguson	Keith Shattenkirk

ANAHEIM DUCKS STAFF DIRECTORY

	VIII.	ST. MILE	
	リー	\geqslant	>
\leq	5_		
1			

STAFF DIRECTORI	
MARKETING DEPARTMENT	Maintenance Supervisor
Director of Marketing	Event Crew Supervisor
Senior Manager of Signature Programs & EventsKris Loomis	Ice Technician & Day Crew SupervisorJoel Francisco
Signature Programs & Events Manager Jamie Minkler	Parking ManagerJeff Grant
Marketing Manager Ryan Spillers	Assistant Parking Manager
The Rinks Corporate Partnerships &	Engineers
Corporate Partnerships &	Robert Gibbons, Carlos Rodriguez, Larry Ruffin
Marketing Manager for The RinksJesse Chatfield	Maintenance TechniciansAlfonso Alvarez, Rafael Jaquez,
Marketing Coordinators Cindy Iwami, Ryan Johnson,	Ulises Ramirez, Albert Quezada
Colleen MacKinnon	Sound Technician
	Technical Services
Senior Graphic Designer Mariana Koontz	Operations Office Manager
Junior Designer Ruben Segura	Operations Office Manager
PUBLICATIONS & NEW MEDIA DEPARTMENT	Director of Media & Communications Merit Tully
	Media & Communications Coordinator Tracy Richmond
Director of Publications & New Media	ricala a communications coordinatorriacy racinitoria
Publications & New Media Coordinator Matt Vevoda	Director of MarketingJoel Hobson
Social Media Producer Neil Horowitz	Senior Media & Marketing Manager Adam Mendelsohn
DDENNING CALEC A CEDAUCE DEDARENCE	Marketing Coordinator Lauren Esterline
PREMIUM SALES & SERVICE DEPARTMENT	Marketing Coordinator Eather Estering
Director of Premium Sales & Service	Grand Terrace Manager
Premium Account Executives . Casey Haakinson, Geoff Matthews,	Grand Terrace Wariager
Timothy Thompson	Director of Ticket Operations Mark Neumann
Premium Services Manager Jana Cannavo	Assistant Box Office Manager
Premium Services Coordinator Ariana Zamora	Box Office Supervisors Elena Buenrostro, Chris Williams
Premium Office CoordinatorAmelia Hedges	box Office Supervisors Elena buernostro, Critis williams
	Controller James Pearson
TICKETING DEPARTMENT	Financial Analyst
Senior Manager of Ticket Operations James Bakken	Accountant
Assistant Ticketing ManagerJonas Calicdan	Payroll Accountant
Assistant Manager, Premium Ticketing Gina Bulgheroni	Tuylon recountant
Group & Inside Sales Ticketing Representative Robert Slaby	IT Manager
Premium Ticketing Representatives . Christie Nevin, John Watson	IT AssociatesNate Gardner, Troy Naragon
SeasonTicketing Representative	11 Absociates Ivate Garaner, 110y Ivatagon
	Mail Services Supervisor Linda Martinez
TICKET SALES AND SERVICE DEPARTMENT	Receptionist Esther Methvin
Director of Ticket Sales & Service Lisa Johnson	1
Senior Manager, New Business Development	THE RINKS
& Retention Mike Morrow	Vice PresidentArt Trottier
Business Development Account Executives Alyssa Davison,	Accountant
Melissa Garza, Kyle Haygood, Alex Lawrence,	
Bobby Mayorga, Phil Widell, Jeff Wille	ANAHEIM AND WESTMINSTER ICE
Business Retention Account Executives Daniel Alvarez,	Hockey Manager
Nick Moller	Skating Manager John Saitta
Group Sales Account RepresentativesJennifer D'Anna,	Supervisor/LeadGeorge Estrada, Darryl Racca, Stacy Witt,
Jamie Friedrich, Matt Payne, Sean Sterner	Tony Witt, Phil Zamora
Inside Sales Representatives	Operations Coordinator
Amanda Smith, Chris Waasted	Operations Representative
Season & Group Sales Coordinator Michelle Carter	Associate Joe Keeler
	,
ANAHEIM ARENA MANAGEMENT, LLC	HUNTINGTON BEACH AND CORONA INLINE
Director of Booking	General ManagerKen Murchison
Director of Events	Operations Coordinator
Senior Event Manager Jason Davis	
Event Manager Matthew Trout	HUNTINGTON BEACH INLINE
Event Services Manager	Assistant Hockey Manager Ron Alexander
Assistant Event Services Manager Matthew Warwick	Assistant Manager
Security/Public Safety Manager Russell Beecher	-
Assistant Security ManagerJon Hampe	IRVINE ROLLER RINK
Public Safety Officers Nestor Blanco, Chris Evans, Jeff Evans,	General Manager Eddie Limbaga
Antonio Giordano, Paulo Kome,	Operations Manager Miguel Castellanos
Ryan Loeffler, Michael Mandonado,	Assistant Managers Dave Feld, Greg Martin
Denise Mendrick, Robert Palmieri, Benjamin Tomas	ProShop/ Café Manager
Director of Operations Brent Mater	conour num
Operations Managers Joe Barrett, Charles Boswell	CORONA INLINE
Senior Engineer	Assistant Hockey Manager Ben Barrett
Λ	



ANAHEIM DUCKS COACHING STAFF



Bruce Boudreau Head Coach

Bruce Boudreau was named the eighth head coach in Anaheim Ducks history on Nov. 30, 2011. In his 58 games with the Ducks in 2011-12, Boudreau guided the club to a 27-23-8 record, including a 24-15-6 mark in 2012 (beginning Jan. 1). The 54 points Anaheim garnered in 2012 ranked fifth in the Western Conference. Since his NHL debut as a head coach on Nov. 23, 2007, Boudreau is tied with Detroit's Mike Babcock for the most standings points gained (504), and ranks second in wins (228 - just one behind Babcock).

As Head Coach of the Washington Capitals (2007-11), Boudreau won the 2007-08 Jack Adams award (NHL Coach of the Year) and led his club to the 2009-10 Presidents' Trophy as the

NHL's top club in the regular season. He compiled a record of 201-88-40 (.672 winning percentage) with the Capitals and won the Southeast Division four times. He became the fastest coach in modern day NHL history to win 200 games (Nov. 21, 2011 vs. Phoenix) and recorded more wins (184) in his first 300 NHL games than any NHL coach all-time.

Boudreau, 56, was named interim head coach of the Capitals on Nov. 22, 2007. On that date, Washington was 30th in the NHL standings. He led the club to a 37-17-7 finish, as the Capitals won the Southeast Division in the first of four seasons under his direction. Boudreau, whose interim tag was removed on Dec. 26, 2007, became the second Washington head coach to win the Jack Adams Award. He was also the first coach since Bill Barber (2001) to win the Jack Adams Award after taking over a team midseason. In 2008-09, Boudreau led the Capitals to their first playoff series win since 1988. In addition to the Presidents' Trophy, the 2009-10 club set team records for wins (54), points (121), and goals (313).

Before joining the Capitals, Boudreau spent nine seasons as an AHL head coach, including a Calder Cup champion-ship with the Hershey Bears in 2006. He spent four years with Manchester (Los Angeles affiliate) and two with Lowell (also Los Angeles affiliate) before joining Hershey (Washington). A member of the AHL Hall-of-Fame (inducted in 2009), Boudreau compiled a 103-45-27 record with the Bears, including an AHL-best 51-17-12 in 2006-07.

Boudreau began his coaching career in the Colonial Hockey League with Muskegon in 1992-93 and was named the International Hockey League Coach of the Year in 1993-94 with Fort Wayne. He also served as head coach and director of hockey operations for Mississippi (ECHL), where he won the 1999 Kelly Cup championship.

Boudreau played parts of eight NHL seasons with the Toronto Maple Leafs and Chicago Blackhawks between 1976-86, recording 28-42=70 points in 141 career games. A native of Toronto, Ontario, Boudreau was originally selected by the Maple Leafs in the third round of the 1975 NHL Entry Draft. As a Canadian junior playing for the Toronto Marlboros in 1974-75, he scored 68-97=165 points, a Canadian Hockey League record until Wayne Gretzky surpassed the mark during the 1977-78 season.

Boudreau also ranks 11th all-time in scoring in AHL history with 316 goals and 799 points. No AHL player in the 1980s notched more points than Boudreau. He won the 1987-88 John B. Sollenberger Trophy for leading the league in scoring, and was also a member of the 1992 Calder Cup champion Adirondack Red Wings.

Bruce has four children: sons Ben, Andy and Brady, and daughter Kasey. He and wife, Crystal, along with their son, Brady, reside in Anaheim Hills.



ANAHEIM DUCKS COACHING STAFF





Brad Lauer Assistant Coach

Brad Lauer was named assistant coach of the Anaheim Ducks on Nov. 30, 2011. In 58 contests with the club under Head Coach Bruce Boudreau, Lauer helped to lead the Ducks to a 27-23-8 record. He joined the NHL Ducks after a brief stint with the Syracuse Crunch, originally hired by Anaheim on July 12, 2011 to serve as an assistant coach with their primary affiliate in the AHL.

The 45-year-old Lauer made his NHL coaching debut with the Ottawa Senators in 2009, serving as an assistant coach under Cory Clouston for two seasons. Named to his post with Ottawa on July 23, 2009, it marked the second time in club history that a former player went on to

serve on the team's coaching staff (he played for the Senators in 1993-94).

Prior to joining the Senators, Lauer was an assistant coach with the Milwaukee Admirals (Nashville's AHL affiliate) from 2007-09. In 2008-09, he helped guide the Admirals to a 49-22-3-6 record, a Western Division title and a share of the league lead in points (107). He began his coaching career in 2002 with the Kootenay Ice of the Western Hockey League (WHL) and served as an assistant for five seasons. During his time with Kootenay, the club had two 100-point, and three 45-win seasons.

Selected by the New York Islanders in the second round (34th overall) of the 1985 NHL Entry Draft, Lauer appeared in 323 career NHL contests with the Islanders, Chicago, Ottawa and Pittsburgh, scoring 44-67=111 points with 218 PIM. He made an appearance in the 1992 Stanley Cup Final as a member of the Chicago Blackhawks (lost to Pittsburgh). The Humboldt, Saskatchewan native also appeared in 635 career IHL and AHL contests (283-293=576 points) before his retirement from professional hockey in 2002.

Brad and his wife, Daria, have two daughters, Camryn (8) and Addison (5). Currently living in Stittsville, Ontario, Lauer and his family will reside in Anaheim Hills during hockey season. Away from the rink, Lauer enjoys spending time with his family, golfing and other activities that keep him outdoors.



Bob Woods Assistant Coach

Bob Woods was named to his post as assistant coach of the Anaheim Ducks on Dec. 2, 2011. In 58 contests with the club under Head Coach Bruce Boudreau, Woods helped lead the Ducks to a 27-23-8 record.

Woods, 44, also served as an assistant coach under Boudreau with the Washington Capitals, joining the NHL club on June 22, 2009. Boudreau and Woods helped the Capitals earn the top seed in the Eastern Conference in both 2010 and 2011, including the Presidents' Trophy as the top

NHL club for the 2009-10 regular season with a 54-15-13 record (121 points).

Prior to 2009-10, Woods coached Washington's AHL affiliate from 2007-09, taking over as head coach of the Hershey Bears when Boudreau was hired by the Capitals on Nov. 22, 2007. In 2008-09, Woods guided Hershey to a Calder Cup championship, defeating the Manitoba Moose in six games. In his two seasons as an AHL head coach (145 games), Woods compiled an 83-47-15 record in the regular season and a 17-10 postseason record. In addition, Woods assisted Boudreau in 2006 when Hershey captured the Calder Cup championship. He became the only player in Hershey's 71-year history to win a Calder Cup as a player (1997), assistant coach (2006) and head coach (2009).

A native of Leroy, Saskatchewan, Woods retired from professional hockey in 2001 and became head coach of the Mississippi Sea Wolves of the ECHL. From 2001-05, he compiled a 169-94-25 regular-season record with the Sea Wolves, a span that included four trips to the playoffs and two conference final appearances. On Jan. 18, 2012, Woods was inducted into the ECHL's Hall-of-Fame for both his achievements as a player and a coach. Selected by New Jersey in the 10th round (201st overall) of the 1988 NHL Entry Draft, Woods played 13 seasons of professional hockey, including 10 in the ECHL and was a player/assistant coach with Mississippi from 1998-2001. He was a member of the 1999 Kelly Cup championship team that was coached by Boudreau.

Bob and his wife, Mary Sue, have two sons, Brendan (19) and Colin (16). Brendan will enter his sophomore season in the fall as a member of the University of Wisconsin's hockey club. Colin also plays hockey, set to appear with the AAA midget OC Blades in the fall.



ANAHEIM DUCKS COACHING STAFF



Pete Peeters Goaltending Consultant

Pete Peeters recently completed his third season as Anaheim's goaltending consultant. Before joining the Ducks, Peeters served as Goaltending Coach for the Edmonton Oilers from 2001-09. During his tenure, he helped Dwayne Roloson backstop the Oilers to a Stanley Cup Final appearance in 2006. Prior to joining Edmonton, Peeters spent four seasons as Goaltending Coach for the Winnipeg Jets/Phoenix Coyotes from 1993-97.

The Edmonton, Alberta native captured the Vezina Trophy as the NHL's best goaltender for the 1982-83 season. He won the trophy as part of a career year with Boston in which he placed second in Hart Trophy (league MVP) balloting behind Wayne Gretzky. He also recorded a league-leading 40 wins and a 2.36 GAA that season. In his first full NHL season in 1979-80, Peeters earned a 29-5-5 record, helping the Philadelphia Flyers to a 35-game undefeated streak, which is the longest in NHL history. That same year, he helped the Flyers advance to the Stanley Cup Final, falling to the New York Islanders in six games. In his 13-year career (1978-91), Peeters appeared in 489 career games with Philadelphia, Boston and Washington, recording a 246-155-51 mark with a 3.08 GAA. He was also a four-time All-Star, appearing in the mid-season classic in 1980, 1981, 1983 and 1984.

Peeters was selected by Philadelphia in the eighth round (135th overall) of the 1977 NHL Entry Draft. He represented the Canada Cup-winning Canadian squad in 1984, going 3-1-0 with a 3.33 GAA in four games. Pete and his wife, Laurie, have two sons, one daughter and one granddaughter. The Peeters family resides in Edmonton.



Joe Piscotty Video Coordinator


Joe Piscotty was named video coordinator for the Anaheim Ducks on Dec. 2, 2011. He originally joined the Ducks prior to the 2010-11 season as video scouting analyst, assisting hockey operations with special projects.

Previously, Piscotty, 29, worked with the University of Denver's men's hockey team from 2008-10, serving as a hockey operations assistant. In 2008-09, Piscotty served on staff as Denver completed the season as the top college hockey team in the nation. While with the

University of Denver, Piscotty earned a Master's degree in Business Administration.

A native of Huntington Beach, CA, Piscotty earned his Bachelor's degree in Business Administration from the University of Las Vegas, Nevada in 2006. He then went on to work with the University of Michigan's hockey team from 2006-08, serving as a graduate student manager under head coach Red Berenson. Piscotty worked on staff when the Wolverines advanced to the Frozen Four in 2008. While at Michigan, Piscotty also earned a Master's in Sports Management.

Joe and his fiancée, Carrie, are set to marry this summer. The couple resides in Irvine.



2011-12 Statistics Home: 41, 5-12=17, -2 Road: 41, 3-2=5, -12 Total: 82, 8-14=22, -14

23 FRANCOIS BEAUCHEMIN Defenseman

Shoots: Left **Height:** 6-0 **Weight:** 204 **Age:** 31; turns 32 on June 4, 2012 **Born:** June 4, 1980; Sorel, Quebec **Hometown:** Sorel, Quebec

Acquired: From Toronto in exchange for Joffrey Lupul, Jake Gardiner and a conditional fourth-round selection in the 2013 NHL Entry Draft, Feb. 9, 2011 **Drafted:** By Montreal in the third round (75th overall) of the 1998 NHL Entry

STATS	GP	\mathbf{G}	1	Pts	PIM	PPG	SHG	GWG	Shots	Shot%
Season	82	8 1	4	22	48	3	0	1	139	5.8
Career	491	39 1	16	155	285	14	0	9	870	4.5
REAL T	IME									
TOI	TOI/Game	Faceoff V	V-L F	O Win %	Hits	Takeaways	Giveaways	Blocke	d Shots	+/-
2095:23	25:33	1-1	.5	50.00	154	30	47	194		-14

2011-12 Regular Season: Appeared in his seventh full NHL season, his sixth with Anaheim (split into two separate stints)... signed a three-year contract extension with the club through the 2014-15 season on Jan. 20...was one of six Anaheim Ducks players to appear in all 82 contests...marked the third time in his career he appeared in all 82...led the club in total time-onice (2095:23, ranked fourth in the NHL) and average TOI (25:32, seventh among league leaders)...co-led the league in TOI per shift (59 seconds) and was the outright leader in total short-handed TOI (346:37) and average short-handed TOI (4:13)...his 346:37 short-handed TOI was over 27:00 more than any other player in the NHL (MTL's Gorges ranked second with 319:13)... led the club in TOI in 54 of 82 games in 2011-12, including 31 of the last 39 contests of the season...his eight goals on the season matched his career high, originally set in 2005-06 with Anaheim...among league leaders, ranked third overall in blocked shots (194)...his nine blocked shots on Jan. 21 vs. OTT were a career high and set a franchise record (previously 7, five times)...scored his career-tying eighth goal of the season (third PPG of the season), Mar. 19 @ SJ...logged a season-high 31:30 TOI, Feb. 3 vs. CBJ...scored the GWG as part of a two-goal, three-point night (2-1=3, +3), Jan. 18 vs. PHX...his three points matched his career high (fourth time), last accomplished on Oct. 6, 2007 @ PIT (1-2=3)...his two goals also matched his career high (third time), previously reached on Mar. 14, 2007 vs. CBJ...notched a season-high two assists, Jan. 8 vs. CBJ...appeared in his 300th contest as a Duck, Jan. 6 vs. NYI...scored his first PPG of the season, Nov. 27 vs. TOR...collected his 100th point as a Duck (assist), Nov. 25 vs. CHI...had a three-game point streak (1-2=3) from Nov. 25-30, his longest since Jan. 29-Feb. 2, 2010 w/TOR (1-2=3).

CARE	ER STATISTI	CS											
				RE	GUL	AR S	SEAS	ON		ΡI	AY	OFF	S
Season	Team	League	GP	G	Α	P	PIM	+/-	GP	G	A	P	PIM
1996-97	Laval Titan	QMJHL	66	7	21	28	132	-	3	0	0	0	2
1997-98	Laval Titan	QMJHL	70	12	35	47	132	-	16	1	3	4	23
1998-99	Acadie-Bathurst	QMJHL	31	4	17	21	53	-	23	2	16	18	55
1999-00	Acadie-Bathurst	QMJHL	38	11	36	47	64	-	-	-	-	-	-
	Moncton Wildcats	QMJHL	33	8	31	39	35	-	16	2	11	13	14
2000-01	Quebec Citadelles	AHL	56	3	6	9	44	-	-	-	-	-	-
2001-02	Quebec Citadelles	AHL	56	8	11	19	88	-	3	0	1	1	0
	Mississippi	ECHL	7	1	3	4	2	-	-	-	-	-	-
2002-03	MONTREAL	NHL	1	0	0	0	0	-1	-	-	-	-	-
	Hamilton	AHL	75	7	21	28	92	-	23	1	9	10	16
2003-04	Hamilton	AHL	77	9	27	36	57	-	10	2	4	6	18
2004-05	Syracuse Crunch	AHL	72	3	27	30	55	-	-	-	-	-	-
2005-06	COLUMBUS	NHL	11	0	2	2	11	-6	-	-	-	-	-
	ANAHEIM	NHL	61	8	26	34	41	+8	16	3	6	9	11
2006-07	ANAHEIM	NHL	71	7	21	28	49	+7	20	4	4	8	16
2007-08	ANAHEIM	NHL	82	2	19	21	59	-9	6	0	0	0	26
2008-09	ANAHEIM	NHL	20	4	1	5	12	-3	13	1	0	1	1
2009-10	TORONTO	NHL	82	5	21	26	33	-13	-	-	-	-	-
2010-11	TORONTO	NHL	54	2	10	12	16	-4	-	-	-	-	-
	ANAHEIM	NHL	27	3	2	5	16	-4	6	0	2	2	2
2011-12	ANAHEIM	NHL	82	8	14	22	48	-14	-	-	-	-	
NHL To	tals		491	39	116	155	285	-22	61	8	12	20	70
Anahein	n Totals		343	32	83	115	225	-15	61	8	12	20	70


2011-12 Single Game Highs #Goals: 2, Jan. 18 vs. PHX Assists: 2, Jan. 8 vs. CBJ #Points: 3, Jan. 18 vs. PHX (2-1=3) *PIM: 12, Jan. 8 vs. CBJ TOI: 31:30, Feb. 6 vs. CGY Shots: 6, Feb. 3 vs. CBJ Plus/Minus: +3, Jan. 18 vs. PHX Goal Streak: None Assist Streak: Two games, Jan. 8-10 (0-3=3) Point Streak: Three games, Nov. 25-30 (1-2=3) Penalty Shots: None *career high; #ties career high



23 FRANCOIS BEAUCHEMIN

Defenseman

Game Oct. 7 at BUF	GP	Goals	Assists 0	Points 0	PIM 0	PP 0	SH 0	GWG 0	Shots	+/- 0	TOI 24:31
Oct. 8 vs. NYR	1	0	0	0	0	0	0	0	3	0	28:37
Oct. 14 vs. SJ	1	0	0	0	0	0	0	0	1	0	26:32
Oct. 16 vs. STL	i	Ĭ	Ĭ	2	Ö	0	Ö	Ö	2	Ĭ	23:15
Oct. 17 at SJ	1	0	0	0	0	0	0	0	0	1	24:23
Oct. 21 vs. DAL	1	0	0	0	0	0	0	0	2	-3	21:22
Oct. 23 vs. PHX		0	11	11	0	0	0	0	2	-2	22:34
Oct. 25 at CHI		0	0	0	0	0	0	0	2	0	25:39
Oct. 27 @ MIN Oct. 29 at NSH	1	0	0	0	<u>0</u> 4	0	0	0	0	0	25:37 25:07
Oct. 29 at NSn	1	0	0	0	0	0	0	0	0	1	27:50
Nov. 1 at WSH	1	0	1	1	0	0	0	0	0	0	26:48
Nov. 3 at NYR	i	Ŏ	Ö	Ö	Ö	Ö	Ŏ	Ö	Ö	Ĭ	30:59
Nov. 5 at DET	1	0	0	0	0	0	0	0	1	-3	23:56
Nov. 9 vs. NSH	1	1	0	1	0	0	0	0	2	1	22:13
Nov. 11 vs. VAN		0	0	0	0	0	0	0	2	-1	22:05
Nov. 13 vs. MIN		0	1	1	0	0	0	0	4	-1	25:05
Nov. 16 at LA	1	0	0	0	0	0	0	0	0	0	29:53
Nov. 17 vs. LA Nov. 20 vs. DET	1	0	0	0	2	0	0	0	2	-2	24:59 23:26
Nov. 20 vs. DET	1	0	0	0	0	0	0	0	1	-2	27:45
Nov. 25 vs. CHI	i	0	1	1	2	0	0	0	3	-1	28:48
Nov. 27 vs. TOR	i	Ĭ	Ö	i	0	1	Ö	0	5	0	27:09
Nov. 30 vs. MTL	i	Ö	<u> </u>	i	2	Ö	Ŏ	Ö	1	Ö	21:27
Dec. 2 vs. PHI	i	0	Ô	Ō	2	0	Ō	0	2	-1	30:27
Dec. 4 vs. MIN	1	0	0	0	0	0	0	0	0	1	30:48
Dec. 6 vs. LA		0	0	0	0	0	0	0	3	2	29:43
Dec. 8 at STL	1	0	0	0	2	0	0	0	1	1	27:15
Dec. 10 at NSH	1	1	0	1	0	0	0	0	2	1	30:26
Dec. 14 vs. PHX Dec. 16 at CHI	1	0	0	0	0	0	0	0	1 2	-2	21:16 20:44
Dec. 16 at CHI Dec. 17 at WPG	+	0	0	0	0	0	0	0	1	-2 -2	23:28
Dec. 19 at DAL	1	0	0	0	0	0	0	0	0	0	27:23
Dec. 22 at LA	i	Ö	Ö	Ö	Ö	Ö	Ö	Ö	Ö	-2	27:25
Dec. 26 at SJ	1	0	0	0	0	0	0	0	0	1	24:05
Dec. 29 vs. VAN	1	0	0	0	0	0	0	0	1	-1	24:28
Dec. 31 vs. COL	1	0	0	0	0	0	0	0	3	0	23:21
Jan. 4 vs. SJ		0	0	0	0	0	0	0	11	-1	27:19
Jan. 6 vs. NYI	1	0	0	0	2	0	0	0	0	2	25:02
Jan. 8 vs. CBJ Jan. 10 vs. DAL	1	0	2	<u>2</u> 1	12 4	0	0	0	1	2	18:57 23:37
Jan. 10 vs. DAL Jan. 12 at CGY	1	0	0	0	0	0	0	0	0	<u>-1</u>	28:25
Jan. 13 at EDM	1	0	1	1	5	0	0	0	1	1	22:31
Jan. 15 at VAN	i	Ö	Ö	Ö	0	0	Ö	0	3	i	24:53
Jan. 18 vs. PHX	1	2	1	3	0	1	0	1	2	3	25:40
Jan. 21 vs. OTT	1	0	0	0	0	0	0	0	3	1	26:50
Jan. 22 vs. COL	1	0	0	0	0	0	0	0	0	0	29:15
Jan. 24 at DAL		0	0	0	0	0	0	0	4	-1	24:22
Jan. 31 at PHX	1	0	0	0	0	0	0	0	4	0	27:24
Feb. 1 vs. DAL Feb. 3 vs. CBJ	1	0	0	0	0	0	0	0	<u>5</u>	-1 -2	26:28 29:33
Feb. 6 vs. CGY	+	0	0	0	0	0	0	0	2	- <u>-</u> 2	31:30
Feb. 8 vs. CAR	1	0	0	0	0	0	0	0	3	-1	27:33
Feb. 10 at DET	i	0	0	0	0	0	0	0	2	-1	28:33
Feb. 12 at CBJ	<u> </u>	Ö	Ö	Ö	Ö	Ö	Ö	Ö	1	-1	27:51
Feb. 14 at MIN	1	0	0	0	0	0	0	0	1	0	24:07
Feb. 15 at PIT		0	0	0	0	0	0	0	4	1.	24:10
Feb. 17 at NJ	1	0	0	0	0	0	0	0	3	-1	25:42
Feb. 19 at FLA	1	0	0	0	0	0	0	0	2	2	30:33
Feb. 21 at TB Feb. 23 at CAR	1	0	0	0	0	0	0	0	3	0	21:36 26:43
Feb. 26 vs. CHI	1	0	1	1	0	0	0	0	1	1	24:25
Feb. 27 at COL	1	0	0	0	2	0	0	0	2	-2	21:29
Feb. 29 vs. BUF	i	Ö	Ö	Ö	0	Ö	Ö	Ö	4	-1	25:54
Mar. 2 vs. CGY	1	0	1	1	5	0	0	0	3	1	24:34
Mar. 3 at LA	1	0	0	0	0	0	0	0	0	0	22:34
Mar. 5 vs. EDM	1	0	0	0	0	0	0	0	1	0	23:44
Mar. 8 at STL		0	0	0	0	0	0	0	2	0	24:37
Mar. 10 at DAL	1	0	0	0	4	0	0	0	2	-1	25:15
Mar. 12 at COL Mar. 14 vs. DET	1	0	0	1	0	0	0	0	0	<u>-1</u> 1	29:20
Mar. 14 vs. DE I Mar. 16 at LA	1	0	0	0	0	0	0	0	2	-1	22:32 23:43
Mar. 18 vs. NSH	+	0	0	0	0	0	0	0	3	0	21:59
Mar. 19 at SJ	1	1	0	1	0	1	0	0	3	-2	27:02
Mar. 21 vs. STL	i	0	0	Ö	0	0	0	0	1	0	23:03
Mar. 25 vs. BOS	i	Ŏ	Ö	Ö	Ö	Ö	Ŏ	Ö	3	-1	24:10
Mar. 28 vs. SJ	1	0	0	0	0	0	0	0	0	-1	20:27
Mar. 31 at PHX	1	0	0	0	0	0	0	0	2	0	23:39
Apr. 1 vs. EDM	1	0	0	0	0	0	0	0	1	0	23:03
Apr. 5 at VAN	1	0	0	0	0	0	0	0	0	-2	25:15
Apr. 5 at EDM	1	0	0	0	0	0	0	0	0	1	22:08
Apr. 7 at CGY	82	8	0 14	0 22	48	3	0	0	0 139	-3 -14	26:07 2.095:23
Totals	δZ	ŏ	14	22	4ŏ	J	U		139	-14	2.095:23



39 MATT BELESKEY Left Wing

Shoots: Left **Height:** 6-0 **Weight:** 204 **Age:** 23; turns 24 on June 7, 2012 **Born:** June 7, 1988; Windsor, Ontario **Hometown:** Barrie, Ontario **Drafted:** By Anaheim in the fourth round (112th overall) of the 2006 NHL

Entry Draft

2011-12 Statistics Home: 34, 4-5=9, +3 Road: 36, 0-6=6, -5

70, 4-11=15, -2

Total:

SIAIS	GP	G A	Pts	PIM	PPG	SHG	GWG	Shots	Shot%
Season	70	4 11	15	72	0	0	0	75	5.3
Career	167	18 25	43	143	0	0	3	256	7.0
REAL 7	ГІМЕ								
TOI	TOI/Game	Faceoff W-L	FO Win %	Hits	Takeaways	Giveaways	Blocke	ed Shots	+/-
718.33	10.15	11-15	42.3	104	10	10	20		-2

2011-12 Regular Season: Appeared in his third NHL season (fourth overall; appeared in two contests in 2008-09)...collected 4-11=15 points with 72 PIM in 70 games...set career highs in assists, points, PIM and games played...ranked tied for fourth on the club in PIM and tied for seventh in hits (104)...scored three of his four goals in a five-game stretch (3-1=4) from Jan. 18-Feb. 6 and all four in a nine-game span (4-1=5) from Jan. 10-Feb. 6...logged a season-high 17:10 TOI, Feb. 17 @ NJ...established a career high in assists with his eighth of the season, Feb. 8 vs. CGY...recorded a season-best +3 rating, Jan. 31 @ PHX...scored his first goal of the season on Jan. 10 vs. DAL, his first since Jan. 15, 2011 @ PHX...posted a career-high three-game assist streak (0-3=3) from Dec. 2-6, matching his career high for points in consecutive games (third time)...appeared in his 100th career NHL game, Oct. 21 vs. DAL...missed five games due to injury, including Jan. 21-24 (swollen right hand) and Oct. 7-14 (offseason shoulder surgery).

CAREI	ER STATISTI	CS											
				REG	GUI	AR	SEAS	ON	P	LA	YO	FFS	
Season	Team	League	GP	G	Α	P	PIM	+/-	GP	G	A	P	PIM
2004-05	Belleville	OHL	68	10	13	23	118	-13	5	0	0	0	18
2005-06	Belleville	OHL	61	20	20	40	119	0	6	1	2	3	10
2006-07	Belleville	OHL	66	27	41	68	124	+4	15	4	10	14	18
2007-08	Belleville	OHL	62	41	49	90	106	+32	21	12	21	33	23
2008-09	Iowa	AHL	58	11	24	35	58	-7	-	-	-	-	-
	ANAHEIM	NHL	2	0	0	0	0	0	-	-	-	-	-
2009-10	San Antonio	AHL	12	1	4	5	19	+3	-	-	-	-	-
	ANAHEIM	NHL	60	11	7	18	35	-10	-	-	-	-	-
	Toronto	AHL	3	1	1	2	2	+2	-	-	-	-	-
2010-11	ANAHEIM	NHL	35	3	7	10	36	-10	-	-	-	-	-
	Syracuse	AHL	27	11	13	14	24	-3	6	1	0	1	0
2011-12	ANAHEIM	NHL	70	4	11	15	72	-2	-	-	-	-	_
NHL To	tals		167	18	25	43	143	-22	6	1	0	1	0

Goals: 1, four times (last: Feb. 6 vs. CGY)
#Assists: 1, 11 times (last: Mar. 12 @ COL)
Points: 1, 15 times (last: Mar. 12 @ COL; 0-1=1)
#PIM: 7, five times (last: Apr. 7 @ CGY)
TOI: 17:10, Feb. 17 @ NJ
Shots: 3, five times (last: Mar. 21 vs. STL)
#Plus/Minus: +3, Jan. 31 @ PHX
Goal Streak: None
*Assist Streak: Three games, Dec. 2-6 (0-3=3)
#Point Streak: Three games, Dec. 2-6 (0-3=3)

Penalty Shots: None

2011-12 Single Game Highs



39 MATT BELESKEY Left Wing

0	0.5	0	A !	B. lasta	BIM	55		00//0	Objects	, ,	70
Game Oct. 7 at BUF	GP	Goals	Assists	Points	PIM Injured-Recove	PP pring from right	SH shoulder surgery	GWG	Shots	+/-	TOI
Oct. 7 at BUP Oct. 8 vs. NYR							shoulder surgery				
Oct. 14 vs. SJ							shoulder surgery				
Oct. 16 vs. STL	1	0	0	0	4	0	0	0	0	0	4:38
Oct. 17 at SJ	1	0	0	0	5	0	0	0	2	0	2:04
Oct. 21 vs. DAL	1	0	0	0	0	0	0	0	1	0	9:43
Oct. 23 vs. PHX		0	0	0	0	0	0	0	1	-2	11:55
Oct. 25 at CHI Oct. 27 @ MIN	1	0	0	0	0	0	0	0	0	0	3:10
Oct. 27 @ MIN Oct. 29 at NSH	+	0	0	0	5	0	0	0	3	0	7:27 14:39
Oct. 30 at CBJ	i	0	0	0	0	0	0	0	2	-1	16:49
Nov. 1 at WSH	i	Ö	Ö	Ö	5	Ö	0	Ö	0	0	5:26
Nov. 3 at NYR	1	0	0	0	0	0	0	0	0	-1	8:35
Nov. 5 at DET	1	0	0	0	0	0	0	0	1	-2	8:34
Nov. 9 vs. NSH	1	0	0	0	0	0	0	0	2	0	12:47
Nov. 11 vs. VAN		0	0	0	2	0	0	0	0	0	10:08
Nov. 13 vs. MIN	1	0	0	0	0	0	0	0	0	0	9:43 8:34
Nov. 16 at LA Nov. 17 vs. LA	+	0	0	0	0	0	0	0	2	0	7:31
Nov. 20 vs. DET		U	U	U	U	Healthy scrate		U		U	7.01
Nov. 23 at PHX						Healthy scrate					
Nov. 25 vs. CHI	1	0	0	0	0	0	0	0	0	0	4:18
Nov. 27 vs. TOR	1	0	0	0	0	0	0	0	0	1	11:38
Nov. 30 vs. MTL	1	0	0	0	0	0	0	0	1	1	11:31
Dec. 2 vs. PHI		0	1	1	6	0	0	0	2	1	13:13
Dec. 4 vs. MIN	1	0	1	1	0	0	0	0	3	2	16:10
Dec. 6 vs. LA Dec. 8 at STL	1	0	0	0	0	0	0	0	0	-1	10:50 11:07
Dec. 8 at STL Dec. 10 at NSH	1	0	0	0	0	0	0	0	2	0	10:19
Dec. 10 at NSH Dec. 14 vs. PHX	1	0	0	0	0	0	0	0	0	0	10:13
Dec. 14 vs.1117 Dec. 16 at CHI	i	Ö	Ö	Ö	7	Ö	0	Ö	1	-1	12:27
Dec. 17 at WPG	1	Ö	Ö	Ö	0	0	0	Ö	11	-1	6:33
Dec. 19 at DAL	1	0	1	1	0	0	0	0	0	1	13:02
Dec. 22 at LA		0	0	0	7	0	0	0	2	0	11:00
Dec. 26 at SJ		0	1	1	0	0	0	0	2	1	13:39
Dec. 29 vs. VAN	1	0	0	0	2	0	0	0	0	<u>0</u> -1	15:35 9:49
Dec. 31 vs. COL Jan. 4 vs. SJ	1	0	0	0	0	0	0	0	1	-1 -1	8:09
Jan. 6 vs. NYI	i	0	0	0	0	0	0	0	1	0	9:44
Jan. 8 vs. CBJ	i	0	0	0	7	0	0	0	i	0	7:01
Jan. 10 vs. DAL	i	1	Ö	1	0	Ö	0	0	i	1	7:29
Jan. 12 at CGY	1	0	0	0	0	0	0	0	1	0	9:27
Jan. 13 at EDM	1	0	0	0	0	0	0	0	2	0	11:15
Jan. 15 at VAN		0	0	0	0	0	0	0	0	0	5:01
Jan. 18 vs. PHX	1	1	0	1	0	0 ed-Swollen righ	0	0	3	11	8:34
Jan. 21 vs. OTT Jan. 22 vs. COL						ed-Swollen rigi ed-Swollen rigi					
Jan. 24 at DAL						ed-Swollen rigi					
Jan. 31 at PHX	1	1	1	2	0	0	0	0	1	3	10:07
Feb. 1 vs. DAL	1	0	0	0	0	0	0	0	2	-2	13:48
Feb. 3 vs. CBJ	1	0	0	0	0	0	0	0	0	0	5:37
Feb. 6 vs. CGY	1	1	0	1	0	0	0	0	1	1	12:48
Feb. 8 vs. CAR	1	0	1	1	0	0	0	0	1	1	14:03
Feb. 10 at DET Feb. 12 at CBJ	1	0	0	0	0	0	0	0	0	0	12:42 10:43
Feb. 12 at CBJ Feb. 14 at MIN	1	0	0	0	0	0	0	0	3	1	10:43
Feb. 15 at PIT	1	0	1	1	0	0	0	0	2	i	14:15
Feb. 17 at NJ	i	Ö	0	Ö	Ö	0	Ö	Ö	1	Ö	17:10
Feb. 19 at FLA	1	Ö	Ö	Ō	Ō	Ö	Ö	Ō	Ö	Ö	11:27
Feb. 21 at TB		0	0	0	0	0	0	0	2	-2	9:11
Feb. 23 at CAR	1	0	0	0	0	Usalthy sarate	0	0	0	0	7:14
Feb. 26 vs. CHI Feb. 27 at COL						Healthy scrato					
Feb. 27 at COL Feb. 29 vs. BUF	1	0	0	0	7	0	0	0	1 1	0	7:52
Mar. 2 vs. CGY	+	0	0	0	0	0	0	0	2	0	6:27
Mar. 3 at LA	i	0	0	0	5	0	0	0	1	0	10:45
Mar. 5 vs. EDM	i	Ö	Ö	Ö	Ö	Ö	Ö	Ö	i	Ö	9:19
Mar. 8 at STL	1	0	1	Ĭ	0	0	Ö	0	2	Ĭ	11:39
Mar. 10 at DAL	1	0	0	0	0	0	0	0	0	0	11:07
Mar. 12 at COL		0	1	1	0	0	0	0	2	-1	10:30
Mar. 14 vs. DET	1	0	0	0	2	0	0	0	0	0	14:33
Mar. 16 at LA Mar. 18 vs. NSH	1	0	0	0	0	0 Healthy scrato	0 nh	0	1	-1	9:55
Mar. 18 Vs. NSH Mar. 19 at S.I	1	0	0	0	0	nealing scratt	0	0	0	-1	7:45
Mar. 19 at SJ Mar. 21 vs. STL	1	0	0	0	0	0	0	0	3	0	10:07
Mar. 25 vs. BOS	i	0	0	0	0	0	0	0	2	0	12:40
Mar. 28 vs. SJ	1_	Ö	Ö	0	Ö	Ö	0	0	1	Ö	11:15
Mar. 31 at PHX	1	0	0	0	0	0	0	0	ĺ	-1	12:19
Apr. 1 vs. EDM	1	0	0	0	0	0	0	0	0	0	8:46
Apr. 3 at VAN	1	0	0	0	2	0	0	0	1	0	8:54
Apr. 5 at EDM		_	_	_	4	Healthy scrato		_	_ ^	_	44.00
Apr. 7 at CGY	1 70	0 4	0 11	0 15	<u>4</u> 72	0	0 0	0 0	2 75	-2 -2	11:36
Totals	/V	4		10	- (4	U	U	U	/3		718:33



33 JASON BLAKE Left Wing

Shoots: Left Height: 5-10 Weight: 186

Age: 38; turns 39 on Sept. 2, 2012

Born: Sept. 2, 1973; Moorhead, Minn. Hometown: Moorhead, Minn.

Acquired: From Toronto with Vesa Toskala in exchange for J.S. Giguere,

Jan. 31, 2010

Drafted: Not drafted

2011-12	Statistics
Home:	23, 3-3=6, -1
Road:	22, 4-2=6, -3
Total.	45 7 5-12 A

STATS	GP	G	A	Pts	PIM	PPG	SHG	GWG	Shots	Shot%
Season	45	7	5	12	6	2	0	3	109	6.4
Career	871	213	273	486	455	49	9	31	2646	8.0
REAL 7	ГІМЕ									
TOI	TOI/Game	Faceoff	W-L	FO Win $\%$	Hits	Takeaways	Giveaways	Blocke	d Shots	+/-
636:25	14:42	0-1		0.0	41	19	9	17		-4

2011-12 Regular Season: Appeared in his 14th NHL season, his third with Anaheim...was limited to 45 contests, suffering a lacerated tendon above his left wrist in the third game of the season on Oct. 14 vs. SJ...missed 34 consecutive games due to the injury...despite missing almost half of the season, his three GWG ranked tied for fourth on the club (also Bobby Ryan)... scored his seventh goal of the season and his third game-winner in a 4-3 triumph, Mar. 21 vs. STL...missed two games with a foot injury, Jan. 31-Feb. 1...had his second multi-point game of the season (1-1=2), Jan. 18 vs. PHX...scored two goals (second was GWG) and recorded his first three-point game (2-1=3) since Mar. 31, 2010 @ COL (1-4=5, +4), Jan. 15 @ VAN...also had a +3 rating and a career-tying 10 shots...scored the GWG in a 1-0 Ducks shutout, Jan. 13 @ EDM...posted a three-game goal streak, one game shy of his career high, Jan. 13-18 (4-2=6, including two GWG)...collected his first point (assist) of the season, Jan. 6 vs. NYI...returned to action on Jan. 4 vs. SJ after missing 34 games with his wrist injury...after suffering the injury, underwent successful surgery with Dr. David Hay to repair the tendon damage on Oct. 17 at the Kerlan-Jobe Clinic in Los Angeles.

CAREER STATISTICS REGULAR SEASON PLAYOFES													
				REC	GUI	AR S	SEAS	ON		PL.	AY	OFF	5
Season	Team	League	GP	G	Α	P	PIM	+/-	GP	G	Α	P	PIM
1998-99	North Dakota	WCHA	38	28	41	69	49	-	-	-	-	-	-
	Orlando	IHL	5	3	5	8	6	-	13	3	4	7	20
	LOS ANGELES	NHL	1	1	0	1	0	+1	-	-	-	-	-
1999-00	Long Beach	IHL	7	3	6	9	2	-	-	-	-	-	-
	LOS ANGELES	NHL	64	5	18	23	26	+4	3	0	0	0	0
2000-01	Lowell	AHL	2	0	1	1	2	-	-	-	-	-	-
	LOS ANGELES	NHL	17	1	3	4	10	-8	-	-	-	-	-
	NY ISLANDERS	NHL	30	4	8	12	24	-12	-	-	-	-	-
2001-02	NY ISLANDERS	NHL	82	8	10	18	36	-11	7	0	1	1	13
2002-03	NY ISLANDERS	NHL	81	25	30	55	58	+16	5	0	1	1	2
2003-04	NY ISLANDERS	NHL	75	22	25	47	56	+11	4	2	0	2	2
2004-05	Lugano	Swiss	7	2	2	4	4	-	-	-	-	-	-
2005-06	NY ISLANDERS	NHL	76	28	29	57	60	0	-	-	-	-	-
	United States	Olympics	6	0	0	0	2	-	-	-	-	-	-
2006-07	NY ISLANDERS	NHL	82	40	29	69	34	+1	5	1	2	3	2
2007-08	TORONTO	NHL	82	15	37	52	28	-4	-	-	-	-	-
2008-09	TORONTO	NHL	78	25	38	63	40	-2	-	-	-	-	-
2009-10	TORONTO	NHL	56	10	16	26	26	-4	-	-	-	-	-
	ANAHEIM	NHL	26	6	9	15	10	-6	-	-	-	-	-
2010-11	ANAHEIM	NHL	76	16	16	32	41	- 5	6	3	1	4	0
	ANAHEIM	NHL	45	7	5	12	6	-4	-	-	-	-	
NHL To	tals		871	213	273	486	455	-23	30	6	5	11	19
Anaheir	n Totals		147	29	30	59	57	-15	6	3	1	4	0

2011-12 Single Game Highs Goals: 2, Jan. 15 @ VAN Assists: 1, five times (last: Feb. 17 @ NJ) Points: 3, Jan. 15 @ VAN (2-1=3) PIM: 2, three times (last: Feb. 17 @ NJ) TOI: 18:50, Feb. 23 @ CAR #Shots: 10, Jan. 15 @ VAN Plus/Minus: +3, Jan. 15 @ VAN Goal Streak: Three games, Jan. 13-18 (4-2=6) Assist Streak: Two games, two times (last: Jan. 15-18; 3-2=5) Point Streak: Three games, Jan. 13-18 (4-2=6) Penalty Shots: None *career high; #ties career high



33 JASON BLAKE Left Wing

Game	GP	Goals	Assists	Points	PIM	Р		SH	GWG	Shots	+/-	TOI
Oct. 7 at BUF Oct. 8 vs. NYR	1	0	0	0	0			0	0	5 2	-1 0	12:31 17:18
Oct. 14 vs. SJ	i	0	0	0	0			0	0	4	0	13:33
Oct. 16 vs. STL	·	·			Injur	ed-Left w	rist lace	ration		•		
Oct. 17 at SJ						ed-Left w						
Oct. 21 vs. DAL Oct. 23 vs. PHX						ed-Left w ed-Left w						
Oct. 25 vs. PHA Oct. 25 at CHI						ed-Left w						
Oct. 27 at MIN						ed-Left w						
Oct. 29 at NSH						ed-Left w						
Oct. 30 at CBJ Nov. 1 at WSH						ed-Left w ed-Left w						
Nov. 1 at WSH Nov. 3 at NYR						ed-Left w						
Nov. 5 at DET						ed-Left w						
Nov. 9 vs. NSH						ed-Left w						
Nov. 11 vs. VAN Nov. 13 vs. MIN						ed-Left w ed-Left w						
Nov. 16 at LA						ed-Left w						
Nov. 17 vs. LA						ed-Left w						
Nov. 20 vs. DET						ed-Left w						
Nov. 23 at PHX						ed-Left w						
Nov. 25 vs. CHI Nov. 27 vs. TOR						ed-Left w ed-Left w						
Nov. 30 vs. MTL						ed-Left w						
Dec. 2 vs. PHI					Injur	ed-Left w	rist lace	ration				
Dec. 4 vs. MIN						ed-Left w						
Dec. 6 vs. LA Dec. 8 at STL						ed-Left w ed-Left w						
Dec. 8 at STL Dec. 10 at NSH						ed-Left w						
Dec. 14 vs. PHX						ed-Left w						
Dec. 16 at CHI						ed-Left w						
Dec. 17 at WPG						ed-Left w						
Dec. 19 at DAL Dec. 22 at LA						ed-Left w ed-Left w						
Dec. 26 at SJ						ed-Left w						
Dec. 29 vs. VAN						ed-Left w						
Dec. 31 vs. COL		_				ed-Left w		ration		_		
Jan. 4 vs. SJ		0	0	0	0			0	0	0	1	16:55
Jan. 6 vs. NYI Jan. 8 vs. CBJ	1	0	1	1	0			0	0	1	0 -1	13:22 13:25
Jan. 10 vs. DAL	1	0	0	0	0			0	0	1	0	15:02
Jan. 12 at CGY	i	Ŏ	Ö	Ö	Ŏ	Ò		Ö	Ŏ	1	Ö	12:20
Jan. 13 at EDM	1	1	0	1	0			0	1	2	1	12:50
Jan. 15 at VAN	1	2	1	3	0	1		0	1	10	3	13:12
Jan. 18 vs. PHX Jan. 21 vs. OTT	1	0	0	0	0	(0	0	3	-1	12:39 14:48
Jan. 22 vs. COL	1	ő	0	0	0	Ò		0	Ö	3	0	12:20
Jan. 24 at DAL	1	0	0	0	0			0	0	5	-1	17:25
Jan. 31 at PHX						Injured						
Feb. 1 vs. DAL Feb. 3 vs. CBJ	1	0	0	0	0	Injured		0	0	2	0	17:24
Feb. 6 vs. CGY	+	0	0	0	0			0	0	2	-1	12:48
Feb. 8 vs. CAR	i	Ŏ	Ö	Ö	Ő	Ċ		Ö	Ŏ	2	i	15:13
Feb. 10 at DET	1	0	0	0	2	(0	0	2	0	16:13
Feb. 12 at CBJ		1	0	1	0	C		0	0	3	2	16:20
Feb. 14 at MIN Feb. 15 at PIT	1	0	0	0	2	(0	0	2		15:46 15:36
Feb. 17 at NJ	1	0	1	1	2			0	0	2	0	15:41
Feb. 19 at FLA	i	0	Ö	Ö	0	Č)	Ō	0	3	Ō	15:38
Feb. 21 at TB	1	0	0	0	0	(0	0	3	0	15:19
Feb. 23 at CAR	1	0	0	0	0	(0	0	5 1	0	15:39 18:50
Feb. 26 vs. CHI Feb. 27 at COL	1	0	0	0	0	(0	0	2	-1	15:32
Feb. 29 vs. BUF	i	0	0	0	0			0	0	3	0	9:48
Mar. 2 vs. CGY	1	0	0	0	0	()	0	0	2	0	12:26
Mar. 3 at LA	1	0	0	0	0	(0	0	3	0	15:04
Mar. 5 vs. EDM Mar. 8 at STL	1	0	0	0	0	1		0	0	3	-1	13:53 11:43
Mar. 8 at STL	1	0	0	0	0			0	0	1	0	14:29
Mar. 12 at COL	i	Ö	Ö	Ö	Ö	Č		0	Ö	1	-1	9:25
Mar. 14 vs. DET	1	0	0	0	0	()	0	0	2	0	13:03
Mar. 16 at LA		0	0	0	0		(0	0	1	-1	8:28
Mar. 18 vs. NSH Mar. 19 at SJ	1	0	0	0	0	Healthy		0	0	1	0	11:37
Mar. 19 at SJ Mar. 21 vs. STL	1	1 1	0	T 1	0	nealing (0	1	4	1	14:40
Mar. 25 vs. BOS	1	0	0	0	0			0	0	2	-1	12:47
Mar. 28 vs. SJ	1	0	0	0	0	()	0	0	1	0	11:39
Mar. 31 at PHX	1	0	0	0	0	(0	0	1	-1	13:40
Apr. 1 vs. EDM Apr. 3 at VAN				. ^	· ^			. ^	0	3	0	13:49
	1	0	0	0	0	(0				
	1 1 1	0	0	0	0	()	0	0	2	-1	12:14
Apr. 5 at EDM Apr. 7 at CGY	1	0)					



2011-12 Statistics Home: 23, 3-4=7, -2 Road: 27, 2-9=11, +3 Total: 50, 5-13=18, +1

63 NICK BONINO

Center

Shoots: Left Height: 6-1 Weight: 186 Age: 24; turns 25 on Apr. 20, 2013 Born: Apr. 20, 1988; Hartford, Conn. Hometown: Hartford, Conn.

Acquired: From San Jose with Timo Pielmeier in exchange for Kent Huskins and Travis Moen, Mar. 4, 2009

Drafted: By San Jose in the sixth round (173rd overall) of the 2007 NHL Entry Draft

STATS	GP	G	A	Pts	PIM	PPG	SHG	GWG	Shots	Shot%
Season	50	5	13	18	8	0	0	0	63	7.9
Career	85	6	14	20	18	1	0	0	100	6.0
REAL 7	ГІМЕ									
TOI	TOI/Game	Faceoff	f W-L	FO Win $\%$	Hits	Takeaways	Giveaways	Blocke	d Shots	+/-
623:51	12:28	195-259	9	43.0	18	28	9	39		+1

2011-12 Regular Season: Appeared in his third NHL season with Anaheim, collecting 5-13=18 points with a +1 rating and 8 PIM in 50 games...set career highs in goals, assists, points, PIM and games played...ranked third on the club in faceoff wins (195) and faceoff attempts (454), and fourth among Anaheim forwards in blocked shots (39)...recorded 1-5=6 points with a +3 rating in his last nine contests, Mar. 19-Apr. 7...set career highs in points (0-3=3) and plus/minus (+3), Mar. 19 @ SJ...logged a career-high 16:17 TOI, Feb. 27 @ COL...notched his first career multi-point game with two assists (0-2=2), Jan. 18 vs. PHX... netted his first goal of the season and second of his NHL career, Dec. 19 @ DAL...was originally recalled from Syracuse (AHL) on Oct. 31 and made his Anaheim season debut, Nov. 1 @ WSH...was later reassigned to Syracuse on Nov. 16, recalled by Anaheim on Dec. 6, reassigned on Dec. 9, and recalled for a final time on Dec. 16...missed seven games due to injury, including two with a lower body injury (Mar. 10-12) and five with a hyperextended knee (Nov. 3-13)...began the season at Syracuse, scoring 6-16=22 points with two PIM in 19 games...had 1-8=9 points in his first four games with Syracuse, including an AHL career-best four assists in a 6-2 victory on Oct. 15 vs. Adirondack.

CAREER STATISTICS														
			REG	GUI	AR	SEAS	ON		PL	AY	OFF	S		
Season Team	League	GP	G	A	P	PIM	+/-	GP	G	Α	P	PIM		
2007-08 Boston Univ.	Hockey East	39	16	13	29	10	-	-	-	-	-	-		
2008-09 Boston Univ.	Hockey East	44	18	32	50	30	-	-	-	-	-	-		
2009-10 Boston Univ.	Hockey East	33	11	27	38	12	-	-	-	-	-	-		
ANAHEIM	NHL	9	1	1	2	6	0	-	-	-	-	-		
2010-11 Syracuse	AHL	50	12	33	45	32	+10	-	-	-	-	-		
ANAHEIM	NHL	26	0	0	0	4	-3	4	0	0	0	2		
2011-12 Syracuse	AHL	19	6	16	22	2	0	-	-	-	-	-		
ANAHEIM	NHL	50	5	13	18	8	+1	-	-	-	-	_		
NHL Totals	85	6	14	20	18	-2	4	0	0	0	2			

#Goals: 1, five times (last: Mar. 21 vs. STL)

*Assists: 3, Mar. 19 @ SJ

*Points: 3, Mar. 19 @ SJ

PIM: 2, four times (last: Apr. 1 vs. EDM)

*TOI: 16:17, Feb. 27 vs. COL

Shots: 4, two times (last: Mar. 31 @ PHX)

Plus/Minus: +3, two times (last: Mar. 19 @ SJ)

Goal Streak: None

Assist Streak: Two games, Feb. 23-26 (0-2=2)

Point Streak: Two games, four times (last: Mar. 19-21; 1-3=4)

Penalty Shots: None


*career high; #ties career high

2011-12 Single Game Highs



63 NICK BONINO Center

Game	GP	Goals	Assists	Points	PIM	PP	SH	GWG	Shots	+/-	TOI
Oct. 7 at BUF						Minors					
Oct. 8 vs. NYR Oct. 14 vs. SJ						Minors Minors					
Oct. 16 vs. STL						Minors					
Oct. 17 at SJ						Minors					
Oct. 21 vs. DAL						Minors					
Oct. 23 vs. PHX Oct. 25 at CHI						Minors Minors					
Oct. 27 at MIN						Minors					
Oct. 29 at NSH						Minors					
Oct. 30 at CBJ					0	Minors					44.40
Nov. 1 at WSH Nov. 3 at NYR	1	0	0	0	0 Inii	red-Hyperexten	0 Ided	0	2	-2	11:49
Nov. 5 at DET						red-Hyperexten					
Nov. 9 vs. NSH						<u>ired-Hyperexten</u>					
Nov. 11 vs. VAN Nov. 13 vs. MIN						ıred-Hyperexten ıred-Hyperexten					
Nov. 13 vs. Milh					Ш	Minors	iueu				
Nov. 17 vs. LA						Minors					
Nov. 20 vs. DET						Minors					
Nov. 23 at PHX Nov. 25 vs. CHI						Minors Minors					
Nov. 25 vs. Chi Nov. 27 vs. TOR						Minors					
Nov. 30 vs. MTL						Minors					
Dec. 2 vs. PHI						Minors					
Dec. 4 vs. MIN Dec. 6 vs. LA						Minors Minors					
Dec. 6 Vs. LA Dec. 8 at STL	1	0	0	0	0	0	0	0	1 1	-1	12:27
Dec. 10 at NSH			· ·	•	•	Minors			•		
Dec. 14 vs. PHX						Minors					
Dec. 16 at CHI Dec. 17 at WPG	1	0	0	0	0	Minors 0	0	0	0	0	11:29
Dec. 17 at WFG	i	1	0	1	0	0	0	0	2	1	13:06
Dec. 22 at LA	i	0	Ö	0	Ö	Ö	Ŏ	Ö	0	0	16:08
Dec. 26 at SJ		Ō	1	1	0	0	0	0	1	1	15:41
Dec. 29 vs. VAN Dec. 31 vs. COL	1	0	0	0	0	0	0	0	4 0	- <u>2</u>	15:06 7:06
Jan. 4 vs. SJ	+	0	0	0	0	0	0	0	2	-1	12:29
Jan. 6 vs. NYI	i	Ö	Ö	Ö	Ö	0	0	Ö	0	-1	9:52
Jan. 8 vs. CBJ						Healthy Scratch					
Jan. 10 vs. DAL Jan. 12 at CGY	1	0	0	0	0	0	0	0	2	0	14:35 8:59
Jan. 12 at CG1 Jan. 13 at EDM	1	0	0	0	0	0	0	0	2	0	10:19
Jan. 15 at VAN	i	1	Ö	Ĭ	2	Ö	Ö	Ö	3	2	14:06
Jan. 18 vs. PHX	1	0	2	2	0	0	0	0	1	11	12:33
Jan. 21 vs. OTT Jan. 22 vs. COL	1	0	0	0	0	0	0	0	0	-1 0	12:43 11:25
Jan. 24 at DAL	i	0	0	0	0	0	0	0	1	-1	15:42
Jan. 31 at PHX	1	0	2	2	Ō	0	0	0	2	3	11:00
Feb. 1 vs. DAL		0	0	0	0	0	0	0	1	-1	13:43
Feb. 3 vs. CBJ Feb. 6 vs. CGY	1	0	0	0	0	0	0	0	3	0	15:51 12:49
Feb. 8 vs. CAR	1	1	0	1	0	0	0	0	2	1	15:24
Feb. 10 at DET	1	Ö	Ō	Ö	0	0	0	0	1	-1	12:04
Feb. 12 at CBJ	1	0	0	0	0	0	0	0	0	0	11:50
Feb. 14 at MIN Feb. 15 at PIT	1	0	0	0	0	0	0	0	1	0	10:55 13:42
Feb. 17 at NJ	<u>i</u>	0	1	1	0	0	0	0	3	0	14:58
Feb. 19 at FLA	1	0	0	0	0	0	0	0	0	0	12:45
Feb. 21 at TB Feb. 23 at CAR	1	0	0 1	0 1	0	0	0	0	1 2	- <u>2</u>	10:48 12:08
Feb. 23 at CAR Feb. 26 vs. CHI	1	0	1	1	0	0	0	0	1	1	15:08
Feb. 27 at COL	i	0	Ö	Ö	0	0	0	0	Ö	-1	16:17
Feb. 29 vs. BUF	1	0	0	0	0	0	0	0	3	0	13:28
Mar. 2 vs. CGY Mar. 3 at LA	1	0	0	0	<u>0</u> 2	0	0	0	1 2	0	7:24 12:00
Mar. 3 at LA Mar. 5 vs. EDM	1	0	0	0	0	0	0	0	0	0	9:57
Mar. 8 at STL	1	0	0	0	0	0	0	0	0	0	4:14
Mar. 10 at DAL					lı .	njured-Lower Bo					
Mar. 12 at COL	1	0	0	0	0 Ir	njured-Lower Bo		۸	2	0	10.40
Mar. 14 vs. DET Mar. 16 at LA	1	0	0	0	0	0	0	0	0	-1	13:40 8:56
Mar. 18 vs. NSH	i	0	0	0	0	0	0	0	2	0	12:35
Mar. 19 at SJ	i	0	3	3	0	0	0	0	2	3	13:02
Mar. 21 vs. STL	1	0	0	0	0	0	0	0	1	0	13:06
Mar. 25 vs. BOS Mar. 28 vs. SJ	1	0	0	1	0	0	0	0	0	0	10:22 12:00
Mar. 28 vs. SJ Mar. 31 at PHX	1	0	0	0	2	0	0	0	4	0	14:35
Apr. 1 vs. EDM	1	0	0	0	2	0	0	0	1	0	13:55
Apr. 3 at VAN	1	0	0	0	0	0	0	0	2	-1	13:06
Apr. 5 at EDM	1	0	1	1	0	0	0	0	0	1	13:31
Apr. 7 at CGY Totals	1 50	5	0 13	0 18	0 8	0 0	0 0	0	63	-1 1	11:20 623:51
IVIAIS	JU		10	10	U				JJ		UE0.01



Defenseman

Shoots: Right **Height:** 6-1 **Weight:** 203 **Age:** 31; turns 32 on Oct. 3, 2012

ELDON BROO

Born: Oct. 3, 1980; Lanigan, Saskatchewan Hometown: Lanigan, Saskatchewan **Acquired:** From New Jersey in exchange for David McIntyre, Feb. 3, 2009

Drafted: Not drafted

2011-12 Statistics Home: 41, 1-8=9, +11 Road: 39, 2-3=5, 0

80, 3-11=14, +11

Total:

R	Ē.	Ā	L	ΤI	M	Œ	
•		•	_		T 4 7		

STATS	GP	G	Α	Pts	PIM	PPG	SHG	GWG	Shots	Shot%
Season	80	3	11	14	72	0	0	1	49	6.1
Career	277	4	32	36	400	0	0	1	214	1.9
REAL	TIME									
TOI	TOIC		CC TAT T	TO TATE OF	TT**	on 1	~ :	D1 1	1.01 4	. 1

TOI/Game Faceoff W-L FO Win % Hits TOI Takeaways Giveaways Blocked Shots +/-1248:26 15:36 120

2011-12 Regular Season: Appeared in his sixth NHL season, his fourth with Anaheim...scored 3-11=14 points with a +11 rating and 72 PIM in 80 games...set career highs in goals, assists, points, plus/minus and games played...led the team in plus/ minus and ranked third in blocked shots (110)...among team defensemen, ranked first in PIM and tied for third in appearances...ranks sixth among Ducks defensemen all-time in PIM (300) and ninth in plus/minus (+16)...10 of his 14 points and all three goals came in the final two months of the season (3-7=10), Feb 1-Apr. 7...logged a season-high 24:23 TOI in the club's penultimate game of 2011-12, Apr. 5 @ EDM...set a career best in assists with his 10th of the season, Mar. 18 vs. NSH...appeared in his 200th game as a Duck, Mar. 5 vs. EDM...scored his first career game-winning goal in a 3-1 victory, Feb. 26 vs. CHI...his game-winner represented his second goal and 10th point of the season, establishing career highs...his game-tying goal on Feb. 17 @ NJ was his first since Mar. 21, 2009 @ EDM, a span of 167 games...appeared in his 200th NHL game, Oct. 14 vs. SJ.

CAREER STATISTICS REGULAR SEASON PLAYOFFS													
			REG	GUI	LAR	SEAS	ON		PL	AY	OFF	S	
Season Team	League	GP	G	Α	P	PIM	+/-	GP	G	Α	P	PIM	
2001-02 Mississippi	ECHL	62	8	21	29	137	-	10	1	4	5	26	
Grand Rapids	AHL	6	0	1	1	24	-	-	-	-	-	-	
2002-03 Grand Rapids	AHL	69	2	11	13	136	-	15	1	3	4	28	
2003-04 Cincinnati	AHL	74	2	9	11	216	-	9	0	2	2	20	
2004-05 Cincinnati	AHL	60	1	11	12	181	-	11	0	0	0	40	
2005-06 Milwaukee	AHL	73	9	26	35	232	-	21	1	8	9	49	
2006-07 Milwaukee	AHL	78	15	38	53	176	-	4	0	0	0	6	
NASHVILLE	NHL	3	0	1	1	12	0	-	-	-	-	-	
2007-08 Lowell	AHL	1	0	0	0	5	-	-	-	-	-	-	
NEW JERSEY	NHL	44	0	8	8	63	0	-	-	-	-	-	
2008-09 NEW JERSEY	NHL	15	0	0	0	25	+1	-	-	-	-	-	
ANAHEIM	NHL	29	1	3	4	51	+3	13	0	0	0	18	
2009-10 ANAHEIM	NHL	66	0	9	9	114	+10	-	-	-	-	-	
2010-11 ANAHEIM	NHL	40	0	0	0	63	-8	4	0	0	0	14	
2011-12 ANAHEIM	NHL	80	3	11	14	72	+11	_	-	-	-	-	
NHL Totals		277	4	32	36	400	+17	17	0	0	0	32	
Anaheim Totals	Anaheim Totals						+16	17	0	0	0	32	

2011-12 Single Game Highs

#Goals: 1, three times (last: Mar. 3 @ LA)

Assists: 1, 11 times (last: Mar. 21 vs. STL)

Points: 1, 14 times (last: Mar. 21 vs. STL)

PIM: 10, Oct. 30 @ CBJ

TOI: 24:23, Apr. 5 @ EDM

Shots: 3, two times (last: Apr. 1 vs. EDM)

#Plus/Minus: +2, five times (last: Mar. 14 vs. DET)

Goal Streak: None

Assist Streak: Two games, Feb. 6-8 (0-2=2)

Point Streak: Two games, two times (last: Feb. 15-17;


1-1=2)

Penalty Shots: None

*career high; #ties career high

21 SHELDON BROOKBANK Defenseman

Game	GP	Goals	Assists	Points	PIM	PP	SH	GWG	Shots	+/-	TOI
Oct. 7 at BUF	1	0	0	0	0	0	0	0	0	1	14:02
Oct. 8 vs. NYR	1	0	0	0	0	0	0	0	0	1	13:07
Oct. 14 vs. SJ	1	0	0	0	2	0	0	0	2	1	16:18
Oct. 16 vs. STL	1	0	1	1	0	0	0	0	0	1	12:23
Oct. 17 at SJ	1	0	0	0	0	0	0	0	0	0	16:02
Oct. 21 vs. DAL	1	0	0	0	0	0	0	0	0	0	11:53
Oct. 23 vs. PHX	1	0	0	0	0	0	0	0	0	0	7:52
Oct. 25 at CHI	l l	0	0	0	5	Healthy Scratch	0	0		0	8:56
Oct. 27 at MIN Oct. 29 at NSH	- 1	0	0	0	4	· · ·	0	0	1	I -1	14:10
Oct. 30 at CBJ	1	0	0	0	10	0	0	0	0	0	7:16
Nov. 1 at WSH	1	0	0	0	0	0	0	0	0	-2	11:46
Nov. 3 at NYR	1	0	0	0	2	0	0	0	0	0	10:23
Nov. 5 at NTH	l l	U	U	U		Healthy Scratch		U	U		10.23
Nov. 9 vs. NSH	1	0	0	0	0	n Calling Corator	0	0	1	0	11:22
Nov. 11 vs. VAN	1	0	0	0	0	0	0	0	0	-1	14:56
Nov. 13 vs. MIN	1	0	0	Ö	0	0	ő	ő	0	0	11:46
Nov. 16 at LA	i	0	Ö	Ö	0	0	ő	ő	0	0	14:40
Nov. 17 vs. LA	1	Ŏ	Ö	Ö	5	Ŏ	Ŏ	Ŏ	Ŏ	1	13:09
Nov. 20 vs. DET	1	Ö	Ö	Ö	0	Ö	Ö	Ö	Ĭ	Ö	15:38
Nov. 23 at PHX	i	Ö	Ö	Ö	2	Ö	Ö	Ö	Ö	Ö	15:42
Nov. 25 vs. CHI	1	ŏ	Ö	Ö	0	ő	ő	ő	ő	Ö	12:55
Nov. 27 vs. TOR	1	Ö	Ö	Ö	Ö	Ö	Ö	Ö	Ö	Ö	17:14
Nov. 30 vs. MTL	1	Ö	0	0	2	Ö	Ő	Ö	Ö	2	14:02
Dec. 2 vs. PHI	i	Ö	Ö	Ö	0	Ŏ	Ŏ	Ö	Ŏ	0	17:02
Dec. 4 vs. MIN	i	Ö	Ö	Ö	Ö	Ŏ	Ŏ	Ö	2	Ö	15:10
Dec. 6 vs. LA	i	Ö	Ö	Ö	Ö	Ŏ	Ŏ	Ö	2	-1	18:32
Dec. 8 at STL	1	0	0	0	0	0	0	0	0	-1	16:37
Dec. 10 at NSH	1	0	0	0	0	0	0	0	0	0	16:42
Dec. 14 vs. PHX	1	0	0	0	0	0	0	0	0	0	15:11
Dec. 16 at CHI	1	0	0	0	5	0	0	0	0	-1	15:12
Dec. 17 at WPG	1	0	1	1	0	0	0	0	1	0	15:19
Dec. 19 at DAL	1	0	0	0	0	0	0	0	1	-1	13:53
Dec. 22 at LA	1	0	0	0	0	0	0	0	2	0	13:17
Dec. 26 at SJ	1	0	0	0	0	0	0	0	0	1	16:09
Dec. 29 vs. VAN	1	0	0	0	0	0	0	0	0	1	13:51
Dec. 31 vs. COL	1	0	0	0	0	0	0	0	0	0	16:51
Jan. 4 vs. SJ	1	0	0	0	0	0	0	0	1	-1	14:57
Jan. 6 vs. NYI	1	0	0	0	2	0	0	0	0	0	13:06
Jan. 8 vs. CBJ	1	0	0	0	5	0	0	0	0	0	13:45
Jan. 10 vs. DAL	1	0	0	0	2	0	0	0	0	1	17:38
Jan. 12 at CGY	1	0	0	0	0	0	0	0	2	0	15:25
Jan. 13 at EDM	1	0	1	1	0	0	0	0	0	1	17:24
Jan. 15 at VAN	1	0	0	0	0	0	0	0	0	1	16:30
Jan. 18 vs. PHX	1	0	1	1	0	0	0	0	0	<u> </u>	18:46
Jan. 21 vs. OTT	1	0	0	0	0	0	0	0	1	-1	16:50
Jan. 22 vs. COL	1	0	0	0	0	0	0	0	1	2	18:45
Jan. 24 at DAL	1	0	0	0	0	0	0	0	0	0	13:30
Jan. 31 at PHX	1	0	0	0	0	0	0	0	2	1	15:20
Feb. 1 vs. DAL Feb. 3 vs. CBJ	1	0	0	0	0 2	0	0	0	0	0	15:05
Feb. 6 vs. CGY	1	0	1	1	0	0	0	0	2	1	13:39 17:49
Feb. 8 vs. CAR	1	0	+	+	0	0	0	0	1	0	17:32
Feb. 10 at DET	1	0	0	0	0	0	0	0	1	1	19:12
Feb. 10 at DE1	1	0	0	0	2	0	0	0	3	0	19:50
Feb. 12 at GBJ	1	0	0	0	2	0	0	0	1	0	14:31
Feb. 15 at PIT	1	0	1	1	0	0	0	0	0	0	17:11
Feb. 17 at NJ	i	1	0	i	0	0	0	0	ž	ĭ	17:04
Feb. 19 at FLA	1	Ö	Ö	0	0	ő	ő	ő	1	Ö	15:01
Feb. 21 at TB	1	ő	Ö	Ö	0	ő	ő	ő	Ö	Ö	16:46
Feb. 23 at CAR	1	Ö	Ö	0	Ö	Ö	Ö	Ö	Ö	Ö	14:03
Feb. 26 vs. CHI	1	1	0	1	0	Ö	0	1	2	1	15:24
Feb. 27 at COL	1	0	0	0	0	0	0	0	0	-1	15:19
Feb. 29 vs. BUF	1	0	0	0	7	0	0	0	0	-1	15:26
Mar. 2 vs. CGY	1	0	0	0	0	0	0	0	1	1	15:50
Mar. 3 at LA	1	1	0	1	0	0	0	0	1	2	16:00
Mar. 5 vs. EDM	1	Ö	0	0	0	0	0	0	Ö	2	16:17
Mar. 8 at STL	1	0	0	0	0	0	0	0	1	-1	15:32
Mar. 10 at DAL	1	0	0	0	2	0	0	0	1	0	14:09
Mar. 12 at COL	1	0	0	0	0	0	0	0	0	-1	18:41
Mar. 14 vs. DET	1	0	1	1	0	0	0	0	2	2	20:53
Mar. 16 at LA	1	0	0	0	2	0	0	0	0	-2	18:03
Mar. 18 vs. NSH	1	0	1	1	0	0	0	0	1	0	19:55
Mar. 19 at SJ	1	0	0	0	0	0	0	0	1	0	18:56
Mar. 21 vs. STL	1	0	1	1	0	0	0	0	0	-1	17:14
Mar. 25 vs. BOS	1	0	0	0	0	0	0	0	0	0	16:02
Mar. 28 vs. SJ	1	0	0	0	0	0	0	0	0	1	20:24
Mar. 31 at PHX	1	0	0	0	0	0	0	0	1	0	14:47
Apr. 1 vs. EDM	1	0	0	0	5	0	0	0	3	0	15:06
Apr. 3 at VAN	1	0	0	0	2	0	0	0	0	1	17:42
Apr. 5 at EDM	1	0	0	0	0	0	0	0	1	0	24:23
	1 1 80	0 0 3	0 0 11	0 0 14	0 2 72	0 0 0	0 0	0	1 1 49	0 -1 11	24:23 23:29 1.248:26



2011-12 StatisticsHome: 41, 8-7=15, -7 Road: 41, 5-6=11, +3 **Total:** 82, 13-13=26, -4

7 ANDREW COGLIANO Center

Shoots: Left **Height:** 5-10 **Weight:** 180 **Age:** 24; turns 25 on June 14, 2012 **Born:** June 14, 1987; Toronto, Ontario **Hometown:** Woodbridge, Ontario **Acquired:** From Edmonton in exchange for a second-round selection in the 2013 NHL Entry Draft, July 12, 2011

Drafted: By Edmonton in the first round (25th overall) of the 2005 NHL Entry Draft

STATS	GP	\mathbf{G}	A	Pts	PIM	PPG	SHG	GWG	Shots	Shot%
Season	82	13	13	26	15	2	0	2	115	11.3
Career	410	70 1	102	172	152	8	3	15	597	11.7
REAL 7	ГІМЕ									
TOI	TOI/Game	Faceoff V	W-L 1	FO Win %	Hits	Takeaways	Giveaways	Blocke	d Shots	+/-
1205:53	14:42	162-224	4	42.0	88	32	32	43		-4

2011-12 Regular Season: Appeared in his fifth NHL season, his first with Anaheim...extended his "Iron Man" streak to 410 consecutive games since making his NHL debut on Oct. 3, 2007 with Edmonton...completed the 2011-12 season ranked tied for third on the NHL's active "Iron Man" list with CGY's Jarome Iginla, trailing only CGY's Jay Bouwmeester at 588 and VAN's Henrik Sedin at 581...had his highest goal-output (13) since the 2008-09 season (18)...scored his first career hat trick along with a career-tying +3 rating on Jan. 31 @ PHX, marking the club's first hat trick since Feb. 5, 2011 @ COL (Corey Perry)...scored all three goals in a span of 6:51 of the second period, representing the second-fastest hat trick scored in club history (Bobby Ryan's hat trick was scored in 2:21 on Jan. 8, 2009 @ LA)...marked the fourth time in club history a Ducks player scored three goals in a single period (Teemu Selanne, twice: Nov. 10, 1997 (third period) and Feb. 1, 2001 (first); Vinny Prospal, Jan. 23, 2004 vs. MIN (third))...had four multiple-point games (two multi-goal, one multi-assist) and two-game winners on the season: Dec. 26 @ SJ (3-2) and Jan. 31 @ PHX (4-1)...was one of six Anaheim players to appear in all 82 contests...scored his 13th goal of the season on Apr. 5 @ EDM, marking his highest goal total since 2008-09...appeared in his 400th NHL game, Mar. 16 vs. LA... recorded his 100th career assist on Sheldon Brookbank's game-tying goal, Feb. 17 @ NJ...registered his first multi-assist game (0-2=2) since Apr. 2, 2011 w/EDM @ VAN, Jan. 18 vs. PHX...posted a season-high four-game point streak (3-2=5), Nov. 17-25...notched his third career multi-goal game (2-0=2), Nov. 17 vs. LA...scored his first PPG of the season as part of a two-point night (1-1=2), Nov. 11 vs. VAN...marked his first multi-point game since Apr. 2, 2011 w/EDM @ VAN (0-2=2)...collected his first assist and second point as a Duck, Oct. 25 @ CHI...earned his first goal as a Duck in Anaheim's 2-1 SO win, Oct. 8 vs. NYR (Stockholm)...made his Anaheim debut at the 2011 NHL Premiere in Helsinki, Oct. 7 @ BUF.

CAREER STATISTICS													
			RE	GUI	AR S	SEAS	ON		PL	AY	OFF	S	
Season Team	League	GP	G	A	P	PIM	+/-	GP	G	Α	P	PIM	
2005-06 U. of Michigan	CCHA	39	12	16	28	38	-	-	-	-	-	-	
2006-07 U. of Michigan	CCHA	38	24	26	50	12	-	-	-	-	-	-	
2007-08 EDMONTON	NHL	82	18	27	45	20	+1	-	-	-	-	-	
2008-09 EDMONTON	NHL	82	18	20	38	22	-6	-	-	-	-	-	
2009-10 EDMONTON	NHL	82	10	18	28	31	-5	-	-	-	-	-	
2010-11 EDMONTON	NHL	82	11	24	35	64	-12	-	-	-	-	-	
2011-12 ANAHEIM	NHL	82	13	13	26	15	-4	-	-	-	-		
NHL Totals		410	70	102	2172	152	-26	-	-	-	-	-	
Anaheim Totals		82	13	13	26	15	-4	-	-	-	-	-	


2011-12 Single Game Highs
*Goals: 3, Jan. 31 @ PHX
Assists: 2, Jan. 18 vs. PHX
#Points: 3, Jan. 31 @ PHX (3-0=3)
PIM: 5, Oct. 30 vs. CBJ
TOI: 19:19, Nov. 3 vs. NYR
#Shots: 6, Jan. 31 @ PHX
#Plus/Minus: +3, Jan. 31 @ PHX
Goal Streak: None
Assist Streak: Two games, two times (last: Jan. 15-18; 0-3=3)
Point Streak: Four games, Nov. 17-25 (3-2=5)
Penalty Shots: None
*career high; #ties career high



7 ANDREW COGLIANO

Center

Game	GP	Goals	Assists	Points	PIM	PP	SH	GWG	Shots	+/-	TOI
Oct. 7 at BUF	1	0	0	0	2	0	0	0	2	-1	10:32
Oct. 8 vs. NYR	i	i i	Ö	Ĭ	2	Ö	Ö	0	4	0	11:30
Oct. 14 vs. SJ	1	0	0	0	0	0	0	0	0	0	14:06
Oct. 16 vs. STL	1	0	0	0	0	0	0	0	2	2	13:43
Oct. 17 at SJ	1	0	0	0	0	0	0	0	0	1	15:55
Oct. 21 vs. DAL	1	0	0	0	0	0	0	0	1	-1	12:50
Oct. 23 vs. PHX	1	0	0	0	0	0	0	0	1	0	8:01
Oct. 25 at CHI	1	0	1	1	0	0	0	0	1	1	13:36
Oct. 27 at MIN	1	0	0	0	0	0	0	0	1	0	15:08
Oct. 29 at NSH	1	0	0	0	0	0	0	0	0	0	13:14
Oct. 30 at CBJ	1	0	0	0	5	0	0	0	2	0	14:21
Nov. 1 at WSH	1	0	0	0	0	0	0	0	2	2	18:05
Nov. 3 at NYR	1	0	0	0	0	0	0	0	3	0	19:19
Nov. 5 at DET	1	0	0	0	0	0	0	0	1	0	17:16
Nov. 9 vs. NSH	1	0	0	0	0	0	0	0	0	-3	14:32
Nov. 11 vs. VAN	1	1	1	2	0	1	0	0	2	1	15:31
Nov. 13 vs. MIN	1	0	0	0	0	0	0	0	0	-1	15:04
Nov. 16 at LA	1	0	0	0	0	0	0	0	2	0	17:49
Nov. 17 vs. LA	1	2	0	2	0	0	0	0	3	1	14:15
Nov. 20 vs. DET	1	0	1	1	0	0	0	0	2	1	11:58
Nov. 23 at PHX	1	0	1	1	0	0	0	0	1	1	13:13
Nov. 25 vs. CHI	1	1	0	1	0	0	0	0	1	1	15:15
Nov. 27 vs. TOR	1	0	0	0	2	0	0	0	11	-2	11:49
Nov. 30 vs. MTL	1	0	0	0	0	0	0	0	1	-1	11:50
Dec. 2 vs. PHI	1	1	0	1	0	1	0	0	1	0	13:10
Dec. 4 vs. MIN	1 1	0	0	0	0	0	0	0	0	-3	12:02
Dec. 6 vs. LA	1	0	0	0	0	0	0	0	2	-2	15:37
Dec. 8 at STL	1	0	0	0	0	0	0	0	1	-2	15:50
Dec. 10 at NSH	1	0	0	0	0	0	0	0	1	0	15:32
Dec. 14 vs. PHX	1	0	0	0	0	0	0	0	0	1	15:37
Dec. 16 at CHI Dec. 17 at WPG		0	0	0	0	0	0	0	0	-1	17:24 17:42
	<u> </u>										
Dec. 19 at DAL	1	0	0	0	0	0	0	0	0	-1	17:06
Dec. 22 at LA	1	0	0	1	0	0	0	1	1	1	16:49
Dec. 26 at SJ	+		0		0	0	0				16:33
Dec. 29 vs. VAN	+	0	0	0	0	0	0	0	<u>2</u> 3	0	14:30
Dec. 31 vs. COL	+ +		0	1	2		-	_	- ĭ	-1 0	14:44
Jan. 4 vs. SJ Jan. 6 vs. NYI	1	0	0	0	0	0	0	0	0	-1	12:49 15:04
Jan. 8 vs. CBJ	+	1	0	1	0	0	0	0	1	-1 -2	15:10
Jan. 10 vs. DAL	+	0	1	1	0	0	0	0	3	<u>-2</u> 1	16:41
Jan. 12 at CGY	+	0	0	0	0	0	0	0	2	0	14:42
Jan. 13 at EDM	1	0	0	0	0	0	0	0	2	0	15:07
Jan. 15 at VAN	+	0	1	1	0	0	0	0	1	2	13:28
Jan. 18 vs. PHX	1	Ö	2	2	0	0	0	0	Ó	1	16:56
Jan. 21 vs. OTT	1	0	0	0	0	0	0	0	1	-1	13:55
Jan. 22 vs. COL	i	Ö	Ő	0	Ö	0	0	Ö	2	0	13:05
Jan. 24 at DAL	i	0	Ö	0	Ö	0	0	Ö	1	-1	14:59
Jan. 31 at PHX	i	3	ő	3	Ö	Ö	0	1	6	3	12:46
Feb. 1 vs. DAL	i	0	Ö	0	Ö	0	0	0	1	0	15:49
Feb. 3 vs. CBJ	i	Ö	Ő	0	Ö	Ö	Ö	Ö	i	Ö	15:53
Feb. 6 vs. CGY	i	Ö	Ö	0	Ö	Ö	0	Ö	2	Ö	18:03
Feb. 8 vs. CAR	1	0	1	i	0	0	0	0	1	1	18:28
Feb. 10 at DET	1	0	0	0	0	0	0	0	2	-1	17:14
Feb. 12 at CBJ	i	Ö	Ŏ	Ö	Ö	Ö	Ö	Ö	3	Ö	15:50
Feb. 14 at MIN	1	Ö	Ö	Ö	Ö	Ö	Ö	Ö	Ö	i i	14:05
Feb. 15 at PIT	1	0	Ö	0	Ö	Ö	Ö	0	3	0	12:32
Feb. 17 at NJ	1	0	1	1	Ö	Ö	Ö	0	2	0	18:50
Feb. 19 at FLA	i	0	Ö	0	0	0	0	Ö	1	0	16:05
Feb. 21 at TB	1	0	0	0	0	0	0	0	0	-1	14:29
Feb. 23 at CAR	1	0	0	0	0	0	0	0	4	0	13:00
Feb. 26 vs. CHI	1	1	0	1	0	0	0	0	3	1	15:59
Feb. 27 at COL	1	0	1	1	0	0	0	0	1	-1	13:47
Feb. 29 vs. BUF	1	0	0	0	0	0	0	0	1	0	14:04
Mar. 2 vs. CGY	1	0	0	0	2	0	0	0	0	0	15:06
Mar. 3 at LA	1	0	1	1	0	0	0	0	3	1	15:18
Mar. 5 vs. EDM	1	0	0	0	0	0	0	0	2	-1	9:55
Mar. 8 at STL	1	0	0	0	0	0	0	0	0	-1	13:30
Mar. 10 at DAL	1	0	0	0	0	0	0	0	0	0	12:17
Mar. 12 at COL	1	0	0	0	0	0	0	0	4	1	17:20
Mar. 14 vs. DET	1	0	0	0	0	0	0	0	1	1	15:20
Mar. 16 at LA	1	0	0	0	0	0	0	0	1	0	14:33
Mar. 18 vs. NSH	1	0	0	0	0	0	0	0	3	-1	15:25
Mar. 19 at SJ	1	0	0	0	0	0	0	0	4	-1	18:15
Mar. 21 vs. STL	1	0	0	0	0	0	0	0	0	0	12:09
Mar. 25 vs. BOS	1	0	0	0	0	0	0	0	0	0	12:22
Mar. 28 vs. SJ	1	0	0	0	0	0	0	0	1	1	16:42
Mar. 31 at PHX	1	0	0	0	0	0	0	0	3	0	12:37
Apr. 1 vs. EDM	1	0	0	0	0	0	0	0	0	0	16:12
Apr. 3 at VAN	1	0	0	0	0	0	0	0	0	0	13:39
Apr. 5 at EDM	1	1	0	1	0	0	0	0	1	1	14:05
Apr. 7 at CGY	1	0	0	0	0	0	0	0	1	-2	10:50
Totals	82	13	13	26	15	2	0	2	115	-4	1.205:53



43 JEFF DESLAURIERS

Goaltender

Catches: Right Height: 6-4 Weight: 203 Age: 27; turns 28 on May 15, 2012 Born: May 15, 1984; St. Jean-Richelieu, Quebec Hometown: St. Jean-Richelieu, Quebec Acquired: Signed as a free agent, July 12, 2011

Drafted: By Edmonton in the second round (31st overall) of the 2002 NHL Entry Draft

2011-12 Statistics

	GP	\mathbf{W}	L	T	GA	MIN	SAVES	SHOTS	GAA	SV%
Home	1	1	0	0	2	60	28	30	2.00	.933
Road	3	2	1	0	9	181	74	83	2.98	.892
Season	4	3	1	0	11	241	102	113	2.74	.903

STATS	GPI	Min	W	L	Ol	SO	GA	GAA	Saves	Sv %
Season	4	241	3	1	0	0	11	2.74	102	.903
Career	62	3578	23	32	4	3	193	3.24	1751	.901

2011-12 Regular Season: Appeared in his third NHL season, his first with Anaheim...appeared in four contests for the Ducks, posting a 3-1-0 record with a 2.74 GAA and .903 SV%...won his first two appearances with Anaheim, including Jan. 10 vs. DAL (W, 5-2) and Mar. 19 @ SJ (W, 5-3)...in his Ducks debut on Jan. 10, stopped 26-of-28 shots for his first win since Apr. 7, 2010 w/ EDM vs. COL (5-4 OT win)...backed up Jonas Hiller from Nov. 27-Dec.4 and Jan. 12-Feb. 3...joined Anaheim on the club's season-opening trip to Europe as part of the 2011 NHL Premiere in Helsinki and Finland (did not make an appearance with the Ducks before being reassigned to the Syracuse Crunch (AHL) on Oct. 11...was recalled from Syracuse on three occasions, including Nov. 27, Jan. 10 and Feb. 14...posted a 6-9-0 record with a 3.75 GAA and .881 SV% with Syracuse in 16 games...began his AHL stint with wins in three consecutive games from Oct. 14-21 (2.95 GAA, 910 SV%).

					REG	ULA	R SE	ASON	I			PLA	YOF	FS	
Season	Team	League	GP	MIN	GA	so	GAA	SV%	W-L-OT	GP	MIN	GA	so	GAA	W-
2001-02	Chicoutimi	OMIHL	51	2909	170	1	3.51	.900	28-20-1	4	197	20	0	6.11	0-3
2002-03	Chicoutimi	OMIHL	49	2582	164	0	3.81	.888	18-24-1	4	240	15	0	3.76	0-4
2003-04	Chicoutimi	QMJHL	50	2701	129	1	2.87	.916	21-20-6	18	956	50	1	3.14	10-8
2004-05	Greenville	ECHL	11	673	26	1	2.32	.940	7-3-1	-	_	-	-	-	_
	Edmonton	AHL	22	1258	62	0	2.96	.888	6-13-2	-	_	-	-	-	_
2005-06	Hamilton	AHL	13	666	35	0	3.15	.897	4-7-0	-	-	-	-	-	-
	Greenville	ECHL	6	335	17	0	3.05	.899	2-4-0	-	-	-	-	-	-
2006-07	W.B./Scranton	AHL	40	2231	92	4	2.47	.908	22-12-3	-	-	-	-	-	-
2007-08	Springfield	AHL	57	3045	147	0	2.90	.912	26-23-5	-	-	-	-	-	-
2008-09	EDMONTON	NHL	10	540	30	0	3.34	.901	4-3-0	-	-	-	-	-	-
	Springfield	AHL	5	286	13	0	2.73	.906	1-4-0	-	-	-	-	-	-
2009-10	EDMONTON	NHL	48	2798	152	3	3.26	.901	16-28-4	-	-	-	-	-	-
2010-11	Oklahoma City	AHL	35	1945	91	3	2.81	.906	17-13-4	1	20	3	0	9.00	0-1
2011-12	Syracuse	AHL	16	864	54	0	3.75	.881	6-9-0	-	-	-	-	-	-
	ANAHEIM	NHL	4	241	11	0	2.74	.903	3-1-0	-	-	-	-	-	_
NHL To	tals		62	3578	193	0	3.24	.901	23-32-4	-	-	-	-	-	-

2011-12 Single Game Highs

Saves: 27, Mar. 19 @ SJ

Shots Faced: 30, Mar. 19 @ SJ

Goals Against: 4, Mar. 31 @ PHX Winning Streak: Two games, Jan. 10-Mar. 19

Losing Streak: None

Shutout Sequence: 53:27, Mar. 31-Apr. 5 (span-

ning two games)

Consecutive Games Played: None

Consecutive Starts: None

Penalty Shots: None

*career high; #ties career high



43 JEFF DESLAURIERS

Goaltender

Game	GP Min GA W-L-T EN Shutouts Shots Saves PIM Points GAA
Oct. 7 at BUF Oct. 8 vs. NYR	Did Not Dress Did Not Dress
Oct. 14 vs. SJ	Dia No Dies Minors
Oct. 16 vs. STL	Minors
Oct. 17 at SJ	Minors
Oct. 21 vs. DAL	Minors
Oct. 23 vs. PHX Oct. 25 at CHI	Minors Minors
Oct. 25 at CHI Oct. 27 at MIN	Willors Minors
Oct. 29 at NSH	Minors Minors
Oct. 30 at CBJ	Minors
Nov. 1 at WSH	Minors
Nov. 3 at NYR	Minors Maco
Nov. 5 at DET Nov. 9 vs. NSH	Minors Minors
Nov. 11 vs. VAN	Minors Minors
Nov. 13 vs. MIN	Minors
Nov. 16 at LA	Minors
Nov. 17 vs. LA	Minors
Nov. 20 vs. DET	Minors Minors
Nov. 23 at PHX Nov. 25 vs. CHI	Willors Minors
Nov. 27 vs. TOR	Did Not Play
Nov. 30 vs. MTL	Did Not Play
Dec. 2 vs. PHI	Did Not Play
Dec. 4 vs. MIN	Did Not Play Minore
Dec. 6 vs. LA Dec. 8 at STL	Minors Minors
Dec. 10 at NSH	Winds Minors
Dec. 14 vs. PHX	Minors
Dec. 16 at CHI	Minors
Dec. 17 at WPG	Minors
Dec. 19 at DAL Dec. 22 at LA	Minors Minors
Dec. 26 at SJ	Minors Minors
Dec. 29 vs. VAN	Minors
Dec. 31 vs. COL	Minors
Jan. 4 vs. SJ	Minors
Jan. 6 vs. NYI Jan. 8 vs. CBJ	Minors Minors
Jan. 10 vs. DAL	1 60 2 1-0-0 0 0 28 26 0 0 2.00
Jan. 12 at CGY	Did Not Play
Jan. 13 at EDM	Did Not Play
Jan. 15 at VAN	Did Not Play
Jan. 18 vs. PHX Jan. 21 vs. OTT	Did Not Play Did Not Play
Jan. 22 vs. COL	Dig Not Play Did Not Play
Jan. 24 at DAL	Did Not Play
Jan. 31 at PHX	Did Not Play
Feb. 1 vs. DAL	Did Not Play
Feb. 3 vs. CBJ	Did Not Play Minors
Feb. 6 vs. CGY Feb. 8 vs. CAR	Willors Minors
Feb. 10 at DET	Minors
Feb. 12 at CBJ	Minors
Feb. 14 at MIN	Did Not Play
Feb. 15 at PIT	Did Not Play Did Not Play
Feb. 17 at NJ Feb. 19 at FLA	Did Not Play Did Not Play
Feb. 21 at TB	Dia Not Play Dia Not Play
Feb. 23 at CAR	Did Not Play
Feb. 26 vs. CHI	Did Not Play
Feb. 27 at COL	Did Not Play
Feb. 29 vs. BUF Mar. 2 vs. CGY	Did Not Play Did Not Play
Mar. 2 vs. CG r Mar. 3 at LA	Did Not Play
Mar. 5 vs. EDM	Did Not Play Did Not Play
Mar. 8 at STL	Did Not Play
Mar. 10 at DAL	Did Not Play
Mar. 12 at COL Mar. 14 vs. DET	Did Not Play Did Not Play
Mar. 14 vs. DET Mar. 16 at LA	Did Not Play Did Not Play
Mar. 18 vs. NSH	Did Not Play Did Not Play
Mar. 19 at SJ	1 60 3 2-0-0 0 0 30 27 0 0 3,00
Mar. 21 vs. STL	Did Not Play
Mar. 25 vs. BOS	Did Not Play
Mar. 28 vs. SJ Mar. 31 at PHX	Did Not Play 1 60 4 2-1-0 0 29 25 0 0 4.00
uvidi. 31 dl ETIA	1 60 4 2-1-0 0 29 25 0 0 4.00 Did Not Play
Apr. 1 vs. EDM Apr. 3 at VAN	Did Not Play
Apr. 1 vs. EDM Apr. 3 at VAN Apr. 5 at EDM	Did Not Play 1 61 2 3-1-0 0 24 26 0 0 1.97
Apr. 1 vs. EDM	Did Not Play



38 DAN ELLIS

Goaltender

Catches: Left Height: 6-1 Weight: 194 Age: 31; turns 32 on June 19, 2012 Born: June 19, 1980; Saskatoon, Saskatchewan Hometown: Orangeville, Ontario Acquired: From Tampa Bay in exchange for Curtis McElhinney, Feb. 24, 2011 Drafted: By Dallas in the second round (60th overall) of the 2000 NHL Entry Draft

2011-12 Statistics

	GP	W	L	T	GA	MIN	SAVES	SHOTS	GAA	SV%
Home	5	0	2	0	6	173	80	86	2.08	.930
Road	5	1	3	0	13	246	115	128	3.17	.898
Season	10	1	5	0	19	419	195	214	2.72	.911

STATS	GPI	Min	W	L	Ol	SO	GA	GAA	Saves	Sv %
Season	10	419	1	5	0	0	19	2.72	195	.911
Career	165	3896	72	57	15	12	393	2.68	3896	.908

2011-12 Regular Season: Appeared in his fifth full NHL season, his second with Anaheim...was limited to 10 games due to injury, going 1-5-0 with a 2.72 GAA and .911 SV%...was placed on injured reserve with a torn groin on Jan. 8 and missed 42 of the final 43 games of the season...underwent successful sports hernia surgery on Mar. 2...was activated on Apr. 7 and backed up Jonas Hiller in the club's season finale that afternoon @ CGY...his final appearance of the season fell on Dec. 29 vs. VAN, stopping 14-of-15 shots in relief of Jonas Hiller...missed four contests with a groin strain from Nov. 27-Dec. 4...earned his lone win in his season debut on Oct. 17 @ SJ, turning away 41-of-43 shots for a 3-2 victory.

CAREER STATISTICS															
					REG	ULA	R SEA	ASON	I		PL	AYO	FFS		
Season	Team	League	GP	MIN	GA	SO	GAA	SV%	W-L-OT	GP	MIN	GA	SO	GAA	W-L
2003-04	Utah	AHĽ	20	1130	55	2	2.92	.909	5-14-0	-	-	-	-	-	-
	Idaho	ECHL	23	1334	57	2	2.56	.909	13-8-1	16	966	30	3	1.86	13-3
	DALLAS	NHL	1	60	3	0	3.00	.893	1-0-0	-	-	-	-	-	-
2004-05	Hamilton	AHL	31	1774	82	1	2.77	.908	10-19-0	-	-	-	-	-	-
2005-06	Iowa	AHL	34	1857	86	1	2.78	.911	16-13-1	-	_	-	-	-	-
2006-07	Iowa	AHL	55	3194	148	4	2.78	.894	30-21-1	12	679	35	0	3.09	6-6
2007-08	NASHVILLE	NHL	44	2229	87	6	2.34	.924	23-10-3	6	357	15	0	2.52	2-4
2008-09	NASHVILLE	NHL	35	1965	96	3	2.93	.900	11-19-4	_	-	_	_	_	_
2009-10	NASHVILLE	NHL	31	1715	77	1	2.69	.909	15-13-1	_	-	_	_	_	_
2010-11	TAMPA BAY	NHL	31	1679	82	2	2.93	.889	13-7-6	_	-	_	_	_	_
	ANAHEIM	NHL	13	729	29	0	2.39	.917	8-3-1	_	-	_	_	_	_
2011-12	ANAHEIM	NHL	10	419	19	0	2.72	.911	1-5-0	_	_	-	_	_	_
NHL To	tals		165	8795	393	12	2.68	.908	72-57-15	6	357	15	0	2.52	2-4
Anaheir	n Totals		13	1877	48	0	1.53	.915	9-8-1	-	-	-	-	-	-

2011-12 Single Game Highs
Saves: 41, Oct. 17 @ SJ
Shots Faced: 43, Oct. 17 @ SJ
Goals Against: 5, Dec. 17 @ WPG
Winning Streak: None
Losing Streak: Four games, Nov. 17-Dec. 17
Shutout Sequence: 82:44, Oct. 30-Nov. 17
(spanning four games)
Consecutive Games Played: None
Consecutive Starts: None
Penalty Shots: None
*career high; #ties career high



38 DAN ELLIS Goaltender

_	25			_		_	W . =						_	_	BILL			011
Game Oct. 7 at BUF	GP		Min		GA	_	W-L-T		EN	Shutouts Did Not Play		Shots	Saves		PIM	Points		GAA
Oct. 8 vs. NYR										Did Not Play								
Oct. 14 vs. SJ										Did Not Play								
Oct. 16 vs. STL	1		00		2		100		0	Did Not Play	<u>' </u>	40	41		0	1		0.00
Oct. 17 at SJ Oct. 21 vs. DAL			60	-		-	1-0-0		0	Did Not Play		43	41	-	U			2.00
Oct. 23 vs. PHX	1		30		0		1-0-0		0	J.a. Hot i iaj		16	16		0			0.00
Oct. 25 at CHI										Did Not Play								
Oct. 27 at MIN	- 1	-	F0	-	2	-	110	_	Λ	Did Not Play	' 	10	16	_	0	1	-	2.05
Oct. 29 at NSH Oct. 30 at CBJ			59	-	3	-	1-1-0		U	Did Not Play		18	16	-	U			3.05
Nov. 1 at WSH										Did Not Play								
Nov. 3 at NYR										Did Not Play								
Nov. 5 at DET Nov. 9 vs. NSH	1		9		0	_	1-1-0		0	Did Not Play	,	5	5		0			0.00
Nov. 9 vs. NSH Nov. 11 vs. VAN										Did Not Play								
Nov. 13 vs. MIN	1		38		0		1-1-0		0			11	11		0			0.00
Nov. 16 at LA										Did Not Play								
Nov. 17 vs. LA Nov. 20 vs. DET	1		58		4		1-2-0		0	Did Not Play	,—	31	35		0			4.11
Nov. 23 at PHX										Did Not Play								
Nov. 25 vs. CHI	1		14		1		1-3-0		0	Jia Hot Hay		8	9		0			4.20
Nov. 27 vs. TOR										Injured - Groin S								
Nov. 30 vs. MTL Dec. 2 vs. PHI										Injured - Groin S Injured - Groin S								
Dec. 2 vs. PHI Dec. 4 vs. MIN										Injured - Groin S								
Dec. 6 vs. LA										Did Not Play	1							
Dec. 8 at STL							110			Did Not Play		05			_			0.00
Dec. 10 at NSH Dec. 14 vs. PHX	1		59		3	_	1-4-0		0	Did Not Play		25	28		0			3.03
Dec. 14 vs. PHX Dec. 16 at CHI										Did Not Play								
Dec. 17 at WPG	11		59		5		1-5-0		0			26	31		0			5.13
Dec. 19 at DAL										Did Not Play								
Dec. 22 at LA Dec. 26 at SJ										Did Not Play Did Not Play								
Dec. 29 vs. VAN	1		32	Т	1		1-5-0		0	Did Not Flay	Т	14	15	Т				1.88
Dec. 31 vs. COL		•			•					Injured-Groin St	rain					•	•	1.00
Jan. 4 vs. SJ										Injured-Groin St								
Jan. 6 vs. NYI Jan. 8 vs. CBJ										Injured-Groin St Injured-Groin St								
Jan. 10 vs. DAL										Injured-Groin St								
Jan. 12 at CGY										Injured-Groin St	rain							
Jan. 13 at EDM										Injured-Groin St								
Jan. 15 at VAN Jan. 18 vs. PHX										Injured-Groin St Injured-Groin St								
Jan. 21 vs. OTT										Injured-Groin St								
Jan. 22 vs. COL										Injured-Groin St	rain							
Jan. 24 at DAL										Injured-Groin St								
Jan. 31 at PHX Feb. 1 vs. DAL										Injured-Groin St Injured-Groin St								
Feb. 3 vs. CBJ										Injured-Groin St								
Feb. 6 vs. CGY										Injured-Groin St								
Feb. 8 vs. CAR										Injured-Groin St								
Feb. 10 at DET Feb. 12 at CBJ										Injured-Groin St Injured-Groin St								
Feb. 14 at MIN										Injured-Groin St								
Feb. 15 at PIT										Injured-Groin St								
Feb. 17 at NJ					· <u></u>				· <u></u>	Injured-Groin St								
Feb. 19 at FLA Feb. 21 at TB										Injured-Groin St Injured-Groin St								
Feb. 23 at CAR										Injured-Groin St								
Feb. 26 vs. CHI										Injured-Groin St								
Feb. 27 at COL										Injured-Groin St						-		
Feb. 29 vs. BUF Mar. 2 vs. CGY										Injured-Groin St Injured-Groin St								
Mar. 3 at LA										Injured-Groin St								
Mar. 5 vs. EDM										Injured-Groin St	rain							
Mar. 8 at STL										Injured-Groin St						-		
Mar. 10 at DAL Mar. 12 at COL										Injured-Groin St Injured-Groin St								
Mar. 14 vs. DET										Injured-Groin St	rain							
Mar. 16 at LA										Injured-Groin St	rain							
Mar. 18 vs. NSH										Injured-Groin St								
Mar. 19 at SJ										Injured-Groin St Injured-Groin St								
Mar. 21 vs. STL Mar. 25 vs. BOS										Injured-Groin St								
Mar. 28 vs. SJ										Injured-Groin St								
Mar. 31 at PHX										Injured-Groin St	rain							
Apr. 1 vs. EDM										Injured-Groin St								
Apr. 3 at VAN										Injured-Groin St Injured-Groin St								
Apr. 5 at EDM Apr. 7 at CGY										Did Not Play								
Totals	10		418	I	19	1	1-5-0		0	0		197	207		0	0		2.73
		_		_	_	_	_	_	_		_			_				



4 CAM FOWLER

Defenseman

Shoots: Left **Height:** 6-1 **Weight:** 205 **Born:** Dec. 5, 1991; Windsor, Ontario

Age: 20; turns 21 on Dec. 5, 2012 **Hometown:** Farmington Hills, Mich.

Drafted: By Anaheim in the first round (12th overall) of the 2010 NHL Entry Draft

2011-12 Statistics
Home: 41, 5-12=17, -18
Road: 41, 0-12=12, -10
Total: 82, 5-24=29, -28

STATS	GP	G	A	Pts	PIM	PPG	SHG	GWG	Shots	Shot%
Season	82	5	24	29	18	2	0	0	123	4.1
Career	158	15	54	69	38	8	0	3	246	6.1
REAL T	TIME									
TOI	TOI/Game	Faceoff	W-L	FO Win $\%$	Hits	Takeaways	Giveaways	Blocke	d Shots	+/-
1907:22	23:15	1-0		100.0	43	23	42	94		-28

2011-12 Regular Season: Appeared in his second NHL season with Anaheim, scoring 5-24=29 points with 18 PIM...was one of six Anaheim players to appear in all 82 regular season contests, marking a career high...led club defensemen in assists and points...ranked second overall in average TOI (23:15) and led the club in total TOI in 13 games in 2011-12...ranked tied for fifth among NHL leaders in TOI per shift (57 seconds)...had four multiple-point games on the season (one multi-goal, two multi-assist)...scored his second PPG of the season, Mar. 21 vs. STL...collected 1-1=2 points, including a PPG, Mar. 16 vs. LA...had a three-game point streak (1-3=4) from Mar. 12-16, one shy of his season/career best...matched a season high with six blocked shots (also Oct. 8 vs. NYR in Stockholm), Jan. 22 vs. COL...registered a career-high +3 rating (0-1=1), Jan. 6 vs. NYI...had two assists, Dec. 19 @ DAL...appeared in his 100th career NHL contest, Nov. 30 vs. MTL...posted a career-high four-game assist streak (0-4=4), Nov. 20-27...the four-game streak also matched his career high (third time, last: Jan. 22-Feb. 5, 2011)...scored two goals for his first career multi-goal game, Nov. 13 vs. MIN...tied a career high in assists and points (0-3=3) on Nov. 1 @ WSH, marking his second career three-assist game (last: Jan. 7, 2011 vs. CBJ)...logged a career-high 28:38 TOI, Oct. 8 vs. NYR in Stockholm, Sweden as part of the NHL Premiere.

CAREER STATIST	ΓICS											
			RE	GUI	AR	SEAS	ON		PL	AY	OFF	S
Season Team	League	GP	G	Α	P	PIM	+/-	GP	G	Α	P	PIM
2009-10 Windsor	OHL	55	8	47	55	14	+38	19	3	11	14	10
2010-11 ANAHEIM	NHL	76	10	30	40	20	-25	6	1	3	4	2
2011-12 ANAHEIM	NHL	82	5	24	29	18	-28	-	-	-	-	-
NHL Totals		158	15	54	69	38	-53	6	1	3	4	2

2011-12 Single Game Highs

*Goals: 2, Nov. 13 vs. MIN

#Assists: 3, Nov. 1 @ WSH

#Points: 3, Nov. 1 @ WSH (0-3=3)

*PIM: 4, Mar. 8 @ STL

*TOI: 28:38, Oct. 8 vs. NYR

Shots: 6, Feb. 6 vs. CGY

*Plus/Minus: +3, Jan. 6 vs. NYI

Goal Streak: None

*Assist Streak: Four games, Nov. 20-27 (0-4=4)

#Point Streak: Four games, Nov. 20-27 (0-4=4)

Penalty Shots: None

*career high; #ties career high



4 CAM FOWLER Defenseman

Game	GP	Goals	Assists	Points	PIM	PP	SH	GWG	Shots	+/-	TOI
Oct. 7 at BUF	1	0	0	0	0	0	0	0	4	0	25:02
Oct. 8 vs. NYR	1	0	0	0	0	0	0	0	1	0	28:38
Oct. 14 vs. SJ	1	0	0	0	0	0	0	0	0	0	23:24
Oct. 16 vs. STL		0	0	0	0	0	0	0	0	-1	23:52
Oct. 17 at SJ	1	0	0	0	0	0	0	0	0	0	20:59
Oct. 21 vs. DAL Oct. 23 vs. PHX	+	0	1	1	0	0	0	0	<u>2</u> 3	-3 0	27:24 26:18
Oct. 25 vs. PHA	1	0	0	0	0	0	0	0	1	0	27:26
Oct. 27 at MIN	1	0	0	0	0	0	0	0	i	0	24:57
Oct. 29 at NSH	i	ő	0	Ö	ŏ	ő	ő	0	Ö	0	24:49
Oct. 30 at CBJ	i	Ŏ	Ö	Ŏ	Ŏ	Ŏ	Ŏ	Ö	4	1	26:38
Nov. 1 at WSH	1	0	3	3	2	0	0	0	0	0	24:07
Nov. 3 at NYR	1	0	0	0	0	0	0	0	2	1	27:03
Nov. 5 at DET	1	0	0	0	0	0	0	0	2	-4	27:50
Nov. 9 vs. NSH	1	0	1	1	0	0	0	0	3	0	27:53
Nov. 11 vs. VAN		0	0	0	0	0	0	0	0	-2	22:13
Nov. 13 vs. MIN	1	2	0	2	0	0	0	0	4	0	26:35
Nov. 16 at LA	1	0	0	0	0	0	0	0	1	0	27:43
Nov. 17 vs. LA Nov. 20 vs. DET	1	0	0	1	0	0	0	0	3	-1 -2	24:42
Nov. 20 vs. DE1	+	0	1	1	0	0	0	0	1	0	24:05 18:59
Nov. 25 at FHX	+	0	1	+	0	0	0	0	+	0	26:35
Nov. 27 vs. TOR	1	0	1	1	2	0	0	0	2	-2	25:04
Nov. 30 vs. MTL	i	ő	0	Ö	0	ő	ő	Ö	0	-1	24:04
Dec. 2 vs. PHI	i	Ŏ	Ö	Ŏ	Ŏ	Ŏ	Ŏ	Ŏ	Ŏ	-1	26:14
Dec. 4 vs. MIN	i	1	Ö	Ĭ	0	Ö	Ö	Ö	1	0	26:42
Dec. 6 vs. LA	1	0	0	0	0	0	0	0	0	2	26:41
Dec. 8 at STL	1	0	0	0	0	0	0	0	2	-1	25:29
Dec. 10 at NSH	1	0	0	0	0	0	0	0	1	1	24:24
Dec. 14 vs. PHX		0	0	0	0	0	0	0	0	1	17:10
Dec. 16 at CHI	1	0	0	0	0	0	0	0	0	-1 0	17:40
Dec. 17 at WPG Dec. 19 at DAL	1	0	2	2	0	0	0	0	2	0	23:15 24:21
Dec. 19 at DAL Dec. 22 at LA	+	0	0	0	0	0	0	0	1	-2	23:03
Dec. 26 at SJ	1	0	0	0	0	0	0	0	0	0	20:50
Dec. 29 vs. VAN	i	ő	0	Ö	ŏ	Ö	ő	Ö	ő	-3	22:29
Dec. 31 vs. COL	i	Ŏ	Ĭ	Ĭ	Ŏ	Ŏ	Ŏ	Ö	Ŏ	Ö	24:06
Jan. 4 vs. SJ	1	0	0	0	0	0	0	0	3	-1	20:16
Jan. 6 vs. NYI	1	0	1	1	2	0	0	0	1	3	21:11
Jan. 8 vs. CBJ	1	0	0	0	0	0	0	0	3	0	24:51
Jan. 10 vs. DAL	1	0	0	0	0	0	0	0	0	0	20:23
Jan. 12 at CGY		0	0	0	0	0	0	0	2	-1	25:00
Jan. 13 at EDM	1	0	1	1	0	0	0	0	11	2	23:49
Jan. 15 at VAN	1	0	0	0	2	0	0	0	1	0 2	19:39
Jan. 18 vs. PHX Jan. 21 vs. OTT	+	0	0	0	0	0	0	0	3 2	1	20:23 22:45
Jan. 22 vs. COL	+	0	0	0	0	0	0	0	0	-1	23:32
Jan. 24 at DAL	1	0	0	0	0	0	0	0	2	-1	24:34
Jan. 31 at PHX	i	Ö	0	0	ő	Ö	Ö	0	1	0	22:17
Feb. 1 vs. DAL	i	Ŏ	Ö	Ŏ	Ŏ	Ŏ	Ŏ	Ö	2	-2	23:24
Feb. 3 vs. CBJ	i	Ö	Ö	Ö	Ö	Ö	Ö	Ö	3	-2	22:21
Feb. 6 vs. CGY	1	0	0	0	2	0	0	0	6	0	27:42
Feb. 8 vs. CAR	1	0	0	0	0	0	0	0	3	-1	21:27
Feb. 10 at DET		0	0	0	0	0	0	0	3	-1	20:43
Feb. 12 at CBJ		0	1	1	0	0	0	0	1	-1	20:03
Feb. 14 at MIN	1	0	0	0	0	0	0	0	2	1	21:21
Feb. 15 at PIT	1	0	0	0	0	0	0	0	3	1 0	19:51 21:32
Feb. 17 at NJ Feb. 19 at FLA	1	0	0	0	0	0	0	0	0	1	21:32
Feb. 21 at TB	+	0	1	1	2	0	0	0	0	1	22:15
Feb. 23 at CAR	1	0	1	1	0	0	0	0	1	-1	23:50
Feb. 26 vs. CHI	i	0	0	Ö	0	0	0	0	1	0	20:42
Feb. 27 at COL	i	Ŏ	1	1	Ö	Ŏ	Ö	Ö	2	-2	22:14
Feb. 29 vs. BUF	i	Ö	0	Ö	0	Ö	Ö	0	4	0	22:39
Mar. 2 vs. CGY	1	0	0	0	0	0	0	0	4	0	21:52
Mar. 3 at LA	1	0	0	0	0	0	0	0	2	0	19:23
Mar. 5 vs. EDM		0	1	1	0	0	0	0	3	1	19:03
Mar. 8 at STL		0	0	0	4	0	0	0	0	0	19:37
Mar. 10 at DAL	1	0	0	0	0	0	0	0	0	-1	21:05
Mar. 12 at COL	1	0	1	1	0	0	0	0	2	0	24:03
Mar. 14 vs. DET Mar. 16 at LA	1	0	1	1 2	0	0	0	0	3	-1	21:01
Mar. 16 at LA Mar. 18 vs. NSH	1	0	0	0	0	0	0	0	2	-1 -1	20:59 21:58
Mar. 19 at SJ	+	0	0	0	0	0	0	0	2	-1 -1	25:05
Mar. 21 vs. STL	1	1	0	1	0	1	0	0	1	-1	26:18
Mar. 25 vs. BOS	i	0	1	1	0	0	0	0	1	-1	22:24
Mar. 28 vs. SJ	i	Ö	Ö	Ö	Ö	Ö	Ö	0	i	-1	17:47
Mar. 31 at PHX	i	Ŏ	Ö	Ŏ	Ŏ	Ŏ	Ŏ	Ö	Ö	-1	20:52
Apr. 1 vs. EDM	1	Ō	0	Ō	2	0	0	0	3	-1	22:10
Apr. 3 at VAN	1	0	0	0	0	0	0	0	1	2	27:08
Apr. 5 at EDM	1	0	0	0	0	0	0	0	0	-1	24:16
Apr. 7 at CGY	1	Ō	0	0	0	0	0	0	1	-2	23:15
Totals	82	5	24	29	18	2	0	0	123	-28	1.907:22



15 RYAN GETZLAF Center

Shoots: Right **Height:** 6-4 **Weight:** 217 **Age:** 26; turns 27 on May 10, 2012 **Born:** May 10, 1985; Regina, Saskatchewan **Hometown:** Calgary, Alberta **Drafted:** By Anaheim in the first round (19th overall) of the 2003 NHL Entry Draft

2011-12 Statistics
Home: 41, 7-26=33, +1
Road: 41, 4-20=24, -12
Total: 82, 11-46=57, -11

STATS	GP	\mathbf{G}	1	Pts	PIM	PPG	SHG	GWG	Shots	Shot%
Season	82	11 4	6	57	75	4	0	4	185	5.9
Career	512	137 3	35	472	492	53	2	24	1182	11.6
REAL T	IME									
TOI	TOI/Game	Faceoff V	N-L	FO Win %	Hits	Takeaways	Giveaways	Blocke	d Shots	+/ -
1771:09	21:35	639-715		47.2	182	35	95	72		-11

2011-12 Regular Season: Appeared in his seventh NHL season with Anaheim, scoring 11-46=57 points with 75 PIM in 82 games...was one of six Anaheim players to appear in all 82 contests, marking the second time in his career of not missing a single regular season game (also 2006-07)...led the club in assists, ranked tied for third in points (with Bobby Ryan) and tied for second in GWG (4, also Teemu Selanne)...also finished second in faceoff wins (639) and hits (182), and led the club in faceoffs taken (1,354)...among league forwards, ranked third in total TOI (1,771:09) and fourth in average TOI (21:35)...in addition, ranked tied for ninth among all NHL players in power play assists (19)...had 12 multiple-point games (one multigoal, eight multi-assist)...completed the season on a three-game scoring streak (2-1=3) and with 2-9=11 points in the last 12 contests...scored the fourth OT goal of his career in a 3-2 victory, Apr. 5 @ EDM...had a six-game assist streak (0-8=8), Mar. 14-25...appeared in his 500th NHL contest, Mar. 12 @ COL...collected 1-1=2 points, including the GWG in a 3-2 Anaheim triumph, Mar. 2 vs. CGY...notched three assists in a 5-3 Ducks win, Feb. 12 @ CBJ...scored his fourth PPG of the season as part of a two-point night (1-1=2), Jan. 22 vs. COL...recorded his sixth career game with four-or-more assists (0-4=4), Jan. 13 @ EDM...marked his first 4+ assist game since Apr. 6, 2011 vs. SJ (also 0-4=4)...netted the GWG in a 4-2 victory, Jan. 6 vs. NYI...had a seven-game assist streak (1-9=10) from Nov. 16-30, tied for the fourth-longest in the NHL in 2011-12...recorded a then season-high 1-2=3 points, Nov. 30 vs. MTL...earned his 300th career NHL assist as part of his fourth multi-point and second multi-assist game of the season (0-2=2), Nov. 25 vs. CHI...had a three-game goal streak (4-1=5), Oct. 23-27...scored a season-high two goals (tied career high, 13th time), Oct. 23 vs. PHX...collected two assists (0-2=2) for his first points of the season in a 4-2 win, Oct. 16 vs. STL.

CAREER STATISTICS													
	REGULAR SEASON												
Season Team	League	GP	G	Α	P	PIM	+/-	GP	G	Α	P	PIM	
2001-02 Calgary	WHL	63	9	9	18	34	-	7	2	1	3	4	
2002-03 Calgary	WHL	70	29	39	68	121	-	5	1	1	2	6	
2003-04 Calgary	WHL	49	28	47	75	97	-	7	5	1	6	12	
2004-05 Calgary	WHL	51	29	25	54	102	-	12	4	13	17	18	
Portland	AHL	-	-	-	-	-	-	10	1	4	5	4	
2005-06 Portland	AHL	17	8	25	33	36	-	1	0	0	0	4	
ANAHEIM	NHL	57	14	25	39	22	+6	16	3	4	7	13	
2006-07 ANAHEIM	NHL	82	25	33	58	66	+17	21	7	10	17	32	
2007-08 ANAHEIM	NHL	77	24	58	82	94	+32	6	2	3	5	6	
2008-09 ANAHEIM	NHL	81	25	66	91	121	+5	13	4	14	18	25	
2009-10 ANAHEIM	NHL	66	19	50	69	79	+4	-	-	-	-	-	
2010-11 ANAHEIM	NHL	67	19	57	76	35	+14	6	2	4	6	9	
2011-12 ANAHEIM	NHL	82	11	46	57	75	-11	-	-	-	-	_	
NHL Totals		512	137	335	472	492	+67	62	18	35	53	85	

2011-12 Single Game Highs
#Goals: 2, Oct. 23 vs. PHX
Assists: 4, Jan. 13 @ EDM
Points: 4, Jan 13 @ EDM (0-4=4)
*PIM: 16, Nov. 23 @ PHX
TOI: 28:13, Oct. 25 @ CHI
Shots: 6, four times (last: Apr. 1 vs. EDM)
Plus/Minus: +3, two times (last: Mar. 14 vs. DET)
Goal Streak: Three games, Oct. 23-27 (4-1=5)
Assist Streak: Seven games, Nov. 16-30 (1-9=10)
Point Streak: Seven games, Nov. 16-30 (1-9=10)
Penalty Shots: None
*career high; #ties career high



15 RYAN GETZLAF Center

Game	GP	Goals	Assists	Points	PIM	PP	SH	GWG	Shots	+/-	TOI
Oct. 7 at BUF	1	0	0	0	0	0	0	0	2	0	25:35
Oct. 8 vs. NYR	1	0	0	0	2	0	0	0	1	0	22:54
Oct. 14 vs. SJ	1	0	0	0	0	0	0	0	2	0	20:46
Oct. 16 vs. STL	1	0	2	2	2	0	0	0	3	0	20:13
Oct. 17 at SJ	1	0	0	0	0	0	0	0	1	-1	20:32
Oct. 21 vs. DAL	1	0	0	0	0	0	0	0	3	0	25:00
Oct. 23 vs. PHX	1	2	0	2	0	0	0	0	4	3	25:35
Oct. 25 at CHI	1	1	0	1	0	1	0	0	2	0	28:13
Oct. 27 at MIN	1	1	1	2	0	1	0	1	2	0	19:41
Oct. 29 at NSH	1	0	0	0	0	0	0	0	2	-1	18:29
Oct. 30 at CBJ	1	0	0	0	5	0	0	0	0	-1	22:39
Nov. 1 at WSH	1	0	0	0	0	0	0	0	0	-2	20:38
Nov. 3 at NYR	11	0	11	11	0	0	0	0	4	0	24:12
Nov. 5 at DET	1	0	0	0	0	0	0	0	3	-2	20:24
Nov. 9 vs. NSH	1	0	0	0	0	0	0	0	1	1	21:32
Nov. 11 vs. VAN	1	0	1	1	0	0	0	0	2	-1	20:08
Nov. 13 vs. MIN	1	0	0	0	0	0	0	0	3	0	22:32
Nov. 16 at LA	1	0	1	1	2	0	0	0	3	0	26:17
Nov. 17 vs. LA	. 1	0	1	1	2	0	0	0	5	-3	22:44
Nov. 20 vs. DET	1	0	1	11	2	0	0	0	2	-3	23:32
Nov. 23 at PHX	1	0	1	1	16	0	0	0	0	0	17:39
Nov. 25 vs. CHI	1	0	2	2	0	0	0	0	2	-1	24:10
Nov. 27 vs. TOR	1	0	1	1	0	0	0	0	2	-2	22:17
Nov. 30 vs. MTL	11	1	2	3	0	0	0	0	6	2	20:50
Dec. 2 vs. PHI	1	0	0	0	6	0	0	0	3	-1	19:57
Dec. 4 vs. MIN	11	1	0	1	0	1	0	0	2	0	22:55
Dec. 6 vs. LA	1	0	1	1	0	0	0	0	1	1	20:17
Dec. 8 at STL	1	0	1	1	0	0	0	0	0	-1	21:45
Dec. 10 at NSH	1	0	0	0	0	0	0	0	0	0	24:24
Dec. 14 vs. PHX	1	0	1	1	0	0	0	0	3	1	20:14
Dec. 16 at CHI	1	0	0	0	2	0	0	0	4	-1	20:11
Dec. 17 at WPG	-	0	2	2	0	0	0	0	4	0	23:55
Dec. 19 at DAL	1	0	0	0	2	0	0	0	2	-2	21:51
Dec. 22 at LA]	0	0	0	4	0	0	0	1	-1	21:54
Dec. 26 at SJ	1	0	0	0	0	0	0	0	1	-1	20:19
Dec. 29 vs. VAN	1	0	0	0	0	0	0	0	3	-1	22:46
Dec. 31 vs. COL	1	0	0	0	0	0	0	0	1	-1	23:41
Jan. 4 vs. SJ	1	0	0	0	0	0	0	0	3	<u>-1</u>	20:05
Jan. 6 vs. NYI	+	1	0	+	0	0	0		3		19:53
Jan. 8 vs. CBJ Jan. 10 vs. DAL	+	0	0	0	0	0	0	0	1	0	19:27 21:26
Jan. 10 vs. DAL Jan. 12 at CGY	1	0	0	0	0	0	0	0	3	0	21:26
Jan. 12 at CG f Jan. 13 at EDM	+	0	4		0	0	0	0	0	2	17:09
Jan. 15 at VAN	+	0	0	0	0	0	0	0	2	<u>-</u>	21:57
Jan. 18 vs. PHX	+	0	0	0	0	0	0	0	0	-1 -1	18:52
Jan. 21 vs. OTT	1	0	1	1	0	0	0	0	0	1	23:23
Jan. 22 vs. COL	1	1	1	2	4	1	0	0	3	1	19:24
Jan. 24 at DAL	1	0	0	0	0	0	0	0	1	0	22:45
Jan. 31 at PHX	1	0	0	0	2	0	0	0	2	0	20:49
Feb. 1 vs. DAL	1	0	0	0	0	0	0	0	3	-1	20:43
Feb. 3 vs. CBJ	1	0	1	1	0	0	0	0	2	0	24:32
Feb. 6 vs. CGY	i	0	1	i	2	0	0	0	1	1	20:40
Feb. 8 vs. CAR	i	0	0	0	2	0	0	0	2	-1	21:43
Feb. 10 at DET	- i	0	0	0	0	0	0	0	2	0	23:08
Feb. 12 at CBJ	i	0	3	3	0	0	0	0	1	2	21:52
Feb. 14 at MIN	- i	0	0	0	0	0	0	0	2	1	23:15
Feb. 15 at PIT	1	Ö	Ö	Ö	Ö	Ö	Ö	Ö	0	-1	21:17
Feb. 17 at NJ	1	0	i i	1	0	0	0	0	3	0	17:42
Feb. 19 at FLA	1	0	1	i	0	0	0	0	3	1	21:42
Feb. 21 at TB	i	0	0	Ö	0	0	0	Ö	3	0	21:40
Feb. 23 at CAR	i	0	1	1	0	0	0	0	6	0	24:44
Feb. 26 vs. CHI	i	Ö	1	i	Ö	Ö	Ö	Ö	2	Ö	20:14
Feb. 27 at COL	1	0	0	Ö	0	Ö	0	0	5	-2	18:18
Feb. 29 vs. BUF	1	0	0	0	7	0	0	0	4	-1	22:33
Mar. 2 vs. CGY	1	1	1	2	2	0	Ö	1	3	2	22:45
Mar. 3 at LA	1	Ö	Ö	0	0	Ö	Ö	Ö	2	-1	22:07
Mar. 5 vs. EDM	1	Ö	Ö	Ö	Ö	Ö	Ö	Ö	ī	i	19:14
Mar. 8 at STL	1	Ö	1	Ĭ	Ö	Ö	Ö	Ö	3	i	22:23
Mar. 10 at DAL	1	Ö	Ö	Ö	2	Ö	Ö	Ö	6	-1	20:22
Mar. 12 at COL	1	Ö	Ö	0	0	Ö	0	0	1	1	19:47
Mar. 14 vs. DET	i	Ö	2	2	Ö	Ö	0	0	4	3	18:30
Mar. 16 at LA	1	Ö	1	1	0	0	0	0	2	-2	21:58
Mar. 18 vs. NSH	1	Ö	i	i	Ö	Ö	Ö	Ö	4	1	18:49
Mar. 19 at SJ	1	Ö	i	i	Ö	Ö	Ö	Ö	5	i	23:39
Mar. 21 vs. STL	1	Ö	2	2	Ö	Ö	0	0	1	i	21:04
Mar. 25 vs. BOS	1	Ö	1	1	Ö	Ö	Ö	Ö	2	-1	21:30
Mar. 28 vs. SJ	1	Ö	Ö	0	Ö	Ö	0	0	2	1	20:43
Mar. 31 at PHX	1	Ö	Ö	0	0	Ö	0	0	2	Ö	22:00
Apr. 1 vs. EDM	1	Ö	Ö	0	5	0	0	0	6	0	20:34
	1	1	Ö	Ĭ	4	Ö	Ö	Ö	Ιί	0	22:06
Apr. 3 at VAN											
	1	1	Ö	1	0	0	0	1	2	0	20:54
Apr. 3 at VAN Apr. 5 at EDM Apr. 7 at CGY	1			1	0	0	0	1 0	2	0 -2	20:54 21:05



2011-12 Statistics Home: 10, 0-0=0, +3 Road: 5, 2-0=2, +3 Total: 15, 2-0=2, +6

34 NATE GUENIN

Defenseman

Shoots: Right Height: 6-3 Weight: 207 Age: 29; turns 30 on Dec.10, 2012 Born: Dec. 10, 1982; Sewickley, Penn. Hometown: Sewickley, Penn. Acquired: From Columbus in exchange for Trevor Smith, Jan. 4, 2011 Drafted: By NY Rangers in the fourth round (127th overall) of the 2002 NHL Entry Draft

STATS	GP	G A	Pts	PIM	PPG	SHG	GWG	Shots	Shot%
Season	15	2 0	2	6	0	0	1	5	40.0
Career	32	2 2	4	14	0	0	1	8	25.0
REAL 7	ГІМЕ								
TOI	TOI/Game	Faceoff W	-L FO Win %	Hits	Takeaways	Giveaways	Blocke	ed Shots	+/-
167:17	11:09	0-0	0.0	26	2	3	17		+6

2011-12 Regular Season: Appeared in his sixth NHL season, his first with Anaheim...collected 2-0=2 points with six PIM in 15 games...established a career best in goals and plus/minus, and tied his career high in points...missed the final seven contests of the season with a fractured orbital bone...suffered the injury after being hit in the face with a puck, Mar. 21 vs. STL...scored his first career game-winner and registered a career-high +3 rating in a 5-3 victory, Mar. 19 @ SJ...recorded a season-high 15:11 TOI, Mar. 18 vs. NSH...collected a season-high five hits in back-to-back games, Mar. 12 @ COL and Mar. 14 vs. DET...scored his first career NHL goal (Miller) in his Ducks debut, Oct. 7 @ BUF in Helsinki, Finland...was a member of Anaheim's NHL Premiere roster in Helsinki and Stockholm...was recalled from Syracuse (AHL) on five occasions, including Nov. 15, Jan. 18, Jan. 30, Feb. 13 and Feb. 29...in 27 AHL games with Syracuse, earned 0-5=5 points with 16 PIM as team captain.

CAREER STATISTICS													
				REG	GUI	LAR	SEAS	ON		PL	AY	OFF	S
Season	Team	League	GP	G	A	P	PIM	+/-	GP	G	Α	P	PIM
2002-03	Ohio State	CCHA	42	2	9	11	75	-	-	-	-	-	-
2003-04	Ohio State	CCHA	29	2	15	17	92	-	-	-	-	-	-
2004-05	Ohio State	CCHA	41	2	12	14	136	-	-	-	-	-	-
2005-06	Ohio State	CCHA	39	0	11	11	87	-	-	-	-	-	-
2006-07	Philadelphia	AHL	68	3	9	12	92	-11	-	-	-	-	-
	PHILADELPHIA	NHL	9	0	2	2	4	0	-	-	-	-	-
2007-08	PHILADELPHIA	NHL	2	0	0	0	2	+2	-	-	-	-	-
	Philadelphia	AHL	77	4	13	17	146	+6	12	0	1	1	18
2008-09	Philadelphia	AHL	62	0	14	14	95	+14	4	0	0	0	10
	PHILADELPHIA	NHL	1	0	0	0	0	0	-	-	-	-	-
2009-10	W.B./Scranton	AHL	41	3	2	5	63	-3	-	-	-	-	-
	PITTSBURGH	NHL	2	0	0	0	0	-2	-	-	-	-	-
	Peoria	AHL	27	2	11	13	35	+14	-	-	-	-	-
2010-11	Springfield	AHL	30	0	5	5	21	+8	-	-	-	-	-
	COLUMBUS	NHL	3	0	0	0	2	-3	-	-	-	-	-
	Syracuse	AHL	43	2	10	12	44	-2	-	-	-	-	-
2011-12	Syracuse	NHL	27	0	5	5	16	-4	-	-	-	-	-
	ANAHEIM	NHL	15	2	0	2	6	+6	-	-	-	_	_
NHL TO	OTALS		32	2	2	4	14	+3	-	-	-	-	-
Anahei	m Totals		15	2	0	2	6	+6	-	-	-	-	-

2011-12 Single Game Highs
*Goals: 1, two times (last: Mar. 19 @ SJ)
Assists: None
Points: 1, two times (last: Mar. 19 @ SJ; 1-0=1)
#PIM: 2, three times (last: Dec. 2 vs. PHI)
TOI: 15:11, Mar. 18 vs. NSH
*Shots: 2, two times (last: Dec. 8 @ STL)
Plus/Minus: +3, Mar. 19 @ SJ
Goal Streak: None
Assist Streak: None
Point Streak: None
Penalty Shots: None
*career high; #ties career high



34 NATE GUENIN Defenseman

1	Como	GP	Coolo	Assists	Dointo	PIM	PP	СU	CWC	Chata	.,	TOI
Color Miles Color Colo	Game Oct. 7 at BUF	_	Goals 1	Assists 0	Points 1			SH 0	GWG 0	Shots 2	+/- 0	
Col. Col. Co	Oct. 8 vs. NYR	1	0		0		0	0			1	
10 1 1 1 1 1 1 1 1 1	Oct. 14 vs. SJ											
Marco Marc												
Col.	Oct. 17 at 33 Oct. 21 vs. DAL											
March Marc	Oct. 23 vs. PHX											
Color Colo												
Minors												
Minors M	Oct. 30 at CBJ											
No. 5	Nov. 1 at WSH											
No. 9 Sep. Sep.												
No. 1 yr. ANN												
No. Set A	Nov. 11 vs. VAN						Minors					
No. 7 to 1.4 Healthy Scratch	Nov. 13 vs. MIN											
No. 28 to Est												
No. 25 at PPK												
No. 27 to 10	Nov. 23 at PHX											
No. 50 to MH		1										
Dec 2 to PH		1										
Dec. 4 yr. MIN	Dec. 2 vs. PHI	1		1			0	0			_	
1	Dec. 4 vs. MIN											
Description		1						•			0	
Healthy Scratch Healthy Scratch Healthy Scratch		1						-			-1	
Healthy Scratch	Dec. 14 vs. PHX				. ,		Healthy Scratch	1				11.01
Minors	Dec. 16 at CHI											
Dec. 26 at S. Minors												
Minors M												
Dec. 31 Vs. COL Minors M	Dec. 26 at SJ						Minors					
Bin 4 S. S. S.												
Jan. 8 vs. CBJ												
Minors M	Jan. 6 vs. NYI											
Jan 12 at CGY	Jan. 8 vs. CBJ											
In 13 at EDM												
In 1,5 at VAN												
Ann_21 vs. OTT	Jan. 15 at VAN											
Jan. 22 vs. COL 1	Jan. 18 vs. PHX											
Jan. 24 at DAL		- 1	1 0	1 0	0	<u> </u>			1 0	1 0	0	11:00
Jan. B. Lat PHX				0	U	. 0				1 0	U	11.02
Feb. 3u S. CR	Jan. 31 at PHX						Healthy Scratch	1				
Feb. Bus. CGY												
Feb. 10 at DET												
Feb. 12 at MIN	Feb. 8 vs. CAR											
Healthy Scratch	Feb. 10 at DET							1				
Healthy Scratch								<u> </u>				
Healthy Scratch												
Minors Feb. 23 at CAR Minors Feb. 26 vs. CH Minors Feb. 27 at COL Minors Feb. 27 at COL Minors Feb. 27 at COL Minors Feb. 29 vs. BUF Healthy Scratch Healthy Scratch Mar. 2 vs. CGY Healthy Scratch Healthy Scratch Mar. 3 at LA Healthy Scratch Healthy Scratch Healthy Scratch Mar. 5 vs. EDM Healthy Scratch Healthy Scratch Mar. 12 at COL 1	Feb. 17 at NJ						Healthy Scratch					
Minors Feb. 26 vs. CH Feb. 27 at COL Minors Feb. 27 at COL Minors Feb. 27 at COL Minors Feb. 29 vs. BUF Healthy Scratch Healthy Scratch Mar. 24 vs. CGY Healthy Scratch Healthy Scratch Mar. 3 at LA Healthy Scratch Healthy Scratch Mar. 10 at DAL Healthy Scratch Healthy Scratch Mar. 10 at DAL Healthy Scratch Mar. 10 at DAL Healthy Scratch Mar. 12 at COL 1	Feb. 19 at FLA						Minors					
Minors												
Minors Healthy Scratch Healthy Scratch Healthy Scratch Mar. 2 vs. CGY Healthy Scratch Mar. 3 at LA Healthy Scratch Mar. 3 at LA Healthy Scratch Mar. 8 at STI Healthy Scratch Mar. 10 at DAL Healthy Scratch Mar. 10 at DAL Healthy Scratch Mar. 10 at DAL Healthy Scratch Mar. 12 at COL 1	Feb. 23 at CAR Feb. 26 vs. CHI											
Mar, 2 vs. CGY Healthy Scratch Mar, 3 at LA Healthy Scratch Mar, 5 vs. EDM Healthy Scratch Mar, 10 at DAL Healthy Scratch Mar, 12 at COL 1 0 0 0 0 0 0 0 0 0 0 0 13:58 Mar, 12 at COL 1 0 14:16 Mar, 12 at COL 1 0 15:11 0 0 0 0 0 0 0 0 15:11 0 0 0 0 0 0 0 0 0 0 0 0 0 0 0 <	Feb. 27 at COL						Minors					
Mar. 3 at I A Healthy Scratch Mar. 8 at STI Healthy Scratch Mar. 10 at DAL Healthy Scratch Mar. 12 at COL 1 0 0 0 0 0 0 0 0 13:58 Mar. 12 at COL 1 0 0 0 0 0 0 0 13:58 Mar. 14 vs. DET 1 0 0 0 0 0 0 1 14:16 Mar. 18 vs. NSH 1 0 0 0 0 0 0 0 15:11 Mar. 19 at SJ 1 1 0 1 0 0 0 0 0 0 0 15:11 0 0 0 0 0 0 0 15:11 0 12:46 0 0 0 0 0 0 0 0 0 0 0 0 12:46 0 0 0 0 0 0 0 0 0 0 0 0 0 0 0 0 0 0 <th>Feb. 29 vs. BUF</th> <th></th> <th></th> <th></th> <th></th> <th></th> <th></th> <th></th> <th></th> <th></th> <th>-</th> <th></th>	Feb. 29 vs. BUF										-	
Healthy Scratch												
Mar. 8 at STL Healthy Scratch Mar. 10 at DAL Healthy Scratch Mar. 12 at COL 1 0	Mar. 5 vs. EDM											
Mar. 12 at COL 1 0	Mar. 8 at STL						Healthy Scratch	1				
Mar. 14 vs. DET 1 0 0 0 0 0 0 0 0 1 14:16 Mar. 16 at LA Healthy Scratch Healthy Scratch Mar. 18 vs. NSH 1 0 0 0 0 0 0 0 0 15:11 Mar. 19 at SJ 1 1 0 1 0 0 0 0 1 1 3 13:47 Mar. 21 vs. STL 1 0 12:46 0 0 0 0 0 0 0 0 0 0 0 0		4	1 ^	1 ^	_	_				1 ^	1 ^	10.50
Mar. 16 at LA Healthy Scratch Mar. 18 vs. NSH 1 0 0 0 0 0 0 0 15:11 Mar. 19 at SJ 1 1 0 1 0 0 0 0 1 1 3 13:47 Mar. 25 vs. BOS Injured-Fractured Orbital Bone 0 0 0 0 0 0 0 0 1 12:46 Mar. 25 vs. BOS Injured-Fractured Orbital Bone Injured-Fractured Orbital Bone Injured-Fractured Orbital Bone Mar. 31 at PHX Injured-Fractured Orbital Bone Apr. 3 at VAN Injured-Fractured Orbital Bone Apr. 5 at EDM Injured-Fractured Orbital Bone Apr. 7 at CGY Injured-Fractured Orbital Bone		1										
Mar. 18 vs. NSH 1 0 0 0 0 0 0 0 0 0 15:11 Mar. 19 at SJ 1 1 0 1 0 0 0 1 1 3 13:47 Mar. 25 vs. BOS Injured-Fractured Orbital Bone Mar. 28 vs. SJ Injured-Fractured Orbital Bone Mar. 31 at PHX Injured-Fractured Orbital Bone Aor. 3 at VAN Injured-Fractured Orbital Bone Aor. 5 at FDM Injured-Fractured Orbital Bone Aor. 7 at CGY Injured-Fractured Orbital Bone	Mar. 16 at LA			· · · · · ·	· · · · · ·	· · ·			· v			17.10
Mar. 21 vs. STL 1 0 0 0 0 0 0 0 0 1 12:46 Mar. 25 vs. BOS Injured-Fractured Orbital Bone Mar. 31 at PHX Injured-Fractured Orbital Bone Abr. 1 vs. EDM Injured-Fractured Orbital Bone Abr. 3 at VAN Injured-Fractured Orbital Bone Abr. 5 at EDM Injured-Fractured Orbital Bone Abr. 7 at CGY Injured-Fractured Orbital Bone	Mar. 18 vs. NSH	1					0	0				
Mar. 25 vs. BOS Mar. 28 vs. SJ Injured-Fractured Orbital Bone Mar. 31 at PHX Apr. 1 vs. EDM Apr. 1 vs. EDM Apr. 3 at VAN Injured-Fractured Orbital Bone Injured-Fractured Orbital Bone Injured-Fractured Orbital Bone Apr. 3 at VAN Injured-Fractured Orbital Bone Apr. 5 at EDM Apr. 7 at CGY Injured-Fractured Orbital Bone		1						-				
Mar, 28 vs. SJ Injured-Fractured Orbital Bone Mar, 31 at PHX Injured-Fractured Orbital Bone Apr. 1 vs. EDM Injured-Fractured Orbital Bone Apr. 3 at VAN Injured-Fractured Orbital Bone Apr. 5 at EDM Injured-Fractured Orbital Bone Apr. 7 at CGY Injured-Fractured Orbital Bone		I	ı U	ı U	ı U				ı V	ı U		12:40
Apr. 1 vs. EDM Apr. 3 at VAN Injured-Fractured Orbital Bone Apr. 5 at EDM Injured-Fractured Orbital Bone Apr. 7 at CGY Injured-Fractured Orbital Bone	Mar. 28 vs. SJ					Injured	d-Fractured Orbita	al Bone				
Apr. 3 at VAN Injured-Fractured Orbital Bone Apr. 5 at EDM Injured-Fractured Orbital Bone Apr. 7 at CGY Injured-Fractured Orbital Bone	Mar. 31 at PHX											
Apr. 5 at EDM Injured-Fractured Orbital Bone Apr. 7 at CGY Injured-Fractured Orbital Bone												
Apr. 7 at CGY	Apr. 5 at VAN											
Totals 15 2 0 2 6 0 0 1 5 6 167:17	Apr. 7 at CGY					Injured	d-Fractured Orbita	al Bone				
	Totals	15	2	0	2	6	0	0	1	5	6	167:17



2011-12 Statistics Home: 37, 4-9=13, +1 Road: 34, 5-5=10, -8 Total: 71, 9-14=23, -7

12 NIKLAS HAGMAN Left Wing

Shoots: Left Height: 5-10 Weight: 205 Age: 32; turns 33 on Dec. 5, 2012 Born: Dec. 5, 1979; Espoo, Finland Hometown: Espoo, Finland

Acquired: Claimed off waivers from Calgary, Nov. 14, 2011

Drafted: By Florida in the third round (70th overall) of the 1999 NHL Entry Draft

STATS	GP	G	A	Pts	PIM	PPG	SHG	GWG	Shots	Shot%
Season	71	9	14	23	14	2	0	2	125	7.2
Career	770	147	154	301	220	24	8	21	1493	9.8
REAL T	IME									
TOI				FO Win %	Hits	Takeaways	Giveaways	Blocke	d Shots	+/-
1034:59	14:34	8-12		40.0	49	20	17	29		-7

2011-12 Regular Season: Appeared in his 10th NHL season, his first with Anaheim...was claimed off waivers from Calgary on Nov. 14 and went on to score 9-14=23 points with 14 PIM in 71 games overall...appeared in 63 contests with Anaheim, collecting 8-11=19 points with 12 PIM...earned his 300th career NHL point (assist), Apr. 1 vs. EDM...recorded a season-high six shots, Feb. 26 vs. CHI...scored the game-deciding goal (third career) in the eighth round of the shootout, Feb. 6 vs. CGY...tied a career high with a three-game assist streak (0-3=3), Jan. 6-10...had a five-game point streak at Honda Center (1-4=5), Jan. 6-21... registered a season-high +3 rating, Jan. 8 vs. CBJ...collected his second multi-point game of the season (1-1=2) and recorded a season-high four hits, Dec. 22 @ LA...notched a season-high 22:00 TOI, Dec. 17 @ WPG...scored two goals (2-0=2) for his first multi-goal game since Apr. 10, 2010 w/CGY @ VAN, Dec. 14 vs. PHX... had a season-high four-game scoring streak (3-2=5) from Dec. 10-17, his longest point streak since Dec. 3-12, 2009 (six games, 2-5=7)...scored his first goal and point as a Duck, Nov. 30 vs. MTL...in eight contests with Calgary, earned 1-3=4 points with a +3 rating and two PIM...had points in three of his first four games with Calgary (1-2=3), Oct. 8-15...appeared in his 700th career NHL game, Oct. 8 w/CGY vs. PIT.


				REGULAR SEASON						PLAYOFFS				
Season	Team	League	GP	G	Α	P	PIM	+/-	GP	G	Α	P	PIM	
2001-02	FLORIDA	NHL	78	10	18	28	8	-6	-	-	-	-	-	
	Finland	Olympics	4	1	2	3	0	-	-	-	-	-	-	
2002-03	FLORIDA	NHL	80	8	15	23	20	-8	-	-	-	-	-	
2003-04	FLORIDA	NHL	75	10	13	23	22	- 5	-	-	-	-	-	
2004-05	HC Davos	Swiss	44	17	22	39	20	-	15	10	7	17	6	
2005-06	FLORIDA	NHL	30	2	4	6	2	-8	-	-	-	-	-	
	DALLAS	NHL	54	6	9	15	16	-2	5	2	1	3	4	
	Finland	Olympics	8	0	1	1	2	-	-	-	-	-	-	
2006-07	DALLAS	NHL	82	17	12	29	34	+3	7	0	1	1	10	
2007-08	DALLAS	NHL	82	27	14	41	51	+4	18	2	1	3	14	
2008-09	TORONTO	NHL	65	22	20	42	4	-5	-	-	-	-	-	
2009-10	TORONTO	NHL	55	20	13	33	23	-3	-	-	-	-	-	
	CALGARY	NHL	27	5	6	11	2	-1	-	-	-	-	-	
	Finland	Olympics	6	4	2	6	2	-	-	-	-	-	-	
2010-11	CALGARY	NHL	71	11	16	27	24	-2	-	-	-	-	-	
2011-12	CALGARY	NHL	8	1	3	4	2	+3	-	-	-	-	-	
	ANAHEIM	NHL	63	8	11	19	12	-10	-	-	-	-		
NHL To	tals		770	147	154	301	220	-40	30	4	3	7	28	
Anaheir	n Totals		63	8	11	19	12	-10	-	-	-	-	-	

2011-12 Single Game Highs
Goals: 2, Dec. 14 vs. PHX
Assists: 1, 14 times (last: Apr. 7 @ CGY)
Points: 2, two times (last: Dec. 22 @ LA; 1-1=2)
PIM: 2, seven times (last: Mar. 3 @ LA)
TOI: 22:00, Dec. 17 @ WPG
Shots: 6, two times (last: Feb. 29 vs. BUF)
Plus/Minus: +3, Jan. 8 vs. CBJ
Goal Streak: None
#Assist Streak: Three games, Jan. 6-10 (0-3=3)
Point Streak: Four games, Dec. 10-17 (3-2=5)
Penalty Shots: None
*career high; #ties career high



12 NIKLAS HAGMAN Left Wing

Game	GP	Goals	Assists	Points	PIM	PP	SH	GWG	Shots	+/-	TOI
Oct. 8 vs. PIT	1	0	1	1	0	0	0	0	1	1	15:35
Oct. 10 at. STL	i	Ö	0	Ó	0	0	Ö	ő	3	-1	9:24
Oct. 13 at MTL	i	Ĭ	Ö	1	2	Ĭ	Ö	1	3	1	14:59
Oct. 15 @ TOR	1	0	1	1	0	0	Ö	Ö	3	1	13:14
Oct. 18 vs. EDM	i	Ö	Ö	Ö	Ö	Ö	Ö	Ö	Ö	Ö	14:42
Oct. 20 vs. NYR	1	0	0	0	0	0	0	0	2	0	15:27
Oct. 22 vs. NSH						Healthy Scratch	ì				
Oct. 26 vs. COL	1	0	1	1	0	0	0	0	1	1	15:11
Oct. 28 vs. STL						Healthy Scratch	ì				
Nov. 1 vs. VAN						Healthy Scratch)				
Nov. 3 at DET						Healthy Scratch)				
Nov. 4 at BUF						Healthy Scratch	1				
Nov. 6 at COL	1	0	0	0	0	0	0	0	1	0	14:55
Nov. 8 vs. MIN						Healthy Scratch	1				
Nov. 11 at CHI						Minors					
Nov. 12 at COL						Minors					
Nov. 14					Ac	quired by Anahe	eim				
Nov. 16 at LA						Did Not Dress					
Nov. 17 vs. LA	1	0	0	0	0	0	0	0	1	-1	10:04
Nov. 20 vs. DET	1	0	0	0	0	0	0	0	2	-1	9:16
Nov. 23 at PHX	1	0	0	0	0	0	0	0	2	-1	14:18
Nov. 25 vs. CHI	1	0	0	0	0	0	0	0	0	0	10:22
Nov. 27 vs. TOR	1	0	0	0	0	0	0	0	1	0	12:12
Nov. 30 vs. MTL	1	1	0	1	2	0	0	0	1	1	12:50
Dec. 2 vs. PHI	1	0	0	0	0	0	0	0	1	0	13:13
Dec. 4 vs. MIN	1	0	0	0	0	0	0	0	1	-3	11:28
Dec. 6 vs. LA	1	0	0	0	2	0	0	0	1	-1	17:22
Dec. 8 at STL	1	0	0	0	0	0	0	0	1	0	17:58
Dec. 10 at NSH	1	0	1	1	0	0	0	0	1	-1	13:25
Dec. 14 vs. PHX	1	2	0	<u>2</u> 1	0	0	0	1	5	l	17:35
Dec. 16 at CHI Dec. 17 at WPG	1	0	1 0	1	0	0	0	0	3 2	0 -1	18:37 22:00
Dec. 17 at WPG Dec. 19 at DAL	1	0	0	0	0	0	0	0	2	-1 -2	16:00
Dec. 19 at DAL Dec. 22 at LA	+	1	1	2	0	0	0	0	2	0	19:44
Dec. 22 at LA Dec. 26 at SJ	1	0	0	0	0	0	0	0	3	-1	18:46
Dec. 29 vs. VAN	1	0	0	0	0	0	0	0	0	-2	17:28
Dec. 31 vs. COL	1	0	0	0	0	0	0	0	1	- <u></u>	16:53
Jan. 4 vs. SJ	1	0	0	0	0	0	0	0	0	-1	10:55
Jan. 6 vs. NYI	1	0	1	1	0	0	0	0	2	0	16:21
Jan. 8 vs. CBJ	1	Ő	1	1	0	0	Ö	0	2	3	16:15
Jan. 10 vs. DAL	i	Ö	i	i	0	0	Ö	Ö	1	2	15:08
Jan. 12 at CGY	1	Ŏ	Ö	Ö	Ö	Ö	Ŏ	Ŏ	2	0	18:28
Jan. 13 at EDM	1	Ö	Ö	0	2	0	0	0	0	0	17:28
Jan. 15 at VAN	i	Ö	Ö	Ö	0	0	Ö	Ö	5	Ö	17:52
Jan. 18 vs. PHX	1	1	0	1	0	0	0	0	2	2	15:33
Jan. 21 vs. OTT	1	Ö	1	1	0	0	0	0	2	1	16:43
Jan. 22 vs. COL	1	0	0	0	0	0	0	0	0	0	16:07
Jan. 24 at DAL	1	0	0	0	0	0	0	0	3	0	16:00
Jan. 31 at PHX	1	0	0	0	2	0	0	0	1	-1	17:06
Feb. 1 vs. DAL	1	0	0	0	0	0	0	0	2	-1	10:34
Feb. 3 vs. CBJ	1	0	0	0	0	0	0	0	3	0	14:53
Feb. 6 vs. CGY	1	0	0	0	0	0	0	0	3	0	9:48
Feb. 8 vs. CAR	1	0	0	0	0	0	0	0	0	-1	8:33
Feb. 10 at DET	1	0	0	0	0	0	0	0	1	0	11:31
Feb. 12 at CBJ	1	0	0	0	0	0	0	0	0	0	12:34
Feb. 14 at MIN	1	1	0	1	0	0	0	0	2	1	14:02
Feb. 15 at PIT	1	0	0	0	0	0	0	0	1	0	12:09
Feb. 17 at NJ	11	0	0	0	0	0	0	0	2	0	10:30
Feb. 19 at FLA	1	1	0	1	0	0	0	0	3	1	12:48
Feb. 21 at TB]	0	0	0	0	0	0	0	3	0	14:26
Feb. 23 at CAR	1	0	0	0	0	0	0	0	1	0	13:13
Feb. 26 vs. CHI	1	0	0	0	2	0	0	0	6	0	10:04
Feb. 27 at COL	1	0	0	0	0	0	0	0	2	- <u>2</u> 0	13:49
Feb. 29 vs. BUF Mar. 2 vs. CGY	1	0	_	1	0	0	0	0	6 0	2	12:14
Mar. 2 vs. CGY Mar. 3 at LA	1	0	0	0	2	0	0	0	2	0	19:00 13:10
Mar. 5 at LA Mar. 5 vs. EDM	1	0	1	1	0	0	0	0	2	1	18:35
Mar. 5 vs. EDM Mar. 8 at STL	1	0	0	0	0	0	0	0	2	0	15:45
Mar. 10 at DAL	1	0	0	0	0	0	0	0	1	-1	16:05
Mar. 12 at COL	1	0	0	0	0	0	0	0	3	-1 -1	17:43
Mar. 12 at COL Mar. 14 vs. DET	1	0	0	0	0	0	0	0	0	0	14:50
Mar. 14 vs. DE1	1	0	0	0	0	0	0	0	1	0	14:20
Mar. 18 vs. NSH	1	0	0	0	0	0	0	0	0	0	12:45
Mar. 19 at SJ	l l	U	V	U	U	Healthy Scratch		U	V	V	14.40
Mar. 21 vs. STL	1	0	0	0	0	0	0	0	2	-1	13:12
Mar. 25 vs. BOS	1	0	0	0	0	0	0	0	0	-1	10:51
Mar. 28 vs. SJ	1	0	0	0	0	0	0	0	4	0	17:16
Mar. 31 at PHX	1	0	0	0	0	0	0	0	3	0	14:54
Apr. 1 vs. EDM	1	0	1	1	0	0	0	0	0	-1	14:45
Apr. 3 at VAN	1	0	0	0	0	0	0	0	2	1	17:21
Apr. 5 at EDM	i	Ö	0	0	0	0	Ö	0	2	-1	13:49
Apr. 7 at CGY	1	0	1	1	0	0	0	0	2	0	12:36
Totals	71	ğ	14	23	14	ž	ŏ	ž	125	-7	1.034:59
will								_	160		HOUTIOU



1 JONAS HILLER

Goaltender

Catches: Right Height: 6-2 Weight: 194 Born: Feb. 12, 1982; Felben Wellhausen, Switzerland Acquired: Signed as a free agent, May 25, 2007

Age: 30; turns 31 on Feb. 12, 2013 **Hometown:** Felben Wellhausen, Switzerland

Drafted: Not drafted

2011-12 Statistics

	GP	W	L	T	GA	MIN	SAVES	S SHOT	SGAA	SV%
Home	39	19	16	2	98	2183	977	1075	2.69	.909
Road	34	10	14	10	84	2069	862	946	2.43	.911
Season	73	29	30	12	182	4253	1839	2021	2.57	.910

STATS	GPI	Min	W	L	OT	SO	GA	GAA	Saves	Sv %
Season	73	4253	29	30	12	4	182	2.57	1839	.910
Career	250	13971	118	91	21	15	589	2.53	6580	.918

2011-12 Regular Season: Appeared in his fifth NHL season with Anaheim, going 29-30-12 with four shutouts, a 2.57 GAA and .910 SV%...set franchise records for both games played (73) and starts (73) in a season...completed the season just one win shy of matching his career high (30 in 2009-10)...started a club-record 32 consecutive games from Jan. 12-Mar. 18, going 17-10-5 with a 1.92 GAA (62 GA/1939 MIN) and .927 SV% (789-of-851), including three shutouts (Jan. 13 @ EDM, Feb. 19 @ FLA, Mar. 14 vs. DET)...the streak was the NHL's longest since San Jose's Antti Niemi's had a 34-game streak from Jan.15-Apr. 4, 2011...started 38 of Anaheim's final 41 games of 2011-12, going 19-13-6 with a .922 SV% (940-of-1020) and 2.08 GAA (80 GA/2302 MIN)...allowed two-or-fewer goals in 25 of his last 39 decisions... from Jan. 1 to the end of the regular season, ranked tied for sixth in wins (20, with NJ's Brodeur) and eighth in GAA (2.11, min. 20 appearances)...overall, led the NHL in starts (73) and co-led in appearances (73, also NSH's Rinne)...named the NHL's First Star for Feb. 13-19 after going 3-0-1 with one shutout, a 0.98 GAA, and .961 SV% in four games...made his 70th appearance of 2011-12, setting a franchise record (previously Guy Hebert, 1998-99) in a 3-1 win, Mar. 28 vs. SJ...made his club-record 69th start of 2011-12, Mar. 25 vs. BOS... earned his 15th career shutout (fourth of season) in a 4-0 win, Mar. 14 vs. DET...set a club record with his 24th consecutive start, surpassing the previous record co-held by J.S. Giguere (2001) and Guy Hebert (1997), Mar. 2 vs. CGY...stopped all 31 shots for his 14th career shutout (third of the season) in a 2-0 win, Feb. 19 @ FLA...went nine consecutive games (6-0-3) without a loss in regulation, Feb. 3-21...compiled a season-high five-game win streak, Jan. 13-22, posting a 1.40 GAA (7 GA/300 MIN) and .956 SV% (153-of-160)...made a season-tying 43 saves in a 3-2 win, Jan. 22 vs. COL...secured his 100th career win and 13th career shutout (second of season) on Jan. 13 @ EDM, stopping all 33 shots faced...also extended his shutout streak in EDM to a career-high 131:08 (still active)...appeared in his 200th career NHL game, Dec. 4 vs. MIN...faced a season-high 47 shots and made a season-tying 43 saves in a 4-3 OTL, Dec. 2 vs. PHI...recorded his fifth win and picked up his fifth career assist, Nov. 11 vs. VAN (first assist since Dec. 31, 2010 vs. PHI)...earned his 12th career shutout and first of the 2011-12 season on Oct. 14 vs. SJ, stopping all 31 shots...started each of Anaheim's first four regular season games, posting a 3-1-0 record (including one shutout) with a 1.71 GAA (7 GA/245 MIN) and .934 SV% (99-of-106).

CARE	ER STATIS	TICS													
]	REG	ULA	AR SEA	ASON	1					PLA	YOFFS
Season	Team	League	GP	MIN	GA	SO	GAA	SV%	W-L-OT	GP	MIN	GA	SO	GAA	W-L
2003-04	Lausanne	Swiss-A	10	710	42	1	3.60	-	3-8-1	4	251	7	0	1.70	4-0-0
2004-05	Davos	Swiss-A	43	2519	95	8	2.26	-	26-12-4	15	932	34	0	2.19	12-3-0
2005-06	Davos	Swiss-A	44	2676	110	3	2.47	-	23-16-5	15	900	45	1	3.00	9-6-0
2006-07	Davos	Swiss-A	44	2656	115	3	2.60	-	28-16-0	19	1138	39	3	2.05	12-7-0
2007-08	ANAHEIM	NHL	23	1223	42	0	2.06	.927	10-7-1	-	-	-	-	-	-
	Portland	AHL	6	370	13	0	2.11	.929	3-1-1-1	-	-	-	-	-	-
2008-09	ANAHEIM	NHL	46	2486	99	4	2.39	.919	23-15-1	13	807	30	2	2.23	7-6
2009-10	ANAHEIM	NHL	59	3338	152	2	2.73	.918	30-23-6	-	-	-	-	-	-
	Switzerland	Olympics	5	316	13	0	2.47	.918	1-3-0	-	-	-	-	-	-
2010-11	ANAHEIM	NHL	49	2672	114	5	2.56	.924	26-16-3	-	-	-	-	-	-
2011-12	ANAHEIM	NHL	73	4253	182	4	2.57	.910	29-30-12	-	-	-	-	-	<u>-</u>
NHL Tot	tals		250	13,971	589	15	2.53	.918	118-91-21	13	807	30	2	2.23	7-6

2011-12 Single Game Highs:
Saves: 43, two times (last: Jan. 22 vs. COL)
Shots Faced: 47, Dec. 2 vs. PHI
#Goals Against: 6, Feb. 1 vs. DAL
Winning Streak: Five games, Jan. 13-22
*Losing Streak: Five games, twice
(last: Nov. 13-27; 0-4-1)
Shutout Sequence: 112:58, Oct. 8-16
(spanning three games)
*Consecutive Games Played: 32 games, Jan. 12-Mar. 18
*Consecutive Starts: 32 games, Jan. 12-Mar. 18
Penalty Shots: 1-for-2, Nov. 9 vs. NSH (Erat successful) and Apr. 3 at VAN (Booth unsuccessful)
*career high; #ties career high



1 JONAS HILLER Goaltender

Game	GP	Min	GA	W-L-T	EN	Shutouts	Shots	Saves	PIM	Points	GAA
Oct. 7 at BUF	1	60	4	0-1-0	0	0	21	25	0	0	4.00
Oct. 8 vs. NYR		65	1	1-1-0	0	0	14	15	0	0	0.92
Oct. 14 vs. SJ	1	60 60	2	2-1-0 3-1-0	0	0	31 28	31 30	0	0	0.00 2.00
Oct. 16 vs. STL Oct. 17 at SJ		60		3-1-0	U	Did Not Play	20	30	U	U	2.00
Oct. 21 vs. DAL	1	59	3	3-2-0	0	0	16	19	0	0	3.05
Oct. 23 vs. PHX	1	28	5	3-3-0	0	0	14	19	0	0	10.71
Oct. 25 at CHI		65	2	3-3-1	0	0	33	35	0	0	1.85
Oct. 27 at MIN Oct. 29 at NSH	1	60 60	<u>2</u> 3	4-3-1 4-4-1	0	0	23 26	25 29	0	0	2.00 3.00
Oct. 29 at NSFI	'	60	3	4-4-1	U	Did Not Play	20	29	U	U	3.00
Nov. 1 at WSH	1	62	5	4-4-2	0	0	35	40	0	0	4.84
Nov. 3 at NYR	1	65	1	4-4-3	0	0	24	25	0	0	0.92
Nov. 5 at DET	1	51	5	4-5-3	0	0	40	45	0	0	5.88
Nov. 9 vs. NSH Nov. 11 vs. VAN	1	58 60	3	4-6-3 5-6-3	0	0	28 38	32 41	0	0	4.14 3.00
Nov. 13 vs. MIN	1	20	3	5-7-3	0	0	12	15	0	0	9.00
Nov. 16 at LA	1	65	1	5-7-4	0	0	36	37	0	0	0.92
Nov. 17 vs. LA			_		-	Did Not Play			_		
Nov. 20 vs. DET	1	59	3	5-8-4	0	1	26	29	0	0	3.05
Nov. 23 at PHX Nov. 25 vs. CHI	1	60 44	<u>4</u> 5	5-9-4 5-9-4	0	0	25 28	29 33	0	0	4.00 6.82
Nov. 27 vs. TOR	1	58	4	5-10-4	ő	1	23	27	Ö	0	4.14
Nov. 30 vs. MTL	1	59	1	6-10-4	Ö	0	19	20	Ö	0	1.02
Dec. 2 vs. PHI	1	63	4	6-10-5	0	0	43	47	0	0	3.81
Dec. 4 vs. MIN Dec. 6 vs. LA	1	59 60	<u>4</u> 2	6-11-5 7-11-5	0	0	31 37	35	0	0	4.07 2.00
Dec. 6 Vs. LA Dec. 8 at STL	1	60	3	7-11-5 7-12-5	0	1	20	39 23	0	0	3.00
Dec. 10 at NSH	<u> </u>	50	J	7 1E-U	V	Did Not Play	LV	۷.	V	J	0.00
Dec. 14 vs. PHX	1	60	1	8-12-5	0	0	19	20	0	0	1.00
Dec. 16 at CHI	1	60	4	8-13-5	0	0	20	24	0	0	4.00
Dec. 17 at WPG Dec. 19 at DAL	1	60	5	8-14-5	0	Did Not Play 0	28	33	0	0	5.00
Dec. 19 at DAL Dec. 22 at LA	+	65	2	8-14-5 8-14-6	0	0	32	34	0	0	1.85
Dec. 26 at SJ	i	60	2	9-14-6	Ö	Ö	36	38	Ö	Ö	2.00
Dec. 29 vs. VAN	1	28	4	9-15-6	0	0	12	16	0	0	8.57
Dec. 31 vs. COL		59	4	9-16-6	0	0	22	26	0	0	4.07
Jan. 4 vs. SJ Jan. 6 vs. NYI	1	58 60	3	9-17-6 10-17-6	0	0	33 19	36 21	0	0	3.10 2.00
Jan. 8 vs. CBJ	1	19	1	10-17-6	0	0	7	8	0	0	3.16
Jan. 10 vs. DAL		10		10 17 0	·	Did Not Dress	•		v		0.10
Jan. 12 at CGY	1	62	1	10-17-7	0	0	18	19	0	0	0.97
Jan. 13 at EDM	1	60 60	0 2	11-17-7 12-17-7	0	0	33 21	33 23	0	0	0.00 2.00
Jan. 15 at VAN Jan. 18 vs. PHX	1	60	2	13-17-7	0	0	25	27	0	0	2.00
Jan. 21 vs. OTT	1	60	1	14-17-7	ő	0	31	32	Ö	0	1.00
Jan. 22 vs. COL	1	60	2	15-17-7	0	0	43	45	0	0	2.00
Jan. 24 at DAL		58	11	15-18-7	0	0	15	16	0	0	1.03
Jan. 31 at PHX Feb. 1 vs. DAL	1	60 60	6	16-18-7 16-19-7	0	0	25 20	26 26	0	0	1.00 6.00
Feb. 3 vs. CBJ	1	64	3	16-19-8	0	0	18	21	0	0	2.81
Feb. 6 vs. CGY	i	65	2	17-19-8	0	0	24	26	Ö	0	1.85
Feb. 8 vs. CAR	1	62	2	18-19-8	0	0	31	33	0	0	1.94
Feb. 10 at DET	1	65	1	18-19-9	0	0	23	24	0	0	0.92
Feb. 12 at CBJ Feb. 14 at MIN	1	60 60	3	19-19-9 20-19-9	0	0	24 17	27 18	0	0	3.00 1.00
Feb. 15 at PIT	1	60	1	21-19-9	0	0	25	26	0	0	1.00
Feb. 17 at NJ	1	65	2	21-19-10	Ö	Ö	25	27	Ŏ	Ō	1.85
Feb. 19 at FLA		60	0	22-19-10	0	1	31	31	0	0	0.00
Feb. 21 at TB Feb. 23 at CAR	1	59 65	3	22-20-10 23-20-10	0	0	13 30	16 32	0	0	3.05 1.85
Feb. 26 vs. CHI	1	60	1	24-20-10	0	0	18	19	0	0	1.00
Feb. 27 at COL	1	60	4	24-21-10	0	0	19	23	0	0	4.00
Feb. 29 vs. BUF		58	2	24-22-10	0	0	22	24	0	0	2.07
Mar. 2 vs. CGY	1	60	2	25-22-10	0 1	0	27	29	0	0	2.00
Mar. 3 at LA Mar. 5 vs. EDM	1	59 60	3 2	25-23-10 26-23-10	0	0	16 34	19 36	0	0	3.05 2.00
Mar. 8 at STL	1	58	3	26-24-10	0	0	24	27	0	0	3.10
Mar. 10 at DAL	i	60	1	26-25-10	1	0	21	22	Ō	0	1.00
Mar. 12 at COL	1	62	3	26-25-11	0	0	30	33	0	0	2.90
Mar. 14 vs. DET Mar. 16 at LA	1	60 60	3	27-25-11 27-26-11	0 1	0	23 39	23 42	0	0	0.00 3.00
Mar. 18 vs. NSH	1	59	2	27-20-11	1	0	24	26	0	0	2.03
Mar. 19 at SJ				II	<u> </u>	Did Not Play	<u></u>		·	· ·	2.00
Mar. 21 vs. STL	1	60	3	28-27-11	0	0	35	38	0	0	3.00
Mar. 25 vs. BOS	1	59	3	28-28-11	0	0	22	25	0	0	3.05
Mar. 28 vs. SJ Mar. 31 at PHX	1	60	1	29-28-11	0	0 Did Not Play	28	29	0	0	1.00
Apr. 1 vs. EDM	1	59	2	29-29-11	0	0	13	15	0	0	2.03
Apr. 3 at VAN	i	65	4	29-29-12	Ö	0	35	39	Ö	Ö	3.69
Apr. 5 at EDM						Did Not Play					
Apr. 7 at CGY	72	60	5 102	29-30-12 29-30-12	0 4	0 8	18	23 2.021	0 0	0	5.00
Totals	73	4.252:31	182	23-3U-12	4	0	1.839	2.021	U		2.57



11 SAKU KOIVU Center

Age: 37; turns 38 on Nov. 23, 2012

Born: Nov. 23, 1974; Turku, Finland Hometown: Turku, Finland

Acquired: Signed as a free agent, July 8, 2009

Shoots: Left Height: 5-10 Weight: 180

Drafted: By Montreal in the first round (21st overall) of the 1993 NHL Entry

Draft

2011-12 Statistics Home: 39, 8-16=24, +6 Road: 35, 3-11=14, +1 Total: 74, 11-27=38, +7

STATS	GP	G	A	Pts	PIM	PPG	SHG	GWG	Shots	Shot%
Season	74	11	27	38	50	0	0	1	107	10.3
Career	1012	236	540	776	745	75	10	45	1888	12.5
REAL T	TIME									
TOI	TOI/Game	Faceof	f W-L	FO Win %	Hits	Takeaways	Giveaways	Blocke	d Shots	+/-
1341:18	18:07	646-587	7	52.4	56	35	40	24		+7

2011-12 Regular Season: Appeared in his 16th NHL season, his third with Anaheim...scored 11-27=38 points with a +7 rating and 50 PIM in 74 games...ranked tied for first on the club in takeaways (35), second in shifts-per-game (24.5), tied for second in plus/minus, and third in assists...among team forwards, ranked fourth in TOI (18:07)...also led Anaheim in faceoff wins (646) and faceoff percentage (52.4), and ranked second in faceoff attempts (1,233)...finished the season with assists in three of his last four games (0-3=3) and 0-5=5 points in his last eight contests, Mar. 21-Apr. 7...appeared in his 1,000th NHL game on Mar. 12 @ COL and his 200th game as a Duck on Feb. 26 vs. CHI...collected 4-3=7 points in a three-game stretch from Jan. 6-10, including consecutive three-point contests on Jan 8 vs. CBJ (1-2=3) and Jan. 10 vs. DAL (3-0)...became the 12th different Duck to score a hat trick (36th time total) on Jan. 10...marked his second career hat trick and his first since Nov. 18, 2002 w/MTL vs. PIT...missed eight games with a groin strain, Dec. 10-29...collected his 100th point as a Duck, Oct. 23 vs. PHX.


			REGULAR SEASON							AY(DFF S	5	
Season	Team	League	GP	G	A	P	PIM	+/-	GP	G	A	P	PI
1995-96	MONTREAL	NHL	82	20	25	45	40	-7	6	3	1	4	8
1996-97	MONTREAL	NHL	50	17	39	56	38	+7	5	1	3	4	10
1997-98	MONTREAL	NHL	69	14	43	57	48	+8	6	2	3	5	2
	Finland	Olympics	6	2	8	10	4	-	-	-	-	-	-
1998-99	MONTREAL	NHL	65	14	30	44	38	- 7	-	-	-	-	-
1999-00	MONTREAL	NHL	24	3	18	21	14	+7	-	-	-	-	-
2000-01	MONTREAL	NHL	54	17	30	47	40	+2	-	-	-	-	-
2001-02	MONTREAL	NHL	3	0	2	2	0	0	12	4	6	10	4
2002-03	MONTREAL	NHL	82	21	50	71	72	+5	-	-	-	-	-
2003-04	MONTREAL	NHL	68	14	41	55	52	- 5	11	3	8	11	10
2004-05	TPS Turku	Finland	20	8	8	16	28	-	6	3	2	5	30
2005-06	MONTREAL	NHL	72	17	45	62	70	+1	3	0	2	2	2
	Finland	Olympics	8	3	8	11	12	-	-	-	-	-	-
2006-07	MONTREAL	NHL	81	22	53	75	74	-21	-	-	-	-	-
2007-08	MONTREAL	NHL	77	16	40	56	93	-4	7	3	6	9	4
2008-09	MONTREAL	NHL	65	16	34	50	44	+4	4	0	3	3	2
2009-10	ANAHEIM	NHL	71	19	33	52	36	+14	-	-	-	-	-
	Finland	Olympics	6	0	2	2	6	+1	-	-	-	-	-
2010-11	ANAHEIM	NHL	75	15	30	45	36	-8	6	1	6	7	6
2011-12	ANAHEIM	NHL	74	11	27	38	50	+7	-	-	-	-	_
NHL To	tals		1012	236	540	776	745	+3	60	17	38	55	48
Anahein	n Totals		220	45	90	135	122	+13	6	1	6	7	6

2011-12 Single Game Highs
#Goals: 3, Jan. 10 vs. DAL
Assists: 2, five times (last: Jan. 8 vs. CBJ)
Points: 3, two times (last: Jan. 10 vs. DAL; 3-0=3)
PIM: 10, Feb. 29 vs. BUF
TOI: 22:42, Dec. 2 vs. PHI
Shots: 5, Jan. 10 vs. DAL
Plus/Minus: +3, Nov. 1 @ WSH
Goal Streak: Two games, Jan. 8-10 (4-2=6)
Assist Streak: Two games, five times (last: Apr. 1-3;
0-2=2)
Point Streak: Four games, Nov. 17-25 (2-3=5)
Penalty Shots: None
*career high; #ties career high
8,



11 SAKU KOIVU Center

Game	GP	Goals	Assists	Points	PIM	PP	SH	GWG	Shots	+/-	TOI
Oct. 7 at BUF	GF	0	0	0	4	0	0	0	3110ts	+/- -1	14:20
Oct. 8 vs. NYR	i	Ö	0	Ö	2	Ö	Ö	Ö	0	0	20:33
Oct. 14 vs. SJ	1	0	0	0	0	0	0	0	1	0	17:55
Oct. 16 vs. STL	1	0	0	0	0	0	0	0	0	1	19:15
Oct. 17 at SJ	1	0	2	2	0	0	0	0	2	1	18:32
Oct. 21 vs. DAL	1	0	0	0	0	0	0	0	1	-2	15:38
Oct. 23 vs. PHX	1	0	1	1	0	0	0	0	0	-1	19:04
Oct. 25 at CHI Oct. 27 at MIN	1	0	0	0	0	0	0	0	2	-2 1	19:00 17:02
Oct. 27 at Milh Oct. 29 at NSH	1	0	0	0	0	0	0	0	1	-1	15:20
Oct. 29 at NST	1	0	0	0	2	0	0	0	2	1	19:15
Nov. 1 at WSH	i	Ĭ	1	2	0	0	0	0	1	3	20:30
Nov. 3 at NYR	i	Ö	Ö	0	Ö	Ö	Ö	Ö	i	0	19:39
Nov. 5 at DET	1	0	0	0	0	0	0	0	3	0	16:34
Nov. 9 vs. NSH	1	0	0	0	0	0	0	0	3	-3	15:42
Nov. 11 vs. VAN	1	1	0	1	0	0	0	0	3	1	18:18
Nov. 13 vs. MIN	1	0	0	0	2	0	0	0	1	0	19:51
Nov. 16 at LA	1	0	0	0	0	0	0	0	1	0	21:21
Nov. 17 vs. LA	1	0	1	1	2	0	0	0	1	0	20:02
Nov. 20 vs. DET Nov. 23 at PHX	1	1	0	1	0	0	0	0	1	0	15:51 15:34
Nov. 25 at PHA Nov. 25 vs. CHI	1	0	2	2	2	0	0	0	1	2	16:40
Nov. 27 vs. TOR	+	0	0	0	2	0	0	0	2	<u>-1</u>	16:02
Nov. 30 vs. MTL	1	0	0	0	0	0	0	0	1	-1	20:08
Dec. 2 vs. PHI	i	Ö	2	2	4	0	Ö	Ö	Ö	1	22:42
Dec. 4 vs. MIN	i	1	0	1	Ö	Ö	Ö	Ö	3	i	16:17
Dec. 6 vs. LA	1	Ô	0	0	0	0	0	0	2	2	19:10
Dec. 8 at STL	1	0	1	1	0	0	0	0	1	1	8:42
Dec. 10 at NSH						jured-Groin Stra					
Dec. 14 vs. PHX						jured-Groin Stra					
Dec. 16 at CHI						iured-Groin Stra					
Dec. 17 at WPG Dec. 19 at DAL						njured-Groin Stra niured-Groin Stra					
Dec. 19 at DAL Dec. 22 at LA						ijured-Groin Stra					
Dec. 26 at SJ						ijured-Groin Stra					
Dec. 29 vs. VAN						jured-Groin Stra					
Dec. 31 vs. COL	1	0	2	2	0	0	0	0	0	1	19:18
Jan. 4 vs. SJ	1	0	0	0	2	0	0	0	2	0	19:36
Jan. 6 vs. NYI	1	0	1	1	0	0	0	0	1	1	17:50
Jan. 8 vs. CBJ	1	1	2	3	0	0	0	0	1	2	18:50
Jan. 10 vs. DAL	1	3	0	3	0	0	0	1	5	2	17:50
Jan. 12 at CGY	1	0	0	0	0	0	0	0	2	-1	18:42
Jan. 13 at EDM	1	0	0	0	0	0	0	0	1	1	18:38
Jan. 15 at VAN Jan. 18 vs. PHX		0	1	1	0	0	0	0	0	1	17:48
Jan. 18 vs. PHX Jan. 21 vs. OTT	1	0	0	0	<u>2</u> 2	0	0	0	1	1	15:19 17:34
Jan. 22 vs. COL	1	0	0	0	0	0	0	0	1	-1	17:44
Jan. 24 at DAL	i	0	Ö	Ö	Ö	0	0	0	3	0	18:24
Jan. 31 at PHX	i	Ŏ	Ĭ	Ĭ	Ö	Ö	Ö	Ö	Ö	-1	18:16
Feb. 1 vs. DAL	1	0	0	0	2	0	0	0	3	-1	17:36
Feb. 3 vs. CBJ	1	0	0	0	0	0	0	0	0	-1	19:29
Feb. 6 vs. CGY	1	0	0	0	0	0	0	0	0	0	21:40
Feb. 8 vs. CAR	1	1	0	1	0	0	0	0	3	1	17:24
Feb. 10 at DET		0	0	0	0	0	0	0	3	0	21:00
Feb. 12 at CBJ	1	0	1	1	2	0	0	0	1	-1	17:40
Feb. 14 at MIN	1	0	0	0	0	0	0	0	0	1	17:42 16:46
Feb. 15 at PIT Feb. 17 at NJ	1	0	0	0	0	0	0	_	1	2	
Feb. 17 at NJ Feb. 19 at FLA	1	0	1	1	0	0	0	0	1	1	22:02 16:59
Feb. 21 at TB	1	1	1	2	0	0	0	0	3	2	19:22
Feb. 23 at CAR	i	Ö	Ö	0	Ö	Ö	Ö	Ö	1	0	20:15
Feb. 26 vs. CHI	i	Ö	Ŏ	Ö	Ö	Ö	Ö	Ö	3	ĭ	19:24
Feb. 27 at COL	11	0	0	0	0	0	0	0	1	0	18:03
Feb. 29 vs. BUF	1	0	0	0	10	0	0	0	2	0	20:26
Mar. 2 vs. CGY	1	0	0	0	4	0	0	0	3	0	19:05
Mar. 3 at LA	11	0	0	0	0	0	0	0	1	-1	18:20
Mar. 5 vs. EDM	1	0	0	0	0	0	0	0	1	1	17:15
Mar. 8 at STL	1	0	0	0	0	0	0	0	4	0	19:22
Mar. 10 at DAL Mar. 12 at COL	1	0	0	0	<u>0</u> 2	0	0	0	3	-1 -2	20:47 19:01
Mar. 12 at COL Mar. 14 vs. DET	1	0	1	1	0	0	0	0	1	<u>-2</u> 1	17:03
Mar. 14 vs. DE I	1	0	0	0	0	0	0	0	0	-1	19:13
Mar. 18 vs. NSH	1	0	0	0	0	0	0	0	0	-1 -2	17:08
Mar. 19 at SJ	1	Ö	Ö	0	0	Ö	Ö	Ö	1	-1	18:36
Mar. 21 vs. STL	i	Ö	Ĭ	1	2	0	0	Ö	1	1	16:23
Mar. 25 vs. BOS	1	0	0	0	0	0	0	0	1	-1	18:23
Mar. 28 vs. SJ	1	0	1	1	0	0	0	0	Ö	1	15:35
Mar. 31 at PHX	1	0	0	0	2	0	0	0	3	0	18:17
Apr. 1 vs. EDM	1	0	1	1	0	0	0	0	4	-1	17:05
Apr. 3 at VAN	1	0	1	1	0	0	0	0	0	-1	17:13
Apr. 5 at EDM	1	0	0	0	0	0	0	0	0	-1	15:05
Apr. 7 at CGY Totals	74	0	1	1	0	0	0	0	3	-1	16:43 1.341:18
		11	27	38	50	0	0	. 1	107	. /	ערירו/גיר



2011-12 Statistics Home: 36, 0-5=5, +1 Road: 38, 0-8=8, -1 Total: 74, 0-13=13, 0

32 TONI LYDMAN

Defenseman

Shoots: Left Height: 6-1 Weight: 208 Age: 34; turns 35 on Sept. 25, 2012

Born: Sept. 25, 1977; Lahti, Finland Hometown: Lahti, Finland

Drafted: By Calgary in the fourth round (89th overall) of the 1996 NHL Entry Draft

Acquired: Signed as a free agent, July 1, 2010

STATS	GP	G	Α	Pts	PIM	PPG	SHG	GWG	Shots	Shot%
Season	74	0	13	13	46	0	0	0	46	0.0
Career	812	36	200	236	539	10	0	3	961	3.7
REAL T	IME									
TOI	TOI/Game	Faceoff	W-L	FO Win %	Hits	Takeaways	Giveaways	Blocke	d Shots	+/-
1398:41	18:54	0-0		0.0	134	13	35	153		0


2011-12 Regular Season: Appeared in his 11th NHL season, his second with Anaheim...collected 0-13=13 points with an even plus/minus rating and 46 PIM in 74 games...ranked second on the club in blocked shots (153) and shorthanded TOI (231:09), fourth in hits (134) and sixth in TOI/G (18:54)...was a plus-or-even in 30 of his last 36 games (+13)...had three two-game point streaks during the season, including, Mar. 2-3 (1-1=2), Nov. 23-25 (1-1=2) and Oct. 30-Nov.1 (1-1=2)...missed five games with an upper body injury, including Apr. 1-3 and Mar. 18-21...earned his 200th career NHL assist, Mar. 3 @ LA...appeared in his 800th career contest, Mar. 2 vs. CGY...was scratched with an illness, Jan. 22 vs. COL...appeared in his 100th game as a Duck, Nov. 30 vs. MTL...tied a career-high with six PIM, Nov. 17 vs. LA...logged a season-high 26:12 TOI, Nov. 1 @ WSH...collected points in three-of-four contests (0-3=3) from Oct. 27-Nov. 1...made his season debut on Oct. 14 vs. SJ after missing Anaheim's season-opening games in Helsinki and Stockholm, along with the entire preseason recovering from offseason shoulder surgery.

CARE	ER STATIST	ΓICS											
				RE	GUI	AR	SEAS	ON		PL.	AY(OFFS	3
Season	Team	League	GP	G	Α	P	PIM	+/-	GP	G	Α	P	PIM
2000-01	CALGARY	NHL	62	3	16	19	30	-7	-	-	-	-	-
2001-02	CALGARY	NHL	79	6	22	28	52	-8	-	-	-	-	-
2002-03	CALGARY	NHL	81	6	20	26	28	-7	-	-	-	-	-
2003-04	CALGARY	NHL	67	4	16	20	30	+6	6	0	1	1	2
2004-05	HIFK Helsinki	Finland	8	1	2	3	2	-	5	0	3	3	0
2005-06	BUFFALO	NHL	75	1	16	17	82	+9	18	1	4	5	18
	Finland	Olympics	8	1	0	1	10	-	-	-	-	-	-
2006-07	BUFFALO	NHL	67	2	17	19	55	+10	16	2	2	4	14
2007-08	BUFFALO	NHL	82	4	22	26	74	+1	-	-	-	-	-
2008-09	BUFFALO	NHL	80	3	20	23	70	0	-	-	-	-	-
2009-10	BUFFALO	NHL	67	4	16	20	30	+10	6	0	1	1	6
	Finland	Olympics	6	0	0	0	2	+1	-	-	-	-	-
2010-11	ANAHEIM	NHL	78	3	22	25	42	+32	6	0	0	0	2
2011-12	ANAHEIM	NHL	74	0	13	13	46	0	-	-	-	-	
NHL Tot	tals		812	36	200	236	539	+46	52	3	8	11	42
Anahein	n Totals		152	3	35	38	88	+32	6	0	0	0	2



32 TONI LYDMAN Defenseman

St. 7 St. St	Game	GP	Goals	Assists	Points	PIM	PP	SH	GWG	Shots	+/-	TOI
10 10 10 10 10 10 10 10												
## Company Com		1	0	0	0				0	0	0	20:03
The color of the		1						· ·				
Section Color Co		i			· ·							
Color Colo		1	0	0	0		0	0		1	0	
1944 1945 1	Oct. 23 vs. PHX	1	0	0	0	0	0	0	0	1	0	
Company Comp		1										
SC. SHA ISSI. 1												
Sec. 14 15 1		1										
No. 3 at NYF 0		1		- !	+							
Sec. 4 Fig. 1 0 0 0 0 0 0 0 1 14/38		1		0	0					1		
100 100 150		i	_							Ó		
Sec. 13.94 No.		1								Ĭ		
Sect Set LA		1	0	1	1	0	0	0	0	0	2	
SOV_PUR_A		1								· ·		
Sec. 2017 Sec.										· ·		
Society Per		1										
Sec. 25.03 CH		1		0	0					3		
Nov. 279. COR.		1		1	1					1		
Sec. 2009, MIT		1								 		
Dec. 2 yes PHI		1										
Dec. A. MIN												
Company Comp		11	0		0	2	0	0				17:19
Dec. 10 at NSF 1		1								· ·		
Dec. 14 Dec. 14 Dec. 15 Dec.										· ·		
Bee, 16 BCH		1	-							0		
DEC. 174 MVPC 1 0 0 0 0 0 0 0 0 0 1 1843 DEC. 22 ELIA 1 1 0 1 1 1 0 0 0 0 0 0 1 1 233 DEC. 22 ELIA 1 1 0 1 1 1 0 0 0 0 0 0 0 1 1 233 DEC. 22 ELIA 1 1 0 1 1 1 0 0 0 0 0 0 0 1 1 233 DEC. 23 ELIA 1 1 0 0 1 1 1 0 0 0 0 0 0 0 0 0 0 0 1 1 233 DEC. 23 ELIA 1 1 0 0 0 0 0 0 0 0 0 0 0 0 0 0 0 0 0 0		1								1		
Dec. 19 at DAL		1										
DBC, 22 at IA.		1										
Dec. 29.8 ANN 1		1		1	1						1	
Dec. 29.8. VAN 1 0 0 0 2 0 0 0 0 0 2 12.33 Dec. 31.9. CO 1 1 0 0 0 0 0 0 0 0 0 0 0 0 17.32 Ban 4.9. SN 1 0 0 0 0 0 0 0 0 0 0 0 0 17.32 Ban 6.9. SN 1 1 0 0 0 0 0 0 0 0 0 0 0 1 1 18.31 Ban 6.9. SN 1 1 0 0 0 0 0 0 0 0 0 0 0 0 1 1 18.31 Ban 1.9. CB1 1 0 0 0 0 0 0 0 0 0 0 0 0 0 0 1 18.33 Ban 1.9. CB1 1 0 0 0 0 0 0 0 0 0 0 0 0 0 0 0 18.33 Ban 1.9. CB1 1 0 0 0 0 0 0 0 0 0 0 0 0 0 0 0 18.33 Ban 1.9. CB1 1 0 0 0 0 0 0 0 0 0 0 0 0 0 0 0 0 18.33 Ban 1.9. CB1 1 0 0 0 0 0 0 0 0 0 0 0 0 0 0 0 0 18.33 Ban 1.9. CB1 1 0 0 0 0 0 0 0 0 0 0 0 0 0 0 0 0 0 0		1		0	0						0	
		1	0		0		0	0	0	0		
Bin. Bis. Styl	Dec. 31 vs. COL	1	0	0	0	0	0	0	0	0	0	18:03
Section Sect		1		0								
Jan. 19								·				
Jan. 12 at CGY				0	0							
Jan. 15 at VAN		1		1	1							
Jan. 15 at VAN		1										
Jan 18 ks PHX		1										
Jan 21 vs. OIT		-	_						_			
Jan 22 vs. COL		i								1		
Jan. 31 at PHX 1 0 1 1 1 0 0 0 0 0 0 1 1 1 1821 Feb. 1vs. DAL 1 0 0 0 0 0 0 0 0 0 0 0 17:42 Feb. 3vs. CBJ 1 0 0 0 0 0 0 0 0 0 0 0 0 17:42 Feb. 5vs. CGY 1 0 0 0 0 0 0 0 0 0 0 0 1 1 1 22:09 Feb. 8vs. CGH 1 0 0 0 0 0 0 0 0 0 0 0 1 1 1 22:09 Feb. 1s. CGH 1 0 0 0 0 0 0 0 0 0 0 0 0 1 1 1 22:09 Feb. 1s. CGH 1 0 0 0 0 0 0 0 0 0 0 0 0 1 19:34 Feb. 1s. CGH 1 0 0 0 0 0 0 0 0 0 0 0 0 0 0 1 19:34 Feb. 1s. At PHY 1 0 0 0 0 0 0 0 0 0 0 0 0 0 0 0 0 0 0						_	Scratched-Flu			· · · · · ·	•	10102
Feb. 1 vs. DAL	Jan. 24 at DAL	1	0	0	0	0	0	0	0	1	0	13:44
Feb. 3vs. CBI 1 0 0 0 0 2 0 0 0 0 0 17:42 Feb. 8vs. CGY 1 0 0 0 0 0 0 1 1 1 22:09 Feb. 8vs. CAR 1 0 0 0 0 0 0 0 0 0 1 1 1 22:09 Feb. 8vs. CAR 1 0 0 0 0 0 0 0 0 0 0 0 1 1 1 19:22 Feb. 10 at DET 1 0 0 0 0 0 0 0 0 0 0 0 0 1 19:13 Feb. 10 at DET 1 0 0 0 0 0 0 0 0 0 0 0 0 0 1 19:32 Feb. 10 at DET 1 0 0 0 0 0 0 0 0 0 0 0 0 0 0 0 1 19:32 Feb. 12 at CBI 1 0 0 0 0 0 0 0 0 0 0 0 0 0 0 0 0 1 12:15 Feb. 12 at CBI 1 0 0 0 0 0 0 0 0 0 0 0 1 1 17:10 Feb. 23 at CAR 1 0 0 0 0 0 0 0 0 0 0 0 0 17:10 Feb. 23 at CAR 1 0 0 0 0 0 0 0 0 0 0 0 0 0 0 17:00 Feb. 25 at CAR 1 0 0 0 0 0 0 0 0 0 0 0 0 0 0 0 0 0 0		1										
Feb. Rvs. CGR 1 0 0 0 0 0 0 0 1 1 1 22:09 Feb. Rvs. CGR 1 0 0 0 0 0 0 0 0 0 1 1 1 22:09 Feb. 10 at DET 1 0 0 0 0 0 0 0 0 0 0 0 1 19:24 Feb. 12 at CBJ 1 0 0 0 0 0 0 0 0 0 0 0 0 1 19:37 Feb. 10 at DET 1 0 0 0 0 0 0 0 0 0 0 0 0 0 0 0 0 0 0		1	-									
Feb. 10 at DET		1								0	0	
Feb. 10 at DET		1								1	1	
Feb. 12 at CB3		1									1	
Feb. 14 at MIN		1									<u> </u>	
Feb. 17 at N.		1	-									
Feb. 17 at N.I.		1										
Eeb. 19 at FLA 1 0 0 0 2 0 0 0 1 17:13 Feb. 23 at CAR 1 0 <t< td=""><td></td><td>j</td><td>_</td><td></td><td></td><td></td><td></td><td></td><td></td><td></td><td></td><td></td></t<>		j	_									
Feb. 23 at CAR		1		0		2			0		1	17:13
Feb. 26 vs. CHI 1 0 0 0 0 0 2 0 0 0 0 0 0 0 16:50 Feb. 27 at COI 1 0 0 0 0 0 0 0 0 0 0 0 2 1-1 18:50 Feb. 29 vs. BUF 1 0 0 0 0 0 0 0 0 0 0 1 19:18 Mar. 2 vs. CGY 1 0 1 1 0 0 0 0 0 0 0 0 1 19:18 Mar. 3 at I.A 1 0 1 1 1 0 0 0 0 0 1 1 2 19:18 Mar. 3 at I.A 1 0 0 0 0 0 0 0 1 1 1 2 19:13 Mar. 5 vs. EDM 1 0 0 0 0 0 0 0 1 1 1 1 19:22 Mar. 10 at DAL 1 0 0 0 0 0 0 0 0 0 1 1 -1 15:32 Mar. 10 at DAL 1 0 0 0 0 0 0 0 0 0 1 1 -1 19:32 Mar. 10 at DAL 1 0 0 0 0 0 0 0 0 0 1 1 -1 19:32 Mar. 16 at I.A 1 0 0 0 0 0 0 0 0 0 0 1 1 -1 19:32 Mar. 18 vs. DET 1 0 0 0 0 0 0 0 0 0 0 0 0 0 1 1 -1 19:32 Mar. 18 vs. NSH		1										
Feb. 27 at COI 1 0 0 0 0 0 0 0 0 0 0 2 -1 18:50 Feb. 29 vs. BUF 1 0 0 0 0 0 0 0 0 1 0 1 0 16:31 Mar. 2 vs. CGY 1 1 0 1 1 1 0 0 0 0 0 0 1 1 19:18 Mar. 3 at I A 1 0 1 1 1 0 0 0 0 0 0 1 2 19:13 Mar. 5 vs. FDM 1 0 0 0 0 0 0 0 1 1 2 19:13 Mar. 5 vs. FDM 1 0 0 0 0 0 0 0 1 1 1 19:22 Mar. 8 at STL 1 0 0 0 0 0 0 0 0 1 1 1 1 19:22 Mar. 10 at DAL 1 0 0 0 0 0 0 0 0 1 1 -1 15:32 Mar. 10 at DAL 1 1 0 0 0 0 0 0 0 0 0 1 1 -1 19:32 Mar. 12 at COL 1 0 0 0 0 0 0 0 0 1 1 -1 19:32 Mar. 14 vs. DET 1 0 0 0 0 0 0 0 0 0 0 1 1 19:32 Mar. 18 vs. NSH Mar. 18 vs. NSH Mar. 18 vs. NSH Mar. 21 vs. STL Mar. 25 vs. BOS 1 0 0 0 0 0 0 0 0 0 0 0 0 14:33 Mar. 21 vs. STL Mar. 3 at YAN Apr. 5 at FDM Apr. 3 at VAN Injured-Upper Body Injured-Upper Body Apr. 3 at VAN Apr. 5 at FDM Apr. 7 at CGY 1 0 0 0 0 0 0 0 0 0 0 0 0 0 0 0 0 0 0												
Feb. 29 vs. BUF 1 0 0 0 0 0 0 0 0 0 1 0 16:31 Mar, 2 vs. CGY 1 0 1 1 1 0 0 0 0 0 0 1 1 19:18 Mar, 2 vs. CGY 1 0 0 1 1 1 0 0 0 0 0 0 1 19:18 Mar, 3 at LA 1 0 1 1 1 0 0 0 0 0 0 1 1 2 19:13 Mar, 5 vs. EDM 1 0 0 0 0 0 0 0 0 1 1 1 2 19:33 Mar, 5 vs. EDM 1 0 0 0 0 0 0 0 0 0 1 1 1 1 19:22 Mar, 8 at STL 1 0 0 0 0 0 0 0 0 0 0 1 1 -1 15:32 Mar, 10 at DAL 1 0 0 0 0 0 0 0 0 0 0 1 1 -1 15:32 Mar, 10 at DAL 1 0 0 0 0 0 0 0 0 0 0 1 1 -1 19:32 Mar, 12 at COL 1 0 0 0 0 0 0 0 0 1 1 -1 19:32 Mar, 14 vs. DET 1 0 0 0 0 0 2 0 0 0 0 1 1 -1 17:45 Mar, 18 vs. NSH Mar, 19 at SL Injured-Upper Body Mar, 21 vs. STL Injured-Upper Body Mar, 31 at PHX 1 0 0 0 0 0 0 0 0 0 0 0 0 2 18:38 Mar, 31 at PHX 1 0 0 0 0 0 0 0 0 0 0 0 0 0 0 0 0 0 19:47 Apr, 14 CGY 1 0 0 0 0 0 0 0 0 0 0 0 0 0 0 0 0 0 0		1										
Mar, 2 vs, CGY 1 0 1 1 0 0 0 0 1 19:18 Mar, 3 at LA 1 0 1 1 0 0 0 0 1 2 19:13 Mar, 5 vs, EDM 1 0 0 0 0 0 0 0 1 1 2 19:13 Mar, 10 at DAL 1 0 0 0 0 0 0 0 1 1 19:22 Mar, 10 at DAL 1 0 0 0 0 0 0 0 0 0 0 17:17 Mar, 10 at DAL 1 0 0 0 0 0 0 0 0 0 0 0 17:17 Mar, 19:22 Mar, 19:32 Mar, 19:32 Mar, 19:32 Mar, 19:32 Mar, 19:32 Mar, 19:22 Mar, 19:22<		1										
Mar. 3 at I.A 1 0 1 1 2 19:13 Mar. 5 vs. EDM 1 0 0 0 0 0 1 1 19:22 Mar. 8 at STL 1 0 0 0 0 0 0 1 1 1 19:22 Mar. 10 at DAL 1 0 0 0 0 0 0 0 0 0 0 17:17 Mar. 12 at COL 1 0 0 0 0 0 0 0 0 0 17:17 19:32 Mar. 14 vs. DET 1 0 0 0 0 0 0 0 0 1 1:19:32 Mar. 16 at LA 1 0 0 0 2 0 0 0 0 1:17:45 Mar. 19 at S.I Injured-Upper Body Mar. 21 vs. STL Injured-Upper Body Mar. 22 vs. SU 1 0 0												
Mar. 5 vs. FDM 1 0 0 0 0 0 1 1 19:22 Mar. 10 at DAL 1 0 1 1 19:32 Mar. 19:22 Mar. 19:42 Mar. 19:43 Mar. 19:43 Mar. 19:43 Mar. 21:43												
Mar. 8 at STL 1 0 0 0 0 0 1 -1 15:32 Mar. 10 at DAL 1 0 1 -1 19:32 Mar. 12 at COL 1 0 0 0 0 0 0 0 0 1 -1 19:32 Mar. 14 vs. DET 1 0 0 0 2 0 0 0 0 1 1:9:32 Mar. 16 at LA 1 0 0 0 2 0 0 0 0 -1 17:45 Mar. 18 vs. NSH Injured-Upper Body Mar. 21 vs. STL Injured-Upper Body Mar. 22 vs. SQS 1 0 0 0 0 0 0 0 0 14:33 Mar. 3												
Mar. 10 at DAL 1 0 0 0 0 0 0 0 0 0 0 0 17:17 Mar. 12 at COL 1 0 0 0 0 0 0 0 0 0 1 1 -1 19:32 Mar. 14 vs. DET 1 0 0 0 0 2 0 0 0 0 0 1 19:22 Mar. 14 vs. DET 1 0 0 0 0 2 0 0 0 0 0 1 19:33 Mar. 18 vs. NSH												
Mar. 12 at COL 1 0 0 0 0 0 0 1 -1 19:32 Mar. 14 vs. DET 1 0 0 0 2 0 0 0 0 1 19:22 Mar. 16 at LA 1 0 0 0 0 0 0 0 -1 17:45 Mar. 16 at LA 1 0 0 0 0 0 0 0 -1 17:45 Mar. 19 at S.I Injured-Upper Body Mar. 21 vs. STL Injured-Upper Body Mar. 28 vs. S.J 1 0 0 0 0 0 0 0 0 0 14:33 Mar. 31 at PHX 1 0 0 0 0 0 0 0 2 -1 14:37 Apr. 1 vs. FDM Injured-Upper Body Apr. 5 at EDM 1 0 0 0 0 0 0 0 0			-		•				-	•	•	
Mar. 16 at LA 1 0 0 0 2 0 0 0 -1 17:45 Mar. 18 vs. NSH Injured-Upper Body Mar. 21 vs. STL Injured-Upper Body Mar. 22 vs. SDS 1 0 0 0 0 0 0 0 0 14:33 Mar. 28 vs. SJ 1 0 0 0 0 0 0 0 2 18:38 Mar. 31 at PHX 1 0 0 0 0 0 0 2 -1 14:37 Apr. 5 at VAN Injured-Upper Body Apr. 7 at CGY 1 0 0 0 0 0 0 0 0 0 19:47	Mar. 12 at COL			0	0	0	0		0		-1	19:32
Mar, 18 vs. NSH Mar, 19 at S.J Injured-Upper Body Mar, 21 vs. STL Injured-Upper Body Mar, 25 vs. BOS 1 0 0 0 0 0 0 0 0 0 0 0 14:33 Mar, 28 vs. S.J 1 0 0 0 0 0 0 0 0 2 18:38 Mar, 31 at PHX 1 0 0 0 0 0 0 2 -1 14:37 Apr, 1 vs. FDM 1 0 0 0 0 0 0 0 19:47 Apr, 7 at CGY 1 0 0 0 0 0 0 0 0 0		1										
Mar. 19 at S.I Injured-Upper Body Mar. 21 vs. STL Injured-Upper Body Mar. 25 vs. BOS 1 0 1 14:33 Mar. 31 at PHX 1 0		1	0	0	0				0	0	-1	17:45
Mar, 21 vs, STL Mar, 25 vs, BOS 1 0 0 0 0 0 0 0 0 0 Mar, 28 vs, SJ 1 0												
Mar. 25 vs. BOS 1 0 0 0 0 0 0 0 0 14:33 Mar. 28 vs. SJ 1 0 0 0 0 0 0 0 0 2 18:38 Mar. 31 at PHX 1 0 0 0 0 0 0 2 -1 14:37 Apr. 1 vs. FDM Injured-Upper Body Apr. 3 at VAN Injured-Upper Body Apr. 5 at EDM 1 0 0 0 0 0 0 0 19:47 Apr. 7 at CGY 1 0 <												
Mar. 28 vs. SJ 1 0		1	0	0	^			T .	0	0	0	14.00
Mar. 31 at PHX 1 0 0 0 0 0 0 2 -1 14:37 Apr. 1 vs. FDM Apr. 3 at VAN Injured-Upper Body Apr. 5 at EDM 1 0 0 0 0 0 0 0 0 19:47 Apr. 7 at CGY 1 0 0 0 0 0 0 0 0 17:20												
Apr. 1 vs. FDM Injured-Upper Body Apr. 3 at VAN Injured-Upper Body Apr. 5 at EDM 1 0 0 0 0 0 0 0 0 19:47 Apr. 7 at CGY 1 0 0 0 0 0 0 0 0 0 17:20												
Apr. 3 at VAN Injured-Upper Body Apr. 5 at EDM 1 0 0 0 0 0 0 0 19:47 Apr. 7 at CGY 1 0 0 0 0 0 0 0 0 17:20		<u> </u>										17.01
Apr. 5 at EDM 1 0 0 0 0 0 0 0 0 19:47 Apr. 7 at CGY 1 0 0 0 0 0 0 0 0 17:20												
Apr. 7 at CGY 1 0 0 0 0 0 0 0 0 0 0 17:20		1_	00	0	00				0	00	0_	19:47
	Apr. 7 at CGY	11		_		0			·		0	
Totals 74 0 13 13 46 0 0 0 46 0 1.398:4	Totals	74	0	13	13	46	0	0	0	46	0	1.398:41



16 GEORGE PARRO Right Wing

Shoots: Right Height: 6-5 Weight: 227 Born: Dec. 29, 1979; Washington, Penn.

Age: 32; turns 33 on Dec. 29, 2012 **Hometown:** Randolph, NJ

Acquired: From Colorado with the option to exchange third-round selections in the 2007 NHL Entry Draft in exchange for a second-round selection in the 2007 NHL Entry Draft, Nov. 13, 2006 **Drafted:** By Los Angeles in the eighth round (222nd overall) of the 1999 NHL Entry Draft

2011-12	. Statistics
Home:	15, 0-2=2, +2
Road:	31, 1-1=2, -1
Total:	46, 1-3=4, +1

STATS	GP	G	Α	Pts	PIM	PPG	SHG	GWG	Shots	Shot%
Season	46	1	3	4	85	0	0	0	17	5.9
Career	413	17	16	33	959	0	0	1	194	11.4
REAL 7	ГІМЕ									
TOI	TOI/Game	Faceo	ff W-L	FO Win %	Hits	Takeaways	Giveaways	Blocke	d Shots	+/-
293:26	6:22	0-0		0.0	57	7	13	16		+1

2011-12 Regular Season: Appeared in his seventh NHL season, his sixth with Anaheim...earned 1-3=4 points with a +1 rating and 85 PIM in 46 games...was a plus-or-even in 41 of his 46 appearances...recorded a season-high 10 PIM in the club's regular season finale, Apr. 7 @ CGY...surpassed Dave Karpa (788) and became the franchise's all-time leader in PIM with his 789th career minute (five-minute fighting major), Feb. 19 @ FLA...appeared in his 400th career NHL game, Feb. 12 @ CBJ...scored his first goal of the season (first since Dec. 1, 2010 @ FLA, two goals), Feb. 10 @ DET...logged a season-best 12:00 TOI, Dec. 16 @ CHI...missed 13 games due to a torn retina (Nov. 5-Dec. 5), three games with a groin strain (Jan. 6-10) and another with the flu (Dec. 14 vs. PHX)...underwent successful laser surgery to repair the torn retina, Nov. 7...suffered the injury after being struck by a deflected puck during practice on Nov. 4 in DET...recorded his first point of the season (assist) on Oct. 14 vs. SJ, marking his first assist since Nov. 7, 2010 vs. NSH.

			REG	GUI	AR	SEAS	ON		ΡI	LAY	OF1	FS
Season Team	League	GP	G	A	P	PIM	+/-	GP	G	Α	P	PIN
1999-00 Princeton	ECAC	27	4	2	6	14	-	-	-	-	-	-
2000-01 Princeton	ECAC	31	7	10	17	38	-	-	-	-	-	-
2001-02 Princeton	ECAC	31	9	13	22	36	-	-	-	-	-	-
2002-03 Princeton	ECAC	22	0	7	7	29	-	-	-	-	-	-
Manchester	AHL	9	0	1	1	7	-	-	-	-	-	-
2003-04 Manchester	AHL	57	3	6	9	126	-	5	0	0	0	4
2004-05 Reading	ECHL	3	0	0	0	9	-	-	-	-	-	-
Manchester	AHL	67	14	8	22	247	-	6	1	1	2	27
2005-06 LOS ANGELE	SNHL	55	2	3	5	138	+1	-	-	-		-
2006-07 COLORADO	NHL	2	0	0	0	0	-1	-	-	-	-	-
ANAHEIM	NHL	32	1	0	1	102	-2	5	0	0	0	10
2007-08 ANAHEIM	NHL	69	1	4	5	183	+3	1	0	0	0	0
2008-09 ANAHEIM	NHL	74	5	5	10	135	+8	7	0	0	0	9
2009-10 ANAHEIM	NHL	57	4	0	4	136	+4	-	-	-	-	-
2010-11 ANAHEIM	NHL	78	3	1	4	171	-4	6	0	0	0	16
2011-12 ANAHEIM	NHL	46	1	3	4	85	+1	-	-	-	-	-
NHL Totals		413	17	16	33	950	+10	19	0	0	0	35
Anaheim Totals		356	15	13	28	812	+10	19	0	0	0	35

2011-12 Single Game Highs

Goals: 1, Feb. 10 @ DET

Assists: 1, three times (last: Jan. 18 vs. PHX)

Points: 1, four times (last: Feb. 10 @ DET;1-0=1)

PIM: 10, Apr. 7 @ CGY

TOI: 12:00, Dec. 16 @ CHI

Shots: 2, four times (last: Feb. 17 @ NJ)

Plus/Minus: +1, six times (last: Apr. 5 @ EDM)

Goal Streak: None

Assist Streak: None

Point Streak: None

Penalty Shots: None

*career high; #ties career high



16 GEORGE PARROS Right Wing

0	- AD	0	A!-4 -	Delete	DIM		011	011/0	Obsta		TO!
Game Oct. 7 at BUF	GP 1	Goals 0	Assists 0	Points 0	PIM 2	PP 0	SH O	GWG 0	Shots 0	+/-	TOI 6:45
Oct. 8 vs. NYR	i	0	0	0	7	0	0	0	0	0	3:19
Oct. 14 vs. SJ	1	0	1	1	0	0	0	Ö	Ö	1	4:12
Oct. 16 vs. STL	1	0	0	0	0	0	0	0	0	0	5:46
Oct. 17 at SJ	1	0	0	0	0	0	0	0	0	0	3:11
Oct. 21 vs. DAL Oct. 23 vs. PHX	11	0	0	0	0	0 Healthy Scratch	0	0	1 1	0	5:51
Oct. 25 vs. FTIX	1	0	0	0	0	0	0	0	2	0	4:06
Oct. 27 at MIN	1	Ö	Ö	Ö	Ö	Ö	Ö	Ö	0	0	5:12
Oct. 29 at NSH	1	0	0	0	5	0	0	0	0	0	6:13
Oct. 30 at CBJ	1	0	0	0	0	0	0	0	0	0	2:26
Nov. 1 at WSH	1	0	0	0	7	Healthy Scratch 0	0	0	0	0	4:36
Nov. 3 at NYR Nov. 5 at DET	+	U	U	U	' ' 	niured-Torn Retir		U	U		4.30
Nov. 9 vs. NSH						njured-Torn Retir					
Nov. 11 vs. VAN						njured-Torn Retir					
Nov. 13 vs. MIN						njured-Torn Retir					
Nov. 16 at LA	4					njured-Torn Retir					
Nov. 17 vs. LA Nov. 20 vs. DET						<u>njured-Torn Retir</u> njured-Torn Retir					
Nov. 23 at PHX						njured-Torn Retir					
Nov. 25 vs. CHI						njured-Torn Retir					
Nov. 27 vs. TOR						njured-Torn Retir	na				
Nov. 30 vs. MTL						njured-Torn Retir					
Dec. 2 vs. PHI	4					njured-Torn Retir					
Dec. 4 vs. MIN Dec. 6 vs. LA	1	0	0	0	0	njured-Torn Retir 0	na 0	0	0	0	6:16
Dec. 6 vs. LA Dec. 8 at STL	1	0	0	0	0	0	0	0	1	<u> </u>	10:22
Dec. 10 at NSH	1 1	0	0	0	5	0	0	0	Ö	0	9:41
Dec. 14 vs. PHX						Scratched-Flu					
Dec. 16 at CHI	1	0	0	0	0	0	0	0	0	0	12;00
Dec. 17 at WPG	1	0	0	0	7	0	0	0	0	-1	5:22
Dec. 19 at DAL Dec. 22 at LA	1	0	0	0	0	0	0	0	0	0	5:26 7:47
Dec. 26 at SJ	1	0	1	1	5	0	0	0	0	1	7:09
Dec. 29 vs. VAN						Healthy Scratch			<u>. </u>		
Dec. 31 vs. COL	1	0	0	0	0	0	0	0	0	0	5:19
Jan. 4 vs. SJ						Healthy Scratch					
Jan. 6 vs. NYI Jan. 8 vs. CBJ						njured-Groin Stra njured-Groin Stra					
Jan. 10 vs. CBJ						njured-Groin Stra					
Jan. 12 at CGY	1	0	0	0	0	0	0	0	0	0	7:52
Jan. 13 at EDM	1	0	0	0	0	0	0	0	2	0	10:04
Jan. 15 at VAN	1	0	0	0	2	0	0	0	0	0	5:25
Jan. 18 vs. PHX Jan. 21 vs. OTT	1	0	0	0	0	0	0	0	0	<u>1</u> 0	9:27 4:45
Jan. 22 vs. COL	+ +	0	0	0	2	0	0	0	0	0	8:22
Jan. 24 at DAL	i	Ö	Ö	Ö	0	Ö	Ö	Ö	Ŏ	Ö	4:36
Jan. 31 at PHX	1	0	0	0	0	0	0	0	1	0	9:38
Feb. 1 vs. DAL						Healthy Scratch					
Feb. 3 vs. CBJ	1	0	0	0	0	0	0	0	1	0	5:33
Feb. 6 vs. CGY Feb. 8 vs. CAR	+ +	0	0	0	0	0	0	0	0	0	5:17 5:49
Feb. 10 at DET	1	1	0	1	2	0	0	0	2	1	6:05
Feb. 12 at CBJ	i	Ö	Ŏ	Ö	0	0	Ŏ	Ö	0	Ö	7:13
Feb. 14 at MIN	1	0	0	0	7	0	0	0	0	0	4:19
Feb. 15 at PIT	1 1	0	0	0	0	0	0	0	0	0	5:34
Feb. 17 at NJ Feb. 19 at FLA	1	0	0	0	5 5	0	0	0	0	0	5:36 5:49
Feb. 21 at TB		U	ı V	U	J	Healthy Scratch		ı V	U	U	5.49
Feb. 23 at CAR						Healthy Scratch					
Feb. 26 vs. CHI	1	0	0	0	0	0	0	0	1	0	8:43
Feb. 27 at COL	1	0	0	0	0	0	0	0	1	-1	7:06
Feb. 29 vs. BUF	-				^	Healthy Scratch			, ,	^	0.47
Mar. 2 vs. CGY Mar. 3 at LA	1	0	0	0	0	0	0	0	1 1	0	6:47 4:29
Mar. 5 at LA Mar. 5 vs. EDM	1 '	U	U	U	U	Healthy Scratch		U		U	4.23
Mar. 8 at STL	1					Healthy Scratch					
Mar. 10 at DAL	1	0	0	0	0	0	0	0	0	0	5:14
Mar. 12 at COL				_		Healthy Scratch					
Mar. 14 vs. DET						Healthy Scratch					
Mar. 16 at LA	+					Healthy Scratch					
Mar. 18 vs. NSH Mar. 19 at SJ	1	0	0	0	5	Healthy Scratch 0	0	0	0	-1	2:14
Mar. 21 vs. STL	1 ' -	U	U	U	j j	Healthy Scratch		U	U	-1	4.14
Mar. 25 vs. BOS	1					Healthy Scratch					
Mar. 28 vs. SJ						Healthy Scratch					
Mar. 31 at PHX						Healthy Scratch					
Apr. 1 vs. EDM	1 1	0	0	0	0	Usalthy Caratab	0	0	0	0	7:26
Apr. 3 at VAN Apr. 5 at EDM	1	0	0	0	7	Healthy Scratch 0	0	0	0	1	10:24
Apr. 5 at EDM Apr. 7 at CGY	1	0	0	0	10	0	0	0	0	<u> </u>	8:40
Totals	46	ĭ	3	4	85	ŏ	0	Ŏ	17	1	293:26



2011-12 Statistics
Home: 24, 1-0=1, +0
Road: 28, 1-1=2, -3
Total: 52, 2-1=3, -3

14 ROD PELLEY

Center

Shoots: Left Height: 5-11 Weight: 200 Age: 27; turns 28 on Sept. 1, 2012

Born: Sept. 1, 1984; Kitimat, BC Hometown: Kitimat, BC

Acquired: From New Jersey with Mark Fraser and a seventh-round selection

in the 2012 NHL Entry Draft in exchange for Kurtis Foster and Timo

Pielmeier, Dec. 12, 2011 **Drafted:** Not drafted

GP **STATS** G Pts PIM **PPG SHG GWG** Shot% **Shots** 2 Season 52 1 3 16 44 4.5 Career 256 20 102 273 3.3 1 **REAL TIME** TOI/Game Faceoff W-L FO Win % Hits Takeaways Giveaways Blocked Shots +/-TOI 403:25 7:45 125-129 49.2 80 6

2011-12 Regular Season: Appeared his fifth NHL season, his first with Anaheim...split the season with Anaheim and New Jersey, scoring 2-1=3 points with 16 PIM in 52 games...appeared in 45 contests with the Ducks following his Dec. 12 acquisition from New Jersey, recording 2-1=3 points with nine PIM...was a plus-or-even in 30 of his last 36 appearances...scored his second goal with Anaheim, Apr. 3 @ VAN...recorded his first assist as a Duck, Feb. 10 @ DET...collected his first goal of the season in his Anaheim debut (first goal since Jan. 1, 2011 w/NJ @ NYI), Dec. 14 vs. PHX...recorded a season-high 15:19 TOI in his Ducks debut...with New Jersey, went scoreless in seven contests with seven PIM.

	CARE	ER STATIST	TICS											
ı					REC	GUI	AR	SEA	SON		ΡI	AY	OFF	S
ı	Season	Team	League	GP	G	Α	P	PIM	+/-	GP	G	Α	P	PIM
ı	2002-03	Ohio State	CCHA	43	8	3	11	26	-	-	-	-	-	-
ı	2003-04	Ohio State	CCHA	42	10	12	22	38	-	-	-	-	-	-
ı	2004-05	Ohio State	CCHA	41	22	19	41	54	-	-	-	-	-	-
ı	2005-06	Ohio State	CCHA	39	7	7	14	42	-	-	-	-	-	-
ı	2006-07	NEW JERSEY	NHL	9	0	0	0	0	-3	-	-	-	-	-
ı		Lowell	AHL	65	17	12	29	35	-1	-	-	-	-	-
ı	2007-08	NEW JERSEY	NHL	58	2	4	6	19	-3	-	-	-	-	-
ı		Lowell	AHL	11	2	1	3	18	1	-	-	-	-	-
ı	2008-09	Lowell	AHL	75	15	23	38	78	5	-	-	-	-	-
ı	2009-10	NEW JERSEY	NHL	63	2	8	10	40	-4	3	0	0	0	2
ı	2010-11	NEW JERSEY	NHL	74	3	7	10	27	-9	-	-	-	-	-
ı	2011-12	NEW JERSEY	NHL	7	0	0	0	7	0	-	-	-	_	-
ı		ANAHEIM	NHL	45	2	1	3	9	-3	-	-	-	-	_
ı	NHL TO	OTALS		256	9	20	29	102	-22	3	0	0	0	2
ı	Anaheir	m Totals		45	2	1	3	9	-3	-	_	_	-	-
ı														

2011-12 Single Game Highs

#Goals: 1, two times (last: Apr. 3 @ VAN)

#Assists: 1, Feb. 10 @ DET

Points: 1, three times (last: Apr. 3 @ VAN; 1-0=1)

#PIM: 5, two times (last: Jan. 24 @ DAL)

TOI: 15:19, Dec. 14 vs. PHX

Shots: 3, three times (last: Mar. 12 @ COL)

Plus/Minus: +1, six times (last: Apr. 5 @ EDM)

Goal Streak: None Assist Streak: None Point Streak: None Penalty Shots: None

*career high; #ties career high



14 ROD PELLEY

			- 4
	$\overline{}$		
. 4 4		13	

Oct. 10 vs. CAR Healthy Scratch Oct. 13 vs. LA 1 0 0 0 0 0 1 1 Oct. 15 at NSH Oct. 25 at NSH Healthy Scratch Oct. 21 vs. S.J. 1 0 </th <th>0 7:23 0 6:14 0 9:11 0 6:38 0 5:23 0 2:46</th>	0 7:23 0 6:14 0 9:11 0 6:38 0 5:23 0 2:46
Oct. 13 vs. I.A 1 0 0 0 0 0 0 0 0 1 Oct. 15 at NSH Healthy Scratch Oct. 21 vs. S.I 1 0 0 0 2 0 0 0 0 0 Oct. 22 at PIT 1 0 <td< td=""><td>0 6:14 0 9:11 0 6:38</td></td<>	0 6:14 0 9:11 0 6:38
Oct, 15 at NSH Healthy Scratch Oct, 21 vs. S.I 1 0 0 0 2 0 0 0 0 Oct, 22 at PIT 1 0 0 0 0 0 0 0 0 1 0	0 6:14 0 9:11 0 6:38
Oct. 21 vs. SJ 1 0 0 0 2 0 0 0 0 Oct. 22 at PIT 1 0 0 0 0 0 0 0 0 1 0<	0 9:11 0 6:38
Oct. 22 at PIT 1 0 0 0 0 0 0 0 1 Oct. 25 at LA 1 0 <td< td=""><td>0 9:11 0 6:38</td></td<>	0 9:11 0 6:38
Oct. 27 at PHX Healthy Scratch Oct. 29 at DAL Healthy Scratch Nov. 2 vs. TOR Healthy Scratch Nov. 3 at PHI Healthy Scratch Nov. 5 vs. WPG 1 0 0 0 0 0 Nov. 8 vs. CAR 1 0 0 0 0 0 0	0 5:23
Oct. 29 at DAL Healthy Scratch Nov. 2 vs. TOR Healthy Scratch Nov. 3 at PHI Healthy Scratch Nov. 5 vs. WPG 1 0 0 0 0 0 0 Nov. 8 vs. CAR 1 0 0 0 0 0 0	
Nov. 2 vs. TOR Healthy Scratch Nov. 3 at PHI Healthy Scratch Nov. 5 vs. WPG 1 0 0 0 0 0 0 Nov. 8 vs. CAR 1 0 0 0 0 0 0 0	
Nov. 3 at PHI Healthy Scratch Nov. 5 vs. WPG 1 0 0 0 0 0 0 0 Nov. 8 vs. CAR 1 0 0 0 0 0 0 0 0	
Nov. 5 vs. WPG 1 0 0 0 0 0 0 0 Nov. 8 vs. CAR 1 0 0 0 0 0 0 0 0	
	0 2:46
Nov. 11 vs. WSH Healthy Scratch	U 2.70
Nov. 12 at WSH Healthy Scratch Nov. 15 at BOS Healthy Scratch	
Nov. 16 at BUF Healthy Scratch	
Nov. 19 at TB Healthy Scratch	
Nov. 21 at FLA 1 0 0 0 5 0 0 0 1	0 5:49
Nov. 23 vs. CBJ Healthy Scratch	
Nov. 25 at NYI Healthy Scratch Nov. 26 vs. NYI Healthy Scratch	
Nov. 30 at COL Healthy Scratch	
Dec. 2 at MIN Healthy Scratch	
Dec. 3 at WPG Healthy Scratch	
Dec. 6 at WPG Healthy Scratch Dec. 8 vs. OTT Healthy Scratch	
Dec. 10 vs. MTL Healthy Scratch	
Dec. 12 Acquired by Anaheim	
Dec. 14 vs. PHX 1 1 0 1 0 0 0 1	1 15:19
Dec. 16 at CHI 1 0 0 0 0 0 0 0 0 0 0 0 0 0 0 0 0 0 0	-1 12:12
Dec. 17 at WPG 1 0 0 0 0 0 0 1 Dec. 19 at DAL 1 0 0 0 0 0 0 0 0	-1 6:34 0 7:18
Dec. 22 at LA 1 0 0 0 0 0 0 0 0 0	0 7:18
Dec. 26 at SJ 1 0 0 0 0 0 0 0 0	0 8:01
Dec. 29 vs. VAN 1 0 0 0 0 0 0 3	0 7:53
Dec. 31 vs. COL 1 0 0 0 0 0 0 1	0 5:18
Jan. 4 vs. SJ 1 0 0 0 0 0 0 2 Jan. 6 vs. NYI 1 0 0 0 0 0 0 0 0	-1 7:29 0 7:03
Jan. 8 vs. CBJ 1 0 0 0 0 0 0 0 0 0 0 0	0 7.03
Jan. 10 vs. DAL 1 0 0 0 0 0 0 0 0	0 4:58
Jan. 12 at CGY 1 0 0 0 0 0 0 1	0 7:43
Jan. 13 at EDM Healthy Scratch	0 1 4:05
Jan. 15 at VAN 1 0 0 0 0 0 0 1 Jan. 18 vs. PHX 1 0 0 0 0 0 0 1	0 4:25 1 11:38
Jan. 21 vs. OTT 1 0 0 0 0 0 0 0 1 1 1 1 0 0 0 0 0 0 1 1 1 1 1 0 0 0 0 0 0 0 0 0 0 0 0 0 0 1 1 1 1 1 0	0 4:34
Jan. 22 vs. COL 1 0 0 0 0 0 0 0 1	1 9:02
Jan. 24 at DAL 1 0 0 0 5 0 0 1	0 4:27
Jan. 31 at PHX 1 0 0 0 0 0 0 0 1	0 8:36
Feb. 1 vs. DAL 1 0 0 0 0 0 0 1 Feb. 3 vs. CBJ 1 0 0 0 0 0 0 0 2	0 6:45 0 5:24
Feb. 6vs. CGY 1 0 0 0 0 0 0 1	0 5:08
Feb. 8 vs. CAR 1 0 0 0 0 0 0 0 1	-1 5:38
Feb. 10 at DET 1 0 1 1 0 0 0 0 1	1 5:13
Feb. 12 at CBJ 1 0 0 0 0 0 0 Feb. 14 at MIN 1 0 0 0 0 0 0 0 1	0 7:56
Feb. 14 at MIN 1 0 0 0 0 0 0 1 Feb. 15 at PIT 1 0 0 0 0 0 0 0 0	0 6:52 0 5:45
Feb. 17 at NJ 1 0 0 0 0 0 0 0 3	0 6:01
Feb. 19 at FLA 1 0 0 0 0 0 0 0 0	0 5:44
Feb. 21 at TB	0 7:15
Feb. 23 at CAR 1 0 0 0 0 0 0 1 Feb. 26 vs. CHI 1 0 0 0 0 0 0 1	0 6:04 0 8:21
Feb. 27 at COL 1 0 0 0 0 0 0 1	-1 9:30
Feb. 29 vs. BUF 1 0 0 0 0 0 0 1	0 3:23
Mar. 2 vs. CGY Healthy Scratch	
Mar. 3 at LA Healthy Scratch	0 1150
Mar. 5 vs. EDM 1 0 0 0 0 0 0 1 Mar. 8 at STL 1 0 0 0 0 0 0 1	0 14:53 0 7:51
Mar. 10 at DAL Healthy Scratch	v /:51
Mar. 12 at CO. 1 0 0 0 0 0 0 3	0 13:33
Mar. 14 vs. DET 1 0 0 0 2 0 0 0 0	0 11:51
Mar. 16 at LA Healthy Scratch	
Mar. 18 vs. NSH 1 0 0 0 0 0 0 2 Mar. 19 at SJ 1 0 0 0 0 0 0 0 0	0 10:32 -1 5:33
Mar. 21 vs. STL Healthy Scratch	-1 5:33
Mar. 25 vs. BOS Healthy Scratch	
Mar. 28 vs. SJ 1 0 0 0 0 0 0 1	-1 11:19
Mar. 31 at PHX 1 0 0 0 0 0 0 0 2	-1 9:05
Apr. 1 vs. FDM Healthy Scratch	4 0.40
Apr. 3 at VAN 1 1 0 1 2 0 0 0 2 Apr. 5 at EDM 1 0 0 0 0 0 0 0	1 9:13 1 12:15
Apr. 7 at CGY 1 0 0 0 0 0 0 0 0	-1 10:14
Totals 52 2 1 3 16 0 0 0 44	-3 403:25



10 COREY PERRY Right Wing

Shoots: Right **Height:** 6-3 **Weight:** 210 **Age:** 26; turns 27 on May 16, 2012 **Born:** May 16, 1985; Peterborough, Ontario **Hometown:** London, Ontario **Drafted:** By Anaheim in the first round (28th overall) of the 2003 NHL Entry Draft

2011-12 Statistics
Home: 40, 19-15=34, 0
Road: 40, 18-8=26, -7
Total: 80, 37-23=60, -7

STATS	GP	G	\mathbf{A}	Pts	PIM	PPG	SHG	GWG	Shots	Shot%
Season	80	37	23	60	127	14	1	6	277	13.4
Career	530	205	224	429	664	63	6	36	1612	12.7
REAL T	TIME									
TOI	TOI/Game	Faceof	f W-L	FO Win %	Hits	Takeaways	Giveaways	Blocke	d Shots	+/ <i>-</i>
1710:21	21:22	19-29		39.6	69	35	50	45		-7

2011-12 Regular Season: Appeared in his seventh NHL season, scoring 37-23=60 points with 127 PIM...led the Western Conference and ranked tied for sixth overall in goals...also ranked tied for third among league leaders in PPG (14), ninth in total TOI among forwards (1710:21) and eighth in average TOI among forwards (21:22)...led Anaheim in GWG (6) and PIM (127), and ranked second in points...named to his third career All-Star Game (also 2008 & 2011)...collected 1-1=2 points with a +1 rating in Team Chara's 12-9 victory over Team Alfredsson at the 2012 All-Star Game on Jan. 29 in Ottawa...had 12 multiple-point games on the season (five multi-goal, three multi-assist)...was one of two players in the NHL to score at least 35 goals and record at least 100 PIM (also PHI's Scott Hartnell)...scored 23 goals from Jan. 1 until the completion of the 2011-12 regular season, ranking fourth in the NHL...his 40 combined post-All-Star break goals for the 2010-11 and 2011-12 seasons were five more than any other NHL player (Iginla and Kovalchuk with 35, Stamkos 34 & Marleau 32)...completed the season with 14 goals in his last 26 games (14-5=19)...had two hat tricks on the season (Jan. 6 vs. NYI and Feb. 12 @ CBJ), moving his career total to five career three-goal games...had a pair of season-high four-game goal streaks, Feb. 12-17 (6-0=6) and Nov. 23-30 (4-3=7)...played 272 consecutive contests from Jan. 11, 2009-Mar. 10, 2012 before missing two contests from Mar. 12-14 with an upper-body injury...at the time, his 272 consecutive games played ranked fifth on the NHL's "Iron Man" list...earned a career-high 19 PIM, Mar. 31 @ PHX...his sixth GWG of the season also marked his 200th career goal in a 4-2 Anaheim victory, Mar. 5 vs. EDM (2-0=2)...reached the 30-goal plateau for the third time in his career with a goal in Anaheim's 3-2 SO win, Feb. 23 @ CAR...along with his hat trick on Feb. 12 @ CBJ, registered a career-high 11 shots on net, just one shy of the franchise record (12, Paul Kariya on three occasions)...scored his third career OT goal in a 3-2 win, Feb. 8 vs. CAR...appeared in his 500th career NHL contest, Feb. 1 vs. DAL...moved into a share of fourth in franchise SHG with his sixth career SHG (also Steve Rucchin & Joe Sacco), Jan. 18 vs. PHX...collected his fourth career hat trick and first of the season in a 7-4 Anaheim win, Jan. 8 vs. CBJ...recorded his 400th career NHL point as part of a two-assist night (0-2=2, first assist), Jan. 6 vs. NYI...collected his first multi-goal game (2-0=2) of the season, Dec. 17 @ WPG...earned a season-tying 1-2=3 points, Nov. 30 vs. MTL...recorded a season-high seven-game point streak (5-5=10), Nov. 17-30...also had a six-game scoring streak (4-3=7), Oct. 17-27...scored his first goal of the season (GWG), his 50th career PPG, Oct. 16 vs. STL...was honored that night in a pregame ceremony for his 2010-11 Hart Memorial and Maurice "Rocket" Richard trophies as part of "Corey Perry Night."


CAREER STATIST	TICS											
			REC	GUI	LAR S	SEAS	ON		PL	AY(OFF	S
Season Team	League	GP	G	Α	P	PIM	+/-	GP	G	A	P	PIM
2001-02 London	OHL	67	28	31	59	56	-	12	2	3	5	30
2002-03 London	OHL	67	25	53	78	145	-	14	7	16	23	27
2003-04 London	OHL	66	40	73	113	98	-	15	7	15	22	20
Cincinnati	AHL	-	-	-	-	-	-	3	1	1	2	4
2004-05 London	OHL	60	47	83	130	117	-	18	11	27	38	46
2005-06 Portland	AHL	19	16	18	34	32	-	1	1	0	1	0
ANAHEIM	NHL	56	13	12	25	50	+1	11	0	3	3	16
2006-07 ANAHEIM	NHL	82	17	27	44	55	+12	21	6	9	15	37
2007-08 ANAHEIM	NHL	70	29	25	54	108	+12	3	2	1	3	8
2008-09 ANAHEIM	NHL	78	32	40	72	109	+10	13	8	6	14	36
2009-10 ANAHEIM	NHL	82	27	49	76	111	0	-	-	-	-	-
Canada	Olympics	7	4	1	5	2	-	-	-	-	-	-
2010-11 ANAHEIM	NHL	82	50	48	98	104	+9	6	2	6	8	4
2011-12 ANAHEIM	NHL	80	37	23	60	127	-7	-	-	-	_	_
NHL Totals		530	205	224	1429	664	+37	54	18	25	43	101

2011-12 Single Game Highs #Goals: 3, two times (last: Feb. 12 @ CBJ) Assists: 2, three times (last: Jan. 6 vs. NYI) Points: 3, three times (last: Feb. 12 @ CBJ; 3-0=3) *PIM: 19, Mar. 31 @ PHX TOI: 26:20, Oct. 7 @ BUF *Shots: 11, Feb. 12 vs. CBJ Plus/Minus: +2, seven times (last: Mar. 2 vs. CGY) Goal Streak: Four games, two times (Feb. 12-17; 6-0=6) Assist Streak: Three games, Oct. 23-27 (1-3=4) Point Streak: Seven games, Nov. 16-30 (5-5=10) Penalty Shots: None *career high; #ties career high



10 COREY PERRY Right Wing

Game	GP	Goals	Assists	Points	PIM	PP	SH	GWG	Shots	+/-	TOI
Oct. 7 at BUF	1	0	0	0	2	0	0	0	2	0	26:20
Oct. 8 vs. NYR	1	0	0	0	4	0	0	0	2	0	21:54
Oct. 14 vs. SJ	-	0	0	0	2	0	0	0	3	0	19:46
Oct. 16 vs. STL Oct. 17 at SJ	1	1	0	1	<u>0</u> 2	0	0	1	<u>4</u> 6	0	22:18 20:39
Oct. 17 at 33 Oct. 21 vs. DAL	1	1	0	1	2	1	0	0	6	0	24:06
Oct. 23 vs. PHX	i	0	1	1	0	0	Ö	0	2	2	24:55
Oct. 25 at CHI	1	0	1	1	2	0	0	0	0	0	25:11
Oct. 27 at MIN	1	1	1	2	0	1	0	0	4	0	20:58
Oct. 29 at NSH	1	0	0	0	2	0	0	0	2	-1	19:00
Oct. 30 at CBJ	1	0	0	0	2	0	0	0	2	-1	22:57
Nov. 1 at WSH Nov. 3 at NYR	1	0	0	1	2	0	0	0	3	<u>-2</u> 1	20:18 23:34
Nov. 5 at DET	1	0	0	0	0	0	0	0	1	-2	23:23
Nov. 9 vs. NSH	1	0	1	1	0	0	0	0	6	<u>-2</u> 1	23:08
Nov. 11 vs. VAN	i	Ĭ	Ö	i	9	Ť	Ŏ	Ö	5	-1	18:07
Nov. 13 vs. MIN	1	0	0	0	4	0	0	0	6	0	22:09
Nov. 16 at LA	1	0	1	1	0	0	0	0	4	0	24:58
Nov. 17 vs. LA	1	1	0	1	0	1	0	0	6	-2	21:00
Nov. 20 vs. DET		0	1	1	0	0	0	0	6	-3	20:17
Nov. 23 at PHX	1	1	0	1	2	0	0	0	2	0	18:24
Nov. 25 vs. CHI Nov. 27 vs. TOR	1	1	0	2 1	0	0	0	0	<u>4</u> 3	-1 -1	24:35 22:12
Nov. 27 vs. TOR Nov. 30 vs. MTL	1	1	2	3	0	1	0	0	4	2	25:03
Dec. 2 vs. PHI	1	0	0	0	0	0	0	0	1	<u>-1</u>	19:37
Dec. 4 vs. MIN	1	0	1	1	0	0	0	0	1	-1	22:52
Dec. 6 vs. LA	1	1	0	1	0	0	0	0	3	0	19:49
Dec. 8 at STL	1	Ö	0	0	4	Ō	Ō	0	2	-1	20:06
Dec. 10 at NSH	1	0	11	1	0	0	0	0	3	1	23:16
Dec. 14 vs. PHX	1	0	2	2	0	0	0	0	2	2	20:42
Dec. 16 at CHI	1	0 2	0	0 2	0 2	0 1	0	0	6	-1 0	19:11
Dec. 17 at WPG Dec. 19 at DAL	+	0	1	1	12	0	0	0	6 3	-2	23:22 18:56
Dec. 19 at DAL Dec. 22 at LA	+	0	0	0	0	0	0	0	4	-2	23:22
Dec. 26 at SJ	i	0	0	0	4	0	0	0	5	-1	18:54
Dec. 29 vs. VAN	i	Ŏ	Ŏ	Ŏ	Ö	Ŏ	Ŏ	Ö	4	-1	21:59
Dec. 31 vs. COL	1	0	0	0	0	0	0	0	3	-1	24:06
Jan. 4 vs. SJ	1	1	0	1	0	0	0	0	7	0	23:11
Jan. 6 vs. NYI	1	0	2	2	0	0	1	0	2	2	21:14
Jan. 8 vs. CBJ		3	0	3	0	1	0	1	4	1	20:15
Jan. 10 vs. DAL	1	0	0	0	0	0	0	0	4	0	21:49
Jan. 12 at CGY Jan. 13 at EDM	1	2	0	2	0	0	0	0	4 6	2	22:32 18:59
Jan. 15 at VAN	+	0	0	0	0	0	0	0	2	-1	23:05
Jan. 18 vs. PHX	i	1	0	1	2	0	0	0	3	0	18:34
Jan. 21 vs. OTT	i	i	Ö	i	0	Ŏ	Ŏ	Ö	6	Ť	23:50
Jan. 22 vs. COL	1	Ö	0	0	0	0	0	0	3	1	19:58
Jan. 24 at DAL	1	0	0	0	2	0	0	0	0	0	22:25
Jan. 31 at PHX	1	0	0	0	0	0	0	0	2	0	21:55
Feb. 1 vs. DAL		0	0	0	2	0	0	0	3	-1	21:55
Feb. 3 vs. CBJ	1	0	1	1	0 2	0	0	0	2	0	22:26
Feb. 6 vs. CGY Feb. 8 vs. CAB	1	0	0	0	0	0	0	0	3 7	0	23:04 19:50
Feb. 10 at DET	+	0	0	0	4	0	0	0	2	0	23:34
Feb. 12 at CBJ	1	3	0	3	4	2	0	0	11	2	19:54
Feb. 14 at MIN	1	1	Ö	1	2	0	Ö	1	6		24:08
Feb. 15 at PIT	1	1	0	1	2	Ō	Ō	0	3	Ô	20:37
Feb. 17 at NJ	1	1	0	1	0	0	0	0	5	0	21:28
Feb. 19 at FLA	11	0	1	1	0	0	0	0	4	1	23:43
Feb. 21 at TB	1	0	0	0	0	0	0	0	4	0	21:58
Feb. 23 at CAR Feb. 26 vs. CHI	1	0	0	1	0 2	<u>1</u> 0	0	0	5 4	-1 0	23:44 20:09
Feb. 26 vs. CHI Feb. 27 at COL	1	0	0	0	0	0	0	0	0	-2	18:20
Feb. 29 vs. BUF	1	0	0	0	9	0	0	0	4	0	21:11
Mar. 2 vs. CGY	i	1	1	2	0	0	0	0	4	2	22:19
Mar. 3 at LA	1	0	0	0	2	Ö	Ö	Ö	1	- <u>1</u>	21:34
Mar. 5 vs. EDM	1	2	0	2	0	0	0	1	6	1	19:40
Mar. 8 at STL	1	1	0	11	0	0	0	0	3	1	21:36
Mar. 10 at DAL	1	0	0	0	2	0	0	0	0	0	10:22
Mar. 12 at COL						njured-Upper Bo					
Mar. 14 vs. DET Mar. 16 at LA	- 1	0	0	0	0 Ir	njured-Upper Bo 0	ay O	0	2	-2	21:16
Mar. 16 at LA Mar. 18 vs. NSH	1	0	0	0	10	0	0	0	2	- <u>-2</u>	18:50
Mar. 19 at SJ	+	1	0	1	2	0	0	0	3	1	21:53
Mar. 21 vs. STL	1	0	1	1	0	0	0	0	2	0	18:42
Mar. 25 vs. BOS	i	Ö	Ö	Ö	0	Ö	Ö	0	3	-1	20:18
Mar. 28 vs. SJ	i	1	Ö	Ĭ	0	0	0	0	3	0	18:48
Mar. 31 at PHX	1	0	0	0	19	0	0	0	3	0	15:18
Apr. 1 vs. EDM		0	Ō	0	2	0	0	0	2	0	19:56
Apr. 3 at VAN	1	1	1	2	0	1	0	0	3	1	22:53
Apr. 5 at EDM	1	0	0	0	0	0	0	0	3	0	20:20
Apr. 7 at CGY	80	0 37	0 23	0 60	0 127	14	Ų 4	0 6	2 277	-2 - 7	21:24 1.710:21
Totals	00	<i>ა₁</i>	43	UU	141	14		0	411	-7	1./ 10:21



9 BOBBY RYAN Left Wing

Shoots: Right Height: 6-1 Weight: 207

Age: 25; turns 26 on Mar. 17, 2013

Born: Mar. 17, 1987; Cherry Hill, NJ **Hometown:** Cherry Hill, NJ **Drafted:** By Anaheim in the first round (second overall) of the 2005 NHL

Entry Draft

2011-12 Statistics Home: 41, 17-12=29, 0 Road: 41, 14-14=28, +1 **Total:** 82, 31-26=57, +1

STATS	GP	G	Α	Pts	PIM	PPG	SHG	GWG	Shots	Shot%
Season	82	31	26	57	53	3	2	3	204	15.2
Career	332	136	123	259	234	34	3	14	943	14.4
REAL T	TIME									
TOI	TOI/Game	Faceo	ff W-L	FO Win %	Hits	Takeaways	Giveaways	Blocke	ed Shots	+/-
1504:48	18:21	20-49		29.0	113	35	49	24		+1

2011-12 Regular Season: Appeared in his fifth NHL season with Anaheim, scoring 31-26=57 points with a +1 rating and 53 PIM in 82 games...scored 30-plus goals for the fourth consecutive season, becoming only the second active player to do so in their first four full seasons (also Alex Ovechkin)...became the third player in Ducks history to have four consecutive seasons with 30-plus goals, tying Teemu Selanne (1996-00) and Paul Kariya (1998-02)...was also one of seven players since 2008-09 to accumulate 30 goals each season (Iginla, Kovalchuk, Ovechkin, Kessel, Marleau and Nash)...has scored 131 goals since the start of the 2008-09 season, ranked second in the NHL among American-born players during that span (Kessel - 135, Ryan - 131, Parise - 117, Kesler - 114, Kane - 105)...was one of six Ducks to appear in all 82 contests (has appeared in 175 consecutive game since Mar. 12, 2010)...among Anaheim leaders, ranked second in goals, fourth in points, first in SHG (2) third in shots (204) and tied for first in takeaways (35)...finished the season with 4-3=7 points in his last six games, 6-8=14 in the last 13, 10-12=22 in 24 and 21-19=40 in 48...had 16 multi-point games on the season (six multi-goal, four multi-assist)...registered four season-high threegame point streaks, including Apr. 3-5 (3-3=6), Mar. 2-5 (2-2=4), Dec. 26-31 (3-1=4) and Nov. 9-13 (0-3=3)...scored his 30th and 31st goals for his 25th career multi-goal game in the regular season finale, Apr. 7 @ CGY...matched a career high with three assists (0-3=3), Apr. 3 @ VAN...collected his second three-point game of the season (1-2=3) along with a season-high +3 rating, Mar. 19 @ SJ...scored his 20th goal of the season, Feb. 6 vs. CGY...appeared in his 300th career contest, Feb. 1 vs. DAL...scored two goals (2-0=2), including his third career SHG and career-high second of the season, Jan. 22 vs. COL...scored two goals (2-0=2), including his second career SHG, Jan. 6 vs. NYI...had a season-high three-game goal streak (3-1=4), Dec. 26-31...also posted a three-game assist streak (0-3=3), Nov. 9-13...earned his 100th career assist, Nov. 11 vs. VAN...registered a season-high 25:29 TOI, Nov. 3 @ NYR...recorded his first three-point game of the season (2-1=3), Oct. 16 vs. STL.

CAREER STA	FISTICS											
			REC	GUI	AR	SEAS	ON		PL	AY	OFF	S
Season Team	League	GP	G	Α	P	PIM	+/-	GP	G	Α	P	PIM
2003-04 Owen Sou	ınd OHL	65	22	17	39	52	-18	7	1	2	3	2
2004-05 Owen Sou	ınd OHL	62	37	52	89	51	+30	8	2	7	9	8
2005-06 Owen Sou	ınd OHL	59	31	64	95	44	-4	11	5	7	12	14
Portland	AHL	-	-	-	-	-	-	19	1	7	8	22
2006-07 Owen Sou	ınd OHL	63	43	59	102	63	-9	4	1	1	2	2
Portland	AHL	8	3	6	9	6	+2	-	-	-	-	-
2007-08 ANAHEI	M NHL	23	5	5	10	6	-1	2	0	0	0	2
Portland	AHL	48	21	28	49	38	+9	16	8	12	20	18
2008-09 Iowa	AHL	14	9	10	19	19	+2	-	-	-	-	-
ANAHEI	M NHL	64	31	26	57	33	+13	13	5	2	7	0
2009-10 ANAHEI	M NHL	81	35	29	64	81	+9	-	-	-	-	-
United Sta	ates Olympics	6	1	1	2	2	-	-	-	-	-	-
2010-11 ANAHEI	M NHL	82	34	37	71	61	+15	4	3	1	4	2
2011-12 ANAHEI	M NHL	82	31	26	57	53	+1	-	-	-	-	_=
NHL Totals		332	136	123	3 2 5 9	234	+37	19	8	3	11	4

2011-12 Single Game Highs:
Goals: 2, six times (last: Apr. 7 @ CGY)
#Assists: 3, Apr. 3 @ VAN
Points: 3, three times (last: Apr. 3 @ VAN; 0-3=3)
PIM: 12, Feb. 29 vs. BUF
TOI: 25:29, Nov. 3 @ NYR
Shots: 7, three times (last: Apr. 7 @ CGY)
Plus/Minus: +3, two times (last: Mar. 19 @ SJ)
Goal Streak: Three games, Dec. 26-31 (3-1=4)
Assist Streak: Three games, Nov. 9-13 (0-3=3)
Point Streak: Three games, four times (last: Apr. 3-7; 3-3=6)
Penalty Shots: None
*career high; #ties career high



9 BOBBY RYAN Left Wing

Game	GP	Goals	Assists	Points	PIM	PP	SH	GWG	Shots	+/-	TOI
Oct. 7 at BUF	1	0	0	0	0	0	0	0	3	0	18:38
Oct. 8 vs. NYR	1	0	0	0	2	0	0	0	3	0	21:39
Oct. 14 vs. SJ	1	0	0	0	0	0	0	0	3	0	19:39
Oct. 16 vs. STL	1	2	1	3	0	0	0	0	5	2	17:43
Oct. 17 at SJ		0	0	0	0	0	0	0	0	0	15:37
Oct. 21 vs. DAL	1	0	0	0	0	0	0	0	1	0	21:38
Oct. 23 vs. PHX Oct. 25 at CHI	1	0	0	0	2	0	0	0	1	2	16:47
Oct. 25 at CFI	1	1	0	<u>0</u>	4	0	0	0	2	<u>-2</u> 1	21:33 17:04
Oct. 27 at Will Oct. 29 at NSH	1	0	0	0	0	0	0	0	4	-1	17:39
Oct. 30 at CBJ	i	Ĭ	Ö	Ĭ	Ö	Ö	Ő	Ŏ	2	1	20:43
Nov. 1 at WSH	1	0	0	0	0	0	0	0	2	-2	20:27
Nov. 3 at NYR	1	1	0	1	0	0	0	0	4	1	25:29
Nov. 5 at DET	1	0	0	0	0	0	0	0	1	0	17:22
Nov. 9 vs. NSH	1	0	1	1	2	0	0	0	3	1	19:14
Nov. 11 vs. VAN	1	0	1	1	0	0	0	0	3	-2	18:38
Nov. 13 vs. MIN	1	0	1	1	0	0	0	0	5	1	19:30
Nov. 16 at LA Nov. 17 vs. LA	1	0	0	0	0	0	0	0	4	0	21:09 18:13
Nov. 20 vs. DET	1	0	0	0	0	0	0	0	3	-1 -3	16:26
Nov. 20 vs. DET	+	0	0	0	0	0	0	0	1	0	10:32
Nov. 25 vs. CHI	1	2	0	2	0	0	0	0	7	-1	22:15
Nov. 27 vs. TOR	i	0	Ŏ	0	Ö	Ö	Ö	Ö	1	-3	19:29
Nov. 30 vs. MTL	1	Ö	1	Ĭ	2	Ö	Ö	Ö	<u>i</u>	Ő	19:13
Dec. 2 vs. PHI	1	0	Ô	Ö	0	0	Ō	Ō	11	-1	17:15
Dec. 4 vs. MIN	1	0	0	0	2	0	0	0	5	-1	19:34
Dec. 6 vs. LA	1	2	0	2	0	0	0	1	3	2	19:08
Dec. 8 at STL	1	1	1	2	0	0	0	0	2	0	19:52
Dec. 10 at NSH	1	0	0	0	7	0	0	0	1	0	16:31
Dec. 14 vs. PHX	1	0	1	1	0	0	0	0	0	1	17:33
Dec. 16 at CHI Dec. 17 at WPG	1	0	0	0	0	0	0	0	5	0 -2	15:27 20:16
Dec. 19 at DAI	1	0	0	0	0	0	0	0	2	- <u>-</u> 2 -1	18:29
Dec. 22 at LA	1	0	0	0	2	0	0	0	0	0	18:39
Dec. 26 at SJ	i	1	Ö	1	0	0	0	0	2	Ö	16:56
Dec. 29 vs. VAN	1	1	Ö	1	0	Ö	Ö	Ö	4	0	15:57
Dec. 31 vs. COL	1	1	1	2	0	0	0	0	1	1	21:15
Jan. 4 vs. SJ	1	0	0	0	2	0	0	0	1	-1	17:30
Jan. 6 vs. NYI	1	2	0	2	0	0	1	0	2	2	19:19
Jan. 8 vs. CBJ	1	0	2	2	0	0	0	0	1	1	18:19
Jan. 10 vs. DAL		0	0	0	0	0	0	0	1	-1	17:17
Jan. 12 at CGY	1	0	0	0	0	0	0	0	2	-1	20:45
Jan. 13 at EDM	1	1	0	1 2	0	0	0	0	3	<u>2</u> 0	14:34
Jan. 15 at VAN Jan. 18 vs. PHX	1	0	0	0	0	0	0	0	<u>ي</u> 1	-1	21:17 17:14
Jan. 21 vs. OTT	+	0	1	1	0	0	0	0	2	1	21:35
Jan. 22 vs. COL	1	2	Ö	2	0	0	1	1	3	1	17:47
Jan. 24 at DAL	i	0	Ŏ	0	Ö	Ö	Ö	Ö	ĭ	Ö	21:12
Jan. 31 at PHX	1	0	0	0	2	0	0	0	1	0	19:22
Feb. 1 vs. DAL	1	0	0	0	0	0	0	0	2	-1	20:03
Feb. 3 vs. CBJ	1	0	0	0	0	0	0	0	1	0	19:07
Feb. 6 vs. CGY	1	1	0	1	0	0	0	0	3	0	20:15
Feb. 8 vs. CAR	1	0	0	0	0	0	0	0	2	-1	20:14
Feb. 10 at DET	1	0	0	0	0	0	0	0	1	1	16:38
Feb. 12 at CBJ	1	0	0	0	0	0	0	0	4	- <u>1</u> 0	17:57
Feb. 14 at MIN Feb. 15 at PIT	+	0	1	1	0	0	0	0	1	1	19:08 17:43
Feb. 17 at NJ	1	0	0	0	0	0	0	0	1	0	17:54
Feb. 19 at FLA	i	0	ĭ	1	0	0	0	0	3	1	17:04
Feb. 21 at TB	1	1	1	2	0	0	Ö	Ö	2	2	19:45
Feb. 23 at CAR	1	0	0	0	4	0	0	0	2	0	19:05
Feb. 26 vs. CHI	1	0	0	0	0	0	0	0	1	1	15:15
Feb. 27 at COL	1	1	0	1	0	1	0	0	3	0	18:10
Feb. 29 vs. BUF	1	0	0	0	12	0	0	0	4	-1	21:18
Mar. 2 vs. CGY	1	1	0	1	0	0	0	0	4	0	18:04
Mar. 3 at LA	1	0	1	1 2	0	0	0	0	6 2	- <u>1</u> 2	18:11
Mar. 5 vs. EDM Mar. 8 at STL	1	0	0	0	2	0	0	0	2	0	18:10 19:03
Mar. 10 at DAL	1	0	0	0	0	0	0	0	2	-1	18:42
Mar. 12 at COL	1	0	2	2	0	0	0	0	3	1	19:13
Mar. 14 vs. DET	1	1	0	1	0	0	0	0	4	3	16:47
Mar. 16 at LA	i	Ö	Ö	Ö	2	Ö	Ö	Ö	1	-2	20:02
Mar. 18 vs. NSH	1	0	0	0	6	0	0	0	2	-1	16:20
Mar. 19 at SJ	1	1	2	3	0	0	0	0	6	3	16:48
Mar. 21 vs. STL	1	Ö	1	1	0	0	Ō	Ō	0	-1	16:28
Mar. 25 vs. BOS	1	0	0	0	0	0	0	0	4	0	16:44
Mar. 28 vs. SJ	1	1	0	1	0	0	0	0	4	1	13:04
Mar. 31 at PHX	1	0	0	0	0	0	0	0	7	0	16:16
Apr. 1 vs. EDM	1	0	0	0	0	0	0	0	2	0	15:45
Apr. 3 at VAN Apr. 5 at EDM	1	0	<u>3</u> 0	<u>3</u>	0	0	0	0	<u>3</u> 2	<u>-1</u> 1	15:27 15:23
Apr. 5 at EDM Apr. 7 at CGY	1	1 2	0	2	0	1	0	0	7	1	15:23 15:05
Totals	82	31	26	57	53	3	2	3	204	-	1,504:48
101013	UΔ	JI	20	JI	JJ	J		J	404		1,304,40



5 LUCA SBISA Defenseman

Shoots: Left **Height:** 6-2 **Weight:** 207 **Age:** 22; turns 23 on Jan. 30, 2013 **Born:** Jan. 30, 1990; Ozieri, Italy **Hometown:** Zug, Switzerland

Acquired: From Philadelphia with Joffrey Lupul, a first-round selection in the 2009 NHL Entry Draft, a first-round selection in the 2010 NHL Entry Draft and a conditional third-round selection in the 2010 NHL Entry Draft in exchange for Chris Pronger, June 26, 2009

Drafted: By Philadelphia in the first round (19th overall) of the 2008 NHL Entry Draft

2011-12 StatisticsHome: 40, 3-12=15, 0
Road: 40, 2-7=9, -5 **Total:** 80, 5-19=24, -5

STATS	GP	G A	Pts	PIM	PPG	SHG	GWG	Shots	Shot%
Season	80	5 19	24	66	0	0	0	88	5.7
Career	195	7 35	42	151	1	0	0	205	3.4
REAL 7	TIME								
TOI	TOI/Game	Faceoff W-	L FO Win %	Hits	Takeaways	Giveaways	Blocke	ed Shots	+/-
1434:21	17:55	0-0	0.0	186	22	37	99		-5

2011-12 Regular Season: Appeared in his fourth NHL season, his third with Anaheim...scored 5-19=24 points with 66 PIM in 80 games...established career highs in several categories, including goals, assists, points, appearances, shots on net (88) and TOI (17:55)...ranked third among team defensemen in points and assists, tied for third in goals, and second in PIM...also led Anaheim with 186 hits and ranked fourth with 99 blocked shots...recorded three separate point streaks of three games to match his career best, including Jan. 31-Feb. 3 (1-2=3), Jan. 6-10 (1-2=3) and Dec. 22-29 (1-2=3)...appeared in his 100th game as a Duck, Nov. 30 vs. MTL...logged a career-high 26:45 TOI, Nov. 23 @ PHX...tied his career high in points (0-2=2, fourth time), Oct. 16 vs. STL...missed only two games during the season between Mar. 12-14 with an upper-body injury.

CARE	ER STATIST	ICS											
				REG	GUI	AR	SEAS	ON		PL.	AY(OFFS	5
Season	Team	League	GP	G	Α	P	PIM	+/-	GP	G	Α	P	PIM
2007-08	Lethbridge	WHL	62	6	27	33	63	+19	19	3	12	15	17
2008-09	PHILADELPHIA	NHL	39	0	7	7	36	-6	1	0	0	0	2
	Lethbridge	WHL	18	4	11	15	19	-4	11	2	1	3	12
	Philadelphia	AHL	2	1	1	2	2	-1	-	-	-	-	-
2009-10	ANAHEIM	NHL	8	0	0	0	6	-1	-	-	-	-	-
	Lethbridge	WHL	17	1	12	13	18	0	-	-	-	-	-
	Portland	WHL	12	3	2	5	11	0	13	2	2	4	26
	Switzerland	Olympics	5	0	0	0	0	-	-	-	-	-	-
2010-11	ANAHEIM	NHL	68	2	9	11	43	-11	6	0	1	1	8
	Syracuse	AHL	8	2	7	9	4	+2	-	-	-	-	-
2011-12	ANAHEIM	NHL	80	5	19	24	66	- 5	-	-	-	-	_
NHL To	tals		195	7	35	42	151	-23	7	0	1	1	10
Anahein	naheim Totals				28	35	115	-17	6	0	1	1	8

2011-12 Single Game Highs

#Goals: 1, five times (last: Mar. 16 vs. LA)

#Assists: 2, Oct. 16 vs. STL

#Points: 2, Oct. 16 vs. STL

PIM: 15, Feb. 6 vs. CGY

***TOI:** 26:45, Nov. 23 @ PHX

Shots: 4, two times (last: Feb. 17 @ NJ)

Plus/Minus: +2, seven times (last: Apr. 5 @ EDM)

Goal Streak: None

Assist Streak: Two games, four times (last: Feb. 14-15; 0-2=2)

#Point Streak: Three games, three times (last: Jan. 31-Feb. 3; 1-2=3)

Penalty Shots: None

*career high; #ties career high



5 LUCA SBISA Defenseman

							811	01/0		,	70
Game Oct. 7 at BUF	GP 1	Goals ∩	Assists	Points	PIM O	PP ∩	SH ∩	GWG	Shots 2	+/- -1	TOI 19:18
Oct. 7 at BUF Oct. 8 vs. NYR	1	0	0	0	0	0	0	0	2	-1 -1	24:34
Oct. 14 vs. SJ	1 1	0	0	0	0	0	0	0	0	1	14:36
Oct. 16 vs. STL	1	Ö	2	2	Ö	Ö	Ö	Ö	ĭ	2	13:50
Oct. 17 at SJ	1	0	0	0	2	0	0	0	0	0	13:48
Oct. 21 vs. DAL	1	0	0	0	2	0	0	0	0	0	12:50
Oct. 23 vs. PHX	1	0	1	1	5	0	0	0	0	-1	11:54
Oct. 25 at CHI	1 1	0	0	0	0	0	0	0	1	0	11:24
Oct. 27 at MIN	1	0	0	0	0	0	0	0	2	0	13:36
Oct. 29 at NSH Oct. 30 at CBJ	+ +	0	0	0	0	0	0	0	0	0	15:40 16:03
Nov. 1 at WSH	1	0	0	0	0	0	0	0	0	-1	12:58
Nov. 3 at NYR	i	0	0	0	0	0	0	0	0	0	12:16
Nov. 5 at DET	1	Ö	Ŏ	Ŏ	Ö	Ŏ	Ŏ	Ö	Ŏ	Ö	16:45
Nov. 9 vs. NSH	1	0	0	0	0	0	0	0	1	0	15:42
Nov. 11 vs. VAN	1	0	0	0	0	0	0	0	0	0	15:42
Nov. 13 vs. MIN	1	0	0	0	0	0	0	0	0	-1	17:45
Nov. 16 at LA	1	0	0	0	2	0	0	0	4	0	15:04
Nov. 17 vs. LA	1 1	0	1	1	0	0	0	0	1	0	18:45
Nov. 20 vs. DET	1	0	0	0	0	0	0	0	1	0	18:31
Nov. 23 at PHX Nov. 25 vs. CHI	1	0	1	0	2	0	0	0	1 2	0	16:45 21:29
Nov. 27 vs. TOR	1	0	1	1	0	0	0	0	0	-1	20:29
Nov. 30 vs. MTL	1	0	0	0	0	0	0	0	0	1	19:29
Dec. 2 vs. PHI	1	0	Ö	Ö	0	Ö	Ö	0	Ö	2	20:50
Dec. 4 vs. MIN	11	Ö	Ŏ	Ŏ	2	Ö	Ŏ	Ö	2	-2	19:20
Dec. 6 vs. LA	111	0	0	0	0	0	0	0	0	-1	15:42
Dec. 8 at STL	1	0	0	0	2	0	0	0	2	-3	18:01
Dec. 10 at NSH	1	0	0	0	0	0	0	0	0	0	15:43
Dec. 14 vs. PHX	1 1	0	0	0	2	0	0	0	1	0	15:52
Dec. 16 at CHI	1	0	0	0	0	0	0	0	0	- <u>1</u> -2	19:38
Dec. 17 at WPG Dec. 19 at DAL	+ +	0	0	0	4	0	0	0	0	<u>-2</u> -1	15:33 14:20
Dec. 19 at DAL Dec. 22 at LA	1	0	1	1	2	0	0	0	1	- ₁	13:33
Dec. 22 at CA Dec. 26 at SJ	1	1	Ö	1	0	0	0	0	1	0	17:27
Dec. 29 vs. VAN	1	0	1	1	0	Ö	0	Ö	3	1	18:02
Dec. 31 vs. COL	i	0	Ö	Ö	5	Ö	Ö	Ö	0	-1	16:55
Jan. 4 vs. SJ	1	0	0	0	0	0	0	0	0	-1	18:35
Jan. 6 vs. NYI	1	0	1	1	0	0	0	0	1	0	20:07
Jan. 8 vs. CBJ	1	0	1	1	0	0	0	0	2	0	20:40
Jan. 10 vs. DAL	1	1	0	1	0	0	0	0	2	1	18:11
Jan. 12 at CGY	1	0	<u>0</u>	0	0	0	0	0	0 1	0	18:59
Jan. 13 at EDM Jan. 15 at VAN	+ +	0	1	1	0	0	0	0	1	0	18:27 22:55
Jan. 18 vs. PHX	+ +	0	0	0	0	0	0	0	0	-1	18:44
Jan. 21 vs. OTT	1 1	0	0	0	0	0	0	0	0	1	18:30
Jan. 22 vs. COL	1 1	Ö	Ŏ	Ŏ	Ö	Ŏ	Ŏ	Ö	Ŏ	Ö	16:21
Jan. 24 at DAL	1	0	0	0	0	0	0	0	1	0	19:07
Jan. 31 at PHX	1	0	1	1	0	0	0	0	1	1	17:46
Feb. 1 vs. DAL	1	1	0	1	0	0	0	0	2	-2	16:42
Feb. 3 vs. CBJ	1	0	1	1	2	0	0	0	0	1	15:35
Feb. 6 vs. CGY	1	0	0	0	15	0	0	0	0	0	8:39
Feb. 8 vs. CAR	1	0	1	1	2	0	0	0	2	2	19:43
Feb. 10 at DET Feb. 12 at CBJ	1 1	0	0	0	0	0	0	0	2	2	22:06 17:34
Feb. 12 at CBJ Feb. 14 at MIN	1	0	1	1	0	0	0	0	0	2	17:34
Feb. 15 at PIT	1	0	1	1	0	0	0	0	2	0	18:40
Feb. 17 at NJ	1	0	Ö	0	0	0	0	0	4	-1	23:56
Feb. 19 at FLA	i	Ö	Ŏ	Ŏ	2	Ö	Ŏ	Ö	2	0	17:01
Feb. 21 at TB	111	0	0	0	0	0	0	0	1	-1	17:40
Feb. 23 at CAR	1	1	0	1	0	0	0	0	2	1	21:01
Feb. 26 vs. CHI	11	0	0	0	0	0	0	0	1	1	20:14
Feb. 27 at COL	1	0	0	0	0	0	0	0	3	-1	19:15
Feb. 29 vs. BUF	1	0	0	0	4	0	0	0	1	-1	18:46
Mar. 2 vs. CGY Mar. 3 at LA	1	0	0	0	<u>5</u> 2	0	0	0	1	-1	15:55 16:19
Mar. 3 at LA Mar. 5 vs. EDM	1	0	0	0	0	0	0	0	1	-1 1	16:19
Mar. 8 at STL	1	0	0	0	0	0	0	0	2	1	19:43
Mar. 10 at DAL	1	0	0	0	0	0	0	0	3	0	21:17
Mar. 12 at COL			<u> </u>		lr	njured-Upper Bo	dy				
Mar. 14 vs. DET						njured-Upper Bo					
Mar. 16 at LA	1	1	0	1	0	0	0	0	3	0	17:32
Mar. 18 vs. NSH	1	0	0	0	0	0	0	0	0	0	19:59
Mar. 19 at SJ	1 !	0	0	0	0	0	0	0	1	1	15:31
Mar. 21 vs. STL	1 1	0	0	0	0	0	0	0	0	-1	18:54
Mar. 25 vs. BOS Mar. 28 vs. SJ	1	0	<u>0</u>	0	0	0	0	0	3	- <u>1</u> 2	17:11 22:37
	1	0	0	0	0	0	0	0	3	0	18:54
Mar 31 at DUV											
	1	n	()	()	(1)	(1)	()	(1)	(1	-1	20:13
Apr. 1 vs. EDM	1 1	0	0	0	0	0	0	0	3	- <u>1</u> -1	20:13 24:47
Apr. 1 vs. EDM Apr. 3 at VAN	1 1 1										
Mar. 31 at PHX Apr. 1 vs. EDM Apr. 3 at VAN Apr. 5 at EDM Apr. 7 at CGY	1 1 1	0	0	0	0	0	Ō	0	3	-1	24:47



8 TEEMU SELANNE Right Wing

Shoots: Right **Height:** 6-0 **Weight:** 200 **Age:** 41; turns 42 on July 3, 2012 **Born:** July 3, 1970; Helsinki, Finland **Hometown:** Coto de Caza, Calif.

Acquired: Signed as a free agent, Aug. 22, 2005

Drafted: By Winnipeg in the first round (10th overall) of the 1988 NHL Entry Draft

2011-12 StatisticsHome: 41, 13-24=37, -1
Road: 41, 13-16=29, 0 **Total:** 82, 26-40=66, -1

STATS	GP	\mathbf{G}	A	Pts	PIM	PPG	SHG	GWG	Shots	Shot%
Season	82	26 4	0	66	50	12	0	4	210	12.4
Career	1,341	663 7	43	1406	620	248	7	106	4333	15.3
REAL T	IME									
TOI	TOI/Game	Faceoff V	<i>N</i> -L F	O Win %	Hits	Takeaways	Giveaways	Blocked	d Shots	+/-
1466:20	17:52	145-155	4	8.3	23	29	46	20		-1

2011-12 Regular Season: Appeared in his 20th NHL season, his 13th with Anaheim...appeared in all 82 games, making him the oldest player in NHL history (41 yrs, 279 days) to have appeared in all 82 games in a single season...only Nicklas Lidstrom (40 yrs, 347 days in 2010-11), Dave Andreychuk (40 yrs, 187 days in 2003-04), Mark Messier (40 yrs, 79 days in 2000-01) and Ron Francis (40 yrs, 36 days in 2002-03) appeared in all 82 games above the age 40...led the club with 26-40=66 points and 28 power play points, and ranked second in power play goals (12), assists, shots (210) and GWG (4, with Getzlaf)...finished the season with three goals in his last six games (3-1=4) and five goals in his last 12 contests (5-3=8)...ranked tied for eighth in the NHL in PPG and tied for seventh in power play points (28)...was one of six players on the roster to appear in all 82 games...it marked just the fifth time in his career in which he dressed for every regular season game (also 1992-93 (84 games with WPG), 2001-12 (with SJ), 2002-03 (SJ), 2006-07 (ANA) and 2011-12 (ANA))...completed the season ranking 12th in all-time goals (one behind Jagr, four behind Robitaille), fourth in all-time PPG (one behind Esposito), sixth in all-time GWG (three behind Shanahan), 19th in all-time points (three behind Hawerchuk) and 42nd in all-time assists...his 26 goals and 66 points made him the secondoldest player in NHL history to reach those marks in a single season (Gordie Howe had 71 points as a 41-year-old in 1968-69)...in addition, his 17, 20-or-more goal seasons tie for the fifth-most in NHL history (many players)...trails only Gordie Howe (22, 20+ goal seasons), Ron Francis (20), Dave Andreychuk (19) and Brendan Shanahan (19) for the most 20+ goal seasons in NHL history...surpassed Luc Robitaille for fourth in all-time PPG (248) in his \$50th game as a Duck, Mar. 25 vs. BOS...earned his 1,400th point to become third European-born player to reach the milestone, Mar. 14 vs. DET (also Jaromir Jagr, currently 1,653 at eighth place in all-time points and Stan Mikita with 1,467 in 14th place all-time)...moved past childhood idol and fellow Finn Jari Kurri (1,398 career points) for sole possession of 19th in all-time points (third among active players), Mar. 12 @ COL...passed Brendan Shanahan for 12th in all-time goals (657), Feb. 19 @ FLA...had two assists in his 1,300th NHL game, Jan. 10 vs. DAL, becoming the 52nd player all-time, ninth European-born player and second Finnish-born player (Teppo Numminen) to reach the milestone...was the fourth active player to reach 1,300, following Lidstrom (DET-now at 1,564), Hamrlik (WSH – now at 1,379) and Jagr (PHI – now 1,346)...had a nine-game point streak (3-10=13) from Dec. 2-19, tied for the ninth-longest in the NHL in 2011-12...it was the longest ever by a 41-year-old in NHL history...the previous high was eight games, held by Igor Larionov of Detroit at age 42 in Feb. 2003 (courtesy Elias Sports Bureau)...recorded his 900th point as a Duck (assist), Dec. 10 @ NSH...appeared in his 800th game as a Duck (all-time franchise leader in GP), Dec. 4 vs. MIN...collected 2-2=4 points, becoming the oldest player (41 yrs, 121 days) to score four points in an NHL game since Tim Horton (42 yrs, 3 days on 1/15/72), Nov. 1 @ WSH...became the third-oldest player in NHL history to score four points in a single game (Horton and Gordie Howe (Howe on three separate occasions)).

CAREER STATIS	ΓICS											_
						SEAS					OFF	
Season Team	League		G	Α	P	PIM	+/-	GP	G	Α		PIM
1992-93 WINNIPEG	NHĽ	84	76	56	132	45	+8	6	4	2	6	2
1993-94 WINNIPEG	NHL	51	25	29	54	22	-23	-	-	-	-	-
1994-95 Jokerit	Finland	20	7	12	19	6	-	-	-	-	-	-
WINNIPEG	NHL	45	22	26	48	2	+1	-	-	-	-	-
1995-96 WINNIPEG	NHL	51	24	48	72	18	+3	-	-	-	-	-
ANAHEIM	NHL	28	16	20	36	4	+2	-	-	-	-	-
1996-97 ANAHEIM	NHL	78	51	58	109	34	+28	11	7	3	10	4
1997-98 ANAHEIM	NHL	73	52	34	86	30	+12	-	-	-	-	-
Finland	Olympics	5	4	6	10	8	-	-	-	-	-	-
1998-99 ANAHEIM	NHL	75	47	60	107	30	+18	4	2	2	4	2
1999-00 ANAHEIM	NHL	79	33	52	85	12	+6	-	-	-	-	-
2000-01 ANAHEIM	NHL	61	26	33	59	36	-8	-	-	-	-	-
SAN JOSE	NHL	12	7	6	13	0	+1	6	0	2	2	2
2001-02 SAN JOSE	NHL	82	29	25	54	40	-11	12	5	3	8	2
Finland	Olympics	4	3	0	3	2	-	-	-	-	-	-
2002-03 SAN JOSE	NHL	82	28	36	64	30	-6	-	-	-	-	-
2003-04 COLÓRADO	NHL	78	16	16	32	32	+2	10	0	3	3	2
2004-05					DID	NOT	PLAY-					
2005-06 ANAHEIM	NHL	80	40	50	90	44	+28	16	6	8	14	6
Finland	Olympics	8	6	5	11	4	-	-	-	_	-	-
2006-07 ANAHEIM	NHL	82	48	46	94	82	+26	21	5	10	15	10
2007-08 ANAHEIM	NHL	26	12	11	23	8	+5	6	2	2	4	6
2008-09 ANAHEIM	NHL	65	27	27	54	36	-3	13	4	2	6	4
2009-10 ANAHEIM	NHL	54	27	21	48	16	+3	-	-	-	-	-
Finland	Olympics	6	0	2	2	0	-	-	-	_	-	-
2010-11 ANAHEIM	NHL	73	31	49	80	49	+6	6	6	1	7	12
2011-12 ANAHEIM	NHL	82	26	40	66	50	-1	-	-	-	-	-
NHL Totals		1341	663	743	1406	620	+97	111	41	38	79	52
Anaheim Totals		856	436	501	937	431	+122	77	32	28	60	34

2011-12 Single Game Highs
Goals: 2, four times (last: Feb. 3 vs. CBJ)
Assists: 3, Oct. 27 @ MIN
Points: 4, Nov. 1 @ WSH (2-2=4)
*PIM: 22, Nov. 5 @ DET
TOI: 21:41, Feb. 23 @ CAR
Shots: 8, Feb. 26 vs. CHI
Plus/Minus: +3, two times (last: Jan. 10 vs. DAL)
Goal Streak: Two games, three times (last: Mar. 25-28; 2-0=2)
Assist Streak: Five games, Dec. 4-14 (0-7=7)
Point Streak: Eight games, Dec. 4-19 (2-10=12)
Penalty Shots: None
*career high; #ties career high



8 TEEMU SELANNE Right Wing

Game	GP	Goals	Assists	Points	PIM	PP	SH	GWG	Shots	+/-	TOI
Oct. 7 at BUF	1	0	0	0	0	0	0	0	1	-1	16:59
Oct. 8 vs. NYR	1	0	0	0	0	0	0	0	4	0	17:57
Oct. 14 vs. SJ	1	0	0	0	0	0	0	0	3	0	17:16
Oct. 16 vs. STL	1	0	1	1	0	0	0	0	2	-1	17:16
Oct. 17 at SJ		2	0	2	0	1	0	0	4	1	15:43
Oct. 21 vs. DAL		0	0	0	0	0	0	0	6	-2	18:32
Oct. 23 vs. PHX Oct. 25 at CHI	1	0	1	1 2	<u>2</u> 0	0	0	0	<u>6</u> 5	-1 0	21:41 20:53
Oct. 25 at CHI Oct. 27 at MIN	+	0	3	3	0	0	0	0	1	1	19:24
Oct. 29 at NSH	+	0	0	0	0	0	0	0	2	-1	15:37
Oct. 30 at CBJ	1	Ö	1	1	4	0	0	0	2	1	20:42
Nov. 1 at WSH	i	ž	2	4	Ö	Ö	Ö	Ŏ	4	3	18:38
Nov. 3 at NYR	1	0	0	0	2	0	0	0	1	0	17:25
Nov. 5 at DET	1	0	0	0	22	0	0	0	0	0	12:45
Nov. 9 vs. NSH	1	0	0	0	0	0	0	0	4	-3	19:13
Nov. 11 vs. VAN	1	0	1	1	0	0	0	0	0	1	17:24
Nov. 13 vs. MIN		0	0	0	0	0	0	0	4	0	19:54
Nov. 16 at LA	1	1	0	1	0	1	0	0	3	0	20:14
Nov. 17 vs. LA	1	0	2	2	<u>0</u> 2	0	0	0	4	-2	19:18
Nov. 20 vs. DET Nov. 23 at PHX	1	0	0	0	2	0	0	0	<u>3</u> 0	<u>0</u> 1	16:39 17:31
Nov. 25 at FFIX	+	1	1	2	2	1	0	0	4	2	19:37
Nov. 27 vs. TOR	i	Ö	1	1	0	0	0	0	4	-2	18:22
Nov. 30 vs. MTL	1	0	0	0	2	0	0	0	3	- <u>-2</u> -1	17:20
Dec. 2 vs. PHI	i	1	0	1	0	0	0	0	3	1	17:28
Dec. 4 vs. MIN	i	Ö	2	2	Ö	0	Ö	Ö	3	Ö	18:41
Dec. 6 vs. LA	i	Ŏ	2	2	Ö	Ö	Ö	Ö	7	2	19:24
Dec. 8 at STL	1	0	1	1	0	0	0	Ō	3	0	19:00
Dec. 10 at NSH	1	0	1	1	0	0	0	0	2	1	19:18
Dec. 14 vs. PHX	1	0	1	1	0	0	0	0	3	0	17:00
Dec. 16 at CHI	1	1	0	1	0	0	0	0	3	1	16:45
Dec. 17 at WPG		0	2	2	0	0	0	0	3	11	19:04
Dec. 19 at DAL	1	1	1	2	0	1	0	0	4	-1	18:13
Dec. 22 at LA	1	0	0	0	0	0	0	0	3	0	18:57
Dec. 26 at SJ	1	0	1	0	0	0	0	0	2	-2	16:41 16:20
Dec. 29 vs. VAN Dec. 31 vs. COL	+	0	0	0	0	0	0	0	2	- <u>-</u> 2	20:07
Jan. 4 vs. SJ	+	0	0	0	0	0	0	0	2	0	18:40
Jan. 6 vs. NYI	+	1	0	1	0	0	0	0	3	0	17:25
Jan. 8 vs. CBJ	i	2	0	2	0	1	0	0	4	1	16:56
Jan. 10 vs. DAL	i	0	2	2	Ö	Ö	Ö	Ö	2	3	17:11
Jan. 12 at CGY	i	Ö	0	0	2	0	0	Ö	0	Ö	16:17
Jan. 13 at EDM	i	Ĭ	Ĭ	2	0	Ĭ	Ö	Ö	3	Ĭ	17:54
Jan. 15 at VAN	1	0	0	0	0	0	0	0	1	0	17:18
Jan. 18 vs. PHX	1	0	1	1	0	0	0	0	0	1	14:41
Jan. 21 vs. OTT	1	0	0	0	0	0	0	0	4	1	17:26
Jan. 22 vs. COL	1	0	1	1	0	0	0	0	1	0	17:36
Jan. 24 at DAL		0	0	0	0	0	0	0	3	0	19:21
Jan. 31 at PHX		1	0	1	0	1	0	0	2	-1	17:09
Feb. 1 vs. DAL	1	0	1	1	0	0	0	0	1 -	-1	17:26
Feb. 3 vs. CBJ Feb. 6 vs. CGY	1	<u>2</u> 0	0	2	<u>2</u> 0	0	0	0	5	-1 1	20;55
Feb. 8 vs. CAR	+	0	0	0	0	0	0	0	2	+	18:56 18:04
Feb. 10 at DET	i	0	0	0	0	0	0	0	2	Ö	15:50
Feb. 12 at CBJ	i	Ö	1	1	0	0	0	0	2	-1	17:24
Feb. 14 at MIN	i	0	Ö	Ö	0	0	0	0	1	0	13:27
Feb. 15 at PIT	i	1	Ö	1	0	Ö	0	1	2	1	18:11
Feb. 17 at NJ	1	0	0	0	0	0	0	0	1	0	20:08
Feb. 19 at FLA	1	1	0	1	0	0	0	1	3	1	13:45
Feb. 21 at TB		0	0	0	2	0	0	0	2	1	19:58
Feb. 23 at CAR	1	0	0	0	0	0	0	0	1	0	21:41
Feb. 26 vs. CHI		1	1	2	0	1	0	0	8	1	15:20
Feb. 27 at COL	1	0	0	0	0	0	0	0	2	0	18:38
Feb. 29 vs. BUF	1	0	<u>0</u> 1	0	0	0	0	0	<u>3</u> 4	0	19:56 17:50
Mar. 2 vs. CGY Mar. 3 at LA	1	0	1	1	0	0	0	0	3	-1	17:59 19:31
Mar. 5 at LA Mar. 5 vs. EDM	1	0	1	1	2	0	0	0	2	1 -I	17:28
Mar. 8 at STL	+	0	0	0	0	0	0	0	1	0	20:00
Mar. 10 at DAL	1	0	0	0	2	0	0	0	1	0	19:07
Mar. 12 at COL	i	ĭ	Ö	Ĭ	0	1	Ö	Ö	6	-2	17:42
Mar. 14 vs. DET	i	1	0	i	0	0	0	1	2	1	14:54
Mar. 16 at LA	i	Ö	2	2	Ö	Ö	Ö	Ö	0	-1	16:09
Mar. 18 vs. NSH	1	0	0	0	0	0	0	0	3	-1	16:9
Mar. 19 at SJ	1	0	0	0	0	0	0	0	2	-1	20:21
Mar. 21 vs. STL	1	0	0	0	2	0	0	0	1	0	19:27
	1	1	0	1	0	1	0	0	2	-1	16:44
			•	1	0	0	0	1	2	1	16:43
Mar. 28 vs. SJ	1	1	0								
Mar. 28 vs. SJ Mar. 31 at PHX	1 1	Ö	0	Ö	0	0	0	0	3	Ö	17:15
Mar. 28 vs. SJ Mar. 31 at PHX Apr. 1 vs. EDM	1 1 1	0	0	0 1	0	0	0	0	5	0 -1	18:42
Mar. 28 vs. SJ Mar. 31 at PHX Apr. 1 vs. EDM Apr. 3 at VAN	1 1 1 1	0 1 0	0 0 1	0 1 1	0 0 0	0	0	0	5 0	0 -1 -3	18:42 14:37
Mar. 28 vs. SJ Mar. 31 at PHX Apr. 1 vs. EDM Apr. 3 at VAN Apr. 5 at EDM	1 1 1	0 1 0 0	0 0 1 0	0 1 1 0	0 0 0 0	0 0 0	0 0 0	0 0 0	5	0 -1 -3 -1	18:42 14:37 15:15
Mar. 25 vs. BOS Mar. 28 vs. S.J Mar. 31 at PHX Aor. 1 vs. FDM Aor. 3 at VAN Aor. 5 at EDM Aor. 7 at CGY Totals	1 1 1 1	0 1 0	0 0 1	0 1 1	0 0 0	0	0	0	5 0	0 -1 -3	18:42 14:37



2011-12 Statistics Home: 27, 4-3=7, -6 Road: 22, 3-3=6, -1

49, 7-6=13, -7

Total:

77 DEVANTE SMITH-PELLY Right Wing

Shoots: Right **Height:** 6-0 **Weight:** 213 **Age:** 19; turns 20 on June 14, 2012 **Born:** June 14, 1992; Scarborough, Ontario **Hometown:** Scarborough, Ontario **Drafted:** By Anaheim in the second round (42nd overall) of the 2010 NHL Entry Draft

STATS	GP	G A	Pts	PIM	PPG	SHG	GWG	Shots	Shot%
Season	49	7 6	13	16	1	1	1	66	10.6
Career	49	7 6	13	16	1	1	1	66	10.6
REAL 7	ГІМЕ								
TOI	TOI/Game	Faceoff W	-L FO Win %	Hits	Takeaways	Giveaways	Blocke	ed Shots	+/-
590.09	12.02	6-15	28.6	104	5	19	9		-7

2011-12 Regular Season: Appeared in his first NHL season with Anaheim, scoring 7-6=13 points with 16 PIM in 49 contests... led all Duck rookies in appearances, goals, assists, scoring, shots (66) and TOI (590:09)...completed the 2011-12 season with 3-3=6 points and a +4 rating in his last 10 contests...recorded his first career multi-point game (1-1=2), Apr. 3 @ VAN...established career highs in TOI (18:32) and shots on net (5), Mar. 19 @ SJ...scored his first career SHG, becoming the second-youngest player to score a SHG in club history (19 years, 9 months), Mar. 18 vs. NSH...was loaned to Syracuse (AHL) for a two week conditioning assignment, Feb. 1-14...earned an assist (0-1=1) with two PIM in four contests with the Crunch...on Dec. 8, was loaned to Hockey Canada for the 2012 IIHF World Junior Championship in Calgary and Edmonton...suffered a fractured left foot (first metatarsal bone) after blocking a shot in Team Canada's 8-1 win over Finland, Dec. 26...scored his first career PPG (also his first career GWG), Nov. 30 vs. MTL...recorded his first career NHL goal (Rinne), Nov. 9 vs. NSH...missed two contests with the flu, Oct. 25-27...earned his first career NHL point (assist), Oct. 8 vs. NYR...at 19 years, three months and 23 days (6/14/92), became the third-youngest Duck (Oleg Tverdovsky was the youngest at 18 years, 8 months, 13 days on 1/21/95 and C. Fowler was the second-youngest at 18 years, 10 months, 3 days on 10/8/10) to appear in an NHL contest with his NHL debut in Anaheim's season opener, Oct. 7 @ BUF in Helsinki, Finland...also became only the second Duck to wear No. 77 (Adam Oates, 2002-03).

CAREER STATISTICS												
			REG	GUI	LAR	SEAS	ON		PL	ΑY	OFF	S
Season Team	League	GP	G	Α	P	PIM	+/-	GP	G	Α	P	PIM
2008-09 Mississauga	OHĽ	57	13	12	25	24	-4	11	2	3	5	4
2009-10 Mississauga	OHL	60	29	33	62	35	+27	16	8	6	14	20
2010-11 Mississauga	OHL	67	36	30	66	50	+49	20	15	6	21	16
2011-12 ANAHEIM	NHL	49	7	6	13	16	-7	-	-	-	-	-
Syracuse	AHL	4	0	1	1	2	+1	-	-	-	-	_
NHL Totals		49	7	6	13	16	-7	-	-	-	-	-

2011-12 Single Game Highs
*Goals: 1, seven times (last: Apr. 3 @ VAN)
*Assists: 1, six times (last: Apr. 5 @ EDM)
*Points: 2, Apr. 3 @ VAN
*PIM: 2, eight times (last: Apr. 1 vs. EDM)
* TOI: 18:32, Mar. 19 @ SJ
*Shots: 5, Mar. 19 @ SJ
*Plus/Minus: +1, eight times (last: Apr. 5 @ EDM)
Goal Streak: None
*Assist Streak: Two games, Apr. 3-5 (1-2=3)
*Point Streak: Two games, two times (last: Apr. 3-5; 1-2=3)
Penalty Shots: None
*career high; #ties career high

77 DEVANTE SMITH-PELLY Right Wing

Game	GP	Goals	Assists	Points	PIM	PP	SH	GWG	Shots	+/-	TOI
Oct. 7 at BUF Oct. 8 vs. NYR	1	0	1	0	0	0	0	0	0 1	-1 0	8:36 9:13
Oct. 14 vs. SJ	+	0	0	0	2	0	0	0	0	0	11:41
Oct. 16 vs. STL	i	Ö	Ö	Ö	0	Ö	Ö	Ö	Ö	Ö	12:12
Oct. 17 at SJ	1	0	0	0	2	0	0	0	2	0	13:57
Oct. 21 vs. DAL	1	0	0	0	0	0	0	0	3	-1	10:59
Oct. 23 vs. PHX	1	0	0	0	0	0	0	0	2	-1	9:45
Oct. 25 at CHI Oct. 27 at MIN						Scratched-Flu Scratched-Flu					
Oct. 27 at Will Oct. 29 at NSH	1	0	0	0	0	0	0	0	0	0	11:52
Oct. 30 at CBJ	i	0	0	0	Ö	0	0	0	2	-1	7:30
Nov. 1 at WSH	1	0	0	0	0	0	Ö	0	0	0	6:16
Nov. 3 at NYR	1	0	0	0	0	0	0	0	0	0	7:23
Nov. 5 at DET	1	0	0	0	0	0	0	0	2	-1	13:54
Nov. 9 vs. NSH		0	0	0	0	0	0	0	2	1	9:45
Nov. 11 vs. VAN Nov. 13 vs. MIN	1	0	0	0	0	0	0	0	0	0 -1	11:03 8:55
Nov. 16 at LA	- i	0	0	0	0	0	0	0	0	0	9:45
Nov. 17 vs. LA	i	Ö	Ö	Ö	ő	Ö	Ö	Ö	Ĭ	Ö	11:12
Nov. 20 vs. DET	1	0	0	0	2	0	0	0	0	-1	12:21
Nov. 23 at PHX	1	0	0	0	0	0	0	0	4	0	12:53
Nov. 25 vs. CHI		0	0	0	0	0	0	0	11	0	10:04
Nov. 27 vs. TOR	1	1	0	0	2	1	0	0	2	-1	10:24
Nov. 30 vs. MTL Dec. 2 vs. PHI	1	0	1	1	2	0	0	0	3 2	0	11:09 14:46
Dec. 2 vs. Pril Dec. 4 vs. MIN	1	0	0	0	0	0	0	0	0	-2	11:00
Dec. 4 vs. Mily Dec. 6 vs. LA	i	0	0	0	0	0	0	0	2	- <u>-</u> 2 -1	14:41
Dec. 8 at STL	11	1	0	1	0	0	Ö	0	2	0	11:11
Dec. 10 at NSH							World Junior C				
Dec. 14 vs. PHX							World Junior C				
Dec. 16 at CHI Dec. 17 at WPG							World Junior C World Junior C				
Dec. 17 at WPG Dec. 19 at DAL							World Junior C				
Dec. 22 at LA							World Junior C				
Dec. 26 at SJ							World Junior C				
Dec. 29 vs. VAN							 World Junior C 				
Dec. 31 vs. COL							World Junior C				
Jan. 4 vs. SJ							World Junior C				
Jan. 6 vs. NYI Jan. 8 vs. CBJ				Loaned to He		ed-Fractured Lef	World Junior C	nampionsnip			
Jan. 10 vs. DAL						d-Fractured Lef					
Jan. 12 at CGY						ed-Fractured Lef					
Jan. 13 at EDM						ed-Fractured Lef					
Jan. 15 at VAN						ed-Fractured Lef					
Jan. 18 vs. PHX						ed-Fractured Lef					
Jan. 21 vs. OTT Jan. 22 vs. COL						ed-Fractured Lef ed-Fractured Lef					
Jan. 24 at DAL						ed-Fractured Lef					
Jan. 31 at PHX						ed-Fractured Lef					
Feb. 1 vs. DAL						ed-Fractured Lef					
Feb. 3 vs. CBJ						ed-Fractured Lef					
Feb. 6 vs. CGY						SYR-Condition					
Feb. 8 vs. CAR Feb. 10 at DET						SYR-Condition SYR-Condition					
Feb. 10 at DE1						SYR-Condition					
Feb. 14 at MIN					W/	SYR-Condition	ing				
Feb. 15 at PIT						SYR-Condition	ing			•	
Feb. 17 at NJ						Did Not Dress					
Feb. 19 at FLA Feb. 21 at TB	1	0	0	0	0	Did Not Dress	0	0	0	0	9:44
Feb. 23 at CAR	1	0	1	1	0	0	0	0	1	0	9: 44 11:42
Feb. 26 vs. CHI	1	0	0	0	0	0	0	0	1	1	13:33
Feb. 27 at COL	1	0	0	0	0	0	0	0	0	-1	14:24
Feb. 29 vs. BUF	1	0	0	0	0	0	0	0	0	0	7:43
Mar. 2 vs. CGY	1	0	0	0	0	0	0	0	4	1	10:07
Mar. 3 at LA Mar. 5 vs. EDM	1	0	0	0	0	0	0	0	1	0	10:50 13:05
Mar. 5 vs. EDM Mar. 8 at STL	1	0	0	0	0	0	0	0	0	-1	13:05
Mar. 10 at DAL	1	0	0	0	0	0	0	0	0	0	13:39
Mar. 12 at COL	i	0	0	0	0	0	0	0	3	0	15:55
Mar. 14 vs. DET	1	0	0	0	0	0	0	0	1	0	12:15
Mar. 16 at LA	1	0	0	0	2	0	0	0	2	-1	12:50
Mar. 18 vs. NSH	1	0	0	0	0	0	1	0	3	1	14:19
Mar. 19 at SJ Mar. 21 vs. STL	1	1	0	1	0	0	0	0	<u>5</u> 	0	18:32 12:49
Mar. 25 vs. BOS	1	0	0	0	0	0	0	0	2	-1	17:18
Mar. 28 vs. SJ	1	0	1	1	0	0	0	0	2	i	12:35
Mar. 31 at PHX	1	0	0	0	0	0	0	0	2	0	14:09
Apr. 1 vs. EDM		0	0	0	2	0	0	0	2	0	14:21
Apr. 3 at VAN	1	1	1	2	0	0	0	0	1	1	16:39
Apr. 5 at EDM Apr. 7 at CGY	1	0	0	0	0	0	0	0	0	0	14:58 12:26
Totals	49	7	6	13	16	1	1	1	66	-7	590:09
IVIUIO	70		v	IV	IV				UU		030,03



2011-12 Statistics Home: 32, 4-13=17, +9 Road: 36, 2-8=10, -2 Total: 68, 6-21=27, +7

17 LUBOMIR VISNOVSKY Defenseman

Shoots: Left Height: 5-10 Weight: 200 Age: 35; turns 36 on Aug. 11, 2012 Born: Aug. 11, 1976; Topolcany, Slovakia Hometown: Bratislava, Slovakia Acquired: From Edmonton in exchange for Ryan Whitney and a sixth-round selection in the 2010 NHL Entry Draft, Mar. 3, 2010 Drafted: By Los Angeles in the fourth round (118th overall) of the 2000 NHL

STATS	GP	G	A	Pts	PIM	PPG	SHG	GWG	Shots	Shot%
Season	68	6	21	27	47	1	0	1	112	5.4
Career	771	117	333	450	335	47	0	18	1344	8.7
REAL T	TIME									
TOI	TOI/Game	Faceo	ff W-L	FO Win %	Hits	Takeaways	Giveaways	Blocke	ed Shots	+/-
1/12:26	20.47	0.0		0.0	63	າາ	35	78		_ 7

2011-12 Regular Season: Appeared in his 11th NHL season, his third with Anaheim...scored 6-21=27 points with a +7 rating and 47 PIM in 68 contests...ranked second among Anaheim defensemen in goals, assists, scoring, and plus/minus, and ranked third in shots (112) and avg. TOI (20:47)...completed the 2011-12 season with 1-3=4 points and a +5 rating in his last eight games and 2-12=14 points with a +10 rating in his last 37 contests...missed the season finale due to an upper-body injury, Apr. 7 @ CGY...collected a season-high six hits, Mar. 28 vs. SJ...recorded his sixth multi-point game of the season and matched his season high in assists (0-2=2), Mar. 19 @ SJ...also recorded a season-high +3 rating in the contest...was charged with a career-high 17 PIM, including his first career fighting major, Feb. 12 @ CBJ...recorded his 100th point as a Duck (assist), Feb. 6 vs. CGY...posted his 100th career multi-point game (0-2=2), Jan. 15 @ VAN...put together back-to-back multi-point contests (2-2=4), including his second and third goals of the season, Dec. 19-22...missed 13 games with a broken finger on his right hand, Nov. 13-Dec. 10...suffered the injury after blocking a shot, Nov. 11 vs. VAN...logged a season-high 31:03 TOI, Oct. 25 @ CHI...collected his first goal of the season as part of a two-point night (1-1=2), Oct. 23 vs. PHX...appeared in his 100th game as a Duck, Oct. 14 vs. SJ.

CAREER STATISTICS													
				REC	GUL	AR S	SEAS	ON		ΡI	AY	OFF	S
Season	Team	League	GP	G	A	P	PIM	+/-	GP	G	Α	P	PIM
2000-01	LOS ANGELES	NHL	81	7	32	39	36	+16	8	0	0	0	0
2001-02	LOS ANGELES	NHL	72	4	17	21	14	- 5	4	0	1	1	0
	Slovakia	Olympics	3	0	0	0	2	-	-	-	-	-	-
2002-03	LOS ANGELES	NHL	57	8	16	24	28	+2	-	-	-	-	-
2003-04	LOS ANGELES	NHL	58	8	21	29	26	+8	-	-	-	-	-
2004-05	Bratislava	Slovakia	43	13	25	38	40	-	14	2	10	12	10
2005-06	LOS ANGELES	NHL	80	17	50	67	50	+7	-	-	-	-	-
	Slovakia	Olympics	6	1	1	2	0	-	-	-	-	-	-
2006-07	LOS ANGELES	NHL	69	18	40	58	26	+1	-	-	-	-	-
2007-08	LOS ANGELES	NHL	82	8	33	41	34	-18	-	-	-	-	-
2008-09	EDMONTON	NHL	50	8	23	31	30	+6	-	-	-	-	-
2009-10	EDMONTON	NHL	57	10	22	32	16	-4	-	-	-	-	-
	ANAHEIM	NHL	16	5	8	13	4	-6	-	-	-	-	-
	Slovakia	Olympics	7	1	2	3	0	-	-	-	-	-	-
2010-11	ANAHEIM	NHL	81	18	50	68	24	+18	6	0	3	3	2
2011-12	ANAHEIM	NHL	68	6	21	27	47	+7	-	-	-	-	_
NHL Tot	tals		771	117	333	450	335	+32	18	0	4	4	2
Anahein	n Totals	165	29	79	108	75	+19	6	0	3	3	2	

2011-12 Single Game Highs
Goals: 1, six times (last: Mar. 25 vs. BOS)
Assists: 2, three times (last: Mar. 19 @ SJ)
Points: 2, six times (last: Mar. 19 @ SJ; 0-2=2)
*PIM: 17, Feb. 12 @ CBJ
TOI: 31:03, Oct. 25 @ CHI
Shots: 7, Dec. 14 vs. PHX
Plus/Minus: +3, Mar. 19 @ SJ
Goal Streak: Two games, Dec. 19-22 (2-2=4)
Assist Streak: Three games, two times (last: Feb. 3-8; 0-3=3)
Point Streak: Three games, four times (last: Mar. 19-25; 1-3=4)
Penalty Shots: None
*career high; #ties career high



17 LUBOMIR VISNOVSKY Defenseman

22 / ESF	Game	GP	Goals	Assists	Points	PIM	PP	SH	GWG	Shots	+/-	TOI
25 (4 to 5)		1			_							
\$2 0 0 0 0 0 0 0 0 0 0 0 0 0 0 0 0 0 0 0		1						•		2		
Section Sect												
Section Color Co		1										
Section Sect		1		1	1			•			v	
Section Sect		i		i	2			0				
GR 2018 1		1										
Color Colo								•				
SC M SE												
SC SERVITE 0 0 0 2 0 0 0 6 -1 24-44												
100 100		i										
		1						0	0	2		
100, 127, MIN												
100 150		1	0	0	0				0	1	2	23:58
No. 20 to DE												
No. 20 DE												
No. 25 vs. CH												
No. 30 to MIN												
Dec. 24 Pit												
Page 4 Page 5 Page 6 P												
Dec. 6 at ST												
Dec. Land Dec. Land Dec. Dec. Dec. Dec. Dec. Dec. Dec.	Dec. 6 vs. LA					Inj	ured-Broken Fin	ger				
Dec 14 1												
Dec. 16 al CHI Dec. 17 al WPG 1			^	4	1 4		7		^	7		04.00
Dec. 19 DAL 1		1		<u>1</u>	1					/ 2		
Dec. 19 at DAL 1		1						•			•	
Dec. 29.8 S. N. 1 0 0 0 0 0 0 0 0 0 1 0 22.46 Dec. 29.8 S. N. 1 1 0 0 0 0 0 0 0 0 1 1 0 22.46 Dec. 29.8 S. N. 1 1 0 0 0 0 0 0 0 0 1 1 0 22.46 Dec. 29.8 S. N. 1 1 0 0 0 0 0 0 0 0 0 1 1 0 22.45 Dec. 29.8 S. N. 1 1 0 0 0 0 0 0 0 0 0 0 0 1 1 0 22.45 Dec. 29.8 S. N. 1 1 0 0 0 0 0 0 0 0 0 0 0 0 1 1 0 22.45 Dec. 29.8 S. N. 1 1 0 0 0 0 0 0 0 0 0 0 0 0 1 1 0 22.45 Dec. 29.8 S. N. 1 1 0 0 0 0 0 0 0 0 0 0 0 0 1 1 0 22.45 Dec. 29.8 S. N. 1 1 0 0 0 0 0 0 0 0 0 0 0 0 1 1 0 22.45 Dec. 29.8 S. N. 1 1 0 0 0 0 0 0 0 0 0 0 0 0 0 1 1 0 22.45 Dec. 29.8 S. N. 1 1 0 0 0 0 0 0 0 0 0 0 0 0 0 0 1 1 0 22.45 Dec. 29.8 S. N. 1 1 0 0 0 0 0 0 0 0 0 0 0 0 0 0 1 1 0 22.45 Dec. 29.8 S. N. 1 1 0 0 0 0 0 0 0 0 0 0 0 0 0 0 1 1 0 22.45 Dec. 29.8 S. N. 1 1 0 0 0 0 0 0 0 0 0 0 0 0 0 0 1 1 0 22.45 Dec. 29.8 S. N. 1 1 0 0 0 0 0 0 0 0 0 0 0 0 0 0 0 1 1 0 22.45 Dec. 29.8 S. N. 1 1 0 0 0 0 0 0 0 0 0 0 0 0 0 0 1 1 0 22.45 Dec. 29.8 S. N. 1 1 0 0 0 0 0 0 0 0 0 0 0 0 0 0 0 1 1 0 22.45 Dec. 29.8 S. N. 1 1 0 0 0 0 0 0 0 0 0 0 0 0 0 0 0 1 1 0 22.45 Dec. 29.8 S. N. 1 1 0 0 0 0 0 0 0 0 0 0 0 0 0 0 0 0 0		i	1									
Dec. 29.55. AN. 1 0 0 0 0 0 0 0 0 0 1 -2 2 4:33 Dec. 29.55. AN. 1 0 0 0 0 0 0 0 0 0 0 1 -2 2 4:33 Dec. 29.55. AN. 1 0 0 0 0 0 0 0 0 0 0 0 0 0 0 0 0 0 0			1	1								
Dec. 31 vs. CCU												
Jan 4 yes S			0									
Jan. Bys. Sh 1			0					*	•		•	
Section Sect		i						•			v	
Jan. 12 at CGY		1	0	2		0	0	0	0	0	1	
Jan. 13 at LDM		1								1		
Jan. 15 at VAN				0				•				
Jan. 18 vs. PHX				1								
		-								1		
Jan. 22 sys. CCL		i								2		
Lan Stat PHX										0		21:06
Feb. 19s. DAL 1 0 0 0 0 0 0 0 0 2 -1 20.35 Feb. 8vs. CGB 1 1 0 1 1 1 0 0 0 0 0 5 5 1 20.55 Feb. 8vs. CGY 1 0 1 1 1 0 0 0 0 0 0 2 1 20.55 Feb. 8vs. CGY 1 0 1 1 1 0 0 0 0 0 0 0 2 1 20.55 Feb. 8vs. CGR 1 1 0 1 1 1 0 0 0 0 0 0 0 0 2 1 20.55 Feb. 8vs. CGR 1 1 0 1 1 1 0 0 0 0 0 0 0 0 0 0 0 0 0								*				
Feb. 3vs. CBJ		1						•				
Feb. 6 vs. CGY		1						•				
Feb. 80 xs. CAR		i		i	i			*			i	
Feb. 12 at CRJ		1	0	1	1		0	0		0	2	
Feb. 14 at MIN												
Feb. 15 at PIT		1									2	
Feb. 17 at N.		1									1	
Feb. 19 at FLA		1										
Feb. 21 at TB												
Feb. 28 vs. CHI 1 0 0 0 0 2 0 0 0 1 1 1 19:55 Feb. 27 at COL 1 0 0 0 0 0 0 0 0 1 -1 19:08 Feb. 29 vs. BUF 1 0 0 0 0 0 0 0 0 1 -1 19:08 Feb. 29 vs. BUF 1 0 0 0 0 0 0 0 0 1 1 0 19:03 Mar. 2 vs. CGY 1 0 0 0 0 0 0 0 0 0 1 1 1 16:48 Mar. 3 at LA 1 0 0 0 0 0 0 0 0 0 0 0 0 0 0 0 0 0 0	Feb. 21 at TB			0								20:02
Feb. 27 at COL 1 0 0 0 0 0 0 0 0 1 -1 19:08 Feb. 29 vs. BUF 1 0 0 0 0 0 0 0 0 0 1 1 0 19:03 Mar. 29 vs. CGY 1 0 0 0 0 0 0 0 0 0 1 1 1 1 16:48 Mar. 3 at LA 1 0 0 0 0 0 0 0 0 0 0 0 0 0 0 0 0 0 0												
Feb. 29 vs. BUF 1 0 0 0 0 0 0 0 0 1 0 19:03 Mar. 2 vs. CGY 1 0 0 0 0 0 0 0 0 0 1 1 1 10 19:03 Mar. 2 vs. CGY 1 0 0 0 0 0 0 0 0 0 0 1 1 1 1 16:48 Mar. 3 at LA 1 0 0 0 0 0 0 0 0 0 0 0 0 0 0 0 0 0 0		1								1	•	
Mar. 2 vs. CGY 1 0 0 0 0 0 0 1 1 16:48 Mar. 3 at LA 1 0 0 0 0 0 0 0 2 20:51 Mar. 5 vs. EDM 1 0 0 0 0 0 0 0 2 -1 19:57 Mar. 8 at STL 1 0 <td></td> <td>1</td> <td></td> <td></td> <td></td> <td></td> <td></td> <td></td> <td></td> <td>1</td> <td></td> <td></td>		1								1		
Mar, 3 at LA 1 0 0 0 0 0 0 0 -2 20:51 Mar, 5 vs, EDM 1 0 0 0 0 0 0 0 2 -1 19:57 Mar, 8 at STI 1 0 0 0 0 0 0 0 0 19:57 Mar, 10 at DAL 1 0 0 0 0 0 0 0 0 1 20:32 Mar, 10 at DAL 1 0 0 0 0 0 0 0 0 1 20:32 Mar, 12 at COL 1 0 0 0 0 0 0 0 0 0 1 1 0 20:32 Mar, 14 vs, DET 1 0												
Mar, 5 vs, FDM 1 0 0 0 0 0 2 -1 19:57 Mar, 8at STL 1 0 0 0 2 0 0 0 0 1 20:32 Mar, 10 at DAL 1 0 0 0 0 0 0 0 1 0 20:12 Mar, 12 at COL 1 0 </td <td></td>												
Mar. 10 at DAL 1 0 0 0 0 0 0 0 1 0 20:12 Mar. 12 at COL 1 0 0 0 0 0 0 0 -1 17:54 Mar. 14 vs. DET 1 0 1 1 0 0 0 0 0 0 2 19:37 Mar. 16 at L A 1 0 1 -1 18:49 Mar. 19 at SJ 1 0 0 2 0 0 0 0 1 -1 18:49 Mar. 20 x STL 1 1 0 0 0 0 0 0 0 <td>Mar. 5 vs. EDM</td> <td></td> <td></td> <td>0</td> <td>0</td> <td>0</td> <td>0</td> <td></td> <td></td> <td>2</td> <td></td> <td>19:57</td>	Mar. 5 vs. EDM			0	0	0	0			2		19:57
Mar. 12 at COL 1 0 0 0 0 0 0 0 0 0 0 0 0 -1 17:54 Mar. 14 vs. DET 1 0 1 1 0 1 1 1 18:49 Mar. 19 at SJ 1 0 0 0 0 0 0 1 1 18:49 Mar. 21 vs. STL 1 1 0 0 0 0 0 0 2 2 16:17 Mar. 22 vs. STL 1 0 1 1 0 0												
Mar. 14 vs. DET 1 0 1 1 0 0 0 0 0 2 19:37 Mar. 16 at LA 1 0 0 0 0 0 0 0 0 0 0 0 0 0 0 0 0 0 0 0 16:32 0 0 0 0 0 0 0 1 1 1 18:49 0 0 0 0 0 1 1 18:49 0 0 0 0 0 1 1 18:49 0 0 0 0 1 1 18:49 0 0 0 0 0 1 1 18:49 0 0 0 0 0 1 1 18:49 0 0 0 0 0 0 0 0 0 0 0 0 0 0 0 0 0 0 0												
Mar. 16 at LA 1 0 0 0 0 0 0 0 16:32 Mar. 18 vs. NSH 1 0 0 0 2 0 0 0 1 -1 18:49 Mar. 19 at SJ 1 0 2 2 0 0 0 0 1 3 16:50 Mar. 21 vs. STL 1 0 1 1 0 0 0 0 2 2 16:17 Mar. 25 vs. BOS 1 1 0 1 2 0 0 0 3 -1 21:47 Mar. 28 vs. SJ 1 0 0 0 2 0 0 0 2 1 20:28 Mar. 31 at PHX 1 0 0 0 0 0 0 2 0 20:20 Apr. 3 at VAN 1 0 0 0 0 0 0 0 0 0 0								*			•	
Mar. 18 vs. NSH 1 0 0 0 2 0 0 0 1 -1 18:49 Mar. 19 at S.J 1 0 2 2 0 0 0 0 1 3 16:50 Mar. 21 vs. STL 1 0 1 1 0 0 0 0 2 2 16:17 Mar. 25 vs. BOS 1 1 0 1 2 0 0 0 3 -1 21:47 Mar. 28 vs. SJ 1 0 0 0 2 0 0 0 2 1 20:28 Mar. 31 at PHX 1 0 0 0 0 0 0 0 2 0 20:20 Apr. 3at VAN 1 0 <td></td> <td>1</td> <td></td>		1										
Mar, 19 at SJ 1 0 2 2 0 0 0 0 1 3 16:50 Mar, 21 vs. STL 1 0 1 1 0 0 0 0 2 2 16:17 Mar, 25 vs. BOS 1 1 0 1 2 0 0 0 3 -1 21:47 Mar, 28 vs. SJ 1 0 0 0 2 0 0 0 2 1 20:28 Mar, 31 at PHX 1 0 0 0 0 0 0 2 0 20:20 Apr, 3at VAN 1 0		i										
Mar, 25 vs. BOS 1 1 0 1 2 0 0 0 3 -1 21:47 Mar, 28 vs. SJ 1 0 0 0 2 0 0 0 2 1 20:28 Mar, 31 at PHX 1 0 0 0 0 0 0 2 0 20:20 Apr, 1 vs. EDM 1 0 0 0 0 0 0 1 0 23:42 Apr, 3 at VAN 1 0 </td <td>Mar. 19 at SJ</td> <td>1</td> <td></td> <td>2</td> <td>2</td> <td>0</td> <td>0</td> <td></td> <td>0</td> <td></td> <td>3</td> <td>16:50</td>	Mar. 19 at SJ	1		2	2	0	0		0		3	16:50
Mar. 28 vs. SJ 1 0 0 0 2 0 0 0 2 1 20:28 Mar. 31 at PHX 1 0 0 0 0 0 0 0 2 0 20:20 Apr. 4 vs. EDM 1 0 0 0 0 0 0 1 0 23:42 Apr. 3 at VAN 1 0 0 0 0 0 0 1 0 20:45 Apr. 5 at EDM 1 0 0 0 0 0 0 0 0 0 0 0 7:54 Apr. 7 at CGY Injured-Upper Body		-										
Mar, 31 at PHX 1 0 0 0 0 0 2 0 20:20 Apr, 1 vs. EDM 1 0 0 0 0 0 0 1 0 23:42 Apr, 3 at VAN 1 0 0 0 0 0 0 1 0 20:45 Apr, 5 at EDM 1 0 0 0 0 0 0 0 0 0 0 7:54 Apr, 7 at CGY Injured-Upper Body												
Apr. 1 vs. EDM 1 0 0 0 0 0 0 1 0 23:42 Apr. 3 at VAN 1 0 0 0 0 0 0 1 0 20:45 Apr. 5 at EDM 1 0 0 0 0 0 0 0 0 0 7:54 Apr. 7 at CGY Injured-Upper Body												
Apr. 3 at VAN 1 0 0 0 0 0 0 0 1 0 20:45 Apr. 5 at EDM 1 0 0 0 0 0 0 0 0 0 0 7:54 Apr. 7 at CGY Injured-Upper Body		1										
Apr. 5 at FDM 1 0 0 0 0 0 0 0 0 0 0 0 0 7:54 Apr. 7 at CGY Injured-Upper Body		1										
Apr. 7 at CGY												
Totals 68 6 21 27 47 1 0 1 112 7 1.413:36	Apr. 7 at CGY						njured-Upper Bo	dy				
	Totals	68	6	21	27	47	1	0	1	112	7	1.413:36

ANAHEIM DUCKS 2011-12 REGULAR SEASON ROSTERS



OPENING ROSTER

No.	PLAYER	POS.	HT	WT	BORN	BIRTHPLACE
1	Jonas Hiller	G	6-2	194	Feb. 12, 1982	Felben Wellhausen, Switzerland
4	Cam Fowler	D	6-1	205	Dec. 5, 1991	Windsor, Ontario
5	Luca Sbisa	D	6-2	207	Jan. 30, 1990	Ozieri, Italy
6	Kurtis Foster	D	6-5	221	Nov. 24, 1981	Carp, Ontario
7	Andrew Cogliano	C	5-10	180	June 14, 1987	Toronto, Ontario
8	Teemu Selanne	RW	6-0	200	July 3, 1970	Helsinki, Finland
9	Bobby Ryan	LW	6-1	207	Mar. 17, 1987	Cherry Hill, New Jersey
10	Corey Perry	RW	6-3	210	May 16, 1985	Peterborough, Ontario
11	Saku Koivu	C	5-10	180	Nov. 23, 1974	Turku, Finland
15	Ryan Getzlaf	C	6-4	217	May 10, 1985	Regina, Saskatchewan
16	George Parros	RW	6-5	227	Dec. 29, 1979	Washington, Pennsylvania
17	Lubomir Visnovsky	D	5-10	200	Aug. 11, 1976	Topolcany, Slovakia
21	Sheldon Brookbank	D	6-1	203	Oct. 3, 1980	Lanigan, Saskatchewan
23	Francois Beauchemin	D	6-0	204	June 4, 1980	Sorel, Quebec
32	Toni Lydman	D	6-1	208	Sept. 25, 1977	Lahti, Finland
33	Jason Blake	LW	5-10	186	Sept. 2, 1973	Moorhead, Minnesota
34	Nate Guenin	D	6-3	207	Dec. 10, 1982	Sewickley, Pennsylvania
38	Dan Ellis	G	6-1	194	June 19, 1980	Saskatoon, Saskatchewan
39	Matt Beleskey	LW	6-0	204	June 7, 1988	Windsor, Ontario
41	Andrew Gordon	RW	5-11	197	Dec. 13, 1985	Halifax, Nova Scotia
43	Jeff Deslauriers	G	6-4	203	May 15, 1984	St. Jean-Richelieu, Quebec
45	Brian McGrattan	RW	6-4	236	Sept. 2, 1981	Hamilton, Ontario
49	Maxime Macenauer	C	6-0	202	Jan. 4, 1989	Laval, Quebec
64	Brandon McMillan	LW	5-10	190	Mar. 22, 1990	Richmond, British Columbia
77	Devante Smith-Pelly	RW	6-0	213	June 14, 1992	Scarborough, Ontario

CLOSING ROSTER

CL	OSING ROSTER					
NO.	NAME	POS.	HT.	WT.	BIRTHDATE	BIRTHPLACE
1	Jonas Hiller	G	6-2	194	Feb. 12, 1982	Felben Wellhausen, Switzerland
4	Cam Fowler	D	6-1	205	Dec. 5, 1991	Windsor, Ontario
5	Luca Sbisa	D	6-2	207	Jan. 30, 1990	Ozieri, Italy
7	Andrew Cogliano	C	5-10	180	June 14, 1987	Toronto, Ontario
8	Teemu Selanne	RW	6-0	200	July 3, 1970	Helsinki, Finland
9	Bobby Ryan	LW	6-1	207	Mar. 17, 1987	Cherry Hill, New Jersey
10	Corey Perry	RW	6-3	210	May 16, 1985	Peterborough, Ontario
11	Saku Koivu	C	5-10	180	Nov. 23, 1974	Turku, Finland
12	Niklas Hagman	LW	5-10	205	Dec. 5, 1979	Espoo, Finland
14	Rod Pelley	C	5-11	200	Sept. 1, 1984	Kitimat, British Columbia
15	Ryan Getzlaf	C	6-4	217	May 10, 1985	Regina, Saskatchewan
16	George Parros	RW	6-5	227	Dec. 29, 1979	Washington, Pennsylvania
17	Lubomir Visnovsky	D	5-10	200	Aug. 11, 1976	Topolcany, Slovakia
21	Sheldon Brookbank	D	6-1	203	Oct. 3, 1980	Lanigan, Saskatchewan
23	Francois Beauchemin	D	6-0	204	June 4, 1980	Sorel, Quebec
32	Toni Lydman	D	6-1	208	Sept. 25, 1977	Lahti, Finland
33	Jason Blake	LW	5-10	186	Sept. 2, 1973	Moorhead, Minnesota
34	Nate Guenin	D	6-3	207	Dec. 10, 1982	Sewickley, Pennsylvania
38	Dan Ellis	G	6-1	194	June 19, 1980	Saskatoon, Saskatchewan
39	Matt Beleskey	LW	6-0	204	June 7, 1988	Windsor, Ontario
43	Jeff Deslauriers	G	6-4	203	May 15, 1984	St. Jean-Richelieu, Quebec
63	Nick Bonino	C	6-1	186	Apr. 20, 1988	Hartford, Connecticut
77	Devante Smith-Pelly	RW	6-0	213	June 14, 1992	Scarborough, Ontario



Matt Beleskey

Mat Clark

Luca Sbisa

Andrew Cogliano

ANAHEIM DUCKS HOW THE DUCKS WERE BUILT

Francois Beauchemin From Toronto in exchange for Joffrey Lupul, Jake Gardiner and a conditional

fourth-round selection in the 2013 NHL Entry Draft, Feb. 9, 2011

Selected by Anaheim in the fourth round (112th overall) of the 2006 NHL

Entry Draft

Jason Blake From Toronto with Vesa Toskala in exchange for J.S. Giguere, Jan. 31, 2010
Nick Bonino From San Jose with Timo Pielmeier in exchange for Kent Huskins and Travis

Moen, Mar. 4, 2009

Sheldon Brookbank Acquired from New Jersey in exchange for David McIntyre, Feb. 3, 2009

Selected by Anaheim in the second round (37th overall) of the 2009 NHL Entry Draft From Edmonton in exchange for a second-round selection in the 2013 NHL Entry Draft,

July 12, 2011

Jeff Deslauriers Signed as a free agent, July 12, 2011

Dan Ellis From Tampa Bay in exchange for Curtis McElhinney, Feb. 24, 2011

Cam Fowler Selected by Anaheim in the first round (12th overall) of the 2010 NHL Entry Draft
Ryan Getzlaf Selected by Anaheim in the first round (19th overall) of the 2003 NHL Entry Draft

Nate Guenin From Columbus in exchange for Trevor Smith, Jan. 4, 2011

Niklas Hagman Claimed off waivers from Calgary, Nov. 14, 2011

Jonas HillerSigned as a free agent, May 25, 2007Saku KoivuSigned as a free agent, July 8, 2009Toni LydmanSigned as a free agent, July 1, 2010

George Parros Acquired from Colorado with the option to exchange third-round selections in

the 2007 Entry Draft in exchange for a second-round selection in the 2007 NHL

Entry Draft, Nov. 13, 2006

Rod Pelley From New Jersey with Mark Fraser and a seventh-round selection in the 2012 NHL Entry

Draft in exchange for Kurtis Foster and Timo Pielmeier, Dec. 12, 2011

Corey Perry Selected by Anaheim in the first round (28th overall) of the 2003 NHL Entry Draft Selected by Anaheim in the first round (second overall) of the 2005 NHL Entry Draft

From Philadelphia with Joffrey Lupul, a first-round selection in the 2009 NHL Entry Draft, a first-round selection in the 2010 NHL Entry Draft and a conditional 2010 pick in exchange for

Chris Pronger, June 26, 2009

Teemu Selanne Signed as a free agent, Aug. 22, 2005

Devante Smith-Pelley Selected by Anaheim in the second round (42nd overall) of the 2010 NHL Entry Draft

Lubomir Visnovsky From Edmonton in exchange for Ryan Whitney and a sixth-round selection in the 2010 NHL

Entry Draft, Mar. 3, 2010



Date	Opp.	FOWLER	SBISA	FOSTER	COGLIANO	SELANNE	RYAN	PERRY
Oct 7	@ BUF	# 4 0-0 4/0 25:02	#5 0-0 2/-1 19:18	# 6 INJ	# 7 0-0 2/-1 10:32	# 8 0-0 1/-1 16:59	# 9 0-0 3/0 18:38	# 10 0-0 2/0 26:20
Oct 8	Vs NYR	0-0 1/0 28:38	0-0 2/-1 24:34	INJ	1-0 4/0 11:30	0-0 4/0 17:57	0-0 3/0 21:39	0-0 2/0 21:54
Oct 14	Vs S.J	0-0 0/0 23:24	0-0 0/1 14:36	INJ	0-0 0/0 14:06	0-0 3/0 17:16	0-0 3/0 19:39	0-0 3/0 19:46
Oct 16 Oct 17	Vs STL @ S.J	0-0 0/-1 23:52 0-0 0/0 20:59	0-2 1/2 13:50 0-0 0/0 13:48	INJ INJ	0-0 2/2 13:43 0-0 0/1 15:55	0-1 2/-1 17:16 2-0 4/1 15:43	2-1 5/2 17:43 0-0 0/0 15:37	1-0 (W) 4/0 22:18 1-0 (W) 6/0 20:39
Oct 21	Vs DAL	0-1 2/-3 27:24	0-0 0/0 12:50	INJ	0-0 1/-1 12:50	0-0 6/-2 18:32	0-0 1/0 21:38	1-0 6/0 24:06
Oct 23	Vs PHX	0-1 3/0 26:18	0-1 0/-1 11:54	1-0 1/0 10:33	0-0 1/0 8:01	0-1 6/-1 21:41	0-0 1/2 16:47	0-1 2/2 24:55
Oct 25 Oct 27	@ CHI @ MIN	0-0 1/0 27:26 0-0 1/0 24:57	0-0 1/0 11:24 0-0 2/0 13:36	DND 0-0 0/0 12:06	0-1 1/1 13:36 0-0 1/0 15:08	1-1 5/0 20:53 0-3 1/1 19:24	0-0 4/-2 21:33 1-0 2/1 17:04	0-1 0/0 25:11 1-1 4/0 20:58
Oct 29	@ NSH	0-0 0/0 24:49	0-0 0/0 15:40	DND	0-0 0/0 13:14	0-0 2/-1 15:37	0-0 4/-1 17:39	0-0 2/-1 19:00
Oct 30	@ CBJ	0-0 4/1 26:38	0-0 1/0 16:03	DND	0-0 2/0 14:21	0-1 2/1 20:42	1-0 2/1 20:43	0-0 2/-1 22:57
Nov 1 Nov 3	@ WSH @ NYR	0-3 0/0 24:07 0-0 2/1 27:03	0-0 0/-1 12:58 0-0 0/0 12:16	DND DND	0-0 2/2 18:05 0-0 3/0 19:19	2-2 4/3 18:38 0-0 1/0 17:25	0-0 2/-2 20:27 1-0 4/1 25:29	1-0 3/-2 20:18 0-1 3/1 23:34
Nov 5	@ DET	0-0 2/-4 27:50	0-0 0/0 16:45	0-0 2/0 16:44	0-0 1/0 17:16	0-0 0/0 12:45	0-0 1/0 17:22	0-0 1/-2 23:23
Nov 9	Vs NSH Vs VAN	0-1 3/0 27:53 0-0 0/-2 22:13	0-0 1/0 15:42 0-0 0/0 15:42	DND DND	0-0 0/-3 14:32 1-1 2/1 15:31	0-0 4/-3 19:13	0-1 3/1 19:14 0-1 3/-2 18:38	0-1 6/1 23:08
Nov 11 Nov 13	VS VAIN VS MIN	2-0 4/0 26:35	0-0 0/0 13:42	0-0 1/0 15:21	0-0 0/-1 15:04	0-1 0/1 17:24 0-0 4/0 19:54	0-1 5/-2 16:38	1-0 5/-1 18:07 0-0 6/0 22:09
Nov 16	@ L.A	0-0 1/0 27:43	0-0 4/0 15:04	0-0 3/0 20:57	0-0 2/0 17:49	1-0 3/0 20:14	0-0 1/0 21:09	0-1 4/0 24:58
Nov 17 Nov 20	Vs L.A Vs DET	0-0 3/-1 24:42 0-1 1/-2 24:05	0-1 1/0 18:45 0-0 1/0 18:31	0-1 3/-2 18:39 0-0 4/0 19:03	2-0 3/1 14:15 0-1 2/1 11:58	0-2 4/-2 19:18 1-0 3/0 16:39	0-0 4/-1 18:13 0-0 3/-3 16:26	1-0 6/-2 21:00 0-1 6/-3 20:17
Nov 23	@ PHX	0-1 1/-2 24.03	0-0 1/0 16.51	0-0 4/0 19.03	0-1 1/1 13:13	0-0 0/1 17:31	0-0 1/0 10:32	1-0 2/0 18:24
Nov 25	Vs CHI	0-1 1/0 26:35	0-1 2/0 21:29	DND	1-0 1/1 15:15	1-1 4/2 19:37	2-0 7/-1 22:15	1-1 4/-1 24:35
Nov 27 Nov 30	Vs TOR Vs MTL	0-1 2/-2 25:04 0-0 0/-1 25:04	0-1 0/-1 20:29 0-0 0/1 19:29	DND DND	0-0 1/-2 11:49 0-0 1/-1 11:50	0-1 4/-2 18:22 0-0 3/-1 17:20	0-0 1/-3 19:29 0-1 1/0 19:13	1-0 3/-1 22:12 1-2 4/2 25:03
Dec 2	Vs PHI	0-0 0/-1 26:14	0-0 0/2 20:50	DND	1-0 1/0 13:10	1-0 3/1 17:28	0-0 1/-1 17:15	0-0 1/-1 19:37
Dec 4	Vs MIN	1-0 1/0 26:42	0-0 2/-2 19:20	0-0 2/-1 10:54	0-0 0/-3 12:02	0-2 3/0 18:41	0-0 5/-1 19:34	0-1 1/-1 22:52
Dec 6 Dec 8	Vs L.A @ STL	0-0 0/2 26:41 0-0 2/-1 25:29	0-0 0/-1 15:42 0-0 2/-3 18:01	DND DND	0-0 2/-2 15:37 0-0 1/-2 15:50	0-2 7/2 19:24 0-1 3/0 19:00	2-0 (W) 3/2 19:08 1-1 2/0 19:52	1-0 3/0 19:49 0-0 2/-1 20:06
Dec 10	@ NSH	0-0 1/1 24:24	0-0 0/0 15:43	DND	0-0 1/0 15:32	0-1 2/1 19:18	0-0 1/0 16:31	0-1 3/1 23:16
Dec 14	Vs PHX	0-0 0/1 17:10	0-0 1/0 15:52		0-0 0/1 15:37	0-1 3/0 17:00	0-1 1/1 17:33	0-2 2/2 20:42
Dec 16 Dec 17	@ CHI @ WPG	0-0 0/-1 17:40 0-0 1/0 23:15	0-0 0/-1 19:38 0-0 1/-2 15:33		0-0 0/0 17:24 0-0 1/-1 17:42	1-0 3/1 16:45 0-2 3/1 19:04	0-0 0/0 15:27 0-0 5/-2 20:16	0-0 6/-1 19:11 2-0 6/0 23:22
Dec 19	@ DAL	0-2 2/0 24:21	0-0 0/-1 14:20		0-0 0/-1 17:06	1-1 4/-1 18:13	0-0 2/-1 18:29	0-1 3/-2 18:56
Dec 22	@ L.A	0-0 1/-2 23:03	0-1 1/1 13:33		0-0 1/1 16:49	0-0 3/0 18:57	0-0 0/0 18:39	0-0 4/0 23:22
Dec 26 Dec 29	@ S.J Vs VAN	0-0 0/0 20:50 0-0 0/-3 22:29	1-0 1/0 17:27 0-1 3/1 18:02		1-0 (W) 1/1 16:33 0-0 2/0 14:30	0-0 2/0 16:41 0-1 2/-2 16:20	1-0 2/0 16:56 1-0 4/0 15:57	0-0 5/-1 18:54 0-0 4/-1 21:59
Dec 31	Vs COL	0-1 0/0 24:06	0-0 0/-1 16:55		0-0 3/-1 14:44	0-0 2/1 20:07	1-1 1/1 21:15	0-0 3/-1 24:06
Jan 4	Vs S.J	0-0 3/-1 20:16	0-0 0/-1 18:35		0-1 1/0 12:49	0-0 2/0 18:40	0-0 1/-1 17:30	1-0 7/0 23:11
Jan 6 Jan 8	Vs NYI Vs CBJ	0-1 1/3 21:11 0-0 3/0 24:51	0-1 1/0 20:07 0-1 2/0 20:40		0-0 0/-1 15:04 1-0 1/-2 15:10	1-0 3/0 17:25 2-0 4/1 16:56	2-0 2/2 19:19 0-2 1/1 18:19	0-2 2/2 21:14 3-0 (W) 4/1 20:15
Jan 10	Vs DAL	0-0 0/0 20:23	1-0 2/1 18:11		0-1 3/1 16:41	0-2 2/3 17:11	0-0 1/-1 17:17	0-0 4/0 21:49
Jan 12 Jan 13	@ CGY @ EDM	0-0 2/-1 25:00 0-1 1/2 23:49	0-0 0/0 18:59 0-1 1/0 18:27		0-0 2/0 14:42	0-0 0/0 16:17	0-0 2/-1 20:45	0-0 4/0 22:32
Jan 15	@ VAN	0-0 1/0 19:39	0-1 1/0 18:27		0-0 2/0 15:07 0-1 1/2 13:28	1-1 3/1 17:54 0-0 1/0 17:18	1-0 3/2 14:34 1-1 3/0 21:17	2-0 6/2 18:59 0-0 2/-1 23:05
Jan 18	Vs PHX	0-0 3/2 20:23	0-0 0/-1 18:44		0-2 0/1 16:56	0-1 0/1 14:41	0-0 1/-1 17:14	1-0 3/0 18:34
Jan 21 Jan 22	Vs OTT Vs COL	0-0 2/1 22:45 0-0 0/-1 23:31	0-0 0/1 18:30 0-0 0/0 16:21		0-0 1/-1 13:55 0-0 2/0 13:05	0-0 4/1 17:26 0-1 1/0 17:36	0-1 2/1 21:35 2-0 (W) 3/1 17:47	1-0 6/1 23:50 0-0 3/1 19:58
Jan 24	@ DAL	0-0 2/-1 24:34	0-0 1/0 19:07		0-0 1/-1 14:59	0-0 3/0 19:21	0-0 1/0 21:12	0-0 0/0 22:25
Jan 31	@ PHX	0-0 1/0 22:17	0-1 1/1 17:46		3-0 (W) 6/3 12:46	1-0 2/-1 17:09	0-0 1/0 19:22	0-0 2/0 21:55
Feb 1 Feb 3	Vs DAL Vs CBJ	0-0 2/-2 23:24 0-0 3/-2 22:21	1-0 2/-2 16:42 0-1 0/1 15:35		0-0 1/0 15:49 0-0 1/0 15:53	0-1 1/-1 17:26 2-0 5/-1 20:55	0-0 2/-1 20:03 0-0 1/0 19:07	0-0 3/-1 21:55 0-1 2/0 22:26
Feb 6	Vs CGY	0-0 6/0 27:42	0-0 0/0 8:39		0-0 2/0 18:03	0-1 1/1 18:56	1-0 3/0 20:15	0-0 3/1 23:04
Feb 8	Vs CAR	0-0 3/-1 21:27	0-1 2/2 19:43		0-1 1/1 18:28	0-0 2/1 18:04	0-0 2/-1 20:14	1-0 (W) 7/0 19:50
Feb 10 Feb 12	@ DET @ CBJ	0-0 3/-1 20:43 0-1 1/-1 20:03	0-0 2/0 22:06 0-0 2/2 17:34		0-0 2/-1 17:14 0-0 3/0 15:50	0-0 2/0 15:50 0-1 2/-1 17:24	0-0 1/-1 16:38 1-1 (W) 4/-1 17:57	0-0 2/0 23:34 3-0 11/2 19:54
Feb 14	@ MIN	0-0 2/1 21:21	0-1 0/2 17:27		0-0 0/1 14:05	0-0 1/0 13:27	0-0 1/0 19:08	1-0 (W) 6/1 24:08
Feb 15 Feb 17	@ PIT @ N.J	0-0 3/1 19:51 0-0 1/0 21:32	0-1 2/0 18:40 0-0 4/-1 23:56		0-0 3/0 12:32 0-1 2/0 18:50	1-0 (W) 2/1 18:11 0-0 1/0 20:08	0-1 1/1 17:43 0-0 1/0 17:54	1-0 3/0 20:37 1-0 5/0 21:28
Feb 19	@ FLA	0-0 0/1 20:39	0-0 2/0 17:01		0-0 1/0 16:05	1-0 (W) 3/1 13:45	0-1 3/1 17:04	0-1 4/1 23:43
Feb 21	@ T.B	0-1 0/1 22:15	0-0 1/-1 17:40		0-0 0/-1 14:29	0-0 2/1 19:58	1-1 2/2 19:45	0-0 4/0 21:58
Feb 23 Feb 26	@ CAR Vs CHI	0-1 1/-1 23:50 0-0 1/0 20:42	1-0 2/1 21:01 0-0 1/1 20:14		0-0 4/0 13:00 1-0 3/1 15:59	0-0 1/0 21:41 1-1 8/1 15:20	0-0 2/0 19:05 0-0 1/1 15:15	1-0 5/-1 23:44 0-1 4/0 20:09
Feb 27	@ COL	0-1 2/-2 22:14	0-0 3/-1 19:15		0-1 1/-1 13:47	0-0 2/0 18:38	1-0 3/0 18:10	0-0 0/-2 18:20
Feb 29	Vs BUF Vs CGY	0-0 4/0 22:39	0-0 1/-1 18:46		0-0 1/0 14:04	0-0 3/0 19:56 0-1 4/0 17:59	0-0 4/-1 21:18	0-0 4/0 21:11
Mar 2 Mar 3	@ L.A	0-0 4/0 21:52 0-0 2/0 19:23	0-0 1/0 15:55 0-0 1/-1 16:19		0-0 0/0 15:06 0-1 3/1 15:18	0-1 3/-1 19:31	1-0 4/0 18:04 0-1 6/-1 18:11	1-1 4/2 22:19 0-0 1/-1 21:34
Mar 5	Vs EDM	0-1 3/1 19:03	0-0 1/1 19:12		0-0 2/-1 9:55	0-1 2/1 17:28	1-1 2/2 18:10	2-0 (W) 6/1 19:40
Mar 8 Mar 10	@ STL @ DAL	0-0 0/0 19:37 0-0 0/-1 21:05	0-0 2/1 19:43 0-0 3/0 21:17		0-0 0/-1 13:30 0-0 0/0 12:17	0-0 1/0 20:00 0-0 1/0 19:07	0-0 2/0 19:03 0-0 2/-1 18:42	1-0 3/1 21:36 0-0 0/0 10:22
Mar 12	@ COL	0-1 2/0 24:03	INJ		0-0 4/1 17:20	1-0 6/-2 17:42	0-2 3/1 19:13	INJ
Mar 14	Vs DET	0-1 2/1 21:01	INJ		0-0 1/1 15:20	1-0 (W) 2/1 14:54	1-0 4/3 16:47	INJ
Mar 16 Mar 18	Vs L.A Vs NSH	1-1 3/-1 20:59 0-0 2/-1 21:58	1-0 3/0 17:32 0-0 0/0 19:59		0-0 1/0 14:33 0-0 3/-1 15:25	0-2 0/-1 16:09 0-0 3/-1 16:29	0-0 1/-2 20:02 0-0 2/-1 16:20	0-0 2/-2 21:16 0-0 2/0 18:50
Mar 19	@ S.J	0-0 2/-1 21:36	0-0 1/1 15:31		0-0 4/-1 18:15	0-0 2/-1 20:21	1-2 6/3 16:48	1-0 3/1 21:53
Mar 21	Vs STL	1-0 1/-1 26:18	0-0 0/-1 18:54		0-0 0/0 12:09	0-0 1/0 19:27	0-1 0/-1 16:28	0-1 2/0 18:42
Mar 25 Mar 28	Vs BOS Vs S.J	0-1 1/-1 22:24 0-0 1/-1 17:47	0-0 1/-1 17:11 0-1 3/2 22:37		0-0 0/0 12:22 0-0 1/1 16:42	1-0 2/-1 16:44 1-0 (W) 2/1 16:43	0-0 4/0 16:44 1-0 4/1 13:04	0-0 3/-1 20:18 1-0 3/0 18:48
Mar 31	@ PHX	0-0 0/-1 20:52	0-0 3/0 18:54		0-0 3/0 12:37	0-0 3/0 17:15	0-0 7/0 16:16	0-0 3/0 15:18
Apr 1	Vs EDM	0-0 3/-1 22:10	0-0 0/-1 20:13		0-0 0/0 16:12	1-0 5/-1 18:42	0-0 2/0 15:45	0-0 2/0 19:56
Apr 3 Apr 5	@ VAN @ EDM	0-0 1/2 27:08 0-0 0/-1 24:16	0-0 3/-1 24:47 0-1 2/2 22:32		0-0 0/0 13:39 1-0 1/1 14:05	0-1 0/-3 14:37 0-0 1/-1 15:15	0-3 3/-1 15:27 1-0 2/1 15:23	1-1 3/1 22:53 0-0 3/0 20:20
Apr 7	@ CGY	0-0 1/-2 23:15	0-0 1/-2 20:55		0-0 1/-2 10:50	0-0 1/-1 17:06	2-0 7/1 15:05	0-0 2/-2 21:24



D.	0		120 214	1/384/9/55		STATE OF STA		AST WAS ASS
Date	Opp.	KOIVU	HAGMAN	MAXWELL	PELLEY	GETZLAF	PARROS	VISNOVSKY
a . =		#11	#12	#14	#14	#15	#16	#17
Oct 7 Oct 8	@ BUF Vs NYR	0-0 1/-1 14:20 0-0 0/0 20:33				0-0 2/0 25:35 0-0 1/0 22:54	0-0 0/1 6:45 0-0 0/0 3:19	0-0 2/-2 23:07 0-0 2/-1 27:06
Oct 14	Vs S.J	0-0 1/0 17:55				0-0 2/0 20:46	0-1 0/1 4:12	0-0 1/0 19:56
Oct 16	Vs STL	0-0 0/1 19:15				0-2 3/0 20:13	0-0 0/0 5:46	0-0 3/-1 24:41
Oct 17 Oct 21	@ S.J Vs DAL	0-2 2/1 18:32 0-0 1/-2 15:38				0-0 1/-1 20:32 0-0 3/0 25:00	0-0 0/0 3:11 0-0 1/0 5:51	0-1 1/0 19:33 0-1 3/0 28:02
Oct 23	Vs PHX	0-1 0/-1 19:04				2-0 4/3 25:35	DND	1-1 5/1 24:46
Oct 25	@ CHI	0-0 2/-2 19:00				1-0 2/0 28:13	0-0 2/0 4:06	0-0 4/-1 31:03
Oct 27 Oct 29	@ MIN @ NSH	0-0 1/1 17:02 0-0 1/-1 15:20				1-1 (W) 2/0 19:41 0-0 2/-1 18:29	0-0 0/0 5:12 0-0 0/0 6:13	0-0 0/1 24:08 0-0 0/-1 17:11
Oct 30	@ CBJ	0-0 2/1 19:15				0-0 0/-1 22:39	0-0 0/0 2:26	0-0 1/-2 21:18
Nov 1	@ WSH	1-1 1/3 20:30				0-0 0/-2 20:38	DND	0-0 0/0 22:56
Nov 3 Nov 5	@ NYR @ DET	0-0 1/0 19:39 0-0 3/0 16:34				0-1 4/0 24:12 0-0 3/-2 20:24	0-0 0/0 4:36 INJ	0-0 6/-1 24:44 0-0 2/0 20:03
Nov 9	Vs NSH	0-0 3/-3 15:42				0-0 1/1 21:32	INJ	0-0 0/-2 25:18
Nov 11	Vs VAN	1-0 3/1 18:18		DND		0-1 2/-1 20:08	INJ	0-0 1/2 23:58
Nov 13 Nov 16	Vs MIN @ L.A	0-0 1/0 19:51 0-0 1/0 21:21	MIN	DND DND		0-0 3/0 22:32 0-1 3/0 26:17	INJ INJ	INJ INJ
Nov 17	Vs L.A	0-1 1/0 20:02	0-0 1/-1 10:04	DND		0-1 5/-3 22:44	INJ	INJ
Nov 20	Vs DET	1-0 1/0 15:51	0-0 2/-1 9:16	0-0 2/0 7:15		0-1 2/-3 23:32	INJ	INJ
Nov 23 Nov 25	@ PHX Vs CHI	1-0 1/1 15:34 0-2 1/2 16:40	0-0 2/-1 14:18 0-0 0/0 10:22	0-0 2/0 9:43 0-0 0/0 9:19		0-1 0/0 17:39 0-2 2/-1 24:10	INJ INJ	INJ INJ
Nov 27	Vs TOR	0-0 2/-1 16:02	0-0 1/0 12:12	0-0 0/0 10:10		0-1 2/-2 22:17	INJ	INJ
Nov 30	Vs MTL	0-0 1/-1 20:08	1-0 1/1 12:50	0-0 1/0 7:12		1-2 6/2 20:50	INJ	INJ
Dec 2 Dec 4	Vs PHI Vs MIN	0-2 0/1 22:42 1-0 3/1 16:17	0-0 1/0 13:13 0-0 1/-3 11:28	0-1 1/1 2:53 DND		0-0 3/-1 19:57 1-0 2/0 22:55	INJ INJ	INJ INJ
Dec 6	Vs L.A	0-0 2/2 19:10	0-0 1/-1 17:22	MIN		0-1 1/1 20:17	0-0 0/0 6:16	INJ
Dec 8	@ STL	0-1 1/1 8:42	0-0 1/0 17:58	MIN		0-1 0/-1 21:45	0-0 1/-1 10:22	INJ
Dec 10 Dec 14	@ NSH Vs PHX	INJ INJ	0-1 1/-1 13:25 2-0 (W) 5/1 17:35	MIN MIN	1-0 1/1 15:19	0-0 0/0 24:24 0-1 3/1 20:14	0-0 0/0 9:41 INJ	INJ 0-1 7/2 24:23
Dec 16	@ CHI	INJ	0-1 3/0 18:37	MIN	0-0 0/-1 12:12	0-0 4/-1 20:11	0-0 0/0 12:00	0-0 2/0 23:11
Dec 17	@ WPG	INJ	1-0 2/-1 22:00	MIN	0-0 1/-1 6:34	0-2 4/0 23:55	0-0 0/-1 5:22	0-0 4/0 22:31
Dec 19 Dec 22	@ DAL @ L.A	INJ INI	0-0 2/-2 16:00 1-1 2/0 19:44	MIN MIN	0-0 0/0 7:18 0-0 0/0 7:58	0-0 2/-2 21:51 0-0 1/-1 21:54	0-0 1/0 5:26 0-0 0/0 7:47	1-1 4/-1 20:22 1-1 4/2 26:48
Dec 26	@ S.J	INĴ	0-0 3/-1 18:46	MIN	0-0 0/0 8:01	0-0 1/-1 20:19	0-1 0/1 7:09	0-0 1/0 22:46
Dec 29	Vs VAN	INJ	0-0 0/-2 17:28	MIN	0-0 3/0 7:53	0-0 3/-1 22:46	DND	0-0 1/-2 24:33
Dec 31 Jan 4	Vs COL Vs S.J	0-2 0/1 19:18 0-0 2/0 19:36	0-0 1/-1 16:53 0-0 0/-1 10:55	MIN MIN	0-0 1/0 5:18 0-0 2/-1 7:29	0-0 1/-1 23:41 0-0 3/-1 20:05	0-0 0/0 5:19 DND	1-0 3/-1 20:44 0-0 1/0 20:24
Jan 6	Vs NYI	0-1 1/1 17:50	0-1 2/0 16:21	MIN	0-0 0/0 7:03	1-0 (W) 3/1 19:53	INJ	0-0 2/0 21:28
Jan 8	Vs CBJ Vs DAL	1-2 1/2 18:50 3-0 (W) 5/2 17:5	0-1 2/3 16:15	MIN MIN	0-0 0/0 8:15 0-0 0/0 4:58	0-1 1/1 19:27 0-0 1/0 21:26	INJ INJ	0-2 0/1 22:25
Jan 10 Jan 12	@ CGY	0-0 2/-1 18:42	0-0 2/0 18:28	MIN	0-0 0/0 4.38	0-0 3/0 21:46	0-0 0/0 7:52	0-0 1/2 21:22 0-0 0/0 19:40
Jan 13	@ EDM	0-0 1/1 18:38	0-0 0/0 17:28	MIN	DND	0-4 0/2 17:09	0-0 2/0 10:04	0-1 2/1 19:33
Jan 15 Jan 18	@ VAN Vs PHX	0-1 0/1 17:58 0-0 1/1 15:19	0-0 5/0 17:52 1-0 2/2 15:33	MIN MIN	0-0 1/0 4:25 0-0 1/1 11:38	0-0 2/-1 21:57 0-0 0/-1 18:52	0-0 0/0 5:25 0-1 0/1 9:27	0-0 1/0 19:22 0-2 1/-1 17:16
Jan 21	Vs OTT	0-1 1/1 17:34	0-1 2/1 16:43	MIN	0-0 1/0 4:34	0-1 0/1 23:23	0-0 0/0 4:45	1-0 (W) 2/1 18:36
Jan 22	Vs COL	0-0 1/-1 17:44	0-0 0/0 16:07	MIN	0-0 1/1 9:02	1-1 3/1 19:24	0-0 0/0 8:22	0-1 0/1 21:06
Jan 24 Jan 31	@ DAL @ PHX	0-0 3/0 18:24 0-1 0/-1 18:16	0-0 3/0 16:00 0-0 1/-1 17:06	MIN MIN	0-0 1/0 4:27 0-0 1/0 8:36	0-0 1/0 22:45 0-0 2/0 20:49	0-0 0/0 4:36 0-0 1/0 9:38	0-0 0/0 22:59 0-1 2/1 17:37
Feb 1	Vs DAL	0-0 3/-1 17:36	0-0 2/-1 10:34	MIN	0-0 1/0 6:45	0-0 3/-1 20:42	DND	0-0 2/-1 20:35
Feb 3	Vs CBJ	0-0 0/-1 19:29	0-0 3/0 14:53	MIN	0-0 2/0 5:24	0-1 2/0 24:32	0-0 1/0 5:33	0-1 5/1 22:52
Feb 6 Feb 8	Vs CGY Vs CAR	0-0 0/0 21:40 1-0 3/1 17:24	0-0 3/0 9:48 0-0 0/-1 8:33	MIN MIN	0-0 1/0 5:08 0-0 1/-1 5:38	0-1 1/1 20:40 0-0 2/-1 21:43	0-0 0/0 5:17 0-0 0/0 5:49	0-1 2/1 20:55 0-1 0/2 19:05
Feb 10	@ DET	0-0 3/0 21:00	0-0 1/0 11:31	MIN	0-1 1/1 5:13	0-0 2/0 23:08	1-0 2/1 6:05	0-0 2/0 18:50
Feb 12 Feb 14	@ CBJ @ MIN	0-1 1/-1 17:40 0-0 1/1 17:42	0-0 0/0 12:34 1-0 2/1 14:02	MIN MIN	0-0 0/0 7:56 0-0 1/0 6:52	0-3 1/2 21:52 0-0 2/1 23:15	0-0 0/0 7:13 0-0 0/0 4:19	0-1 0/2 6:55 0-0 2/1 19:10
Feb 15	@ PIT	0-0 1/1 17:42	0-0 1/0 12:09	MIN	0-0 0/0 5:45	0-0 0/-1 21:17	0-0 0/0 5:34	0-0 4/0 20:36
Feb 17	@ N.J	0-0 1/0 22:02	0-0 2/0 10:30	MIN	0-0 3/0 6:01	0-1 3/0 17:42	0-0 2/0 5:36	0-0 1/-1 23:46
Feb 19 Feb 21	@ FLA @ T.B	0-1 1/1 16:59 1-1 3/2 19:22	1-0 3/1 12:48 0-0 3/0 14:26	MIN MIN	0-0 0/0 5:44 0-0 0/0 7:15	0-1 3/1 21:42 0-0 3/0 21:40	0-0 0/0 5:49 DND	0-0 1/0 18:14 0-0 2/-1 20:02
Feb 23	@ CAR	0-0 1/0 20:15	0-0 3/0 14:20	MIN	0-0 1/0 6:04	0-1 6/0 24:44	DND	0-0 2/0 22:19
Feb 26	Vs CHI	0-0 3/1 19:24	0-0 6/0 10:04	MIN	0-0 1/0 8:21	0-1 2/0 20:14	0-0 1/0 8:43	0-0 1/1 17:55
Feb 27 Feb 29	@ COL Vs BUF	0-0 1/0 18:03 0-0 2/0 20:26	0-0 2/-2 13:49 0-0 6/0 12:14	MIN MIN	0-0 1/-1 9:30 0-0 1/0 3:23	0-0 5/-2 18:18 0-0 4/-1 22:33	0-0 1/-1 7:06 DND	0-0 1/-1 19:08 0-0 1/0 19:03
Mar 2	Vs CGY	0-0 3/0 19:05	0-1 0/2 19:00	MIN	DND	1-1 (W) 3/2 22:45	0-0 1/0 6:47	0-0 1/1 16:48
Mar 3	@ L.A	0-0 1/-1 18:20	0-0 2/0 13:10	MIN	DND	0-0 2/-1 22:07	0-0 1/0 4:29	0-0 0/-2 20:51
Mar 5 Mar 8	Vs EDM @ STL	0-0 1/1 17:15 0-0 4/0 19:22	0-1 2/1 18:35 0-0 2/0 15:45	MIN MIN	0-0 1/0 14:53 0-0 1/0 7:51	0-0 1/1 19:14 0-1 3/1 22:23	DND DND	0-0 2/-1 19:57 0-0 0/1 20:32
Mar 10	@ DAL	0-0 3/-1 20:47	0-0 1/-1 16:05	MIN	DND	0-0 6/-1 20:22	0-0 0/0 5:14	0-0 1/0 20:12
Mar 12	@ COL	0-0 3/-2 19:01	0-0 3/-1 17:43	MIN	0-0 3/0 13:33	0-0 1/1 19:47	DND	0-0 0/-1 17:54
Mar 14 Mar 16	Vs DET Vs L.A	0-1 1/1 17:03 0-0 0/-1 19:13	0-0 0/0 14:50 0-0 1/0 14:20	MIN MIN	0-0 0/0 11:51 DND	0-2 4/3 18:30 0-1 2/-2 21:58	DND DND	0-1 0/2 19:37 0-0 0/0 16:32
Mar 18	Vs NSH	0-0 0/-2 17:08	0-0 0/0 12:45	MIN	0-0 2/0 10:32	0-1 4/1 18:49	DND	0-0 1/-1 18:49
Mar 19	@ S.J	0-0 1/-1 18:36	DND	MIN Traded to WPC	0-0 0/-1 5:33	0-1 5/1 23:39	0-0 0/-1 2:14 DND	0-2 1/3 16:50
Mar 21 Mar 25	Vs STL Vs BOS	0-1 1/1 16:23 0-0 1/-1 18:23	0-0 2/-1 13:12 0-0 0/0 10:51	Traded to WPG	DND DND	0-2 1/1 21:04 0-1 2/-1 21:30	DND DND	0-1 2/2 16:17 1-0 3/-1 21:47
Mar 28	Vs S.J	0-1 0/1 15:35	0-0 4/0 17:16		0-0 1/-1 11:19	0-0 2/1 20:43	DND	0-0 2/1 20:28
Mar 31 Apr 1	@ PHX Vs EDM	0-0 3/0 18:17 0-1 4/-1 17:05	0-0 3/0 14:54 0-1 0/-1 14:45		0-0 2/-1 9:05 DND	0-0 2/0 22:00 0-0 6/0 20:34	DND 0-0 0/0 7:26	0-0 2/0 20:20 0-0 1/0 23:42
Apr 3	@ VAN	0-1 0/-1 17:13	0-0 2/1 17:21		1-0 2/1 9:13	1-0 1/0 22:06	DND	0-0 1/0 23:42 0-0 1/0 20:45
Apr 5	@ EDM	0-0 0/-1 15:05	0-0 2/-1 13:49		0-0 0/1 12:15	1-0 (W) 2/0 20:54	0-0 0/1 10:24	0-0 0/0 7:54
Apr 7	@ CGY	0-1 3/-1 16:43	0-1 2/0 12:36		0-0 0/-1 10:14	0-1 0/-2 21:05	0-0 0/-1 8:40	INJ



Date	Орр.							
Dute	Opp.	BELL	JACQUES	BROOKBANK	BEAUCHEMIN	LYDMAN	BLAKE	GUENIN
Oct 7	@ BUF	#18 MIN	# 19 MIN	# 21 0-0 0/1 14:02	# 23 0-0 1/0 24:31	# 32 INJ	# 33 0-0 5/-1 12:31	# 34 1-0 2/0 13:02
Oct 8	Vs NYR	MIN	MIN	0-0 0/1 13:07	0-0 3/0 28:37	INJ	0-0 2/0 17:18	0-0 0/1 7:58
Oct 14 Oct 16	Vs S.J Vs STL	MIN MIN	MIN MIN	0-0 2/1 16:18 0-1 0/1 12:23	0-0 1/0 26:32 1-1 2/1 23:15	0-0 0/0 20:03 0-0 0/0 21:42	0-0 4/0 13:33 INJ	DND DND
Oct 17	@ S.J	MIN	MIN	0-0 0/0 16:02	0-0 0/1 24:23	0-1 0/1 23:30	INJ	DND
Oct 21	Vs DAL	MIN	MIN	0-0 0/0 11:53	0-0 2/-3 21:22	0-0 1/0 18:18	INJ	MIN
Oct 23 Oct 25	Vs PHX @ CHI	MIN MIN	DND DND	0-0 0/0 7:52 0-0 1/0 8:56	0-1 2/-2 22:34 0-0 2/0 25:39	0-0 1/0 16:13 0-0 2/-1 25:14	INJ INI	MIN MIN
Oct 27	@ MIN	MIN	DND	DND	0-0 0/0 25:37	0-1 0/1 19:44	INĴ	MIN
Oct 29	@ NSH	MIN	DND DND	0-0 1/-1 14:10	0-0 1/0 25:07	0-0 2/-2 22:50 0-1 0/-2 20:55	INJ INJ	MIN
Oct 30 Nov 1	@ CBJ @ WSH	MIN MIN	MIN	0-0 0/0 7:16 0-0 0/-2 11:46	0-0 0/1 27:50 0-1 0/0 26:48	0-1 0/-2 20:33	INJ	MIN MIN
Nov 3	@ NYR	MIN	MIN	0-0 0/0 10:23	0-0 0/1 30:59	0-0 1/-1 25:08	INJ	MIN
Nov 5 Nov 9	@ DET Vs NSH	MIN MIN	MIN MIN	DND 0-0 1/0 11:22	0-0 1/-3 23:56 1-0 2/1 22:13	0-0 0/-1 14:39 0-0 1/-1 17:32	INJ INJ	MIN MIN
Nov 11	Vs VAN	MIN	MIN	0-0 0/-1 14:56	0-0 2/-1 22:05	0-1 0/2 20:51	INJ	MIN
Nov 13	Vs MIN	MIN	MIN	0-0 0/0 11:46	0-1 4/-1 26:05	0-0 0/-1 17:37	INJ	MIN
Nov 16 Nov 17	@ L.A Vs L.A	MIN MIN	0-0 2/0 3:15 DND	0-0 0/0 14:40 0-0 0/1 13:09	0-0 0/0 29:53 0-0 1/1 24:59	0-0 0/0 18:29 0-0 0/-2 18:16	INJ INJ	DND DND
Nov 20	Vs DET	MIN	MIN	0-0 1/0 15:38	0-0 2/-2 23:26	0-0 3/-1 18:35	INJ	DND
Nov 23 Nov 25	@ PHX Vs CHI	MIN MIN	MIN MIN	0-0 0/0 15:42 0-0 0/0 12:55	0-0 1/0 27:45 0-1 3/-1 28:48	0-1 1/0 19:08 0-1 1/0 21:25	INJ INJ	DND 0-0 0/0 7:59
Nov 27	Vs TOR	MIN	MIN	0-0 0/0 17:14	1-0 5/0 27:09	0-0 1/-2 19:18	INJ	0-0 0/0 7:33
Nov 30	Vs MTL	MIN	MIN	0-0 0/2 14:02	0-1 1/0 31:27	0-0 3/0 19:44	INJ	0-0 0/0 8:44
Dec 2 Dec 4	Vs PHI Vs MIN	MIN MIN	MIN 0-0 1/0 5:25	0-0 0/0 17:02 0-0 2/0 15:10	0-0 2/-1 30:27 0-0 0/1 30:48	0-0 2/2 23:27 0-0 0/-2 17:19	INJ INJ	0-0 0/0 6:03 DND
Dec 6	Vs L.A	MIN	0-0 1/0 6:21	0-0 2/-1 18:32	0-0 3/2 29:43	0-0 0/0 17:24	INJ	0-0 0/0 9:24
Dec 8 Dec 10	@ STL @ NSH	MIN MIN	DND DND	0-0 0/-1 16:37 0-0 0/0 16:42	0-0 1/1 27:15 1-0 2/1 30:26	0-0 0/-1 17:26 0-0 0/-1 19:46	INJ INJ	0-0 2/1 12:37 0-0 0/-1 11:07
Dec 10 Dec 14	W NSH Vs PHX	MIN	MIN	0-0 0/0 15:42	0-1 1/1 21:16	0-0 1/2 20:41	INJ	DND
Dec 16	@ CHI	MIN	MIN	0-0 0/-1 15:12	0-0 2/-2 20:44	0-0 0/1 20:12	INJ	DND
Dec 17 Dec 19	@ WPG @ DAL	MIN MIN	MIN MIN	0-1 1/0 15:19 0-0 1/-1 13:53	0-0 1/-2 23:28 0-0 0/0 27:23	0-0 0/0 18:42 0-0 1/-1 18:48	INJ INJ	DND MIN
Dec 22	@ L.A	MIN	MIN	0-0 2/0 13:17	0-0 0/-2 27:25	0-1 0/1 23:33	INJ	MIN
Dec 26	@ S.J	MIN	0-0 1/1 8:41	0-0 0/1 16:09	0-0 0/1 24:05	0-0 1/0 18:43	INJ	MIN
Dec 29 Dec 31	Vs VAN Vs COL	MIN MIN	0-0 1/0 7:45 DND	0-0 0/1 13:51 0-0 0/0 16:51	0-0 1/-1 24:28 0-0 3/0 23:21	0-0 0/-2 12:39 0-0 0/0 18:03	INJ INJ	MIN MIN
Jan 4	Vs S.J	MIN	MIN	0-0 1/-1 14:57	0-0 1/-1 27:19	0-0 0/0 17:03	0-0 0/1 16:15	MIN
Jan 6 Jan 8	Vs NYI Vs CBJ	MIN MIN	MIN 0-0 1/1 8:17	0-0 0/0 13:06 0-0 0/0 13:45	0-0 0/2 25:02 0-2 1/2 18:57	0-1 0/-1 19:26 0-0 2/1 18:41	0-1 1/0 13:22 0-1 1/-1 13:25	MIN MIN
Jan 10	Vs DAL	MIN	MIN	0-0 0/0 17:38	0-1 1/2 23:37	0-1 0/0 18:36	0-0 1/0 15:02	MIN
Jan 12	@ CGY	MIN	MIN	0-0 2/0 15:25	0-0 0/-1 28:25	0-0 0/0 16:22	0-0 1/0 12:20	MIN
Jan 13 Jan 15	@ EDM @ VAN	MIN MIN	MIN MIN	0-1 0/1 17:24 0-0 0/1 16:30	0-1 1/1 22:31 0-0 3/1 24:53	0-0 0/1 18:17 0-0 0/2 16:41	1-0 (W) 2/1 12:50 2-1 (W) 10/3 13:12	MIN MIN
Jan 18	Vs PHX	MIN	MIN	0-1 0/1 18:46	2-1 (W) 2/3 25:40	0-0 0/2 19:11	1-1 3/1 12:39	DND
Jan 21 Jan 22	Vs OTT Vs COL	0-0 0/0 4:45 0-0 0/0 8:28	MIN MIN	0-0 1/-1 16:50 0-0 1/2 18:45	0-0 3/1 26:50 0-0 0/0 29:15	0-0 1/-1 16:32 INJ	0-0 3/-1 14:48 0-0 3/0 13:20	DND 0-0 0/0 11:02
Jan 24	@ DAL	0-0 0/0 4:12	MIN	0-0 0/0 13:30	0-0 4/-1 24:22	0-0 1/0 13:44	0-0 5/-1 17:25	DND
Jan 31	@ PHX	0-0 0/0 8:31	MIN	0-0 2/1 15:20	0-0 4/0 27:24	0-1 1/1 18:21	INJ	DND
Feb 1 Feb 3	Vs DAL Vs CBJ	0-0 0/0 6:15 MIN	DND MIN	0-1 1/0 15:05 0-0 0/0 13:39	0-0 5/-1 26:28 0-0 6/-2 29:33	0-0 2/0 17:46 0-0 0/0 17:42	INJ 0-0 2/0 17:24	DND DND
Feb 6	Vs CGY	MIN	MIN	0-1 2/1 17:49	0-0 2/-1 31:30	0-0 1/1 22:09	0-0 2/-1 12:48	DND
Feb 8 Feb 10	Vs CAR @ DET	MIN MIN	MIN MIN	0-1 1/0 17:32 0-0 1/1 19:12	0-0 3/-1 27:33 0-0 2/-1 28:33	0-0 2/0 19:13 0-0 0/1 19:24	0-0 2/1 15:13 0-0 2/0 16:13	DND DND
Feb 12	@ CBJ	MIN	MIN	0-0 3/0 19:50	0-0 1/-1 27:51	0-0 3/0 24:22	1-0 3/2 16:20	MIN
Feb 14	@ MIN	MIN	MIN	0-0 1/0 14:31	0-0 1/0 24:07	0-0 0/0 20:12	0-0 2/0 17:46	DND
Feb 15 Feb 17	@ PIT @ N.J	MIN MIN	MIN MIN	0-1 0/0 17:11 1-0 2/1 17:04	0-0 4/1 24:10 0-0 3/-1 25:42	0-0 0/0 18:59 0-0 1/2 18:00	0-0 3/-1 17:39 0-1 2/0 15:41	DND DND
Feb 19	@ FLA	MIN	MIN	0-0 1/0 15:01	0-0 2/2 30:33	0-0 0/1 17:13	0-0 3/0 15:38	MIN
Feb 21 Feb 23	@ T.B @ CAR	MIN MIN	MIN MIN	0-0 0/0 16:46 0-0 0/0 14:03	0-0 4/1 21:36 0-0 3/0 26:43	0-0 0/0 17:10 0-0 0/0 17:04	0-0 3/0 15:19 0-0 5/0 18:50	MIN MIN
Feb 26	Vs CHI	MIN	MIN	1-0 (W) 2/1 15:24	0-1 1/1 24:25	0-0 0/0 17:54	0-0 1/0 15:39	MIN
Feb 27	@ COL	MIN	MIN	0-0 0/-1 15:19	0-0 2/-2 21:29	0-0 2/-1 18:50	0-0 2/-1 15:32	MIN
Feb 29 Mar 2	Vs BUF Vs CGY	MIN MIN	MIN MIN	0-0 0/-1 15:26 0-0 1/1 15:50	0-0 4/-1 25:54 0-1 3/1 24:34	0-0 1/0 16:31 0-1 0/1 19:18	0-0 3/0 9:48 0-0 2/0 12:26	DND DND
Mar 3	@ L.A	MIN	MIN	1-0 1/2 16:00	0-0 0/0 22:34	0-1 1/2 19:13	0-0 3/0 15:04	DND
Mar 5 Mar 8	Vs EDM @ STL	MIN MIN	MIN MIN	0-0 0/2 16:17 0-0 1/-1 15:29	0-0 1/0 23:44 0-0 2/0 24:37	0-0 1/1 19:22 0-0 1/-1 15:32	1-0 3/0 13:53 0-0 1/-1 11:43	DND DND
Mar 10	@ DAL	MIN	MIN	0-0 1/0 14:09	0-0 2/-1 25:15	0-0 0/0 17:17	0-0 1/0 14:29	DND
Mar 12	@ COL	MIN	MIN	0-0 0/-1 18:41	1-0 1/-1 29:20	0-0 1/-1 19:32	0-0 1/-1 9:25	0-0 0/0 13:58
Mar 14 Mar 16	Vs DET Vs L.A	MIN MIN	MIN MIN	0-1 2/2 20:53 0-0 0/-2 18:03	0-0 0/1 22:32 0-0 2/-1 23:43	0-0 0/1 19:22 0-0 0/-1 17:45	0-0 2/0 13:03 0-0 1/-1 8:28	0-0 0/1 14:16 DND
Mar 18	Vs NSH	MIN	MIN	0-1 1/0 19:55	0-0 3/0 21:59	INJ	0-0 1/0 11:37	0-0 0/0 15:11
Mar 19 Mar 21	@ S.J Vs STL	MIN MIN	MIN MIN	0-0 1/0 18:56 0-1 0/-1 17:14	1-0 3/-2 27:02 0-0 1/0 23:03	INJ INJ	DND 1-0 (W) 4/1 14:40	1-0 (W) 1/3 13:47 0-0 0/1 12:46
Mar 25	Vs BOS	MIN	MIN	0-0 0/0 16:02	0-0 1/0 23:03	0-0 0/0 14:33	0-0 2/-1 12:47	0-0 0/1 12:46 INJ
Mar 28	Vs S.J	MIN	MIN	0-0 0/1 20:24	0-0 0/-1 20:27	0-0 0/2 18:38	0-0 1/0 11:39	INĴ
Mar 31 Apr 1	@ PHX Vs EDM	MIN MIN	MIN MIN	0-0 1/0 14:47 0-0 3/0 15:06	0-0 2/0 23:39 0-0 1/0 23:03	0-0 2/-1 14:37 INJ	0-0 1/-1 13:40 0-0 3/0 13:49	INJ INJ
Apr 3	@ VAN	MIN	MIN	0-0 0/1 17:42	0-0 0/-2 25:15	INĴ	0-0 2/-1 12:14	INJ
Apr 5 Apr 7	@ EDM @ CGY	MIN MIN	MIN MIN	0-0 1/0 24:23 0-0 1/-1 23:29	0-0 0/1 22:08 0-0 0/-3 26:07	0-0 0/0 19:47 0-0 0/0 17:20	0-0 2/-1 15:49 0-0 3/0 13:49	INJ INJ
Apr /	⊕ CG1	TATTI A	TATTI A	0-0 1/-1 23.23	0-0 0/-3 40.07	0-0 0/0 17.20	0-0 3/0 13.47	11 N J



Date	Орр.							
Dute	opp.	BELESKEY	GORDON	MACENAUER	PALMIERI #51	O'MARRA	MAROON	BONINO
Oct 7	@ BUF	#39 INJ	# 41 0-0 1/-1 10:59	# 49 0-1 1/1 10:35	# 51 MIN	#58 MIN	# 62 MIN	# 63 MIN
Oct 8	Vs NYR	INJ	0-1 2/0 11:39	0-0 0/0 9:32	MIN	MIN	MIN	MIN
Oct 14 Oct 16	Vs S.J Vs STL	INJ 0-0 0/0 4:38	0-0 0/0 13:16 0-0 0/0 13:58	1-0 (W) 3/1 9:48 0-0 0/0 9:31	MIN MIN	MIN MIN	MIN DND	MIN MIN
Oct 17	@ S.J	0-0 2/0 2:04	0-0 2/0 15:48	0-0 0/0 11:01	MIN	MIN	DND	MIN
Oct 21	Vs DAL	0-0 1/0 9:43	0-0 3/-1 12:05	0-0 0/0 11:10	MIN	MIN	MIN	MIN
Oct 23 Oct 25	Vs PHX @ CHI	0-0 1/-2 11:55 0-0 0/0 3:10	0-0 1/-1 9:11 0-0 1/0 14:36	0-0 1/-1 9:08 0-0 0/0 7:10	MIN MIN	MIN MIN	MIN 0-0 0/0 15:19	MIN MIN
Oct 27	@ MIN	0-0 1/0 7:27	0-0 0/0 13:32	0-0 0/0 10:58	MIN	MIN	0-0 1/0 9:46	MIN
Oct 29 Oct 30	@ NSH @ CBI	0-0 3/0 14:39 0-0 2/-1 16:49	0-0 0/0 13:21 0-0 0/-1 9:08	0-0 0/0 12:06 0-0 0/0 12:21	MIN MIN	MIN MIN	MIN MIN	MIN MIN
Nov 1	@ WSH	0-0 0/0 5:26	0-0 0/-1 14:11	0-0 0/-1 7:55	MIN	MIN	MIN	0-0 2/-2 11:49
Nov 3	@ NYR @ DET	0-0 0/-1 8:35 0-0 1/-2 8:34	0-0 0/-1 10:45	0-0 1/0 8:33 0-0 2/-2 10:15	MIN MIN	MIN	MIN MIN	INJ
Nov 5 Nov 9	W DE1	0-0 1/-2 8:34	0-0 1/-1 9:40 0-0 3/0 10:37	0-0 0/0 13:09	MIN	MIN MIN	MIN	INJ DND
Nov 11	Vs VAN	0-0 0/0 10:08	0-0 2/0 11:11	0-0 0/0 13:59	MIN	MIN	MIN	DND
Nov 13 Nov 16	Vs MIN @ L.A	0-0 0/0 9:43 0-0 0/0 8:34	0-0 4/0 11:36 0-0 0/0 8:37	0-0 0/0 14:39 0-0 0/0 8:16	MIN MIN	MIN MIN	MIN MIN	DND MIN
Nov 17	Vs L.A	0-0 2/0 7:31	0-0 2/0 8:53	0-0 0/0 10:44	MIN	MIN	MIN	MIN
Nov 20 Nov 23	Vs DET @ PHX	DND DND	0-0 1/0 10:37 0-0 1/-1 12:06	0-0 0/0 13:51 0-0 1/-2 9:35	MIN MIN	MIN MIN	MIN MIN	MIN MIN
Nov 25	Vs CHI	0-0 0/0 4:18	0-0 1/-1 12.00	DND	MIN	MIN	MIN	MIN
Nov 27	Vs TOR	0-0 0/1 11:38	0-0 0/0 9:01	DND	MIN	MIN	MIN	MIN
Nov 30 Dec 2	Vs MTL Vs PHI	0-0 1/1 11:31 0-1 2/1 13:13	0-0 0/0 4:43 1-0 2/1 7:38	0-0 1/0 6:13 0-1 1/1 12:12	MIN MIN	MIN MIN	MIN MIN	MIN MIN
Dec 4	Vs MIN	0-1 3/2 16:10	0-0 0/0 7:58	0-0 1/0 11:02	MIN	MIN	MIN	MIN
Dec 6 Dec 8	Vs L.A @ STL	0-1 0/1 10:50 0-0 1/-1 11:07	DND DND	0-0 0/-1 9:40 0-0 1/-1 12:18	MIN MIN	MIN MIN	MIN MIN	DND 0-0 1/-1 12:27
Dec 10	@ NSH	0-0 2/0 10:19	1-0 1/-1 9:04	0-0 0/1 13:31	0-0 3/0 13:34	MIN	MIN	0-0 1/-1 12.27 MIN
Dec 14	Vs PHX	0-0 0/0 10:13	0-0 1/0 12:14	0-1 0/1 12:00	1-0 2/1 12:44	MIN	MIN	MIN
Dec 16 Dec 17	@ CHI @ WPG	0-0 1/-1 12:27 0-0 1/-1 6:33	0-0 2/-1 11:18 0-0 1/0 11:34	0-0 1/-1 12:26 MIN	0-1 1/-1 11:13 0-0 4/0 12:30	MIN MIN	MIN MIN	MIN 0-0 0/0 11:29
Dec 19	@ DAL	0-1 0/1 13:02	0-0 1/0 9:26	MIN	0-0 3/1 13:55	MIN	MIN	1-0 2/1 13:06
Dec 22 Dec 26	@ L.A @ S.J	0-0 2/0 11:00 0-1 2/1 13:39	0-0 0/0 11:05 0-1 2/1 16:01	MIN MIN	0-0 1/0 10:14 DND	MIN MIN	MIN MIN	0-0 0/0 16:08 0-1 1/1 15:41
Dec 29	Ws VAN	0-1 0/0 15:35	0-1 2/0 15:27	MIN	0-0 2/-1 11:15	MIN	MIN	1-0 4/-2 15:06
Dec 31	Vs COL	0-0 1/-1 9:49	0-0 1/-1 11:02	MIN	MIN	MIN	MIN	0-0 0/0 7:06
Jan 4 Jan 6	Vs S.J Vs NYI	0-0 1/-1 8:09 0-0 1/0 9:44	0-0 0/-1 7:54 0-0 1/0 6:33	MIN MIN	MIN MIN	MIN MIN	MIN MIN	0-0 2/-1 12:29 0-0 0/-1 9:52
Jan 8	Vs CBJ	0-0 1/0 7:01	MIN	MIN	0-0 2/-1 11:18	MIN	MIN	DND
Jan 10 Jan 12	Vs DAL @ CGY	1-0 1/1 7:29 0-0 1/0 9:27	MIN MIN	MIN MIN	0-0 1/0 4:47 DND	MIN MIN	MIN MIN	0-0 2/1 14:35 0-0 1/0 8:59
Jan 13	@ EDM	0-0 2/0 11:15	MIN	MIN	0-0 0/0 11:42	MIN	MIN	0-0 2/0 10:19
Jan 15	@ VAN	0-0 0/0 5:01	MIN	MIN	DND	MIN	MIN	1-0 3/2 14:06
Jan 18 Jan 21	Vs PHX Vs OTT	1-0 3/1 8:34 INI	MIN MIN	MIN MIN	MIN DND	MIN MIN	MIN MIN	0-2 1/1 12:33 0-0 0/-1 12:43
Jan 22	Vs COL	INĴ	MIN	MIN	MIN	MIN	MIN	0-0 0/0 11:25
Jan 24 Jan 31	@ DAL @ PHX	DND 0-1 1/3 10:07	MIN MIN	MIN MIN	MIN MIN	MIN MIN	MIN MIN	0-0 1/-1 15:42 0-2 2/3 11:00
Feb 1	Vs DAL	1-0 2/-2 13:48	MIN	MIN	0-0 2/0 11:19	MIN	MIN	0-0 1/-1 13:43
Feb 3 Feb 6	Vs CBJ Vs CGY	0-0 0/0 5:37 1-0 1/1 12:48	MIN MIN	MIN MIN	MIN MIN	MIN MIN	MIN MIN	0-0 2/0 15:51 0-0 3/0 13:49
Feb 8	Vs CAR	0-1 1/1 14:03	MIN	MIN	MIN	MIN	MIN	1-0 2/1 15:24
Feb 10	@ DET	0-0 1/1 12:42	MIN	MIN	MIN	MIN	MIN	0-0 1/-1 12:04
Feb 12 Feb 14	@ CBJ @ MIN	0-0 0/0 10:43 0-0 3/1 12:48	MIN MIN	MIN MIN	MIN MIN	MIN MIN	MIN MIN	0-0 0/0 11:50 0-0 0/0 10:55
Feb 15	@ PIT	0-1 2/1 15:39	MIN	MIN	MIN	MIN	MIN	0-0 1/0 14:41
Feb 17 Feb 19	@ N.J @ FLA	0-0 1/0 17:10 0-0 0/0 11:27	MIN MIN	MIN MIN	MIN MIN	MIN MIN	MIN MIN	0-1 3/0 14:58 0-0 0/0 12:35
Feb 21	@ T.B	0-0 2/-2 9:11	MIN	MIN	MIN	MIN	MIN	0-0 1/-2 10:48
Feb 23 Feb 26	@ CAR Vs CHI	0-0 0/0 7:14 DND	MIN MIN	MIN MIN	MIN MIN	MIN MIN	MIN MIN	0-1 2/1 12:08 0-1 1/1 15:02
Feb 27	@ COL	DND	MIN	MIN	MIN	MIN	MIN	0-0 0/-1 16:17
Feb 29	Vs BUF	0-0 1/0 7:52	MIN	MIN	MIN	MIN	MIN	0-0 3/0 13:28
Mar 2 Mar 3	Vs CGY @ L.A	0-0 2/0 6:27 0-0 1/0 10:45	MIN MIN	MIN MIN	MIN MIN	MIN MIN	MIN MIN	0-0 1/0 7:24 0-0 2/1 12:00
Mar 5	Vs EDM	0-0 1/0 9:19	MIN	MIN	MIN	MIN	MIN	0-0 0/0 9:57
Mar 8 Mar 10	@ STL @ DAL	0-1 2/1 11:39 0-0 0/0 11:07	MIN MIN	MIN MIN	MIN MIN	MIN 0-0 0/0 8:11	MIN MIN	0-0 0/0 4:14 INJ
Mar 12	@ COL	0-1 2/-1 10:30	MIN	MIN	0-0 3/0 13:43	0-0 4/-1 8:08	MIN	INJ
Mar 14	Vs DET	0-0 0/0 14:33	MIN	MIN	2-0 3/3 13:44	MIN	MIN	0-0 2/0 13:40
Mar 16 Mar 18	Vs L.A Vs NSH	0-0 1/-1 9:55 DND	MIN MIN	MIN MIN	0-0 1/0 10:07 0-0 2/-1 11:51	MIN MIN	MIN MIN	0-0 0/-1 8:56 0-0 2/0 12:35
Mar 19	@ S.J	0-0 0/-1 7:45	MIN	MIN	1-1 3/3 11:06	MIN	MIN	0-3 2/3 13:02
Mar 21 Mar 25	Vs STL Vs BOS	0-0 3/0 10:07 0-0 2/0 12:40	MIN MIN	MIN MIN	0-1 1/-1 11:21 0-0 0/0 10:59	MIN MIN	MIN MIN	1-0 1/0 13:06 0-0 1/0 10:22
Mar 28	Vs S.J	0-0 1/0 11:15	MIN	MIN	MIN	MIN	MIN	0-1 0/1 12:00
Mar 31 Apr 1	@ PHX Vs EDM	0-0 1/-1 12:19 0-0 0/0 8:46	MIN MIN	MIN MIN	MIN MIN	MIN MIN	MIN MIN	0-0 4/0 14:35 0-0 1/0 13:55
Apr 1 Apr 3	@ VAN	0-0 1/0 8:46	MIN	MIN	MIN	MIN	MIN	0-0 1/0 13:55
Apr 5	@ EDM	DND	MIN	MIN	MIN	MIN	MIN	0-1 0/1 13:31
Apr 7	@ CGY	0-0 2/-2 11:36	MIN	MIN	MIN	MIN	MIN	0-0 1/-1 11:20



GEA 10 10 10 10 10 10 10 10 10 10 10 10 10	Service Sylvensia	5.020 Million March	AND DESCRIPTION OF THE PERSON NAMED IN		A STATE OF THE PARTY OF			
Date	Opp.	MOMENTAN	CI A DIC	HOLL AND	CLATELL DELINA	CLIN (TCL/EN/	ED 4 CED	A COOR ATTERANT
		MCMILLAN #64	CLARK	HOLLAND #74	SMITH-PELLY	CUMISKEY	FRASER	MCGRATTAN
Oct 7	@ BUF	0-0 1/1 8:49	#73 MIN	MIN	# 77 0-0 0/-1 8:36	MIN		DND
Oct 8	Vs NYR	0-0 1/0 9:11	MIN	MIN	0-1 1/0 9:13	MIN		DND
Oct 14	Vs S.J	0-1 0/1 7:13	MIN	MIN	0-0 0/0 11:41	MIN		
Oct 16	Vs STL	0-0 1/-1 15:45	MIN	MIN	0-0 0/0 12:12	MIN		
Oct 17	@ S.J	0-1 2/1 17:03	MIN	MIN	0-0 2/0 13:57	MIN		
Oct 21	Vs DAL	0-0 2/-2 9:43	MIN	MIN	0-0 3/-1 10:59	MIN		
Oct 23	Vs PHX	0-0 2/-2 19:45	MIN	MIN	0-0 2/-1 9:45	MIN		
Oct 25 Oct 27	@ CHI @ MIN	0-0 3/0 13:28 0-0 0/0 15:12	MIN MIN	MIN MIN	INJ INJ	MIN MIN		
Oct 29	@ NSH	0-0 2/-1 12:11	MIN	MIN	0-0 0/0 11:52	MIN		
Oct 30	@ CBJ	0-0 0/-1 5:26	MIN	MIN	0-0 2/-1 7:30	MIN		
Nov 1	@ WSH	0-0 0/-2 14:02	MIN	MIN	0-0 0/0 6:16	MIN		
Nov 3	@ NYR	0-0 2/0 9:58	MIN	MIN	0-0 0/0 7:23	MIN		
Nov 5	@ DET	0-0 0/-2 12:13	MIN	0-0 0/0 11:06	0-0 2/-1 13:54	MIN		
Nov 9	Vs NSH	0-1 1/1 8:19	MIN	0-0 0/1 7:41	1-0 2/1 9:45	MIN		
Nov 11 Nov 13	Vs VAN Vs MIN	0-0 0/1 9:58	MIN	1-0 (W) 1/0 7:27	0-0 0/0 11:03	MIN		
Nov 15 Nov 16	@ L.A	0-0 1/0 8:33 0-0 0/0 12:10	MIN MIN	0-0 0/-1 4:35 MIN	0-0 1/-1 8:55 0-0 0/0 9:45	MIN MIN		
Nov 17	Vs L.A	0-0 1/0 11:11	MIN	MIN	0-0 0/0 7.43	MIN		
Nov 20	Vs DET	0-0 0/-1 11:41	MIN	MIN	0-0 0/-1 12:21	MIN		
Nov 23	@ PHX	0-0 2/-2 12:06	MIN	MIN	0-0 4/0 12:53	MIN		
Nov 25	Vs CHI	0-0 1/0 8:37	MIN	MIN	0-0 1/0 10:04	MIN		
Nov 27	Vs TOR	0-0 4/0 12:09	MIN	MIN	0-0 2/-1 10:24	MIN		
Nov 30	Vs MTL	MIN	MIN	MIN	1-0 (W) 3/0 11:09	MIN		
Dec 2	Vs PHI Vs MIN	MIN MIN	MIN MIN	MIN MIN	0-1 2/0 14:46 0-0 0/-2 11:00	MIN MIN		
Dec 4 Dec 6	Vs IVIIIN Vs L.A	MIN	MIN	MIN	0-0 0/-2 11:00	MIN		
Dec 8	@ STL	MIN	MIN	MIN	1-0 2/0 11:11	MIN		
Dec 10	@ NSH	0-1 0/-1 6:22	MIN	MIN	MIN	MIN		
Dec 14	Vs PHX	0-0 0/0 9:19	MIN	MIN	MIN	MIN	DND	
Dec 16	@ CHI	MIN	MIN	MIN	MIN	MIN	DND	
Dec 17	@ WPG	MIN	MIN	MIN	MIN	MIN	DND	
Dec 19	@ DAL	MIN	MIN	MIN	MIN	MIN	DND	
Dec 22 Dec 26	@ L.A @ S.J	MIN MIN	MIN MIN	MIN MIN	MIN MIN	MIN MIN	DND INJ	
Dec 29	Ws VAN	MIN	MIN	MIN	MIN	MIN	DND	
Dec 31	Vs COL	MIN	MIN	MIN	MIN	MIN	DND	
Jan 4	Vs S.J	MIN	MIN	MIN	MIN	MIN	DND	
Jan 6	Vs NYI	MIN	MIN	MIN	MIN	MIN	DND	
Jan 8	Vs CBJ	MIN	MIN	MIN	INJ	MIN	DND	
Jan 10	Vs DAL	MIN	MIN	MIN	INJ	DND	MIN	
Jan 12 Jan 13	@ CGY @ EDM	MIN MIN	MIN MIN	MIN MIN	DND DND	DND DND	MIN MIN	
Jan 15	@ VAN	MIN	MIN	MIN	DND	DND	MIN	
Jan 18	Vs PHX	MIN	MIN	MIN	DND	MIN	MIN	
Jan 21	Vs OTT	MIN	MIN	MIN	DND	MIN	MIN	
Jan 22	Vs COL	MIN	MIN	MIN	DND	MIN	MIN	
Jan 24	@ DAL	MIN	MIN	MIN	DND	MIN	MIN	
Jan 31	@ PHX	MIN	MIN	MIN	DND	MIN	MIN	
Feb 1 Feb 3	Vs DAL Vs CBJ	MIN MIN	MIN MIN	MIN MIN	DND DND	MIN MIN	MIN MIN	
Feb 6	Vs CGY	MIN	MIN	MIN	MIN	MIN	MIN	
Feb 8	Vs CAR	MIN	MIN	MIN	MIN	MIN	MIN	
Feb 10	@ DET	MIN	MIN	MIN	MIN	MIN	MIN	
Feb 12	@ CBJ	MIN	MIN	MIN	MIN	MIN	MIN	
Feb 14	@ MIN	MIN	MIN	MIN	MIN	MIN	MIN	
Feb 15	@ PIT	MIN	MIN	MIN MIN	MIN	MIN	MIN	
Feb 17 Feb 19	@ N.J @ FLA	MIN MIN	MIN MIN	MIN	DND DND	MIN MIN	MIN MIN	
Feb 21	@ T.B	MIN	MIN	MIN	0-0 0/0 9:44	DND	MIN	
Feb 23	@ CAR	MIN	MIN	MIN	0-1 1/0 11:42	DND	MIN	
Feb 26	Vs CHI	MIN	MIN	MIN	0-0 1/1 13:33	DND	MIN	
Feb 27	@ COL	MIN	MIN	MIN	0-0 0/-1 14:24	MIN		
Feb 29	Vs BUF	MIN	MIN	MIN	0-0 0/0 7:43	MIN		
Mar 2	Vs CGY	MIN	MIN	MIN	0-0 4/0 10:07	MIN		
Mar 3 Mar 5	@ L.A Vs EDM	MIN MIN	MIN MIN	MIN MIN	1-0 1/1 10:50 0-0 1/0 13:05	MIN MIN		
Mar 8	@ STL	MIN	MIN	MIN	0-0 1/0 13:05	MIN		
Mar 10	@ DAL	MIN	MIN	MIN	0-0 0/0 13:39	MIN		
Mar 12	@ COL	MIN	MIN	MIN	0-0 3/0 15:55	MIN		
Mar 14	Vs DET	MIN	MIN	MIN	0-0 1/0 12:15	MIN		
Mar 16	Vs L.A	MIN	MIN	MIN	0-0 2/-1 12:50	MIN		
Mar 18	Vs NSH	MIN	MIN	MIN	1-0 3/1 14:19	MIN		
Mar 19 Mar 21	@ S.J Vs STL	MIN MIN	MIN MIN	MIN MIN	0-0 5/1 18:32 1-0 2/0 12:49	MIN MIN		
Mar 25	Vs BOS	MIN	MIN	MIN	0-0 2/-1 17:18	MIN		
Mar 28	Vs S.J	MIN	MIN	MIN	0-1 2/1 12:35	MIN		
Mar 31	@ PHX	MIN	DND	MIN	0-0 2/0 14:09	MIN		
Apr 1	Vs EDM	MIN	0-0 0/0 11:02	MIN	0-0 2/0 14:21	MIN		
Apr 3	@ VAN	MIN	0-0 2/-2 11:01	MIN	1-1 1/1 16:39	MIN		
Apr 5	@ EDM @ CGY	MIN MIN	MIN MIN	MIN MIN	0-1 1/1 14:58 0-0 0/0 12:26	MIN MIN		
Apr 7	⊕ CG1	14111 A	1A111 A	14111 A	0-0 0/0 12.20	14111 A		



Date	Opp	and a second		The state of the s	od Joseph Carlot resource transfer out of 18 feb.	
Date	Opp.	SMABY	HILLER	TARKKI	ELLIS	DESLAURIERS
			#1	#31	#38	#43
Oct 7	@ BUF	INJ	4/25L 60	MIN	DNP	DND
Oct 8	Vs NYR	INJ	1/15W 65	MIN	DNP	DND
Oct 14	Vs S.J	INJ	0/31W 60	MIN	DNP	MIN
Oct 16 Oct 17	Vs STL @ S.J	INJ INJ	2/30W 60 DNP	MIN MIN	DNP 2/43W 60	MIN MIN
Oct 21	Vs DAL	INJ	3/19L 59	MIN	DNP	MIN
Oct 23	Vs PHX	INJ	5/19L 28	MIN	0/16 30	MIN
Oct 25	@ CHI	INJ	2/35O 65	MIN	DNP	MIN
Oct 27	@ MIN	INJ	2/25W 60	MIN	DNP	MIN
Oct 29	@ NSH	INJ	3/29L 60	MIN	DNP	MIN
Oct 30	@ CBJ	INJ	DNP	MIN	3/21L 59	MIN
Nov 1	@ WSH @ NYR	INJ	5/40O 62	MIN MIN	DNP	MIN
Nov 3 Nov 5	@ DET	INJ INI	1/25O 65 5/45L 51	MIN	DNP 0/5 9	MIN MIN
Nov 9	Vs NSH	INJ	4/32L 58	MIN	DNP	MIN
Nov 11	Vs VAN	INJ	3/41W 60	MIN	DNP	MIN
Nov 13	Vs MIN	INĴ	3/15L 20	MIN	0/11 38	MIN
Nov 16	@ L.A	INJ	1/37O 65	MIN	DNP	MIN
Nov 17	Vs L.A	INJ	DNP	MIN	4/35L 58	MIN
Nov 20	Vs DET	INJ	3/29L 59	MIN	DNP	MIN
Nov 23 Nov 25	@ PHX Vs CHI	INJ INJ	4/29L 60 5/33 44	MIN MIN	DNP 1/9L 14	MIN MIN
Nov 25 Nov 27	Vs TOR	INJ	4/27L 58	MIN	INJ	DNP
Nov 30	Vs MTL	INI	1/20W 59	MIN	INJ	DNP
Dec 2	Vs PHI	INJ	4/47O 63	MIN	INJ	DNP
Dec 4	Vs MIN	INJ	4/35L 59	MIN	INJ	DNP
Dec 6	Vs L.A	INJ	2/39W 60	MIN	DNP	MIN
Dec 8	@ STL	INJ	3/23L 60	MIN	DNP	MIN
Dec 10	@ NSH Vs PHX	INJ	DNP	MIN	3/28L 59	MIN
Dec 14 Dec 16	@ CHI	INJ INJ	1/20W 60 4/24L 60	MIN MIN	DNP DNP	MIN MIN
Dec 17	@ WPG	INJ	DNP	MIN	5/31L 59	MIN
Dec 19	@ DAL	INI	5/33L 60	MIN	DNP	MIN
Dec 22	@ L.A	INĴ	2/34O 65	MIN	DNP	MIN
Dec 26	@ S.J	INJ	2/38W 60	MIN	DNP	MIN
Dec 29	Vs VAN	INJ	4/16L 28	MIN	1/15 32	MIN
Dec 31	Vs COL	INJ	4/26L 59	MIN	DNP	MIN
Jan 4 Jan 6	Vs S.J Vs NYI	INJ MIN	3/36L 58 2/21W 60	MIN MIN	DNP DNP	MIN MIN
Jan 8	Vs CBJ	MIN	1/8 19	3/10W 41	INJ	MIN
Jan 10	Vs DAL	MIN	DND	DNP	INJ	2/28W 60
Jan 12	@ CGY	MIN	1/19O 62	MIN	INĴ	DNP
Jan 13	@ EDM	MIN	0/33W 60	MIN	INJ	DNP
Jan 15	@ VAN	MIN	2/23W 60	MIN	INJ	DNP
Jan 18	Vs PHX	MIN	2/27W 60	MIN	INJ	DNP
Jan 21 Jan 22	Vs OTT Vs COL	MIN MIN	1/32W 60 2/45W 60	MIN MIN	INJ INJ	DNP DNP
Jan 24	@ DAL	MIN	1/16L 58	MIN	INI	DNP
Jan 31	@ PHX	MIN	1/26W 60	MIN	INJ	DNP
Feb 1	Vs DAL	MIN	6/26L 60	MIN	INĴ	DNP
Feb 3	Vs CBJ	MIN	3/21O 64	MIN	INJ	DNP
Feb 6	Vs CGY	MIN	2/26W 65	DNP	INJ	MIN
Feb 8	Vs CAR	MIN	2/33W 62	DNP	INJ	MIN
Feb 10 Feb 12	@ DET @ CBJ	MIN MIN	1/24O 65 3/27W 60	DNP DNP	INJ INJ	MIN MIN
Feb 14	@ MIN	MIN	1/18W 60	MIN	INJ	DNP
Feb 15	@ PIT	MIN	1/26W 60	MIN	INJ	DNP
Feb 17	@ N.J	MIN	2/27O 65	MIN	INJ	DNP
Feb 19	@ FLA	MIN	0/31W 60	MIN	INJ	DNP
Feb 21	@ T.B	MIN	3/16L 59	MIN	INJ	DNP
Feb 23 Feb 26	@ CAR Vs CHI	MIN	2/32W 65	MIN MIN	INJ INJ	DNP DNP
Feb 27	@ COL	MIN MIN	1/19W 60 4/23L 60	MIN	INJ	DNP
Feb 29	Vs BUF	MIN	2/24L 58	MIN	INJ	DNP
Mar 2	Vs CGY	MIN	2/29W 60	MIN	INJ	DNP
Mar 3	@ L.A	MIN	3/19L 59	MIN	INJ	DNP
Mar 5	Vs EDM	MIN	2/36W 60	MIN	INJ	DNP
Mar 8	@ STL	MIN	3/27L 58	MIN	INJ	DNP
Mar 10	@ DAL	MIN	1/22L 60	MIN	INJ	DNP
Mar 12 Mar 14	@ COL Vs DET	MIN MIN	3/33O 62 0/23W 60	MIN MIN	INJ INJ	DNP DNP
Mar 16	Vs L.A	MIN	3/42L 60	MIN	INJ	DNP
Mar 18	Vs NSH	MIN	2/26L 59	MIN	INJ	DNP
Mar 19	@ S.J	MIN	DNP	MIN	INĴ	3/30W 60
Mar 21	Vs STL	MIN	3/38W 60	MIN	INJ	DNP
Mar 25	Vs BOS	MIN	3/25L 59	MIN	INJ	DNP
Mar 28 Mar 31	Vs S.J @ PHX	MIN MIN	1/29W 60 DNP	MIN MIN	INJ INJ	DNP 4/29L 60
Apr 1	Wr EDM	MIN	2/15L 59	MIN	INJ	4/29L 60 DNP
Apr 3	@ VAN	MIN	4/39O 65	MIN	INJ	DNP
Apr 5	@ EDM	MIN	DNP	MIN	INJ	2/26W 61
Apr 7	@ CGY	MIN	5/23L 60	MIN	DNP	MIN

ANAHEIM DUCKS 2011-12 SEASON IN REVIEW



2011-12: The Anaheim Ducks finished the 2011-12 season with a 34-36-12 mark for 80 points)...the club had the fifth-best record in the Western Conference with 54 points (24-15-6) from Jan. 1 to the end of the season...the club went 14-6-1 in its last 21 contests played at Honda Center (.690 win percentage)...over the last 44 games overall, Anaheim went 24-14-6...the club outshot its opponents in 26 of its last 35 contests (1,073-930).

COMPLETE SCHEDULE: Six Ducks completed the regular season playing all 82 games, including Teemu Selanne, Ryan Getzlaf, Bobby Ryan, Cam Fowler, Andrew Cogliano and Francois Beauchemin...it marked only the second time in franchise history that six players-or-more played the entire 82-game schedule...in 2006-07, a club-record eight Ducks played all 82 games, including Selanne, Getzlaf, Corey Perry, Rob Niedermayer, Samuel Pahlsson, Dustin Penner, Travis Moen and Andy McDonald.

DUCKS IN 2012: The Ducks were 24-15-6 (.600) for 54 points from Jan. 1 to the end of the season...from the start of 2012, **Corey Perry** ranked fourth in goals with 23 (PIT's Malkin had 35, TB's Stamkos had 34 and NJ's Kovalchuk had 24)...in addition, **Jonas Hiller** co-led the league in starts and appearances (41), ranked sixth in wins (20), sixth in GAA (2.11).

BREAKING RECORDS: Teemu Selanne (41 years old) completed his 20th NHL season and 13th with the Ducks, scoring 26-40=66 points in 82 games...his 26 goals made him the second-oldest player in NHL history to have 26+ goals in a single season...Selanne and Gordie Howe are also the oldest two players to have at least 60 points in one season...in addition, Selanne's 17, 20+goal seasons tie for the fifth-most in NHL history (many players)...he trails only Howe (22, 20+ goal seasons), Ron Francis (20), Dave Andreychuk (19) and Brendan Shanahan (19)...his 82 games played made him the oldest player in NHL history (41 yrs, 279 days) to have appeared in all 82 games in a single season...only Nicklas Lidstrom (40 yrs, 347 days in 2010-11), Dave Andreychuk (40 yrs, 187 days in 2003-04), Mark Messier (40 yrs, 79 days in 2000-01) and Ron Francis (40 yrs, 36 days in 2002-03) appeared in all 82 games above the age 40.

SEASON	PLAYER	YEARS	DAYS*	GOALS	POINTS		
1968-69	Gordie Howe	41	275	31	71		
2011-12	Teemu Selanne	41	181	26	66		
1969-70	Gordie Howe	42	275	23	52		
1975-76	Johnny Bucyk	41	234	20	43		
* On Jan. 1 of season							

BOUDREAU TAKES THE REINS: Bruce Boudreau was named the eighth head coach of the Anaheim Ducks on Nov. 30...the Ducks were 27-23-8 under his leadership...he is 228-111-48 in 387 career NHL games with both Anaheim and Washington for a .651 win percentage...since his NHL debut as a head coach on Nov. 23, 2007, Boudreau is tied with Detroit's Mike Babcock for the most standings points gained (504), and ranks second in wins (228 - just one behind Babcock).

ANOTHER BIG YEAR: Corey Perry led the Ducks with 37 goals, leading all Western Conference players and ranking tied for sixth in the NHL...the 2010-11 Hart Trophy Winner had 15 goals in his last 32 games (post All-Star break)...including last year, Perry's 40 post All-Star break goals are five more than anyone else has scored in the NHL (Iginla and Kovalchuk with 35, Stamkos with 34 and Marleau with 32)... Perry also ranked tied for third in the NHL in PPG (14).

MORE SELANNE: In 1,341 career NHL games (WPG, ANA, SJ and COL), **Teemu Selanne** has earned 663-743=1,406 points...Selanne surpassed Luc Robitaille on Mar. 25 vs. Boston for sole possession of fourth in all-time PPG at 248...in addition, his GWG on Mar. 14 vs. Detroit accounted for his 1,400th career point, becoming just the third European-born player to reach the milestone (Jaromir Jagr 1,653 and Stan Mikita, 1,467)...on Mar. 12, Selanne's goal moved him past childhood idol and fellow Finn Jari Kurri (1,398 career points) for sole possession of 19th in all-time points (second among active players behind Jagr)...Teemu currently ranks 12th on the NHL's all-time goal scoring list (second among active players behind Jagr), 42nd in assists (fourth among active players) and sixth in career GWG (second among active players behind Jagr)...in 856 career contests with Anaheim, Selanne has scored 436-501=937 points with 431 PIM and a +122 rating...he is the club's all-time leader in goals, points, assists, games played, plus/minus, PPG (175), PPP (395), GWG (73), shots (2,757) and OT goals (6).

All-Time Goals

No.	Player	Games	Goals
10.	Luc Robitaille	1,431	668
11.	Jaromir Jagr	1,346	665
12.	Teemu Selanne	1.341	663

All-Time Assists

No.	Player	Games	Assists
40.	Joe Thornton	1,077	754
41.	Larry Robinson	1,384	750
42.	Teemu Selanne	1,341	743



ANAHEIM DUCKS 2011-12 SEASON IN REVIEW

All-Time Points

No.	Player	Games	Goals	Assists	Points
17.	Doug Gilmour	1,474	450	964	1,414
18.	Dale Hawerchuk	1,188	518	891	1,409
19.	Teemu Selanne	1,341	663	743	1,406
20.	Iari Kurri	1.251	601	797	1.398

All-Time PPG

No.	Player	Games	PPG
2.	Brett Hull	1,269	265
3.	Phil Esposito	1,282	249
4.	Teemu Selanne	1,341	248
5	Luc Robitaille	1 431	247

All-Time GWG

No.	Player	Games	GWG
1.	Gordie Howe	1,767	121
2.	Phil Esposito	1,282	118
3.	Jaromir Jagr	1,346	114
4.	Brett Hull	1,269	110
5.	Brendan Shanahan	1,524	109
6.	Teemu Selanne	1,341	106

THIRTYSOMETHING: With 31 goals, Bobby Ryan became the third Duck in franchise history to record four consecutive 30-goal seasons... Ryan, who has scored 31, 35, 34, and 31 goals in his last four seasons, joined Teemu Selanne (1996-00) and Paul Kariya (1998-02) as the only Ducks to score 30-or-more goals in four straight campaigns...in addition, Ryan joined Alex Ovechkin as the only active players to accomplish the feat in their first four full NHL seasons and become one of seven NHL players with 30-plus goals in each of the last four years (also Iginla, Kovalchuk, Ovechkin, Kessel, Nash and Marleau)...Ryan, who scored his 30th and 31st goals on Apr. 7 at Calgary, had 5-6=11 points in his last nine games and 8-10=18 points in the last 18.

PLAYER NOTABLES

- Goaltender **Jonas Hiller** was named a candidate for the Bill Masterton Trophy by the Anaheim chapter of the PWHA on Mar. 23...after missing the second half of 2010-11, Hiller rebounded to set club records in appearances (73; previous Guy Hebert with 69 in 1999-00) and starts (73; previous Hebert with 68 in 1998-99)...Hiller led the league in starts and co-led the league in appearances in 2011-12...he started a club-record 32 consecutive games for Anaheim from Jan. 12-Mar. 18, surpassing the previous mark of 23 set by Hebert and matched by J.S. Giguere...over his last 38 appearances, Hiller went 19-13-6 with a .922 SV% (940-1020) and 2.08 GAA (80 GA/2304 MIN)...Hiller also made the most appearances (13) in the top 10 Saves of the Week in the 2011-2012 NHL regular season.
- **Teemu Selanne**, who led the club with 26-40=66 points, had three goals in his last seven games (3-1=4), 5-3=8 points in his last 13 games and 5-6=11 in the last 18...in addition, Selanne scored 11-10=21 points in his last 34 and 15-15=30 points in 44...he ranked tied for eighth in the NHL in PPG (12) and tied for seventh in PP points (28).
- Corey Perry had 14 goals (14-5=19) in his last 26 games and 15 goals in his 32 games after the All-Star break...he led the Ducks in goals (37) and PPG (14), while ranking second in points (60).
- Francois Beauchemin led Anaheim in ice time in 53 of 82 games in 2011-12, including 30 of the last 38...he ranked fourth in the NHL in TOI (2,095:23), eighth in avg. TOI (25:33), led the league in SH TOI/g (4:13) (minimum 15 appearances) and co-led the NHL in TOI/shift (0:59)...in addition, Beauchemin's 346:37 of total shorthanded ice time was over 27 minutes more than any other player in the NHL (MTL's Gorges logged 319:13 total SH TOI).
- Ryan Getzlaf earned 2-9=11 points in his last 12 games and 3-18=21 points in the last 28 contests.
- Andrew Cogliano completed the season ranked tied for third on the NHL's active iron man list with Jarome Iginla (CGY)...having played in 410 consecutive games, the pair trail only Jay Bouwmeester (CGY, 588) and Henrik Sedin (VAN, 581)...Cogliano has never missed an NHL game in his career (debuted on 10/4/07 with EDM).

HITTING 1,000: On Mar. 12 at Colorado, Saku Koivu became the fifth Finnish-born player to reach the 1,000-game milestone, joining Teppo Numminen (1,372), Teemu Selanne (1,341), Jari Kurri (1,251) and Olli Jokinen (1,042)...in addition, Koivu was the 33rd European-born player to appear in 1,000 NHL games...in 1,012 career games with Montreal and Anaheim, Koivu has earned 236-540=776 points with 745 PIM and a +3 rating.

SUCCESSFUL ROAD TRIP: The Ducks went 5-1-2 on an eight-game, 15-day trip from Feb. 10 (left Feb. 9) to Feb. 23...the club's 12 points on the trip marked the most-ever in franchise history for a road trip of six-games-or-longer...the trip matched the longest uninterrupted road trip in club history...some notables:

- Prior to the eight-game trip, which began on Feb. 10 at Detroit, the club was 4-17-3 when allowing the first goal...the Ducks then went on to record a 3-1-1 mark on the eight-game trip when allowing the first goal.
- Prior to the trip, the Ducks were 0-21-1 when trailing after two periods...the club went 2-1-1 when trailing after two periods on the eight-gamer.
- Appearing in all eight contests for Anaheim on the trip, Jonas Hiller compiled a .935 SV% and a 1.57 GAA, including his third shutout of

ANAHEIM DUCKS 2011-12 SEASON IN REVIEW



the season (14th career) on Feb. 19 at Florida (2-0)...in the eight road games, **Corey Perry** scored seven goals (7-1=8, +3), including a hat trick on Feb. 12 at Columbus and the game-winner on Feb. 14 at Minnesota.

WORLD JUNIORS: The Ducks had a total of six prospects at the 2012 IIHF World Junior Championship in Alberta, Canada...only Florida (seven) had more prospects playing in the tournament (Chicago and Minnesota also had six)...2011 Anaheim draft selections Max Friberg (LW, fifth round 143rd overall), Rickard Rakell (RW, first round, 30th overall) and William Karlsson (C, second round, 53rd overall) were members of Sweden's gold-medal winning squad, beating Russia in a 1-0 OT victory on Jan. 5...the Ducks and Wild each had three prospects on the gold-medal winning team, the most of any NHL club...Friberg, who was named to the tournament's All-Star team, led the entire tournament in goals and ranked tied for second in points (9-2=11, +4 rating in six games)...he scored a tournament-high four goals (4-0=4) to lead Sweden to a 9-4 win over Latvia on Dec. 26...Rakell scored 2-3=5 points in six games and Karlsson collected 1-1=2 points in six contests for Sweden...for Team USA, who finished seventh in the tournament, right wing Emerson Etem (first round, 29th overall in 2010) and goaltender John Gibson (second round, 39th overall in 2011) played in the tournament...Devante Smith-Pelly (second round, 42nd overall in 2010) suffered a fractured left foot (first metatarsal bone) after blocking a shot during Team Canada's 8-1 win over Finland on Dec. 26 in the preliminary round and did not compete in the rest of the tournament.

PERRY'S ALL-STAR WEEKEND: Corey Perry, the 2010-11 Hart Trophy winner, appeared in his third career All-Star Weekend Jan. 26-29 in Ottawa, Ontario...a member of Team Chara, Perry recorded 1-1=2 points with a +1 rating in the 12-9 victory over Team Alfredsson...Perry also had a memorable appearance at the Skills Competition when he unveiled a mini-stick in the breakaway challenge to beat Brian Elliott of St. Louis.

JANUARY SUCCESs: The Ducks finished the month of January with a 9-2-1 record in 12 contests, establishing a club record for most points earned in January (19 pts.) and equaling the franchise mark for January wins (9-6-0 in Jan. 2010)...league-wide in January, the Ducks accounted for both the third-highest winning percentage at .792 (NSH with .846 & STL with .818) and third-highest goals-pergame average at 3.42 (BOS with 3.85 & NSH with 3.46).

COGLIANO'S CAREER NIGHT: Andrew Cogliano scored his first career hat trick on Jan. 31 at Phoenix (his +3 rating tied his career high, also Nov. 18, 2008 w/EDM at CBJ)...the three goals were scored 6:51 apart in the second period (6:59, 10:01 and 13:50)...it was the fifth natural hat trick in club history and the second-fastest hat trick scored in Ducks history (**Bobby Ryan** scored a hat trick in 2:21 on 1/8/09 at LA)...the most recent natural hat trick prior to Cogliano's was **Corey Perry's** on Feb. 5, 2011 at Colorado...it was the fourth time in club history a Ducks player scored three goals in a single period (**Teemu Selanne** scored two hat tricks in a single period as a Duck twice: 11/10/97 vs. SJ (first period) and 2/1/01 at PHX (third period)...Vaclav Prospal scored a hat trick on 1/23/04 vs. MIN in the third period).

2011-12 DUCKS INJURY LIST:

Player	Injury	Games	Dates			
Toni Lydman	Shoulder surgery	2	Oct. 7-8			
Matt Beleskey	Shoulder surgery	3	Oct. 7-14			
Kurtis Foster	Left thigh inflammation	5	Oct. 7-17			
Matt Smaby	Torn ligament in right thumb	38	Oct. 7-Jan. 4			
Jason Blake	Left wrist laceration	33	Oct. 16-Dec. 31			
Devante Smith-Pelly	Flu	2	Oct. 25-27			
George Parros	Torn retina	13	Nov. 5 – Dec. 4			
Lubomir Visnovsky	Broken Finger	13	Nov. 13 - Dec. 10			
Nick Bonino	Hyperextended Knee	5	Nov. $3 - 13$			
Dan Ellis	Groin strain	4	Nov. 27-Dec. 4			
Saku Koivu	Groin strain	8	Dec. 10-29			
George Parros	Flu	1	Dec. 14			
Mark Fraser	Oblique strain	1	Dec. 26			
Devante Smith-Pelly	Fractured left food	12	Jan. 8-Feb. 3			
George Parros	Groin strain	3	Jan. 6-10			
Dan Ellis	Groin tear	42	Jan. 8-Apr.5			
Jonas Hiller	Lower body	1	Jan. 10			
Matt Beleskey	Swollen right hand	3	Jan. 21-24			
Toni Lydman	Illness	1	Jan. 22			
Jason Blake	Foot injury	2	Jan. 31 – Feb. 1			
Nick Bonino	Lower body	2	Mar. 10-12			
Luca Sbisa	Upper body	2	Mar. 12-14			
Corey Perry	Upper Body	2	Mar. 12-14			
Toni Lydman	Upper body	3	Mar. 18-21			
Nate Guenin	Fractured orbital bone	7	Mar. 25-Apr. 7			
Toni Lydman	Upper body	2	Apr. 1- 3			
Lubomir Visnovsky	Upper body	1	Apr. 7			
Total Man Games Lost: 200						

Cotal Man Games Lost: 20



MILESTONES ACHIEVED:

Francois Beauchemin - 100th point as a Duck, Nov. 25 vs. CHI; 300th game as a Duck, Jan. 6 vs. NYI

Matt Beleskey - 100th NHL game, Oct. 21 vs. DAL

Sheldon Brookbank - 200th NHL game, Oct. 14 vs. SJ; 200th game as a Duck, Mar. 5 vs. EDM

Andrew Cogliano - 100th NHL assist, Feb. 17 @ NJ; 400th NHL game, Mar. 16 vs. LA

Cam Fowler - 100th NHL game, Nov. 30 vs. MTL

Ryan Getzlaf - 300th NHL assist, Nov. 25 vs. CHI; 500th NHL game, Mar. 12 @ COL

Niklas Hagman - 300th NHL point, Apr. 1 vs. EDM

Jonas Hiller - 200th NHL game, Dec. 4 vs. MIN; 100th NHL win, Jan. 13 @ EDM

Saku Koivu - 100th point as a Duck, Oct. 23 vs. PHX; 200th game as a Duck, Feb. 26 vs. CHI; 1,000th NHL game, Mar. 12 @ COL

Toni Lydman - 100th game as a Duck, Nov. 30 vs. MTL; 800th NHL game, Mar. 2 vs. CGY; 200th NHL assist, Mar. 3 @ LA

George Parros - 400th NHL game, Feb. 12 @ CBJ

Corey Perry - 400th NHL point, Jan. 6 vs. NYI; 500th NHL game, Feb. 1 vs. DAL; 200th NHL goal, Mar. 5 vs. EDM

Bobby Ryan - 100th NHL assist, Nov. 11 vs. VAN; 300th NHL game, Feb. 1 vs. DAL

Luca Sbisa - 100th game as a Duck, Nov. 30 vs. MTL

Teemu Selanne - 800th game as a Duck, Dec. 4 vs. MIN; 900th point as a Duck, Dec. 10 vs. NSH; 1,300th NHL game, Jan. 10 vs. DAL; 1,400th NHL point, Mar. 14 vs. DET; 500th assist as a Duck, Mar. 16 vs. LA

Lubomir Visnovsky - 100th game as a Duck, Oct. 14 vs. SJ; 100th point as a Duck, Feb. 6 vs. CGY

ANAHEIM DUCKS CAREER LEADERS:

THE VITTE DOCK	O CHILLIA	LITE LIKE.			
Ducks ALL-TIME POINTS		Ducks ALL-TIME GO	DALS	Ducks ALL-TIME ASSISTS	
Player	Points	Player	Goals	Player	Assists
Teemu Selanne	937	Teemu Selanne	436	Teemu Selanne	501
Paul Kariya	669	Paul Kariya	300	Paul Kariya	369
Ryan Getzlaf	472	Corey Perry	205	Ryan Getzlaf	335
Steve Rucchin	432	Steve Rucchin	153	Steve Rucchin	279
Corey Perry	429	Ryan Getzlaf	137	Corey Perry	201
Dueles ALL TIME	DD COALS	Duele ALL TIME	DD DOINTC	Duelse All TIME	CAMEC

Ducks ALL-TIME PP GOALS		Ducks ALL-TIME PI	POINTS	Ducks ALL-TIME GAMES	
Player	Goals	Player	PPP	Player	GP
Teemu Selanne	175	Teemu Selanne	395	Teemu Selanne	856
Paul Kariya	107	Paul Kariya	263	Steve Rucchin	616
Corey Perry	63	Ryan Getzlaf	200	Paul Kariya	606
Steve Rucchin	58	Corey Perry	149	Ruslan Salei	594
Ryan Getzlaf	53	Scott Niedermayer	144	Corey Perry	530

Ducks GAME-WIN	NING GOALS	Ducks PLUS/MINUS	Ducks SHOR	THANDED GOALS	
Player	GWG	Player	Plus/Minus	Player	SHG
Teemu Selanne	73	Teemu Selanne	+122	Paul Kariya	16
Paul Kariya	44	Ryan Getzlaf	+67	Samuel Pahlsson	9
Corey Perry	36	Chris Kunitz	+60	Todd Marchant	8
Ryan Getzlaf	24	Paul Kariya	+52	Steve Rucchin	6
Steve Rucchin	23	Corey Perry	+37	Joe Sacco	6
		Bobby Ryan	+37	Corey Perry	6

DEFENSEMEN

Ducks ALL-TIME PO	INTS	Ducks ALL-TIME GO	ALS	Ducks ALL-TIME ASS	S ALL-TIME ASSISTS		
Player	Points	Player	Goals	Player	Assists		
Scott Niedermayer	264	Scott Niedermayer	60	Scott Niedermayer	204		
Oleg Tverdovsky	170	Oleg Tverdovsky	45	Oleg Tverdovsky	125		
Chris Pronger	150	Fredrik Olausson	37	Chris Pronger	114		
Fredrik Olausson	127	Chris Pronger	36	Fredrik Olausson	90		
Francois Beauchemin	115	Francois Beauchemin	32	Francois Beauchemin	83		



POS	NO.	Player	GP	TOI	G	Α	P	+/-		PIM	PP	SH	GW	S	S%
R	8	Teemu Selanne	82	17:52	26	40	66	-1		50	12	0	4	210	12.4
R	10	Corey Perry	80	21.22	37	23	60	-7		127	14	1	6	277	13.4
L	9	Bobby Ryan	82	18:21	31	26	57	+1		53	3	2	3	204	15.2
C	15	Ryan Getzlaf	82	21:35	11	46	57	-11		75	4	0	4	185	5.9
C	11	Saku Koivu	74	18:07	11	27	38	+7		50	0	0	1	107	10.3
D	4	Cam Fowler	82	23:15	5	24	29	-28		18	2	0	0	123	4.1
D	17	Lubomir Visnovsky	68	20:47	6	21	27	+7		47	1	0	1	112	5.4
C	7	Andrew Cogliano	82	14:42	13	13	26	-4		15	2	0	2	115	11.3
D	5	Luca Sbisa	80	17:55	5	19	24	-5		66	0	0	0	88	5.7
D	23	Francois Beauchemin	82	25:33	8	14	22	-14		48	3	0	1	139	5.8
L	12	^Niklas Hagman	63	14:37	8	11	19	-10		12	1	0	1	111	7.2
C	63	Nick Bonino	50	12:28	5	13	18	+1		8	0	0	0	63	7.9
L	39	Matt Beleskey	70	10:15	4	11	15	-2		72	0	0	0	75	5.3
D	21	Sheldon Brookbank	80	15:36	3	11	14	+11		72	0	0	1	49	6.1
R	77	*Devante Smith-Pelly	49	12:02	7	6	13	-7		16	1	1	1	66	10.6
D	32	Toni Lydman	74	18:54	0	13	13	0		46	0	0	0	46	0.0
L	33	Jason Ĕlake	45	14:08	7	5	12	-4		6	2	0	3	109	6.4
R	51	*Kyle Palmieri	18	11:31	4	3	7	+3		6	0	0	0	34	11.8
R	41	*Andrew Gordon	37	10:51	2	3	5	-10		6	0	0	0	38	5.3
R	16	George Parros	46	6:22	1	3	4	+1		85	0	0	0	17	5.9
C	49	*Maxime Macenauer	29	10:48	1	3	4	-4		18	0	0	1	14	7.1
C	64	Brandon McMillan	25	11:12	0	4	4	-10		20	0	0	0	26	0.0
C	14	^Rod Pelley	45	8:00	2	1	3	-3		9	0	0	0	41	4.9
D	34	Nate Guenin	15	11:09	2	0	2	+6		6	0	0	1	5	40.0
C	74	*Peter Holland	4	7:42	1	0	1	0		2	0	0	1	1	100.0
L	19	Jean-Francois Jacques	6	6:37	0	0	0	+2		12	0	0	0	7	0.0
C	18	Mark Bell	5	6:26	5	0	0	0		5	0	0	0	0	0.0
L	62	*Patrick Maroon	2	12:32	0	0	0	0		2	0	0	0	1	0.0
D	73	*Mat Clark	2	11:01	0	0	0	-2		0	0	0	0	2	0.0
C	58	^Ryan O'Marra	2	8:09	0	0	0	-1		0	0	0	0	4	0.0
		•													
NO.	PLA	YER	GP	MIN		GAA	W	L	OT	S) (iΑ	SA	SV%	G A

NO.	PLAYER	GP	MIN	GAA	W	L	OT	SO	GA	SA	SV%	G	Α	PIM
1	Jonas Hiller	73	4253	2.57	29	30	12	4	182	2021	.910	0	1	0
38	Dan Ellis	10	419	2.72	1	5	0	0	19	214	.911	0	1	0
34	Jeff Deslauriers	4	241	2.74	3	1	0	0	11	113	.903	0	0	0
31	*Iiro Tarkki	1	41	4.39	1	0	0	0	3	10	.700	0	0	0
ANA	GOALTENDING TOTALS	82	4987	2.70	34	36	12	4	224	2367	.905	0	2	0

^{*} Rookie ^ Acquired Midseason

Play	Players Acquired Mid-Season														
POŠ	NO.		TEAM	GP	TOI	G	\mathbf{A}	P	+/-	PIM	PP	\mathbf{SH}	GW	S	S%
L	12	Niklas Hagman	CGY	8	14.10	1	3	4	+3	2	1	0	1	14	7.1
		9	ANA	63	14:37	8	11	19	-10	12	1	0	1	111	7.2
			TOTAL	71	14:34	9	14	23	<i>-</i> 7	14	2	0	2	125	7.2
C	14	Rod Pelley	NJ	7	6:12	0	0	0	0	7	0	0	0	3	0.0
		J	ANA	45	8:00	2	1	3	-3	9	0	0	0	41	4.9
			TOTAL	52	7:45	2	1	3	-3	16	0	0	0	44	4.5
C	58	Ryan O'Marra	EDM	7	9:35	0	1	1	0	4	0	0	0	3	0.0
			ANA	2	8:09	0	0	0	-1	0	0	0	0	4	0.0
			TOTAL	9	9:16	0	1	1	-1	4	0	0	0	7	0.0



ANAHEIM DUCKS 2011-12 HOME/ROAD STATS

		ALIES CO.	I.	IOM	F		A Secretaria	R	ROAI)	- 75.0		т	OTA	I S	Total Control	ALTERNATION AND ADDRESS OF THE PARTY.	S 55 7 /r
Player	Pos	GP	G	A	P	+/-	GP	G	A		⊦/ <i>-</i>	GP	G	A	P	+/-		
Teemu Selanne	R	41	13	24	37	-1	41	13	16)	82	26	40	66	-1		
Corey Perry	R	40	19	15	34	0	40	18	8		7	80	37	23	60	-7		
Bobby Ryan	L	41	17	12	29	0	41	14	14		- 1	82	31	26	57	+1		
Ryan Getzlaf	C	41	7	26	33	+1	41	4	20		12	82	11	46	57	-11		
Saku Koivu	C	39	8	16	24	+6	35	3	11		- 1	74	11	27	38	+7		
Cam Fowler	D	41	5	12	17	-18	41	0	12	12 -	10	82	5	24	29	-28	j	
Lubomir Visnovsky	D	32	4	13	17	+9	36	2	8	19 -	-2	68	6	21	27	+7		
Andrew Cogliano	C	41	8	7	15	-7	41	5	6	11 -	⊦3	82	13	13	26	-4		
Luca Sbisa	D	40	3	12	15	0	40	2	7	9 -	5	80	5	19	24	-5		
Francois Beauchemin	D	41	5	12	17	-2	41	3	2	5 -	12	82	8	14	22	-14	<u>.</u>	
Niklas Hagman	L	33	2	7	9	+2	30	6	4	10 -	12	63	8	11	19	-10	i	
Nick Bonino	C	23	3	4	7	-2	27	2	9	11 -	⊦3	50	5	13	18	+1		
Matt Beleskey	L	34	4	5	9	+3	36	0	6	6 -	5	70	4	11	15	-2		
Sheldon Brookbank	D	41	1	8	9	+11	39	2	3	5 ()	80	3	11	14	+11	Ĺ	
Devante Smith-Pelly	R	27	4	3	7	-6	22	3	3	6 -	.1	49	7	6	13	-7		
Toni Lydman	D	36	0	5	5	+1	38	0	8	8 -	.1	74	0	13	13	0		
Jason Blake	L	23	3	3	6	-1	22	4	2	6 -	-3	45	7	5	12	-4		
Kyle Palmieri	R	10	3	1	4	0	8	1	2	3 -	⊦3	18	4	3	7	+3		
Andrew Gordon	R	20	1	2	3	-3	17	1	1	2 -	7	37	2	3	5	-10	l	
George Parros	R	15	0	2	2	+2	31	1	1	2 -	1	46	1	3	4	+1		
Maxime Macenauer	C	15	1	2	3	+1	14	0	1	1 -	5	29	1	3	4	-4		
Brandon McMillan	L	13	0	2	2	-3	12	0	2	2 -	7	25	0	4	4	-10	l	
Rod Pelley	C	20	1	0	1	0	25	1	1	2 -	.3	45	2	1	3	-3		
Nate Guenin	D	10	0	0	0	+3	5	2	0	2 -	⊦3	15	2	0	2	+6		
Peter Holland	C	3	1	0	1	0	1	0	0	0 ()	4	1	0	1	0		
J.F. Jacques	L	4	0	0	0	+1	2	0	0	0 -	⊦ 1	6	0	0	0	+2		
Mark Bell	C	3	0	0	0	0	2	0	0	0 ()	5	0	0	0	0		
Patrick Maroon	L	-	-	-	-	-	2	0	0	0 ()	2	0	0	0	0		
Mat Clark	D	1	0	0	0	0	1	0	0	0 -	-2	2	0	0	0	-2		
Ryan O'Marra	C	-	-	-	-	-	2	0	0	0 -	-1	2	0	0	0	-1		
		İ					l											
Jonas Hiller				G	P	W	L	ОТ	,	GA	1	4IN	SA	VES	SH	OTS	GAA	SV%
Jonas I IIIIei	Hom	ne Tota	ale	39		19	16	2		98		183	977		107		2.69	.909
		l Total		34		10	14	10		84		069	862		946		2.44	
		on Tot		73		29	30	12		182		253	183		202		2.57	
	Scase	JI 100	iais	70	,	2)	50	12		102	1	200	100		202	.1	2.57	.710
Dan Ellis				G	P	W	L	OT	•	GA		IIN		VES		OTS		SV%
		ne Tota		5		0	2	0		6		73	80		86		2.09	
		d Total		5		1	3	0		13		46	115		128		3.17	
	Seaso	on Tot	tals	10		1	5	0		19	4	19	195	5	214		2.72	.911
Jeff Deslauriers				G	P	W	L	ОТ	•	GA	N	4IN	SA	VES	SH	OTS	GAA	SV%
·	Hom	ne Tota	als	1		1	0	0		2	6	0	26		28		2.00	.929
	Road	d Total	ls	3		2	1	0		9	1	81	76		85		2.98	.894
	Seaso	on Tot	tals	4		3	1	0		11	2	41	102	2	113		2.74	.903
Iiro Tarkki				G!	p	W	L	ОТ	•	GA	ı.	4IN	C A	VES	ÇH	ОТС	GA A	SV%
IIIU IAIKKI	Hom	ne Tota	ale	1	L	1	0	0		3	4		3A 7	V LO	10	013	4.41	
		l Total		-		-	-	-		-	-		-		-		- -	-
		on Tot		1		1	0	0		3	4	1	7		10		4.41	700
	Jeas(<i>э</i> н 101	ıaıs	1		T	U	U		J	4	T	/		10		4.41	.700

ANAHEIM DUCKS 2011-12 STATISTICAL BREAKDOWN

Team Records

Overall record/streak:	34 - 36 - 12 / Lost 1
Home record/streak:	21 - 18 - 2 / Lost 1
Road record/streak:	13 - 18 - 10 / Lost 1
Last 5 Games:	1 - 3 - 1
Last 10 Games:	4 - 5 - 1
1-Goal Games:	17 - 8 - 12
2-Goal Games	9 - 18
3-Goal Games	8 - 10
Scoring first	22 - 9 - 7
Opponent scoring first	12 - 27 - 5
Leading after 1 period	16 - 4 - 3
Trailing after 1 period	5 - 22 - 2
Tied after 1 period	13 - 10 - 7
Leading after 2 periods	25 - 2 - 4
Trailing after 2 periods	2 - 30 - 2
Tied after 2 periods	7 - 4 - 6
OT Record - This Season:	5 - 12
OT Record - Franchise:	102 - 108 - 107
Shootout Record - This Season:	3 - 7
Shootout Record - Franchise:	34 - 44
Outshooting opponent:	16 - 20 - 6
Outshot by opponent:	18 - 15 - 6
Even shots:	0 - 1 - 0
vs. Northeast:	2 - 4 - 0
vs. Atlantic:	3 - 0 - 3
vs. Southeast:	3 - 2 - 1
vs. EASTERN CONFERENCE:	8 - 6 - 4
vs. Central:	6 - 11 - 3
vs. Pacific:	10 - 12 - 2
vs. Northwest:	10 - 7 - 3
vs. WESTERN CONFERENCE:	26 - 30 - 8

Month by Month Record

	W-L-OT	Point
October:	5-5-1	11
November:	2-8-3	7
December:	3-8-2	8
January:	9-2-1	19
February:	8-4-3	19
March:	6-7-1	13
April:	1-2-1	3
Totals:	34-36-12	80

Goals by Period

•	1	2	3	OT	T	Avg
Anaheim Ducks:	60	76	63	2	201	(2.5 avg.)
Opponents:	69	74	76	5	224	(2.7 avg.)

Shots by Period

	1	2	3	OT	T	Avg
Anaheim Ducks:	694	793	775	29	2291	(27.9 avg.)
Opponents:	781	815	732	39	2367	(28.9 avg.)

Power Play

G Att %

Overall: 45 271 16.6 (21st NHL) Home: 23 140 16.4 (19th NHL) Road: 22 131 16.8 (16th NHL)

5 SHORT HANDED GOALS ALLOWED (T-13th NHL)

Penalty Killing

G Att %

Overall: 51 283 82.0 (16th NHL) Home: 21 145 85.5 (6th NHL) Road: 30 138 78.3 (24th NHL)

4 SHORT HANDED GOALS SCORED (T-22nd NHL)

Penalties

GP Min Avg./Rank 82 980 12.0 (21st NHL)

Goal Situations

	For	Against
5 on 5:	142	157
5 on 4:	42	1
5 on 3:	2	0
4 on 4:	5	5
4 on 3:	0	0
3 on 3:	0	0
3 on 4:	0	1
3 on 5:	0	7
4 on 5:	4	43
Empty Net:	6	9
Penalty Shots:	0	_1
Total:	201	224

Individual Leaders

Points: T. SELANNE (66), C. PERRY (60), B. RYAN (57) C. PERRY (37), B. RYAN (31), T. SELANNE (26) Goals: R. GETZLÄF (46), T. SELÄNNE (40), S. KOIVÚ (27) **Assists:** C. PERRY (14), T. SELANNE (12), R. GETZLAF (4) PP Goals: SH Goals: B. RYAN (2), C. PERRY (1), D. SMITH-PELLY (1) **GW Goals:** C. PERRY (6), T. SELANNE (4), R. GETZLAF (4) 3+ **Goals**: C. PERRY(2),S. KOIVU(1),A. COGLIANO(1) PIM: C. PERRY (127), G. PARROS (85), R. GETZLAF (75) **Shots:** C. PERRY (277), T. SELANNE (210), B. RYAN (204)

+/-: S. BROOKBANK (+11),S. KOIVU (+7),L. VISNOVSKY (+7)

ANAHEIM DUCKS 2011-12 STATISTICAL BREAKDOWN

Shootout

Shooter	G/S	%	GDG
Niklas Hagman	1/1	100.0	1
Teemu Selanne	5/10	50.0	0
Bobby Ryan	2/5	40.0	1
Saku Koivu	1 / 4	25.0	1
Corey Perry	2/9	22.2	0
Ryan Getzlaf	1/5	20.0	0
Jason Blake	0/1	0.0	0
Cam Fowler	0/2	0.0	0

Goaltender Rec. G/S % Jonas Hiller 3 - 7 17/40 .575

Power Play

Player	G	\mathbf{A}	P
Teemu Selanne	12	16	28
Corey Perry	14	9	23
Ryan Getzlaf	4	19	23
Bobby Ryan	3	8	11
Cam Fowler	2	9	11
Lubomir Visnovsky	1	9	10
Saku Koivu	0	6	6
Francois Beauchemin	3	2	5
Andrew Cogliano	2	1	3
Jason Blake	2	1	3
Luca Sbisa	0	3	3
Devante Smith-Pelly	1	1	2
Niklas Hagman	1	0	1
Matt Beleskey	0	1	1
Nick Bonino	0	1	1

Short Handed

Player	G	Α	P
Bobby Ryan	2	0	2
Corey Perry	1	1	2
Devante Smith-Pelly	1	0	1
Toni Lydman	0	1	1
Francois Beauchemin	0	1	1
Sheldon Brookbank	0	1	1
Ryan Getzlaf	0	1	1



ANAHEIM DUCKS 2011-12 HIGHS AND LOWS

Goals by Period - Highs and Lows

Ducks

1st 2nd 3rd

High 4 (1/8/12 vs. CBJ) 4 (11/11/11 vs. VAN) 3 (1/10/12 vs. DAL)

Low 0, 39 times 0, 31 times 0, 36 times

Opponents

1st 2nd 3rd

High 3 (11/13/11 vs. MIN) 3 (10/23/11 vs. PHX) 4 (11/25/11 vs. CHI)

Low 0, 34 times 0, 31 times 0, 30 times

Shots by Period - Highs and Lows

Ducks

1st 2nd 3rd OT

High 21 (3/31/12 @ PHX) 20 (3/19/12 @ SJ) 20 (2/29/12 vs. SJ) 5 (2/23/12 @ CAR)

Low 2, three times (last, :4/5/12 @ EDM) 3 (11/23/11 @ PHX) 1 (4/3/12 @ VAN) 0, twice (last:3/12/12 @ COL)

Opponents

1st 2nd 3rd OT

High 18 (11/5/11 @ DET) 22 (3/5/12 vs. EDM) 23 (12/6/11 vs. LA) 8 (12/2/11 vs. PHI) Low 3, twice (last: 1/24/12 @ DAL) 2 (1/12/12 @ CGY) 0 (10/7/11 @ BUF) 0 (2/6/12 vs. CGY)

2011-12 Ducks Record by Days of the Week

Mon. 5-3-0 Tues. 4-2-3 Wed. 8-5-1 Thurs. 3-4-3 Fri. 5-5-4 Sat. 2-9-0 Sun. 7-9-0

Ducks Record This Season When:

Scoring four goals: Scoring five goals or more:	10-1-2 6-1-0	Allowing four goals: Allowing five goals or more:	0-11-1
Scoring three goals:	10-5-1	Allowing three goals:	4-9-2 1-12-2
Scoring two goals:	7-15-5	Allowing two goals:	16-3-4
Scoring one goal:	1-8-3	Allowing one goal:	9-1-3
Scoring no goals:	0-6-1	Allowing no goals:	4-0-0

Ducks Miscellaneous Records:

When scoring a PP goal:	18-12-7	When not scoring a PP goal:	16-24-5
Not allowing a PP goal:	19-15-8	Allowing a PP goal:	15-21-4
Winning 50% or more faceoffs:	11-14-5	Winning less than 50% of faceoffs:	23-22-7
Day Games (before 5 pm):	2-2-0	Night Games	32-34-12
First Game of back-to-back:	6-5-2	Second Game of back-to-back:	6-7-0

Breakdown of Ducks Results - 2011-12

	REC	COR	D		GOA	LS	POW	ER PL	ΑY	PENAI	TY KIL	LING
	W	L	OT	PTS	GF	GA	PPG	ATT	%	PPGA	TSH	%
Games 1-10:	5	4	1	11	20	24	6	42	14.3	6	43	86.0
Games 11-20:	1	6	3	5	20	34	6	37	16.2	5	42	88.1
Games 21-30:	3	6	1	7	30	35	7	30	23.3	10	48	79.2
Games 31-40	3	6	1	9	28	36	5	35	14.3	6	28	80.0
Games 41-50	7	2	1	15	31	18	6	26	23.1	3	26	88.5
Games 51-60	6	1	3	15	23	18	4	36	11.1	6	32	81.3
Games 61-70	4	5	1	9	18	25	5	31	16.1	10	31	67.7
Games 71-80	4	5	1	9	26	27	5	29	17.2	5	28	82.1
Games 81-82	1	1	0	2	5	7	1	6	16.7	0	4	100.0
Overall:	34	36	12	80	201*	224*	45	271	16.6	51	283	82.0

ANAHEIM DUCKS



2011 -1	12 TRANSACTIONS
Sept. 22, 2011	Assigned RW Rickard Rakell to Plymouth (OHL), G John Gibson to Kitchener (WHL), C Joseph
1 ,	Cramarossa to Mississauga (OHL) and G Igor Bobkov to Kingston (OHL).
Sept. 25, 2011	Assigned C Mark Bell, D Mathieu Carle, RW Matt Kennedy, D Jake Newton and C Rick Schofield to
1 ,	Syracuse (AHL). Assigned RW Emerson Etem to Medicine Hat (WHL).
Sept. 26, 2011	Assigned C Nick Bonino, D Mat Clark, LW Nicolas Deschamps, C Peter Holland, RW Kyle Palmieri,
•	RW Dan Sexton and D Sean Zimmerman to Syracuse (AHL).
Sept. 28, 2011	Assigned G Iiro Tarkki to Syracuse (AHL).
Sept. 29, 2011	Assigned LW J.F. Jacques to Syracuse (AHL).
Sept. 30, 2011	Assigned D Bryan Rodney to Syracuse (AHL).
Oct. 1, 2011	Assigned LW Patrick Maroon to Syracuse (AHL).
Oct. 8, 2011	Acquired D Kyle Cumiskey from Colorado in exchange for D Jake Newton and a seventh-round selection
	in the 2013 NHL Entry Draft.
Oct. 11, 2011	Assigned G Jeff Deslauriers and D Kyle Cumiskey to Syracuse (AHL).
Oct. 12, 2011	Signed RW Troy Bodie to a one-year contract.
Oct. 16, 2011	Recalled LW Patrick Maroon from Syracuse (AHL).
Oct. 18, 2011	Assigned LW Patrick Maroon and D Nate Guenin to Syracuse (AHL).
Oct. 23, 2011	Recalled LW J.F. Jacques from Syracuse (AHL).
Oct. 24, 2011	Recalled LW Patrick Maroon from Syracuse (AHL).
Oct. 26, 2011	Reassigned LW J.F. Jacques to Syracuse (AHL).
Oct. 27, 2011	Recalled LW J.F. Jacques from Syracuse (AHL).
Oct. 28, 2011	Reassigned LW Patrick Maroon and LW J.F. Jacques to Syracuse (AHL).
Oct. 29, 2011	Recalled LW J.F. Jacques from Syracuse (AHL).
Oct. 31, 2011	Recalled C Nick Bonino from Syracuse (AHL). Reassigned LW J.F. Jacques to Syracuse.
Nov. 5, 2011	Recalled C Peter Holland from Syracuse (AHL).
Nov. 10, 2011	Claimed C Ben Maxwell off waivers from Winnipeg.
Nov. 14, 2011	Claimed LW Niklas Hagman off waivers from Calgary.
Nov. 14, 2011	Reassigned C Peter Holland to Syracuse (AHL).
Nov. 15, 2011	Recalled LW J.F. Jacques and D Nate Guenin from Syracuse (AHL).
Nov. 16, 2011	Reassigned C Nick Bonino to Syracuse (AHL).
Nov. 18, 2011	Reassigned LW J.F. Jacques to Syracuse (AHL).
Nov. 27, 2011 Nov. 28, 2011	Recalled G Jeff Deslauriers from Syracuse (AHL).
•	Reassigned LW Brandon McMillan to Syracuse (AHL). Named Bruce Boudreau head coach and Brad Lauer assistant coach of the Anaheim Ducks.
Nov. 30, 2011	Relieved Head Coach Randy Carlyle , Assistant Coaches Dave Farrish and Mike Foligno , and Video
	Coordinator Joe Trotta of their duties.
Dec. 2, 2011	Named Bob Woods assistant coach and Joe Piscotty video coordinator of the Anaheim Ducks.
Dec. 3, 2011	Recalled LW J.F. Jacques from Syracuse (AHL).
Dec. 6, 2011	Recalled C Nick Bonino from Syracuse (AHL). Reassigned G Jeff Deslauriers to Syracuse.
Dec. 8, 2011	Loaned RW Devante Smith-Pelly to Hockey Canada for the 2012 IIHF World Junior Championship
Dec. 9, 2011	Recalled RW Kyle Palmieri and LW Brandon McMillan from Syracuse (AHL). Reassigned C Nick Bonino
Dec. 7, 2011	to Syracuse.
Dec. 11, 2011	Reassigned LW J.F. Jacques to Syracuse (AHL).
Dec. 12, 2011	Acquired C Rod Pelley , D Mark Fraser and a seventh-round selection in the 2013 NHL Entry Draft from
2011	New Jersey in exchange for D Kurtis Foster and G Timo Pielmeier .
Dec. 16, 2011	Recalled C Nick Bonino from Syracuse (AHL). Reassigned C Brandon McMillan to Syracuse.
Dec. 17, 2011	Reassigned Maxime Macenauer to Syracuse (AHL).
Dec. 19, 2011	Reassigned D Nate Guenin to Syracuse (AHL).
Dec. 26, 2011	Recalled LW J.F. Jacques from Syracuse (AHL).
Dec. 28, 2011	Reassigned D Mark Fraser to Syracuse (AHL) on a conditioning loan.
Dec. 30, 2011	Reassigned RW Kyle Palmieri to Syracuse (AHL).
Jan. 3, 2012	Reassigned LW J.F. Jacques to Syracuse (AHL). Acquired LW Luca Caputi from Toronto in exchange for
•	LW Nicolas Deschamps.
Jan. 8, 2012	Recalled G Iirro Tarkki, RW Kyle Palmieri and LF J.F. Jacques from Syracuse (AHL). Assigned

Recalled G Iirro Tarkki, RW Kyle Palmieri and LF J.F. Jacques from Syracuse (AHL). Assigned

RW **Andrew Gordon** to Syracuse. Recalled D **Kyle Cumiskey** from Syracuse (AHL).

72

Jan. 8, 2012

Jan. 9, 2012



ANAHEIM DUCKS 2011-12 TRANSACTIONS

Jan. 10, 2012	Recalled G Jeff Deslauriers from Syracuse (AHL). Reassigned LW J.F. Jacques to Syracuse. Assigned D
	Mark Fraser to Syracuse (AHL).
Jan. 17, 2012	Reassigned RW Kyle Palmieri and D Kyle Cumiskey to Syracuse (AHL).
Jan. 18, 2012	Recalled D Nate Guenin from Syracuse (AHL).
Jan. 20, 2012	Signed D Francois Beauchemin to a three-year contract extension through the 2014-15 NHL season.
Jan. 21, 2012	Recalled RW Kyle Palmieri from Syracuse (AHL).
Jan. 22, 2012	Reassigned RW Kyle Palmieri to Syracuse (AHL).
Jan. 25, 2012	Reassigned C Mark Bell and D Nate Guenin to Syracuse (AHL).
Jan. 30, 2012	Recalled C Mark Bell and D Nate Guenin from Syracuse (AHL).
Feb. 1, 2012	Recalled RW Kyle Palmieri from Syracuse (AHL).
Feb. 3, 2012	Reassigned RW Kyle Palmieri and C Mark Bell to Syracuse (AHL).
Feb. 5, 2012	Recalled G Iiro Tarkki from Syracuse (AHL). Reassigned G Jeff Deslauriers to Syracuse.
Feb. 11, 2012	Reassigned D Nate Guenin to Syracuse (AHL).
Feb. 13, 2012	Acquired C Riley Holzapfel from Winnipeg in exchange for C Maxime Macenauer.
Feb. 13, 2012	Recalled D Nate Guenin from Syracuse (AHL).
Feb. 14, 2012	Recalled G Jeff Deslauriers from Syracuse (AHL). Reassigned G Iiro Tarkki to Syracuse.
Feb. 16, 2012	Acquired C Ryan O'Marra from Edmonton in exchange for D Bryan Rodney.
Feb. 20, 2012	Recalled D Kyle Cumiskey from Syracuse (AHL). Reassigned D Nate Guenin to Syracuse.
Feb. 27, 2012	Reassigned D Kyle Cumiskey to Syracuse (AHL).
Feb. 27, 2012	Acquired D Sebastian Erixon from Vancouver in exchange for RW Andrew Gordon. Acquired RW Dale
	Mitchell from Toronto in exchange for D Mark Fraser.
Feb. 29, 2012	Recalled D Nate Guenin from Syracuse (AHL).
Mar. 9, 2012	Recalled C Ryan O'Marra from Syracuse (AHL).
Mar. 12, 2012	Recalled C Kyle Palmieri from Syracuse (AHL).
Mar. 14, 2012	Reassigned C Ryan O'Marra to Syracuse (AHL).
Mar. 26, 2012	Reassigned RW Kyle Palmieri to Syracuse (AHL).
Mar. 31, 2012	Recalled D Mat Clark from Syracuse (AHL).
Apr. 3, 2012	Signed C Chris Wagner to a three-year entry-level contract.
Apr. 4, 2012	Reassigned D Mat Clark to Syracuse (AHL).
Apr. 8, 2012	Reassigned G Jeff Deslauriers to Syracuse (AHL).
Apr. 11, 2012	Reassigned D Nate Guenin to Syracuse (AHL).

ANAHEIM DUCKS



		AND DESCRIPTION OF THE PERSON	A STATE OF THE PARTY.								The second secon	
#	Date	Team	W-L-OT	Record	GF-GA	Scorers	W Goal	PP	PK	SF-SA	W-L Gltdr.	Attend.
		@ BUF										13349
1	10/07/2011		L	00-01-00	1-4	34	23	0-5	2-4	30-25	30 / 1	
2	10/08/2011	NYR	W**	01-01-00	2-1	7	9	0-6	7-7	28-15	1/30	13800
3	10/14/2011	SJS	W	02-01-00	1-0	49	0	0-2	4-4	23-31	1/1	17243+
4	10/16/2011	STL	W	03-01-00	4-2	9,23,10p,9	10	1-4	4-4	23-30	1 / 41	14555
5	10/17/2011	@ SJS	W	04-01-00	3-2	8p,8,10	10	1-3	5-6	22-43	38 / 31	17562+
6	10/21/2011	DAL	L	04-02-00	1-3	10p	63	1-5	1-1	36-19	32 / 1	12919
7	10/23/2011	PHX	L	04-03-00	4-5	17,15,6,15	3	0-4	3-3	33-35	41 / 1	13240
8	10/25/2011	@ CHI	O**	04-03-01	2-3	15p,8	88	1-6	3-3	31-35	50 / 1	21247+
9	10/27/2011	@ MIN	W	05-03-01	3-2	10p,9,15p	15	2-6	3-5	16-25	1/32	15723
10	10/29/2011	@ NSH	Ĺ	05-04-01	0-3	100,0,100	27	0-1	5-6	20-29	35 / 1	16395
11	10/30/2011	@ CBJ	Ĺ	05-05-01	1-3	9	19	0-3	2-3	20-21	1/38	16022
12	11/01/2011	@ WSH	O*	05-05-01	1-3 4-5		19	1-1	3-3	15-40		18506+
						11,8,8,10p					29 / 1	
13	11/03/2011	@ NYR	O**	05-05-03	1-2	9	10	0-2	4-4	28-25	30 / 1	18200+
14	11/05/2011	@ DET	L	05-06-03	0-5		55	0-5	3-4	22-50	35 / 1	20066+
15	11/09/2011	NSH	L	05-07-03	2-4	77,23	10	0-5	3-3	33-32	35 / 1	13529
16	11/11/2011	VAN	W	06-07-03	4-3	11,7p,10p,74	0	2-5	4-5	21-41	1/1	17339+
17	11/13/2011	MIN	L	06-08-03	2-3	4,4	46	0-3	4-4	34-26	32 / 1	13803
18	11/16/2011	@ LAK	O**	06-08-04	1-2	8p	14	1-4	5-6	24-37	32 / 1	18118+
19	11/17/2011	LAK	L	06-09-04	3-5	7,10p,7	11	1-4	3-4	38-36	32 / 38	15412
20	11/20/2011	DET	L	06-10-04	2-4	11,8p	23	1-5	6-6	34-30	35 / 1	17229+
21	11/23/2011	@ PHX	Ĺ	06-11-04	2-4	11,10	17	0-2	7-8	21-29	41 / 1	9124
22	11/25/2011	CHI	Ĺ	06-11-04	5-6	9,7,8p,9,10	19	1-3	5-7	28-42	50 / 38	17174+
23	11/27/2011	TOR	L	06-13-04	2-5	23p,10	46	1-2	3-4	28-28	50 / 1	13685
24	11/30/2011	MTL	W	07-13-04	4-1	15,77p,10p,12	77	2-7	7-7	27-20	1/30	13237
25	12/02/2011	PHI	O*	07-13-05	3-4	7p,8,41	28	1-3	6-9	22-47	30 / 1	15975
26	12/04/2011	MIN	L	07-14-05	3-5	15p,11,4	25	1-3	2-3	27-36	37 / 1	14002
27	12/06/2011	LAK	W	08-14-05	3-2	9,10,9	9	0-2	2-2	27-39	1 / 32	14419
28	12/08/2011	@ STL	L	08-15-05	2-4	9,77	74	0-2	1-1	23-24	41 / 1	18596
29	12/10/2011	@ NSH	L	08-16-05	2-3	41,23	22	0-2	3-4	17-28	35 / 38	17113+
30	12/14/2011	PHX	W	09-16-05	4-1	14,12p,12,51	12	1-4	2-3	28-20	1 / 41	13428
31	12/16/2011	@ CHI	L	09-17-05	1-4	8	81	0-3	2-3	25-24	30 / 1	21528+
32	12/17/2011	@ WPG	Ĺ	09-18-05	3-5	12,10,10p	16	1-4	1-2	36-31	50 / 38	15004+
33	12/19/2011	@ DAL	Ĺ	09-19-05	3-5		73	2-3	3-5	28-33	31 / 1	13720
			O**			8p,17p,63						
34	12/22/2011	@ LAK		09-19-06	2-3	12,17	23	0-3	4-4	22-34	32 / 1	18118+
35	12/26/2011	@ SJS	W	10-19-06	3-2	5,9,7	7	0-2	2-2	23-38	1/31	17562+
36	12/29/2011	VAN	L	10-20-06	2-5	9,63	21	0-6	1-1	32-31	35 / 1	17544+
37	12/31/2011	COL	L	10-21-06	2-4	17,9	17	0-2	1-2	20-26	35 / 1	15119
38	01/04/2012	SJS	L	10-22-06	1-3	10	78	0-4	4-4	27-36	31 / 1	14596
39	01/06/2012	NYI	W	11-22-06	4-2	9,9s,15,8	15	0-2	3-3	20-21	1 / 20	13892
40	01/08/2012	CBJ	W	12-22-06	7-4	7,10,8p,11,10p,8,10	10	2-5	2-3	27-18	0 / 30	13053
41	01/10/2012	DAL	W	13-22-06	5-2	11,5,11,39,11	11	0-3	3-3	26-28	43 / 32	12152
42	01/12/2012	@ CGY	O*	13-22-07	0-1		19	0-1	2-2	23-19	34 / 1	19289+
43	01/13/2012	@ EDM	W	14-22-07	5-0	33,8p,9,10,10p	33	2-3	2-2	28-33	1/35	16839+
44	01/15/2012	@ VAN	W	15-22-07	4-2	63,9,33,33p	33	1-3	2-3	34-23	1/1	18890+
45	01/18/2012	PHX	W	16-22-07	6-2	12,23p,23,33,39,10s	23	1-1	4-4	21-27	1/41	12281
46	01/21/2012	OTT	W	17-22-07	2-1	10,17	17	0-3	2-2	29-32	1 / 41	15500
47	01/22/2012	COL	W	18-22-07	3-2	9s,15p,9	9	1-3	3-4	18-45	1 / 35	14004
48	01/24/2012	@ DAL	Ĺ	18-23-07	0-1	35,15P,3	33	0-2	0-0	27-16	32 / 1	12141
		@ PHX	W		4-1	7779	7	1-3	3-3			
49	01/31/2012			19-23-07		7,7,7,8p				30-26	1 / 41	10579
50	02/01/2012	DAL	L	19-24-07	2-6	39,5	14	0-4	2-3	35-26	32 / 1	12701
51	02/03/2012	CBJ	O*	19-24-08	2-3	8,8p	16	1-5	3-4	35-21	30 / 1	13358
52	02/06/2012	CGY	W**	20-24-08	3-2	9,39	12	0-5	3-4	33-26	1 / 34	12096
53	02/08/2012	CAR	W*	21-24-08	3-2	63,11,10	10	0-1	2-2	34-33	1/30	12675
54	02/10/2012	@ DET	O**	21-24-09	1-2	16	44	0-7	6-6	30-24	31 / 1	20066+
55	02/12/2012	@ CBJ	W	22-24-09	5-3	10,10p,33,9p,10p	9	3-4	3-5	35-27	1/1	14033
56	02/14/2012	@ MIN	W	23-24-09	2-1	12,10	10	0-4	2-3	25-18	1 / 37	17552
57	02/15/2012	@ PIT	W	24-24-09	2-1	10,8	8	0-3	1-1	29-26	1 / 29	18482+
58	02/17/2012	@ NJD	O**	24-24-10	2-3	10,21	26	0-3	1-1	38-27	30 / 1	15312
59	02/19/2012	@ FLA	W	25-24-10	2-0	8,12	8	0-2	4-4	27-31	1/60	15945
60	02/21/2012	@ TBL	L	25-25-10	2-3	11,9	16	0-2	1-2	30-16	32 / 1	18309
61	02/23/2012	@ CAR	W**	26-25-10	3-2	5,10p	11	1-5	1-2	37-32	1/35	16564
62	02/26/2012	CHI	W	27-25-10	3-1	7,21,8p	21	1-3	2-3	38-19	1/30	17601+
63	02/27/2012	@ COL	Ĺ	27-26-10	1-4	9p	37	1-3	1-1	28-23	1/1	15133
64	02/29/2012	BUF	L	27-27-10	0-2	ЭР	9	0-2	4-5	43-24	30 / 1	14972
			W	28-27-10		0.10.15		0-2	4-5	38-29	1/37	
65	03/02/2012	CGY			3-2	9,10,15	15					16431
66	03/03/2012	@ LAK	L	28-28-10	2-4	21,77	77	0-4	2-4	31-20	32 / 1	18301+
67	03/05/2012	EDM	W	29-28-10	4-2	33p,9,10,10	10	1-2	0-1	30-36	1 / 35	13596
68	03/08/2012	@ STL	L	29-29-10	1-3	10	21	0-3	2-4	25-27	41 / 1	19150+
69	03/10/2012	@ DAL	L	29-30-10	0-2		10	0-4	4-5	21-23	32 / 1	18228
70	03/12/2012	@ COL	O*	29-30-11	2-3	23,8p	92	1-1	1-1	40-33	1/1	15045
71	03/14/2012	DET	W	30-30-11	4-0	8,51,9,51	8	0-2	3-3	24-23	1/31	16331
72	03/16/2012	LAK	L	30-31-11	2-4	4p,5	14	1-3	3-3	20-43	32 / 1	17367+
73	03/18/2012	NSH	L	30-32-11	1-3	77s	12	0-1	3-4	31-27	39 / 1	14978
74	03/19/2012	@ SJS	W	31-32-11	5-3	9,23p,10,34,51	34	1-2	2-3	40-30	43 / 31	17562+
75	03/21/2012	STL	W	32-32-11	4-3	4p,63,77,33	33	1-4	2-2	22-38	1 / 41	14494
76	03/25/2012	BOS	L	32-33-11	2-3	8p,17	12	1-3	2-2	27-25	1/1	17395+
77	03/28/2012	SJS	W	33-33-11	3-1	9,8,10	8	0-0	1-1	27-29	1/31	14780
78	03/31/2012	@ PHX	L	33-34-11	0-4		23	0-6	1-4	44-29	41 / 43	15856
79	04/01/2012	EDM	L	33-35-11	1-2	8	56	0-5	1-1	33-15	40 / 1	17266+
80	04/03/2012	@ VAN	O**	33-35-12	4-5	15,10p,14,77	23	1-3	5-5	24-39	35 / 1	18890+
81	04/05/2012	@ EDM	W*	34-35-12	3-2	7,9,15	15	0-1	1-1	17-26	43 / 40	16839+
82	04/07/2012	@ CGY	Ĺ	34-36-12	2-5	9p,9	33	1-5	3-3	25-23	35 / 1	19289+
		•				**		-	-	-	•	



ANAHEIM DUCKS 2011-12 HOME GAME-BY-GAME

Date	Team	W-L-OT	Record	GF-GA	Scorers	W Goal	PP	PK	SF-SA	W-L Gltdr.	Attend.
10/08/2011	NYR	W**	01-01-00	2-1	7	9	0-6	7-7	28-15	1/30	13800
10/14/2011	SJS	W	02-01-00	1-0	49	0	0-2	4-4	23-31	1/1	17243+
10/16/2011	STL	W	03-01-00	4-2	9,23,10p,9	10	1-4	4-4	23-30	1 / 41	14555
10/21/2011	DAL	L	04-02-00	1-3	10p	63	1-5	1-1	36-19	32 / 1	12919
10/23/2011	PHX	L	04-03-00	4-5	17,15,6,15	3	0-4	3-3	33-35	41 / 1	13240
11/09/2011	NSH	L	05-07-03	2-4	77,23	10	0-5	3-3	33-32	35 / 1	13529
11/11/2011	VAN	W	06-07-03	4-3	11,7p,10p,74	0	2-5	4-5	21-41	1/1	17339+
11/13/2011	MIN	L	06-08-03	2-3	4,4	46	0-3	4-4	34-26	32 / 1	13803
11/17/2011	LAK	L	06-09-04	3-5	7,10p,7	11	1-4	3-4	38-36	32 / 38	15412
11/20/2011	DET	L	06-10-04	2-4	11,8p	23	1-5	6-6	34-30	35 / 1	17229+
11/25/2011	CHI	L	06-12-04	5-6	9,7,8p,9,10	19	1-3	5-7	28-42	50 / 38	17174+
11/27/2011	TOR	L	06-13-04	2-5	23p,10	46	1-2	3-4	28-28	50 / 1	13685
11/30/2011	MTL	W	07-13-04	4-1	15,77p,10p,12	77	2-7	7-7	27-20	1/30	13237
12/02/2011	PHI	O*	07-13-05	3-4	7p,8,41	28	1-3	6-9	22-47	30 / 1	15975
12/04/2011	MIN	L	07-14-05	3-5	15p,11,4	25	1-3	2-3	27-36	37 / 1	14002
12/06/2011	LAK	W	08-14-05	3-2	9,10,9	9	0-2		27-39	1 / 32	14419
12/14/2011	PHX	W	09-16-05	4-1	14,12p,12,51	12	1-4	2-3	28-20	1 / 41	13428
12/29/2011	VAN	L	10-20-06	2-5	9,63	21	0-6	1-1	32-31	35 / 1	17544+
12/31/2011	COL	L	10-21-06	2-4	17,9	17	0-2	1-2	20-26	35 / 1	15119
01/04/2012	SJS	L	10-22-06	1-3	10	78	0-4	4-4	27-36	31 / 1	14596
01/06/2012	NYI	W	11-22-06	4-2	9,9s,15,8	15	0-2	3-3	20-21	1 / 20	13892
01/08/2012	CBJ	W	12-22-06	7-4	7,10,8p,11,10p,8,10	10	2-5	2-3	27-18	0/30	13053
01/10/2012	DAL	W	13-22-06	5-2	11,5,11,39,11	11	0-3	3-3	26-28	43 / 32	12152
01/18/2012	PHX	W	16-22-07	6-2	12,23p,23,33,39,10s	23	1-1	4-4	21-27	1 / 41	12281
01/21/2012	OTT	W	17-22-07	2-1	10,17	17	0-3	2-2	29-32	1 / 41	15500
01/22/2012	COL	W	18-22-07	3-2	9s,15p,9	9	1-3	3-4	18-45	1 / 35	14004
02/01/2012	DAL	L	19-24-07	2-6	39,5	14	0-4	2-3	35-26	32 / 1	12701
02/03/2012	CBJ	O*	19-24-08	2-3	8,8p	16	1-5	3-4	35-21	30 / 1	13358
02/06/2012	CGY	W**	20-24-08	3-2	9,39	12	0-5	3-4	33-26	1/34	12096
02/08/2012	CAR	W*	21-24-08	3-2	63,11,10	10	0-1	2-2	34-33	1/30	12675
02/26/2012	CHI	W	27-25-10	3-1	7,21,8p	21	1-3	2-3	38-19	1/30	17601+
02/29/2012	BUF	L	27-27-10	0-2		9	0-2		43-24	30 / 1	14972
03/02/2012	CGY	W	28-27-10	3-2	9,10,15	15	0-4	4-5	38-29	1 / 37	16431
03/05/2012	EDM	W	29-28-10	4-2	33p,9,10,10	10	1-2	0-1	30-36	1 / 35	13596
03/14/2012	DET	W	30-30-11	4-0	8,51,9,51	8	0-2	3-3	24-23	1/31	16331
03/16/2012	LAK	L	30-31-11	2-4	4p,5	14	1-3	3-3	20-43	32 / 1	17367+
03/18/2012	NSH	L	30-32-11	1-3	77s	12	0-1	3-4	31-27	39 / 1	14978
03/21/2012	STL	W	32-32-11	4-3	4p,63,77,33	33	1-4	2-2	22-38	1 / 41	14494
03/25/2012	BOS	L	32-33-11	2-3	8p,17	12	1-3	2-2	27-25	1/1	17395+
03/28/2012	SJS	W	33-33-11	3-1	9,8,10	8	0-0	1-1	27-29	1/31	14780
04/01/2012	EDM	L	33-35-11	1-2	8	56	0-5	1-1	33-15	40 / 1	17266+

(* = Overtime, ** = Shootout, + = Sellout)

2011-12 Home Highs:

Longest Home Winning Streak: 6 games Jan. 6-22 Longest Home Standings Points Streak: 6 games Jan. 6-22 Longest Home Losing Streak: 5 games Nov. 13-27 Most Goals For: 7 goals Jan. 8 vs. CBJ (7-4)

Most Goals Against: 6 goals Two times, last: Feb. 1 vs. DAL (2-6)

Largest Margin of Victory: 4 goals Two times, last: Mar. 14 vs. DET (4-0)
Largest Margin of Defeat: 4 goals Two times, last: Feb. 1 vs. DAL

Longest Home Shutout Sequence: 92:58 Oct. 8-14

Longest Home Goal-Scoring Streak: 3 games Corey Perry, Nov. 25-30 (3-3=6); Teemu Selanne, Mar. 25-Apr. 1 (3-0=3) Longest Home Point Scoring Streak: 5 games Corey Perry, twice: Oct. 16-Nov. 11 (3-2=5), Nov. 17-30 (4-4=8);

Ryan Getzlaf, Nov. 17-30 (1-7=8); Teemu Selanne, Dec. 2-29 (1-6=7);

Niklas Hagman, Jan. 6-21 (1-4=5)

ANAHEIM DUCKS 2011-12 ROAD GAME-BY-GAME

Date	Team	W-L-OT	Record	GF-GA	Scorers	W Goa	al PP	PK	SF-SA	W-L Gltdr.	Attend.
10/07/2011	@ BUF	L	00-01-00	1-4	34	23	0-5	2-4	30-25	30 / 1	13349
10/17/2011	@ SJS	W	04-01-00	3-2	8p,8,10	10	1-3	5-6	22-43	38 / 31	17562+
10/25/2011	@ CHI	O**	04-03-01	2-3	15p,8	88	1-6	3-3	31-35	50 / 1	21247+
10/27/2011	@ MIN	W	05-03-01	3-2	10p,9,15p	15	2-6	3-5	16-25	1 / 32	15723
10/29/2011	@ NSH	L	05-04-01	0-3		27	0-1	5-6	20-29	35 / 1	16395
10/30/2011	@ CBJ	L	05-05-01	1-3	9	19	0-3	2-3	20-21	1/38	16022
11/01/2011	@ WSH	O*	05-05-02	4-5	11,8,8,10p	19	1-1	3-3	15-40	29 / 1	18506+
11/03/2011	@ NYR	O**	05-05-03	1-2	9	10	0-2	4-4	28-25	30 / 1	18200+
11/05/2011	@ DET	L	05-06-03	0-5		55	0-5	3-4	22-50	35 / 1	20066+
11/16/2011	@ LAK	O**	06-08-04	1-2	8p	14	1-4	5-6	24-37	32 / 1	18118+
11/23/2011	@ PHX	L	06-11-04	2-4	11,10	17	0-2	7-8	21-29	41 / 1	9124
12/08/2011	@ STL	L	08-15-05	2-4	9,77	74	0-2	1-1	23-24	41 / 1	18596
12/10/2011	@ NSH	L	08-16-05	2-3	41,23	22	0-2	3-4	17-28	35 / 38	17113+
12/16/2011	@ CHI	L	09-17-05	1-4	8	81	0-3	2-3	25-24	30 / 1	21528+
12/17/2011	@ WPG	L	09-18-05	3-5	12,10,10p	16	1-4	1-2	36-31	50 / 38	15004+
12/19/2011	@ DAL	L	09-19-05	3-5	8p,17p,63	73	2-3	3-5	28-33	31 / 1	13720
12/22/2011	@ LAK	O**	09-19-06	2-3	12,17	23	0-3	4-4	22-34	32 / 1	18118+
12/26/2011	@ SJS	W	10-19-06	3-2	5,9,7	7	0-2	2-2	23-38	1/31	17562+
01/12/2012	@ CGY	O*	13-22-07	0-1		19	0-1	2-2	23-19	34 / 1	19289+
01/13/2012	@ EDM	W	14-22-07	5-0	33,8p,9,10,10p	33	2-3	2-2	28-33	1 / 35	16839+
01/15/2012	@ VAN	W	15-22-07	4-2	63,9,33,33p	33	1-3	2-3	34-23	1/1	18890+
01/24/2012	@ DAL	L	18-23-07	0-1	_	33	0-2	0-0	27-16	32 / 1	12141
01/31/2012	@ PHX	W	19-23-07	4-1	7,7,7,8p	7	1-3	3-3	30-26	1 / 41	10579
02/10/2012	@ DET	O**	21-24-09	1-2	16	44	0-7	6-6	30-24	31 / 1	20066+
02/12/2012	@ CBJ	W	22-24-09	5-3	10,10p,33,9p,10p	9	3-4	3-5	35-27	1 / 1	14033
02/14/2012	@ MIN	W	23-24-09	2-1	12,10	10	0-4	2-3	25-18	1/37	17552
02/15/2012	@ PIT	W	24-24-09	2-1	10,8	8	0-3	1-1	29-26	1 / 29	18482+
02/17/2012	@ NJD	O**	24-24-10	2-3	10,21	26	0-3	1-1	38-27	30 / 1	15312
02/19/2012	@ FLA	W	25-24-10	2-0	8,12	8	0-2	4-4	27-31	1 / 60	15945
02/21/2012	@ TBL	L	25-25-10	2-3	11,9	16	0-2	1-2	30-16	32 / 1	18309
02/23/2012	@ CAR	W**	26-25-10	3-2	5,10p	11	1-5	1-2	37-32	1 / 35	16564
02/27/2012	@ COL	L	27-26-10	1-4	9p	37	1-3	1-1	28-23	1 / 1	15133
03/03/2012	@ LAK	L	28-28-10	2-4	21,77	77	0-4	2-4	31-20	32 / 1	18301+
03/08/2012	@ STL	L	29-29-10	1-3	10	21	0-3	2-4	25-27	41 / 1	19150+
03/10/2012	@ DAL	L	29-30-10	0-2		10	0-4	4-5	21-23	32 / 1	18228
03/12/2012	@ COL	O*	29-30-11	2-3	23,8p	92	1-1	1-1	40-33	1/1	15045
03/19/2012	@ SJS	W	31-32-11	5-3	9,23p,10,34,51	34	1-2	2-3	40-30	43 / 31	17562+
03/31/2012	@ PHX	L	33-34-11	0-4		23	0-6	1-4	44-29	41 / 43	15856
04/03/2012	@ VAN	O**	33-35-12	4-5	15,10p,14,77	23	1-3	5-5	24-39	35 / 1	18890+
04/05/2012	@ EDM	W*	34-35-12	3-2	7,9,15	15	0-1	1-1	17-26	43 / 40	16839+
04/07/2012	@ CGY	L	34-36-12	2-5	9p,9	33	1-5	3-3	25-23	35 / 1	19289+

(* = Overtime, ** = Shootout, + = Sellout)

2011-12 Road Highs:

Longest Road Winning Streak: 3 games Feb. 12-15

Longest Road Standings Points Streak: 7 games Jan. 31-Feb. 17 (5-0-2) Longest Road Losing Streak: 6 games Nov. 23-Dec. 19

Most Goals For: 5 goals Three times, last: Mar. 19 @ SJ (5-3)

Most Goals Against:5 goalsDec. 19 @ DAL (3-5)Largest Margin of Victory:5 goalsJan. 13 @ EDM (5-0)Largest Margin of Defeat:5 goalsNov. 5 @ DET (0-5)Longest Road Shutout Sequence:94:32 minutesFeb. 17-21

Longest Road Goal-Scoring Streak: 4 games Corey Perry, Feb. 12-17 (6-0=6) Longest Road Point-Scoring Streak: 5 games Corey Perry, Feb. 12-19 (6-1=7)



ANAHEIM DUCKS 2011-12 GAMERECAPS

OCTOBER 7, 2011 - ANAHEIM 1 @ BUFFALO 4 (Helsinki, Finland)

The Ducks kicked off their 2011-12 campaign with a 4-1 loss at Hartwall Areena in Helsinki as part of the 2011 Compuware NHL Premiere...Thomas Vanek and Ville Leino each scored first-period goals that would eventually decide the contest...Nate Guenin rallied the Ducks back from the 2-0 deficit, scoring his first career NHL goal at 4:32 of the second period...rookie center Maxime Macenauer recorded his first career point in his NHL debut, assisting on Guenin's tally early in the second frame...Jonas Hiller stopped 26-of-30 shots in the loss...Devante Smith-Pelly also made his NHL debut for the Ducks while Andrew Cogliano, Andrew Gordon and Guenin all made their debuts in a Ducks sweater...the Ducks did not allow a single shot by the Sabres in the third period, matching a club record for a single period (also Apr. 1, 2000 at LA, first period) and establishing a club record for the third period.

PP: 0-5 **PK:** 2-4 **SF:** 30 **SA:** 25 **TOI:** Perry (26:20)

Three Stars: 1. Vanek 2. Pominville 3. Miller

OCTOBER 8, 2011 - ANAHEIM 2 vs. NY RANGERS 1 SO (Stockholm, Sweden)

The Ducks captured their first win of the season with a 2-1 shootout victory over the New York Rangers at Ericsson Globe Arena in Stockholm, Sweden...Bobby Ryan scored the lone goal in the shootout, making a winner out of Jonas Hiller, who picked up his first victory since Feb. 13, 2011 at Edmonton...Hiller stopped 14-of-15 shots in the win, which evened Anaheim's record in the 2011 Compuware NHL Premiere at 1-1-0...Andrew Cogliano scored his first goal as a Duck at 9:26 of the first period, assisted by Andrew Gordon and Devante Smith-Pelly (first career NHL point)...the lead held up until 17:45 of the third period when Brad Richards scored to force overtime and the eventual shootout.

PP: 0-6 **PK:** 0-7 **SF:** 28 **SA:** 15 **TOI:** Fowler (28:38) **Three Stars:** 1. Hiller 2. Ryan 3. Lundqvist

OCTOBER 14, 2011 - ANAHEIM 1 vs. SAN JOSE 0

The Ducks shut out the San Jose Sharks, 1-0, to improve their record in home openers to 10-8-0 all-time and 4-2-0 in the last six... Jonas Hiller stopped all 31 shots faced for his 12th career NHL shutout and his first since Feb. 13, 2011 at Edmonton... Maxime Macenauer scored his first career NHL goal at 13:59 of the first period, with assists from George Parros and Brandon McMillan... Toni Lydman made his season debut (shoulder) while Sheldon Brookbank and Lubomir Visnovsky appeared in their 200th NHL game and 100th contest as a Duck, respectively... a standing room-only crowd of 17,243 saw Anaheim's third shutout win in a home opener all-time - the first since a 3-0 victory on Oct. 8, 1999 vs. Dallas.

PP: 0-2 PK: 0-4 SF: 23 SA: 31 TOI: Beauchemin (26:32) Three Stars: 1. Hiller 2. Beauchemin 3. Macenauer

OCTOBER 16, 2011 - ANAHEIM 4 vs. ST. LOUIS 2

The Ducks extended their win streak to three games as the club scored three goals in the third period to secure a 4-2 win over St. Louis on "Corey Perry Night" at Honda Center...Bobby Ryan put three points on the board (2-1=3) for the 20th multi-goal game of his career...Perry scored his first goal of the season, the eventual game-winner...Francois Beauchemin (1-1=2), Luca Sbisa (0-2=2) and Ryan Getzlaf (0-2=2) all had multi-point nights...in addition, Sheldon Brookbank put his first point on the board (assist) since Jan. 27, 2010 at WSH...Teemu Selanne also recorded a single assist...Jonas Hiller won his third straight decision, stopping 28-of-30 shots.

PP: 1-4 **PK:** 0-4 **SF:** 23 **SA:** 30 **TOI:** Visnovsky (24:41) **Three Stars:** 1. Ryan 2. Perry 3. Visnovsky

OCTOBER 17, 2011 - ANAHEIM 3 @ SAN JOSE 2

Anaheim pushed its season high winning streak to four games with a 3-2 victory over the San Jose Sharks at HP Pavilion... the win improved the club's record to 4-1-0, matching the best start by points in franchise history and marking the first time the team earned wins in four of the first five games...the Ducks were led to victory by **Teemu Selanne**, who recorded his 127th career multiple-goal game (2-0=2)...Selanne's first goal at 9:42 of the opening period came on the power play, moving him into a tie with Brendan Shanahan for fifth on the all-time PPG list with 237...reigning Hart Trophy winner **Corey Perry** also scored for Anaheim, collecting his second game-winner in as many nights...**Saku Koivu** assisted on both Selanne goals while **Brandon McMillan** and **Lubomir Visnovsky** and **Toni Lydman** earned single assists...making his first appearance of the season, **Dan Ellis** stopped 41-of-43 shots for the victory.

PP: 1-3 PK: 1-6 SF: 22 SA: 43 TOI: Beauchemin (24:23) Three Stars: 1. Ellis 2. Selanne 3. Vlasic

OCTOBER 21, 2011 - ANAHEIM 1 vs. DALLAS 3

The Ducks gave up two goals within the first eight minutes of the game and were unable to rally back, falling to the Stars 3-1...the club had its four-game winning streak snapped...Loui Eriksson scored for Dallas just 13 seconds into the first period and Mike Ribeiro added a second at 7:40 of the first...with one second remaining in the second period, **Corey Perry** scored a power play goal for the Ducks...**Cam Fowler** and **Lubomir Visnovsky** provided the helpers...Eriksson scored his second of the night just 1:42 into the third to make the final score 3-1...the game marked the second this season in which the Ducks allowed 20-or-fewer shots to the opposing team (15, NYR)...**Jonas Hiller** recorded the loss, stopping 16-of-19 shots and snapping a personal three-game winning streak...the game served as the 100th of **Matt Beleskey**'s NHL career.

PP: 1-5 PK: 0-1 SF: 36 SA: 19 TOI: Visnovsky (28:02) Three Stars: 1. Eriksson 2. Perry 3. Lehtonen

ANAHEIM DUCKS 2011-12 GAME RECAPS



OCTOBER 23, 2011 - ANAHEIM 4 vs. PHOENIX 5

The Ducks gave up the first goal for the second consecutive game in a 5-4 defeat to the Coyotes...the club also allowed four straight Phoenix goals from 14:44 of the first to 7:56 of the second...all three Ducks scorers picked up their first markers of the season: **Lubomir Visnovsky** at 8:21 of the first and **Ryan Getzlaf** at both 14:02 of the first and 18:52 of the third...the game marked 13th multi-goal game of Getzlaf's career...in addition, **Kurtis Foster** scored his first of the season at 13:31 of the second period in his Ducks debut...**Cam Fowler**, **Luca Sbisa**, **Teemu Selanne**, **Corey Perry**, Visnovsky (1-1=2 on the night) and **Francois Beauchemin** each earned single assists in the contest...in addition, **Saku Koivu** provided an assist on Foster's goal, accounting for his 100th point as an Anaheim Duck...**Jonas Hiller** stopped 14-of-19 shots before **Dan Ellis** came on in relief, stopping all 16 shots he faced.

PP: 0-3 **PK:** 0-4 **SF:** 33 **SA:** 35 **TOI:** Fowler (26:18) **Three Stars:** 1. Hanzal 2. Smith 3. Getzlaf

OCTOBER 25, 2011 - ANAHEIM 2 @ CHICAGO 3 (SO)

The Ducks opened a seven-game road trip with a 3-2 shootout loss to the Chicago Blackhawks at the United Center... **Teemu Selanne** scored his 640th career NHL goal to move into a tie with Dave Andreychuk for 13th on the all-time goal scoring list...Selanne also added an assist on center **Ryan Getzlaf**'s goal, giving Teemu his second multi-point game of the season and the 349th of his NHL career...Getzlaf's game-opening tally at 58 seconds of the second period marked his third goal in two games...**Andrew Cogliano** and **Corey Perry** drew single assists while **Jonas Hiller** turned away 33-of-35 shots in the loss...Head Coach Randy Carlyle recorded his 500th career game behind the bench for Anaheim.

PP: 1-6 **PK:** 0-3 **SF:** 31 **SA:** 35 **TOI:** Visnovsky (31:03) **Three Stars:** 1. Kane 2. Selanne 3. Hossa

OCTOBER 27, 2011 - ANAHEIM 3 @ MINNESOTA 2

The Ducks continued their seven-game road trip with a 3-2 win over the Minnesota Wild at Xcel Energy Center...**Teemu Selanne** recorded assists on all three Anaheim goals, moving him into a tie with Mats Sundin for 26th on the all-time points list (1,349)...Selanne recorded his third multi-point game of the season and 350th of his NHL career...**Ryan Getzlaf** scored the game-winner on the power play at 3:58 of the third period, marking his fourth goal in his last three games... Getzlaf assisted on a first-period PPG by **Corey Perry**, who extended his point streak to six games (4-3=7)...Perry also assisted on Getzlaf's decisive tally...**Bobby Ryan** scored his third goal of the season midway through the second period...**Toni Lydman** picked up an assist on the Ryan goal...**Jonas Hiller** stopped 23-of-25 shots in the victory. **PP:** 2-6 **PK:** 2-5 **SF:** 16 **SA:** 25 **TOI:** Fowler (24:57) **Three Stars:** 1. Selanne 2. Scandella 3. Bouchard

OCTOBER 29, 2011 - ANAHEIM 0 @ NASHVILLE 3

Making their first appearance in Nashville since Game 6 of the 2011 Western Conference Quarterfinal Series, the Ducks suffered their first shutout loss of the season in a 3-0 setback to the Predators at Bridgestone Arena...**Jonas Hiller** stopped 26-of-29 shots in the setback, including 16 shots faced in the first period...Nashville opened the scoring 14 seconds into the game, tied for the third fastest goal scored by an Anaheim opponent in franchise history...the Predators received goals from Patric Hornqvist, Shea Weber and Martin Erat while Nashville Pekka Rinne turned away all 20 shots for the shutout win.

PP: 0-1 **PK:** 1-6 **SF:** 20 **SA:** 29 **TOI:** Beauchemin (25:07) **Three Stars:** 1. Rinne 2. Weber 3. Hornqvist

OCTOBER 30, 2011 - ANAHEIM 1 @ COLUMBUS 3

The Ducks fell behind early in the second straight game, surrendering a goal just 2:23 into the first period...while **Bobby Ryan** tied the game at 8:24 of the first, Columbus scored two more goals in the second period to make the final score, 3-1... **Teemu Selanne** and **Toni Lydman** notched assists on Ryan's goal...**Dan Ellis** made his third appearance of the season (1-1-0 record thus far), stopping 18-of-21 shots in the loss.

PP: 0-3 **PK:** 1-3 **SF:** 20 **SA:** 21 **TOI:** Fowler (26:38) **Three Stars:** 1. Mason 2. Wisniewski 3. Tyutin

NOVEMBER 1, 2011 - ANAHEIM 4 @ WASHINGTON 5 (OT)

The Ducks were unable to hang on to 3-0 and 4-2 leads, eventually falling 5-4 in overtime to the Washington Capitals at Verizon Center...**Teemu Selanne** scored 2-2=4 points, becoming the oldest player (41 yrs, 121 days) to score four points in an NHL game since Tim Horton (Jan. 15, 1972)...**Saku Koivu** notched his first goal of the season and recorded 1-1=2 points...**Corey Perry** scored a power play goal at 9:13 of the third, giving the Ducks a 4-2 lead...**Cam Fowler** recorded his first career three-point game (0-3=3) while **Francois Beauchemin** and **Toni Lydman** recorded single assists...**Jonas Hiller** stopped 35-of-40 shots, picking up the overtime loss.

PP: 1-1 PK: 0-3 SF: 15 SA: 40 TOI: Beauchemin (26:48) Three Stars: 1. Backstrom 2. Selanne 3. Laich

NOVEMBER 3, 2011 - ANAHEIM 1 @ NY RANGERS 2 (SO)

Facing the Rangers for the first time since Oct. 8 at the Ericsson Globe Arena in Stockholm, Sweden, the Ducks came up on the losing end of a 2-1 shootout at Madison Square Garden...Anaheim, which earned a shootout victory over New York by the same score in Scandinavia, received its lone goal in regulation from **Bobby Ryan**, who beat Henrik Lundqvist at 18:18 of the second period to tie the score at 1-1...assists from the Ryan tally went to **Corey Perry** and **Ryan Getzlaf**...following a scoreless third period and overtime, the Rangers netted a pair of shootout goals against **Jonas Hiller** to secure the win... Hiller stopped 24-of-25 shots in the tough-luck loss.

PP: 0-2 **PK:** 0-4 **SF:** 28 **SA:** 25 **TOI:** Beauchemin (30:59) **Three Stars:** 1. Lundqvist 2. Hiller 3. Gaborik



ANAHE

Three Stars: 1. Lidstrom 2. Franzen 3. Howard

NOVEMBER 5, 2011 - ANAHEIM 0 @ DETROIT 5

The Ducks were shut out by Detroit to conclude their seven-game road trip...Detroit's 50 shots were the most Anaheim allowed since Oct. 11, 2010 at St. Louis...reigning Norris Trophy winner Nicklas Lidstrom scored two goals for Detroit (one EV, one PP), while Niklas Kronwall, Henrik Zetterberg and Johan Franzen each scored even-strength goals for the Red Wings...in his NHL debut, Peter Holland had two hits in 11:06 TOI...Teemu Selanne registered a career high 22 PIM in the contest...Jonas Hiller and Dan Ellis split duties in net...Hiller played the first 51 minutes of the game, stopping 40-of-45 shots and recording the loss...Ellis stopped all five shots he faced in the final nine minutes of the contest. **PP:** 0-5 **PK:** 1-4 **SF:** 22 **SA:** 50 **TOI:** Fowler (27:50) **Three Stars:** 1. Lidstrom 2. Franzen

NOVEMBER 9, 2011 - ANAHEIM 2 vs. NASHVILLE 4

Surrendering two early first-period goals proved insurmountable for the Ducks as the home team dropped a 4-2 decision to the Nashville Predators at Honda Center...Devante Smith-Pelly scored his first career NHL goal at 19:21 of the first, cutting the Nashville lead to one...Anaheim and Nashville exchanged second-period tallies with Francois Beauchemin's second of the season and Martin Erat's successful penalty shot against Jonas Hiller...the Predators regained their two-goal advantage early in the third to secure the win...Hiller stopped 28-of-32 shots in the loss...Cam Fowler, Bobby Ryan, Corey Perry and Brandon McMillan drew single assists.

PP: 0-5 **PK:** 0-3 **SA:** 32 **TOI:** Fowler (27:53) **SF:** 33 Three Stars: 1. Erat 2. Smith 3. Beauchemin

NOVEMBER 11, 2011 - ANAHEIM 4 vs. VANCOUVER 3

The Ducks snapped a six-game losing streak by exploding for four second-period goals, good enough for a 4-3 win vs. Vancouver at Honda Center...it was the club's highest-scoring period since Apr. 6, 2011 vs. SJ (also four goals in second period)...Saku Koivu scored the Ducks' first goal, his second of the season...Andrew Cogliano had 1-1=2 points, his first multi-point game since Apr. 2, 2011 w/EDM at VAN (0-2=2)...the club's third and fourth goals were scored by Corey Perry and Peter Holland, respectively, with Holland's accounting for the first of his NHL career...Bobby Ryan collected his 100th NHL assist on Cogliano's goal...also picking up assists were Teemu Selanne, Ryan Getzlaf, Toni Lydman and Devante Smith-Pelly...Jonas Hiller picked up his fifth win of the season, stopping 38-of-41 shots...in addition, Hiller picked up his fifth career assist (first since 12/31/10 vs. PHI) on Cogliano's goal.

PP: 2-5 **PK:** 1-5 **SF:** 41 **SA**: 21 TOI: Visnovsky (23:58) Three Stars: 1. Perry 2. Cogliano 3. Hansen

NOVEMBER 13, 2011 - ANAHEIM 2 vs. MINNESOTA 3

Despite outshooting their opponent by a 34-26 margin, the Ducks came up on the wrong side of the scoreboard in a 3-2 loss to the Minnesota Wild at Honda Center...Minnesota scored all three goals in the first period against Jonas Hiller, who turned away 12-of-15 shots before being relieved at the start of the second by Dan Ellis... Ellis would go on to stop all 11 shots faced while Cam Fowler scored a career-high two goals to get the Ducks back within one...Bobby Ryan and Francois Beauchemin drew assists on Fowler's first goal at 2:15 of the second period...along with his game-high two goals, Fowler also paced all skaters in TOI (26:35).

PP: 0-3 **PK**: 0-4 **SF**: 34 **SA**: 26 **TOI:** Fowler (26:35) **Three Stars:** 1. Backstrom 2. Fowler 3. Cullen

NOVEMBER 16, 2011 - ANAHEIM 1 @ LOS ANGELES 2 SO

The Ducks earned one standings point, falling to the Kings in a shootout, the club's third shootout loss of the season... Justin Williams scored the shootout-winning goal for the Kings...the Ducks were held scoreless until 16:35 of the third period when Teemu Selanne scored his sixth goal of the season, with assists recorded by Corey Perry and Ryan Getzlaf... LA' Mike Richards scored the Kings' lone goal in regulation on the power play at 7:38 of the second period with assists from Jack Johnson and Dustin Brown...Jonas Hiller stopped 36-of-37 shots in regulation and OT, and stopped 5-of-7 in the shootout...J.F. Jacques made his Ducks debut, going scoreless in 3:15 TOI.

PP: 1-4 **PK:** 1-6 **SF:** 24 **SA:** 37 TOI: Beauchemin (29:46) Three Stars: 1. Richards 2. Quick 3. Hiller

NOVEMBER 17, 2011 - ANAHEIM 3 vs. LOS ANGELES 5

Los Angeles took the second game of the home-and-home series against the Ducks with a 5-3 decision at Honda Center... the Kings never trailed in the game, receiving goals from Simon Gagne, Slava Voynov and Anze Kopitar, along with a pair from Mike Richards...Andrew Cogliano led the way for Anaheim with a career-tying two-goal game (third time, last: Mar. 24, 2008 w/EDM vs. MIN)...Corey Perry also found the back of the net, marking his team-leading seventh goal of the season...Teemu Selanne joined Cogliano and Mike Richards as the night's top scorers, recording his third multi-assist game (0-2=2) of 2011-12...Ryan Getzlaf, Saku Koivu, Luca Sbisa and Kurtis Foster drew single assists...Dan Ellis turned away 31-of-35 shots in the setback.

SA: 38 **PP:** 1-4 **PK:** 1-4 **SF:** 36 **TOI:** Beauchemin (24:59) Three Stars: 1. Cogliano 2. Kopitar 3. Quick

NOVEMBER 20, 2011 - ANAHEIM 2 vs. DETROIT 4

The Ducks rallied from a 3-0 deficit, scoring two late second-period goals to make the score 3-2, but the club was unable to capitalize on chances in the third, eventually falling 4-2 to the Red Wings (Detroit ENG at 19:12 of the third)...Saku Koivu put the Ducks on the board at 11:24 of the second, an even-strength goal with helpers from Cam Fowler and Andrew Cogliano...Teemu Selanne converted on the power play at 16:21 of the second, with Corey Perry and Ryan Getzlaf picking up assists on the extra-man advantage marker...Jonas Hiller stopped 26-of-29 shots in the loss...Henrik Zetterberg, Johan Franzen and Brad Stuart (2) provided the four Detroit goals.

PP: 1-5 **PK:** 0-6 **SF:** 34 **SA:** 30 **TOI:** Fowler (24:05) Three Stars: 1. Koivu 2. Howard 3. Cogliano

ANAHEIM DUCKS 2011-12 GAME RECAPS



NOVEMBER 23, 2011 - ANAHEIM 2 vs. PHOENIX 4

The Ducks jumped out to an early lead with a **Saku Koivu** goal at 5:44 of the first period...**Andrew Cogliano** and **Cam Fowler** provided the helpers on the goal...but Phoenix went on to score four straight unanswered goals from 13:13 of the first to 4:27 of the third...**Corey Perry** scored his eighth goal of the season at 13:03 of the third to make the final score, 4-2... **Ryan Getzlaf** and **Toni Lydman** picked up assists on the goal...**Jonas Hiller** made 25 saves (29 shots) in the contest. **PP:** 0-2 **PK:** 1-8 **SF:** 21 **SA:** 29 **TOI:** Beauchemin (27:45) **Three Stars:** 1. Vrbata 2. Yandle 3. Ekman-Larsson

NOVEMBER 25, 2011 - ANAHEIM 5 vs. CHICAGO 6

Despite scoring a season-high five goals, the Ducks fell one short in a 6-5 loss to the Chicago Blackhawks at Honda Center...five Ducks recorded multiple-point games, including a team-best two-goal performance from **Bobby Ryan**, who tallied his first multi-goal game since Oct. 16 vs. St. Louis...**Teemu Selanne** (1-1=2), **Corey Perry** (1-1=2), **Saku Koivu** (0-2=2) and **Ryan Getzlaf** (0-2=2) also recorded multi-point contests...**Cam Fowler**, **Luca Sbisa**, **Francois Beauchemin** and Tony Lydman drew single assists in the setback...Getzlaf reached the 300-assist milestone with his two helpers while Beauchemin's assist marked his 100th as an Anaheim Duck...**Jonas Hiller** stopped 28-of-33 shots before being relieved by **Dan Ellis**, who made saves on 8-of-9 shots.

PP: 1-3 **PK:** 2-7 **SF:** 28 **SA:** 42 **TOI:** Beauchemin (28:48) **Three Stars:** 1. Sharp 2. Ryan 3. Toews

NOVEMBER 27, 2011 - ANAHEIM 2 vs. TORONTO 5

The Ducks scored first in the third consecutive game, but the club went on to give up two goals 19 seconds apart in the first period, which led to an eventual 5-2 defeat...Francois Beauchemin scored on the power play for the Ducks at 9:51 of the first period...Teemu Selanne and Luca Sbisa added the assists on the extra-man marker...Toronto went on to score four unanswered goals (Bozak, MacArthur, Crabb, Bozak) until Corey Perry scored for the Ducks at 5:38 of the third, extending his goal streak to a season-tying three games (3-1=4)...Ryan Getzlaf and Cam Fowler assisted on the Perry goal...Toronto's Luke Schenn added an empty-net goal at 19:48 of the third...Jonas Hiller made 23 saves (27 shots) in the contest.

PP: 1-2 PK: 1-4 SF: 28 SA: 28 TOI: Beauchemin (27:09) Three Stars: 1. Bozak 2. Perry 3. Phaneuf

NOVEMBER 30, 2011 - ANAHEIM 4 vs. MONTREAL 1

Center **Ryan Getzlaf** (1-2=3) and **Corey Perry** (1-2=3) each recorded three-point games to lead the Ducks to a 4-1 victory over the Montreal Canadiens at Honda Center...the win improved Anaheim's record against Montreal to 5-0-1 since Dec. 10, 2005... **Devante Smith-Pelly** recorded his first career GWG at 6:06 of the second period, which also represented his second career NHL goal...**Niklas Hagman** capped the scoring with an empty netter with less than a minute remaining in regulation for his first goal as a Duck...**Bobby Ryan** and **Francois Beauchemin** picked up single assists in the victory...**Jonas Hiller** turned away 19-of-20 shots for his sixth win of the season...three Ducks reached milestones in the game, including **Cam Fowler** (100th career game), **Toni Lydman** (100th game as a Duck) and **Luca Sbisa** (100th game as a Duck). **PP:** 2-7 **PK:** 0-7 **SF:** 27 **SA:** 20 **TOI:** Beauchemin (31:27) **Three Stars:** 1. Perry 2. Getzlaf 3. Smith-Pelly

DECEMBER 2, 2011 - ANAHEIM 3 vs. PHILADELPHIA 4 OT

In the club's first contest under new head coach Bruce Boudreau, the Ducks jumped out to an early 3-0 lead, with goals from **Andrew Cogliano** (PP), **Teemu Selanne** and **Andrew Gordon**...but the Ducks went shorthanded on nine occasions throughout the game, letting Philadelphia back into the game with two PPG by Jaromir Jagr and a game-tying goal (evenstrength) by Scott Hartnell...Flyers winger Claude Giroux scored the game-winner at 3:29 of overtime on the power play... **Devante Smith-Pelly** and **Saku Koivu** picked up the assists on Cogliano's goal, Koivu (0-2=2 on the night) and **Matt Beleskey** (first point of season) earned assists on Selanne's goal and Ben Maxwell (first point as a Duck) and **Maxime Macenauer** added helpers on Gordon's goal...Gordon's goal was the second of his career (first as a Duck), with his first taking place on 12/21/10 w/WSH while playing for Boudreau...**Jonas Hiller** made a season-high 43 saves (47 shots) in the overtime loss. **PP:** 1-3 **PK:** 3-9 **SF:** 22 **SA:** 47 **TOI:** Beauchemin (30:27) **Three Stars:** 1. Giroux 2. Koivu 3. Jagr

DECEMBER 4, 2011 - ANAHEIM 3 vs. MINNESOTA 5

The Ducks scored two goals early in the first period but could not maintain the lead, eventually falling to the Minnesota Wild, 5-3, at Honda Center...playing his 800th career game as an Anaheim Duck, **Teemu Selanne** collected a pair of assists (0-2=2) to lead the club in scoring on the night...**Cam Fowler**, **Saku Koivu** and **Ryan Getzlaf** provided the goal scoring for the Ducks, while **Corey Perry** and **Matt Beleskey** earned assists...**Jonas Hiller**, appearing in his 200th career NHL game, turned away 31-of-35 shots in the setback.

PP: 1-3 PK: 1-3 SF: 27 SA: 36 TOI: Beauchemin (30:27) Three Stars: 1. Cullen 2. Selanne 3. Beauchemin

DECEMBER 6, 2011 - ANAHEIM 3 vs. LOS ANGELES 2

The Ducks built a two-goal lead in the first period and carried it through all but 16 seconds of the second period, when the Kings scored one goal at 19:44, and then another at 8:50 of the third...but **Bobby Ryan** scored a goal with 59 seconds remaining in regulation to give the Ducks their first win in three games and first under new Head Coach Bruce Boudreau... Ryan also scored the Ducks' first goal, marking his third multi-goal game of the season...**Corey Perry** scored his 12th goal of the season at 17:37 of the first...**Teemu Selanne** assisted on both Ryan goals (0-2=2), his second consecutive multi-point game, and eighth of the season...**Ryan Getzlaf** and **Matt Beleskey** assisted on Perry's goal, extending Beleskey's assist streak to a career-high three games (0-3=3)...**Jonas Hiller** won his seventh game of the season, stopping 37-of-39 shots on net

PP: 0-2 **PK:** 0-2 **SF:** 27 **SA:** 39 **TOI:** Beauchemin (29:43) **Three Stars:** 1. Ryan 2. Beauchemin 3. Doughty



ANAHEIM DUCKS 2011-12 GAMERECAPS

DECEMBER 8, 2011 - ANAHEIM 2 at ST. LOUIS 4

In their first contest of the season at Scottrade Center, the Ducks were unable to tie the score going into the final minute of regulation, allowing the Blues an empty-net goal and a 4-2 win...Bobby Ryan scored a goal at 14:31 of the first to tie the game...Teemu Selanne extended his point streak to four games with an assist on Ryan's goal...Saku Koivu also picked up an assist...Devante Smith-Pelly scored a goal at 3:17 of the third to close the gap to 3-2, but St. Louis' TJ Oshie scored his second goal of the game, an empty-net goal for the 4-2 final score...Ryan Getzlaf and Ryan earned assists on Smith-Pelly's goal...in his ninth consecutive start, Jonas Hiller stopped 20-of-23 shots in the loss.

PP: 0-2 **PK:** 0-1 **SF:** 23 **SA:** 24 **TOI:** Beauchemin (27:15) **Three Stars:** 1. Oshie 2. Langenbrunner 3. Cole

DECEMBER 10, 2011 - ANAHEIM 2 at NASHVILLE 3

The Ducks were the first to score in the game, with **Andrew Gordon** breaking a scoreless tie at 38 seconds of the second, but Nashville scored three straight goals, ending with a 3-2 final score...**Teemu Selanne** scored his 900th point as an Anaheim Duck in the contest...his assist came on **Francois Beauchemin**'s goal at 13:24 of the third, with **Corey Perry** also picking up an assist on the goal...**Brandon McMillan** and **Niklas Hagman** each earned assists on Gordon's goal...in his first appearance in six games, **Dan Ellis** stopped 25-of-28 shots in the loss.

PP: 0-2 **PK:** 1-4 **SF:** 17 **SA:** 28 **TOI:** Beauchemin (30:26) **Three Stars:** 1. Tootoo 2. Spaling 3. Josi

DECEMBER 14, 2011 - ANAHEIM 4 vs. PHOENIX 1

The Ducks snapped a two-game losing streak and gave head coach Bruce Boudreau his second win in Anaheim with a 4-1 victory over the Phoenix Coyotes at Honda Center...Niklas Hagman led the way with two goals, marking his 15th career multi-goal game and first since Apr. 10, 2010 with Calgary at Vancouver (2-0=2)...making his Anaheim debut, Rod Pelley opened the scoring at 15:48 of the first period for his first goal as a Duck...Kyle Palmieri capped the scoring for Anaheim at 3:30 of the third, his second career NHL goal and first of the season...seven different Ducks earned assists in the win, including Corey Perry (0-2=2), Ryan Getzlaf, Maxime Macenauer, Francois Beauchemin and Lubomir Visnovsky...Teemu Selanne also picked up an assist, extending his point streak to six games and surpassing Johnny Bucyk for sole possession of 23rd on the all-time NHL scoring list...Jonas Hiller turned away 19-of-20 shots for his eighth win.

PP: 1-4 **PK:** 1-3 **SF:** 28 **SA:** 20 **TOI:** Visnovsky (24:23) **Three Stars:** 1. Hagman 2. Visnovsky 3. Perry

DECEMBER 16, 2011 - ANAHEIM 1 at CHICAGO 4

The Ducks opened a stretch of five consecutive road games with a 4-1 loss to the Chicago Blackhawks at the United Center...**Teemu Selanne** recorded Anaheim's lone goal, notching his 10th of the season at 18:13 of the third period...Selanne's goal extended his point streak to seven games, the longest active streak in the NHL...**Niklas Hagman** and Kyle Palmieri earned assists, marking the second point in as many games for both players...**Jonas Hiller** turned away 20-of-24 shots in the setback.

PP: 0-3 **PK:** 1-3 **SF:** 25 **SA:** 24 **TOI:** Visnovsky (23:11) **Three Stars:** 1. Emery 2. Scott 3. Mayers

DECEMBER 17, 2011 - ANAHEIM 3 at WINNIPEG 5

Teemu Selanne returned to the city where he began his NHL career, picking up a pair of assists (0-2=2) in a 5-3 Anaheim loss to the Winnipeg Jets at MTS Center...playing in Winnipeg for the first time in 15 years, the former Jet set up Anaheim's first goal in the opening period and the club's final tally in the third...his two assists pushed Selanne to 726 in his career, tying Luc Robitaille for a share of 45th place in all-time assists...**Corey Perry** scored two of Anaheim's three goals, marking his first multi-goal game of the season...**Niklas Hagman** recorded the club's first goal, which represented his third tally in as many games...**Dan Ellis** stopped 26-of-31 shots in the loss.

PP: 1-4 PK: 1-2 SF: 36 SA: 31 TOI: Getzlaf (23:55) Three Stars: 1. Bogosian 2. Ladd 3. Selanne

DECEMBER 19, 2011 - ANAHEIM 3 at DALLAS 5

The Ducks battled back from a 3-0 deficit and headed into the third period with a tie game...but Dallas scored two unanswered goals in the third period to make the final score 5-3...**Teemu Selanne** put the Ducks on the board at 4:30 of the second with a power play marker, as part of a two-point night (1-1=2) in which he surpassed Mike Modano for 22nd in all-time NHL scoring (648-727=1375)...**Lubomir Visnovsky** added another power play goal at 14:49 of the second, also as part of a two-point night (1-1=2, assist on Selanne's goal earlier)...**Corey Perry** recorded the first assist on Selanne's goal, while **Cam Fowler** notched the first assist on Visnovsky's goal, the first of two helpers on the night (0-2=2)...**Nick Bonino** scored a goal at 18:27 of the third, his first of the season and second of his career, with an assist from both Fowler and **Matt Beleskey**...the game marked Anaheim's fourth multi-PPG game of the season...**Jonas Hiller** made 28 saves (33 shots) in the 5-3 defeat.

PP: 2-3 **PK:** 2-5 **SF:** 28 **SA:** 33 **TOI:** Beauchemin (27:23) **Three Stars:** 1. Morrow 2. Selanne 3. Ribeiro

DECEMBER 22, 2011 - ANAHEIM 2 at LOS ANGELES 3 SO

The Ducks battled back from a 2-1 deficit, pushing the game into OT and an eventual SO, which resulted in a 3-2 loss...both **Niklas Hagman** (1-1=2) and **Lubomir Visnovsky** (1-1=2) had multi-point nights, with Visnovsky's goal tying the game at 16:49 of the third... **Luca Sbisa** and **Toni Lydman** also earned assists in the contest...**Jonas Hiller** stopped 32-of-34 shots in regulation and OT, and 1-of-3 in the shootout.

PF: 0-3 **PK**: 0-4 **SF**: 22 **SA**: 34 **TOI**: Beauchemin (27:25) **Three Stars:** 1. Doughty 2. Visnovsky 3. Brown

ANAHEIM DUCKS 2011-12 GAME RECAPS



DECEMBER 26, 2011 - ANAHEIM 3 at SAN JOSE 2

The Ducks claimed their third consecutive victory over the San Jose Sharks in 2011-12 with a 3-2 win at HP Pavilion...the Ducks and Sharks traded goals in the first and second periods before **Andrew Cogliano** netted the go-ahead tally at 12:46 of the middle frame, which eventually became the game-winner...**Luca Sbisa** opened the scoring at 2:27 of the first period, assisted by **George Parros** (second of the season) and **Nick Bonino** (first)...early in the second, **Bobby Ryan** stole the puck from Joe Thornton at the Anaheim blueline and beat Antti Niemi on a breakaway for his 11th of the year...**Matt Beleskey** and **Andrew Gordon** rounded out the scoring for Anaheim, drawing assists on the Cogliano game-winner...**Jonas Hiller** turned away 36-of-38 shots in the win.

PP: 0-2 **PK:** 0-2 **SF:** 23 **SA:** 38 **TOI:** Beauchemin (24:05) **Three Stars:** 1. Ryan 2. Cogliano 3. McGinn

DECEMBER 29, 2011 - ANAHEIM 2 vs. VANCOUVER 5

The Ducks opened a season-tying six-game homestand with a 5-2 loss to the Vancouver Canucks at Honda Center... Vancouver's win evened the 2011-12 season series at a game apiece following a 4-3 Anaheim victory on Nov. 11 in Orange County...down 4-0 after two, the Ducks received two third-period goals from **Bobby Ryan** and **Nick Bonino** to cut the Canucks lead in half...Vancouver added their fifth goal with less than four minutes remaining to secure the win...**Luca Sbisa**, **Teemu Selanne**, **Matt Beleskey** and **Andrew Gordon** drew single assists on the two Anaheim goals...**Jonas Hiller** stopped 12-of-16 shots before being relieved by **Dan Ellis**, who turned away 14-of-15 shots.

PP: 0-6 **PK:** 0-1 **SF:** 32 **SA:** 31 **TOI:** Visnovsky (24:33) Three Stars: 1. H. Sedin 2. Ryan 3. Edler

DECEMBER 31, 2011 - ANAHEIM 2 vs. COLORADO 4

Anaheim closed out the 2011 calendar year with a 4-2 loss to the Colorado Avalanche at Honda Center...Bobby Ryan extended his goal/point streak to three games (3-1=4) with a two-point effort (1-1=2) in the New Year's Eve contest...Saku Koivu, who missed the previous eight games with a groin strain, returned to action and chipped in with two assists (0-2=2) to match Ryan for the team scoring lead on the night...Lubomir Visnovsky scored his fourth goal of the season at 12:26 of the second period and Cam Fowler earned his 13th assist of the year to round out the scoring for Anaheim...Jonas Hiller made saves on 22-of-26 shots.

PP: 0-2 PK: 1-2 SF: 20 SA: 26 TOI: Fowler/Perry (24:06) Three Stars: 1. O'Reilly 2. Hejduk 3. Visnovsky

JANUARY 4, 2012 - ANAHEIM 1 vs. SAN JOSE 3

The Ducks scored first for the 19th time this season, a **Corey Perry** marker just 2:31 into the first period...but the club was held scoreless for the remainder of the game, with San Jose wingers Brad Winchester and Ben Ferriero, and center Joe Pavelski scoring at 16:23 of the second, 16:50 of the second and 12:43 of the third, respectively...**Andrew Cogliano** assisted on Perry's goal...Perry's seven shots on net were a season high...**Ryan Getzlaf** led the Ducks in the faceoff circle, winning 11-of-18 (61%).

PP: 0-4 **PK:** 0-4 **SF:** 27 **SA:** 36 **TOI:** Beauchemin (27:19) **Three Stars:** 1. Perry 2. Vlasic 3. Fowler

JANUARY 6, 2012 - ANAHEIM 4 vs. NEW YORK ISLANDERS 2

The Ducks picked up their 11th win of the season by scoring three goals in the third period...it was a two-goal night for **Bobby Ryan**, who picked up the second SHG of his career...**Ryan Getzlaf** scored his seventh of the season to make it 3-1 at 12:25 of the third and **Teemu Selanne** scored his 12th of the season to seal the victory at 17:06 of the final frame...it was a two-assist night for **Corey Perry**, who picked up his 400th NHL assist on Ryan's SHG...single assists were notched by **Jason Blake**, **Saku Koivu**, **Toni Lydman**, **Luca Sbisa**, **Niklas Hagman** and **Cam Fowler**...**Jonas Hiller** stopped 19-of-21 shots in net.

PP: 0-2 **PK:** 0-3 **SF:** 20 **SA:** 21 **TOI:** Beauchemin (25:02) **Three Stars:** 1. Ryan 2. Getzlaf 3. Perry

JANUARY 8, 2012 - ANAHEIM 7 vs. COLUMBUS 4

Corey Perry netted his fourth career hat trick and Teemu Selanne scored his 650th and 651st career goals to lead the Ducks to a 7-4 victory over the Columbus Blue Jackets at Honda Center...the club's seven goals were the most since Jan. 12, 2011 vs. St. Louis and the four-goal first period was Anaheim's first since Jan. 19, 2010 vs. Buffalo...Saku Koivu co-led the team in scoring with a season-high 1-2=3 points, his highest single-game total since Feb. 11, 2011 at Calgary...Bobby Ryan (0-2=2), Lubomir Visnovsky (0-2=2) and Francois Beauchemin (0-2=2) each tallied multi-assist games, while Luca Sbisa, Niklas Hagman, Ryan Getzlaf and Jason Blake earned single helpers...Beauchemin's multi-assist performance came in his 300th game as a Duck...Andrew Cogliano opened the scoring at 2:14 of the first period, marking his eighth goal of the season and second in six games...Iiro Tarkki earned the win in his NHL debut, stopping 7-of-10 shots...Tarkki came on in the first period in relief of Jonas Hiller, who turned away 7-of-8 shots before leaving with a lower-body injury.

PP: 2-5 PK: 1-3 SF: 27 SA: 18 TOI: Fowler (24:51) Three Stars: 1. Perry 2. Selanne 3. Nash

JANUARY 10, 2012 - ANAHEIM 5 vs. DALLAS 2

Saku Koivu led the way with his second career hat trick (also Nov. 18, 2002 w/MTL vs. PIT) as the Ducks exploded for five goals en route to a 5-2 victory...Koivu's three goals marked the 36th hat trick in club history as he became the 12th different player to score a hat trick in a Ducks uniform...in his 1,300th NHL appearance, **Teemu Selanne** added assists on Koivu's second and third goals...**Luca Sbisa** and **Matt Beleskey** also scored, marking Beleskey's first goal since Jan. 15, 2011 at Phoenix...**Andrew Cogliano**, **Niklas Hagman**, **Francois Beauchemin** and **Toni Lydman** each picked up single assists in the game...in his Ducks debut, **Jeff Deslauriers** stopped 26-of-28 shots for his 21st career NHL win and his first since Apr. 7, 2010 (w/EDM vs. COL).

PP: 0-3 **PK:** 0-3 **SF:** 26 **SA:** 28 **TOI:** Beauchemin (23:37) **Three Stars:** 1. Koivu 2. Cogliano 3. Sbisa



ANAHE

JANUARY 12, 2012 - ANAHEIM 0 at CALGARY 1 OT

Jonas Hiller held the Flames scoreless through regulation, but surrendered a goal at 1:51 of overtime to the Flames' Blair Jones as the Ducks were shut out for just the third time this season...in total, Hiller stopped 18-of-19 shots in the loss and was robbed of his second shutout of the season...he returned to action after missing one contest with a lower body injury... **Saku Koivu** won 11-of-14 faceoffs (79%) in the contest. **PP:** 0-1 **PK:** 0-2 **SF:** 23 **SA:** 19 **TOI:** Beaucher.

TOI: Beauchemin (28:25) Three Stars: 1. Kiprusoff 2. Hiller 3. Brodie

JANUARY 13, 2012 - ANAHEIM 5 at EDMONTON 0

Jonas Hiller picked up his 100th NHL win and his 13th career shutout (second of the season), stopping all 33 shots he faced in a 5-0 Anaheim win...it was the largest Anaheim ROAD SHUTOUT since Nov. 9, 2006 at Vancouver (6-0)...Ryan Getzlaf recorded four assists (0-4=4), his sixth career game with four-or-more assists (last: 4/6/11 vs. SJ, 0-4=4)...Corey Perry had two goals for his third multi-goal game of the season and second in four games... Jason Blake (GWG), Bobby Ryan and Teemu Selanne also scored for Anaheim with Selanne's goal part of a two-point night (1-1=2)...picking up single assists in the contest were Cam Fowler, Luca Sbisa, Lubomir Visnovsky, Sheldon Brookbank and Francois Beauchemin. **SF:** 28 **SA**: 33 **TOI:** Fowler (23:49) **Three Stars:** 1. Hiller 2. Getzlaf 3. Perry

JANUARY 15, 2012 - ANAHEIM 4 at VANCOUVER 2

The Ducks concluded a three-game Western Canadian road swing with a 4-2 victory over the Vancouver Canucks at Rogers Arena...Anaheim finished the road trip earning five of a possible six points (2-0-1) and improved its record to 5-0-1 in the last six games... Jason Blake led the way for the Ducks, scoring a game-high 2-1=3 points with a +3 rating... Bobby Ryan (1-1=2) also recorded a multi-point game for Anaheim, which won its second consecutive game in Vancouver...Nick Bonino opened the scoring at 6:48 of the first period, giving the Ducks a lead they would not give up...Luca Sbisa, Andrew Cogliano and Saku Koivu picked up assists...Jonas Hiller earned his 12th win of the year, turning away 21-of-23 shots. **PP:** 1-3 **SF:** 34 **SA:** 23 **TOI:** Beauchemin (24:53) Three Stars: 1. Blake 2. Bonino 3. Ryan

JANUARY 18, 2012 - ANAHEIM 6 vs. PHOENIX 2

Francois Beauchemin tied his career high in goals and points (1-2=3) to lead Anaheim to a 6-2 victory over the Phoenix Coyotes at Honda Center...the victory extended Anaheim's home winning streak to four games and improved the club's overall record to 6-0-1 in the last seven contests...eleven different Ducks found the scoresheet in the win, including goal scorers Corey Perry (SHG), Niklas Hagman, Jason Blake (1-1=2) and Matt Beleskey...Andrew Cogliano and Nick Bonino each recorded two assists, while Teemu Selanne, George Parros and Sheldon Brookbank added single helpers...Selanne's 732nd career assist moved him into a tie with Rod Brind'Amour for 44th place on the all-time assists list...Jonas Hiller stopped 25-of-27 shots for his third straight win and 13th of the season.

PP: 1-1 **TOI:** Beauchemin (25:40) Three Stars: 1. Beauchemin 2. Bonino 3. Cogliano **PK:** 0-4 **SF:** 27 **SA:** 21

JANUARY 21, 2012 - ANAHEIM 2 vs. OTTAWA 1

The Ducks picked up their fourth consecutive win, defeating Ottawa by a score of 2-1...the club held the Senators scoreless through nearly 49 minutes of play, surrendering a goal at 8.51 of the third to Chris Neil... Corey Perry scored his team-leading 22nd goal for Anaheim at 6:15 of the second period, followed by a Lubomir Visnovsky marker at 17:00 of the second... Bobby Ryan and Ryan Getzlaf provided the assists on Perry's goal, and Niklas Hagman and Saku Koivu picked up the helpers on Visnovsky's...Jonas Hiller won his fourth consecutive game, stopping 31-of-32 shots in the victory. **PP:** 0-3 Three Stars: 1. Ryan 2. Hiller 3. Beauchemin **PK:** 0-2 **SF**: 29 **SA:** 32 **TOI:** Beauchemin (26:50)

JANUARY 22, 2012 - ANAHEIM 3 vs. COLORADO 2

The Ducks extended their winning streak to a season-high five games with a 3-2 win over Colorado at Honda Center... Bobby Ryan scored his second shorthanded goal of the season (unassisted) and third of his career at 2:49 of the first period, and later scored his 19th goal of the year (GWG) at 3:56 of the third period...Ryan Getzlaf scored a power play goal 20 seconds into the second period and also assisted on Ryan's third period tally...**Teemu Selanne** and **Lubomir Visnovsky** picked up assists on Getzlaf's goal...**Jonas Hiller** stopped 43-of-45 shots, picking up his fifth consecutive win...Hiller's 43 saves matched a season high (also Dec. 2 vs. PHI).

SA: 45 Three Stars: 1. Ryan 2. Getzlaf 3. Hiller **PP:** 1-3 **PK:** 1-4 **SF:** 18 **TOI:** Beauchemin (29:15)

JANUARY 24, 2012 - ANAHEIM 0 @ DALLAS 1

The Ducks threw 27 shots on net but could beat Kari Lehtonen in a 1-0 shutout loss to the Dallas Stars at American Airlines Center...the setback snapped several streaks for Anaheim, including a nine-game standings point streak (8-0-1), a five-game winning streak, and a two-game road win streak...Jonas Hiller stood tall in net for Anaheim, stopping 15-of-16 shots in his first loss since a similar 1-0 setback on Jan. 12 at Calgary...the Stars' Alex Goligoski was the game's lone goal scorer, beating Hiller on a deflected shot at 16:41 of the first period... Anaheim was not charged with a penalty during the game, marking the club's first contest without a penalty kill since Feb., 23, 2011 vs. Los Angeles.

SÅ: 16 **PP:** 0-2 **SF:** 27 **TOI:** Beauchemin (24:22) Three Stars: 1. Lehtonen 2. Goligoski 3. Hiller

ANAHEIM DUCKS 2011-12 GAME RECAPS



JANUARY 31, 2012 - ANAHEIM 4 @ PHOENIX 1

Andrew Cogliano helped the Ducks rally from an early 1-0 deficit by scoring his first career hat trick (3-0=3) and the fifth natural hat trick in club history in a 4-1 win over the Coyotes...it was also the second-fastest hat trick in club history, scored in a span of 6:51 (**Bobby Ryan** scored a hat trick in 2:21 on 1/8/09 at LA)...**Teemu Selanne** scored an empty-net goal at 18:54 of the third...**Nick Bonino** collected two assists, while **Luca Sbisa**, **Saku Koivu**, **Niklas Hagman**, **Toni Lydman** and **Matt Beleskey** each had single assists...**Jonas Hiller** picked up his sixth win in seven games, stopping 25-of-26 shots in the victory.

PP: 1-3 PK: 0-3 SF: 30 SA: 26 TOI: Beauchemin (27:24) Three Stars: 1. Cogliano 2. Bonino 3. Whitney

FEBRUARY 1, 2012 - ANAHEIM 2 vs. DALLAS 6

The Ducks opened a four-game homestand with a 6-2 loss to the Dallas Stars at Honda Center despite outshooting their opponent, 35-26...Matt Beleskey opened the scoring with his third of the season at 5:14 of the first period, assisted by Sheldon Brookbank...Dallas responded with four consecutive goals before Luca Sbisa tallied his third of the year at 8:36 of the second to cut Anaheim's deficit to two...Teemu Selanne's assist on the Sbisa goal was the 734th of his career, moving him into a tie with Bernie Nicholls for 43rd in all-time assists...in the third, the Stars added two markers to secure the road victory...Jonas Hiller stopped 20-of-26 shots in the setback, marking only his second regulation loss in his last 11 appearances...Corey Perry and Bobby Ryan appeared in their 500th and 300th career NHL games, respectively.

PP: 1-3 PK: 0-4 SF: 35 SA: 26 TOI: Beauchemin (26:28) Three Stars: 1. Benn 2. Cogliano 3. Souray

FEBRUARY 3, 2012 - ANAHEIM 2 vs. COLUMBUS 3 OT

Teemu Selanne recorded his fourth two-goal game of the season in a 3-2 overtime loss to the Columbus Blue Jackets at Honda Center...the goals were the 654th and 655th of Selanne's career, leaving him one shy of matching Brendan Shanahan for 12th place on the all-time goal list...drawing assists on the Selanne goals were **Ryan Getzlaf**, **Corey Perry**, **Lubomir Visnovsky** and **Luca Sbisa**, who extended his scoring streak to a season-high three games (1-2=3)...making his 10th consecutive start, **Jonas Hiller** turned away 18-of-21 shots in his third OT loss of the season.

PP: 1-5 **PK:** 1-4 **SF:** 35 **SA:** 21 **TOI:** Beauchemin (29:33) **Three Stars:** 1. Selanne 2. Brassard 3. Carter

FEBRUARY 6, 2012 - ANAHEIM 3 vs. CALGARY 2 SO

The Ducks extended their club-record home win streak against the Flames to 14 games with a 3-2 shootout victory at Honda Center...with the win, the Ducks earned points in the 23rd of 24 games at Honda Center vs. their Northwest Division opponent (20-1-3) since Mar. 28, 1999...Bobby Ryan opened the scoring with his 20th goal of the year, marking his fourth straight season with 20 goals-or-more...Lubomir Visnovsky and Ryan Getzlaf drew assists on Ryan's 20th...Matt Beleskey gave Anaheim a two-goal advantage late in the first with his fourth of the season, assisted by Sheldon Brookbank and Teemu Selanne...Selanne's assist was the 735th of his career, helping him surpass Bernie Nicholls for sole possession of 43rd place on the all-time assist list...after Calgary tied the game with goals in the second and third periods, the game went to an eight-round shootout where Niklas Hagman scored his third career game-deciding shootout goal...Jonas Hiller stopped 24-of-26 shots in regulation and OT, and 6-of-8 shootout attempts in the win.

FEBRUARY 8, 2012 - ANAHEIM 3 vs. CAROLINA 2 OT

SA: 26

SF: 33

PK: 1-4

The Ducks concluded a four-game homestand with a 3-2 overtime victory over Carolina...Corey Perry scored his third career OT goal at 2:14 of the extra fame with Sheldon Brookbank assisting...Nick Bonino and Saku Koivu scored in the second (12:48) and third (5:11) periods, respectively, with Lubomir Visnovsky and Andrew Cogliano assisting on Bonino's goal, and Matt Beleskey and Luca Sbisa helping on Koivu's...Jonas Hiller picked up his 18th win of the season, stopping 31-of-33 shots.

Three Stars: 1. Beauchemin 2. Iginla 3. Fowler

PP: 0-1 **PK:** 0-2 **SF:** 34 **SA:** 33 **TOI:** Beauchemin (27:33) **Three Stars:** 1. Perry 2. Bonino 3. Skinner

TOI: Beauchemin (31:30)

FEBRUARY 10, 2012 - ANAHEIM 1 @ DETROIT 2 (SO)

The Ducks opened a season-high 15-day, eight-game road trip with a 2-1 shootout loss to the Detroit Red Wings at Joe Louis Arena....**George Parros** opened the scoring at 16:17 of the first period, marking his first goal since netting a pair on Dec. 1, 2010 vs. Florida...**Rod Pelley** earned his first assist as a Duck and the 20th of his NHL career on the Parros tally...Detroit's Justin Abdelkader tied the game at 18:42 of the second to eventually force overtime and a shootout win for the home team... Anaheim went 1-for-3 in the shootout with the lone goal coming from **Teemu Selanne**...**Jonas Hiller** stopped 23-of-24 shots and 1-of-3 shootout attempts in the loss.

PP: 0-7 **PK:** 0-6 **SF:** 30 **SA:** 24 **TOI:** Beauchemin (28:33) **Three Stars:** 1. Bertuzzi 2. MacDonald 3. Hiller

FEBRUARY 12, 2012 - ANAHEIM 5 @ COLUMBUS 3

The Ducks gained a point in their fifth straight game as **Corey Perry** scored his fifth career hat trick (3-0=3, +2, career-high 11 shots on net) en route to a 5-3 win...**Jason Blake** and **Bobby Ryan** (GWG, 1-1=2 on the night) also scored for Anaheim... the club's three power play goals (two by Perry, one by Ryan) were the most since Jan. 12, 2011 vs. STL (3)...**Ryan Getzlaf** picked up three assists in the contest...**Jonas Hiller** stopped 24-of-27 shots in the contest...**George Parros** made his 400th career NHL appearance.

PP: 3-4 **PK:** 2-5 **SF:** 35 **SA:** 27 **TOI:** Beauchemin (27:51) **Three Stars:** 1. Perry 2. Getzlaf 3. Tyutin

PP: 0-5



ANAHE 2011-12 GAME

FEBRUARY 14, 2012 - ANAHEIM 2 @ MINNESOTA 1

The Ducks won their second straight game and limited the Wild to 18 shots in a 2-1 victory...Niklas Hagman scored an unassisted goal to even the score at 8:17 of the third and Corey Perry scored the GWG at 12:21 of the third...Luca Sbisa picked up the helper on the GWG...Jonas Hiller stopped 17-of-18 shots in the win...the game marked the first win by Anaheim in 2011-12 when trailing after two periods. **PP:** 0-4 **PK:** 1-3 **SF:** 25 **SA:** 18

TOI: Perry (24:08) Three Stars: 1. Perry 2. Harding 3. Heatley

FEBRUARY 15, 2012 - ANAHEIM 2 @ PITTSBURGH 1

The Ducks secured their third straight win and extended their standings point streak to seven games with a 2-1 win over Pittsburgh...it was Anaheim's first-ever appearance at CONSOL Energy Center...it marked the second consecutive game the Ducks pulled off a come-from-behind win...with Pittsburgh's Jordan Staal scored at 6:27 of the first, Corey Perry scored a goal in his third consecutive game to even the scored at 19:08 of the second...Teemu Selanne scored the game-winner at 7:51 of the third, moving into a share of 12th in all time goals with Brendan Shanahan in the process (656)...Bobby Ryan and Luca Sbisa assisted on Perry's goal while Matt Beleskey and Sheldon Brookbank provided the helpers on Selanne's game-winner...**Jonas Hiller** won his third consecutive game, stopping 25-of-26 shots on net. **PP:** 0-3 **PK:** 0-1 **SF:** 29 **SA:** 26 **TOI:** Beauchemin (24:10) **Three Stars:** 1. Selanne 2. Staal 3. Perry

PP: 0-3

FEBRUARY 17, 2012 - ANAHEIM 2 @ NEW JERSEY 3 OT

The Ducks gained a point in their eighth consecutive game (5-0-3), but had their three-game win streak snapped in a 3-2 shootout loss...after falling behind 2-0, Corey Perry scored a goal in his fourth consecutive game at 16:08 of the second period...Ryan Getzlaf and Jason Blake earned the first and second assists, respectively...trailing 2-1 in the final minutes of the game, Sheldon Brookbank scored his first goal since March 31, 2009 (167 games) to even the score at 17:47 of the third... Andrew Cogliano collected his 100th NHL assist on the goal, with Nick Bonino also picking up the second assist...Jonas Hiller stopped 25-of-27 shots in regulation and OT (1-of-3 in shootout).

PP: 0-3 **PK:** 0-1 **SF:** 38 **SA**: 27 TOI: Beauchemin (25:42) Three Stars: 1. Brodeur 2. Brookbank 3. Perry

FEBRUARY 19, 2012 - ANAHEIM 2 @ FLORIDA 0

The Ducks extended their standings point streak to a season-tying nine games (6-0-3) as Jonas Hiller (31 saves) picked up his 14th career shutout (third of the season) in a 2-0 win over Florida...it marked Hiller's second consecutive shutout AT Florida (also Feb. 1, 2010, 3-0 score) and the Ducks' third consecutive win over the Panthers overall...Teemu Selanne scored his 20th goal of the season and 657th of his career at 12:13 of the first, the eventual game-winner...the goal gave him sole possession of 12th in all-time NHL goals, surpassing Brendan Shanahan...Bobby Ryan and Saku Koivu picked up assists on Selanne's goal...leading 1-0 for the majority of the game, Niklas Hagman added an insurance, empty-net goal at 19:45 of the third to secure the win...Corey Perry and Ryan Getzlaf assisted on the goal.

TOI: Beauchemin (30:33) **PP:** 0-2 **PK:** 0-4 SF: 27 **SA:** 31 Three Stars: 1. Hiller 2. Selanne 3. Theodore

FEBRUARY 21, 2012 - ANAHEIM 2 @ TAMPA BAY 3

The Ducks' season-tying nine-game standings point streak (6-0-3) came to an end with a 3-2 loss at Tampa Bay, Anaheim's first regulation loss since Feb. 1...Saku Koivu and Bobby Ryan both had multi-point games for the Ducks, each collecting 1-1=2 points in the second period...Koivu scored his 11th goal of the season :40 seconds into the second to bring Anaheim within one goal after two first period goals by Steven Stamkos...Ryan made it a one-goal game at 18:38 of the second period with his 22nd tally of the season, but Teddy Purcell's previous marker at 2:40 of the second proved to be the game-winner...Cam Fowler also picked up an assist on Koivu's second-period goal...Jonas Hiller stopped 13-of-16 shots, picking up his first regulation loss in 10 games.

PP: 0-2 **PK:** 1-2 **SF:** 30 **SA:** 16 **TOI:** Fowler (22:15) Three Stars: 1. Garon 2. Purcell 3. Stamkos

FEBRUARY 23, 2012 - ANAHEIM 3 @ CAROLINA 2 (SO)

Anaheim capped a season-long 15-day, eight-game road trip with a 3-2 shootout victory over the Carolina Hurricanes at RBC Center...the win gave the Ducks 12 of a possible 16 points on the road trip along with a 5-1-2 record...Saku Koivu was the lone goal scorer in the shootout while Jonas Hiller stopped all three Carolina attempts and 30-of-32 shots in regulation and overtime for the win...after Carolina opened the scoring at 13:52 of the first period, Luca Sbisa tied the score less than a minute later with his fourth of the season...after a second-period Hurricanes' tally, Corey Perry responded in the third with his 30th of the year, giving him three 30-goal seasons...with the win, Anaheim swept a two-game series with Carolina for the first time since 2003-04 (2-0-0).

Three Stars: 1. Perry 2. Hiller 3. McBain **PK:** 1-2 **SF:** 37 **SA**: 32 **TOI:** Beauchemin (26:43) **PP:** 1-5

FEBRUARY 26, 2012 - ANAHEIM 3 vs. CHICAGO 1

The Ducks returned home for their first game at Honda Center in 18 days with a 3-1 win over Chicago...after trailing 1-0, Andrew Cogliano evened the score at 19:40 of the first (Bonino assist)...Sheldon Brookbank went on to score the eventual GWG at 12:31 of the second (Selanne, Beauchemin assists)...it was Brookbank's first career GWG...Teemu Selanne added insurance with a PPG at 4:48 of the third (Perry, Getzlaf assists), surpassing Luc Robitaille for 20th in all-time points in the process...Saku Koivu appeared in his 200th game in an Anaheim uniform...Jonas Hiller stopped 18-of-19 shots for the win...Anaheim drew 17,601 for the game, the largest crowd at Honda Center in regular season history.

SA: 19 **TOI:** Beauchemin (24:25) **PP:** 1-3 **PK:** 1-3 **SF:** 38 **Three Stars:** 1. Selanne 2. Brookbank 3. Smith-Pelly

ANAHEIM DUCKS 2011-12 GAME RECAPS



FEBRUARY 27, 2012 - ANAHEIM 1 @ COLORADO 4

The Ducks had a two-game winning streak snapped with a 4-1 loss to the Colorado Avalanche at Pepsi Center...Colorado opened in the scoring halfway through the first period before **Bobby Ryan** tied the game with his 23rd of the season at 18:30 of the second...**Andrew Cogliano** and **Cam Fowler** earned assists on Ryan's goal, which came on the power play...in the third, the Avalanche responded with three goals, two in the first three minutes, to secure the win...making his 22nd consecutive start, **Jonas Hiller** turned away 19-of-23 shots in the setback.

PP: 1-3 **PK:** 0-1 **SF:** 28 **SA:** 23 **TOI:** Fowler (22:14) **Three Stars:** 1. Duchene 2. O'Reilly 3. McLeod

FEBRUARY 29, 2012 - ANAHEIM 0 vs. BUFFALO 2

The Ducks threw a season-high 43 shots on net but could solve Buffalo's Ryan Miller as the Sabres came away with a 2-0 shutout victory at Honda Center...Anaheim's **Jonas Hiller** made his 23rd consecutive start to match a franchise record by an Anaheim , set by Guy Hebert from Feb. 5, 1997-Mar. 26, 1997 (11-7-5) and matched by J.S. Giguere from Feb. 11, 2001-Apr. 4, 2001 (9-9-5)...Hiller stopped 22-of-24 shots in the tough-luck loss, which marked his seventh game in the last nine to allow two goals or less.

PP: 0-2 **PK:** 1-5 **SF:** 43 **SA:** 24 **TOI:** Beauchemin (25:54) **Three Stars:** 1. Miller 2. Perry 3. Getzlaf

MARCH 2, 2012 - ANAHEIM 3 vs. CALGARY 2

The Ducks defeated the Calgary Flames, 3-2, at Honda Center to extend their home winning streak against their Northwest Division opponent to 15 games, the longest home winning streak vs. a single opponent in franchise history...Jonas Hiller established a club record with his 24th consecutive start, stopping 27-of-29 shots for the win...Ryan Getzlaf scored his third game-winning goal of the season as part of a two-point night (1-1=2)...Getzlaf's game-winner came with 46 seconds remaining in regulation to help keep Anaheim seven points from playoff position...Corey Perry also collected 1-1=2 points, including his 199th career goal and the assist on Getzlaf's winner...Bobby Ryan also scored for Anaheim, his 24th of the season...Toni Lydman picked up his 12th assist of the season in his 800th career NHL game, while Teemu Selanne, Francois Beauchemin and Niklas Hagman also earned single helpers in the winning cause.

PP: 0-4 PK: 1-5 SF: 38 SA: 29 TOI: Beauchemin (24:34) Three Stars: 1. Getzlaf 2. Selanne 3. Smith-Pelly

MARCH 3, 2012 - ANAHEIM 2 @ LOS ANGELES 4

Despite outshooting the Kings 31-20, the Ducks were unable to tie the game late with an extra attacker, eventually falling to the Kings 4-2 (one ENG)...Jonas Hiller made his 25th consecutive start, extending the franchise record (previously 23, Giguere & Hebert), stopping 16-of-19 shots in the loss...Sheldon Brookbank tied the game at 1-1 at 15:42 of the first with assists coming from Bobby Ryan and Teemu Selanne...Selanne's assist tied him with Norm Ullman for 42nd in all-time assists (739)...rookie Devante Smith-Pelly made the score 3-2 at 14:06 of the second...both Andrew Cogliano and Toni Lydman notched assists on Smith-Pelly's marker, with Lydman's assist counting as the 200th of his NHL career.

PP: 0-4 PK: 2-4 SF: 31 SA: 20 TOI: Beauchemin (22:34) Three Stars: 1. Carter 2. Richards 3. Beauchemin

MARCH 5, 2012 - ANAHEIM 4 vs. EDMONTON 2

Teemu Selanne collected his 1,398th career point (assist) to tie Jari Kurri for 19th in all-time scoring and **Corey Perry** scored his 200th and 201st career NHL goals to lead the Ducks to a 4-2 victory over the Edmonton Oilers at Honda Center...**Jonas Hiller** made his 26th consecutive start, extending his franchise-record streak...Hiller stopped 34-of-36 shots for the win as the Ducks improved to 10-1-0 in their last 10 contests vs. the Oilers...Edmonton's first goal at 19:29 of the second period snapped Hiller's shutout streak of 173:43 minutes (spanning five games) vs. the Oilers...**Bobby Ryan** notched his 12th multi-point game (1-1=2) of the season and **Jason Blake** opened the scoring with his sixth of the year to help Anaheim win its fifth home game in the last six (5-1-0)...in addition, **Sheldon Brookbank** appeared in his 200th game as a Duck. **PP:** 1-2 **PK:** 1-1 **SF:** 30 **SA:** 36 **TOI:** Beauchemin (23:44) **Three Stars:** 1. Hiller 2. Perry 3. Ryan

MARCH 8, 2012 - ANAHEIM 1 @ ST. LOUIS 3

The Ducks scored the first goal in the game, but the club then surrendered two power play goals and one even-strength goal in an eventual 3-1 defeat...Corey Perry scored his 34th goal of the season at 4:18 of the season period...Matt Beleskey and Ryan Getzlaf notched the first and second assists, respectively on Perry's goal...Jonas Hiller made his 27th consecutive start, stopping 24-of-27 shots in the loss.

PP: 0-3 **PK:** 2-4 **SF:** 25 **SA:** 27 **TOI:** Beauchemin (24:37) **Three Stars:** 1. Halak 2. Backes 3. Berglund

MARCH 10, 2012 - ANAHEIM 0 @ DALLAS 2

The Ducks were shut out for the sixth time this season, a 2-0 setback to the Stars...**Ryan Getzlaf** had a team-high six shots on net...in his Ducks debut Ryan O'Marra registered three hits and three blocked shots in 8:11 TOI...in his franchise-record 28th consecutive start, **Jonas Hiller** stopped 21-of-22 shots (Stars scored one ENG).

PP: 0-4 **PK:** 1-5 **SF:** 21 **SA:** 23 **TOI:** Beauchemin (25:15) **Three Stars:** 1. Lehtonen 2. Morrow 3. Hiller



MARCH 12, 2012 - ANAHEIM 2 @ COLORADO 3 (OT)

Teemu Selanne became the NHL's top all-time scorer from Finland after scoring his 1,399th career NHL point (goal) in a 3-2 Ducks overtime loss to the Colorado Avalanche at Pepsi Center...Selanne's goal came on the power play at 16:08 of the third period, moving him into a tie with Luc Robitaille for fourth in all-time power play goals...fellow countryman Saku **Koivu** appeared in his 1,000th career NHL game, joining Selanne, Teppo Numminen, Jari Kurri and Olli Jokinen as the only Finnish-born players to reach the milestone...Anaheim captain **Ryan Getzlaf** also appeared in his 500th career NHL game... Francois Beauchemin opened the scoring for Anaheim with his seventh of the season at 19:58 of the first period, leaving him one goal shy of matching his career high set in 2005-06...Bobby Ryan led all skaters with two points (0-2=2), while Cam Fowler and Matt Beleskey also earned single assists...making his 29th consecutive start to extend his own franchise record, **Jonas Hiller** turned away 30-of-33 shots in the setback.

TOI: Beauchemin (29:20) **PP:** 1-1 **PK:** 0-1 **SF:** 40 **SA:** 33 Three Stars: 1. Varlamov 2. Landeskog 3. Selanne

MARCH 14, 2012 - ANAHEIM 4 vs. DETROIT 0

The Ducks shut out the Red for the first time in club history at home and second time overall (also 3/30/97 at Joe Louis Arena, 1-0, Rucchin OT goal)... **Teemu Selanne** scored the game-winner at 8:52 of the second period, the 105th GWG of his career (sixth all-time) and 1,400th NHL point, becoming the third European-born player to reach the milestone...Kyle Palmieri scored the club's second and fourth goals, becoming the first Ducks rookie to have a multi-goal game since Matt Beleskey scored two on Apr. 9, 2010...Bobby Ryan scored the Ducks' third goal at 18:55 of the second, his 26th of the season...Ryan Getzlaf picked up two assists in the contest, while Cam Fowler, Saku Koivu, Lubomir Visnovsky and Sheldon Brookbank each recorded single assists...Jonas Hiller recorded his 15th career shutout (fourth of season), stopping all 23 shots he faced...the four-goal win over Detroit marked the largest margin of victory over the Red in club history (previously 3, three times).

PP: 0-2 **PK**: 0-3 **SF:** 24 **SA:** 23 **TOI:** Beauchemin (22:32) Three Stars: 1. Palmieri 2. Hiller 3. Selanne

MARCH 16, 2012 - ANAHEIM 2 vs. LOS ANGELES 4

The Ducks dropped a 4-2 decision to the Los Angeles Kings to complete the 2011-12 Freeway Faceoff in front of a sellout crowd of 17,367 at Honda Center...with a pair of assists on both Anaheim goals, **Teemu Selanne** reached 500 assists as Duck and moved into a tie with Denis Potvin (742) for 42nd in all-time assists...on a night that began with **Andrew Cogliano** appearing in his 400th career NHL game, Cam Fowler opened the scoring for Anaheim with his fourth goal of the season at 3:41 of the second period...**Ryan Getzlaf** recorded his 40th assist on the Fowler tally, marking his fifth consecutive year with 40 assists or more...Fowler also assisted on a **Luca Sbisa** goal in the third for his fourth multi-point game of 2011-12...making his 31st consecutive start to extend his own franchise record by a goaltender, **Jonas Hiller** stopped 39-of-42 shots in the loss. **PP:** 1-3 **PK:** 0-3 **SF:** 20 **SA:** 43 **TOI:** Beauchemin (23:43) **Three Stars:** 1. Hiller 2. Kopitar 3. Richards

MARCH 18, 2012 - ANAHEIM 1 vs. NASHVILLE 3

Holding a 1-0 lead for more than half of the game, the Ducks surrendered goals both early and mid-way through the third period, eventually falling to the Predators, 3-1 (one ENG)...Devante Smith-Pelly put the Ducks on the board at 7:32 of the first, his first career shorthanded goal, becoming the second-youngest Duck at 19 years, 9 months to score a SHG (Oleg Tverdovsky, 18 yrs, 9 mos, 2/1/95 at DAL)...Ryan Getzlaf and Sheldon Brookbank earned assists on Smith-Pelly's SHG...Jonas Hiller made his 32nd consecutive start, stopping 24-of-26 shots on net.

SA: 27 **TÓİ:** Bĕauchemin (21:59) **PK:** 1-4 **SF:** 31 **Three Stars:** 1. Lindback 2. Smith-Pelly 3. Visnovsky

MARCH 19, 2012 - ANAHEIM 5 @ SAN JOSE 3

The Ducks exploded for five goals within the first two periods for a 5-3 eventual score, sweeping all three games at HP Pavilion in 2011-12...Bobby Ryan scored a season-tying 1-2=3 points (+3), while Nick Bonino set a career high for assists and points in a game with 0-3=3 (+3)...in addition, Kyle Palmieri put together the second multi-point game of his career (1-1=2, +3)...Corey Perry, Francois Beauchemin and Nate Guenin also scored for the club...Lubomir Visnovsky picked up his third multi-assist game of the season (0-2=2, +3) while **Ryan Getzlaf** extended his assist streak to four games with a single helper on Perry's goal...making just his second start for the Ducks in 2011-12 (also Jan. 10 vs. DAL), Jeff Deslauriers picked up a win, stopping 27-of-30 shots on net. **PP:** 1-2 **PK:** 1-3 **SF:** 40 **SA:** 3

SA: 30 **TOI:** Beauchemin (27:02) Three Stars: 1. Ryan 2. Palmieri 3. Bonino

MARCH 21, 2012 - ANAHEIM 4 vs. ST. LOUIS 3

The Ducks defeated the NHL's top team, the St. Louis Blues, in a 4-3 come-from-behind victory at Honda Center...leading to the club's second consecutive win, Anaheim answered each of St. Louis' three goals before taking the lead on Jason Blake's eventual game-winner at 14:06 of the third period...stopping 35-of-38 shots in the victory, Jonas Hiller matched Guy Hebert's franchise record for starts in a season with his 68th of 2011-12...Ryan Getzlaf led the Ducks with two points (0-2=2), extending his assist streak to five games (0-7=7)...along with Blake's game-winner, Cam Fowler, Nick Bonino and Devante Smith-Pelly also scored for Anaheim...six different Ducks drew single assists on the four Anaheim goals, including Bobby Ryan, Corey Perry, Saku Koivu, Lubomir Visnovsky, Sheldon Brookbank and Kyle Palmieri.

PP: 1-4 **SF:** 22 **SA:** 38 **TOI:** Fowler (26:18) Three Stars: 1. Smith-Pelly 2. Backes 3. Getzlaf

ANAHEIM DUCKS 2011-12 GAME RECAPS



MARCH 25, 2012 - ANAHEIM 2 vs. BOSTON 3

The Ducks rallied from a 2-0 deficit, but couldn't complete the eventual comeback, falling to the Bruins, 3-2...**Teemu Selanne** scored the 248th power play goal of his career at 9:11 of the second period, surpassing Luc Robitaille for sole possession of fourth in all-time PPG in the process...**Cam Fowler** and **Ryan Getzlaf** assisted on the extra-man marker... **Lubomir Visnovsky** (unassisted) made the score 3-2 with just 2:29 remaining in regulation and despite adding an extra attacker, the Ducks were unable to score in the final seconds of the contest to tie it...**Jonas Hiller** stopped 22-of-25 shots on net...Selanne's appearance in the contest was his 850th as an Anaheim Duck. **PP:** 1-3 **PK:** 0-2 **SF:** 27 **SA:** 25 **TOI:** Beauchemin (24:10) **Three Stars:** 1. Rolston 2. Selanne 3. Chara

MARCH 28, 2012 - ANAHEIM 3 vs. SAN JOSE 1

The Ducks completed their season series against the San Jose Sharks with a franchise-best 5-1-0 record (.833 win%) following a 3-1 victory at Honda Center...making his club-record 70th appearance of the season, **Jonas Hiller** turned away 28-of-29 shots to help guide Anaheim to its third win in the last four games...**Bobby Ryan** opened the scoring with his 28th of the season at 9:22 of the second period, assisted by **Devante Smith-Pelly** and **Nick Bonino**...after San Jose responded 52 seconds later to tie the score, Anaheim regained the lead on **Teemu Selanne**'s 25th of the year at 5:22 of the third...Selanne's goal, assisted by **Luca Sbisa** and **Saku Koivu**, held up as the game-winner, marking the 106th of his career...**Corey Perry** was credited with an empty-net tally with nine seconds remaining in regulation to clinch the win. **PP:** 0-0 **PK:** 0-1 **SF:** 27 **SA:** 29 **TOI:** Sbisa (22:37) **Three Stars:** 1. Ryan 2. Hiller 3. Pavelski

MARCH 31, 2012 - ANAHEIM 0 @ PHOENIX 4

The Ducks were shutout for the seventh time of 2011-12 in their final meeting of the season with the Coyotes...the club registered a season-high 44 shots on net, blanked by Phoenix goalie Mike Smith...**Jeff Deslauriers** stopped 25-of-29 shots in his third appearance for Anaheim in 2011-12.

PP: 0-6 **PK:** 3-4 **SF:** 44 **SA:** 29 **TOI:** Beauchemin (23:39) **Three Stars:** 1. Whitney 2. Smith 3. Vrbata

APRIL 1, 2012 - ANAHEIM 1 vs. EDMONTON 2

Concluding their 2011-12 home schedule, the Ducks held the Edmonton Oilers to 15 shots but finished on the losing end of a 2-1 decision at Honda Center...**Teemu Selanne** scored Anaheim's lone goal, marking the 663rd of his career and leaving him one shy of matching Jaromir Jagr for a share of 11th place on the NHL's all-time goals list...**Niklas Hagman** recorded his 300th career NHL point with an assist on the Selanne tally...**Saku Koivu** also earned his 25th assist of the season on Teemu's 26th of the year...extending his single-season team records in appearances and starts to 71 games, **Jonas Hiller** turned away 13-of-15 shots in the tough-luck loss...recently promoted Mat Clark made his NHL debut vs. the Oilers, recording two blocked shots in 11:02 TOI.

PP: 0-5 **PK:** 0-1 **SF:** 33 **SA:** 15 **TOI:** Visnovsky (23:42) **Three Stars:** 1. Selanne 2. Dubnyk 3. Visnovsky

APRIL 3, 2012 - ANAHEIM 4 at VANCOUVER 5 (SO)

Opening their final road trip of the season, the Ducks were unable to hold three separate leads and lost in a shootout, 5-4...three Ducks recorded multi-point games, including a career-tying (fifth-time) three-assist night from **Bobby Ryan** (0-3=3)...**Corey Perry** (1-1=2) and **Devante Smith-Pelly** (1-1=2) also contributed multi-point efforts on the night...**Ryan Getzlaf** and **Rod Pelley** each scored a goal, while **Teemu Selanne** and **Saku Koivu** earned single assists...Selanne scored the lone Anaheim shootout goal...**Jonas Hiller** stopped 35-of-39 shots in his league-leading 72nd start of the season. **PP:** 1-3 **PK:** 0-5 **SF:** 24 **SA:** 39 **TOI:** Fowler (27:08) **Three Stars:** 1. Burrows 2. Ryan 3. H. Sedin

APRIL 5, 2012 - ANAHEIM 3 at EDMONTON 2 (OT)

Ryan Getzlaf scored on a breakaway in overtime to lead Anaheim to a 3-2 victory over the Edmonton Oilers at Rexall Place...Getzlaf's fourth career overtime goal helped extend Anaheim's point streak in Western Canada to 12 games (9-0-3 since Mar. 26, 2010) and also extend the team's club-record winning streak in Edmonton to nine games (9-0-0)...Andrew Cogliano and Bobby Ryan scored both of Anaheim's regulation goals in the second period, their 13th and 29th of the season, respectively...Luca Sbisa earned his 19th assist on the Cogliano goal, while Devante Smith-Pelly and Nick Bonino picked up their sixth and 13th helpers on the Ryan tally...making his fourth start as a Duck, Jeff Deslauriers turned away 24-of-26 shots vs. his former Edmonton team and recorded his third win of the season.

PP: 0-1 **PK:** 0-1 **SF:** 17 **SA:** 26 **TOI:** Brookbank (24:23) **Three Stars:** 1. Eberle 2. Selanne 3. Schultz

APRIL 7, 2012 - ANAHEIM 2 at CALGARY 5

The Ducks concluded their 2011-12 season with a 5-2 loss to the Calgary Flames at Scotiabank Saddledome...the setback snapped Anaheim's point streak in Western Canada at 12 games, dating to Mar. 26, 2010...Bobby Ryan scored both Anaheim goals for his 30th and 31st of the year, giving him four consecutive 30-goal seasons...Ryan joined Teemu Selanne (1996-00) and Paul Kariya (1998-02) as the only Ducks will 30-or-more goals in four straight campaigns, and Alex Ovechkin as the only active players to accomplish the feat in their first four full NHL seasons...in addition, Ryan became one of seven NHL players with 30-plus goals in each of the last four years (also Iginla, Kovalchuk, Ovechkin, Kessel, Marleau, Nash)...Saku Koivu, Niklas Hagman and Ryan Getzlaf earned single assists on the Ryan tallies...making his 73rd appearance and start to match Pekka Rinne for the league lead in both categories in 2011-12, Jonas Hiller turned away 18-of-23 shots in the loss.

PP: 1-5 PK: 0-3 SF: 25 SA: 23 TOI: Beauchemin (26:07) Three Stars: 1. Aliu 2. Bouwmeester 3. Karlsson



2011-12 RECORD BOOK

2011-12 Record (most recent)

7 - 1/8/12 vs. CBJ

6 - Two times (last: 2/1/12 vs. DAL)

11 - Two times (last: 1/8/12 vs. CBJ)

4 - Two times (last: 1/8/12 vs. CBJ; first)

4 - 11/25/11 vs. CHI (third)

3 - 2/12/12 @ CBJ

3 - Two times (last: 3/31/12 @ PHX)

1 - Four times (last3/18/12 vs. NSH)

1 - Four times (last: 12/4/11 vs. MIN)

44 - 3/31/12 @ PHX

50 - 11/5/11 @ DET

74 - 11/17/11 vs. LA

21 - 3/31/12 @ PHX (first)

23 - 12/6/11 vs. LA (third)

15 - 11/1/11 @ WSH

15 - Two times (last: 4/1/12 vs. EDM)

1 - 4/3/12 @ VAN (third)

0 - 10/7/11 @ BUF (third)

56 - 2/29/12 vs. BUF

50 - 2/29/12 vs. BUF

106 - 2/29/12 vs. BUF

5 - 1/13/12 @ EDM, 5-0 W)

5 - 11/5/12 @ DET (5-0 L)

5 - 1/13/12 - 1/22/12

6 - 1/6/11 - 1/22/11

3 - 2/12/12 - 2/15/12

5 - 11/17/11 - 11/27/11

9 - Two times (last: 2/3/12 - 2/19/12; 15 pts.)

7 - 11/13/11 - 11/27/11 (0-6-1)

Individual 2011-12 Records

3 - Four times (last: C. Perry, 2/12/12 @ CBJ)

3 - P. Sharp (11/25/11 vs. CHI)

3 - A. Cogliano (1/31/12 @ PHX; second)

2 - Seven times (last:T. Hartikainen, 4/1/12 vs. EDM; first)

4 - R. Getzlaf (1/13/12 @ EDM)

3 - Six times (last: M. Richards, 3/3/12 @ LA)

3 - R. Getzlaf (1/13/12 @ EDM; second)

2 - 16 times (last: M. Greene, 3/16/12 vs. LA; first)

4 - Two times (last: R. Getzlaf, 1/13/12 @ EDM; 0-4=4)

5 - J. Toews (11/25/11 vs. CHI; 2-3=5)

3 - R. Getzlaf (1/13/12 @ EDM; second)

4 - J. Toews (11/25/11 vs. CHI; 2-2=4; third)

11 - C. Perry (2/12/12 @ CBJ)

10 - J. Jagr (12/2/11 vs. PHI)

22 - T. Selanne (11/5/11 @ DET; 3 penalties)

17 - Twice (last: 11/17/11 vs. VAN; 3 penalties)

4 - C. Perry (11/23/11 - 11/30/11, 4-3=7)

7 - R. Getzlaf (11/16/11 - 11/30/11, 1-9=10)

9 - T. Selanne (12/2/11 - 12/9/11, 3-10=13)

31:30 - F. Beauchemin (2/6/12 @ CGY)

45 - J. Hiller (11/5/11 @ DET, 45-of-50)

44 - M. Smith (3/31/11 @ PHX, 44-of-44)

5 - J. Hiller (1/13/12 - 1/22/12)

4 - J. Hiller (11/20/11 - 11/27/11) 9 - J. Hiller (2/3/12 - 2/21/12; 6-0-3)

GOALS

most goals scored, game

most goals against, game

most combined goals by both teams, game

most goals scored, period

most goals against, period

most power play goals scored, game

most power play goals against, game

most shorthanded goals scored, game

most shorthanded goals against, game

SHOTS

most shots, game

most shots against, game

most combined shots by both teams, game

most shots, period

most shots against, period

fewest shots, game

fewest shots against, game

fewest shots, period (not OT)

fewest shots against, period (not OT)

MISCELLANEOUS

most penalty minutes, game

most penalty minutes by opponent, game

most combined PIMs by both teams, game largest margin of victory

largest margin of defeat

longest winning streak (games)

longest home winning streak

longest road winning streak

longest losing streak (games)

longest standings point streak (games)

longest winless streak (games)

GOALS

most goals scored, game

most goals by an opponent, game

most goals scored, period

most goals by an opponent, period

ASSISTS

most assists, game

most assists by an opponent, game

most assists, period

most assists by an opponent, period

POINTS

most points, game

points by an opponent, game

most points, period

most points by an opponent, period

SHOTS

most shots, game

most shots by an opponent, game

MISCELLANEOUS

most PIM, game

most PIM by an opponent, game

longest goal-scoring streak (games)

longest assist streak (games)

longest point-scoring streak (games)

most TOI, game

most saves (goalie), game

most saves by an opposing goalie, game

longest winning streak (goalie)

longest losing streak (goalie)

longest streak without a regulation loss

All-Time Ducks Record (most recent)

8 - Two times (last: 3/21/04 vs. DET, 8-6 W)

9 - Two times (last: 2/19/11 @ STL, 9-3 L)

14 - 3/21/04 vs. DET, 8-6 W

5 - Two times (last: 1/23/04 vs. MIN; third)

5 - Eight times (last: 11/14/09 @ DET; third)

4 - Five times (last: 2/14/10 @ EDM)

5 - 10/26/09 vs. TOR

3 - 12/20/96 vs. CGY

3 - 10/18/96 vs. SJ

54 - 3/27/09 vs. EDM

57 - 3/21/04 vs. DET

89 - 12/19/08; ANA (36) @ EDM (53)

26 - 1/1/94 @ FLA (third)

24 - 2/3/95 vs. DET (second)

12 - Three times (last: 1/10/10 @ CHI)

11 - 1/23/04 vs. MIN

0 - Three times (last: 10/21/08 @ TOR; third)

0 - Two times (last: 10/7/11 @ BUF; third)

107 - 12/8/01 @ CGY

202 - 12/8/01 @ CGY

309 - 12/8/01 @ CGY

7 - 12/20/96 vs. CGY (7-0 W)

8 - 3/21/01 @ DAL (8-0 L)

7 - 2/20/99 - 3/7/99

11 - 12/8/09 - 2/10/10

7 - 11/28/06 - 12/13/06

8 - 10/12/96 - 10/30/96 16 - 10/6/06 - 11/9/06 (28 pts.)

9 - Three times (last: 11/7/01-11/24/01; 0-7-2)

All-Time Ducks Records

3 - 38 times (last: C. Perry, 2/12/12 @ CBJ) 4 - Three times (last: B. Hull, 3/21/01 @ DAL)

3 - Five times (last: A. Cogliano, 1/31/12 @ PHX; second) 3 - Six times (last: H. Zetterberg, 11/14/09 @ DET; third)

5 - Three times (last: R. Getzlaf, 10/29/08 vs. DET)

4 - 11 times (last: T. Kaberle, 10/26/09 vs. TOR)

4 - P. Kariya (12/16/98 vs. NSH; second) 4 - A. Oates (3/24/94 @ BOS; second)

5 - 13 times (last: J. Blake, 3/31/10 @ COL; 1-4=5)

6 - M. Modano (2/1/95 @ DAL; 2-4=6)

4 - Four times (last: T. Selanne, 3/29/07 @ CBJ; 1-3=4) 4 - Four times (last: J. Toews, 11/25/11 vs. CHI; 2-2=4; third)

12 - Three times (last: P. Kariya, 3/10/99 vs. VAN) 13 - T. Plekanec (10/25/08 @ MTL)

37 - T. Ewen (2/25/96 vs. SJ; 6 penalties) 33 - C. Berube (12/8/01 @ CGY; 7 penalties)

11 - T. Selanne (10/21/97 - 11/10/97, 17-2=19)

10 - C. Perry (11/13/09 - 12/1/09, 2-11=13);

10 - R. Getzlaf (10/24/09 - 11/14/09, 1-17=18) 19 - C. Perry (10/21/09 - 12/1/09; 10-16=26)

35:51 - S. Niedermayer (1/9/07 @ NSH)

51 - Three times (last: J. Hiller, 12/19/08 @ EDM; 51-of-53) 51 - D. Roloson (3/27/09 vs. EDM, 51-of-54)

7 - Two times (last: J. Hiller, 3/19/09 - 4/4/09)

7 - Two times (last: G. Hebert, 1/21/01 - 2/9/01)

12 - G. Hebert (2/22/97 - 3/19/97, 7-0-5)

ANAHEIM DUCKS



BOSTON BRUINS
2011-12 Results: 0-1-0
Overall History: 10-9-5



		Sco	ring b	y Pe	riod			Sh	ots t	y P	eriod		Power	Penalties/		Goalie	
Date	Орр.	1	2	3	01	SC) F	1	2	3	ОТ	Tot.	Plays	Minutes	GWG	(Saves-Shots)	Attn.
3/25	at ANAHEIM	0	1	1	-	-	2	6	7	14	-	27	1-3	2-4		Hiller (22-25)	17,395
	Boston	0	2	1	-	-	3	6	12	7	-	25	0-2	3-6	Rolston	Turco (25-27)	

BUFFALO SABRES 2011-12 Results: 0-2-0 Overall History: 8-14-4



		Sco	ring b	у Ре	riod			Sho	ots b	у Р	eriod		Power	Penalties/		Goalie	
Date	Орр.	1	2	3	ОТ	SO	F	1	2	3	ОТ	Tot.	Plays	Minutes	GWG	(Saves-Shots)	Attn.
10/7	ANAHEIM	0	1	0	-	-	1	6	13	11	-	30	0-5	6-12		Hiller (21-25)	_
	at Buffalo (Helsinki)	2	2	0	-	-	4	9	16	0	-	25	2-4	7-14	Leino	Miller (29-30)	13,349
2/29	at ANAHEIM	0	0	0	-	-	0	10	13	20	-	43	0-2	14-56		Hiller (22-24)	14,972
	Buffalo	1	1	0	-	-	2	10	10	4	-	24	1-5	11-50	Roy	Miller (43-43)	
TOTALS		Sco	ring b	y Pe	riod			Sho	ots b	у Р	eriod		Power	Penalties/	Goalie		Tot. Attn.
	Орр.	1	2	3	ОТ	SO) F	1	2	3	ОТ	Tot.	Plays	Minutes	(Saves	- Shots)	Avg. Attn
	ANAHEIM	0	1	0	-	-	1	16	26	31	-	73	0-7	20-68	Hiller (4	3-49)	28,321
	Buffalo	3	3	0	-	-	6	19	26	4	0	49	3-9	18-64	Miller (7	(2-73)	14,161

CALGARY FLAMES
2011-12 Results: 2-1-1
Overall History: 39-32-8



						_											
		Sco	oring b	у Ре	riod			Sh	ots I	by P	eriod		Power	Penalties/		Goalie	
Date	Орр.	1	2	3	ОТ	SC	F	1	2	3	ОТ	Tot.	Plays	Minutes	GWG	(Saves-Shots)	Attn.
1/12	ANAHEIM	0	0	0	0	-	0	7	4	11	1	23	0-1	2-4		Hiller (18-19)	
	at Calgary (ot)	0	0	0	1	-	1	4	2	9	4	19	1-2	0-2	Jones	Kiprusoff (23-23)	19,289
2/6	at ANAHEIM (so)	2	0	0	0	1	3	11	11	8	3	33	0-5	5-21	Hagman	Hiller (24-26)	12,096
	Calgary	0	1	1	0	0	2	11	6	9	0	26	1-4	6-14		Kiprusoff (31-33)	
3/2	at ANAHEIM	1	1	1	-	-	3	15	13	10	-	38	0-4	7-20	Getzlaf	Hiller (27-29)	16,431
	Calgary	1	0	1	-	-	2	8	12	9	-	29	1-5	6-18		Irving (35-38)	
4/7	ANAHEIM	0	1	1	-	-	2	8	9	8	-	25	1-5	4-16		Hiller (18-23)	
	at Calgary	1	2	2	-	-	5	7	9	7	-	23	0-3	6-20	Babchuk	Karlsson (23-25)	19,289
TOTAL	-S	Sco	oring b	у Ре	riod			Sh	ots I	by P	eriod		Power	Penalties/	Goalie		Tot. Attn.
	Орр.	1	2	3	01	SC) F	1	2	3	ОТ	Tot.	Plays	Minutes	(Saves - S	Shots)	Avg. Attn.
	ANAHEIM	3	2	2	0	1	8	41	37	37	4	119	1-15	18-61	Hiller (87-	97)	67,105
	Calgary	2	3	4	1	Ω	10	30	29	34	4	97	3-14	18-54	Kinrusoff	(54-56) Irving (35-38) Karlsso	n (23-25)16 776

CAROLINA HURRICANES 2011-12 Results: 2-0-0 Overall History: 12-12-2



		Sco	oring b	у Ре	riod			Sh	ots b	у Ре	eriod		Power	Penalties/		Goalie	
Date	Орр.	1	2	3	01	SO	F	1	2	3	ОТ	Tot.	Plays	Minutes	GWG	(Saves-Shots)	Attn.
2/8	at ANAHEIM (ot)	0	1	1	1	-	3	8	12	12	2	34	0-1	2-4	Perry	Hiller (31-33)	12,675
	Carolina	1	0	1	0	-	2	11	8	13	1	33	0-2	1-2		Ward (31-34)	
2/23	ANAHEIM (so)	1	0	1	0	1	3	13	10	9	5	37	1-5	2-4	Koivu	Hiller (30-32)	
	at Carolina	1	1	0	0	0	2	8	13	10	1	32	1-2	5-10		Peters (35-37)	16,564
TOTAL	_S	Sco	ring b	у Ре	riod			Sh	ots b	у Ре	eriod		Power	Penalties/	Goalie		Tot. Attn.
	Opp.	1	2	3	01	r so) F	1	2	3	OT	Tot.	Plays	Minutes	(Saves	- Shots)	Avg. Attn.
	ANAHEIM	1	1	3	1	1	6	21	22	21	7	71	1-6	4-8	Hiller (6	61-65)	29,239
	Carolina	2	1	1	0	0	4	19	21	23	2	65	1-4	6-12	Ward (31-34), Peters (35-37)	14,620



CHICAGO BLACKHAWKS 2011-12 Results: 1-2-1 Overall History: 39-26-9



	to Opp	Sco	ring b	у Ре	riod			Sh	ots l	у Р	eriod		Power	Penalties/		Goalie	
Date	Орр.	1	2	3	ОТ	SO	F	1	2	3	OT	Tot.	Plays	Minutes	GWG	(Saves-Shots)	Attn.
10/25	ANAHEIM	0	2	0	0	0	2	5	13	11	2	31	1-6	4-11		Hiller (33-35)	
	at Chicago (so)	0	1	1	0	1	3	11	9	9	6	35	0-3	7-17	Kane	Crawford (29-31)	21,247
11/25	at ANAHEIM	3	1	1	-	-	5	12	5	11	-	28	1-3	7-14		Hiller (28-33)	17,174
	Chicago	2	0	4	-	-	4	9	17	16	-	42	2-7	3-6	Toews	Crawford (23-28)	
12/16	ANAHEIM	0	0	1	-	-	1	6	8	11	-	25	0-3	5-16		Hiller (20-24)	
	at Chicago	1	2	1	-	-	4	8	8	8	-	24	1-3	5-16	Hossa	Emery (24-25)	21,528
2/26	at ANAHEIM	1	1	1	-	-	3	12	13	13	-	38	1-3	4-8	Brookbank	Hiller (18-19)	17,601
	Chicago	1	0	0	-	-	1	10	5	4	-	19	1-3	4-8		Emery (35-38)	
TOTAL	.S	Sco	ring b	y Pe	riod			Sh	ots b	у Р	eriod		Power	Penalties/	Goalie		Tot. Attn.
	Орр.	1	2	3	OT	SO	F	1	2	3	ОТ	Tot.	Plays	Minutes	(Saves - S	Shots)	Avg. Attn.
	ANAHEIM	4	4	3	0	0	11	35	39	46	2	122	1-15	20-49	Hiller (99-	111)	77,550
	Chicago	4	3	6	0	1	12	38	39	37	6	120	4-16	19-47	Crawford	(52-59), Emery (59-63)	19,388

COLORADO AVALANCHE 2011-12 Results: 1-2-1 Overall History: 30-28-12



	ata Onn	Sco	ring b	у Ре	riod			Sh	ots b	у Ре	eriod		Power	Penalties/		Goalie	
Date	Орр.	1	2	3	ОТ	so	F	1	2	3	ОТ	Tot.	Plays	Minutes	GWG	(Saves-Shots)	Attn.
12/31	at ANAHEIM	0	1	1	-	-	2	9	4	7	-	20	0-2	3-9		Hiller (22-26)	15,119
	Colorado	1	2	1	-	-	4	6	12	8	-	26	1-2	3-9	Kobasew	Giguere (18-20)	
1/22	at ANAHEIM	1	0	2	-	-	3	2	8	8	-	18	1-3	5-13	Ryan	Hiller (43-45)	14,004
	Colorado	0	0	2	-	-	2	15	13	17	-	45	1-4	4-11		Giguere (15-18)	
2/27	ANAHEIM	0	1	0	-	-	1	7	16	5	-	28	1-3	1-2		Hiller (19-23)	_
	at Colorado	1	0	3	-	-	4	6	8	9	-	23	0-1	3-6	O'Reilly	Varlamov (27-28)	15,133
3/12	ANAHEIM	0	1	1	0	-	2	12	15	13	0	40	1-1	1-2		Hiller (30-33)	
	at Colorado (ot)	1	0	1	1	-	3	11	11	9	2	33	0-1	1-2	Landeskog	Varlamov (38-40)	15,045
TOTAL	.S	Sco	ring b	y Pe	riod			Sh	ots b	у Ре	eriod		Power	Penalties/	Goalie		Tot. Attn.
	Орр.	1	2	3	OT	SO	F	1	2	3	OT	Tot.	Plays	Minutes	(Saves - S	Shots)	Avg. Attn
	ANAHEIM	1	3	4	0	-	8	30	43	33	0	106	3-9	10-26	Hiller (114	-127)	59,301
	Colorado	3	2	7	1		13	38	44	43	2	127	2-8	11-28	Giguere (3	33-106)	14,825

COLUMBUS BLUE JACKETS 2011-12 Results: 2-1-1 Overall History: 22-17-5



		Sco	ring b	у Ре	riod			Sh	ots k	у Р	eriod		Power	Penalties/		Goalie	
Date	Орр.	1	2	3	ОТ	so	F	1	2	3	ОТ	Tot.	Plays	Minutes	GWG	(Saves-Shots)	Attn.
10/30	ANAHEIM	1	0	0	-	-	1	3	11	6	-	20	0-3	8-28		Ellis (18-21)	
	at Columbus	1	2	0	-	-	3	10	7	4	-	21	1-3	8-28	Johansen	Mason (19-20)	16,022
1/8	at ANAHEIM	4	1	2	-	-	7	16	7	4	-	27	2-5	6-29	Perry	Hiller (7-8), TARKKI (7-10)	13,053
	Columbus	1	1	2	-	-	4	8	6	4	-	18	1-3	9-40		Mason (12-16), SANFORD (8-10)	
2/3	at ANAHEIM	1	1	0	0	-	2	10	14	9	2	35	1-5	4-8		Hiller (18-21)	13,358
	Columbus (ot)	0	1	1	1	-	3	6	4	9	2	21	1-4	6-20	Brassard	Sanford (33-35)	
2/12	ANAHEIM	2	3	0	-	-	5	14	13	8	-	35	3-4	7-25	Ryan	Hiller (24-27)	
	at Columbus	1	1	1	-	-	3	9	11	7	-	27	2-5	5-13		Mason (30-35)	14,033
TOTAL	S	Sco	ring b	у Ре	riod			Sh	ots b	у Ре	eriod		Power	Penalties/	Goalie		Tot. Attn
	Орр.	1	2	3	ОТ	SO	F	1	2	3	ОТ	Tot.	Plays	Minutes	(Saves - SI	nots)	Avg. Att
	ANAHEIM	8	5	2	0	-	15	43	45	27	2	117	6-17	25-90	Hiller (49-5	6), Tarkki (7-10)	56,466
	Columbus	3	5	4	1		13	33	28	24	2	87	5-15	28-101	Mason (61-	71), Sanford (41-45)	14,117

ANAHEIM DUCKS



DALLAS STARS

2011-12 Results: 1-5-0 **Overall History:** 35-56-11



	_	Sco	ring b	у Ре	riod			Sh	ots l	by P	eriod		Power	Penalties/		Goalie	
Date	Орр.	1	2	3	01	SO	F	1	2	3	ОТ	Tot.	Plays	Minutes	GWG	(Saves-Shots)	Attn.
10/21	at ANAHEIM	0	1	0	-	-	1	10	12	14	-	36	1-5	2-4		Hiller (16-19)	12,919
	Dallas	2	0	1	-	-	3	7	5	7	-	19	0-1	5-10	Ribeiro	Lehtonen (35-36)	
12/19	ANAHEIM	0	3	0	-	-	3	10	9	9	-	28	2-3	6-20		Hiller (28-33)	
	at Dallas	1	2	2	-	-	5	8	9	16	-	33	2-5	4-16	Ryder	Bachman (25-28)	13,720
1/10	at ANAHEIM	1	1	3	-	-	5	7	6	13	-	26	0-3	3-6	Koivu	Deslauriers (26-28)	12,152
	Dallas	0	0	2	-	-	2	12	8	8	-	28	0-3	3-6		Lehtonen (21-25)	
1/24	ANAHEIM	0	0	0	-	-	0	10	9	8	-	27	0-2	2-7		Hiller (15-16)	
	at Dallas	1	0	0	-	-	1	3	4	9	-	16	0-0	4-11	Goligoski	Lehtonen (27-27)	12,141
2/1	at ANAHEIM	1	1	0	-	-	2	11	13	11	-	35	0-4	3-6		Hiller (20-26)	12,701
	Dallas	3	1	2	-	-	6	10	7	9	-	26	1-3	4-8	Benn	Lehtonen (33-35)	
3/10	ANAHEIM	0	0	0	-	-	0	8	6	7	-	21	0-4	6-12		Hiller (21-22)	
	at Dallas	0	1	1	-	-	2	6	9	8	-	23	1-5	5-10	Morrow	Lehtonen (21-21)	18,228
TOTAL	.S	Sco	ring t	у Ре	riod			Sh	ots I	by P	eriod		Power	Penalties/	Goalie		Tot. Attn.
	Орр.	1_	2	3	01	SC	F	1	2	3	ОТ	Tot.	Plays	Minutes	(Saves - Shot	ts)	Avg. Attn.
	ANAHEIM	2	6	3	-	-	11	56			-	173	3-21	22-55	Hiller (100-116	6), Deslauriers (26-28)	81,861
	Dallas	7	4	8	-	-	19	46	42	57	-	145	4-17	25-61	Lehtonen (137	7-144), Bachman (25-28)	13,644

DETROIT RED WINGS 2011-12 Results: 1-2-1 Overall History: 19-41-12



		Sco	ring b	у Ре	riod			Sh	ots k	у Ре	eriod		Power	Penalties/		Goalie	
Date	Орр.	1	2	3	ОТ	SO	F	1	2	3	ОТ	Tot.	Plays	Minutes	GWG	(Saves-Shots)	Attn.
11/5	ANAHEIM	0	0	0	-	-	0	7	6	9	-	22	0-5	6-28		Hiller (40-45)	
	at Detroit	1	2	2	-	-	5	18	18	14	-	50	1-4	5-10	Kronwall	Howard (22-22)	20,066
11/20	at ANAHEIM	0	2	0	-	-	2	6	13	15	-	34	1-5	6-12		Hiller (26-29)	17,229
	Detroit	1	2	1	-	-	4	9	12	9	-	30	0-6	5-10	Stuart	Howard (32-34)	
2/10	ANAHEIM	1	0	0	0	0	1	8	8	13	1	30	0-7	6-12		Hiller (23-24)	
	at Detroit (so)	1	0	0	0	1	2	6	10	6	2	24	0-6	7-14	Burtuzzi	MacDonald (29-30)	20,066
3/14	at ANAHEIM	0	3	1	-	-	4	6	12	6	-	24	0-2	3-6	Selanne	Hiller (23-23)	16,331
	Detroit	0	0	0	-	-	0	9	6	8	-	23	0-3	2-4		MacDonald (20-24)	
TOTAL	.S	Sco	ring b	у Ре	riod			Sh	ots k	у Ре	eriod		Power	Penalties/	Goalie		Tot. Attn.
	Орр.	1	2	3	OT	SO	F	1	2	3	OT	Tot.	Plays	Minutes	(Saves -	Shots)	Avg. Attn.
	ANAHEIM	1	5	1	0	0	7	27	39	43	1	110	1-19	21-58	Hiller (11)	2-121)	73,692
	Detroit	3	4	3	0	1	11	42	46	37	2	127	1-19	19-38	Howard (54-56), MacDonald (49-54)	18,423

EDMONTON OILERS
2011-12 Results: 3-1-0
Overall History: 39-34-6



			ring b	у Ре	riod			Sh	ots b	у Ре	eriod		Power	Penalties/		Goalie	
Date	Орр.	1	2	3	ОТ	SO	F	1	2	3	ОТ	Tot.	Plays	Minutes	GWG	(Saves-Shots)	Attn.
1/13	ANAHEIM	1	3	1	-	-	5	8	12	8	-	28	2-3	3-9	Blake	Hiller (33-33)	
	at Edmonton	0	0	0	-	-	0	8	15	10	-	33	0-2	4-11		KHABIBULIN (11-14), Dubnyk	(12-14) 16,839
3/5	at ANAHEIM	1	0	3	-	-	4	11	8	11	-	30	1-2	1-2	Perry	Hiller (34-36)	13,596
	Edmonton	0	1	1	-	-	2	4	22	10	-	36	1-1	4-8		Khabibulin (26-30)	
4/1	at ANAHEIM	1	0	0	-	-	1	8	10	15	-	33	0-5	6-18		Hiller (13-15)	17,266
	Edmonton	2	0	0	-	-	2	4	6	5	-	15	0-1	9-24	Hartikainen	Dubnyk (32-33)	
4/5	ANAHEIM (ot)	0	2	0	1	-	3	2	11	3	1	17	0-1	2-7	Getzlaf	Deslauriers (24-26)	
	at Edmonton	0	1	1	0	-	2	11	7	7	1	26	0-1	2-7		Dubnyk (14-17)	16,839
TOTAL	.S	Sco	ring b	y Pe	riod			Sh	ots b	у Ре	eriod		Power	Penalties/	Goalie		Tot. Attr
	Орр.	1	2	3	OT	· S0	F	1	2	3	OT	Tot.	Plays	Minutes	(Saves -	Shots)	Avg. At
	ANAHEIM	3	5	4	1	-	13	29	41	37	1	108	3-11	12-36	Hiller (80)-84)	64,540
	Edmonton	2	2	2	0	-	6	27	50	32	1	110	1-5	19-50	Khabibu	lin (37-44), Dubnyk (58-64)	16,135



2011-12 SEASON SERIES

FLORIDA PANTHERS 2011-12 Results: 1-0-0 Overall History: 10-9-4



		Scoring by Period						Sn	ots i	у Р	erioa		Power	Penaities/		Goalle	
Date	Орр.	1	2	3	ОТ	SO) F	1	2	3	ОТ	Tot.	Plays	Minutes	GWG	(Saves-Shots)	Attn.
	ANAHEIM	1 0 1				2	11	8	8	-	27	0-2	4-13	Selanne	Hiller (31-31)		
	at Florida	0 0 0 0				10	10	11	-	31	0-4	3-9		Theodore (25-26)	15,945		

LOS ANGELES KINGS 2011-12 Results: 1-3-2 Overall History: 47-39-22



	ate Opp.	Sco	ring b	y Pe	riod			Sh	ots b	у Ре	eriod		Power	Penalties/		Goalie	
Date	Орр.	1	2	3	ОТ	SO	F	1	2	3	ОТ	Tot.	Plays	Minutes	GWG	(Saves-Shots)	Attn.
11/16	ANAHEIM	0	0	1	0	0	1	5	7	9	3	24	1-4	6-12		Hiller (36-37)	
	at Los Angeles (so)	0	1	0	0	1	2	17	12	7	1	37	1-6	4-8	Williams	Quick (23-24)	18,118
11/17	at ANAHEIM	0	1	2	-	-	3	13	11	14	-	38	1-4	6-15		Ellis (31-35)	15,412
	Los Angeles	0	2	3	-	-	5	14	13	9	-	36	1-4	5-13	Kopitar	Quick (35-38)	
12/6	at ANAHEIM	2	0	1	-	-	3	7	12	8	-	27	0-2	2-4	Ryan	Hiller (37-39)	14,419
	Los Angeles	0	1	1	-	-	2	8	8	23	-	39	0-2	2-4		Quick (24-27)	
12/22	ANAHEIM	0	1	1	0	-	2	9	6	5	2	22	0-3	6-15		Hiller (32-34)	_
	at Los Angeles (so)	0	1	1	0	1	3	13	12	8	1	34	0-4	5-13	Brown	Quick (20-22)	18,118
3/3	ANAHEIM	1	1	0	-	-	2	12	8	11	-	31	0-4	5-13		Hiller (16-19)	
	at Los Angeles	1	2	1	-	-	4	7	5	8	-	20	2-4	5-13	Carter	Quick (29-31)	18,301
3/16	at ANAHEIM	0	1	1	-	-	2	8	6	6	-	20	1-3	4-8		Hiller (39-42)	17,367
	Los Angeles	3	0	1	-	-	4	14	19	10	-	43	0-3	4-8	Williams	Quick (18-20)	
TOTALS		Sco	ring b	y Pe	riod			Sh	ots b	у Ре	riod		Power	Penalties/	Goalie		Tot. Attn
	Opp.	1	2	3	OT	SO		1	2	3	OT	Tot.	Plays	Minutes	(Saves - Shots)		Avg. Attr
	ANAHEIM	3	4	6	0	0	13	54		53	5	162	3-20	29-67	Hiller (160-171),	Ellis (31-35)	101,735
	Los Angeles	4	7	7	0	2	20	73	69	65	2	209	4-23	25-59	Quick (149-162)		16,956

MINNESOTA WILD **2011-12 Results:** 2-2-0 **Overall History:** 19-16-9



		Sco	ring b	у Ре	riod			Sh	ots k	у Р	eriod		Power	Penalties/		Goalie	
Date	Орр.	1	2	3	ОТ	so	F	1	2	3	ОТ	Tot.	Plays	Minutes	GWG	(Saves-Shots)	Attn.
10/27	ANAHEIM	1	1	1	-	-	3	4	7	5	-	16	2-6	5-10	Getzlaf	Hiller (23-25)	
	at Minnesota	0	1	1	-	-	2	8	11	6	-	25	2-5	6-12		Backstrom (13-16)	15,723
11/13	at ANAHEIM	0	1	1	-	-	2	7	13	14	-	34	0-3	5-10		HILLER (12-15), Ellis (11-11)	13,803
	Minnesota	3	0	0	-	-	3	15	8	3	-	26	0-4	4-8	Spurgeon	Backstrom (32-34)	
12/4	at ANAHEIM	2	0	1	-	-	3	9	4	14	-	27	1-3	4-11		Hiller (31-35)	14,002
	Minnesota	1	2	2	-	-	5	17	13	6	-	36	1-3	4-11	Johnson	Harding (24-27)	
2/14	ANAHEIM	0	0	2	-	-	2	5	10	10	-	25	0-4	5-13	Perry	Hiller (17-18)	
	at Minnesota	1	0	0	-	-	1	5	4	9	-	18	0-4	5-13		Harding (23-25)	17,552
TOTAL	.S	Sco	ring b	у Ре	riod			Sh	ots b	у Р	eriod		Power	Penalties/	Goalie		Tot. Attn.
	Орр.	1	2	3	OT	SO) F	1	2	3	OT	Tot.	Plays	Minutes	(Saves -	Shots)	Avg. Attn
	ANAHEIM	3	2	5	-	-	10	25	34	43	-	102	3-16	19-44	Hiller (83	-78), Ellis (11-11)	61,080
	Minnesota	5	3	3	-	-	11	45	36	24	-	129	3-16	19-44	Backstro	m (45-50), Harding (47-52)	15,270

MONTREAL CANADIENS **2011-12 Results:** 1-0-0 Overall History: 10-9-3



		Sco	ring b	у Ре	riod			Sh	ots	by P	eriod		Power	Penalties/		Goalie	
Date	Орр.	1	2	3	01	SC) F	1	2	3	OT	Tot.	Plays	Minutes	GWG	(Saves-Shots)	Attn.
11/30	at ANAHEIM	1	1	2	-	-	4	7	11	9	-	27	2-7	7-14	Smith-Pelly	Hiller (19-20)	13,237
	Montreal	1	0	0	-	-	1	7	10	3	-	20	0-7	6-14		Budaj (23-26)	

ANAHEIM DUCKS



NASHVILLE PREDATORS 2011-12 Results: 0-4-0 Overall History: 27-18-7



	t- 0	Sco	oring b	у Ре	riod			Sh	ots t	y P	eriod		Power	Penalties/		Goalie	
Date	Орр.	1	2	3	ОТ	SC	F	1	2	3	OT	Tot.	Plays	Minutes	GWG	(Saves-Shots)	Attn.
10/29	ANAHEIM	0	0	0	-	-	0	7	10	3	-	20	0-1	8-26		Hiller (26-29)	
	at Nashville	2	0	1	-	-	3	16	7	6	-	29	1-6	5-16	Hornqvist	Rinne (20-20)	16,395
11/9	at ANAHEIM	1	1	0	-	-	2	11	11	11	-	33	0-5	3-6		Hiller (28-32)	13,529
	Nashville	2	1	1	-	-	4	12	12	8	-	32	0-3	5-10	Erat	Rinne (31-33)	
12/10	ANAHEIM	0	1	1	-	-	2	5	5	7	-	17	0-2	6-18		Ellis (25-28)	
	at Nashville	0	1	2	-	-	3	7	13	8	-	28	1-4	4-14	Tootoo	Rinne (15-17)	17,113
3/18	at ANAHEIM	1	0	0	-	-	1	9	13	9	-	31	0-1	5-18		Hiller (24-26)	14,978
	Nashville	0	0	3	-	-	3	8	8	11	-	27	1-4	1-2	Fisher	Lindback (30-31)	
TOTAL	.S	Sco	ring b	у Ре	riod			Sh	ots k	у Р	eriod		Power	Penalties/	Goalie		Tot. Attn.
	Орр.	1_	2	3	OT	SC) F	1	2	3	ОТ	Tot.	Plays	Minutes	(Saves	- Shots)	Avg. Attn.
	ANAHEIM	2	2	1	-	-	5	32	39	30	-	101	0-9	22-68	Hiller (7	8-87), Ellis (25-28)	62,015
	Nashville	4	2	7	-	-	13	43	40	33	-	116	3-17	15-42	Rinne (6	66-70), Lindback (30-31)	15,504

NEW JERSEY DEVILS 2011-12 Results: 0-0-1 Overall History: 8-13-3



		Sco	ring b	у Ре	riod			Sh	ots t	ру Р	eriod		Power	Penalties/		Goalie	
Date	Орр.	1	2	3	ОТ	SC	F	1	2	3	OT	Tot.	Plays	Minutes	GWG	(Saves-Shots)	Attn.
2/17	ANAHEIM	0	1	1	0	-	2	11	12	13	-	38	0-3	2-7		Hiller (25-27)	
	at New Jersey (so)	0	2	0	0	1	3	6	9	9	3	27	0-1	4-11	Elias	Brodeur (36-38)	15,312

NEW YORK ISLANDERS 2011-12 Results: 1-0-0 Overall History: 9-10-5



		Sco	ring b	у Ре	riod			Sh	ots	by P	eriod		Power	Penalties/		Goalie	
Date	Орр.	1	2	3	01	r sc	F	1	2	3	OT	Tot.	Plays	Minutes	GWG	(Saves-Shots)	Attn.
1/6	at ANAHEIM	0	1	3	-	-	4	3	9	8	-	20	0-2	3-6	Getzlaf	Hiller (19-21)	13,892
	NY Islanders	0	1	1	-	-	2	8	8	5	-	21	0-3	2-4		Nabokov (16-20)	

NEW YORK RANGERS 2011-12 Results: 1-0-1 Overall History: 13-6-4



		Sco	ring b	y Pe	riod			Sh	ots l	у Р	eriod		Power	Penalties/		Goalie	
Date	Орр.	1	2	3	ОТ	SO) F	1	2	3	ОТ	Tot.	Plays	Minutes	GWG	(Saves-Shots)	Attn.
10/8	at ANAHEIM (so)	1	0	0	0	1	2	7	9	10	2	28	0-6	10-23	Ryan	Hiller (14-15)	13,800
	NY Rangers (Stokholm)	0	0	1	0	0	1	5	7	3	0	15	0-7	9-21		Lundqvist (27-28)	
11/3	ANAHEIM	0	1	0	0	0	1	2	10	15	1	28	0-2	6-15		Hiller (24-25)	
	at NY Rangers (so)	1	0	0	0	1	2	10	9	4	2	25	0-4	4-11	Gaborik	Lundqvist (27-28)	18,200
TOTAL	.S	Sco	ring b	y Pe	riod			Sh	ots l	у Р	eriod		Power	Penalties/	Goalie		Tot. Attn.
	Орр.	1	2	3	ОТ	SC) F	1	2	3	OT	Tot.	Plays	Minutes	(Saves - S	Shots)	Avg. Attn.
	ANAHEIM	1	1	0	0	1	3	9	19	25	3	56	0-8	16-38	Hiller (38-	40)	32,000
	NY Rangers	1	0	1	0	1	3	15	16	7	2	40	0-11	13-32	Lundqvist	(54-56)	16,000

OTTAWA SENATORS 2011-12 Results: 1-0-0 Overall History: 12-7-4



		Sco	ring b	у Ре	riod			Sh	ots b	ру Р	eriod		Power	Penalties/		Goalie	
Date	Орр.	1	2	3	01	r sc	F	1	2	3	OT	Tot.	Plays	Minutes	GWG	(Saves-Shots)	Attn.
1/21	at ANAHEIM	0	2	0	-	-	2	10	11	8	-	29	0-3	2-4	Visnovsky	Hiller (31-32)	15,500
	Ottawa	0	0	1	-	-	1	9	10	13	-	32	0-2	3-6		Anderson (27-29)	



PHILADELPHIA FLYERS 2011-12 Results: 0-1-0 Overall History: 9-9-6



		Sco	oring b	у Ре	riod			Sh	ots I	ру Р	eriod		Power	Penalties/		Goalie	
Date	Орр.	1	2	3	01	SC	F	1	2	3	ОТ	Tot.	Plays	Minutes	GWG	(Saves-Shots)	Attn.
12/2	at ANAHEIM	2	1	0	0	-	3	8	9	4	1	22	1-3	11-22		Hiller 43-47)	15,975
	Philadelphia (ot)	0	1	2	1	-	4	12	14	13	8	47	3-9	5-10	Giroux	Bryzgalov (19-22)	

PHOENIX COYOTES
2011-12 Results: 3-3-0
Overall History: 53-28-14



0 10.u.																	
		Sco	oring b	у Ре	riod			Sh	ots b	у Р	eriod		Power	Penalties/		Goalie	
Date	Орр.	1	2	3	ОТ	SO	F	1	2	3	ОТ	Tot.	Plays	Minutes	GWG	(Saves-Shots)	Attn.
10/23	at ANAHEIM	2	1	1	-	-	4	9	13	11	-	33	0-4	4-11		Hiller (14-19), Ellis (16-16)	13,240
	Phoenix	2	3	0	-	-	5	10	13	12	-	35	0-3	5-13	Yandle	Smith (29-33)	
11/23	ANAHEIM	1	0	1	-	-	2	5	3	13	-	21	0-2	10-28		Hiller (25-29)	
	at Phoenix	2	1	1	-	-	4	12	9	8	-	29	1-8	3-6	Vrbata	Smith (19-21)	9,124
12/14	at ANAHEIM	1	2	1	-	-	4	13	7	8	-	28	1-4	3-6	Hagman	Hiller (19-20)	13,428
	Phoenix	0	1	0	-	-	1	7	7	6	-	20	1-3	4-8		Smith (24-28)	
1/18	at ANAHEIM	2	2	2	-	-	6	11	4	6	-	21	1-1	4-8	Beauchemin	Hiller (25-27)	12,281
	Phoenix	1	1	0	-	-	2	13	6	8	-	27	0-4	1-2		Smith (15-21)	
1/31	ANAHEIM	0	3	1	-	-	4	9	11	10	-	30	1-3	3-6	Cogliano	Hiller (25-26)	
	at Phoenix	1	0	0	-	-	1	10	10	6	-	26	0-3	3-6		SMITH (15-18), LaBarbera (11-11) 10,579
3/31	ANAHEIM	0	0	0	-	-	0	21	5	18	-	44	0-6	7-25		Deslauriers (25-29)	
	at Phoenix	1	3	0	-	-	4	7	16	6	-	29	3-4	8-19	Ekman-Larsson	Smith (44-44)	15,856
TOTAL	.S	Sco	oring b	у Ре	riod			Sh	ots k	у Р	eriod		Power	Penalties/	Goalie		Tot. Attn.
	Орр.	1_	2	3	OT	SC	F	1_	2	3	OT	Tot.	Plays	Minutes	(Saves - Sh	ots)	Avg. Attr
	ANAHEIM	6	8	6	-		20	68	43	66	-	177	3-20	31-84	Hiller (108-1	20), Ellis (16-16), Deslauriers (25-2	9)74,508
	Phoenix	7	9	1	-	-	17	59	61	46	-	166	5-25	24-54	Smith (146-	165), LaBarbera (11-11)	12,418

PITTSBURGH PENGUINS 2011-12 Results: 1-0-0 Overall History: 10-12-2



		50	oring i	by Pe	erioa			SII	OLS	Dy P	erioa		Power	Penalues/		Goalle	
Date	Орр.	1	2	3	0	T SC	F	1	2	3	ОТ	Tot.	Plays	Minutes	GWG	(Saves-Shots)	Attn.
2/15	ANAHEIM	0	1	1	-	-	2	8	13	8	-	29	0-3	1-2	Selanne	Hiller (25-26)	
	at Pittsburgh	1	0	0	-	-	1	13	7	6	-	26	0-1	3-6		Fleury (27-29)	18,482

 ST. LOUIS BLUES

 2011-12 Results:
 2-2-0

 Overall History:
 31-32-9



		Sco	ring b	у Ре	riod			Sh	ots b	у Р	eriod		Power	Penalties/		Goalie	
Date	Орр.	1	2	3	ОТ	so	F	1	2	3	OT	Tot.	Plays	Minutes	GWG	(Saves-Shots)	Attn.
10/16	at ANAHEIM	1	0	3	-	-	4	10	6	7	-	23	1-4	5-10	Perry	Hiller (28-30)	14,555
	St. Louis	0	1	1	-	-	2	11	10	9	-	30	0-4	5-10		Halak (19-23)	
12/8	ANAHEIM	1	0	1	-	-	2	4	9	10	-	23	0-2	4-8		Hiller (20-23)	_
	at St. Louis	1	2	1	-	-	4	11	5	8	-	24	0-1	5-10	Oshie	Halak (21-23)	18,596
3/8	ANAHEIM	0	1	0	-	-	1	5	10	10	-	25	0-3	4-8		Hiller (24-27)	_
	at St. Louis	0	1	2	-	-	3	9	11	7	-	27	2-4	3-6	Berglund	Halak (24-25)	19,150
3/21	at ANAHEIM	1	1	2	-	-	4	5	10	7	-	22	1-4	3-6	Blake	Hiller (35-38)	14,494
	St. Louis	2	0	1	-	-	3	15	8	15	-	38	0-2	5-10		Halak (18-22)	
TOTAL	S	Sco	ring b	у Ре	riod			Sh	ots k	у Р	eriod		Power	Penalties/	Goalie		Tot. Attn.
	Орр.	1_	2	3	OT	SO	F	1	2	3	ОТ	Tot.	Plays	Minutes	(Saves - S	ihots)	Avg. Attn
	ANAHEIM	3	2	6	-	-	11	24	35	34	-	93	2-13	16-32	Hiller (107	-118)	66,795
	St. Louis	3	4	5	-	-	12	46	34	39	-	119	2-11	18-36	Halak (82-	93)	33,398



SAN JOSE SHARKS
2011-12 Results: 5-1-0
Overall History: 50-50-8



		Sco	oring b	у Ре	riod			Sh	ots b	у Р	eriod		Power	Penalties/		Goalie	
Date	Орр.	1	2	3	ОТ	SO	F	1	2	3	OT	Tot.	Plays	Minutes	GWG	(Saves-Shots)	Attn.
10/14	at ANAHEIM	1	0	0	-	-	1	4	13	6	-	23	0-2	5-10	Macenauer	Hiller (31-31)	17,243
	San Jose	0	0	0	-	-	0	11	9	11	-	31	0-4	3-6		Greiss (22-23)	
10/17	ANAHEIM	2	0	1	-	-	3	12	7	3	-	22	1-3	7-17	Perry	Ellis (41-43)	
	at San Jose	0	1	1	-	-	2	10	17	16	-	43	1-6	5-21		Niemi (19-22)	17,562
12/26	ANAHEIM	1	2	0	-	-	3	6	9	8	-	23	0-2	3-9	Cogliano	Hiller (36-38)	
	at San Jose	1	1	0	-	-	2	9	11	18	-	38	0-2	3-9		Niemi (20-23)	17,562
1/4	at ANAHEIM	1	0	0	-	-	1	3	8	16	-	27	0-4	4-8		Hiller (33-36)	14,596
	San Jose	0	2	1	-	-	3	12	17	7	-	36	0-4	3-8	Ferriero	Niemi (26-27)	
3/19	ANAHEIM	2	3	0	-	-	5	14	20	6	-	40	1-2	4-11	Guenin	Deslauriers (27-30)	
	at San Jose	2	1	0	-	-	3	10	11	9	-	30	1-3	3-9		NIEMI (22-26), Greiss (13-14)	17,562
3/28	at ANAHEIM	0	1	2	-	-	3	8	10	9	-	27	0-0	1-2	Selanne	Hiller (28-29)	14,780
	San Jose	0	1	0	-	-	1	8	12	9	-	29	0-1	0-0		Niemi (25-27)	
TOTAL	.S	Sco	oring b	y Pe	riod			Sh	ots k	у Ре	eriod		Power	Penalties/	Goalie		Tot. Attn.
	Орр.	1_	2	3	OT	SO	F	1	2	3	OT	Tot.	Plays	Minutes	(Saves - S	hots)	Avg. Attn.
	ANAHEIM	7	6	3	-	-	16	47	67	48		162	2-13	24-57	•	·134), Ellis (41-43), Deslauriers (27-3	
	San Jose	3	6	2	-	-	11	60	77	70	-	207	2-20	17-53	Niemi (112	-125), Greiss (35-37)	16,551

TAMPA BAY LIGHTNING 2011-12 Results: 0-1-0 Overall History: 14-9-1



		Sco	ring l	у Ре	riod			Sh	ots l	ру Р	eriod		Power	Penalties	1	Goalie	
Date	Орр.	1	2	3	01	SC) F	1	2	3	ОТ	Tot.	Plays	Minutes	GWG	(Saves-Shots)	Attn.
2/21	ANAHEIM	0	2	0	-	-	2	8	11	11	-	30	0-2	2-4		Hiller (13-16)	
	at Tampa Bay	2	1	0	-	-	3	7	6	3	-	16	1-2	2-4	Purcell	Garon (28-30)	18,309

TORONTO MAPLE LEAFS 2011-12 Results: 0-1-0 Overall History: 9-18-5



		Sco	ring b	у Ре	riod			Sho	ots b	у Р	eriod		Power	Penalties/		Goalie	
Date	Орр.	1	2	3	ОТ	SC) F	1	2	3	OT	Tot.	Plays	Minutes	GWG	(Saves-Shots)	Attn.
11/27	at ANAHEIM	1	0	1	-	-	2	10	7	11	-	28	1-2	4-8	Crabb	Hiller (23-27)	13,685
	Toronto	2	1	2	-	-	5	10	12	6	-	28	1-4	2-4		Gustavsson (26-28)	

VANCOUVER CANUCKS 2010-11 Results: 2-1-1 Overall History: 28-33-14



		Sco	ring b	у Ре	riod			Sh	ots t	у Р	eriod		Power	Penalties/		Goalie	
Date	Орр.	1	2	3	ОТ	SO	F	1	2	3	ОТ	Tot.	Plays	Minutes	GWG	(Saves-Shots)	Attn.
11/11	at ANAHEIM	0	4	0	-	-	4	9	10	2	-	21	2-5	6-15	Holland	Hiller (38-41)	17,339
	Vancouver	0	0	3	-	-	3	11	8	22	-	41	1-5	5-24		LUONGO (15-19), Schneider (2-2)	
12/29	at ANAHEIM	0	0	2	-	-	2	8	13	11	-	32	0-6	1-2		HILLER (12-16), Ellis (14-15)	17,544
	Vancouver	2	2	1	-	-	5	13	8	10	-	31	0-1	6-12	Raymond	Schneider (30-32)	
1/15	ANAHEIM	1	2	1	-	-	4	10	12	12	-	34	1-3	3-6	Blake	Hiller (21-23)	
	at Vancouver	1	0	1	-	-	2	3	9	11	-	23	1-3	3-6		Luongo (30-34)	18,890
4/3	ANAHEIM	2	2	0	0	0	4	12	10	1	1	24	1-3	5-10		Hiller (35-39)	
	at Vancouver (so)	2	2	0	0	1	5	14	9	12	4	39	0-5	3-6	Edler	Luongo (11-15), SCHNEIDER (9-9)	18,890
TOTAL	S	Sco	ring b	y Pe	riod			Sh	ots t	у Р	eriod		Power	Penalties/	Goalie		Tot. Attn.
	Орр.	1	2	3	ОТ	SO	F	1	2	3	ОТ	Tot.	Plays	Minutes	(Saves - Sh	nots)	Avg. Attr
	ANAHEIM	3	8	3	0	0	14	39	45	26	1	111	4-17	15-33	Hiller (106-	119), Ellis (14-15)	72,663
	Vancouver	5	4	5	0	1	15	41	34	55	4	134	2-14	1748	Luongo (56	-68), Schneider (41-43)	18,166



WASHINGTON CAPITALS 2011-12 Results: 0-0-1 Overall History: 13-9-3



		Sco	ring b	у Ре	riod			Sh	ots b	у Ре	eriod		Power	Penalties/		Goalie	
Date	Орр.	1	2	3	ОТ	SO	F	1	2	3	OT	Tot.	Plays	Minutes	GWG	(Saves-Shots)	Attn.
11/1	ANAHEIM	2	1	1	0	-	4	6	5	4	0	15	1-1	4-11		Hiller (35-40)	
	at Washington (ot)	0	2	2	1	-	5	9	12	18	1	40	0-3	2-7	Backstrom	Vokoun (11-15)	18,506
Overal	I History: 7-6-1	Sco	ring b	y Pe	riod	•		Sh	ots b	у Ре	eriod		Power	Penalties/		Goalie	
Date	0								_	_							
Date	Орр.	1	2	3	ОТ	SO	F	1	2	3	ОТ	Tot.	Plays	Minutes	GWG	(Saves-Shots)	Attn.
12/17	ANAHEIM	2	0	1	<u> </u>	· SO	3 3	10	11	3 15		Tot. 36	Plays 1-4	Minutes 4-11	GWG	(Saves-Shots) Ellis (26-31)	Attn.

NHL FINAL STANDINGS

33)

WESTERN CONFERENCE

PACIFIC DIVISION	Ī											
	GP	W	L	OT	GF	GA	PTS					
Phoenix (3)	82	42	27	13	216	207	97					
San Jose (7)	82	43	29	10	228	210	96					
Los Angeles (8)	82	40	27	15	194	179	95					
Dallas (10)	82	42	35	5	211	222	89					
Anaheim (13)	82	34	36	12	204	231	80					
CENTRAL DIVISIO	N											
	GP	W	L	OT	GF	GA	PTS					
St. Louis (2)	82	49	22	11	210	165	109					
Nashville (4)	82	48	26	8	237	210	104					
Detroit (5)	82	48	28	6	248	203	102					
Chicago (6)	82	45	26	11	248	238	101					
Columbus (15)	82	29	46	7	202	262	65					
NORTHWEST DIVISION												
	GP	W	L	OT	GF	GA	PTS					
Vancouver (1)	82	51	22	9	249	198	111					
Calgary (9)	82	37	29	16	202	226	90					
Colorado (11)	82	41	35	6	208	220	88					
Minnesota (12)	82	35	36	11	177	226	81					
Edmonton (14)	82	32	40	10	212	239	74					
EASTERN CONI	EASTERN CONFERENCE											
NORTHEAST DIVI	SION											
	GP	W	L	OT	GF	GA	PTS					
Boston (2)	82	49	29	4	269	202	102					
Ottawa (8)	82	41	31	10	249	240	92					
Buffalo (9)	82	39	32	11	218	230	89					
Toronto (13)	82	35	37	10	231	264	80					
Montreal (15)	82	31	35	16	212	226	78					
ATLANTIC DIVISION												
	GP	W	L	OT	GF	GA	PTS					
NY Rangers (1)	82	51	24	7	226	187	109					
Pittsburgh (4)	82	51	25	6	282	221	108					
Philadelphia (5)	82	47	26	9	264	232	103					
New Jersey (6)	82	48	28	6	228	209	102					
NY Islanders (14)	82	34	37	11	203	255	79					
SOUTHEAST DIVISION												
SOUTHEAST DIVIS		- /-	_			. .						
	GP	W	L	OT	GF	GA	PTS					
Florida (3)	GP 82	38	26	18	203	227	94					
Florida (3) Washington (7)	GP 82 82	38 42	26 32	18 8	203 222	227 230	94 92					
Florida (3) Washington (7) Tampa Bay (10)	GP 82 82 82	38 42 38	26 32 36	18 8 8	203222235	227 230 281	94 92 84					
Florida (3) Washington (7)	GP 82 82	38 42	26 32	18 8	203 222	227 230	94 92					

(CONFERENCE FINISH IN PARENTHESES)



OVERALL SCORING LEADERS												
			C	A	DTC	. /	DIM	DD	CII	CIA	7 C	DCTC
PLAYER	TEAM	GP	G	A	PTS	+/-	PIM		SH	GW		PCTG
Evgeni Malkin	Pittsburgh	75	50	59 27	109	+18	70	12	0	9	339	14.7
Steven Stamkos	Tampa Bay	82	60	37 65	97	+7 +6	66 29	12	0	12	303	19.8
Claude Giroux	Philadelphia	77 80	28 34	50	93 84		29 36	6 10	0	5	242 232	11.6 14.7
Jason Spezza	Ottawa		34 37	30 46	83	+11 -9	33		0	2 5	310	14.7 11.9
Ilya Kovalchuk	New Jersey	77						10	3			
Phil Kessel	Toronto	82	37	45	82	-10	20	10	0	6	295	12.5
James Neal	Pittsburgh	80	40	41	81	+6	87	18	0	4	329	12.2
John Tavares	NY Islanders	82	31	50	81	-6 +22	26	7	0	8	286	10.8
Henrik Sedin	Vancouver	82	14	67	81	+23	52	8	0	6	113	12.4
Patrik Elias	New Jersey	81	26	52	78	-8	16	8	2	3	164	15.9
Erik Karlsson	Ottawa	81	19	59	78	+16	42	3	0	5	261	7.3
Marian Hossa	Chicago	81	29	48	77	+18	20	9	2	4	248	11.7
Ray Whitney	Phoenix	82	24	53	77	+26	28	8	0	1	185	13.0
Joe Thornton	San Jose	82	18	59	77 	+17	31	4	0	2	156	11.5
Marian Gaborik	NY Rangers	82	41	35	76	+15	34	10	0	7	276	14.9
Jordan Eberle	Edmonton	78	34	42	76	+4	10	10	0	4	180	18.9
Anze Kopitar	Los Angeles	82	25	51	76	+12	20	8	2	2	230	10.9
Martin St. Louis	Tampa Bay	77	25	49	74	-3	16	4	0	3	185	13.5
Jason Pominville	Buffalo	82	30	43	73	-7	12	8	2	5	235	12.8
Loui Eriksson	Dallas	82	26	45	71	+18	12	5	2	3	187	13.9
Eric Staal	Carolina	82	24	46	70	-20	48	7	3	3	262	9.2
Matt Moulson	NY Islanders	82	36	33	69	+1	6	14	0	5	219	16.4
Patrick Sharp	Chicago	74	33	36	69	+28	38	7	1	8	282	11.7
Zach Parise	New Jersey	82	31	38	69	-5	32	7	3	3	293	10.6
Henrik Zetterberg	Detroit	82	22	47	69	+14	47	3	0	4	267	8.2
DEFENSEMEN S	CORING LEA	DERG	2									
PLAYER	TEAM	GP	G	A	PTS	+/-	PIM	PP	SH	GW	I S	PCTG
Erik Karlsson		81	19	A 59	78	+/- +16	42				261	7.3
	Ottawa		19	41	53	+16 -8	42 72	3	0	5	223	7.3 5.4
Dustin Byfuglien	Winnipeg Florida	66 82		41	53 53	-0 -9		4	0	3	131	3.4
Brian Campbell		62 79	4				6	1	0	0		5.4
Zdeno Chara	Boston		12	40	52 51	+33	86	8	0	0	224	
Alex Pietrangelo	St. Louis	81	12	39	51	+16	36	6	0	6	202	5.9
Shea Weber	Nashville	78	19	30	49	+21	46	10	2	1	230	8.3
Alex Edler	Vancouver	82	11	38	49	0	57	3	0	2	252	3.6
INDIVIDUAL LE	EADERS											
GOAL SCORING	j				ASSI	STS						
NAME	TEAM	GP	\mathbf{G}		NAME			TEAM		GP	A	
Steven Stamkos	Tampa Bay	82	60		Henrik	Sedin		Vancouv	ver	82	67	
Evgeni Malkin	Pittsburgh	75	50		Claude	Girou	X	Philadel	phia	77	65	
Marian Gaborik	NY Rangers	82	41		Evgeni	Malki	n	Pittsbur	gh	75	26	
James Neal	Pittsburgh	80	40		Erik Ka			Ottawa	0	81	59	
Alex Ovechkin	Washington	78	38		Joe Tho	ornton		San Jose	!	82	59	
Corey Perry	Anaheim	80	37		Ray W			Phoenix		82	53	
Ilya Kovalchuk	New Jersey	77	37		Patrik l	-		New Jer		81	52	
Phil Kessel	Toronto	82	37		Anze K			Los Ang	-	82	51	
Scott Hartnell	Philadelphia	82	37		Jason S	-		Ottawa	,	80	50	
Matt Moulson	NY Islanders	82	36		John Ta	•		NY Islan	nders	82	50	
Radim Vrbata	Phoenix	77	35		Martin		ıis	Tampa I		77	49	
Michael Ryder	Dallas	82	35		PA Par			NY Islan		80	49	
Erik Cole	Montreal	82	35		Brian C			Florida	-5.010	82	49	
Milan Michalek	Ottawa	77	35		Marian			Chicago	,	81	48	
THE THE PROPERTY	Juana	,,	33		Pavel I			Detroit		70	48	
					- avei L	. atoy ui	••	2011011			10	

NHL STATISTICAL LEADERS

POWER PLAY GOALS					GAME WINNING GOALS							
NAME	TEAM	GP	PP	G	NAME TEAM					GP	GW	
James Neal	Pittsburgh	80	18		Steven Stamkos			Tampa Bay			82	12
Scott Hartnell	Philadelphia	82	16		Radim Vrbata			Phoenix			77	12
Corey Perry	Anaheim	80	14		Johan	Franze	en	Detroit			77 75	10
Matt Moulson	NY Islanders	82	14			i Malk		Pitts	Pittsburgh			9
Alex Ovechkin	Washington	78	13		Brad I	Richard	ls	NY Rangers			82	9
Ryan Callahan	NY Rangers	76	13			Callaha		NY Rangers			76	9
Taylor Hall	Edmonton	61	13			avares			Islan	ders		8
Teemu Selanne	Anaheim	82	12			k Sharp			cago		74	8
Evgeni Malkin	Pittsburgh	75	12			k Marle			Jose		82	8
Steven Stamkos	Tampa Bay	82	12		Pascal	Dupu	is	Pitts	sburg	gh	82	8
INDIVIDUAL ROOKIE SCORING LEADERS												
PLAYER	TEAM	GP	G	\mathbf{A}	PTS		PIM	PP	SH	$\mathbf{G}\mathbf{V}$		PCTG
Gabriel Landeskog	Colorado	82	22	30	52	+20	51	6	0	5	270	8.1
Ryan Nugent-Hopkins	Edmonton	62	18	34	52	-2	16	3	0	2	134	13.4
Adam Henrique	New Jersey	74	16	35	51	+8	7	0	4	3	130	12.3
Matt Read	Philadelphia	79	24	23	47	+13	12	4	2	6	155	15.5
Cody Hodgson	VAN-BÛF	83	19	22	41	+1	10	7	0	3	154	12.3
Carl Hagelin	NY Rangers	64	14	24	38	+21	24	0	2	2	131	10.7
Colin Greening	Ottawa	82	17	20	37	-4	46	4	0	0	184	9.2
Craig Smith	Nashville	72	14	22	36	-9	30	6	0	1	$\frac{172}{1}$	8.1
Jake Gardiner	Toronto	75	7	23	30	-2	18	1	0	0	79	8.9
Sean Couturier	Philadelphia	77	13	14	27	+18	14	0	2	4	116	11.2
GOAL SCORING					ASSISTS							
NAME	TEAM	GP	G		NAM	E		TE	AM		GP	\mathbf{A}
Matt Read	Philadelphia	79	24		Adam	Henri	que	Ne	w Jer	sey	74	35
Gabriel Landeskog	Colorado	82	22				Topkins		nont		62	34
Cody Hodgson	VAN-BUF	83	19			el Land			orad		82	30
Ryan Nugent-Hopkins	Edmonton	62	18			Iagelin			Ran		64	24
Colin Greening	Ottawa	82	17		Matt I				ladel			23
					Jake C	Gardine	r	Tor	onto		75	23
POWER PLAY GO	ALS				GAN	1E WI	INNI	٧G	GO	ALS	,	
NAME	TEAM	GP	GI	N	NAM				\mathbf{AM}		GP	S
Cody Hodgson	VAN-BUF	83	7		Matt F			Phi	ladel	phia		6
Gabriel Landeskog	Colorado	82	6			el Land			orad		82	5
Craig Smith	Nashville	72	6			Couturi			ladel			4
Justin Falk	Carolina	66	5			Henri			w Jer		74	3
Matt Read	Philadelphia	79	4		Cody	Hodgs	on		N-BU		83	3
Colin Greening	Ottawa	82	4			ohans			umb		67	3
Brayden Schenn	Philadelphia	54	4			en Sch			ladel			3
					Andre	w Des	jardin	San	Jose	!	76	3



Am	erican Hockey League											
No.	PLAYER	POS	GP	G	A	PTS	+/-	PIM	PPG	SHG	SOG	SH%
19	Patrick Maroon	LW	75	32	42	74	17	120	12	0	219	14.6
22	* Peter Holland	C	71	23	37	60	8	59	9	0	181	12.7
21	Kyle Palmieri	RW	51	33	25	58	10	53	6	0	217	15.2
23	Dan Sexton	RW	71	13	30	43	-2	22	5	0	238	5.5
14	Jean-Francois Jacques	LW	65	21	19	40	3	95	4	2	118	17.8
26	Riley Holzapfel (total)	C	57	16	21	37	11	42	6	0	66	24.2
		STJ	29	8	7	15	7	8	4	0	34	23.5
		SYR	28	8	14	22	4	34	2	0	32	25.0
27	Mathieu Carle	D	72	6	31	37	7	41	4	0	170	3.5
15	Brandon McMillan	C	55	12	18	30	5	36	2	0	95	12.6
7	Kyle Cumiskey (total)	D	57	6	23	29	1	44	2	0	77	7.8
16	Luca Caputi (total)	LW	60	12	13	25	1	29	5	0	123	9.8
	_	TOR	21	2	1	3	-4	10	1	0	36	5.6
		SYR	39	10	12	22	5	19	4	0	87	11.5
13	Nick Bonino	C	19	6	16	22	0	2	0	0	47	12.8
33	Ryan O'Marra (total)	C	58	9	11	20	15	87	0	1	100	9.0
	•	OKC	40	8	9	17	15	58	0	1	75	10.7
		SYR	18	1	2	3	0	29	0	0	25	4.0
9	* Rick Schofield	C	73	8	9	17	9	28	0	0	88	9.1
18	Mark Bell	C	39	7	10	17	-12	41	3	0	79	8.9
20	Troy Bodie	RW	69	5	10	15	-3	119	1	1	106	4.7
2	Mat Clark	D	62	1	11	12	-1	72	0	0	61	1.6
4	Matt Smaby	D	30	2	7	9	12	46	1	0	31	6.5
3	Sebastian Erixon (total)	D	30	1	7	8	-6	10	1	0	33	3.0
		CHI	30	1	7	8	-6	10	1	0	33	3.0
25	Sean Zimmerman	D	42	1	6	7	12	39	0	0	24	4.2
17	Josh Brittain	LW	38	2	4	6	-2	37	1	0	47	4.3
32	Matt Kennedy	RW	42	1	5	6	5	60	0	0	38	2.6
5	Nate Guenin	D	27	0	5	5	-4	16	0	0	38	0.0
36	* Emerson Etem	RW	2	1	0	1	1	2	0	0	3	33.3
34	Devante Smith-Pelly	RW	4	0	1	1	1	2	0	0	6	0.0
12	Dale Mitchell (total)	RW	4	0	0	0	0	4	0	0	4	0.0
		TOR	2	0	0	0	0	2	0	0	2	0.0
		SYR	2	0	0	0	0	2	0	0	2	0.0
No.	GOALIE		GP	W	L	SOL	MIN	ISO	GA		SV%	
35	Iiro Tarkki		50	24	17	4	2788	2	114	2.45	.925	
43	Jeff Deslauriers		16	6	9	0	864	0	54	3.75	.881	
31	Marco Cousineau		6	3	2	0	343	0	19	3.32	.904	
38	* Igor Bobkov		4	2	1	1	246	0	11	2.68	.913	

^{* -} rookie



Notes:

- Patrick Maroon ranked third in the AHL in regular season scoring, tied for fifth in goals, tied for 10th in assists and tied for eighth in PPG (12)...led the Crunch in points, assists, PPG and plus/minus (+17), and ranked second in goals...was one of three AHL players to record 30 goals and 100 PIM (also Norfolk's Cory Conachar, 34 goals and 111 PIM, and Portland's Brett Sterling, 30 goals and 104 PIM)...had 6-10=16 points in his last 18 contests, 10-15=25 points with a +8 rating in the last 28 games, 16-20=36 points in his last 40 games and 24-31=55 points over the last 57...scored the most single-season points in Syracuse Crunch history since 2005-06 (Andy Delmore, 72) and was sixth all-time in single-season points (five points shy of the record set by Lonny Bohonos in 1995-96 and matched by Bill Bowler in 2000-01)...set career highs in goals, assists and points.
- **Kyle Palmieri** ranked tied for third in the AHL in goals and tied for fifth in the league in GWG (7) despite appearing in at least 22 fewer games than the top two goal scorers...was named a first-team All-Star on Apr. 5, becoming only the second Syracuse Crunch player to be named to the first team (Andy Delmore, 2005-06)...led the Crunch in goals, ranked third in scoring and tied for third in PPG (6)...had 5-9=14 points in his last 18 games and 21-19=40 points in his last 36 contests...his 33 goals were the seventh-highest total in Syracuse Crunch history.
- **Peter Holland** was named the Reebok/AHL Rookie of the month for March after collecting 4-14=18 points with a +12 rating in 15 contests...ranked third on the Crunch in goals and second in assists, PPG (9) and scoring...had 5-13=18 points with a +8 rating in his last 18 contests, 6-16=22 points with a +13 rating in his last 24 games and 19-35=54 points in his last 58...ranked fourth among AHL rookies in scoring, tied for sixth in goals and assists...recorded the highest rookie point total by a Syracuse Crunch player since Derrick Brassard registered 15-36=51 points in 2007-08.
- **Iiro Tarkki** ranked tied for sixth in the AHL in SV%, eighth in wins, fourth in saves and fifth in minutes...led all AHL goaltenders in wins (10) in the month of March, posting a 10-1-0 record with a 2.14 GAA (26 GA/730 MIN) and .933 SV% (360-of-386)...went 11-2-0 in his last 13 decisions.
- Mathieu Carle ranked tied for eighth in assists among AHL defensemen...ranked third overall on the Crunch in assists and led team defensemen in goals, assists and scoring.
- Riley Holzapfel had a seven-game point streak (4-4=8, +8) from Mar. 11-24, tying him with Kyle Palmieri for the longest Crunch point streak of 2011-12...recorded 8-14=22 points in 28 games after being acquired from Winnipeg on Feb. 13...led the AHL in shooting percentage (24.2%) with 16 goals on 66 shots.
- **Emerson Etem** scored his first career professional goal (also the game-winner) on Apr. 15 at Albany in his second game with the Crunch...he was assigned to Syracuse on Apr. 12 following Medicine Hat's (WHL) elimination from the WHL playoffs.

North American Prospects - College

Player	POS	Team	League	GP	G	A	PTS	PIM
Ryan Hegarty	D	U. of Maine	H-East	40	2	12	14	68
Radoslav Illo	C	Bemidji State Univ.	WCHA	30	7	10	17	21
Kevin Lind	D	Notre Dame	CCHA	39	1	2	3	22
Josh Manson	D	Northeastern Univ.	H-East	33	0	4	4	48
Brett Perlini	C	Michigan State Univ.	CCHA	39	9	22	31	22
Nick Pryor	D	U. of Maine	H-East	36	2	11	13	14
Justin Schultz	D	U. of Wisconsin	WCHA	37	16	28	44	12
Chris Wagner	C	Colgate Univ.	ECAC	38	17	34	51	69

^{* -} rookie, x – inactive



Notes:

- Justin Schultz was named a 2012 Hobey Baker Memorial Award Top-10 finalist on Mar. 15, becoming Wisconsin's first two-time finalist for the award...on Mar. 8, became the third player in WCHA history to win two WCHA Defensive Player of the Year awards (also 2011) and was also honored as a 2012 First-Team All-WCHA defenseman...upon elimination from the WCHA playoffs, ranked tied for 12th among all NCAA D-1 players in scoring and was tied for 14th in assists...led all NCAA D-1 defensemen in goals, assists and scoring, and was the only defenseman ranked in the top 30 among all NCAA scorers in 2011-12...led Wisconsin in goals, plus/minus (+11) and shots (110), co-led in PPG (7), and ranked second in assists and scoring...became the first Badger defenseman to lead the team in scoring...had a career-high 10-game point streak (4-12=16) from Oct. 8-Nov. 11, 2011...recorded 40-73=113 career points in his first three years, becoming the first Badger defenseman to collect at least 100 since Brian Rafalski did so in 1994-95...was the 12th Wisconsin defenseman to reach 100 career points and only the sixth to do so in three seasons or less...his 40 career goals rank third all-time among Wisconsin defensemen (two shy of leader Craig Norwich, 42).
- Chris Wagner, who signed a three-year entry-level contract with Anaheim on Apr. 3, ranked tied for fourth among all NCAA D-1 players in scoring and fifth in assists...led all underclassmen in the nation in scoring...co-led the ECAC in scoring (with teammate and Hobey Baker Memorial Award finalist Austin Smith) and ranked second in assists with 15-24=39 points in 27 contests in conference play...led Colgate in assists, and ranked second in goals and scoring...recorded the second-most points in one season for Colgate since former Duck Andy McDonald (58 points) did so in 1999-00 (teammate Austin Smith has the most since 1999-00, scoring 36-21=57 points this year)...collected the most assists in a single season (34) since 1994-95 (Mike Harder, 36)...is Colgate's highest-scoring sophomore since 1994-95 (Harder, 58 points)...had a careerhigh 11-game point streak (7-10=17) from Feb. 4-Mar. 16...accolades for his sophomore season include ranking among the top three finalsts for the ECAC Best Defensive Forward Award, as well as Second Team ECAC All-League honors.
- Brett Perlini co-led Michigan State in assists and ranked second in scoring with 9-22=31 points in 39 games.

North American Prospects – Juniors											
Player	POS	Team	League	GP	G	A	PTS	S PIM	+/-		
Joseph Cramaro	ossa C	TOTAL	OHL	44	14	13	27	83	-12		
_		Belleville	OHL	29	8	8	16	43	-10		
		Mississauga	OHL	15	5	6	11	40	-2		
		Playoffs		6	2	2	4	18	1		
Emerson Etem	RW	Medicine Hat	WHL	65	61	46	107	32	29		
		Playoffs		5	7	5	12	6	11		
Rickard Rakell	RW	Plymouth	OHL	60	28	34	62	12	9		
		Playoffs		13	2	10	12	0	2		
Andy Welinski	D	Green Bay	USHL	53	15	21	36	35	34		
Goalies											
Player	Team	League GP	W L	OTL	SO	L	SO	MINS	GA	GAA	SV%
Igor Bobkov	Kingston	OHL 58	17 32	2	4		1	3300	200	3.64	.902
John Gibson	Kitchener	OHL 32	21 10	0	0		1	1897	87	2.75	.928
		Playoffs 12	8 3	0	0		1	690	25	2.17	.948

Notes:

- Upon elimination from the WHL playoffs in the second round, **Emerson Etem** ranked third in the WHL in playoff goals and fourth in scoring...among playoff leaders at the time, he co-led in GWG (2), ranked second in SHG (1) and was tied for third in PPG (3)...during Medicine Hat's four-game sweep of Saskatoon in the WHL quarterfinals, scored a hat trick (3-0=3, +3) in a 3-2 overtime win in Game 3 on Mar. 27...had a five-point game (2-3=5) in Game 2 on Mar. 24...the Tigers were swept in their semifinal series against Moose Jaw...in the regular season, led the Canadian Hockey League (WHL, OHL, QMJHL) in goals (61), SHG (10) and co-led the CHL in GWG (11)...ranked seventh in the WHL in scoring and was tied for sixth among league leaders in PPG (17)...scored his 59th and 60th goals of the season on Mar. 10 at Lethbridge, becoming the first WHL player to score 60 goals in a season since 2000-01, when Swift Current's Layne Ulmer scored 63 goals in 68 games... scored his 50th and 51st goals on Feb. 12 vs. Brandon in his 50th game of the season (Medicine Hat has played 57), becoming the first player to score 50 goals in his first 50 games-or-less since Ulmer (Swift Current) scored 50 in his first 47 games in 2000-01...had a career-high 11-game goal-scoring streak (16-2=18) from Dec. 10-Jan. 27, the WHL's longest goal-scoring streak since the 2003-04 season (Swift Current's Jeremy Williams had a 13-game goal-scoring streak from Nov. 5-Dec. 3,



2003)...his 10 SHG are the most by any WHL player since Pavel Brendl (Calgary) scored 10 in 1998-99...had a career-high and then-WHL season-high 19-game point streak (23-9=32) from Dec. 10-Feb. 15...also had a 17-game point streak (23-16=39) from Sept. 28-Nov. 5...twice posted an eight-game goal-scoring streak, from Oct.18-Nov. 5 (10-8=18) and Sept. 28-Oct. 12 (13-4=17)...led Medicine Hat in goals, assists, points, plus/minus (+29), SHG and co-led in PPG...was named the WHL Player of the Week on two occasions: Mar. 5-11 and Oct. 3-9.

- John Gibson led all OHL goaltenders in playoff SV% (.947) and ranked second among league leaders in GAA (2.34)...also ranked tied for second in playoff wins (8-3-1 record in 13 appearances) after backstopping Kitchener to the OHL conference finals...Kitchener eliminated Owen Sound in the quarterfinals (4-1) and Plymouth in the semifinals (4-3)...was named the Vaughn CHL Goaltender of the Week after posting a 1-1 record with a 1.00 GAA, .976 SV% and one shutout in the first two games of Kitchener's semifinal series against Plymouth...in the regular season, led the CHL (OHL, QMJHL and WHL) in SV% (minimum 30 games) and ranked seventh in the OHL in GAA...led all OHL rookie goaltenders in SV%, GAA and wins...signed a three-year entry-level contract on Mar. 15.
- -Rickard Rakell, upon elimination from the OHL playoffs, ranked tied for seventh in the league in playoff assists...led Plymouth in assists and ranked third in points.
- **Igor Bobkov** ranked second in the OHL in saves (1,839), and fourth in minutes (3,330) and games played...led Kingston in all major statistical categories for goaltenders...was assigned to the Syracuse Crunch (AHL) on Mar. 20.
- **Andy Welinski** co-leads all USHL defensemen in goals and GWG (4), while ranking tied for fourth in the league among blueliners...also ranked tied for third among all USHL players in plus/minus.

European Prospects

	1			
All T	Junior	statistics	through	Apr. 10)


Player	POS	Team	League	GP	G	A	PTS	PIM
Andreas Dahlstrom C		AIK	SEL	1	0	0	0	0
		Almtuna	SWE-2	30	1	1	2	6
		Arlanda	SWE-3	11	0	3	3	2
Max Friberg	LW	Timra	SWE	48	5	5	10	8
· ·		Playoffs		7	3	2	5	2
Tim Heed	D	Malmo	SWE-2	47	4	26	30	10
		Playoffs		6	1	2	3	0
William Karlsson	C	Vasteras	SWE-2	46	12	33	45	6
Sami Vatanen	D	JyP HT Jyvaskyla	FNL	49	14	28	42	40
		Playoffs		4	2	0	2	4

Notes:

- Sami Vatanen ranked tied for second in goals among league defensemen in four SM-Liiga playoffs (2-0=2, +2)...suffered an ankle injury on Mar. 28 and is listed as out for the remainder of the season...ranked second among all SM-Liiga defensemen in goals and scoring with 14-28=42 points in 49 games...also ranked tied for second among league blueliners in PPG (6)...set career highs in goals and points (previously 11-20=31 points in 2010-11)...scored 6-13=19 points in 14 games after suffering a broken finger on Jan. 3 (missed 10 games due to the injury)...ended the regular season on a nine-game point streak (3-11=14, +8).
- **William Karlsson** ranked tied for fourth among all Allsvenskan (Sweden's second division) skaters in assists and was tied for 11th in scoring with 12-33=45 points in 46 games...was named the best junior player in the Allsvenskan, earning Vasteras a 100,000 SEK monetary bonus towards youth hockey.
- **Tim Heed** led all Allsvenskan (Sweden's second division) defensemen in assists and ranked second among blueliners in scoring with 4-26=30 points in 47 games.



ANAHEIM DUCKS 2011-12 TEAM PHOTO



Front Row (L-R) Jonas Hiller, Executive Vice President /COO Tim Ryan, Senior Vice President of Hockey Operations David McNab, Executive Vice President/General Manager Bob Murray, Owner Henry Samueli, Teemu Selanne, Ryan Getzlaf, Saku Koivu, Owner Susan Samueli, CEO Michael Schulman, Head Coach Bruce Boudreau, Dan Ellis, Jeff Deslauriers.

Second Row (L-R) Vice President - The Rinks Art Trottier, Vice President of Human Resources Jay Scott, AAM Vice President of Operations Kevin Starkey, Director of Player Personnel Rick Paterson, Video Coordinator Joe Piscotty, Francois Beauchemin, Jason Blake, Lubomir Visnovsky, Andrew Cogliano, Assistant Coach Bob Woods, Assistant Coach Brad Lauer, Vice President of Multi-Media and Community Development Aaron Teats, Vice President of Finance/CFO Doug Heller, AAM Vice President of Finance Angela Wergechik.

Third Row (L-R) Assistant Equipment Manager Chris Aldrich, Equipment Manager Doug Shearer, Goaltending Consultant Pete Peeters, Niklas Hagman, Bobby Ryan, Corey Perry, Toni Lydman, Sheldon Brookbank, Cam Fowler, Strength & Conditioning Coach Sean Skahan, Head Athletic Trainer Tim Clark, Assistant Athletic Trainer Rick Burrill.

Back Row (L-R) Equipment Assistant Chris Kincaid, Kyle Palmieri, Devante Smith-Pelly, Nate Guenin, George Parros, Luca Sbisa, Nick Bonino, Matt Beleskey, Rod Pelley, Massage Therapist James Partida.