

2019-20 MEDIA GUIDE





SATURDAY, FEBRUARY 15 @ 6:00 PM

COLORADOAVALANCHE.COM

TABLE OF CONTENTS

Season Breakdown 133-134 Transactions 138-134 Transactions	Table of Contents	.1 Scoring Summary
THE COLORADO AVALANCHE		
E. Stanley Kroenke	THE COLORADO AVALANCHE	
E. Stanley Kroenke	Avalanche Directory4	-5 Injuries
Josh Kroenke 8-9 Jose Sakic. 10-11 Playoff Results 14-15 Playoff Player Game-by-Game 14-147 Playoff Player Game-by-Game 149-150 Playoff Cameral Mayoff Player Game-by-Game 149-150 Playoff Cameral Mayoff Player Game-by-Game 149-150 Playoff Cameral Mayoff Cameral Mayoff Player Game-by-Game 149-150 Playoff Cameral Mayoff Cam	E. Stanley Kroenke6	
Des Salic 10-11 11 12 12 13 14 15 15 15 15 15 16 16 16	Josh Kroenke8	
Craig Billington / Chris MacFarland 12	Joe Sakic10-	
KSE Executive Staff	Craig Billington / Chris MacFarland	
AVALANCHE COACHING STAFF Jarea Bedrair 18-19 Assistant Coaches 20-22 AVALANCHE PLAYERS Mark Alt. 24-25 Mark Alt. 24-25 Mark Alt. 24-27 Mark Barberio. 26-27 Mark Calvert 32-33 All-Time Panalty Shots. 16-34 Mart Calvert 32-33 All-Time Panalty Shots. 16-34 Mart Calvert 32-33 All-Time Panalty Shots. 16-17-18 Mark Calvert 36-37 Mark Time Winning/Losing Records. 172-18 Mark Garberio. 26-26 Mark Garberio. 26-26 Mark Garberio. 26-26 Mark Garberio. 26-26 Mark Calvert 36-26 Mark		
AVALANCHE COACHING STAFF Jared Bednar 18-19 Assistant Coaches AVALANCHE PLAYERS Mark Alt. 24-25 Mark Alt. 24-25 Mark Barberio. 26-27 Andre Burakovsky 30-31 All-Time Attendance 31-59 Franchise Career Leaders 55 Single Season Leaders. 15-16 Mart Calvert 32-33 All-Time Scoring Streaks. 16-16 Mart Calvert 32-33 All-Time Penalty Shots. 167-168 169-177 All-Time Winning/Losing Records. 17-718 All-Time Scoring Leaders 160-162 All-Time Winning/Losing Records 17-718 All-Time Scoring Leaders 160-162 All-Time Winning/Losing Records 17-718 All-Time Scoring Leaders 19-94 All-Time Gallenders 19-94 All-Time Gallenders 19-94 All-Time Gallenders 19-94 All-Time Gallenders 17-718 All-Time Scoring Leaders 17-718 All-Time Scoring Leaders 17-718 All-Time Scoring Leaders 19-94 Avalanche in the All-Star Game 19-95 Avalanche in the All-Star Game 19-96 Avalanche Granizational Roster 19-99 Avalanche Organizational Roster 19-99 Avalanche Gaeson Leaders 19-10-10-10-10-10-10-10-10-10-10-10-10-10-	Avalanche Staff14-	
AVALANCHE COACHING STAFF Jared Bednar 18-19 Assistant Coaches AVALANCHE PLAYERS Mark Alt. 24-25 Mark Alt. 24-25 Mark Barberio. 26-27 Andre Burakovsky 30-31 All-Time Attendance 31-59 Franchise Career Leaders 55 Single Season Leaders. 15-16 Mart Calvert 32-33 All-Time Scoring Streaks. 16-16 Mart Calvert 32-33 All-Time Penalty Shots. 167-168 169-177 All-Time Winning/Losing Records. 17-718 All-Time Scoring Leaders 160-162 All-Time Winning/Losing Records 17-718 All-Time Scoring Leaders 160-162 All-Time Winning/Losing Records 17-718 All-Time Scoring Leaders 19-94 All-Time Gallenders 19-94 All-Time Gallenders 19-94 All-Time Gallenders 19-94 All-Time Gallenders 17-718 All-Time Scoring Leaders 17-718 All-Time Scoring Leaders 17-718 All-Time Scoring Leaders 19-94 Avalanche in the All-Star Game 19-95 Avalanche in the All-Star Game 19-96 Avalanche Granizational Roster 19-99 Avalanche Organizational Roster 19-99 Avalanche Gaeson Leaders 19-10-10-10-10-10-10-10-10-10-10-10-10-10-		FRANCHISE RECORD BOOK
Jared Bednar	AVALANCHE COACHING STAFF	All-Time Record
Assistant Coaches		19 All-Time Attendance 155
AVALANCHE PLAYERS	Assistant Coaches	
AVALANCHE PLAYERS Mark Barberio. 26-27		
Mark Alt		Franchico Carpor Leadore 158
Mark Barbeno. 26-27 Year-by-Year Leaders. 160-162 Year-by-Year Player Statistics. 160-162		25 Single Season Leaders 159-160
All-Time Panalty Streaks		Voar-hy-Voar Loadore 160-169
All Time But Tricks. 164-166 lan Cole 34-35 lan Col		All-Time Scoring Streaks 163
Matt Calvert. 32-33 All-Time Penalty Shots. 167-168		ΔII-Time Hat Tricks 164-166
Tan Cole	Matt Calvert	
J. Compner	lan Cole	
Individual Franchise Records 173-175	J.T. Compher	
All-Time Specialty Teams	Kevin Connauton	
All-Time Soring Leaders 177-183	Joonas Donskoi	
Samuel Girard.	Sheldon Dries	
Name Carave AB-49 A.J. Greer 50-51 Philipp Grubauer 52-55 Frik Johnson 56-59 Tyson Jost 60-61 Nazem Kadri 62-63 Vladislav Kamenev 64-65 Arbon Lindholm 70-71 Nathan Mackinnon 72-77 Valeri Nichushkin 80-81 Matt Nieto 82-83 Mikko Rantanen 84-87 Calle Rosen 88-89 Colin Wilson 90-93 Nikita Zadorov 40-44 Avalanche Granizational Roster 98-99 System Players 100-118 MiNOR LEAGUE AFFILIATES Colarado Sason RECAP ML Standings 126 Avalanche Broadcast Team 256 Auslanche Granizational Roster 199-100-100-100-100-100-100-100-100-100-	Pavel Francouz	
Hyan (raves	Samuel Girard	
A.J. drefer	Ryan Graves	
Prillipp Grübalder	A.J. Greer 50-	
Retired Numbers 196-198	Philipp Grubauer	
Nazem Kadri 62-63 Avalanche Stars of the Week, Month 199	Erik Johnson	
Valadislav Kamenev	Tyson Jost	
Valusiav Karineriev 04-05 Gabriel Landeskog 66-69 Anton Lindholm .70-71 Nathan MacKinnon .72-77 Cale Makar .78-79 Valeri Nichushkin 80-81 Matt Nieto .82-83 Mikko Rantanen .84-87 Calle Rosen .88-89 Colin Wilson .90-93 Nikita Zadorov .94-95 The Last Time It Happened .96 AVALANCHE SYSTEM Individual Franchise Playoff Records .243-244 Avalanche Organizational Roster .98-99 System Players .100-118 Single Season Playoff Leaders .246-251 MINOR LEAGUE AFFILIATES All-Time Playoff Goaltenders .248-251 Mirime Playoff Goaltenders .255-254 Wish CELLANEOUS .2018-198ASON RECAP MHL Standings .126 Avalanche Broadcast Team .256 PRegular Season Notes .127-129 Pepsi Center Maps .256	Nazem Kadri	
Amateur Draft Picks 206-209	Vladislav Kamenev 64-	
Anton Lindholm	Gabriel Landeskog	19
Valer Vale		71 Amateur Draft Picks206-209
All-Time Record vs. Opponents. 236-237	Nathan MacKinnon	
Avalanche in the Olympics 238	Cale Makar	
Native Color Native Color	Valeri Nichushkin	
Mikko Rantanen 84-87 Calle Rosen 84-87 Calle Rosen 88-89 Sa-89 Sa-89 Sa-89 Salley Cup Champions 240 Salley Cup Champions 240 Salley Cup Champions 240 Salley Cup Champions 240 Salley Cup Champions 241 Salley Cup Champions 242 Salley Cup Champions 243 Salley Cup Champions 245 Salley Cup Champions 243 Salley Cup Champions 245 Salley		
Calle Rosen 88-89 Colin Wilson 1996 Stanley Cup Champions 240 Nikita Zadorov 94-95 2001 Stanley Cup Champions 241 The Last Time It Happened 96 All-Time Playoff Record 243 AVALANCHE SYSTEM Individual Franchise Playoff Records 244 Avalanche Organizational Roster 98-99 Franchise Playoff Leaders 246 System Players 100-118 All-Time Playoff Scoring Leaders 248-251 MINOR LEAGUE AFFILIATES All-Time Playoff Goaltenders 252 Colorado Eagles (AHL) 120-123 Year-by-Year Playoff Results 253-254 Utah Grizzlies (ECHL) 124 2018-19 SEASON RECAP Media Information 256 NHL Standings 126 Avalanche Broadcast Team 257 Pepsi Center Maps 258		27
2001 Stanley Cup Champions 241		RO PLAYOFF RECORD BOOK
Nikita Zadorov	Colin Wilson 90-	
Franchise Playoff Records 243-244 Individual Franchise Playoff Records 245-244 Individual Franchise Playoff Records 245-245 Individual Franchise Playoff Leaders 246-251 Individual Franchise Playoff Records 246-251		95 2001 Stanley Cup Champions241
Franchise Playoff Records. 243-244 Avalanche System Avalanche Organizational Roster 98-99 System Players 100-118 System Players 100-118 Single Season Playoff Leaders 246 All-Time Playoff Scoring Leaders 248-251 All-Time Playoff Goaltenders 252 Colorado Eagles (AHL) 120-123 Utah Grizzlies (ECHL) 124 Sussembly Season RECAP MISCELLANEOUS Miscellanders 256 Avalanche Broadcast Team 257 Regular Season Notes 127-129 Pepsi Center Maps 258 Season Playoff Resords 248-251 All-Time Playoff Goaltenders 258-254 MISCELLANEOUS Avalanche Broadcast Team 257 Pepsi Center Maps 258 Season Playoff Records 243-244 All-Time Playoff Leaders 247 All-Time Playoff Scoring Leaders 248-251 All-Time Playoff Leaders 248-251 All-Time Playoff Leaders	The Last Time It Happened	
Avalanche Organizational Roster 98-99 Franchise Playoff Leaders 246 System Players 100-118 Single Season Playoff Leaders 247 MINOR LEAGUE AFFILIATES All-Time Playoff Scoring Leaders 248-251 Colorado Eagles (AHL) 120-123 Year-by-Year Playoff Results 253-254 Utah Grizzlies (ECHL) 124 MISCELLANEOUS 2018-19 SEASON RECAP Media Information 256 NHL Standings 126 Avalanche Broadcast Team 257 Regular Season Notes 127-129 Pepsi Center Maps 258		Franchise Playoff Records243-244
System Players 100-118 Single Season Playoff Leaders 247 MINOR LEAGUE AFFILIATES All-Time Playoff Scoring Leaders 248-251 Colorado Eagles (AHL) 120-123 Year-by-Year Playoff Results 253-254 Utah Grizzlies (ECHL) 124 MISCELLANEOUS 2018-19 SEASON RECAP Media Information 256 NHL Standings 126 Avalanche Broadcast Team 257 Regular Season Notes 127-129 Pepsi Center Maps 258	AVALANCHE SYSTEM	
All-Time Playoff Scoring Leaders	Avalanche Organizational Roster	99 Franchise Playoff Leaders246
All-Time Playoff Scoring Leaders 248-251	System Players	18 Single Season Playoff Leaders
Colorado Eagles (AHL) 120-123 Year-by-Year Playoff Results 253-254 Utah Grizzlies (ECHL) 124 MISCELLANEOUS 2018-19 SEASON RECAP Media Information 256 NHL Standings 126 Avalanche Broadcast Team 257 Regular Season Notes 127-129 Pepsi Center Maps 258		All-Time Playoff Scoring Leaders 248-251
Utah Grizzlies (ECHL) 124 2018-19 SEASON RECAP Media Information 256 NHL Standings 126 Avalanche Broadcast Team 257 Regular Season Notes 127-129 Pepsi Center Maps 258		
Utah Grizzlies (ECHL) 124 2018-19 SEASON RECAP Media Information 256 NHL Standings 126 Avalanche Broadcast Team 257 Regular Season Notes 127-129 Pepsi Center Maps 258	Colorado Eagles (AHL)120-1:	23 Year-by-Year Playoff Results
2018-19 SEASON RECAP Media Information 256 NHL Standings 126 Avalanche Broadcast Team 257 Regular Season Notes 127-129 Pepsi Center Maps 258		24
NHL Standings 126 Avalanche Broadcast Team 257 Regular Season Notes 127-129 Pepsi Center Maps 258	2010 10 CEACON DECAP	
Regular Season Notes		
Team Game-by-Game		
	leam Game-by-Game130-1	31 2019-20 Season Schedule

2019-20 MEDIA GUIDE CREDITS

The 2019-20 Colorado Avalanche Media Guide was written and compiled by Brendan McNicholass. Design and layout by Sara True and Brendan McNicholass. Cover design by Josey Meastas. Assistance provided by Danielle Bernstein and Ron Knaberbauer, as well as Calile Parmele and Samantha Wexter. Photographers include Michael Martin, Tim DeTrisco, Getly Images, Hockey Hail of Fame, USA Hockey, Montreal Canadiens and Andy Devlin. The book was printed by Mittera Group, Denver, Colorado. Satistics provided by the National Hockey League, Elias Sports Bureau and STATS Inc. Special thanks to the entire NHL Stats staff, as well as Benny Evcloral and Dan Diamond. The information contained in this publication was compiled by the Colorado Avalanche Communications Department. Any commercial use of this information in whole or in part is prohibited without the prior written consent of the Colorado Avalanche Interpress.

All information as of Aug. 26, 2019. Copyright © 2019 - All Rights Reserved



AVALANCHE DIRECTORY

COLORADO AVALANCHE HOCKEY CLUB

Pepsi Center | 1000 Chopper Circle | Denver, C0 80204 | 303-405-1100 | F: 303-893-0614 coloradoavalanche.com | twitter: @Avalanche | facebook.com/coloradoavalanche | instagram.com/ColoradoAvalanche

E	X	E	c	U	т	Т	۷	E	S	TΑ	\FF	

Owner/Chairman, Kroenke Sports & Entertainment, LLC	E. Stanley Kroenke
President/Governor, Avalanche & Vice Chairman, Kroenke Sports & Entertainment, LLC	Josh Kroenke
Executive Vice President/General Manager/Alternate Governor	Joe Sakic
Assistant General Manager, Avalanche & General Manager, Colorado Eagles	Craig Billington
Assistant General Manager	Chris MacFarland
Vice President of Hockey Administration	

COACHING STAFF

Head Coach	Jared Bednar
Assistant Coach	Ray Bennett
Assistant Coach	Nolan Pratt
Goaltending Coach	Jussi Parkkila
	Brett Heimlich

MEDICAL STAFF

Head Athletic Trainer	Matthew	Sokolowski
Assistant Athletic Trainer/Physical Therapist	Scott Wo	odward
Assistant Medical Trainer	Dustin Hil	hdon

EQUIPMENT STAFF

Hea	ıd Equipment Manager	J.C. Ihrig
Ass	ociate Equipment Manager	Cliff Halstead
	istant Equipment Manager	Brad Lewkow

STRENGTH & CONDITIONING/MASSAGE STAFF

Strength & Conditioning Coach	Casey Bond
Assistant Strength & Conditioning Coach	Chase Engdahl
Massage Therapist	Gregorio Pradera

PRO SCOUTING STAFF

Director, Reserve List Scouting

Sr. Pro Scout	Garth Joy
Pro Scout.	Cody Bass
Pro Scout.	
Pro Scout.	Dan Laperriere
Pro Scout	Curtis Leschyshyn
Pro Scout.	
Pro Scout (Europe)	Miroslav Zalesak
Hockey Analyst	
Hockey Analyst	

AMATEUR SCOUTING STAFF

Director of Amateur Scouting	Alan Hepple
Head, European Scouting	Joni Lehto
Scout	John Funk
Scout	Henrik Gradin
Scout	Alexei Gusarov
Scout	Wade Klippenstein
Scout	Jerome Mesonero
Scout	Don Paarup
Scout	
Scout	Neil Shea
Scout	

PLAYER DEVELOPMENT STAFF

Developinent Goacii	DIGIL GIAIN
Development Coach	Steven Reinprecht
Development Coach	
On-Ice Performance Consultant	
Development Goaltending Coach	Jean-lan Filiatrault
Skating Coach	

COMMUNICATIONS/TEAM SERVICES/WEBSITE STAFF

Senior Vice President, Communications & Team Services	Jean Martineau
Vice President of Media Relations	Brendan McNicholas
Director, Team Services & Immigration	Erin DeGraff
Website Manager	
Media Relations Coordinator	
Website Coordinator	

AVALANCHE DIRECTORY

COLORADO EAGLES (AHL AFFILIATE)

Head Coach	Greg Cronin
Assistant Coach	Ryan Tobler
Goaltending Coach	Ryan Bach
Business/Video Coordinator	Steven Petrovek
Head Athletic Trainer	Brent Woodside
Strength & Conditioning Coach	Tim Martin
Head Equipment Manager	Tony Deynzer
TEAM INFORMATION Team Colors	Burgundy, Silver, Blue and Black
T	1070 Overbee Newtones - Deleveted to October 1005

TEAM INFORMATION Team Colors Burgundy, Silver, Blue and Black Team Founded 1979 Quebec Nordiques – Relocated to Colorado 1995 Home Ice Pepsi Center (17,809) Practice Facility South Suburban Family Sports Center Minor League Affiliate Colorado Eagles (AHL), Utah Grizzlies (ECHL) Television Outlet Altitude Sports & Entertainment Network Radio Altitude Radio Network (flagship: Altitude Sports Radio 92.5 FM)



Nathan MacKinnon led Colorado with a career-high 99 points in 2018-19, the most by an Avalanche player since Joe Sakic had 100 in 2006-07



E. STANLEY KROENKE

OWNER / CHAIRMAN KROENKE SPORTS & ENTERTAINMENT. LLC

Mr. E. Stanley Kroenke became owner of the Colorado Avalanche on July 6, 2000. Under his leadership, the Avalanche won a Stanley Cup (2001), captured four division championships (2000-03, 2013-14), won the Presidents' Trophy (2001) and hosted the NHL All-Star Game (2001). During his first five years of ownership, the Avalanche sold out every home game and went on to post an NHL-record 487 consecutive game sellout streak.

In the summer of 2013, Kroenke oversaw the elevation of Josh Kroenke to team President. Josh Kroenke then named Joe Sakic the club's Executive Vice President of Hockey Operations. The Avalanche went on to tie a franchise record with 52 wins and finish third in the NHL with 112 points en route to winning the 2014 Central Division championship. The Avs have advanced to the playoffs in each of the past two seasons (2017-18 and 2018-19), the first time they have made back-to-back trips to the postseason in 13 years.

This upcoming season, the Avalanche will host its second outdoor game in five years when the Avs and Los Angeles Kings face off at the U.S. Air Force Academy on Feb. 15, 2020. The Avalanche organization hosted the first-ever NHL outdoor game in the state of Colorado on Feb. 27, 2016 at Coors Field against the Red Wings, a sold-out event that also featured an Alumni Game the night before.

Off the ice, one of Kroenke's priorities has been the Colorado community. More than \$17 million in contributions have been made to Colorado charities through Kroenke Sports Charities and the Colorado Avalanche and Denver Nuggets Community Funds. The Avalanche continues to be a strong supporter of youth hockey in the state of Colorado through initiatives such as donating all game program sales to youth hockey teams and sponsoring the Avalanche International Pee-Wee Qualifier Tournament. Additionally, the Kroenke family donated \$1 million to the Red Cross organization following the hurricanes that devastated the coastal regions of the country in August 2017.

The Denver Nuggets under Kroenke's ownership were one of only two NBA teams to make the playoffs in all 10 seasons from 2003-04 through 2013-14, including a run to the 2009 Western Conference Finals. The Nuggets won the Northwest Division in 2018-19 and advanced to the second round of the NBA Playoffs. Denver hosted the NBA All-Star Game in 2005.

Denver-based Kroenke Sports & Entertainment owns Major League Soccer's Colorado Rapids and the National Lacrosse League's Colorado Mammoth. The Rapids hosted the MLS All-Star Game in 2007 and 2015 and won the MLS Cup championship in 2010. The Mammoth has been a playoff participant in 16 of its 17 seasons and won the NLL championship in 2006. The Mammoth also hosted the NLL All-Star Game in 2004 and 2009.

In June 2011, Kroenke became the majority shareholder of Arsenal FC, the storied English Premier League football club. The St. Louis Rams (now the Los Angeles Rams) won the Super Bowl in 2000 while Mr. Kroenke was a coowner; he became the team's principal owner in August 2010. The Rams won the NFC championship during the 2018 season and played in Super Bowl LIII.

Overall, the Avalanche, Nuggets, Rapids and Mammoth have made 46 playoff appearances, won three league championships and hosted five All-Star Games since 2000-01. Arsenal won the 2014, 2015 and 2017 FA Cup and qualified for the Champions League in 19 consecutive seasons from 1998-99 to 2016-17, the second longest run ever.

In addition to his success as a team owner, Kroenke has been a pioneer in television programming. In September 2004, Kroenke launched Altitude Sports & Entertainment, a 24-hour regional television network that is the broadcast home for the Avalanche, Nuggets, Mammoth and Rapids. Altitude also airs professional, collegiate and high school sporting events throughout the Rocky Mountain region. KSE expanded its media position in 2013 with the acquisition of Outdoor Channel and in 2014 with the acquisition of Sportsman Channel. KSE also owns World Fishing Network.

KSE Radio owns three Denver FM radio stations, KIMN-FM (Mix 100.3), KXKL-FM (Kool 105) and KKSE-FM (Altitude Sports Radio 92.5), the radio broadcast home of the Avalanche, Nuggets, Mammoth and Rapids. KSE Radio also owns one Denver AM station, KKSE (Altitude Sports Radio 950 AM).

The Pepsi Center, a KSE-operated facility and the largest indoor arena, event center and concert venue in Colorado, is the home arena for the Avalanche, Nuggets and Mammoth. On April 7, 2007, KSE opened Dick's Sporting Goods

Park, one of the largest soccer-specific complexes in the world. The state-of-the-art sports facility sits on more than 160 acres in Commerce City, Colorado, and holds 18,000 fans for field sports and up to 27,000 for concerts. KSE also owns the Paramount Theatre, a historic landmark in downtown Denver, and through Peak Entertainment, LLC, a joint venture between KSE and AEG Live Rocky Mountains, co-manages 1STBANK Center in Broomfield, a multi-use arena accommodating up to 6,500 people for a variety of events. Pepsi Center, Dick's Sporting Goods Park, the Paramount Theatre and 1STBANK Center are home to more than 300 events annually, including world-renowned acts such as Garth Brooks, U2, Madonna, Taylor Swift, Justin Timberlake, Chris Stapleton, Aerosmith and Bruce Springsteen.

Kroenke's enthusiasm and vision ensure that Denver will continue to be the top entertainment destination in the Rocky Mountain region for generations to come. Local media outlets have consistently named Kroenke one of the most significant people in the Denver arts and entertainment community, saying "no other person entertains more people more often."

Kroenke is the chairman and owner of The Kroenke Group, a private real estate investment and development company with properties located throughout the United States and Canada. Over the past four decades, he has built a reputation as one of the nation's leading real estate developers.

A member of the Missouri Sports Hall of Fame, Kroenke holds undergraduate and graduate degrees from the University of Missouri. In addition to their son Josh, who is also President and Governor of the Nuggets and Vice Chairman of Kroenke Sports & Entertainment, Stan and his wife, Ann, have a daughter, Whitney, an award-winning documentary film producer.





JOSH KROENKE

PRESIDENT / GOVERNOR, AVALANCHE & VICE CHAIRMAN KROFNKE SPORTS & ENTERTAINMENT. LLC

Josh Kroenke was named Governor of the Avalanche in 2010 and begins his 10th season in that role. He assumed the additional title of President in 2013 and was promoted to Vice Chairman of Kroenke Sports & Entertainment in 2018.

Following his appointment as President, Kroenke named Joe Sakic the Avalanche's Executive Vice President of Hockey Operations, giving Sakic the responsibility of overseeing all hockey-related decisions. The Avs tied a franchise record with 52

victories and won the Central Division championship during that 2013-14 campaign.

The past two seasons have seen the Avalanche make back-to-back playoff appearances for the first time in 13 years. Colorado defeated Calgary—the Western Conference's top team during the regular season—in five games during the first round of the 2019 Stanley Cup Playoffs, the club's first postseason series win since 2008.

This upcoming February, the Avalanche will host an outdoor game at the U.S. Air Force Academy on Feb. 15, 2020 against the Los Angeles Kings. This event will mark the second NHL outdoor game in the state of Colorado, as the Avs hosted the Detroit Red Wings at Coors Field in Denver on Feb. 27, 2016. Kroenke, in conjunction with the National Hockey League, was instrumental in bringing both outdoor games to the Rocky Mountain region.

"We are proud and honored to be hosting the 2020 NHL Stadium Series at such a unique setting as the Air Force Academy," said Josh Kroenke at the time of the announcement. "We look forward to taking part in our second outdoor game after a very successful event at Coors Field in 2016. Our fans have been instrumental to our success since the franchise arrived in Denver, and we are thrilled that they will get this opportunity to experience an outdoor game at one of our nation's great institutions."

The historic 2016 game at Coors Field saw 50,095 fans attend what was the first-ever NHL outdoor game in the Centennial State. The night before, 43,000 fans were in attendance for the Avalanche-Red Wings Alumni Game, a memorable contest that featured 12 Hall of Famers. The Stadium Series Game was the headline event of the Avalanche's 20th Anniversary Season in Denver, a year-long celebration that included the unveiling of the 20th Anniversary Team.

The 2017-18 Avalanche enjoyed one of the greatest turnarounds in NHL history, ending the regular season with 95 points, a jump of 47 points from 2016-17. The NHL's youngest team, Colorado became the fifth club in league history to increase their point total by 47 or more from one year to the next.

In November 2017, the Avalanche was selected by the NHL to participate in the 2017 SAP NHL Global Series, which featured a pair of regular-season games against the Ottawa Senators in Stockholm, Sweden. These were the first regular-season games ever played by the Avs in Europe.

In addition to his responsibilities with the Avalanche, Kroenke, 39, serves as President and Governor of the Denver Nuggets (National Basketball Association), Alternate Governor for the Colorado Rapids (Major League Soccer) and on the Board of Directors for Arsenal Football Club (English Premier League) in London. In his role as Vice Chairman of Kroenke Sports & Entertainment, he works closely with KSE executives on multiple business operation issues, ranging from finance to marketing.

In 2014, Kroenke was named to the SportsBusiness Daily's prestigious "Forty Under 40" list. The annual list honors the most promising young executives in sports business under the age of 40.


Kroenke has spearheaded numerous business initiatives throughout Pepsi Center. In 2013, he oversaw the installation of a multimillion dollar, 4,400 square foot HD center-hung scoreboard, one of the largest and most technologically advanced scoreboards in a professional sports arena. He also introduced the multimillion dollar Club Lexus, offering exclusive amenities and services to ticket holders.

Kroenke is also leading KSE into the fast-growing area of eSports. He was instrumental in the decision to create KSE eSports and acquire an inaugural franchise in Activision/Blizzard's Overwatch league, now known as the Los Angeles Gladiators. As co-founder of KSE eSports with his father Stan, Josh has helped guide all elements of the operation including branding and launch of the team in January 2018.

Athletic competition has always been a passion for Kroenke, who attended the University of Missouri on a basketball scholarship. He was a contributor during Missouri's trip to the Elite Eight as a sophomore in 2002,

and he earned Academic All-Big XII First Team honors while serving as team captain during his junior and senior seasons. After graduating with a degree in financial management, Kroenke completed a six-month internship with the NBA's League Office, working in their Player Development Department.

Kroenke is an active supporter of Kroenke Sports Charities, which provides programs and support to assist, encourage and enrich the lives of those in need. He is also involved in several other charitable endeavors, including the Todd Peglow Memorial Scholarship Fund at the University of Missouri. In addition, he is a major supporter of the Playing For Change Foundation, which was co-founded by his sister, Whitney, and benefits children worldwide by building schools that specialize in teaching music and arts. He currently serves on the Board of Strategic Development for the Trulaske College of Business at the University of Missouri.





JOE SAKIC
EXECUTIVE VICE PRESIDENT / GENERAL MANAGER /
ALTERNATE GOVERNOR

Former Avalanche captain Joe Sakic begins his seventh season as Executive Vice President of Hockey Operations, his ninth year overall in the organization's front office. He was named to his current position on May 10, 2013.

Prior to assuming his present role, Sakic, 50, spent two years as the club's Executive Advisor/Alternate Governor, a position he was hired for on March 25, 2011.

The Avs have qualified for the playoffs in each of the last two seasons, the first time in 13 years that Colorado has made back-to-back trips to the postseason. The Avalanche defeated Calgary in five games during the first round of the 2019 Stanley Cup Playoffs, the club's first series win since 2008.

Sakic and his staff have assembled a core group that is headlined by Nathan MacKinnon, the 2018 Hart Trophy runner-up and only the second Avalanche player to ever record 90-plus points in back-to-back seasons. MacKinnon, along with linemates Gabriel Landeskog and Mikko Rantanen, were the first Avalanche trio to be named to the NHL All-Star Game since 2003-04 and combined for the most points by a Colorado threesome since 2006-07.

The Avalanche's top defense pairing at the end of the 2019 playoffs featured a pair of 20-year-olds, Samuel Girard and Cale Makar. Girard, who was part of a three-team trade with Nashville and Ottawa in November 2017, was signed to a seven-year contract extension this past summer. Makar, the 2019 Hobey Baker Award winner, will be making his regular-season NHL debut this fall after a historic postseason debut in which he ended up leading all NHL rookie defensemen in scoring.

The 2018-19 Avalanche reached the playoffs thanks in large part to goaltender Phillipp Grubauer, who led all netminders in wins and save percentage over the final three weeks of the regular season. Grubauer was acquired by the Avalanche at the 2018 NHL Draft and was immediately signed to a three-year contract.

One of the Avalanche's priorities this offseason was to add veteran depth while also continuing to build for the future. The Avs acquired Nazem Kadri and Andre Burakovsky via trade and signed free agents Pierre-Edouard Bellemare, Joonas Donskoi and Valeri Nichushkin. The organization selected eight players at the 2019 NHL Draft in Vancouver, which included five of the first 78 picks and two first rounders, Bowen Byram (fourth overall) and Alex Newhook (16th).

In July, the Avalanche announced a two-year contract extension for head coach Jared Bednar, locking him up through the 2021-22 season. Bednar, hired by Sakic in August 2016, was a finalist for the 2018 Jack Adams Award as the NHL's coach of the year.

The 2017-18 Avalanche, the NHL's youngest team, enjoyed one of the greatest turnaround seasons in NHL history, as Colorado's 47-point increase from 2016-17 equaled the fourth-highest, year-to-year improvement ever.

A month into that 2017-18 campaign, the Avalanche orchestrated a three-team trade that provided an immediate and long-term impact. Colorado acquired Girard, Vladislav Kamenev and a second-round pick in the 2018 NHL Draft from the Nashville Predators, as well as Shane Bowers, Andrew Hammond, a first-round selection in the 2019 NHL Draft (Byram) and a third-round pick in the 2019 NHL Draft (Matthew Stienburg) from the Ottawa Senators. In addition to the first, second and third-round draft picks, the Avalanche added a former first rounder (Bowers) and two former second rounders (Girard, Kamenev).

Under Sakic's leadership, the Avalanche has continued to build through the draft, as the club's recent selections have included MacKinnon (No. 1 overall in 2013), Rantanen (No. 10 overall in 2015), Tyson Jost (No. 10 overall in 2016), Makar (No. 4 overall in 2017) and Byram (No. 4 overall in 2019).

In Sakic's first season of overseeing all hockey-related decisions, the Avalanche won the 2013-14 Central Division championship and tied a franchise record with 52 wins. Colorado took home three trophies at the 2014 NHL Awards, tying Boston for the most of any team.

Sakic announced his retirement from the game of hockey on July 9, 2009, following a career that spanned 20 seasons and 1,378 games with the same organization. He wore the 'C' as team captain for 16 consecutive seasons (17 seasons overall), making him the second-longest serving captain in NHL history. Sakic led the Avalanche to two Stanley Cup titles (1996, 2001), which included the city of Denver's first major professional sports championship in 1996. The Burnaby, B.C., native captured the franchise's first Hart Trophy as league MVP in 2001, won the

Conn Smythe Trophy as playoff MVP in 1996, earned the Lester B. Pearson Award (NHLPA MVP) and Lady Byng Trophy (sportsmanship) in 2001 and was named to the NHL's First All-Star Team on three occasions (2001, 2002 and 2004).

Sakic was elected to the Hockey Hall of Fame in 2012, his first year of eligibility. The only player who spent his entire career with the Avalanche organization to achieve that honor, Sakic was officially inducted into the Hockey Hall of Fame on Nov. 12, 2012. He was named one of "The 100 Greatest NHL Players" honoring 100 years of NHL hockey in 2017.

Sakic retired as the eighth-highest scorer in NHL history with 1,641 career points. He ranked seventh all-time in both playoff goals (84) and playoff points (188-tied), and still holds the NHL record with eight postseason overtime goals.

Selected by the Quebec Nordiques in the first round (15th overall) of the 1987 Entry Draft, Sakic is the franchise's all-time leader in nearly every statistical category. With Sakic as team captain, the Avalanche/Nordiques captured an NHL-record nine consecutive division championships from 1995 to 2003. In addition to its two Stanley Cup titles, the Avalanche also won two Presidents' Trophies and made six appearances in the Western Conference Finals during that time span.

Sakic's No. 19 jersey was retired by the Avalanche during a pre-game ceremony on Oct. 1, 2009.

Joe and his wife, Debbie, have three children: Mitchell and twins Chase and Kamryn. The Sakics are active with the Food Bank of the Rockies charity, and Joe hosts his own charity golf tournament to benefit the Food Bank every summer in Denver. Sakic was awarded the 2007 NHL Foundation Player Award in recognition of his commitment and service to charities in his community.





CRAIG BILLINGTON
ASSISTANT GENERAL MANAGER

Craig Billington begins his 18th year with the Avalanche's front office and his seventh as Assistant General Manager. He also serves as General Manager of the Avalanche's American Hockey League affiliate, the Colorado Eagles.

Billington has played a key role in the Avalanche's partnership with the Eagles, as he oversaw the club's ECHL affiliation agreement in 2016 and then assisted in their succesful bid to become an AHL expansion franchise a year later. The Eagles advanced to the Calder Cup Playoffs during their inaugural AHL season in 2018-19.

Billington's duties also include overseeing the team's rookie camp each year. In 2016, the Avalanche hosted the inaugural Rookie Showcase, a three-day tournament that included the Anaheim Ducks and San Jose Sharks at the Ice Centre at the Promenade in Westminster, Colorado.

Prior to assuming this current role, Billington, 53, most recently held the title of Vice President of Player Development/Minor League Operations. The London, Ontario native started as the club's goaltending consultant before being named Director of Player Development. He added the title of vice president in the summer of 2008 and was named to his current role on June 24, 2013.

The former netminder enjoyed a 15-year playing career in the NHL, compiling a 110-149-31 record in 332 appearances. He spent three years with the Avalanche from 1996-97 to 1998-99, where he still ranks fourth in franchise history in career goals-against average (2.61) and fifth in save percentage (.910).

New Jersey's second-round pick (23rd overall) in the 1984 Entry Draft, Billington began his NHL career with the Devils before joining the Ottawa Senators, Boston Bruins, Avalanche and Washington Capitals. He was selected to play in the 1993 NHL All-Star Game. Prior to his professional career, Billington backstopped Team Canada to the gold medal at the 1985 IIHF World Junior Championship in Finland.

Craig resides in Denver with his family.



CHRIS MacFARLAND
ASSISTANT GENERAL MANAGER

Chris MacFarland was hired by the Colorado Avalanche on May 21, 2015 and begins his fifth season as Assistant General Manager.

MacFarland, 49, works closely with Executive Vice President/General Manager Joe Sakic regarding all hockey-related matters.

A member of Columbus Blue Jackets' hockey operations department for 16 years, MacFarland most recently assisted the team in scouting at the professional and amateur level, player contract research and negotiations, salary cap management

and arbitration, collective bargaining agreement administration, budgeting and team scheduling issues. He also served as a liaison to the National Hockey League regarding matters pertaining to the collective bargaining agreement and oversaw the hockey operations efforts of the Blue Jackets' minor-league affiliates.

MacFarland joined Columbus prior to the 1999-00 NHL campaign and served as the club's manager of hockey operations from 2001-07 before being promoted to assistant to the general manager in July 2007. He moved to the position of assistant general manager a year later in July 2008.

Born on March 28, 1970, in the Bronx, New York, he played college hockey at Pace University where he received a bachelor's degree in business in 1992 and later graduated from the university's law school in 1998.

He began his career on the business side of the sport as an intern in the National Hockey League's New York office from 1993-94 and worked in the NHL Productions office while attending law school.

Chris and his wife, Chandra, have three sons, Jake, Gavin and Sawyer, and a daughter, Cara.

KSE EXECUTIVE STAFF



JIM MARTIN
PRESIDENT &
CHIEF EXECUTIVE OFFICER



MATT HUTCHINGS EXECUTIVE VICE PRESIDENT & CHIEF OPERATING OFFICER



BRUCE GLAZER EXECUTIVE VICE PRESIDENT & CHIEF FINANCIAL OFFICER



BEN BOYLAN

EXECUTIVE VICE PRESIDENT,
PARTNERSHIP MARKETING
& MEDIA SALES



DECLAN BOLGER
SENIOR VICE PRESIDENT, MARKETING
& CHIEF MARKETING OFFICER



DAVID BURKE EXECUTIVE VICE PRESIDENT / CHIEF TICKETING & STRATEGY OFFICER



KEN MILLER

EXECUTIVE VICE PRESIDENT & GENERAL
MANAGER/EXECUTIVE PRODCUER,
ALTITUDE SPORTS & ENTERTAINMENT



BRENDA EGGER SENIOR VICE PRESIDENT, GENERAL MANAGER, RADIO



TOMAGO COLLINS
VICE PRESIDENT,
COMMUNICATIONS



DEB DOWLING-CANINO
VICE PRESIDENT,
COMMUNITY RELATIONS

AVALANCHE STAFF



SHAWN ALLARD ON-ICE PERFORMANCE CONSULTANT



CODY BASS



MIKE BATTAGLIA
PRO SCOUT



DANIELLE BERNSTEIN MEDIA RELATIONS COORDINATOR



BRETT CLARK DEVELOPMENT COACH



ERIN DEGRAFF
DIRECTOR OF TEAM SERVICES &
IMMIGRATION



JEAN-IAN FILIATRAULT
DEVELOPMENT GOALTENDING
COACH



JOHN FUNK



HENRIK GRADIN SCOUT



CHARLOTTE GRAHAME
VICE PRESIDENT OF HOCKEY
ADMINISTRATION



ALEXEI GUSAROV



ALAN HEPPLE DIRECTOR OF AMATEUR SCOUTING



GARTH JOY SR. PRO SCOUT



WADE KLIPPENSTEIN SCOUT



RON KNABENBAUER WEBSITE MANAGER



DAN LAPERRIERE PRO SCOUT



HEAD, EUROPEAN SCOUTING



CURTIS LESCHYSHYN



TERRY MARTIN PRO SCOUT



JEAN MARTINEAU SR. VP, COMMUNICATIONS & TEAM SERVICES

AVALANCHE STAFF



BRENDAN McNICHOLAS
VICE PRESIDENT OF
MEDIA RELATIONS



JEROME MESONERO



DON PAARUP



CALLIE PARMELE WEBSITE COORDINATOR



ARIK PARNASS HOCKEY ANALYST



STEVEN REINPRECHT DEVELOPMENT COACH



NORM ROBERT



NEIL SHEA



BRAD SMITH DIRECTOR, RESERVE LIST SCOUTING



DAWSON SPRIGINGS HOCKEY ANALYST



TRACY TUTTON SKATING COACH



BRIAN WILLSIE DEVELOPMENT COACH



LYLE WINGERT



MIROSLAV ZALESAK PRO SCOUT (EUROPE)



Gabriel Landeskog became only the second left wing in Avalanche history to score 30 goals in a season with 34 in 2018-19

GOAGHING STAFF



JARED BEDNAR

HEAD COACH

Jared Bednar begins his fourth season as Colorado's head coach after being hired on Aug. 25, 2016. He is the seventh head coach in Avalanche history and the 15th in the history of the franchise. He signed a two-year contract extension through the 2021-22 season on July 9, 2019.

Bednar completed his third season as the Avalanche's head coach in 2018-19, leading Colorado to its second straight playoff berth, the first Avs team to make back-to-back postseason appearances in 13 years. The Avalanche defeated

Calgary—the Western Conference's top team during the regular season—in five games during the first round of the 2019 Stanley Cup Playoffs, the club's first postseason series win since 2008.

"Jared has done a tremendous job behind the bench and has earned the opportunity to continue leading this team," said Avalanche Executive Vice President / General Manager Joe Sakic when announcing Bednar's extension. "He is an outstanding coach who has the full trust of his players, coaches and staff. He has guided this franchise to two straight playoff appearances and we are excited with what this group can do moving forward."

Bednar, 47, owns a 103-116-27 (.474) record in three seasons behind the bench, which includes an 81-60-23 (.564) mark over the past two years. Bednar, who earned his 100th NHL coaching win on March 27, 2019 vs. Vegas, is the first coach to lead the Avs to back-to-back playoff appearances since Tony Granato in 2002-03 and 2003-04.

Bednar was a finalist for the Jack Adams Award as the NHL's coach of the year during his second season behind the bench in 2017-18. He led the Avs to a berth in the Stanley Cup Playoffs with a 43-30-9 record (95 points), a jump of 47 points from the previous year. Colorado's 47-point turnaround equaled the fourth-highest year-to-year improvement in NHL history.

Bednar joined Harry Sinden as the only coaches in NHL history to record at least 20 more wins in their second season as a head coach than in their first (with the first year being a full season). Sinden led the Boston Bruins to 37 victories in 1967-68 after winning 17 games in 1966-67. Leadling what was the NHL's youngest team (25.8 average age), Bednar helped guide the 2017-18 Avs to their first postseason berth since 2013-14. Colorado dressed 11 rookies, tied for second in the league, with that group combining for an NHL-high and team-record 419 games.

The 2019-20 campaign will mark Bednar's 18th season of coaching professional hockey, 10 of which have been as a head coach. He posted a .603 winning percentage as a minor league head coach (251-158-23-19), winning championships at both the AHL and ECHL levels.

Prior to joining the Avalanche organization, Bednar guided the Columbus Blue Jackets' AHL affiliate, the Lake Erie Monsters, to the 2016 Calder Cup championship. The Monsters finished second in the Central Division with a 43-22-6-5 record (97 points) and then proceeded to go 15-2 during the postseason, sweeping both the Western Conference Final and Calder Cup Final.

Bednar served as the head coach of the Blue Jackets' previous AHL affiliate, the Springfield Falcons, in 2014-15 and also spent two seasons as the head coach of the AHL's Peoria Rivermen from 2010-12.

Bednar began his coaching career as an assistant with the South Carolina Stingrays of the ECHL in 2002-03. He took over the Stingrays' head coaching job in 2007-08 and in his second season led South Carolina to the 2009 Kelly Cup championship. He posted a .654 winning percentage (89-45-9) in two years as an ECHL head coach. The Yorkton, Saskatchewan, native was an assistant coach in the AHL with Abbotsford in 2009-10 and later served two seasons as an assistant with Springfield from 2012-14.

Bednar played nine seasons of professional hockey, a career that spanned parts of eight seasons in the ECHL with the Huntington Blizzard and South Carolina Stingrays (1993-2002), parts of three seasons in the AHL with the St. John's Maple Leafs and Rochester Americans (1996-2000), and one season in the IHL with the Grand Rapids Griffins in 1998-99. The defenseman was part of two Kelly Cup championship teams as a player, 1997 and 2001 with South Carolina. Prior to turning pro, Bednar spent three seasons in the Western Hockey League from 1990-93, competing with the Saskatoon Blades, Spokane Chiefs, Medicine Hat Tigers and Prince Albert Raiders.

COACHING STAFF

Jared and his wife, Susan, have a son, Kruz (19) and a daughter, Savega (14). Bednar, who lived in Humboldt, Saskatchewan, on two different occasions for a decade during his youth and also played for the Humboldt Broncos, is personally involved in helping the victims and families of the 2018 Humboldt Broncos bus accident, which includes co-hosting a golf tournament each summer.

BEDNAR'S NHL COACHING RECORD

					RE	GULA	R SEAS	SON			PLAY	OFFS	
Year	Team	LGE	GP	W	L	OT.	PTS	W%	Div	GP	W	L	Playoff Result
2016-17	Colorado	NHL	82	22	56	4	48	.293	7th/Central	-	-	-	
2017-18	Colorado	NHL	82	43	30	9	95	.579	4th/Central	6	2	4	Lost in First Round
2018-19	Colorado	NHL	82	38	30	14	90	.549	5th/Central	12	7	5	Lost in Second Round
NHL Total	S		246	103	116	27	233	.474		18	9	9	

BEDNAR'S MINOR LEAGUE COACHING RECORD

					- 1	REGU	LAR	SEAS	ON			PLAY	OFFS	
Year	Team	LGE	GP	W	L	0L	SL	PTS	W%	Div	GP	W	L	Playoff Result
2007-08	South Carolina	ECHL	72	47	22	2	1	97	.674	2nd/South	20	10	10	Lost Conf. Final
2008-09	South Carolina	ECHL	71	42	23	2	4	90	.634	2nd/South	23	16	7	Won Kelly Cup
2010-11	Peoria	AHL	80	42	30	3	5	92	.575	3rd/West	4	0	4	Lost 1st round
2011-12	Peoria	AHL	76	39	33	2	2	82	.539	4th/Midwest	-	-	-	
2014-15	Springfield	AHL	76	38	28	8	2	86	.566	3rd/NE	-	-	-	
2015-16	Lake Erie	AHL	76	43	22	6	5	97	.638	2nd/Central	17	15	2	Won Calder Cup
Minor Lea	gue Totals		451	251	158	23	19	544	.603		64	41	23	.641
AHL Total	s		308	162	113	19	14	357	.580		21	15	6	.714
ECHL Tota	ıls		143	89	45	4	5	187	.654		43	26	17	.605

BEDNAR'S CAREER PLAYING STATISTICS

			REG	ULAR S	SEASON	1			PL/	AYOFF	S	
Season	Team	Lge	GP	G	Α	Pts	PIM	GP	G	Α	Pts	PIM
1990-91	Saskatoon	WHL	28	1	5	6	30	-	-	-	-	-
1991-92	Spokane	WHL	62	7	17	24	200	7	2	1	3	9
1992-93	Spokane	WHL	16	2	14	16	62	-	-	-	-	-
	Medicine Hat	WHL	9	1	4	5	20	-	-	-	-	-
	Prince Albert	WHL	37	6	16	22	56	-	-	-	-	-
1993-94	Huntington	ECHL	66	8	11	19	115	-	-	-	-	-
1994-95	Huntington	ECHL	64	9	36	45	211	2	0	2	2	4
1995-96	Huntington	ECHL	25	4	10	14	90	-	-	-	-	-
	South Carolina	ECHL	39	2	22	24	126	8	0	0	0	26
1996-97	St. John's	AHL	55	1	2	3	151	-	-	-	-	-
	South Carolina	ECHL	15	1	2	3	28	15	1	4	5	59
1997-98	Rochester	AHL	19	0	2	2	49	-	-	-	-	-
	South Carolina	ECHL	36	4	4	8	126	5	1	2	3	17
1998-99	Grand Rapids	IHL	74	3	18	21	220	-	-	-	-	-
1999-00	South Carolina	ECHL	61	4	13	17	214	10	0	2	2	25
	Rochester	AHL	-	-	-	-	-	1	0	0	0	0
2000-01	South Carolina	ECHL	57	6	9	15	155	15	0	5	5	24
2001-02	South Carolina	ECHL	71	5	23	28	145	1	0	0	0	2



RAY BENNETT
ASSISTANT COACH

Ray Bennett is in his third season with the Avalanche after being named an assistant coach on July 7, 2017.

Bennett, who oversees Colorado's power play, has helped the PP unit to back-to-back top-10 finishes during his two years with the team. The power play ranked eighth in 2017-18 (22.0%) and seventh in 2018-19 (22.0%), the first time in 13 years that the Avs have ended among the top 10 power-play teams for two consecutive seasons

The Avalanche's offense has ranked 10th in scoring during each of Bennett's first two seasons, averaging 3.11 goals-per-game in 2017-18 and 3.15 in 2018-19. Those were the highest averages by a Colorado team since 2006-07 (3.26)

Bennett, 57, came to the Avalanche after spending 10 seasons as an assistant coach with the St. Louis Blues from 2007-17. Prior to his time with the Blues, the Innisfail, Alberta, native spent seven seasons as an assistant coach with the Los Angeles Kings (1999-2006).

On the international stage, Bennett served as the manager of high performance/video for the Canadian Hockey Association for two years. He was an assistant coach in charge of video for Canada's silver medal-winning entry at the 1999 IIHF World Junior Championship, the gold medal-winning Canadian National Women's Team at the 1999 IIHF Women's World Championship, as well as Canada's Men's National Team at the 1999 IIHF World Championship. Bennett was also an assistant coach with Canada's silver medal-winning women's team at the 1998 Winter Olympics in Nagano, Japan.

Bennett has also been the head coach at Red Deer College and held positions with the Spokane Chiefs, the World Junior Hockey Championship Association, Hockey Canada, the Moose Jaw Warriors and the Alberta Amateur Hockey Association.

Ray and his wife, Karla, have three children: Kale (23), Kassie (21) and Max (17).



NOLAN PRATT ASSISTANT COACH

Nolan Pratt is beginning his fourth season with the Avalanche after being named an assistant coach on July 15, 2016.

Pratt's duties with the team include overseeing the defense and penalty kill. Over the last two seasons combined, the Avalanche's penalty kill is tied for 10th in the NHL at 81.0%. Colorado finished fourth overall (83.3%) and first at home (91.7%) in 2017-18, setting an NHL record for the fewest power-play goals allowed on home ice (10).

The 2016-17 campaign was Pratt's first behind the bench in the NHL after spending five seasons as an assistant coach in the American Hockey League with the Lake Erie Monsters (2015-16) and the Springfield Falcons (2011-15). Pratt, 44, helped guide the Monsters to the 2016 Calder Cup as AHL champions and has coached alongside current Avalanche head coach Jared Bednar since the two served as assistant coaches for Springfield during the 2012-13 campaign.

A native of Fort McMurray, Alberta, Pratt spent 11 seasons in the NHL, playing 592 games with Hartford/Carolina, Colorado, Tampa Bay and Buffalo. He was a member of the Avalanche's 2001 Stanley Cup championship team, and also won a Cup as a member of the Lightning in 2003-04. Selected by the Whalers in the fifth round (115th overall) of the 1993 Entry Draft, Pratt finished with 65 points (nine goals, 56 assists) and 537 penalty minutes during his career, which included three points (one goal, two assists) in 46 games during his lone season with the Avs in 2000-01.

Nolan and his wife, Deborah, have two daughters, Ella (16) and Kira (10).

COACHING STAFF



JUSSI PARKKILA GOALTENDING COACH

Jussi Parkkila begins his third season as Colorado's goaltending coach after being named to his position on July 7, 2017.

After ranking 30th in team goals-against average prior to Parkkila's arrival, the Avalanche's goaltenders have finished 16th and 15th, respectively, during his two years on the staff. In Parkkila's first season of 2017-18, Colorado ranked seventh in team save percentage (.914) and allowed the seventh-fewest 5-on-5 goals in the league (140).

Prior to joining the Avs, Parkkila, 42, spent 12 seasons coaching goaltenders in Europe, which included a five-year stint in Russia's KHL and two seasons in Finland's top professional league (Liiga). He spent the 2016-17 campaign coaching goalies for the Grazz 99ers in Austria. Prior to that, Parkkila served as goaltending coach in the KHL with Avangard Omsk (2014-15), SKA St. Petersburg (2011-14) and Atlant Mytischi (2010-11).

After three years with the Ilves U-20 team in Finland, Parkkila began his pro coaching career with Yaroslavl Lokomotiv in 2007-08. The Tampere, Finland, native then moved on to coach with Tappara in Finland's top league for two seasons (2008-10).

Jussi resides in his native Finland during the offseason with his wife, Niina, and daughter, Julia.



BRETT HEIMLICH

VIDEO COACH

Brett Heimlich enters his fifth season with the Avalanche and third as Video Coach after spending the previous two years as a coordinator.

In his current role, Heimlich presents video breakdowns of game situations to coaches and players, formulates scouting reports on opposing clubs and creates highlight and specialty films for use by the coaches and players. In addition, he provides video reports for postgame individual-player performance reviews as well as statistical analysis for the coaching staff. He is also in charge of video replay.

Heimlich, 33, joined the Avalanche after nine years with the San Jose Sharks. He first joined the Sharks organization in 2004 in event services before working his way up to video assistant, where he directly assisted the coaching staff. He was later promoted to video coordinator, where he communicated on headset with the club's assistant coaches during games while controlling the team's video capture and editing system.

A native of San Jose, Brett resides in Lone Tree with his wife, Amanda, and son, Holden.



MATTHEW SOKOLOWKSI HEAD ATHLETIC TRAINER



SCOTT WOODWARD ASSISTANT ATHLETIC TRAINER/ PHYSICAL THERAPIST



DUSTY HIBDON ASSISTANT MEDICAL TRAINER



J.C. IHRIG HEAD EQUIPMENT MANAGER



CLIFF HALSTEAD ASSOCIATE EQUIPMENT MANAGER



BRAD LEWKOW
ASSISTANT EQUIPMENT MANAGER



CASEY BOND STRENGTH & CONDITIONING COACH



CHASE ENGDAHL ASSISTANT STRENGTH & CONDITIONING COACH



GREGORIO PRADERA MASSAGE THERAPIST

MARK ALT

POSITION: DEFENSEMAN

HEIGHT: 6'4" WEIGHT: 201 LBS. SHOOTS: RIGHT

BORN: OCTOBER 18, 1991

BIRTHPLACE: KANSAS CITY, MISSOURI

TRANSACTIONS

Carolina's third selection (second round, 53rd overall) in the 2010 NHL Entry Draft...Acquired by Philadelphia, along with Brian Boucher, in exchange for Luke Pither, Jan. 13, 2013...Claimed by Colorado on waivers, Feb. 26, 2018.

CAREER HIGHS

Goals/Game: None Assists/Game: None Points/Game: None Point Streak: None Goal Streak: None Assist Streak: None

Shots/Game: 2 (3x), last: March 30, 2018 vs. Chicago Ice Time/Game: 16:54, Oct. 30, 2017 vs. Arizona Plus/Minus: +1 (2x), last: Nov. 21, 2017 vs. Vancouver Consec. Games: 6 games, March 24-April 2, 2018

Mult. Pt. Games: None Career Shootouts: No attempts Career Penalty Shots: No attempts

2018-19 SEASON

Served as team captain of the Colorado Eagles (AHL), tallying 19 points (6g/13a) in 61 games...Finished third among Eagles defensemen in points while his six goals tied Nicolas Meloche for first among Colorado defenders...Also dressed in two games for the Avalanche (0g/0a)...Was named Eagles captain on Oct. 5, becoming the seventh captain in Colorado Eagles history and the first since the organization joined the AHL...Was recalled by the Avs on Nov. 29 and reassigned on Dec. 16...Went on to record two points (1g/1a) with a +3 rating in four Calder Cup Playoff games.

AVALANCHE PLAYERS

CARFFR

2017-18: Was claimed on waivers by Colorado from Philadelphia on Feb. 26...Made his Avalanche debut on March 24 vs. Vegas and dressed in seven of the last eight games to close out the regular season (0g/0a)...Prior to joining the Avalanche, Alt split the 2017-18 campaign between the Flyers and their AHL affiliate, the Lehigh Valley Phantoms...Skated in eight games for Philadelphia (0g/0a) and 23 games for Lehigh Valley (5g/5a)...Was first recalled by the Flyers on Oct. 30 and dressed that night against Arizona for his second career NHL game and first since his debut on March 28, 2015 vs. San Jose... Had four separate NHL stints in 2017-18: Oct. 30-Nov. 10, Nov. 13-22, Dec. 2-30 and Jan. 22 to the end of the season. PLAYOFFS: Was on the Avalanche's postseason roster but did not appear in any playoff games. 2016-17: Appeared in 40 contests for Lehigh Valley (1g/10a) after missing the first 31 games of the season with an upperbody injury. 2015-16: Played in 72 games for Lehigh Valley, tallying 19 points (4g/15a)...Finished second on the team in plus/minus rating (+11)...His 19 points tied him for second among Phantoms defensemen in scoring. 2014-15: Spent the season with Lehigh Valley (AHL) while also appearing in one NHL contest...Missed a total of 28 games with Lehigh Valley due to injury... Made his NHL debut for the Flyers on March 28 vs. San Jose. **2013-14:** Appeared in 75 games with Adirondack (AHL) during his first full professional season, tallying 26 points (4g/22a)... Tied for the team lead in games played and his 26 points and 22 assists ranked second among all Phantoms defensemen. 2012-13: Completed his junior season at the University of Minnesota, recording seven points (0g/7a) in 39 games to help the Gophers to a share of the WCHA regular-season title... Was traded to the Flyers organization from Carolina on the opening day of the post-lockout training camp in January... At the completion of his NCAA season, Alt signed with the Flyers organization and joined the Phantoms for the remainder of the AHL campaign. 2011-12: Helped the Gophers to the WCHA regular-season title and advance to the NCAA Frozen Four... Appeared in all 43 games. tallying 22 points (5g/17a)...His five goals tied for first among Minnesota defensemen while his 22 points ranked second. 2010-11: Collected 10 points (2g/8a) in 35 games as a freshman at the University of Minnesota. Other: Was a standout in football and hockey at Cretin-Derham Hall High School in St. Paul, where he was a finalist for the 2010 Minnesota Mr. Hockey Award and earned all-state honors in his last two seasons... Quarterbacked the school's football team to a state championship in 2009 and won Minnesota's Player of the Year Award.

PERSONAL

Mark and his wife, Emily, have a daughter, Kinsley... Mark's father, John Alt, played 13 seasons as an offensive lineman with the Kansas City Chiefs from 1984-1996...John was selected to the Pro Bowl in 1992 and 1993...Mark was a quarterback in high school at Cretin-Derham Hall High School, where he led the school's football team to a state championship in 2009 and won Minnesota's Player of the Year Award.

STATISTICS

						REGU	JLAR S	EASO	N				PL	AYOF	FS	
SEASON	TEAM	LEAGUE	GP	G	Α	PTS	PIM	+/-	PP	SH	GW	GP	G	Α	PTS	PIM
2010-11	U. of Minnesota	WCHA	35	2	8	10	22	-	-	-	-	-	-	-	-	-
2011-12	U. of Minnesota	WCHA	43	5	17	22	43	-	-	-	-	-	-	-	-	-
2012-13	U. of Minnesota	WCHA	39	0	7	7	20	-	-	-	-	-	-	-	-	-
	Adirondack	AHL	6	1	1	2	2	-	-	-	-	-	-	-	-	-
2013-14	Adirondack	AHL	75	4	22	26	31	-	-	-	-	-	-	-	-	-
2014-15	Lehigh Valley	AHL	44	2	8	10	18	-	-	-	-	-	-	-	-	-
	Philadelphia	NHL	1	0	0	0	0	-1	0	0	0	-	-	-	-	-
2015-16	Lehigh Valley	AHL	72	4	15	19	46	-	-	-	-	-	-	-	-	-
2016-17	Lehigh Valley	AHL	40	1	10	11	10	-	-	-	-	-	-	-	-	-
2017-18	Lehigh Valley	AHL	23	5	5	10	8	-	-	-	-	-	-	-	-	-
	Philadelphia	NHL	8	0	0	0	2	0	0	0	0	-	-	-	-	-
	Colorado	NHL	7	0	0	0	0	-1	0	0	0	-	-	-	-	-
2018-19	Colorado	AHL	61	6	13	19	30	-	-	-	-	4	1	1	2	0
	Colorado	NHL	2	0	0	0	0	0	0	0	0	-	-	-	-	-
NHL TOTA	LS		18	0	0	0	2	-2	0	0	0	-	-	-	-	-

VS. NHL

	GP	G	Α	PTS	PIM		GP	G	Α	PTS	PIM		GP	G	Α	PTS	PIM	
Anaheim	1	0	0	0	0	Edmonton	1	0	0	0	0	Pittsburgh	-	_	-	-	-	
Arizona	1	0	0	0	0	Florida	-	-	-	-	-	San Jose	1	0	0	0	0	
Boston	-	-	-	-	-	Los Angeles	1	0	0	0	0	St. Louis	3	0	0	0	0	
Buffalo	-	-	-	-	-	Minnesota	-	-	-	-	-	Tampa Bay	-	-	-	-	-	
Calgary	1	0	0	0	0	Montreal	-	-	-	-	-	Toronto	-	-	-	-	-	
Carolina	-	-	-	-	-	Nashville	-	-	-	-	-	Vancouver	2	0	0	0	0	
Chicago	2	0	0	0	2	New Jersey	-	-	-	-	-	Vegas	2	0	0	0	0	
Colorado	1	0	0	0	0	NY Islanders	-	-	-	-	-	Washington	-	-	-	-	-	
Columbus	-	-	-	-	-	NY Rangers	-	-	-	-	-	Winnipeg	-	-	-	-	-	
Dallas	-	-	-	-	-	Ottawa	-	-	-	-	-							
Detroit	1	0	0	0	0	Philadelphia	1	0	0	0	0							

SARBERIO BARBERIO

POSITION: DEFENSEMAN HEIGHT: 6'1" WEIGHT: 200 LBS. SHOOTS: LEFT

BORN: MARCH 23, 1990

BIRTHPLACE: MONTREAL, QUEBEC

TRANSACTIONS

Tampa Bay's fifth selection (sixth round, 152nd overall) in the 2008 NHL Entry Draft...Signed by Montreal as a free agent, July 1, 2015...Claimed by Colorado on waivers, Feb. 2, 2017.

CAREER HIGHS

Goals/Game: 2, Jan. 19, 2014 at Carolina

Assists/Game: 2 (3x), last: Dec. 23, 2017 at Arizona Points/Game: 2 (4x), last: Dec. 23, 2017 at Arizona

Point Streak: 4 games, Dec. 9-14, 2017 **Goal Streak:** 2 games, Jan. 25-28, 2014

Assist Streak: 2 games (4x), last: Dec. 12-14, 2017 **Shots/Game:** 6, Feb. 16, 2017 at Buffalo

Ice Time/Game: 25:22, March 12, 2016 vs. Minnesota Plus/Minus: +3 (2x), last: Jan. 1, 2016 at Boston Consec. Games: 35 games. Feb. 4, 2017 - Oct. 5, 2017

Mult. Pt. Games: 4 total – 2 pts (4) Career Shootouts: No attempts Career Penalty Shots: No attempts

2018-19 SEASON

Missed a total of 41 games due to injury...Appeared in 12 contests, tallying one goal (1g/0a)...Missed eight games due to a head injury, Jan. 23–Feb. 14...Was placed on Injured Reserve, Feb. 5 (retroactive to Jan. 21) and activated on Feb. 16...Missed 19 games due to an upper-body injury, Nov. 30–Jan. 9...Was placed on Injured Reserve, Nov. 29 (retro to Nov. 28) and activated on Jan. 12. **PLAYOFFS:** Was on the Avalanche's postseason roster but did not dress for any game.

AVALANCHE PLAYERS

CAREER

2017-18: Matched a career high with 13 points (3g/10a) despite missing 33 games due to injury... Finished the season with a +6 plus-minus rating, tied for fourth on the team...Ranked fourth among team defensemen in shorthanded ice time (2:07 per game), helping Colorado's penalty kill unit to a top-five ranking...Missed 33 games due to a lower-body injury from Jan. 25-April 2...Was placed on Injured Reserve, Jan. 29 (retroactive to Jan. 23) and activated on April 5...Returned for the Avalanche's final two games of the regular season, April 5-7...Scored his first career game-winning goal while playing in his 200th NHL game on Oct. 24 vs. Dallas...Had a four-game point streak, Dec. 9-14, longest of his NHL career...Scored his first career short-handed goal on Jan. 13 at Dallas, the first SHG by an Avalanche defenseman in two years (Erik Johnson, Feb. 17, 2016 vs. Montreal). PLAYOFFS: Appeared in all six postseason contests, tallying one assist while finishing third on the club in average ice time (22:18)...Recorded his first career playoff point with an assist in Game 3 of the first-round series against Nashville on April 16 at Pepsi Center. 2016-17: Appeared in all 34 games for the Avalanche after being claimed on waivers from Montreal on Feb. 2, totaling nine points (2g/7a)...Skated in a career-high 60 games combined between Colorado and Montreal, and also set career bests in total points (13) and assists (11)...Prior to joining the Avs, he split time between the Canadiens and the St. John's IceCaps (AHL)...Appeared in 26 games for Montreal, tallying four points (0g/4a), and skated in 20 games for St. John's, recording 18 points (3g/15a)...Began the season in the AHL before being recalled on Nov. 23...Was reassigned on Dec. 7, recalled on Dec. 9, reassigned on Dec. 13 and recalled again on Dec. 15... Made his Avalanche debut on Feb. 4 vs. Winnipeg...Tied his personal high with two assists/ points in his second game with the Avalanche on Feb. 7 vs. Montreal...Had a career-high six shots on Feb. 16 at Buffalo. 2015-16: Split the season between the Canadiens and their AHL affiliate, the St. John's IceCaps...Played 30 games for Montreal, registering 10 points (2g/8a)... Was selected to participate in the 2016 AHL All-Star Classic. 2014-15: Skated in 52 games for the Tampa Bay Lightning, scoring a goal with six assists. PLAYOFFS: Dressed in one playoff contest with the Lightning, who advanced to the Stanley Cup Final... Logged 8:44 of ice time in Game 4 of the Eastern Conference Final against the New York Rangers on May 22 in Tampa. 2013-14: Recorded 10 points (5g/5a) in 49 games during his rookie season with the Lightning... Posted a +10 plus/minus rating, tied for fourth among all NHL rookie defensemen...Recorded a plus or even rating in 40 of his 49 games...Barberio's five goals finished second among Lightning blueliners behind only Victor Hedman (13)...Recorded his first NHL point with an assist on Nov. 2 vs. St. Louis...Scored his first two career NHL goals on Jan. 19 at Carolina, becoming only the second player in franchise history to score his first goals in the same game. PLAYOFFS: Made his Stanley Cup playoff debut, skating in two games with the Lightning in their first-round series loss to the

Canadiens...Appeared in his first career playoff contest in Game 3 at Montreal on April 20...Also dressed in Game 4 in Montreal on April 22. 2012-13: Made his NHL debut at the end of the 2012-13 campaign, skating in two April games with the Lightning...Appeared in his first NHL game on April 9 vs. Ottawa...Was Syracuse's top-scoring defenseman with 42 points (8g/34a) in 73 contests en route to being named to the AHL Second All-Star Team...Went on to lead all AHL defensemen in playoff scoring with 15 points (3g/12a) in 18 games as Syracuse advanced to the Calder Cup Final (lost 4-2 to Grand Rapids). 2011-12; Won the Eddie Shore Award as the AHI 's outstanding defenseman and was named to the AHL First All-Star Team...Led all league defensemen in scoring with 61 points (13g/48a) in 74 games for the Norfolk Admirals...His 48 assists also led all blueliners, while his 13 goals tied him for fourth... Led all AHL defenders with a +28 plus/minus rating... Helped Norfolk win the Calder Cup championship after collecting nine points (2g/7a) in 18 playoff contests. 2010-11: Tallied 31 points (9g/22a) in 68 games for Norfolk (AHL) in his first professional season...Finished sixth among AHL rookie defensemen in goals and tied for eighth in points...Also dressed in six postseason games (1g/0a). 2009-10: Was named to the QMJHL Second

All-Star Team after recording 60 points (17g/43a) in 65 games for the Moncton Wildcats...Added 22 points (5g/17a) in 21 playoff games to help Moncton win the President's Cup as league champions and advance to the Memorial Cup tournament...Led all QMJHL defenders in postseason scoring, while his 60 regular-season points ranked fourth. **2008-09:** Led all Moncton defensemen with 45 points (15g/30a) in 66 games... Added four assists (0g/4a) in 10 playoff contests. **2007-08:** Ranked first among Moncton defensemen and second overall on the team with 46 points (11g/35a) in 70 games. **2006-07:** Split his first season in the QMJHL between Cape Breton and Moncton.

PERSONAL

Nickname is "Barbs"...Co-hosted a floor hockey clinic with 70 athletes with intellectual disabilities from Special Olympics Colorado as part of the Avalanche Street/Floor Hockey program and Hockey is for Everyone month on Feb. 20, 2017 at Pepsi Center...Actively participates in the Avalanche's TeamFit program...Helped run a fitness clinic with elementary school students at Kemp Elementary in conjunction with the TeamFit program on Oct. 30, 2017.

STATISTICS

						REGU	JLAR S	SEASO!	N				PL	AYOF	FS	
SEASON	TEAM	LEAGUE	GP	G	Α	PTS	PIM	+/-	PP	SH	GW	GP	G	Α	PTS	PIM
2006-07	Cape Breton	QMJHL	41	2	8	10	42	-	-	-	-	-	-	-	-	-
	Moncton	QMJHL	19	1	6	7	21	-				7	0	2	2	8
2007-08	Moncton	QMJHL	70	11	35	46	75	-	-	-	-	-	-	-	-	-
2008-09	Moncton	QMJHL	66	15	30	45	42	-	-	-	-	10	0	4	4	8
2009-10	Moncton	QMJHL	65	17	43	60	72	-	-	-	-	21	5	17	22	12
2010-11	Norfolk	AHL	68	9	22	31	28	-	-	-	-	6	1	0	1	4
2011-12	Norfolk	AHL	74	13	48	61	39	-	-	-	-	18	2	7	9	12
2012-13	Syracuse	AHL	73	8	34	42	44	-	-	-	-	18	3	12	15	18
	Tampa Bay	NHL	2	0	0	0	0	-2	0	0	0	-	-	-	-	-
2013-14	Tampa Bay	NHL	49	5	5	10	28	+10	1	0	0	2	0	0	0	6
2014-15	Tampa Bay	NHL	52	- 1	6	7	16	-4	0	0	0	1	0	0	0	0
2015-16	St. John's	AHL	26	2	18	20	25	-	-	-	-	-	-	-	-	-
	Montreal	NHL	30	2	8	10	6	0	0	0	0	-	-	-	-	-
2016-17	St. John's	AHL	20	3	15	18	28	-	-	-	-	-	-	-	-	-
	Montreal	NHL	26	0	4	4	10	+1	0	0	0	-	-	-	-	-
	Colorado	NHL	34	2	7	9	4	-6	1	0	0	-	-	-	-	-
2017-18	Colorado	NHL	46	3	10	13	31	+6	0	- 1	1	6	0	1	1	6
2018-19	Colorado	NHL	12	1	0	1	4	-6	0	0	0	-	-	-	-	-
NHL TOTA	LS		251	14	40	54	99	-1	2	1	1	9	0	1	1	12

VS. NHL

	GP	G	Α	PTS	PIM		GP	G	Α	PTS	PIM		GP	G	Α	PTS	PIM	
Anaheim	9	Λ	1	1	8	Edmonton	6	0	1	1	2	Pittsburgh	12	1	0	1	2	
Arizona	5	n	3	3	2	Florida	9	0	3	3	2	San Jose	6	0	2	2	2	
Boston	10	2	3	5	11	Los Angeles	5	0	n	0	2	St. Louis	12	1	2	3	10	
Buffalo	11	'n	3	3	1	Minnesota	10	2	1	3	0	Tampa Bay	6	0	1	1	2	
Calgary	7	n	2	2	ñ	Montreal	10	Ô	2	2	4	Toronto	10	1	0	1	0	
Carolina	9	2	2	4	8	Nashville	10	0	1	1	2	Vancouver	1	0	1	1	0	
Chicago	6	0	2	2	n	New Jersev	6	1	'n	- i	6	Vegas	1	0	0	0	0	
Colorado	4	1	'n	1	2	NY Islanders	8	ò	1	i	2	Washington	11	0	2	2	0	
Columbus	8	'n	1	- 1	n	NY Rangers	9	0	2	2	ñ	Winnipeg	9	0	1	1	8	
Dallas	11	2	- 1	3	n	Ottawa	10	0	1	1	14							
Detroit	12	ī	ò	1	4	Philadelphia	8	Õ	i	i	2							

Al PIERRE-EDOUARD BELLEMARE

POSITION: CENTER HEIGHT: 6'0" WEIGHT: 198 LBS. SHOOTS: LEFT

BORN: MARCH 6, 1985 BIRTHPLACE: LE BLANC-MESNIL, FRANCE

TRANSACTIONS

Signed by Philadelphia as a free agent, June 11, 2014...Claimed by Vegas in the 2017 Expansion Draft, June 21, 2017...Signed by Colorado as a free agent, July 1, 2019.

CAREER HIGHS

Goals/Game: 1 (29x), last: April 1, 2019 vs. Edmonton Assists/Game: 2, Feb. 4, 2018 at Washington Points/Game: 2 (3x), last: Nov. 8, 2018 at Ottawa Point Streak: 2 games (7x), last: March 1-3, 2019 Goal Streak: 2 games (3x), last: Jan. 12-14, 2017 Assist Streak: 2 games (3x), last: March 1-3, 2019 Shots/Game: 6, March 24, 2016 at Colorado lee Time/Game: 21:17, Dec. 6, 2016 vs. Florida Plus/Minus: +2 (7x), last: Dec. 4, 2018 vs. Washington Consec. GP: 186 games, Nov. 14, 2015—Jan. 2, 2018 Multi Point Games: 3 total – 2 pts (3)

Career Shootouts: No attempts
Career Penalty Shots: No attempts

2018-19 SEASON

Spent his second season with the Vegas Golden Knights, tallying 15 points (6g/9a) in 76 games while serving as an alternate captain...Led the Golden Knights in faceoff percentage at 54.7% (394-326)... Finished second on the club with two shorthanded goals...Ranked first among Vegas forwards and third overall in the team in average shorthanded time-on-ice (1:57)...Registered his third career multi-point game on Nov. 8 at Ottawa (1g/1a). PLAYOFFS: Dressed in six playoff contests for the Knights (0g/0a)...Missed Game 7 of the first round series at San Jose due to injury... Led all Vegas forwards in average SH TOI (2:52) during the postseason.

AVALANCHE PLAYERS

CAREER

2017-18: Finished with a career-high 16 points (6g/10a) in 72 contests during Vegas' inaugural season...His 10 assists were also a career best and he led all Knights forwards with 63 blocked shots...Recorded an assist in a 5-2 win against Arizona during the first regular season game at T-Mobile Arena (Oct. 10)...Had a career-high two assists at Washington on Feb. 4...Returned to action on March 6 against Columbus after missing seven games due to injury. PLAYOFFS: Helped Vegas reach the Stanley Cup Final in its inaugural season... Appeared in all 20 postseason games and finished with three points (0g/3a)...Ranked first among Knights forwards in average shorthanded ice time (2:28). 2016-17: Appeared in all 82 games for the Philadelphia Flyers (4q/4a). 2015-16: Recorded a career-high seven goals and added seven assists for 14 points in 74 games for Philadelphia. PLAYOFFS: Appeared in five games during the postseason and recorded one assist...Made his Stanley Cup Playoff debut in Game 1 of the first round series at Washington on April 14...Notched his first playoff point with an assist in Game 5 at Washington on April 22. 2014-15: Appeared in 81-of-82 games during his first NHL season with the Flyers...Made his NHL debut on Oct. 8 at Boston...Scored his first NHL goal on Oct. 22 at Pittsburgh. Other: Played five seasons with Skelleftea of the Swedish Hockey League from 2009-14, producing 125 points (64g/61a) in 238 career regular-season contests and 41 points (16g/25a) in 66 total postseason outings...Served as an alternate captain for three seasons from 2011-14 and helped Skelleftea earn back-to-back SHL championships in 2013 and 2014...Prior to Skelleftea, played in Sweden's Allsvenskan league for Leksands IF...Also played professionally in France before moving over to Sweden, posting 69 points (26g/43q) in 87 career games with Rouen.

INTERNATIONAL

Has competed internationally for France every year since 2001...He's registered 34 points (13g/21a) in 60 total IIHF World Championship games and was an alternate captain for his nation for five consecutive tournaments from 2012-16...In 2016, Bellemare suited up for Team Europe at the World Cup of Hockey, the only player to represent France at the tournament...He notched two points (1g/1a) in six games, helping Europe to a secondplace finish...At the 2017 IIHF World Championship, hosted in part in his birthplace of Paris, he had two goals and two assists for France...Had a goal and an assist in France's 5-1 upset of Finland on home ice, the country's first-ever win over Finland in IIHF World Championship history...At the 2014 IIHF World Championship, he led France in assists (5) and finished third on the team in points (8)...Scored the shootout winner when France upset Canada in the preliminary round and helped lead France to the guarterfinals.

PERSONAL

Pierre-Edouard and his wife, Hannah, have a son, Leandre...Resides in Sweden during the offseason...

His father was born overseas on the Caribbean island of Martinique...His sister, Rose-Ellandre, participated in the 2008 Summer Olympics in Beijing as an artistic


gymnast...Became the ninth French-born player to appear in the NHL when he made his debut on Oct. 8, 2014.

STATISTICS

						REGU	ILAR S	EASO	N				PL	AYOF	FS	
SEASON	TEAM	LEAGUE	GP	G	Α	PTS	PIM	+/-	PP	SH	GW	GP	G	Α	PTS	PIM
2003-04	Rouen U22	France U22	14	12	18	30	40	-	-	-	-	2	4	4	8	2
	Rouen	France	22	10	10	20	16	-	-	-	-	4	1	1	2	4
	France	WJC D1	5	0	0	0	6	-	-	-	-	-	-	-	-	-
	France	WC	3	0	0	0	2	-	-	-	-	-	-	-	-	-
2004-05	Rouen U22	France U22	4	4	9	13	6	-	-	-	-		-	-	-	-
	Rouen	France	28	4	15	19	20					12	7	5	12	6
	France	WJC D1	5	5	1	6	18	-	-	-	-	-	-	-	-	-
0005.00	France	WC D1	5 3	1 2	0	1 5	0	-	-	-	-	-	-	-	-	-
2005-06	Rouen U22 Rouen	France U22 France	26	12	3 17	29	24	-	-	-	-	9	2	7	9	6
2006-07	Leksands	Allsvenskan	44	8	11	19	24					9	_	-	9	U
2000-07	France	WC D1	5	2	3	5	24	-	-	-	-	_	-	-	-	-
2007-08	Leksands J20	SuperElit	2	1	0	1	4				_			-		
2007 00	Leksands	Allsvenskan	40	14	15	29	12	_	_	_	_	_	_	_	_	_
	France	WC	5	0	0	0	18	_	_	_	_	-	_	_	_	-
2008-09	Leksands	Allsvenskan	41	31	18	49	113	-	-	-	-	-	-	-	-	-
	France	WC	6	2	1	3	2	-	-	-	-	-	-	-	-	-
2009-10	Skellefteå	SHL	49	9	5	14	16	-	-	-	-	12	2	7	9	8
	France	WC	6	1	2	3	4	-	-	-	-	-	-	-	-	-
2010-11	Skellefteå	SHL	53	10	8	18	20	-	-	-	-	16	1	4	5	0
	France	WC	6	. 1	_ 1	2	2	-	-	-	-		-	-	-	-
2011-12	Skellefteå	SHL	55	19	17	36	40	-	-	-	-	15	4	8	12	12
0010 10	France	WC	5	2	4	6	4	-	-	-	-	-	-	-	-	-
2012-13	Skellefteå AIK	SHL WC	29	6	16	22 4	47 0	-	-	-	-	9	0	1	1	2
2013-14	France Skellefteå	SHI	7 52	1 20	3 15	35	32	-	-	-	-	14	9	5	14	6
2013-14	France	WC.	52 8	3	5	33 8	32 6	-	-	-	-	14	9	Э	14	О
2014-15	Philadelphia	NHL	81	6	6	12	18	-3	0	0	1	_	-	_	-	-
2015-16	Philadelphia	NHL	74	7	7	14	27	-8	ñ	1	i	5	0	1	1	15
2010 10	France	WC	7	1	3	4	-0	-	-	- :			-	•		
2016-17	Philadelphia	NHL	82	4	4	8	20	-1	0	0	0	-	-	-	-	-
	Team Europe	W-Cup	6	1	1	2	4	-	-	-	-	-	-	-	-	-
	France	WC.	7	2	2	4	4	-	-	-	-	-	-	-	-	-
2017-18	Vegas	NHL	72	6	10	16	14	+5	0	0	1	20	0	3	3	14
2018-19	Vegas	NHL	76	6	9	15	6	+2	0	2	0	6	0	0	0	2
NHL TOTA	LS		385	29	36	65	85	-5	0	3	3	31	0	4	4	31

VS. NHL

	GP	G	Α	PTS	PIM		GP	G	Α	PTS	PIM		GP	G	Α	PTS	PIM
Anahei	13	0	3	3	0	Edmonton	13	4	2	6	0	Pittsburgh	16	2	3	5	7
Arizona	15	1	2	3	6	Florida	13	1	1	2	4	San Jose	13	0	0	0	0
Boston	13	2	0	2	0	Los Angeles	13	0	0	0	2	St. Louis	10	1	3	4	2
Buffalo	12	0	0	0	7	Minnesota	11	1	3	4	4	Tampa Bay	13	1	1	2	2
Calgary	11	0	1	1	7	Montreal	13	1	0	- 1	0	Toronto	13	1	1	2	6
Carolina	18	1	1	2	9	Nashville	12	0	0	0	0	Vancouver	12	2	3	5	2
Chicago	11	1	1	2	7	New Jersey	15	1	1	2	8	Vegas	-	-	-	-	-
Colorado	10	1	1	2	4	NY Islanders	17	2	0	2	4	Washington	15	1	3	4	0
Columbus	17	1	1	2	2	NY Rangers	16	0	1	- 1	2	Winnipeg	10	1	0	1	0
Dallas	12	0	1	1	0	Ottawa	12	1	1	2	0						
Detroit	12	1	1	2	0	Philadelphia	4	1	1	2	0						



BURAKOVSKY

POSITION: LEFT WING HEIGHT: 6'3" WEIGHT: 201 LBS. SHOOTS: LEFT

BORN: FEBRUARY 9, 1995

BIRTHPLACE: KLAGENFURT, AUSTRIA

TRANSACTIONS

Washington's first selection (first round, 23rd overall) in the 2013 NHL Draft...Acquired by Colorado in exchange for Scott Kosmachuk, a second-round pick in the 2020 NHL Draft and a third-round selection (previously acquired from Arizona) in the 2020 NHL Draft, June 28, 2019.

CAREER HIGHS Goals/Game: 2 (4x), last: Dec. 19, 2017 at Dallas

Assists/Game: 3, Jan. 23, 2017 vs. Carolina Points/Game: 3 (2x), last: Dec. 19, 2017 at Dallas Point Streak: 8 games, Jan. 17–Feb. 9, 2016 Goal Streak: 5 games, Jan. 19–Feb. 6, 2016 Assist Streak: 2 games (14x), last: Feb. 24-26, 2019 Shots/Game: 10, Feb. 2, 2016 vs. Florida Ice Time/Game: 19:00, Oct. 11, 2017 vs. Pittsburgh Plus/Minus: +3 (5x), last: March 24, 2018 at Montreal Consec. GP: 70 games, Dec. 29, 2014–Nov. 27, 2015 Mult. Pt. Games: 29 total – 2 pts (27), 3 pts (2) Career Shootouts: 0-1 (0.0%)

2018-19 SEASON

Appeared in 76 games for the Capitals, tallying 25 points (12g/13a)...Played in his 300th career NHL game on Feb. 7 vs. Colorado. **PLAYOFFS:** Dressed in all seven games of Washington's first-round series loss to Carolina...Scored a goal in Game 7 against the Hurricanes at home on April 24.

CAREER

2017-18: Ranked third on the Capitals with five game-winning goals, a new career high...Recorded

his 100th career point on Dec. 12 against Colorado... Missed 19 games due to injury (Oct. 26 to Dec. 6). PLAYOFFS: Helped Washington capture its first Stanley Cup championship, returning to the lineup after missing the first two rounds and recording six points (2g/4a) in 13 postseason games...Scored two goals in Game 7 of the Eastern Conference Final at Tampa Bay on May 23...Registered two assists in Game 2 of the Stanley Cup Final at Vegas on May 30, which included a helper on the game-winning goal. 2016-17: Recorded career highs in assists (23) and plus/minus (+13)...Missed 15 games due to injury from Feb. 11 to March 16. PLAYOFFS: Tallied six points (3g/3a) in 13 playoff contests for Washington...Scored two goals in Game 6 of the second-round series at Pittsburgh on May 8. 2015-16: Set career highs in games played (79), goals (17) and points (38)...Had an eight-game point streak, Jan. 17 to Feb. 9, which included a fivegame goal streak from Jan. 19 to Feb. 6...Burakovsky's eight-game point streak was the longest by a Caps player since Nicklas Backstrom recorded a nine-game scoring streak during the 2012-13 season...Played in his 100th NHL game and scored a goal at New Jersey on Feb. 6, extending his goal streak to five games... Became the eighth player in franchise history to reach 100 contests before his 21st birthday (Bob Carpenter, Scott Stevens, Kevin Hatcher, Gaetan Duchesne, Tom Wilson, Mike Marson, Nicklas Backstrom). PLAYOFFS: Recorded one goal (1g/0a) in 12 postseason contests. 2014-15: Spent most of his first professional season in North America with the Capitals but also saw action with the Hershey Bears (AHL)...Tallied 22 points (9g/13a) in 53 games for the Capitals...For Hershey, he notched seven points (3g/4a) in 13 regular-season outings and one goal in one playoff appearance...Scored 6:43 into the first period in his NHL debut on Oct. 9 vs. Montreal, marking the second-fastest first career goal in franchise history...Jim Hrycuik (5:06) scored the quickest on Oct. 9, 1974-Washington's first game in franchise history...Burakovsky became the 13th player in Capitals history to score his first goal in his first NHL game and just the fourth Capitals player in the past 32 years to do so, following Steve Poapst (April 10, 1996), Alex Ovechkin (Oct. 5, 2005) and Jakub Klepis (Nov. 4, 2005). PLAYOFFS: Recorded three points (2g/1a) in 11 postseason contests for Washington...Made his Stanley Cup Playoff debut in Game 4 of the first round series at the NY Islanders on April 21...Earned his first career playoff point with an assist in Game 3 of the second round series vs. NY Rangers on May 4...Scored two goals, including the game-winning tally, in Game 4 vs. NY Rangers on May 6...Became only the second rookie in the last 75 years to record a multi-goal playoff game while scoring every one of his team's goals, joining Gilbert Dionne, who scored each of Montreal's goals in the Canadiens' 2-0 victory against the Hartford Whalers on April 19, 1992...Burakovsky is the fourth rookie in Capitals playoff history to score his first two playoff goals in the same game and the second to do so that year, joining Evgeny Kuznetsov (April 23 vs. NY Islanders)...In addition, Burakovsky became the fifth rookie in franchise history to score two goals in

a playoff game, joining Kuznetsov, Marcus Johansson (April 20, 2011 at NY Rangers), Richard Zednik (May 8, 1998 at Buffalo) and Sergei Gonchar (May 6, 1995 at Pittsburgh). 2013-14: Spent the 2013-14 season with the Ontario Hockey League's Erie Otters, finishing third on the team in goals (41) and assists (46) while ranking fourth in points (87)...Ranked ninth in the OHL in goals, sixth in power-play goals (15-tied), third in game-winning tallies (10) and eighth in plus/minus (+46-tied)...Paced the Otters with 10 goals during the playoffs and finished the 2014 postseason with 13 points (10g/3a) in 14 outings...Signed a three-year, entry-level contract with the Capitals prior to the season on Sept. 4, 2013. Other: Spent three seasons with the Malmo Redhawks organization in Sweden from

2010-13, totaling 12 points (4g/8a) in 53 games in Allsvenskan, the second-highest professional league in the Swedish ice hockey system...He accumulated 49 points (20g/29a) in 55 contests in SuperElit, Sweden's top junior league.

INTERNATIONAL

Represented Sweden at the 2016 IIHF World Championship, notching one goal (1g/0a) in three contests...Helped his nation capture the silver medal at the 2014 IIHF World Junior Championship, tallying seven points (3d/4a) in seven games.

PERSONAL


Andre resides in Sweden during the offseason.

STATISTICS

						REGL	JLAR S	SEASOI	N				PL	AYOF	FS	
SEASON	TEAM	LEAGUE	GP	G	Α	PTS	PIM	+/-	PP	SH	GW	GP	G	Α	PTS	PIM
2011-12	Malmo J18	J18 Elit	9	6	8	14	14	-	-	-	-	4	2	4	6	0
	Malmo J20	SuperElit	42	17	25	42	43	-	-	-	-	5	1	4	5	2
	Malmo	Allsvenskan	10	0	1	1	0	-	-	-	-	3	0	0	0	0
2012-13	Malmo J18	J18 Elit	1	2	2	4	0	-	-	-	-	-	-	-	-	-
	Malmo J18	J18 Allsvenskan	2	4	2	6	2	-	-	-	-	4	3	3	6	0
	Malmo J20	SuperElit	13	3	4	7	8	-	-	-	-	3	1	2	3	8
	Malmo	Allsvenskan	43	4	7	11	8	-	-	-	-	-	-	-	-	-
2013-14	Erie	OHL	57	41	46	87	35	-	-	-	-	14	10	3	13	2
	Sweden	WJC	7	3	4	7	0	-	-	-	-	-	-	-	-	
2014-15	Washington	NHL	53	9	13	22	10	+12	2	0	2	11	2	1	3	0
	Hershey	AHL	13	3	4	7	6	0	-	-	-	1	1	0	1	0
2015-16	Washington		79	17	21	38	12	+4	0	0	1	12	1	0	1	6
	Sweden	WC	3	1	0	1	12	0	-	-	-	-	-	-	-	-
2016-17	Washington	NHL	64	12	23	35	14	+13	2	0	1	13	3	3	6	2
2017-18	Washington	NHL	56	12	13	25	27	+3	2	0	5	13	2	4	6	4
2018-19	Washington	NHL	76	12	13	25	14	+2	1	0	4	7	1	1	2	0
NHL TOTA	ALS		328	62	83	145	77	+34	7	0	13	56	9	9	18	12

VS. NHL

	GP	G	Α	PTS	PIM		GP	G	Α	PTS	PIM		GP	G	Α	PTS	PIM	
Anaheim	7	3	0	3	8	Edmonton	6	2	5	7	0	Pittsburgh	18	5	5	10	0	
Arizona	9	1	1	2	0	Florida	13	3	5	8	0	San Jose	8	1	2	3	0	
Boston	12	1	3	4	2	Los Angeles	7	1	3	4	4	St. Louis	9	2	3	5	2	
Buffalo	11	3	1	4	4	Minesota	7	2	3	5	2	Tampa Bay	13	0	2	2	4	
Calgary	8	1	2	3	0	Montreal	12	3	4	7	4	Toronto	14	0	1	1	6	
Carolina	14	0	5	5	0	Nashville	6	1	1	2	0	Vancouver	9	0	5	5	4	
Chicago	8	2	5	7	0	New Jersey	15	7	2	9	19	Vegas	4	0	1	1	0	
Colorado	8	1	2	3	0	NY Islanders	18	4	1	5	4	Washington	-	-	-	-	-	
Columbus	16	4	3	7	4	NY Rangers	17	2	3	5	0	Winnipeg	9	1	2	3	2	
Dallas	9	5	4	9	0	Ottawa	12	0	3	3	0							
Detroit	13	1	4	5	2	Philadalphia	16	6	2	Ω	6							



CALVERT

POSITION: LEFT WING HEIGHT: 5'11" WEIGHT: 186 LBS. SHOOTS: LEFT

BORN: DECEMBER 24, 1989

BIRTHPLACE: BRANDON, MANITOBA

TRANSACTIONS

Columbus' fifth selection (fifth round, 127th overall) in the 2008 NHL Entry Draft...Signed by Colorado as a free agent, July 1, 2018.

CAREER HIGHS

Goals/Game: 3, Feb. 25, 2011 vs. Phoenix
Assists/Game: 3, Feb. 25, 2016 vs. New Jersey
Points/Game: 4, Feb. 25, 2011 vs. Phoenix
Point Streak: 4 games, Feb. 18-27, 2011
Goal Streak: 4 games, Feb. 18-27, 2011
Assist Streak: 3 games, March 11-15, 2014
Shots/Game: 7 (2x), last: Feb. 7, 2015 at Ottawa
Ice Time/Game: 21:33, Dec. 27, 2014 vs. Boston
Plus/Minus: +4 (2x), last: Nov. 4, 2016 vs. Montreal
Consec. Games: 94, March 15, 2018 - present
Mult. Pt. Games: 20 total – 2 pts (17), 3 pts (2), 4 pts (1)
Career Shootouts: 1-10 (10%), 1 GDG

2018-19 SEASON

Career Penalty Shots: None

Appeared in all 82 games for the first time in his career and set a personal high with 26 points (11g/15a) during his first season with the Avalanche...His 15 assists tied a career best...Finished fifth on the team in hits (115)...Led the club and tied for the NHL lead in fighting majors (6). **PLAYOFFS:** Appeared in eight of Colorado's 12 postseason contests, missing four games of the second-round series against San Jose due to an upperbody injury...Set a playoff career high with two assists in Game 2 at San Jose on April 28.

CAREER

2017-18: Registered 24 points (9g/15a) in 69 games

for the Columbus Blue Jackets...Led the team with two short-handed goals...Missed 12 games due to an upper-body injury, Nov. 6 to Dec. 1... Was placed on Injured Reserve, Nov. 6, and activated on Dec. 2...Skated in his 400th career NHL game on March 2 at Anaheim, PLAYOFFS: Led the Blue Jackets with three goals (3g/1a) in six games during the 2018 postseason...Also ranked first on the club in plus/minus rating (+4) and his four points tied him for third on the squad...Scored the overtime winner in Game 2 of the first-round series at Washington on April 15... It was his second career OT goal in the Stanley Cup Playoffs (also April 19, 2014 at Pittsburgh)...Tied his career playoff high with two goals in Game 5 at Washington on April 21. 2016-17: Scored three short-handed goals, tied for first on the team and fifth in the NHL...Surpassed the 10+ goal mark for the third straight year... Appeared in his 300th career NHL game on Dec. 3 at Arizona...Missed nine games with an oblique strain from Feb. 25-March 11 and five games with an upper-body injury from Nov. 23-Dec. 1...Notched the short-handed game-winner on Nov. 18 vs. NY Rangers after receiving 30+ stitches when he was struck in the face by the puck earlier in the game, PLAYOFFS: Skated in four of Columbus' five postseason contests, tallying a goal and one assist... Was suspended for Game 3 of the first-round series against Pittsburgh for cross-checking during Game 2 on April 14. 2015-16: Played in a career-high 73 games and tied his career best in points (24)...Had a personalhigh three assists on Feb. 25 vs. New Jersev...Tallied his 100th career NHL point with an assist on March 4 vs. Edmonton. 2014-15: Set a career high with 13 goals, tied for fifth on the Blue Jackets...Also established a personal best with three game-winning tallies, which tied for third on the club...Skated in his 200th NHL game on Feb. 22 at NY Rangers. 2013-14: Established career highs in points (24), assists (15), penalty minutes (53) and average time-on-ice (16:06)...Skated in his 100th NHL game on Oct. 10 at Buffalo. PLAYOFFS: Recorded four points (2g/2a) while appearing in all six postseason contests for the Blue Jackets...Shared the team lead in plus/minus rating (+2) and finished tied for third in goals...Made his Stanley Cup Playoff debut in Game 1 of the first-round series at Pittsburgh on April 16...Scored his first two career playoff goals, including the OT game winner, in Game 2 at Pittsburgh on April 19. 2012-13: Finished tied for fifth on the Blue Jackets with nine goals (9g/7a) in 42 games during the shortened NHL season...Scored his first career overtime goal on March 7 vs. Vancouver...Tallied his first career shootout marker (also the game-deciding goal) on March 10 at Detroit...Prior to the start of the NHL season, Calvert recorded 21 points (10g/11a) in 34 games for Springfield (AHL). 2011-12: Began his second professional season with Columbus before playing the last 56 games with Springfield (AHL). 2010-11: Split his first professional campaign between the Blue Jackets and Springfield (AHL)...Recorded 11 goals and 20 points (11g/9a) in just 42 games for the Blue Jackets, finishing tied for third on the club in plus/ minus (+3) and tied for fifth in power-play tallies (3)... Was first recalled by Columbus on Jan. 6 and made

his NHL debut on Jan. 7 at Anaheim...Scored his first NHL goal the next night on Jan. 8 at Los Angeles...Was recalled for the third and final time on Jan. 30 and spent the rest of the season with the Blue Jackets...Became the first NHL player to score at least 11 goals in his first 25 career games since Pittsburgh's Evgeni Malkin scored 15 goals in his first 25 in the fall of 2006... Became just the second rookie in Blue Jackets history to register a hat trick when he had three goals and one assist, including the first game-winning tally of his NHL career, on Feb. 25 vs. Phoenix...Scored a goal in four straight games, Feb. 18-27, 2009-10; Was named to the WHI Fast Second All-Star Team while serving as team captain for the Brandon Wheat Kings...Finished tied for fourth in the WHL in points (99), tied for third in goals (47), tied for second in game-winning goals (10) and led the league in short-handed tallies (9)... Ranked first on the Wheat Kings in goals and shared the team scoring lead along with Brayden Schenn... Went on to lead Brandon in playoff goals (9) and ranked second in points (16) in 15 postseason contests... Was named to the Memorial Cup All-Star Team after helping the host Wheat Kings reach the final against the eventual-champion Windsor Spitfires... Tied for the team lead with three goals (3g/1a) in five games during the Memorial Cup tournament, 2008-09: Led Brandon in power play goals (12) and was second in plus/minus rating (+10) while recording 67 points (28g/39a) in 58 games...Served as an alternate captain...Ranked first on the team in playoff goals (9), while finishing third in points (17) in 12 postseason contests. 2007-**08:** Led the Wheat Kings in plus/minus rating (+26), finished second in both points (64) and assists (40), and ranked fourth in goals (24-tied) during his first season with Brandon...Finished fourth among WHL rookies in points and goals (tied), while ranking third in assists... Tied for first among league rookies with three shorthanded goals...Added three points (1g/2a) in six playoff contests. Other: Prior to joining the WHL Wheat Kings, Calvert played for the Brandon Wheat Kings Midget AAA team (MMHL).

PERSONAL

Matt and his wife, Courtney, have two children, Kasey and Beau...Hosts the Matt Calvert Charity Shootout in Manitoba each summer to benefit KidSport, which provides support to children in order to remove financial barriers that prevent them from playing organized sport.

STATISTICS

						REGI	JLAR S	SEASOI	N				PL	AYOF	FS	
SEASON	TEAM	LEAGUE	GP	G	Α	PTS	PIM	+/-	PP	SH	GW	GP	G	Α	PTS	PIM
2007-08	Brandon	WHL	72	24	40	64	53	-	-	-	-	6	1	2	3	2
2008-09	Brandon	WHL	58	28	39	67	58	-	-	-	-	12	9	8	17	22
2009-10	Brandon	WHL	68	47	52	99	70	-	-	-	-	15	9	7	16	15
2010-11	Springfield	AHL	38	13	12	25	12	-	-	-	-	-	-	-	-	-
	Columbus	NHL	42	11	9	20	12	3	3	0	1	-	-	-	-	-
2011-12	Columbus	NHL	13	0	3	3	16	-5	0	0	0	-	-	-	-	-
	Springfield	AHL	56	17	19	36	52	-	-	-	-	-	-	-	-	-
2012-13	Springfield	AHL	34	10	11	21	39	-	-	-	-	-	-	-	-	-
	Columbus	NHL	42	9	7	16	32	-9	0	- 1	2	-	-	-	-	-
2013-14	Columbus	NHL	56	9	15	24	53	-1	2	0	1	6	2	2	4	4
2014-15	Columbus	NHL	56	13	10	23	28	1	0	0	3	-	-	-	-	-
2015-16	Columbus	NHL	73	11	13	24	51	1	1	0	1	-	-	-	-	-
2016-17	Columbus	NHL	65	10	5	15	48	-4	0	3	1	4	1	1	2	4
2017-18	Columbus	NHL	69	9	15	24	33	-10	1	2	0	6	3	1	4	4
2018-19	Colorado	NHL	82	11	15	26	58	-10	1	0	0	8	0	4	4	18
NHL TOTA	ALS		498	83	92	175	331	-34	8	6	9	24	6	8	14	30

VS. NHL

	GP	G	Α	PTS	PIM		GP	G	Α	PTS	PIM		GP	G	Α	PTS	PIM
Anaheim	16	1	1	2	14	Edmonton	15	3	7	10	24	Pittsburgh	19	4	4	8	6
Arizona	17	5	1	6	8	Florida	18	2	6	8	6	San Jose	15	3	4	7	10
Boston	16	5	2	7	13	Los Angeles	18	4	3	7	13	St. Louis	19	5	2	7	18
Buffalo	15	5	2	7	4	Minnesota	17	0	4	4	34	Tampa Bay	14	0	2	2	4
Calgary	12	4	5	9	10	Montreal	11	0	1	1	11	Toronto	15	4	7	11	7
Carolina	15	2	2	4	0	Nashville	22	4	2	6	13	Vancouver	17	4	0	4	2
Chicago	23	3	3	6	17	New Jersey	17	4	5	9	6	Vegas	5	3	0	3	0
Colorado	12	0	1	1	2	NY Islanders	20	0	2	2	9	Washington	19	2	9	11	27
Columbus	2	0	0	0	0	NY Rangers	18	4	0	4	14	Winnipeg	16	1	4	5	18
Dallas	19	4	2	6	4	Ottawa	12	1	3	4	11						
Detroit	21	2	5	7	11	Philadelphia	23	4	3	7	15						

20 COLE

POSITION: DEFENSEMAN

HEIGHT: 6'1" WEIGHT: 225 LBS.

SHOOTS: LEFT

BORN: FEBRUARY 21, 1989

BIRTHPLACE: ANN ARBOR, MICHIGAN

TRANSACTIONS

St. Louis' second pick (first round, 18th overall) in the 2007 NHL Entry Draft...Acquired by Pittsburgh in the 2007 NHL Entry Draft...Acquired by Pittsburgh in exchange for Robert Bortuzzo and Pittsburgh's seventh-round pick (Filip Helt) in the 2016 NHL Draft, March 2, 2015...Acquired by Ottawa, along with Filip Gustavsson and Pittsburgh's first-round pick (later traded to NY Rangers — Rangers selected K'Andre Miller) in the 2018 NHL Draft, in exchange for Vincent Dunn and Ottawa's third-round choice (later traded to Colorado — Avalanche selected Justus Annunen) in the 2018 NHL Draft, Feb. 23, 2018...Acquired by Columbus in exchange for Nick Moutrey and Columbus' third-round pick in the 2020 NHL Draft, Feb. 26, 2018...Signed by Colorado as a free agent, July 1, 2018.

CAREER HIGHS

Goals/Game: 1 (22x), last: March 19, 2019 at Minnesota Assists/Game: 2 (10x), last: Oct. 18, 2018 at New Jersey Points/Game: 2 (16x), last: March 19, 2019 at Minnesota Point Streak: 5 games, March 29—April 7, 2015

Goal Streak: None

Assist Streak: 5 games, March 29–April 7, 2015 Shots/Game: 5 (3x), last: Jan. 5, 2018 at NY Islanders Ice Time/Game: 27:20, April 11, 2015 at Buffalo Plus/Minus: +3 (13x), last: Jan. 14, 2019 at Toronto Consec. Games: 106, Feb. 21, 2016 - April 8, 2017 Multiple Point Games: 16 total – 2 pts (16)

Career Shootouts: No attempts **Career Penalty Shots:** No attempts

2018-19 SEASON

Led the Avalanche and ranked fifth in the league in blocked shots (178)...Finished third in the NHL in

AVALANCHE PLAYERS

average shorthanded time-on-ice (3:17)...Ranked first on the club in penalty minutes (115) and second in fighting majors (4)...Set an Avalanche record for blocked shots in the month of October with 39... Recorded his 100th NHL point on Oct. 18 at New Jersey...Missed 11 games due to a facial injury, Feb. 9-27...Was placed on Injured Reserve, Feb. 8 (retro to Feb. 7) and activated on March 1. PLAYOFFS: Shared the team lead in plus/minus rating (+6) and ranked first on the club in blocked shots (35)...Finished third among Colorado defensemen in scoring with five points (0g/5a)...Tied his playoff career high with two assistin Game 3 of the first round vs. Calgary on April 15, his second career multi-point outing in the postseason.

CAREER

2017-18: Recorded 13 points (3g/10a) in 47 games with Pittsburgh before being traded to Ottawa on Feb. 23 and then to Columbus three days later on Feb. 26... Notched seven points (2g/5a) in 20 games for the Blue Jackets...His five combined goals between the two teams equaled a career high, while his 20 combined points were the second most of his career...Skated in his 400th NHL game on March 27 at Edmonton. PLAYOFFS: Recorded three assists (0g/3a) in six playoff contests for Columbus. 2016-17: Set career highs in points (26), assists (21), plus/minus (+26), shots (89), average ice time (19:49) and games played (81), while matching a career high in goals (5)...Set a Penguins record with 194 blocked shots, third most in the league. PLAYOFFS: Helped the Penguins capture their secondstraight Stanley Cup, the first franchise to win backto-back championships since the Detroit Red Wings in 1997 and 1998...Appeared in all 25 postseason contests and tallied nine points (0g/9a), second among Pittsburgh defensemen...His nine assists tied for first among Pens rearguards and he led the NHL with 62 blocked shots...Finished second on the club in shorthanded time-on-ice (2:31)...Recorded his first career playoff multi-point game with a pair of assists in Game 2 of the first-round series against Columbus (April 14 in Pittsburgh)...Posted a "plus" rating in six consecutive playoff contests from May 19-31. 2015-16: Tied for the team lead with 122 blocked shots in 70 contests. PLAYOFFS: Skated in all 24 playoff games in helping the Penguins win the 2016 Stanley Cup...Led the Pens in blocked shots (52) and short-handed time-on-ice (2:46)...Scored his first career playoff goal in Game 4 of the Stanley Cup Final at San Jose (June 6), giving the Penguins a 1-0 lead en route to a 3-1 victory and 3-1 series lead...It was his only goal of the 2015-16 campaign, including the regular season. 2014-15: Was acquired by Pittsburgh at the trade deadline on March 2 and recorded eight points (1g/7a) in 20 contests with the Penguins...Skated in 54 games with the Blues prior to the trade, tallying nine points (4g/5a). PLAYOFFS: Appeared in all five postseason contests with the Penguins (0g/2a)...Recorded his first career playoff point with an assist in Game 2 of the first-round series at Madison Square Garden. 2013-14: Tallied 11 points (3g/8a) with a +15 rating in 56 games for the Blues. PLAYOFFS: Did not dress during the postseason.

2012-13: Appeared in 15 games (0g/1a) for the Blues during the shortened campaign...Prior to the start of the NHL season, had 14 points (3g/11a) in 34 contests with Peoria (AHL). 2011-12: Split the year between St. Louis and Peoria. PLAYOFFS: Saw his first action in the postseason, dressing in two games for the Blues... Made his Stanley Cup Playoff debut in Game 2 of the Western Conference Semifinal against Los Angeles on April 20. 2010-11: Split time between Peoria (AHL) and the Blues in his first professional campaign... Made his NHL debut on Nov. 6 at Boston...Recorded his first NHL goal and assist on March 9 at Columbus. 2009-10: Had 19 points (3g/16a) in 30 games as a iunior at Notre Dame...Joined Peoria (AHL) at the completion of his NCAA season. 2008-09: Named to the CCHA First All-Star Team and the NCAA (West) First All-American Team as a sophomore...Was the first Notre Dame defenseman to be named an allamerican since 1999 (Benoit Cotnoir)...l ed all Irish blueliners with 26 points (6g/20a)... Was named to the CCHA All-Tournament Team after helping the Irish win the conference championship. 2007-08: Helped Notre

Dame to its first-ever Frozen Four and first national title game as a freshman. Other: Spent two seasons with the U.S. NTDP.

INTERNATIONAL

Represented the United States at the 2008 and 2009 IIHF World Junior Championship...Finished tied for second among USA defensemen with four points (2g/2a) in six games at the 2009 event...Won a silver medal at the 2007 U18 World Championship in Finland, leading all tournament defensemen with four goals and finishing tied for second among rearguards with five points (4g/1a) in seven games...Won silver at the 2006 World U-17 Hockey Challenge.

PERSONAL

lan is married (Jordan)...Participates in the Avalanche's Team Fit program which teaches children the value of exercise and nutrition...Played in the Chicago Charity Hockey Classic to benefit Special Olympics Chicago in August 2018.

STATISTICS

						REGU	ILAR S	SEASO	N				PL	AYOF	FS	
SEASON	TEAM	LEAGUE	GP	G	Α	PTS	PIM	+/-	PP	SH	GW	GP	G	Α	PTS	PIM
2005-06	U.S. Nat'l U-17	USA	18	2	1	3	14	-	-	-	-	-	-	-	-	-
	U.S. Nat'l U-17	NAHL	40	2	. 8	10	75	-	-	-	-	-	-	-	-	-
2006-07	U.S. Nat'l U-18	USA	42	6	11 7	17	36	-	-	-	-	-	-	-	-	-
2007-08	U.S. Nat'l U-18 Notre Dame	NAHL CCHA	16 43	2	12	9 20	28 40	-	-	-	-	-	-	-	-	-
2007-00	United States	WJC	6	0	0	0	6	-		-		[_		-	_
2008-09	Notre Dame	CCHA	38	6	20	26	58	-	_	-	-	-	_	-	-	-
	United States	WJC	6	2	2	4	4	-	-	-	-	-	-	-	-	-
2009-10	Notre Dame	CCHA	30	3	16	19	55	-	-	-	-	-	-	-	-	-
	Peoria	AHL	9	1	4	5	4	-	-	-	-	-	-	-	-	-
2010-11	Peoria	AHL	44	5	10	15	63	-	0	-	-	-	-	-	-	-
2011 12	St. Louis	NHL AHL	26 22	1	3	4	35	+6	U	0	0	-	-	-	-	-
2011-12	Peoria St. Louis	NHL	26 26	4	ა 5	4 6	26 22	+7	0	0	0	2	0	0	0	0
2012-13	Peoria	AHL	34	3	11	14	43	+1	U	U	U	-	U	U	Ū	Ū
2012 10	St. Louis	NHL	15	Õ	1	- 1	10	-4	0	0	0	_	_	-	-	-
2013-14	St. Louis	NHL	46	3	8	11	31	+15	Õ	Ō	Ō	-	-	-	-	-
2014-15	St. Louis	NHL	54	4	5	9	44	+16	0	0	0	-	-	-	-	-
	Pittsburgh	NHL	20	1	7	8	7	-2	0	0	0	5	0	2	2	8
2015-16	Pittsburgh	NHL	70	0	12	12	59	-3	0	0	0	24	1	2	3	14
2016-17	Pittsburgh	NHL	81 47	5 3	21 10	26 13	72 52	+26 +3	0	0	1 0	25	0	9	9	22
2017-18	Pittsburgh Columbus	NHL NHL	20	7	0	6	0	3	3	2						
2018-19	Colorado	NHL	71	2	5 13	15	24 115	+11 -1	0	0	ő	12	ő	5	5	16
NHL TOTA	LS		476	22	90	112	471	+74	0	0	1	74	1	21	22	62

	GP	G	Α	PTS	PIM		GP	G	Α	PTS	PIM		GP	G	Α	PTS	PIM
Anaheim	20	2	4	6	25	Edmonton	19	1	4	5	15	Pittsburgh	6	1	2	3	2
Arizona	16	0	3	3	10	Florida	10	1	0	1	6	San Jose	19	1	9	10	34
Boston	13	0	2	2	10	Los Angeles	18	0	0	0	24	St. Louis	11	0	0	0	9
Buffalo	15	0	2	2	13	Minnesota	17	1	2	3	12	Tampa Bay	10	0	2	2	7
Calgary	14	1	4	5	28	Montreal	14	2	1	3	8	Toronto	12	0	3	3	8
Carolina	16	1	3	4	12	Nashville	20	1	3	4	17	Vancouvr	14	2	1	3	14
Chicago	21	1	3	4	20	New Jersey	15	0	3	3	17	Vegas	5	3	0	3	4
Colorado	19	0	4	4	16	NY Islanders	15	0	2	2	19	Washington	18	0	2	2	42
Columbus	26	2	5	7	31	NY Rangers	16	0	8	8	14	Winnipeg	13	0	3	3	2
Dallas	17	1	3	4	4	Ottawa	13	1	4	5	13						
Detroit	20	0	4	4	19	Philadelphia	14	0	4	4	16						

37 COMPHER

POSITION: LEFT WING HEIGHT: 6'0" WEIGHT: 190 LBS. SHOOTS: RIGHT BORN: APRIL 8, 1995

BIRTHPLACE: NORTHBROOK, ILLINOIS

TRANSACTIONS

Buffalo's third choice (second round, 35th overall) in the 2013 NHL Draft...Acquired by Colorado, along with Mikhail Grigorenko, Nikita Zadorov and a second-round pick (later traded to San Jose — San Jose selected Jeremy Roy) in the 2015 NHL Draft, in exchange for Jamie McGinn and Ryan O'Reilly, June 26, 2015.

CAREER HIGHS

Goals/Game: 2 (3x), last: Feb. 22, 2019 at Chicago Assists/Game: 2 (2x), last: Dec. 22, 2018 at Arizona Points/Game: 3, Feb. 22, 2019 at Chicago Point Streak: 3 games (3x), last: Dec. 21-27, 2018 Goal Streak: 2 games (3x), last: Nov. 23-24, 2018 Assist Streak: 2 games (3x), last: Feb. 20-22, 2019 Shots/Game: 5 (4x), last: March 9, 2019 vs. Buffalo Ice Time/Game: 24:43, March 23, 2019 vs. Chicago Plus/Minus: +3 (2x), last: Feb. 6, 2018 vs. San Jose Consec. Games: 61 games, Nov. 23, 2018–present Mult. Pt. Games: 7 total – 2 pts (6), 3 pts (1) Career Shootouts: 0-1 (0.0%) Career Penalty Shots: No attempts

2018-19 SEASON

Finished fifth on the Avalanche with 16 goals and tied for the club lead with three shorthanded tallies...His 16 goals, 16 assists and 32 points all surpassed his rookie season totals from 2017-18...Was one of eight NHL players with at least three shorthanded, power-play and game-winning goals (Sebastian Aho, Cam Atkinson, Patrice Bergeron, Blake Coleman, Leon Draisaitl, Brad Marchand, Brandon Saad)...Was the first Avalanche player with at least three SHG, PPG and GWG in a season since Joe Sakic in 2000-01...Missed 16 games

AVALANCHE PLAYERS

due to a head injury, Oct. 16-Nov. 21... Placed on IR, Oct. 17 (retro to Oct. 13) and activated on Nov. 23... Scored two shorthanded goals on the same penalty kill on Nov. 23 at Arizona, tying the franchise record for shorthanded goals in a game (fourth time) and a period (second time)...He set a new franchise record for the fastest two shorthanded goals (1:25) and also became the first player in franchise history to score two SHG on the same opponent power-play chance...Skated in his 100th NHL game on Nov. 30 vs. St. Louis...Recorded a "Gordie Howe hat trick" on Dec. 14 at St. Louis, the first by an Avalanche player since Steve Downie on Oct. 2, 2013 vs. Anaheim...Recorded his first career threepoint game (2g/1a) on Feb. 22 at Chicago. PLAYOFFS: Finished tied for third on the Avalanche with four goals and added two assists in 12 contests...Scored the equalizer with 2:39 left in regulation for his first career playoff goal in Colorado's 3-2 overtime victory at Calgary in Game 2 of the first round series (April 13)...Finished with three points (2g/1a) in five games during the first round, with both goals coming in the third period of overtime victories (Games 2 and 4)...Set a playoff career high with two goals and three points in Game 6 of the second-round series against San Jose. becoming the first Avalanche player to record three or more points in an elimination game since Alex Tanguay in Game 7 of the 2001 Stanley Cup Final.

CAREER

2017-18: Totaled 23 points (13g/10a) in 69 games during his first full NHL season... Was the first rookie in Avalanche/Nordigues franchise history to score two overtime goals in a season... Was one of four NHL rookies with two or more OT winners in 2017-18, joining Kyle Connor (3), Christian Fischer (2) and Clayton Keller (2)...Tied for second among NHL rookies with two short-handed goals, the first Avalanche rookie with two SHG in a season since Ryan O'Reilly in 2009-10...Finished tied for second on the team with three game-winning goals...Was the first rookie in Avalanche history (since 1995-96) to score two or more PPG. SHG and GWG in the same season...Suffered a hand injury on Oct. 19 vs. St. Louis, forcing him to miss six games...Was placed on IR, Oct. 22 (retroactive to Oct. 19) and activated on Nov. 10... Scored his first career OT goal on Dec. 29 vs. Toronto and notched his second on Feb. 1 at Edmonton...Missed six games due to an upper-body injury, Dec. 31-Jan. 15...Was placed on IR, Jan. 1 (retroactive to Dec. 29) and activated on Jan. 18...Did not dress on Jan. 25 at St. Louis (illness). PLAYOFFS: Recorded three assists (0g/3a) in six postseason games...His three helpers tied for third on the squad...Made his Stanley Cup Playoff debut in Game 1 of the first-round series at Nashville on April 12...Recorded his first career playoff point with an assist in Game 2 at Nashville on April 14...Assisted on the game-winning goal with 1:28 left in regulation in Game 5 at Nashville on April 20. 2016-17: Split his first professional season between San Antonio (AHL) and the Avalanche...Was recalled by the Avs on March 1 and appeared in each of Colorado's final 21 games to

end the year (3g/2a)...Made his NHL debut on March 2 at Ottawa...Scored his first NHL goal, the game winner, on March 15 vs. Detroit...Picked up his first assist on April 2 at Minnesota. 2015-16: Named one of 10 finalists for the Hobey Baker Award after tallying 63 points (16g/47a) in 38 games while captaining the University of Michigan as a junior...Named a Second-Team (West) All-American and earned All-Big Ten First Team honors...Led the nation in assists and finished second in points behind teammate Kyle Connor (71)... His 47 assists were the most by a Michigan player since Brendan Morrison had 57 in 1996-97...Fnished second in the country in points-per-game (1.66)...l ed the conference in plus/minus rating (+35)...Played most of the season on a line with Connor and Tyler Motte ("CCM Line")...Joined the 100-point club on Feb. 19 vs. Ferris State, the first UM junior to reach 100 points since Carl Hagelin in 2010...Named to the NCAA Midwest Regional All-Tournament Team after scoring two goals in the Regional Final against North Dakota on March 26...Ended his college career with 118 points (39g/79a) in 107 games...Signed a threeyear, entry-level contract with Colorado after the season on April 25. 2014-15: Had 24 points (12g/12a) as a sophomore at Michigan. 2013-14: Named the Big Ten Rookie of the Year...Earned spots on the Big Ten Second All-Star Team and All-Rookie Team...Led the Wolverines in points (31), assists (20), plus/minus rating (+13) and short-handed goals (3)...Recipient of the Hal Downes Award as Team MVP. Other: Prior to enrolling at Michigan, played for the U.S. NTDP.

INTERNATIONAL

Represented Team USA at the 2016 and 2017 IIIFF World Championship and the 2015 IIIFF World Junior Championship...Captained Team USA to a silver medal at the 2013 IIIHF U18 World Championship, recording seven points (3g/4a) in seven games...Won a gold medal with the United States at the 2012 IIIFF U18 World Championship...Played in the 2013 Five Nations Tournament...Won a silver medal with Team USA at the 2011-12 World Under-17 Hockey Challenge.

PERSONAL

Full name is Joseph Taylor Compher...Hosted a 3-on-3 hockey tournament near his hometown in August 2017 to raise money for the Northbrooke Bluehawks Scholarship fund...Helped raise money for prostate cancer research in 2011 when the U.S. Under-17 team played the Chicago Steel (USHL) after his father Bob's successful recovery from treatment...On Nov. 30, 2017, participated in a floor hockey clinic with 200 elementary school children from Playworks Colorado as part of the Avalanche Street/Floor Hockey program and NHL's Hockey is for Everyone initiative.

STATISTICS

						REGU	JLAR S	EASO!	N				PL	AYOF	FS	
SEASON	TEAM	LEAGUE	GP	G	Α	PTS	PIM	+/-	PP	SH	GW	GP	G	Α	PTS	PIM
2011-12	U.S. Nat'l U-17	NTDP	17	8	15	23	18	-	-	-	-	-	-	-	-	-
	U.S. Nat'l U-17	USHL	32	13	14	27	37	-	-	-	-	-	-	-	-	-
	U.S. Nat'l U-18	NTDP	9	4	3	7	4	-	-	-	-	-	-	-	-	-
2012-13	U.S. Nat'l U-18	NTDP	31	11	15	26	18	-	-	-	-	-	-	-	-	-
	U.S. Nat'l U-18	USHL	21	7	17	24	23	-	-	-	-	-	-	-	-	-
2013-14	Univ. of Michigan	Big Ten	35	11	20	31	22	-	-	-	-	-	-	-	-	-
2014-15	Univ. of Michigan	Big Ten	34	12	12	24	40	-	-	-	-	-	-	-	-	-
	United States	WJC	5	0	0	0	0	-	-	-	-	-	-	-	-	-
2015-16	Univ. of Michigan	Big Ten	38	16	47	63	28	-	-	-	-	-	-	-	-	-
	United States	WC	10	1	2	3	2	-	-	-	-	-	-	-	-	-
2016-17	San Antonio	AHL	41	13	17	30	22	-	-	-	-	-	-	-	-	-
	Colorado	NHL	21	3	2	5	4	0	1	0	1	-	-	-	-	-
	United States	WC	8	2	0	2	0	-	-	-	-	-	-	-	-	-
2017-18	Colorado	NHL	69	13	10	23	3	6	0	3	3	2				
2018-19	Colorado	NHL	66	16	16	32	3	12	4	2	6	0				
NHL TOTA	LS		156	32	28	60	55	-37	9	5	7	18	4	5	9	2

	GP	G	Α	PTS	PIM		GP	G	Α	PTS	PIM		GP	G	Α	PTS	PIM	
Anaheim	4	0	2	2	2	Edmonton	7	2	0	2	2	Pittsburgh	4	1	0	1	2	
Arizona	7	3	2	5	0	Florida	4	1	3	4	2	San Jose	6	1	2	3	0	
Boston	3	1	2	3	0	Los Angeles	5	0	1	1	2	St. Louis	12	2	2	4	5	
Buffalo	4	0	1	1	2	Minnesota	8	4	2	6	0	Tampa Bay	3	0	0	0	2	
Carolina	3	0	1	1	2	Montreal	4	1	0	1	2	Toronto	4	1	2	3	4	
Calgary	6	1	0	1	0	Nashville	7	1	1	2	4	Vancouver	5	1	0	1	0	
Chicago	10	4	1	5	2	New Jersey	4	1	1	2	2	Vegas	5	1	1	2	2	
Colorado	-	-	-	-	-	NY Islanders	2	1	0	1	0	Washington	4	0	0	0	2	
Columbus	3	0	0	0	2	NY Rangers	3	0	1	1	2	Winnipeg	8	1	2	3	2	
Dallas	8	1	1	2	2	Ottawa	5	0	0	0	4							
Detroit	6	2	0	2	0	Philaelphia	2	1	0	- 1	4							

7 CONNAUTON

POSITION: DEFENSEMAN HEIGHT: 6'2" WEIGHT: 205 LBS.

SHOOTS: LEFT

BORN: FEBRUARY 23, 1990 BIRTHPLACE: EDMONTON, ALBERTA

TRANSACTIONS

Vancouver's third choice (third round, 83rd overall) in the 2009 NHL Entry Draft...Acquired by Dallas, along with Vancouver's second round choice (Philippe Desrosiers) in the 2013 NHL Draft, in exchange for Derek Roy, April 2, 2013...Claimed on waivers by Columbus, Nov. 18, 2014...Claimed on waivers by Arizona, Jan. 13, 2016...Acquired by Colorado, along with a third-round selection in the 2020 NHL Draft, from the Arizona Coyotes in exchange for Carl Soderberg, June 25, 2019.

CAREER HIGHS

Goals/Game: 2, March 28, 2018 at Vegas

Assists/Game: 2 (4x), last: Dec. 2, 2017 vs. New Jersey **Points/Game:** 3 (2x), last: Feb. 20, 2016 vs. St. Louis **Point Streak:** 4 games. Dec. 17-29, 2015

Point Streak: 4 games, Dec. 17-29, 2015 Goal Streak: 2 games (5x), last: March 28-29, 2018 Assist Streak: 3 games, Dec. 17-27, 2015 Shots/Game: 7. Feb. 8. 2018 at Minnesota

Tice Time/Game: 31:11, Feb. 20, 2016 vs. St. Louis Plus/Minus: +4, Oct. 27, 2018 vs. Tampa Bay Consec. Games: 42, Jan. 25, 2018 - Oct. 27, 2018 Mult. Pt. Games: 8 total – 2 pts (6), 3 pts (2)

Career Shootouts: 0-1 (0.0%) Career Penalty Shots: None

2018-19 SEASON

Skated in 50 games for the Arizona Coyotes, tallying eight points (1g/7a)...Was a career-best +4 on Oct. 27 vs. Tampa Bay...Skated in his 300th NHL game on Feb. 12 at Vegas.

AVALANCHE PLAYERS

CARFFR

2017-18: Set career highs in games (73), goals (11) and points (21-tied) with the Coyotes...Finished third among Arizona defensemen in both goals and points... Skated in his 200th career NHL game on Nov. 7 at Pittsburgh...Recorded his first career multi-goal game on March 28 at Vegas. 2016-17: Skated in 24 games for Arizona (0g/1a)...Also dressed in two contests with the Tucson Roadrunners (AHL). 2015-16: Split the season between the Blue Jackets and Coyotes...Had a combined 17 points (5g/12a) in 65 games between the two teams...Notched eight points (1g/7a) with a +10 rating in 27 contests for Columbus...Registered a career-long four-game point streak from Dec. 17-29...Claimed on waivers by Arizona on Jan. 13... Appeared in 38 games with the Coyotes, recording nine points (4a/5a)...Tied his career high with three points on Feb. 20 vs. St. Louis. 2014-15: Began the season with the Dallas Stars before being claimed on waivers by Columbus on Nov. 18...Went on to record nine goals and 19 points in 54 games for the Blue Jackets...Scored four game-winning goals for Columbus, the most by a defenseman in a single season in franchise history... His 21 points combined between the team teams were a career high, as was his 12 assists. 2013-14: Saw his first NHL action, appearing in 36 games for the Stars (1g/7a)...Made his NHL debut on Oct. 24 vs. Calgary... Notched his first point on Dec. 5 at Toronto and scored his first NHL goal on Dec. 16 at Colorado...Skated in six games for the AHL's Texas Stars. PLAYOFFS: Made his Stanley Cup Playoff debut, skating in four games against Anaheim in the opening round...Appeared in his first career postseason contest in Game 2 at Anaheim on April 18. 2012-13: Spent most of the season with the Chicago Wolves (AHL) before joining the Texas Stars via trade on April 2. 2011-12: Was selected to participate in the AHL All-Star Game with the Chicago Wolves... Had 33 points (13g/20a) in 73 games. 2010-11: Spent his first professional season with Manitoba (AHL). Other: Was named to the WHL (West) First All-Star Team and Canadian Major Junior All-Rookie Team in his lone season with the Vancouver Giants in 2009-10...Played one season at Western Michigan University prior to that in 2008-09.

PERSONAL

Kevin and his wife, Brooke, reside in Arizona during the offseason.

STATISTICS

						REGU			PL	AYOF	FS					
SEASON	TEAM	LEAGUE	GP	PTS	GW	GP	G	Α	PTS	PIM						
2006-07	Ft. Sask.	AJHL	1	0	0	0	0	-	-	-	-	-	-	-	-	-
2007-08	Spruce Grove	AJHL	56	13	32	45	59	-	-	-	-	15	5	0	5	18
2008-09	W. Michigan	CCHA	40	7 24	11 48	18 72	44	-	-	-	-	-	-	-	-	-
2009-10	Vancouver	WHL	69	107	-	16	3	10	13	21						
2010-11	Manitoba	AHL	73	11	12	23	51	-	-	-	-	6	1	0	1	0
2011-12	Chicago	AHL	73	13	20	33	58	-	-	-	-	5	0	1	1	8
2012-13	Chicago	AHL	60	7	18	25	67	-	-	-	-	-	-	-	-	-
	Texas	AHL	9	2	4	6	6	-	-	-	-	9	2	3	5	6
2013-14	Dallas	NHL	36	1	7	8	16	-6	0	0	0	4	0	0	0	16
	Texas	AHL	6	0	1	1	23	-	-	-	-	-	-	-	-	-
2014-15	Dallas	NHL	8	0	2	2	6	+4	0	0	0	-	-	-	-	-
	Columbus	NHL	54	9	10	19	29	+1	0	0	4	-	-	-	-	-
2015-16	Columbus	NHL	27	1	7	8	21	+10	0	0	0	-	-	-	-	-
	Arizona	NHL	38	4	5	9	39	-3	0	0	0	-	-	-	-	-
2016-17	Arizona	NHL	24	0	1	1	24	-1	0	0	0	-	-	-	-	-
	Tucson	AHL	_2	.1	2	3	2	+3	0	0	-	-	-	-	-	-
2017-18	Arizona	NHL	73	11	10	21	20	3	-	-	-	-	-			
2018-19	Arizona	NHL	50	1	7	8	22	-2	0	0	0	-	-	-	-	
NHL TOTA	LS	310 27 49 76 177 +6 0 0 7											0	0	0	16

	GP	G	Α	PTS	PIM		GP	G	Α	PTS	PIM		GP	G	Α	PTS	PIM	
Anaheim	15	0	2	2	4	Edmonton	12	0	2	2	16	Pittsburgh	12	0	1	1	12	
Arizona	6	0	1	1	4	Florida	9	0	1	1	0	San Jose	15	1	5	6	8	
Boston	5	1	3	4	2	Los Angeles	14	1	1	2	10	St. Louis	13	1	3	4	12	
Buffalo	10	1	1	2	4	Minnesota	12	3	3	6	6	Tampa Bay	8	0	2	2	0	
Calgary	13	2	3	5	8	Montreal	8	2	2	4	6	Toronto	5	0	1	1	4	
Carolina	6	0	1	1	2	Nashville	12	0	1	1	8	Vancouver	16	1	3	4	16	
Chicago	12	2	2	4	4	New Jersey	6	0	2	2	2	Vegas	9	3	0	3	0	
Colorado	10	1	1	2	4	NY Islanders	9	0	1	1	2	Washington	10	2	3	5	2	
Columbus	6	0	0	0	2	NY Rangers	7	0	0	0	0	Winnipeg	11	1	0	1	4	
Dallas	13	4	0	4	4	Ottawa	7	0	1	1	7							
Detroit	6	0	0	0	7	Philadelphia	13	1	3	4	17							

72 JOONAS DONSKOI

POSITION: RIGHT WING

HEIGHT: 6'0" WEIGHT: 190 LBS.

SHOOTS: RIGHT BORN: APRIL 13, 1992

BIRTHPLACE: RAAHE, FINLAND

TRANSACTIONS

Florida's 10th selection (fourth round, 99th overall) in the 2010 NHL Entry Draft...Signed by San Jose as a free agent, May 19, 2015...Signed by Colorado as a free agent, July 1, 2019.

CAREER HIGHS

Goals/Game: 2 (5x), last: Jan. 8, 2019 vs. Edmonton Assists/Game: 2 (8x), last: March 3, 2019 vs. Chicago Points/Game: 3, Jan. 13, 2018 vs. Arizona Point Streak: 5 games, Jan. 16-24, 2016 Goal Streak: 3 games (2x), last: Jan. 7-10, 2019 Assist Streak: 5 games, Jan. 16-24, 2016 Shots/Game: 6 (2x), last: Nov. 11, 2018 vs. Calgary Ice Time/Game: 18:47, Dec. 28, 2017 vs. Calgary Plus/Minus: +3 (5x), last: Jan. 8, 2019 vs. Edmonton Consec. Games: 61 games, Nov. 23, 2018—present Mult. Pt. Games: 22 total – 2 pts (21), 3 pts (1) Career Shootouts: 5-12 (41.7%), 1 GDG Career Penalty Shots: 0-1 (0.0%)

2018-19 SEASON

Completed his fourth NHL season with the San Jose Sharks, setting career highs in games (80), points (37), goals (14-tied), game-winning goals (4) and plus/minus rating (+10-tied)...He tied for third on the Sharks in plus/minus and tied for fourth in game-winning tallies... Had a pair of career high, three-game goal streaks, Dec. 29—Jan. 2 and Jan. 7-10. **PLAYOFFS:** Added three points (1g/2a) in 12 playoff games...Missed five contests due to injury, April 23—May 2...Scored the winning goal in San Jose's Game 7 victory over Colorado in the second round series (May 8).

AVALANCHE PLAYERS

CAREER

2017-18: Set a career high with 14 goals while finishing second on the team with a +10 plus/minus rating...Set a personal best with 129 shots-on-goal... Had a career-high three points (2g/1a) on Jan. 13 vs. Arizona...Skated in his 200th NHL game on March 31 vs. Vegas. PLAYOFFS: Tallied four points (2g/2a) in nine postseason contests with the Sharks...Recorded a playoff career high three points (1g/2a) in Game 3 of the first round series vs. Anaheim on April 16. 2016-17: Notched 17 points (6g/11a) in 61 contests during his second NHL season...Attempted his first career penalty shot on Nov. 12 at Tampa Bay (unsuccessful vs. Ben Bishop). PLAYOFFS: Had two assists in five games during San Jose's first-round series loss to Edmonton. 2015-16: Finished sixth among NHL rookies in assists (25), was 11th in points (36-tied) and 14th in goals (11)...Scored a goal in his NHL debut on Opening Night (Oct. 7) at Los Angeles...Recorded his first career assist on Nov. 3 vs. Columbus... Had a five-game assist/point streak from Jan. 16-24. PLAYOFFS: Skated in all 24 playoff contests and finished second among league rookies with 12 points (6g/6a) in helping the Sharks reach the Stanley Cup Final...Had an assist in his Stanley Cup Playoff debut on April 14 at Los Angeles...Scored his first two career playoff goals, including the game winner, in San Jose's series-clinching Game 5 victory over the Kings on April 22 in Los Angeles...Became just the sixth rookie in NHL history to score an overtime goal in the Stanley Cup Final on June 4 vs. Pittsburgh (Game 3). Other: Played for Karpat in Finland's top professional league (Liiga) from 2009-15...Helped his team win back-toback league championships in 2013-14 and 2014-15, winning the Jari Kurri Award as league playoff MVP in 2015...Helped his Karpat U20 team win the Jr. A SM-liiga Championship in 2009-10.

INTERNATIONAL

Represented Finland at the 2016 World Cup of Hockey, the 2015 IIHF World Championship, the 2011 and 2012 IIIHF World Junior Championship and the 2010 IIHF U18 World Championship, where he won a silver medal... Led his country in goals (5) and game-winning goals (3) at the 2015 IIHF World Championship.


PERSONAL

Resides in Finland during the offseason...He and his fiancé, Devin, helped spearhead the Holidays for Paradise toy/clothes collection drive following the wildfires in Paradise, California...Name is pronounced YOH-nuhs DAWN-skoy.

STATISTICS

							PL	AYOF	FS							
SEASON	TEAM	LEAGUE	GP	G	Α	PTS	PIM	+/-	PP	SH	GW	GP	G	Α	PTS	PIM
2009-10	Karpat U20	Jr. A SM-liiga	18	14	15	29	2	-	-	-	-	12	5	10	15	4
	Karpat	Liiga	18	2	2	4	4	-	-	-	-	-	-	-	-	-
	Suomi U20	Mestis	4	1	0	1	0	-	-	-	-	-	-	-	-	-
2010-11	Karpat	Liiga	52	16	11	27	10	-	-	-	-	3	1	0	1	0
	Suomi U20	Mestis	2	1	0	1	0	-	-	-	-	-	-	-	-	-
	Finland	WJC	6	3	3	6	2	-	-	-	-	-	-	-	-	-
2011-12	Karpat	Liiga	52	8	17	25	12	-	-	-	-	6	3	3	6	0
	Finland	WJC	7	2	3	5	0	-	-	-	-	-	-	-	-	-
2012-13	Karpat	Liiga	31	4	10	14	8	-	-	-	-	3	0	1	- 1	2
2013-14	Karpat	Liiga	60	11	26	37	10	-	-	-	-	16	4	2	6	4
2014-15	Karpat	Liiga	58	19	30	49	10	-	-	-	-	19	6	16	22	6
	Finland	WC	8	5	3	8	0	-	-	-	-	-	-	-	-	-
2015-16	San Jose	NHL	76	11	25	36	20	+4	3	0	1	24	6	6	12	4
2016-17	San Jose	NHL	61	6	11	17	10	-5	1	0	0	5	0	2	2	0
	Finland	W-Cup	3	0	0	0	0	-	-	-	-	-	-	-	-	-
2017-18	San Jose	NHL	66 80	14 14	18 23	32 37	26 10	+10 +10	1	0	2	9	2	2	4	0
2018-19	San Jose	NHL	4	12	1	2	3	4								
NHL TOTA	LS		283	45	77	122	66	+19	6	0	7	50	9	12	21	8

	GP	G	Α	PTS	PIM		GP	G	Α	PTS	PIM		GP	G	Α	PTS	PIM	
Anaheim	16	2	4	6	2	Edmonton	16	4	6	10	0	Pittsburgh	8	0	2	2	4	
Arizona	16	3	6	9	6	Florida	6	1	0	1	2	San Jose	-	-	-	-	-	
Boston	6	2	1	3	2	Los Angeles	16	2	8	10	6	St. Louis	10	2	3	5	0	
Buffalo	7	2	2	4	4	Minnesota	10	2	2	4	0	Tampa Bay	7	1	3	4	4	
Calgary	15	8	7	15	8	Montreal	8	0	3	3	2	Toronto	7	1	2	3	0	
Carolina	6	0	1	1	0	Nashville	10	2	2	4	0	Vancouver	15	0	5	5	2	
Chicago	10	1	5	6	2	New Jersey	5	1	1	2	4	Vegas	7	1	3	4	0	
Colorado	12	2	0	2	4	NY Islanders	7	1	1	2	0	Washington	7	0	0	0	0	
Columbus	8	2	2	4	2	NY Rangers	7	2	1	3	0	Winnipeg	9	1	1	2	4	
Dallas	11	0	2	2	6	Ottawa	6	0	2	2	0							
Detroit	8	2	0	2	0	Philadelphia	7	0	2	2	2							



15 DRIES

POSITION: CENTER HEIGHT: 5'9" WEIGHT: 180 LBS. SHOOTS: LEFT

BORN: APRIL 23, 1994

BIRTHPLACE: MACOMB TOWNSHIP, MICH.

TRANSACTIONS

Signed by Colorado as a free agent, July 2, 2018.

CAREER HIGHS

Goals/Game: 1 (3x), last: Jan. 19, 2019 vs. Los Angeles Assists/Game: 1 (3x), last: Feb. 5, 2019 vs. Columbus Points/Game: 2, Nov. 1, 2018 at Calgary

Point Streak: 2 games, Nov. 1-2, 2018 Goal Streak: 2 games, Nov. 1-2, 2018

Assist Streak: None

Shots/Game: 4, Nov. 2, 2018 at Vancouver Ice Time/Game: 15:05, Nov. 9, 2018 at Winnipeg Plus/Minus: +2, Nov. 1, 2018 at Calgary

Consec. GP: 19 games, Dec. 27, 2018-Feb. 12, 2019

Mult. Pt. Games: 1 total – 2 pts (1) Career Shootouts: None Career Penalty Shots: None

2018-19 SEASON

Recorded six points (3g/3a) in 40 games during his first NHL campaign with the Avalanche...Also suited up in 25 contests for the American Hockey League's Colorado Eagles, tallying 11 points (3g/8a)...Began the season on the Avalanche's opening night roster, appearing in each of the first three games...Made his NHL debut in the season opener on Oct. 4 vs. Minnesota...Had seven different stints with the Avs throughout the year...Tallied his first NHL goal and assist on Nov. 1 at Calgary...Scored his first career shorthanded goal on Jan. 19 vs. Los Angeles...Missed two games, Feb. 14-16 (III), and one game, Dec. 22 at Arizona (upper body)...Went on to dress in all four Calder Cup Playoff games for the Eagles, scoring one goal.

CARFFR

2017-18: Completed his first professional season in 2017-18, notching 30 points (19g/11a) with a +13 plus/minus rating in 70 regular-season games for the AHL's Texas Stars...Led the Stars and tied for first among AHL rookies with four short-handed goals... Finished tied for second on the team in both games played and plus/minus...Went on to lead all AHL rookies with 10 playoff goals (10g/0a) in 22 postseason contests for the Western Conference champions... His 10 postseason goals ranked second on the Stars. 2016-17: Spent his fourth and final season at Western Michigan University and became only the second player in school history to wear the "C" as team captain for three seasons...Was selected to the NCHC Second All-Star Team, while also being named to the conference's All-Academic Team and a NCHC Scholar Athlete...The senior captain finished second on the Broncos in goals (16), was third in points (30) and shared the team lead with three game-winning tallies...Finished his career at Western Michigan with 84 points (44g/40a) in 148 outings...Signed an AHL contract with the Texas Stars at the conclusion of the season on May 10. 2015-16: Co-led the Broncos with 11 goals and finished second with 18 points (11q/7a) in 36 games as a junior at Western Michigan... Appeared in every WMU game for the second straight year and was named to the NCHC All-Academic Team. 2014-15: Led Western Michigan in scoring with 29 points (14g/15a) while appearing in all 37 games as a sophomore...Voted the Rob Hodge MVP Award winner by his teammates. 2013-14: Skated in 39 of Western Michigan's 40 games as a freshman... Was named to NCHC All-Academic Team. Other: Prior to enrolling at Western Michigan University, Dries spent two-plus seasons with the Green Bay Gamblers of the United States Hockey League...Helped the Gamblers win the 2011-12 Clark Cup as league champions.

PERSONAL

Sheldon's father, Todd Dries, also played hockey for Western Michigan in 1986-87, his uncle Ray Dries Jr. played at the University of Michigan from 1982-85, and his cousin Danny Dries played for Ohio State University from 2010-12...Last name is pronounced *DRY-ez*.

STATISTICS

						REGU	JLAR S	EASO!	N				PL	AYOF	FS	
SEASON	TEAM	LEAGUE	GP	G	Α	PTS	PIM	+/-	PP	SH	GW	GP	G	Α	PTS	PIM
2010-11	Green Bay	USHL	3	0	0	0	4	-	-	-	-	-	-	-	-	-
2011-12	Green Bay	USHL	59	19	19	38	126	-	-	-	-	12	1	6	7	8
2012-13	Green Bay	USHL	54	22	27	49	105	-	-	-	-	4	1	1	2	6
2013-14	Western Mich. U.	. N CHC	39	3	4	7	43	-	-	-	-	-	-	-	-	-
2014-15	Western Mich. U.	. NCHC	37	14	15	29	37	-	-	-	-	-	-	-	-	-
2015-16	Western Mich. U.		36	11	7	18	22	-	-	-	-	-	-	-	-	-
2016-17	Western Mich. U.	. NCHC	36	16	14	30	34	-	-	-	-	-	-	-	-	-
2017-18	Texas	AHL	70	19	11	30	53	-	-	-	-	22	10	0	10	30
2018-19	Colorado	NHL	40	3	3	6	26	-7	0	1	0	-	-	-	-	-
	Colorado	AHL	25	3	8	11	19	-	-	-	=	4	1	0	1	0
NHL TOTA	LS		40	3	3	6	26	-7	0	1	0	-	-	-	-	-

	GP	G	Α	PTS	PIM		GP	G	Α	PTS	PIM		GP	G	Α	PTS	PIM	
Anaheim	1	0	0	0	0	Edmonton	1	0	0	0	0	Pittsburgh	-	-	-	-	-	
Arizona	1	0	0	0	0	Florida	1	0	0	0	0	San Jose	2	0	0	0	0	
Boston	2	0	1	1	2	Los Angeles	3	1	0	1	10	St. Louis	-	-	-	-	-	
Buffalo	-	-	-	-	-	Minnesota	2	0	0	0	0	Tampa Bay	-	-	-	-	-	
Calgary	2	1	1	2	2	Montreal	1	0	0	0	0	Toronto	2	0	0	0	0	
Carolina	-	-	-	-	-	Nashville	3	0	0	0	2	Vancouver	3	1	0	1	0	
Chicago	1	0	0	0	0	New Jersey	-	-	-	-	-	Vegas	1	0	0	0	2	
Colorado	-	-	-	-	-	NY Islanders	2	0	0	0	0	Washington	2	0	0	0	2	
Columbus	2	0	1	1	4	NY Rangers	2	0	0	0	0	Winnipeg	2	0	0	0	2	
Dallas	1	0	0	0	0	Ottawa	1	0	0	0	0							
Detroit	1	0	0	0	0	Philadelphia	1	0	0	0	0							

PAVEL FRANCOUZ

POSITION: GOALTENDER

HEIGHT: 6'0"
WEIGHT: 179 LBS.
CATCHES: RIGHT
BORN: JUNE 3, 1990

BIRTHPLACE: PLZEN, CZECH REPUBLIC

TRANSACTIONS

Signed by Colorado as a free agent, May 2, 2018

CAREER HIGHS

Most Saves: 21, Dec. 22, 2018 at Arizona

Win Streak: none Streak w/o Reg. Loss: none Shutout Streak: none Consec. Starts: none

Shootouts: none
Penalty Shots: none

2018-19 SEASON

Spent the majority of his first season in North America with the Colorado Eagles (AHL) but also saw his first NHL action with the Avalanche...Posted a 27-17-3 record with a 2.68 goals-against average, .918 save percentage and three shutouts in 49 games for the Eagles...Led the AHL in saves (1403), finished second in games played and minutes (2803), was tied for third in wins and tied for fifth in Sv%...Also made two appearances with the Avalanche, both in relief, posting a 1.97 goals-against average and .943 save percentage...Was first recalled by the Avalanche on Dec. 22 and made his NHL debut that night in relief at Arizona, stopping 21-of-22 shots...Recalled for a second time on Jan. 1 and stopped 12-of-13 shots against San Jose...Was reasigned on Jan. 5...Was selected to represent the Eagles at the 2019 AHL All-Star Classic...Posted an eight-game winning streak from Feb. 26 to March 16...Was named the CCM/AHL Player of the Week for the period ending March 3 (4-0-0, 1.48 GAA, .959 Sv%)...Went on to start all four playoff contests for the Eagles, posting a 1-3 record

AVALANCHE PLAYERS

with a 3.31 GAA. **PLAYOFFS:** Joined the Avalanche at the conclusion of his AHL season but did not dress in any playoff contests.

CAREER

2017-18: Spent his third season with Traktor Chelyabinsk in Russia where he was named the KHL's top goaltender and selected to the KHL First All-Star Team...Posted a 15-11-5 record with a 1.80 goals-against average and a league-best .946 save percentage in 35 appearances...Added a 6-5 record with a 1.90 GAA and .949 Sv% in 12 postseason outings for Traktor Chelyabinsk...In three seasons with Chelyabinsk, Francouz compiled a 32-27-11 record with a 1.73 goals-against average and a .945 save percentage in 83 career regular-season contests and was 8-9 in 18 career postseason games with a 1.98 GAA and a .943 Sv%. 2016-17: Led the KHL with a .953 save percentage to go alongside a 14-9-3 record and a 1.43 goals-against average in 30 contests for Chelyabinsk...Was selected to participate in the KHL All-Star Game. 2015-16: Spent his first season with Traktor Chelyabinsk in the KHL, posting a 2.21 GAA and .924 Sv%. 2014-15: In his third and final season with Litvinov, Francouz was named the Czech Extraliga's best goalie during the regular season as well as the playoff MVP after backstopping his team to the league championship...Led the Czech Extraliga in wins (34), shutouts (7) and save percentage (.931) during the regular season, and then went on to also lead the league in playoff goals-against average (1.38) and save percentage (.953). Other: Was also named the Czech Extraliga's top goalie during his first season with Litvinov in 2012-13

INTERNATIONAL

Competed for the Czech Republic at the 2019 IIHF World Championship in Slovakia, the sixth time he has represented his country at the annual event... Appeared in three games during the 2019 tournament, posting shutouts in both of his starts while finishing with a 0.77 GAA and .957 Sv%...Represented the Czech Republic at the 2018 Olympic Winter Games in PyeongChang, South Korea, where he started all six games while posting a 2-2 record with a 2.27 GAA and .905 Sv%...Played for his nation at the 2018 IIHF World Championship in Denmark, fashioning a 3-1 record with a 2.38 GAA, .904 Sv% and one shutout in five outings...Split time with Petr Mrazek at the 2017 IIHF World Championship in Germany/France, going 3-1 with a 1.49 goals-against average and .910 save percentage in four appearances...Competed for his nation at the 2016 IHF World Championship in Russia, going 3-0 with a 2.45 GAA...Appeared in two games in relief at the 2013 IHF World Championship in Stockholm and Helsinki... Was named to his country's roster for the 2014 IIHE World Championship but did not see any action during the tournament...Also suited up for the Czech Republic at the 2010 IIHF World Junior Championship in Saskatchewan.

PERSONAL

Pavel and his wife, Karolina, have a daughter, Claudie... Last name is pronounced *FRAN-soos*.

STATISTICS

						RI	EGULAF	SEA:	SON					PL/	AYOFFS	;	
SEASON	CLUB	LGE	GP	W	L	OT.	MIN	GA	S0	GAA	Sv%	GP	W	L	MIN	S0	GAA
2010-11	Slovan Lvi	Czech U20	3	-	-	-	-	-	-	3.02	.917	-	-	-	-	-	-
	Slovan Lvi	Czech 2	15	-	-	-	-	-	-	2.08	.926	10	-	-	-	-	1.79
	Horacka	Czech 2	15	-	-	-	-	-	-	1.77	.952	-	-	-	-	-	-
2011-12	Slovan Lvi	Czech 2	16	-	-	-	-	-	-	1.77	.938	-	-	-	-	-	-
	Trinec	Czech	1	-	-	-	-	-	-	6.00	.800						
2012-13	Litvinov	Czech	46	26	20	-	-	-	1	2.59	.920	7	-	-	-	-	2.18
	Czech	WC	2	0	0	-	7	0	0		1.000	-	-	-	-	-	-
2013-14	Litvinov	Czech	48	24	24	0	-	-	6	2.02	.932	-	-	-	-	-	-
2014-15	Litvinov	Czech	46	34	12	0	-	-	7	2.08	.931	17	-	-	-	-	1.38
2015-16	Chelyabinsk	KHL	18	3	7	3	787	29	0	2.21	.924	-	-	-	-	-	-
	Czech	WC	4	3	0	-	245	10	0	2.45	.896	-	-	-	-	-	-
2017-18	Chelyabinsk	KHL	35	15	11	5	1964	59	5	1.80	.946	12	6	5	696	0	1.90
	Czech	Olympics	6	2	2	-	371	14	0	2.27	.905	-	-	-	-	-	-
	Czech	WC	5	3	1	-	303	12	1	2.38	.904	-	-	-	-	-	-
2018-19	Colorado	AHL	49	27	17	3	2803	125	3	2.68	.918	4	1	3	236	0	3.31
	Colorado	NHL	2	0	2	0	61	2	2	1.97 0.77	.943	-	-	-	-	-	-
	Czech	WC	3	2	0	-	.957	-	-	-	-	-	-				
NHL TOTA	LS		2	0	2	0	61	2	0	1.97	.943	-	-	-	-	-	-

	GP	MIN	W-L-0	S0	GAA	SV%	(GP N	ΛIN	W-L-0	SO	GAA	SV%	,		GP	MIN	W-L-0	SO	GAA	SV%
Anaheim	-	-	-	-	-	-	Edmonton	-	-	-	-	-		-	Pittsburgh	-	-	-	-	-	-
Arizona	1	29	0-1-0	0	2.05	.955	Florida	-	-	-	-	-		-	San Jose	1	32	0-1-0	0	1.88	.923
Boston	-	-	-	-	-	-	Los Angeles	-	-	-	-	-		-	St. Louis	-	-	-	-	-	-
Buffalo	-	-	-	-	-	-	Minnesota	-	-	-	-	-			Tampa Bay	-	-	-	-	-	-
Calgary	-	-	-	-	-	-	Montreal	-	-	-	-	-		-	Toronto	-	-	-	-	-	-
Carolina	-	-	-	-	-	-	Nashville	-	-	-	-	-		-	Vancouver	-	-	-	-	-	-
Chicago	-	-	-	-	-	-	New Jersey	-	-	-	-	-		-	Vegas	-	-	-	-	-	-
Colorado	-	-	-	-	-	-	NY Islanders	3 -	-	-	-	-			Washingto	n -	-	-	-	-	-
Columbus	-	-	-	-	-	-	NY Rangers	-	-	-	-	-		-	Winnipeg	-	-	-	-	-	-
Dallas	-	-	-	-	-	-	Ottawa	-	-	-	-	-		-							
Detroit	-	-	-	-	-	-	Philadelphia	-	-	-	-	-		-							



GIRARD

POSITION: DEFENSEMAN HEIGHT: 5'10"

WEIGHT: 5'10"
WEIGHT: 170 LBS.
SHOOTS: LEFT
BORN: MAY 12, 1998

BIRTHPLACE: ROBERVAL, QUEBEC

TRANSACTIONS

Nashville's second selection (second round, 47th overall) in the 2016 NHL Draft...Acquired by Colorado, along with Vladislav Kamenev and a second-round pick in the 2018 NHL Draft (later traded to Pittsburgh—Pittsburgh selected Filip Hallander), as well as Shane Bowers, Andrew Hammond, a first-round pick in the 2019 NHL Draft (Bowen Byram) and a third-round pick in the 2019 NHL Draft (Matthew Stienburg) from Ottawa; the Avalanche sent Matt Duchene to Ottawa, and Nashville received Kyle Turris from Ottawa to complete the trade. Nov. 5, 2017.

CAREER HIGHS

Goals/Game: 1 (8x), last: March 1, 2019 at San Jose Assists/Game: 2 (7x), last: April 6, 2019 at San Jose Points/Game: 2 (8x), last: April 6, 2019 at San Jose Point Streak: 3 games (2x), last: Oct. 6-11, 2018

Goal Streak: None

Assist Streak: 3 games (2x), last: Oct. 6-11, 2018 Shots/Game: 4 (9x), last: March 15, 2019 vs. Anaheim Ice Time/Game: 26:36, Nov. 30, 2018 vs. St. Louis Plus/Minus: +4. Feb. 20. 2019 vs. Winnipea

Consec. Games: 150 games, Nov. 10, 2017 – present Multiple Point Games: 8 total – 2 pts (8)

Career Shootouts: No attempts **Career Penalty Shots:** No attempts

2018-19 SEASON

Appeared in all 82 games and extended his ironman streak to 150 consecutive contests, the longest active streak on the team...Finished second among Colorado defensemen with 27 points (49/23a), surpassing his rookie season total (23) from 2017-18...Finished

sixth on the club in average ice time (19:53) and was third in even-strength ice time (17:44)...Posted a +8 plus/minus rating, tied for sixth on the team... Committed only three minor penalties all season, as he and Chicago's Dominik Kahun were the only NHL players to play all 82 games with six or fewer penalty minutes...Girard's 19:53 of ice time was the secondhighest average of any player who had six or fewer PIM, as Pittsburgh's Justin Schultz committed only two minors while averaging 20:30...Logged a career-high 26:36 of ice time on Nov. 30 vs. St. Louis...Appeared in his 100th NHL game on Dec. 2 at Detroit...Was a team-best +11 in February, the best plus/minus by an Avalanche player in February since 2002-03 (Peter Forsberg +13, Alex Tanguay +12)...Committed his first penalty of the season in his 57th contest on Feb. 14 at Winnipeg (delay of game)...Posted a career-best +4 rating on Feb. 20 vs. Winnipeg. PLAYOFFS: Dressed in nine playoff contests, notching two assists (0g/2a)... Missed the final three games of the first-round series against Calgary due to an upper-body injury...Recorded his first career playoff point with an assist in Game 3 of the second-round series vs. San Jose on April 30.

CAREER

2017-18: Appeared in all 68 games after being acquired by the Avalanche, tallying 20 points (3g/17a) while averaging 17:42 of ice time...Became just the fourth Avalanche rookie defenseman to reach 20 points since the franchise moved to Denver, joining John-Michael Liles (34 in 2003-04), Kevin Shattenkirk (26 in 2010-11) and Ryan Wilson (21 in 2009-10)... Appeared in 73 games combined between the Avalanche and Predators, tallying 23 points (4g/19a)...Girard's 73 games ranked fourth among NHL rookie defensemen behind Will Butcher (81), Mikhail Sergachev (79) and Vince Dunn (75)...Was acquired by Colorado from Nashville in a three-team trade on Nov. 5...Made his Avalanche debut on Nov. 10 vs. Ottawa in Sweden, picking up an assist...At 19 years, 182 days, he became the voungest defenseman to ever play for the Avalanche. surpassing Martin Skoula (19.342 on Oct. 5, 1999)... Scored late in the first period to give Colorado a 1-0 lead in its playoff-clinching victory over St. Louis in the season finale on April 7 at Pepsi Center...Prior to the trade, notched three points (1g/2a) in five games with the Predators...Picked up an assist in his NHL debut on Oct. 10 vs. Philadelphia...Scored his first NHL goal and added an assist in his second career game, Oct. 12 vs. Detroit. PLAYOFFS: Appeared in three postseason games for the Avalanche...Made his Stanley Cup Playoff debut in Game 1 of the first-round series at Nashville on April 12...Missed three contests due to an upper-body injury, April 14-18. 2016-17: Was named to the QMJHL First All-Star Team for the second straight season with Shawinigan...Ranked first among QMJHL defensemen with 75 points (9g/66a) and led the entire league with 66 assists in 68 games...Tied for first on the Cataractes in scoring...Added a team-high nine points (1g/8a) in five playoff games...Joined the Milwaukee Admirals (AHL) at the conclusion of his major junior season and appeared in six regular-season games

(1g/0a) and two postseason contests (0g/0a) with the Admirals...Finished his QMJHL career with 192 points (24g/168a) in 190 career games. 2015-16: Won the QMJHL's Emile Bouchard Trophy (top defenseman), Frank J. Selke Trophy (most sportsmanlike player) and was named to the QMJHL First All-Star Team...Led all QMJHL defensemen in points (74) and assists (64) in 67 games with Shawinigan...His 64 assists finished third in the league...Participated in the CHL Top Prospects Game...Went on to record 22 points (2g/20a) in 21 playoff games, tops among league defenders, as Shawinigan advanced to the President Cup Final against Rouyn-Noranda. 2014-15: Was named to the QMJHL All-Rookie Team and won the Raymond Lagacé Trophy as the league's defensive rookie of the year in his first season with Shawinigan...Led all QMJHL rookie

defensemen with 43 points (5g/38a) in 64 games. Other: Prior to joining Shawinigan, Girard played Midget AAA for Jonquiere Elites in Quebec...In 2013-14, he was named to the QMAAA First All-Star Team selected as the QMAAA Top Defenseman.

INTERNATIONAL

Won gold with Team Canada at the 2015 Ivan Hlinka Memorial Tournament in August 2015.

PERSONAL

Lives in his home province of Quebec during the offseason...Participates in the Avalanche's Break The Ice clinics, which teaches kids how to skate.

STATISTICS

						REGL	JLAR S	EASO!	N				PL	AYOR	FS	
SEASON	TEAM	LEAGUE	GP	G	Α	PTS	PIM	+/-	PP	SH	GW	GP	G	Α	PTS	PIM
2014-15	Shawinigan	QMJHL	64	5	38	43	8	-	-	-	-	7	0	2	2	2
2015-16	Shawinigan	QMJHL	67	10	64	74	10	-	-	-	-	21	2	20	22	4
2016-17	Shawinigan	QMJHL	59	9	66	75	29	-	-	-	-	5	1	8	9	4
	Milwaukee	AHL	6	1	0	1	0	-	-	-	-	2	0	0	0	2
2017-18	Nashville	NHL	5	1	2	3	2	-3	0	0	0	-	-	-	-	-
	Colorado	NHL	68	3	17	20	6	-8	1	0	0	3	0	0	0	0
2018-19	Colorado	NHL	82	4	23	27	6	+8	0	0	0	9	0	2	2	0
NHL TOTA	LS		155	8	42	50	14	-3	1	0	0	12	0	2	2	0

	GP	G	Α	PTS	PIM		GP	G	Α	PTS	PIM		GP	G	Α	PTS	PIM	
Anaheim	5	0	1	1	0	Edmonton	6	2	1	3	2	Pittsburgh	4	1	0	1	0	
Arizona	6	0	0	0	0	Florida	4	0	0	0	0	San Jose	7	1	5	6	2	
Boston	2	0	2	2	0	Los Angeles	6	0	0	0	0	St. Louis	8	1	0	1	2	
Buffalo	4	0	1	1	0	Minnesota	8	0	4	4	0	Tampa Bay	4	0	0	0	0	
Calgary	6	0	0	0	0	Montreal	4	0	0	0	0	Toronto	4	0	3	3	0	
Carolina	3	0	0	0	0	Nashville	7	0	5	5	0	Vancouver	6	0	2	2	0	
Chicago	10	0	3	3	0	New Jersey	3	0	0	0	0	Vegas	5	0	0	0	2	
Colorado	-	-	-	-	-	NY Islanders	3	0	2	2	0	Washington	4	0	2	2	0	
Columbus	4	1	2	3	2	NY Rangers	3	0	0	0	0	Winnipeg	9	0	1	1	2	
Dallas	8	1	4	5	0	Ottawa -	4	1	1	2	0							
Detroit	4	Ω	1	1	Ω	Phildelphia	4	Ω	2	2	2							

27 GRAVES

POSITION: DEFENSEMAN

HEIGHT: 6'5" WEIGHT: 220 LBS. SHOOTS: LEFT BORN: MAY 21, 1995

BIRTHPLACE: YARMOUTH, NOVA SCOTIA

TRANSACTIONS

New York Rangers' fourth selection (fourth round, 110th overall) in the 2013 NHL Draft...Acquired by Colorado in exchange for Chris Bigras, Feb. 26, 2018.

CAREER HIGHS

Goals/Game: 1 (3x), last: Feb. 12, 2019 vs. Toronto Assists/Game: 1 (2x), last: Feb. 25, 2019 vs. Florida Points/Game: 1 (5x), last: Feb. 25, 2019 vs. Florida

Point Streak: 2 games, Jan. 4-8, 2019 Goal Streak: 2 games, Jan. 4-8, 2019

Assist Streak: None

Shots/Game: 3 (2x), last: Feb. 18, 2019 vs. Vegas lce Time/Game: 16:48, Feb. 20, 2019 vs. Winnipeg Plus/Minus: +2 (2x), last: Feb. 18, 2019 vs. Vegas Consec. Games: 11 games, Feb. 9-27, 2019

Mult. Pt. Games: None Career Shootouts: No attempts Career Penalty Shots: No attempts

2018-19 SEASON

Split the season between the Avalanche and Colorado Eagles (AHL)...Recorded five points (3g/2a) with a +4 rating in 26 games for the Avs and had nine points (2g/7a) with a +4 rating in 32 contests for the Eagles... Was originally recalled on Dec. 26 and made his NHL debut on Dec. 27 at Vegas...Scored his first career NHL goal on Jan. 4 vs. NY Rangers...Was reassigned to the Eagles on Jan. 17...Recalled for the second time on Jan. 22 and reassigned after the game on Jan. 23... Was recalled from the Eagles for the third time on Feb. 8 and spent the rest of the year with the Avalanche. PLAYOFFS: Was on the Avalanche's postseason roster but did not dress in any playoff games.

AVALANCHE PLAYERS

CARFFR

2017-18: Split the season between the New York Rangers' AHL affiliate, the Hartford Wolf Pack, and the Avalanche's AHL club, the San Antonio Rampage... Registered 11 points (4g/7a) in 57 games with Hartford before being traded to Colorado in exchange for Chris Bigras on Feb. 26...Picked up six points (1g/5a) in 21 contests with San Antonio. 2016-17: Co-led Hartford's defense in both goals (8) and points (30) while appearing in all 76 games...Finished second on the Wolf Pack and third among AHL defensemen with 191 shots. 2015-16: Led all Hartford defensemen with nine goals and added 12 assists for 21 points in 74 games during his first professional season...Was selected to play in the AHL All-Star Game. 2014-15: Participated in the Memorial Cup tournament for the second straight year, this time as a member of the host Quebec Remparts, and was named to the Memorial Cup All-Star Team...Recorded five points (2g/3a) in five games at the Memorial Cup, tied for second among all defensemen...Tallied 39 points (15g/24a) in 50 games during the regular season, second among Remparts defenders...Added 11 points (5g/6a) in 21 QMJHL playoff games. 2013-14: Helped Val-d'Or capture the President's Cup as QMJHL champions and earn a trip to the Memorial Cup after joining the team midseason from Charlottetown. Other: Played two seasons with the Prince Edward Island Rocket from 2011-13.

PERSONAL

Participates in the Avalanche's Break The loe clinics, which teaches kids how to skate...Spent an aftermoon at Euclid Middle School in Littleton (Feb. 15, 2019) as part of the NHL's Future Goals Program.

STATISTICS

						REGU	JLAR S			PL	AYOF	FS				
SEASON	TEAM	LEAGUE	GP	G	Α	PTS	PIM	+/-	PP	SH	GW	GP	G	Α	PTS	PIM
2011-12	P.E.I.	QMJHL	62	2	7	9	34	-	-	-	-	-	-	-	-	-
2012-13	P.E.I.	QMJHL	68	3	13	16	90	-	-	-	-	6	0	0	0	6
2013-14	Charlottetown	QMJHL	39	3	9	12	52	-	-	-	-	-	-	-	-	-
	Val d'Or	QMJHL	26	2	8	10	16	-	-	-	-	24	1	7	8	24
2014-15	Quebec	QMJHL	50	15	24	39	49	-	-	-	-	21	5	6	11	25
2015-16	Hartford	AHL	74	9	12	21	53	-	-	-	-	-	-	-	-	-
2016-17	Hartford	AHL	76	8	22	30	69	-	-	-	-	-	-	-	-	-
2017-18	Hartford	AHL	57	4	7	11	66	-	-	-	-	-	-	-	-	-
	San Antonio	AHL	21	1	5	6	7	-	-	-	-	-	-	-	-	-
2018-19	Colorado	AHL	32	2	7	9	26	-	-	-	-	-	-	-	-	-
	Colorado	NHL	26	3	2	5	2	+4	0	0	0	-	-	-	-	-
NHL TOTALS 26 3 2 5 2 +4 0 0												-	-	-	-	-

	GP	G	Α	PTS	PIM		GP	G	Α	PTS	PIM		GP	G	Α	PTS	PIM	
Anaheim	-	-	-	-	-	Edmonton	-	-	-	-	-	Pittsburgh	-	-	-	-	-	
Arizona	-	-	-	-	-	Florida	- 1	0	1	1	0	San Jose	1	0	0	0	0	
Boston	- 1	0	0	0	0	Los Angeles	1	0	0	0	0	St. Louis	1	0	0	0	0	
Buffalo	-	-	-	-	-	Minnesota	2	0	0	0	0	Tampa Bay	-	-	-	-	-	
Calgary	1	0	0	0	0	Montreal	- 1	0	0	0	0	Toronto	1	1	0	1	0	
Carolina	-	-	-	-	-	Nashville	1	0	0	0	2	Vancouver	1	0	0	0	0	
Chicago	4	0	0	0	0	New Jersey	- 1	0	0	0	0	Vegas	2	0	0	0	0	
Colorado	-	-	-	-	-	NY Islanders	- 1	0	0	0	0	Washington	-	-	-	-	-	
Columbus	-	-	-	-	-	NY Rangers	1	1	0	1	0	Winnipeg	3	1	1	2	0	
Dallas	2	0	0	0	0	Ottawa	-	-	-	-	-							
Detroit	-	-	-	-	-	Philadelphia	-	-	-	-	-							

24 GREER

POSITION: LEFT WING HEIGHT: 6'3" WEIGHT: 210 LBS. SHOOTS: LEFT

BORN: DECEMBER 14, 1996 BIRTHPLACE: JOLIETTE, QUEBEC

TRANSACTIONS

Colorado's second pick (second round, 39th overall) in the 2015 NHL Draft.

CAREER HIGHS

Goals/Game: 1, Feb. 20, 2019 vs. Winnipeg Assists/Game: 1 (5x), last: Feb. 14, 2019 at Winnipeg Points/Game: 1 (6x), last: Feb. 20, 2019 vs. Winnipeg

Point Streak: None Goal Streak: None Assist Streak: None

Shots/Game: 4, Nov. 21, 2016 at Columbus Ice Time/Game: 16:34, Nov. 13, 2016 vs. Boston Plus/Minus: +2, Jan. 13, 2018 at Dallas Consec. Games: 10 games, Feb. 7-23, 2019

Mult. Pt. Games: None Career Shootouts: No attempts Career Penalty Shots: No attempts

2018-19 SEASON

Spent most of the season with the Colorado Eagles (AHL) but did have six separate stints with the Avalanche...Recorded two points (1g/1a) in 15 games for the Avs...Finished second on the Eagles in scoring with 44 points (19g/25a) in 54 contests...Tied for second on the club in goals and ranked third in assists, plus/minus (+6) and power-play tallies (4-tied)...His six stints with the Avalanche were from Oct. 30-Nov. 3, Nov. 8-12, Dec. 10-22, Feb. 6-25, March 18-19 and March 22-23...Appeared in 10 straight games with the Avs from Feb. 7-23...Scored his first NHL goal on Feb. 20 vs. Winnipeg...Scored the Eagles' first goal in their AHL franchise history on Oct. 5 vs. Chicago... Went on to share the team scoring lead with three points

AVALANCHE PLAYERS

(0g/3a) in four games during the AHL's Calder Cup Playoffs...His three postseason assists led the Eagles. **PLAYOFFS:** Joined the Avalanche at the conclusion of the Eagles' season but did not see action during the NHL postseason.

CAREER

2017-18: Split the season between the Avalanche and San Antonio Rampage (AHL)...Had four separate stints with the Avs, recording three points (0g/3a) in 17 NHL games...Appeared in 35 games for the Rampage. tallying 13 points (8g/5a)...Began the season on Colorado's Injured Non-Roster list... Was loaned to San Antonio on Oct. 12 and recalled by the Avalanche on Oct. 22...Was reassigned on Nov. 14 and spent nearly two months in the AHL before being recalled by Colorado on Jan. 1... Was reassigned to San Antonio on Jan. 6. recalled Jan. 11, reassigned Jan. 25 and recalled Jan. 31...Was reassigned for the final time on Feb. 17 and spent the remainder of the season with the Rampage. **2016-17:** Spent most of the 2016-17 season with San Antonio (AHL) but also saw his first NHL action with the Avalanche...Was recalled by Colorado on Nov. 12 and made his NHL debut on Nov. 13 vs. Boston before being reassigned on Nov. 14... Was recalled for the second time in less than a week on Nov. 16 and skated in four more games for the Avs before being sent back to the Rampage on Nov. 24...Recorded his first NHL point with an assist on Nov. 17 at Dallas and finished with one point (Og/1a) in five games with Colorado... Ranked second on the Rampage in scoring with 38 points (15g/23a) in 63 games... Was also second on the club in goals, assists and power-play tallies (6)... Represented San Antonio at the 2017 AHL All-Star Classic on Jan. 30 in Allentown, Pennsylvania...Signed a three-year, entry-level contract with the Avalanche on July 1, 2016. 2015-16: Began the season at Boston University before joining the Rouyn-Noranda Huskies of the Quebec Major Junior Hockey League...Played in the first 18 games of BU's season, tallying five points (1g/4a)...Left the school on Dec. 17 and recorded 27 points (16g/11a) in 33 contests for Rouyn-Noranda, helping the Huskies win their first President's Cup championship...Made his debut with Rouyn-Noranda on Dec. 28 at Gatineau...Finished third on the Huskies in QMJHL playoff scoring with 22 points (12g/10a) in 20 contests...His 12 goals tied for the club lead... Tallied three points (1g/2a) in the series-clinching Game 6 of the President's Cup Final...Helped Rouyn-Noranda reach the Memorial Cup Final, registering two points (1g/1a) and a tournament-high 30 PIM in five contests. 2014-15: Completed his freshman season at Boston University, helping the Terriers to the Hockey East regular season and tournament championships, and to the NCAA Frozen Four title game...Recorded seven points (3g/4a) in 37 games as the youngest rookie forward in the NCAA...Scored a goal in the NCAA Frozen Four semifinal win vs. No. 1-seed North Dakota on April 9. 2013-14: Tallied 63 points (24g/39a) in 34 games as co-captain with Kimball Union Academy in New Hampshire...Registered six points (2g/4a) in eight games with the Boston Jr. Bruins under-18 team...

Tallied two goals and added an assist in two contests with the Des Moines Buccaneers of the USHL. **2012-13**: Recorded 35 points (16g/19a) in 30 games with Kimball Union Academy. Other: Spent the 2011-12 season with Collège Esther-Blondin Phénix, helping the team to a silver medal in the 2012 Telus Cup—the Canadian Midget National Championship—and to the QMAAA Championship, where he scored the game-winning goal in the title game.

PERSONAL


First name is Anthony-John...Was the winner of the Yanick Dupre Memorial Award as the 2016-17 IOA/ American Specialty AHL Man of the Year...The award has been presented annually since 1998 to an AHL player for his outstanding contributions to his local community and charitable organizations...Greer made raising awareness of childhood cancer a top priority in San Antonio, from scheduling weekly visits during

off-days to providing game tickets and locker room tours...Helped the Rampage's Face Off Against Kids Cancer initiative and emceed a local St. Baldrick's Foundation event that raised more than \$88,000 for children's cancer research...In addition, Green actively participated in the Rampage's Pink in the Rink event in support of breast cancer awareness, and volunteered his time to assist the efforts of Spurs Sports & Entertainment's nonprofit partner Silver & Black Give Back through the Team Up Challenge, providing funding for youth-led service projects that better the San Antonio community...Became the second player in Rampage history to receive the award (Josh Tordiman. 2009-10)...As a member of the Avalanche. A.J. has spent off days visiting the Rocky Mountain Hospital for Children...He participated in the NHL Industry Growth Fund Floor Hockey Extravaganza at Farrell B. Howell elementary school on Dec. 12, 2018.

STATISTICS

						REGU	JLAR S	EASO	N				PL	AYOF	FS	
SEASON	TEAM	LEAGUE	GP	G	Α	PTS	PIM	+/-	PP	SH	GW	GP	G	Α	PTS	PIM
2012-13	Kimbal Union	USHS	30	16	19	35	-	-	-	-	-	-	-	-	-	-
2013-14	Kimbal Union	USHS	34	24	39	63	-	-	-	-	-	-	-	-	-	-
	Jr. Bruins U18	MHSL	8	2	4	6	0	-	-	-	-	-	-	-	-	-
	Des Moines	USHL	2	2	1	3	2	-	-	-	-	-	-	-	-	-
2014-15	Boston Univ.	H-East	37	3	4	7	18	-	-	-	-	-	-	-	-	-
2015-16	Boston Univ.	H-East	18	1	4	5	10	-	-	-	-	-	-	-	-	-
	Rouvn-Noranda	QMJHL	33	16	11	27	57	-	-	-	-	20	12	10	22	28
2016-17	San Antonio	AHL	63	15	23	38	78	-	-	-	-	-	-	-	-	_
	Colorado	NHL	5	0	- 1	1	4	-2	0	0	0	-	-	-	-	-
2017-18	San Antonio	AHL	35	8	5	13	34	-	-	-	-	-	-	-	-	-
	Colorado	NHL	17	0	3	3	29	+2	0	0	0	-	-	-	-	-
2018-19	Colorado	AHL	54	19	25	44	63	-	-	-	-	4	0	3	3	9
	Colorado	NHL	15	1	1	2	14	-2	0	0	0	-	-	-	-	-
NHL TOTA	LS		37	1	5	6	47	-2	0	0	0	-	-	-	-	-

	GP	G	Α	PTS	PIM		GP	G	Α	PTS	PIM		GP	G	Α	PTS	PIM	
Anaheim	1	0	0	0	0	Edmonton	2	0	0	0	2	Pittsburgh	_	_	-	-	-	
Arizona	1	Õ	Õ	Ō	Ō	Florida	-	-	-	-	_	San Jose	1	0	0	0	0	
Boston	2	0	0	0	0	Los Angeles	-	-	-	-	-	St. Louis	3	0	0	0	2	
Buffalo	1	0	0	0	2	Minnesota	2	0	0	0	4	Tampa Bay	-	-	-	-	-	
Calgary	-	-	-	-	-	Montreal	- 1	0	1	1	0	Toronto	1	0	0	0	2	
Carolina	2	0	1	1	0	New Jersey	-	-	-	-	-	Vancouver	1	0	0	0	0	
Chicago	2	0	0	0	2	Nashville	- 1	0	0	0	0	Vegas	2	0	0	0	14	
Colorado	-	-	-	-	-	NY Islanders	2	0	0	0	2	Washington	1	0	0	0	0	
Columbus	2	0	0	0	0	NY Rangers	-	-	-	-	-	Winnipeg	4	1	1	2	13	
Dallas	4	0	2	2	2	Ottawa	-	-	-	-	-							
Detroit	-	-	-	-	-	Philadelphia	1	Ω	0	0	2							



GRUBAUER GRUBAUER

POSITION: GOALTENDER

HEIGHT: 6'1" WEIGHT: 188 LBS. CATCHES: LEFT

BORN: NOVEMBER 25, 1991

BIRTHPLACE: ROSENHEIM, GERMANY

TRANSACTIONS

Washington's third choice (fourth round, 112th overall) in the 2010 NHL Entry Draft...Acquired by Colorado, along with Brooks Orpik, in exchange for a second-round pick (Kody Clark) in the 2018 NHL Draft, June 22, 2018.

CAREER HIGHS

Most Saves: 44, March 21, 2019 at Dallas Win Streak: 6 games, Nov. 25, 2016 - Jan. 15, 2017 Streak w/o Reg . Loss: 9 decisions (7-0-2) 3x last: March 17-April 4, 2019

Shutout Streak: 124:40, March 3-11, 2019 Consec. Starts: 8 games, March 17–April 1, 2019 Shootouts: 5-6 record, 42 att, 14 goals (.667%) Penalty Shots: 3 attempts, 1 goal allowed (.667 Sv%)

2018-19 SEASON

Set career highs in wins (18), games (37) and shutouts (3-tied)...Led the Avalanche in shutouts, goals-against average (2.64) and save percentage (.917)...Posted a 7-0-2 record in his final nine starts with a 1.63 goalsagainst average and .953 save percentage...His .953 Sv% during that stretch led all NHL goaltenders while his seven wins tied Jordan Binnington for the highest total since March 17...The 7-0-2 run matched his career-long streak without a regulation loss set twice before, including once earlier in the year (Oct. 18-Dec. Was 9-2-2 in his final 14 appearances (13 starts) with three shutouts, a 1.44 GAA and .956 Sv%... Stopped Jimmy Vesey's penalty-shot attempt on Jan. 4 vs. NY Rangers (has turned aside 2-of-3 career attempts)...Recorded three shutouts in a five-start span from Feb. 23-March 17, joining Patrick Roy (five times) as the only goaltenders in franchise history to accomplish that feat...Finished second among NHL netminders in both GAA (1.48) and Sv% (.955) during the month of March, trailing only Ben Bishop in both categories (0.88, .969)...Grubauer's .955 Sv% was the highest ever by an Avalanche/Nordiques goalie in March and the second highest in ANY calendar month (min 7 GP), trailing only Peter Budaj's .957 in December 2009...Started a career-high eight consecutive games from March 17-April 1, posting a 6-0-2 record with a 1.59 GAA and .954 Sv%...Was named the NHL's Third Star of the Week for March 18-24 (3-0-1, 1.49 GAA, .961 Sv%)...Posted a career-high 44 saves in a 3-1 victory at Dallas on March 21...Compiled a careerhigh shutout streak of 124:40 from March 3-11, the longest by an Avs goalie since 2014-15 (Calvin Pickard, 149:24)...Grubauer posted the three highest shutout streaks of his career during the 2018-19 season, all of which came in the month of March...Made 34 saves in the Avalanche's playoff-clinching victory over the Winnipeg Jets in Game 81 on April 4...Finished the season with a .921 career save percentage, tied for the fourth-highest all-time among goaltenders who have appeared in at least 100 games since shots-ongoal became an official NHL statistic in 1955-56...He trails only Dominik Hasek (.922), Johnny Bower (.922) and Ken Dryden (.922)...Grubauer has the third-most victories ever by a German goaltender, trailing Olaf Kolzig (303) and Thomas Greiss (121). PLAYOFFS: Started all 12 postseason games for the Avalanche, posting a 7-5 record while finishing fourth among NHL netminders in both goals-against average (2.30) and save percentage (.925)...His seven wins were the most by Colorado goaltender in the playoffs since Patrick Roy won 11 contests in 2002...Grubauer's .925 save percentage was the highest by an Avs goalie during the postseason since Rov in 2001 (.934) and his GAA was the best since David Aebischer in 2004 (2.08)... Won his final four starts of the first-round series against Calgary, the longest win streak by an Avalanche goalie in a single postseason since Roy won four straight from April 12-18, 2001...Stopped Johnny Gaudreau's penalty-shot attempt in Game 5 at Calgary on April 19. the first penalty shot by an opponent in Avalanche/ Nordiques playoff history....Recorded his first career playoff shutout in Game 4 of the second round vs. San Jose on May 2...Became the fifth goaltender in Avalanche/Nordiques history to register a postseason shutout and the first since Craig Anderson in Game 3 of the 2010 Western Conference Quarterfinal against the Sharks...Made a playoff career-high 37 saves in Game 5 at San Jose on May 4.

CAREER

2017-18: Appeared in 35 regular-season games for the Stanley Cup champion Washington Capitals, posting a 15-10-3 record while leading the team in goals-against average (2,35), save percentage (.923) and shutouts (3)...Led all NHL netminders in both goals-against average (1,93) and save percentage (.937) from Nov. 24 until the end of the season (min. 20 games). Grubauer's .9245 combined Sv% over the last two seasons (2016-17 to 2017-18) ranked fourth in the

NHI (min. 50 games), trailing only Antti Baanta (.927). Sergei Bobrovsky (.926) and John Gibson (.925)... Appeared in his 100th career NHL contest on April 1 at Pittsburgh. PLAYOFFS: Started Washington's first two games of the 2018 Stanley Cup Playoffs (0-1-0, 4.57 GAA)...Served as the backup for the remaining 22 postseason contests as the Capitals captured their first Stanley Cup in franchise history. 2016-17: Posted a 13-6-2 record with a 2.04 goals-against average, .926 save percentage and three shutouts in 24 games for the Capitals...Grubauer, who fell one game shy of the NHL's minimum for qualifying in GAA and Sv%, finished second among all goalies who appeared in at least 20 games in GAA and was fourth in Sv%...Stopped all 18 shots to record his first NHL shutout on Oct. 18 vs. Colorado (3-0). PLAYOFFS: Appeared in one postseason contest, playing 18:34 in relief of Braden Holtby in Game 2 of the second-round series vs. Pittsburgh (April 29). 2015-16: Fashioned a 2.32 goals-against average and .918 save percentage in 22 games for the Capitals... Grubauer's 2.32 GAA ranked second among all NHL rookie netminders behind only John Gibson (2.07)... His .918 Sv% tied for fourth among rookies. 2014-15:

Spent the season with the Hershey Bears (AHL) while appearing in one contest with the Capitals...Picked up a 3-2 shootout win vs. Anaheim in his lone NHL game on Feb. 6...Posted a 27-17-5 record with six shutouts, a 2.30 goals-against average and a .921 save percentage in 49 games with the Bears...Tied for third in the AHL in wins and shutouts, while finishing seventh in games played and ninth in save percentage...Represented the Eastern Conference at the 2015 AHL All-Star Classic and won the top goaltender award at the skills competition, PLAYOFFS: Made his Stanley Cup Playoff debut, appearing in one game for the Capitals...Stopped 18 shots to earn his first career playoff win in his first postseason start on April 17 vs. NY Islanders (Game 2 of the first round)...Became the fifth rookie goaltender in Capitals history to pick up a win in his playoff debut, and was also the first German-born goaltender to start a playoff game. 2013-14: Split the season between Washington and Hershey...Earned his first career NHL win on Dec. 8 at Madison Square Garden, stopping 30 shots in a 4-1 victory over the Rangers. 2012-13: Split the 2012-13 campaign between Reading (ECHL) and Hershey (AHL) while also seeing his first NHL action

STATISTICS 1 1 2 1

						RI	EGULAF	SEA:	SON					PL	AYOFFS	;	
SEASON	CLUB	LGE	GP	W	L	OT.	MIN	GA	S0	GAA	Sv%	GP	W	L	MIN	S0	GAA
2006-07	Rosenheim Jr.	Ger. Jr.	6	-	-	-	354	49	-	8.32	-	3	-	-	180	-	4.00
2007-08	Rosenheim Jr.	Ger. Jr.	23	-	-	-	1288	71	-	3.31	-	3	-	-	181	-	2.65
	Rosenheim	Ger-3	5	-	-	-	307	14	1	2.74	-	7	-	-	420	-	1.71
2008-09	Belleville	OHL	17	7	8	0	947	62	0	3.93	.888	1	0	0	56	0	4.26
	Germany	WJC	3	0	3	0	109	12	0	6.61	.838	-	-	-	-	-	-
2009-10	Belleville	OHL	31	10	14	5	1717	90	0	3.14	.913	-	-	-	-	-	-
	Windsor	OHL	19	13	1	2	1011	40	2	2.37	.906	18	16	2	1094	0	2.69
2010-11	Kingston	OHL	38	22	13	3	2239	135	2	3.62	.903	-	-	-	-	-	-
	Germany	WJC	4	0	4	0	176	13	0	4.44	.888	-	-	-	-	-	-
2011-12	South Carolina	ECHL	43	23	13	5	2536	94	0	2.22	.918	-	-	-	-	-	-
2012-13	Reading	ECHL	26	19	5	1	1542	59	0	2.30	.912	-	-	-	-	-	-
	Hershey	AHL	28	15	9	2	1624	61	2	2.25	.919	5	2	3	301	0	3.79
	Washington	NHL	2	0	1	0	84	5	0	3.57	.915	-	-	-	-	-	-
2013-14	Hershey	AHL	28	13	13	2	1685	73	3	2.60	.916	-	-	-	-	-	-
	Washington	NHL	17	6	5	5	883	35	0	2.38	.925	-	-	-	-	-	-
	Germany	WC	2	0	1	0	118	4	0	2.03	.922	-	-	-		-	.
2014-15	Hershey	AHL	49	27	17	5	2918	112	6	2.30	.921	7	2	4	394	0	3.35
	Washington	NHL	1	1	0	0	65	.2	0	1.85	.920	1	1	0	60	0	3.00
2015-16	Washington	NHL	22	8	9	1	1111	43	0	2.32	.918		-	-		-	
2016-17	Washington	NHL	24	13	6	2	1265	43	3	2.04	.926	1	0	0	19	0	6.32
	Germany	WC	2	.0	.1	0	124	_5	0	2.42	.938	-	-	-		-	
2017-18	Washington	NHL	35	15	10	3	1865	73	3	2.35	.923	2	0	1	105	0	4.57
2018-19	Colorado	NHL	37	18	9	5	2021	89	3	2.64	.917	12	7	5	732	1	2.30
	Germany	WC	3	1	2	0	-	-	0	2.86	.920	-	-	-	-	-	
NHL TOTA	LS		138	61	40	16	7294	290	9	2.39	.921	16	8	6	916	1	2.69

	GP	MIN	W-L-0 \$	SO	GAA	SV%		GP	MIN	W-L-0	S0	GAA	SV%		GP	MIN	W-L-0	S0	GAA	SV%
Anaheim	6	339	2-3-0	0	2.12	.914	Edmonton	2	83	1-1-0	0	5.06	.774	Pittsburgh	5	171	2-0-1	0	3.16	.893
Arizona	6	285	2-1-1	0	2.74	.914	Florida	7	381	2-3-1	0	2.52	.908	San Jose	5	269	2-1-1	1	2.23	.916
Boston	2	122	2-0-0	0	0.98	.964	Los Angele	s 4	237	2-2-0	1	1.52	.953	St. Louis	3	185	0-1-2	0	3.24	.881
Buffalo	9	522	5-1-2	1	1.15	.957	Minnesota	3	180	2-1-0	0	2.67	.919	Tampa Ba	y 6	299	4-0-1	0	2.41	.924
Calgary	2	121	0-1-1	0	2.48	.925	Montreal	4	215	2-2-0	0	2.23	.918	Toronto	4	193	3-0-0	0	1.87	.929
Carolina	10	564	5-3-1	0	2.45	.931	Nashville	4	196	1-2-0	1	2.45	.918	Vancouve	r 4	210	2-0-1	0	3.14	.898
Chicago	4	201	1-1-1	0	2.09	.938	New Jerse	у 3	180	3-0-0	1	1.67	.933	Vegas	3	177	1-2-0	0	3.05	.919
Colorado	3	180	2-1-0	1	3.00	.889	NY Islande	rs 4	213	1-2-0	0	2.82	.922	Washingto	on 1	60	0-0-1	0	3.00	.897
Columbus	5	240	0-3-1	0	3.50	.891	NY Ranger	s 8	404	4-2-1	1	1.63	.948	Winnipeg	3	184	2-1-0	0	3.26	.881
Dallas	6	235	2-1-0	0	1.79	.948	Ottawa	5	299	3-2-0	0	2.21	.930							
Detroit	1	59	1-0-0	1	0.00	1.000	Philadelphi	ia 6	295	2-3-0	1	3.66	.878							

with the Captials... Made his NHL debut on Feb. 27 at Philadelphia, stopping all 14 shots in relief...Made first career NHL start on March 9 at NY Islanders, blocking 40 shots in a 5-2 loss...Named a starter in the ECHL All-Star Game after compiling a record of 19-5-1 with a 2.30 goals-against average and a .912 save percentage in 26 games with Reading. 2011-12: Was named to the ECHL All-Rookie Team during his first professional season with South Carolina...Finished third in the league in goals-against average (2.22), sixth in wins (23) and seventh in save percentage (.918)...Was named ECHL Goaltender of the Month in November and Rookie of the Month in January. 2010-11: Played in 38 games for the Kingston Frontenacs during his final season in the Ontario Hockey League...Went 22-13-3 with two shutouts and a .903 save percentage. 2009-10: Joined Windsor from Belleville in early January and backstopped the Spitfires to the OHL title (J. Ross Robertson Cup) and the Memorial Cup championship... Posted a 29-3-2 record in 37 combined regular season and postseason contests for Windsor...His 16 playoff victories led all OHL netminders...Won all four starts at the Memorial Cup, posting a 2.14 GAA and a .930 save percentage.

INTERNATIONAL

Represented Germany at the 2019 IIHF World Championship in Slovakia, posting a 1-2 record with a .920 save percentage....Also competed for his nation at the 2017 IIHF World Championship in Cologne/Paris and at the 2014 IIHF World Championship in Belarus... Was selected to Team Europe's roster for the 2016 World Cup of Hockey but did not appear in any games during the tournament...Represented his nation at the 2009 and 2011 IIHF World Junior Championship...In 2016-17, he participated in five games for Germany between the world championship and Olympic qualifiers, posting a 1.53 GAA and a .943 Sv%...Led Germany to the championship of the Division I Group A World Junior Championship in 2010, where he was named Germany's best player in the tournament.

PERSONAL

Resides in Germany during the offseason...During the summer of 2018, Philipp spent his day with the Stanley Cup in his hometown of Rosenheim, Germany, where approximately 2,500 people attended the celebration which was held next to his childhood ice rink... Participates in the Avalanche's Break The Ice program, which teaches kids how to skate



D ERIK JOHNSON

POSITION: DEFENSEMAN

HEIGHT: 6'4" WEIGHT: 225 LBS. SHOOTS: RIGHT

BORN: MARCH 21, 1988

BIRTHPLACE: BLOOMINGTON, MINNESOTA

TRANSACTIONS

St. Louis' first choice (first round, first overall) in the 2006 NHL Entry Draft...Acquired by Colorado, along with Jay McClement and a first-round pick (Duncan Siemens) in the 2011 Entry Draft, in exchange for Kevin Shattenkirk, Chris Stewart and a second-round choice (Ty Rattie) in the 2011 Entry Draft, Feb. 18, 2011.

CAREER HIGHS

Goals/Game: 2, Dec. 13, 2014 vs. St. Louis Assists/Game: 3 (7x), last: Oct. 6, 2018 vs. Philadelphia Points/Game: 3 (7x), last: Oct. 6, 2018 vs. Philadelphia Point Streak: 5 games (2x), last: Nov. 19-27, 2009 Goal Streak: 4 games, Dec. 20-27, 2014 Assist Streak: 4 games (2x), last: Dec. 13-19, 2011 Shots/Game: 9, March 24, 2016 vs. Philadelphia Ice Time/Game: 30:48, Nov. 19, 2017 at Detroit Plus/Minus: +4 (3x), last: Feb. 14, 2019 at Winnipeg Consec. Games: 59, April 27, 2013 – Feb. 8, 2014 Mult. Pt Games: 47 total – 2 pts (40), 3 pts (7) Career Shootouts: 0-3 (0.0%) Career Penalty Shots: No attempts

2018-19 SEASON

Tied his career high with 80 games played...Finished second on the Avalanche in average ice time (21:48) and led the club in both even-strength ice time (18:22) and shifts-per-game (27.0)...Ranked second on the team in blocked shots (143) and third in hits (124)... Finished tied for second among Avs defensemen in goals (7) and ranked third in both points (25) and assists (18)...Posted a +8 plus/minus rating, tied for sixth on the team...Matched his career high with three assists on Oct. 6 vs. Philadelphia...Picked up

AVALANCHE PLAYERS

his 200th NHL assist on Dec. 15 vs. Dallas...Tied his career high with a +4 rating on Nov. 28 vs. Pittsburgh and again on Feb. 14 at Winnipeg...Left the Jan. 19th contest in the first period due to injury, forcing him to miss two games (Jan. 21-23)...Appeared in his 700th NHL game on March 1 at San Jose...Became the first defenseman from the 2006 draft class to reach 700 games and the 47th U.S.-born defensemen to hit the 700 mark...Dressed in his 500th game as a member of the Avalanche on March 7 at Dallas, joining Adam Foote (760) and John-Michael Liles (523) as the only defensemen to play 500 games with Colorado...Tallied a goal on his 31st birthday, March 21 at Dallas... Scored his sixth career overtime goal (his third with the Avalanche) on April 4 vs. Winnipeg, clinching a playoff berth for the Avs...Johnson's three OT winners with Colorado rank second among defensemen in franchise history, one behind Tyson Barrie (4). PLAYOFFS: Appeared in all 12 playoff contests, tallying three points (2g/1a)...Had seven shots in Game 2 of the first-round series at Calgary on April 13, the most by an Avalanche defenseman in a playoff game since Rob Blake had nine on May 11, 2006 vs. Anaheim...Recorded his first career playoff multi-point effort (1g/1a) in Game 3 vs. Calgary on April 15.

CAREER

2017-18: Averaged a career-high 25:26 of ice time. tops on the club and seventh in the NHL...Was the highest average time-on-ice by an Avalanche player since 2002-03, when Rob Blake logged 26:21 and Adam Foote 25:42...Led the NHL in shifts-per-game (30.7), the first Colorado player to lead the league in that category since Brett Clark in 2007-08 (31.3)...Finished second in the league in shorthanded time-on-ice per game (3:40), trailing only Ron Hainsey (3:59)...Helped the Avalanche's penalty kill finish fourth in the NHL and set a league record for the fewest power-play goals allowed on home ice with 10...Finished tied for ninth in the NHL in even-strength ice time at 20:00 per game. the highest even-strength average by a Colorado player since the statistic was first recorded in 1998-99... Matched his career high with three game-winning goals, which tied for second on the team...Ranked second on the club in blocked shots (135)...Began the season by posting a "plus" rating in each of his first five games, joining Cory Sarich (2013-14) as the only players in Avalanche history to open a season with five straight plus outings...Averaged 27:08 of ice time in November, the highest number by an Avs player in a single month since January 2003 (Blake, 27:20)... Logged a career-high 30:48 of ice time on Nov. 19 at Detroit, the most minutes by an Avalanche skater since Scott Hannan played 32:33 on April 7, 2009 at San Jose...Appeared in his 600th NHL game on Dec. 3 against Dallas, becoming the first defenseman from the 2006 draft class to play 600 games...Skated in his 400th game as a member of the Avalanche on Dec. 9 at Florida, joining Foote (760) and John-Michael Liles (523) as the only defensemen to play 400 regularseason contests in an Avs sweater (Tyson Barrie joined this group later in the year)...Served a two-game

suspension, Dec. 18-21, for boarding on Dec. 16 vs. Tampa Bay...Scored his fifth career overtime goal on Jan. 2 vs. Winnipeg, his second with Colorado...Left the game on Feb. 18 vs. Edmonton due to an upperbody injury, forcing him to miss 13 contests from Feb. 20-March 16...Was placed on IR. Feb. 19 (retroactive to Feb. 18) and activated on March 18...Missed the final five games of the regular season due to a knee injury, March 30-April 7. PLAYOFFS: Missed the playoffs due to a knee injury he suffered near the end of the regular season. 2016-17: Ranked third among Colorado defensemen with 17 points (2a/15a) despite playing just 46 games...Missed 36 games due to a broken leg he suffered after blocking a shot on Dec. 3 vs. Dallas...Was placed on Injured Reserve, Dec. 6, and activated on Feb. 25...Was tied for first among Avalanche defensemen in scoring at the time of the injury with 11 points (1g/10a)...Finished second on the team in blocked shots for the year with 98...Scored his fourth career overtime goal on April 4 vs. Chicago, his first as a member of the Avalanche. 2015-16: Finished

second among Colorado defensemen in goals (11) and ranked third in points (27)...Shared the team lead with two short-handed goals, the first Avalanche defenseman to tally two SHG in a season since Karlis Skrastins in 2005-06...Ranked second on the club in blocked shots (197) and ice time (23:26)...Opened the year by scoring in each of the first two games, Oct. 8-10, the first Avs defenseman to score a goal in each of his first two games of a season since Aaron Miller in 1996-97...Recorded his 200th NHL point on Nov. 12 at Boston...Left the Jan. 4th contest due to a lower-body injury, forcing him to miss nine games...Was placed on IR, Jan. 13 (retro to Jan. 4) and activated on Jan. 23... Played in his 500th NHL game on Feb. 2 vs. Chicago, becoming the first defenseman from the 2006 draft class to reach 500 contests...Set a career high with nine shots on March 24 vs. Philadelphia, the most by an Avalanche defenseman in a single game since Rob Blake had nine on March 12, 2004 at Phoenix. 2014-15: Missed the final 34 games of the season due to a knee injury...Was selected to his first NHL All-Star

STATISTICS

						REGU	JLAR S	EASO	N				PL	AYOF	FS	
SEASON	TEAM	LEAGUE	GP	G	Α	PTS	PIM	+/-	PP	SH	GW	GP	G	Α	PTS	PIM
2012-13	Kimbal Union	USHS	30	16	19	35	-	-	-	-	-	-	-	-	-	-
2003-04	Holy Angels	USHS	31	13	21	34	-	-	-	-	-	-	-	-	-	-
2004-05	U.S. Nat'l U-17	NTPD	26	5	9	14	14	-	-	-	-	-	-	-	-	-
	U.S. Nat'l U-17	NAHL	31	6	6	12	12	-	-	-	-	-	-	-	-	-
2005-06	U.S. Nat'l U-18	NTDP	36	12	22	34	78	-	-	-	-	-	-	-	-	-
	U.S. Nat'l U-18	NAHL	11	4	11	15	10	-	-	-	-	-	-	-	-	-
	United States	WJC	.7	1	3	4	18	-	-	-	-	-	-	-	-	-
2006-07	U. of Minnesota	WCHA	41	4	20	24	50	-	-	-	-	-	-	-	-	-
	United States	WJC	7	4	6	10	16	-	-	-	-	-	-	-	-	-
	United States	WC	7	0	2	2	4	-	-	-	-	-	-	-	-	-
2007-08	St. Louis	NHL	69	5	28	33	28	-9	4	0	3	-	-	-	-	-
2008-09	Peoria	AHL	ı	U	0	- INJUI		-	-	-	-	-	-	-	-	-
2008-09 2009-10	St. Louis	NHL	79	10	29	- INJUI	79	+1	6	0	2					
2009-10	United States	Olympics	6	10	0	1	4	+1	0	U	2	_	-	-	-	-
2010-11	St. Louis	NHL	55	5	14	19	37	-8	1	1	2	-	-			
2010-11	Colorado	NHL	22	3	7	10	19	-o -5	2	ò	0	[-	- 5		
2011-12	Colorado	NHL	73	4	22	26	26	-7	1	Ö	1	[-		-	
2012-13	Colorado	NHL	31	Ö	4	4	18	-3	ò	ñ	ò	_		-		_
2012 10	United States	WC	10	2	2	4	20	-	-	-	-	_	_	_	_	_
2013-14	Colorado	NHL	80	9	30	39	61	+5	2	0	2	7	1	1	2	2
2014-15	Colorado	NHL	47	12	11	23	33	+2	3	ō	2	_	-	-	-	-
2015-16	Colorado	NHL	73	11	16	27	50	-19	3	2	0	_	-	-	-	-
2016-17	Colorado	NHL	46	2	15	17	9	-6	Õ	0	1	-	-	-	-	-
	United States	W-Cup	2	0	0	0	2	-	-	-	-	-	-	-	-	-
2017-18	Colorado	NHL	62	9	16	25	58	+3	0	0	3	-	-	-	-	-
2018-19	Colorado	NHL	80	7	18	25	38	+8	0	0	1	12	2	1	3	4
NHL TOTA	LS		717	77	210	287	456	-38	22	3	17	19	3	2	5	6

	GP	G	Α	PTS	PIM		GP	G	Α	PTS	PIM		GP	G	Α	PTS	PIM
Anaheim	30	0	11	11	30	Edmonton	35	3	14	17	20	Pittsburgh	13	3	5	8	4
Arizona	30	2	8	10	21	Florida	15	1	1	2	2	San Jose	33	4	9	13	24
Boston	15	0	2	2	8	Los Angeles	28	3	8	11	14	St. Louis	29	5	3	8	19
Buffalo	13	2	8	10	2	Minnesota	40	1	8	9	47	Tampa Bay	13	2	1	3	21
Calgary	30	3	8	11	8	Montreal	13	1	5	6	2	Toronto	15	2	9	- 11	0
Carolina	15	2	1	3	11	Nashville	39	0	6	6	35	Vancouver	31	5	5	10	16
Chicago	41	5	20	25	20	New Jersey	12	1	3	4	9	Vegas	6	1	0	1	2
Colorado	9	1	3	4	2	NY Islanders	13	3	5	8	8	Washington	15	2	4	6	6
Columbus	31	4	17	21	37	NY Rangers	14	2	4	6	12	Winnipeg	31	4	9	13	14
Dallas	43	7	10	17	40	Ottawa	16	1	6	7	6						
Detroit	35	7	10	17	14	Philadelphia	14	0	7	7	2						

Game but did not participate in the contest because of the injury...Johnson was the first Avalanche defenseman to be selected to the All-Star Game since Rob Blake in 2003-04...Set a career high with 12 goals, tied for first among Colorado defensemen... Johnson's 12 goals were tied for first among all NHL blueliners at the time of his injury...Led the Avalanche in average ice time at 24:25 per game...Finished second among team defensemen in scoring with 23 points (12g/11a)...Logged 30:25 of ice time on Nov. 15 at New Jersey, the first Avs skater to play over 30 minutes in a game since Kyle Quincey (30:18) on Jan. 11, 2010 at Calgary (shootout win)...Did not dress on Nov. 26 vs. Chicago due to injury (neck)...Led the team with six goals in December, the most by an Avs defenseman in a single month since Blake had seven in March of 2003...Recorded a career-high four-game goal streak from Dec. 20-27, the first Avs defenseman to score in four consecutive games since Sandis Ozolinsh from Nov 13-20, 1996... Tallied his first career two-goal game on Dec. 13 vs. St. Louis. 2013-14: Led all Colorado defensemen with 39 points, tying his career high set in 2009-10 with St. Louis...Also led all Avs defensemen with a career-high 30 assists...Finished third among team blueliners in goals (9)...Led the club in ice time at 23:00 per game...Was second on the team in blocked shots (130)...Appeared in a careerhigh 80 games...Left with a back injury on Jan. 14 at Chicago but did not miss any contests... Was suspended two games by the NHL for a slashing penalty on Feb. 8 at NY Islanders...Served the two-game suspension from Feb. 26-28...Tied his career high with three assists on Feb. 1 vs. Buffalo and March 4 at Chicago... Received a match penalty on March 14 vs. Anaheim... Appeared in his 400th career game on March 27 vs. Vancouver, becoming the first defenseman from the 2006 draft class to reach 400 contests (13th player overall). PLAYOFFS: Appeared in all seven postseason games and led Colorado in ice time with an average of 26:01 per contest...Logged a team-high 30:22 of ice time and had an assist in his Stanley Cup Playoff debut on April 17 vs. Minnesota...Scored his first career playoff goal in Game 7 vs. Minnesota on April 30. 2012-13: Ranked fourth on the Avalanche in ice time (20:45)...Appeared in his 300th NHL contest on Jan. 22 vs. Los Angeles...Missed 11 games due to a head injury, Feb. 14 to March 6...Placed on IR, Feb. 22 (retroactive to Feb. 11) and activated on March 7... Recorded a career-high eight hits on March 23 at Dallas...Left in the first period on April 11 at Los Angeles due to a wrist injury, forcing him to sit out six games from April 13-26. 2011-12: Led all Colorado defensemen in scoring with 26 points (4g/22a) in 73 games...Missed five contests due to a groin injury, Nov. 23 to Dec. 2...Placed on IR, Nov. 26 (retroactive to Nov. 21) and activated on Dec. 4...Had an assist in four straight games, Dec. 13-19, equaling the longest assist streak of his NHL career...Did not dress on Jan. 10 vs. Nashville due to a hand injury...Left in the first period on Feb. 22 vs. Los Angeles due to back spasms but returned the next game...Missed three contests because of a back injury, March 20-24...Recorded his

100th career assist on March 30 at Calgary. 2010-11: Was acquired by Colorado on Feb. 18 and went on to appear in 22 games for the Avalanche, collecting 10 points (3g/7a)...Led the Avalanche in ice time in 20 of his 22 games after joining the team, averaging 24:33 per night...Appeared in 77 combined games with Colorado and St. Louis, notching 29 points (8g/21a)... Made his Avalanche debut on Feb. 19 at San Jose... Tied his personal high with three points (0g/3a) on March 24 vs. Toronto...Scored his third career overtime goal on Oct. 23 vs. Pittsburgh... Tallied his first career short-handed goal on Dec. 31 vs. Phoenix. 2009-10: Led all Blues defensemen with 39 points, 10 goals, 29 assists, 186 shots, six power-play goals and 79 games played...Johnson's 10 goals and 39 points were the most by a St. Louis defenseman since Chris Pronger in 2003-04 (14 goals, 54 points)...Scored 17 seconds into overtime on Nov. 19 vs. Phoenix, the quickest OT goal by a Blues player since Al MacInnis scored 15 seconds into overtime on Oct. 28, 2000...Matched a career best with points in five straight games from Nov. 19 to Nov. 27...Appeared in his 100th NHL game on Dec. 15 vs. Calgary...Scored his second OT goal of the vear on April 5 vs. Columbus. 2008-09: Missed the entire season after suffering an off-ice knee injury on Sept. 16...Underwent surgery on Nov. 20. 2007-08: Led all Blues defensemen with 33 points (5g/28a) in 69 games during his first NHL season...Ranked second among NHL rookie defensemen in both assists and points (tied)...Represented the Western Conference at the 2008 NHL Young Guns Game...Made his NHL debut on Oct. 4 at Phoenix, recording his first career point (assist)...Scored his first career goal, the gamewinner, on Oct. 6 at Los Angeles...Missed 10 games due to injury. 2006-07: Was named to the WCHA All-Rookie Team as a freshman at the University of Minnesota...Tallied 24 points (4g/20a) in 41 games, tops among all WHCA rookie blueliners. 2005-06: Collected 49 points (16g/33a) and 88 penalty minutes with the U.S. National Under-18 team. 2004-05: Had 26 points (11g/15a) in 57 games for the U.S. National Under-17 team.

INTERNATIONAL

Represented Team USA at the 2016 World Cup of Hockey in Toronto, appearing in two games (0g/0a)... Helped the United States capture the silver medal at the 2010 Winter Olympics in Vancouver...Appeared in all six games at the Olympics, tallying one goal with a +3 plus/minus rating...Helped Team USA win the bronze medal at the 2013 IIHF World Championship in Stockholm and Helsinki... Appeared in all 10 games for the Americans, recording two goals and two assists... Appeared in seven games for his country at the 2007 IIHF World Championship in Russia, collecting a pair of assists...Also represented the United States at the 2007 IIHF World Junior Championship in Sweden, where he was named the tournament's "Best Defenseman"...Led Team USA and tied for the tournament lead with 10 points (4g/6a) in seven games as the Americans captured the bronze medal...Was only the second U.S. player in tournament history to win

best defenseman honors...Dressed in seven games for Team USA at the 2006 IHF World Junior Championship, notching four points (1g/3a)...Won a gold medal for the second consecutive year for the U.S. at the 2006 IHF World Under-18 Championship, collecting 10 points (4g/6a)...Also won gold for Team USA at the 2005 World Under-18 Championship...Represented the United States at the 2005 Four Nations Cup (1g/3a).

PERSONAL

Is actively involved in horse racing and has ownership in several thoroughbreds...Was just the fifth U.S.-born player to be selected first overall in the NHL Entry Draft (now seven)...He and Bryan Berard (1995) are the only U.S.-born defensemen ever drafted first overall...Erik

was the only defenseman in a span of 17 drafts (1997-2013) to be taken No. 1 overall... Was the first player in St. Louis Blues history to be drafted first overall... Nickname is "E.J"... Volunteered his time at a telethon to benefit Hurricane Harvey victims on Aug. 29, 2017 in Denver... Hosted a sled hockey clinic in conjunction with the National Sports Center for the Disabled in February of 2012 at Pepsi Center... Made a visit to Father Woody's homeless shelter during Thanksgiving week of 2011... As a member of the Blues, Erik would donate a suite for every home game to charity or military personnel as part of his "EJ's Juniors" program... Erik's great uncle, Ken Yackel Sr., was an All-American hockey player at the University of Minnesota and played for the United States Olympic Team at the 1952 Winter Olympics.



17 TYSON JOST

POSITION: CENTER HEIGHT: 5'11" WEIGHT: 187 LBS. SHOOTS: LEFT

BORN: MARCH 14, 1998

BIRTHPLACE: ST. ALBERT, ALBERTA

TRANSACTIONS

Colorado's first selection (first round, 10th overall) in the 2016 NHL Draft.

CAREER HIGHS

Goals/Game: 2 (2x), last: Jan. 2, 2019 vs. San Jose Assists/Game: 2 (2x), last: Feb. 20, 2019 vs. Winnipeg Points/Game: 3, Feb. 20, 2019 vs. Winnipeg Point Streak: 3 games (3x), last: April 2-6, 2019 Goal Streak: 2 games (4x), last: Feb. 18-20, 2019 Assist Streak: 2 games (2x), last: April 2-4, 2019 Shots/Game: 6, Dec. 31, 2017 vs. NY Islanders Ice Time/Game: 20:39, Feb. 8, 2018 at St. Louis Plus/Minus: +3, Feb. 20, 2019 vs. Winnipeg Consec. GP: 49 games, Jan. 20, 2018 - Oct. 26, 2018

Career Shootouts: 0-1 (0.0%)
Career Penalty Shots: No attempts

Mult. Pt. Games: 6 total – 2 pts (5), 3 pts (1)

2018-19 SEASON

Recorded 26 points (11g/15a) in 70 games, surpassing his rookie season point total (22) from 2017-18... Finished tied for fourth on the Avalanche in game-winning goals (3)...Also appeared in eight games for the Colorado Eagles (AHL), tallying five points (4g/1a)... Suffered a head injury on Oct. 26 vs. Ottawa, forcing him to miss four games from Oct. 27–Nov. 7...Placed on IR, Oct. 31 (retroactive to Oct. 26) and activated on Nov. 9...Skated in his 100th NHL game on Dec. 15 vs. Dallas...Matched his career high with two goals on Jan. 2 vs. San Jose...Was reassigned to the Eagles on Jan. 17 and recalled by the Avalanche on Feb. 11... Recorded his first career three-point game (1g/2a) on Feb. 20 vs. Winnipeg. **PLAYOFFS:** Tallied four points

AVALANCHE PLAYERS

(3g/1a) while appearing in all 12 postseason games for the Avalanche...Scored his first career playoff goal in Game 5 of the second round series at San Jose on May 4...Went on to score in each of the final three games of the Sharks series, his longest career goal streak (regular season or playoffs)...His three goals tied Nathan MacKinnon for the most on the team during the second round.

CAREER

2017-18: Finished his rookie campaign with 22 points (12g/10a) in 65 games...Scored nine of his 12 goals from Feb. 6 until the end of the year (31 games), the fourth-highest total on the club during that span... Finished seventh among NHL rookies in power-play goals (5)...Began the year with the Avalanche before being reassigned to San Antonio (AHL) on Nov. 16... Was recalled by Colorado on Nov. 26 after appearing in five contests with the Rampage (1g/1a)...Recorded his first NHL assist on Oct. 7 at New Jersey...Missed two games, Oct. 13-14, due to a leg injury he suffered on Oct. 11 vs. Boston...Suffered a lower-body injury on Oct. 19 vs. St. Louis, forcing him to miss eight games from Oct. 24 to Nov. 11...Was placed on IR, Oct. 22 (retroactive to Oct. 19) and activated on Nov. 15... Did not dress on Jan. 18 vs. San Jose due to a leg injury...Finished second on the team with four goals in the month of February...Recorded his first career multigoal game on April 1 at Anaheim, PLAYOFFS: Skated in all six postseason contests for the Avalanche, tallying one assist (0g/1a)...Made his Stanley Cup Playoff debut in Game 1 of the first-round series at Nashville on April 12...Recorded his first career playoff point with an assist in Game 4 vs. Nashville on April 18. 2016-17: Played his freshman season at the University of North Dakota before joining the Avalanche at the end of the year...Tallied 35 points (16g/19a) in 33 games with North Dakota en route to being named to the NCHC All-Rookie Team...Finished second on the Fighting Hawks in points, goals (tied) and assists, and shared the club lead with five power-play goals... His 35 points ranked third among all NCHC freshmen...Set a UND single-season record by winning 60.1 percent of his faceoffs...At the conclusion of North Dakota's season, Jost signed a three-year, entry-level contract with the Avalanche on March 29...Made his NHL debut on March 31 vs. St. Louis and went on to appear in each of Colorado's final six games...Scored his first NHL goal on April 6 vs. Minnesota. 2015-16: Was named the British Columbia Hockey League Most Valuable Player (Vern Dye Memorial Trophy) after tallying 104 points (42g/62a) in 48 games for the Penticton Vees...His 62 assists led the BCHL, while his 104 points ranked third...Jost's 2.17 points-per-game average was the highest in the league...Named to the BCHL First All-Star Team...Earned the RBC Canadian Junior Hockey League National Player of the Year honor while also picking up CJHL MVP, Top Forward, Top Prospect and West All-Star Team awards...In addition to leading Penticton in assists, Jost finished second on the Vees in points, goals and game-winning tallies (7)...Added 14 points (6g/8a) in 11 playoff games, finishing third on the

club in postseason scoring. 2014-15: Helped Penticton capture the Fred Page Cup as BCHL champions... Recorded 45 points (23g/22a) in 46 games during the regular season and added 14 points-including a team-high 10 goals—in 21 postseason contests...Was named to the BCHL All-Rookie Team. 2013-14: Led the British Columbia Major Midget League with 88 points (44g/44a) in 36 games with the Okanagan Rockets... Helped the Rockets win the league championship...His 44 goals set a new BCMML record and he was named to the BCMML All-Star Team...Earned a bronze medal with Okanagan at the TELUS Cup...Won a silver medal and was named to the All-Star Team with Team British Columbia at the Western Canada Challenge Cup...Also appeared in three games for the Penticton Vees. Other: Moved from his home in St. Albert, Alberta, to attend the Pursuit of Excellence school in Kelowna, B.C., at the age of 13...Recorded 86 points (39g/47a) in 43 games during his first year at the school in 2011-12 before registering 109 points (56g/53a) in his second season in 2012-13...Joined Kyle Turris (No. 3 overall, 2007) as the only top 10 NHL draft picks in BCHL history...Was only the second North Dakota forward ever to be drafted in the top 10 (Jonathan Toews, No. 3 overall, 2006).

INTERNATIONAL

Won a silver medal with Canada at the 2019 IIHF World Championship in Slovakia...Also played for his country at the 2018 IIHF World Championship, tallying six points (4g/2a) in nine games, with his four

goals finishing tied for third on the squad...Helped Canada to a silver medal at the 2017 IIHF World Junior Championship in Montreal/Toronto...Captained Team Canada at the 2016 IIHF Under-18 World Championship in North Dakota, where he led the entire tournament in scoring with 15 points (6g/9a) in seven games...His 15 points established a Canadian record at that event, surpassing the previous mark set by Connor McDavid (14) in 2013...Was selected as the tournament's "Best Forward" and named to the All-Star Team...Was the first player to take part in all four of Hockey Canada's major men's events (World Under-17 Hockey Challenge. World Junior A Challenge, RBC Cup, TELUS Cup)... Helped Canada's Under-18 team capture the gold medal at the 2015 Ivan Hlinka tournament...Also won gold as Canada's captain at the 2015 World Junior A Challenge, where he earned MVP honors after leading the WJAC in points (9) and assists (6)...Played for Canada White at the World Under-17 Hockey Challenge and with Canada West at the 2014 WJAC.

PERSONAL

Last name is pronounced JOH-st...As part of the Avalanche's Hockey Fights Cancer campaign, Tyson cohosted a clinic for pediatric cancer patients from Rocky Mountain Children's Health Foundation at Pepsi Center on Oct. 20, 2017...Spent an afternoon at Sunrise Elementary school in Aurora as part of the NHL Future Goals program (Oct. 30, 2018).

STATISTICS

						REGU	JLAR S	EASO	N				PL	AYOR	FS	
SEASON	TEAM	LEAGUE	GP	G	Α	PTS	PIM	+/-	PP	SH	GW	GP	G	Α	PTS	PIM
2013-14	Okanagan	BCMML	36	44	44	88	65	-	-	-	-	7	9	9	18	14
	Penticton	BCHL	3	0	0	0	0	-	-	-	-	-	-	-	-	-
2014-15	Penticton	BCHL	46	23	22	45	16	-	-	-	-	21	10	4	14	6
2015-16	Penticton	BCHL	48	42	62	104	43	-	-	-	-	11	6	8	14	4
2016-17	North Dakota	NCHC	33	16	19	35	44	-	-	-	-	-	-	-	-	-
	Colorado	NHL	6	- 1	0	1	0	-5	0	0	0	-	-	-	-	-
	Canada	WJC	7	1	3	4	6	-	-	-	-	-	-	-	-	-
2017-18	Colorado	NHL	65	12	10	22	26	-10	5	0	1	6	0	1	1	0
	San Antonio	AHL	5	1	1	2	0	-	-	-	-	-	-	-	-	-
	Canada	WC	9	4	2	6	4	-	-	-	-	-	-	-	-	
2018-19	Colorado	NHL	70	11	15	26	14	-2	4	0	3	12	3	1	4	0
	Colorado	AHL	8	4	1	5	2	-	-	-	-	-	-	-	-	-
	Canada WC 8 0 2 2 0											-	-	-	-	-
NHL TOTA	LS		141	24	25	49	40	-17	9	0	4	18	3	2	5	0

	GP	G	Α	PTS	PIM		GP	G	Α	PTS	PIM		GP	G	Α	PTS	PIM
Anaheim	5	2	1	3	0	Edmonton	6	1	2	3	2	Pittsburgh	4	0	1	1	0
Arizona	6	1	1	2	4	Florida	4	1	1	2	0	San Jose	5	4	1	5	0
Boston	3	2	0	2	0	Los Angeles	5	0	2	2	0	St. Louis	11	0	2	2	2
Buffalo	4	2	0	2	0	Minnesota	7	4	1	5	6	Tampa Bay	4	0	0	0	4
Calgary	4	0	1	1	0	Montreal	4	0	0	0	0	Toronto	4	0	1	1	0
Carolina	3	0	0	0	0	Nashville	5	1	0	1	0	Vancouver	4	1	1	2	0
Chicago	9	1	0	1	6	New Jersey	4	0	1	1	0	Vegas	5	1	1	2	6
Colorado	-	-	-	-	-	NY Islanders	2	0	0	0	2	Washington	2	1	1	2	0
Columbus	3	0	1	1	2	NY Rangers	4	0	2	2	2	Winnipeg	9	2	3	5	4
Dallas	7	0	1	1	0	Ottawa	2	0	0	0	0						
Detroit	3	0	0	0	0	Philadelphia	3	0	0	0	0						

NAZEM KADRI

POSITION: CENTER HEIGHT: 6'0" WEIGHT: 192 LBS. SHOOTS: LEFT

BORN: OCTOBER 6, 1990 BIRTHPLACE: LONDON, ONTARIO

TRANSACTIONS

Toronto's first selection (first round, seventh overall) in the 2009 NHL Entry Draft...Acquired by Colorado, along with Calle Rosen and a third-round selection in the 2020 NHL Draft, in exchange for Tyson Barrie, Alexander Kerfoot and a sixth-round pick in the 2020 NHL Draft, July 1, 2019.

CAREER HIGHS

Goals/Game: 3 (5x), last: Jan. 23, 2019 vs. Washington Assists/Game: 3 (3x), last: Dec. 18, 2018 at New Jersey Points/Game: 5, Feb. 14, 2018 vs. Columbus Point Streak: 9 games, Nov. 6-24, 2017 Goal Streak: 4 games, Feb. 28–March 7, 2013 Assist Streak: 4 games (3x), last: Jan. 31–Feb. 5, 2018 Shots/Game: 12, Feb. 10, 2019 at NY Rangers Ice Time/Game: 24:03, Jan. 19, 2015 vs. Carolina Plus/Minus: +5, Jan. 23, 2019 vs. Washington Consec. GP: 120 games, Oct. 12, 2016 - Dec. 28, 2017 Mult. Pt. Games: 77 total – 2 pts (65), 3 pts (8), 4 pts (3), 5 pts (1)

Career Shootouts: 5-25 (20.0%), 4 GDG Career Penalty Shots: No attempts Career OT goals: 4, last: Dec. 29, 2016 at Tampa Bay

2018-19 SEASON

Appeared in 73 games during his 10th season with the Maple Leafs, registering 44 points (16g/28a)...Finished tied for fifth on the team in points and tied for third in power-play tallies (4)...Skated in his 500th NHL game on Oct. 29 vs. Calgary...Matched his career high with three assists on Dec. 18 at New Jersey...Tallied his fifth career hat trick and was a personal-best +5 on Jan. 23 vs. Washington...Recorded a career-high 12

AVALANCHE PLAYERS

shots on Feb. 10 at NY Rangers, the most by a Maple Leaf since Phil Kessel had 12 on Nov. 23, 2009 vs. NY Islanders. PLAYOFFS: Notched two points (1g/1a) in two postseason contests for Toronto. . Was suspended for the remainder of the first round for a cross check during Game 2 at Boston on April 13.

CAREER

2017-18: Scored 32 goals for the second straight season, matching his career high and finishing third on the team...Kadri and Auston Matthews, who also scored 30+ goals in each of those years, were the first Maple Leafs to record back-to-back 30-goal campaigns since Phil Kessel in 2010-11 and 2011-12...Led Toronto with 12 power-play tallies...Established a new career-long point streak of nine games from Nov. 6-24...Scored his fourth career hat trick and set a career high with five points on Feb. 14 vs. Columbus... Recorded his 300th NHL point with an assist on Feb. 22 vs. NY Islanders...Played in his 400th NHL game on March 25 at Buffalo. PLAYOFFS: Had two points (0g/2a) in four posteason contests... Was suspended three contests (Games 2-4) for boarding in Game 1 of the first round series against Boston on April 12. 2016-17: Set a career high with 32 goals, second most on the Leafs, and also established a personal best with 61 points, tied for third on the team...Appeared in all 82 games...Led Toronto with 12 power-play goals, tied for eighth in the league...Scored his 100th NHL goal on Jan. 23 vs. Calgary and notched his 100th NHL assist on Dec. 27 at NY Islanders...Named the NHL's Second Star of the Week for the period ending Feb. 19. PLAYOFFS: Registered two points (1g/1a) in six playoff contests. 2015-16: Led the Maple Leafs in points (45), assists (28), power-play points (14), shots-on-goal (260) and penalty minutes (73)...Ranked third on the club in goals (17)...Dressed in his 300th NHL game on Feb. 4 vs. New Jersey. 2014-15: Finished fourth on the Leafs in goals (18) and points (39)...Played in his 200th NHL game on Nov. 29 vs. Washington...Tallied his first career shorthanded goal on Dec. 4 vs. New Jersey. 2013-14: Ranked third on the Maple Leafs in points (50), which included a career-high 30 assists... Surpassed the 20-goal plateau for the first time in his career, placing him fourth on the team...Was third on the club in power-play goals (7)...Played in his 100th NHL game in the season opener on Oct. 1 at Montreal... Picked up his 100th NHL point with an assist on Jan. 30 vs. Florida. 2012-13: Appeared in all 48 games during the shortened NHL season...Ranked second on the Maple Leafs in goals (18-tied), assists (26), points (44) and plus/minus (+15)...Named the NHL's Third Star of the Week for the period ending March 25... Prior to the start of the NHL season, Kadri recorded 26 points (8g/18a) in 27 games for the AHL's Toronto Marlies. PLAYOFFS: Skated in all seven postseason games for the Leafs (1g/3a)...Made his Stanley Cup Playoff debut in Game 1 of the Eastern Conference Quarterfinal at Boston on May 1...Picked up his first postseason point in Game 2 (May 3)...Scored his first career playoff goal and added an assist in Game 7 at Boston on May 13. 2011-12: Split the season between

the Maple Leafs and AHL's Marlies...Was selected to the Western Conference roster for the 2012 AHL All-Star Classic but did not play in the event... Named AHL Player of the Month for November...Skated in 11 Calder Cup Playoff contests for the Marlies, notching 10 points (3g/7a), 2010-11: In his first professional season, Kadri totaled 41 points (17g/24a) in 44 AHL games for the Marlies and 12 points (3g/9a) in 29 contests for the Maple Leafs...Paced the Marlies in goals and ranked second in points...Recorded his first NHL point with an assist on Nov. 16 vs. Nashville and scored his first NHL goal on March 19 vs. Boston. 2009-10: Was named to the OHL Second All-Star Team after recording 93 points (35g/58a) and 105 penalty minutes in 56 games for the London Knights...Played one game for the Maple Leafs, making his NHL debut on Feb. 8 vs. San Jose...Finished his major junior career with 258 points (92g/166a) in 242 career OHL contests and added 76 points (27g/49a) in 55 postseason outings. Other: Helped the Kitchener Rangers win the J. Ross Robertson Cup as OHL champions in 2007-08.

INTERNATIONAL

Represented Canada at the 2010 IIHF World Junior Championship, registering eight points (3g/5a) in six games to help his country win the silver medal...He tallied three points (0g/3a) in eight games for Team Canada at the 2014 IIHF World Championship.

PERSONAL

Nazem and his wife, Ashley, have a daughter, Naylah... Resides in the Toronto area during the offseason... Name is pronounced *NA-zihm KAH-dree*.

STATISTICS

						REGU	PLAYOFFS									
SEASON	TEAM	LEAGUE	GP	G	Α	PTS	PIM	+/-	PP	SH	GW	GP	G	Α	PTS	PIM
2007-08	Kitchener	OHL	68	25	40	65	57	-		-	-	20	9	17	26	26
2008-09	London	OHL	56	25	53	78	31	-	-	-	-	14	9	12	21	22
2009-10	London	OHL	56	35	58	93	105	-	-	-	-	12	9	18	27	26
	Toronto	NHL	1	0	0	0	0	-1	0	0	0	-	-	-	-	-
	Canada	WJC	6	3	5	8	14	-	-	-	-	-	-	-	-	-
2010-11	Toronto	AHL	44	17	24	41	62	-	-	-	-	-	-	-	-	-
	Toronto	NHL	29	3	9	12	8	-3	0	0	0	-	-	-	-	-
2011-12	Toronto	NHL	21	5	2	7	8	+2	1	0	1	-	-	-	-	-
	Toronto	AHL	48	18	22	40	39	-	-	-	-	11	3	7	10	6
2012-13	Toronto	AHL	27	8	18	26	26	-	-	-	-	-	-	-	-	-
	Toronto	NHL	48	18	26	44	23	+15	5	0	1	7	1	3	4	10
2013-14	Toronto	NHL	78	20	30	50	67	-11	7	0	2	-	-	-	-	-
	Canada	WC	7	0	3	3	4	-	-	-	-	-	-	-	-	-
2014-15	Toronto	NHL	73	18	21	39	28	-7	3	1	1	-	-	-	-	-
2015-16	Toronto	NHL	76	17	28	45	73	-15	4	0	2	-	-	-	-	-
2016-17	Toronto	NHL	82	32	29	61	95	-7	12	0	6	6	1	1	2	8
2017-18	Toronto	NHL	80	32	23	55	42	+2	12	0	3	4	0	2	2	19
2018-19	Toronto	NHL	73	16	28	44	43	-2	4	0	5	2	1	1	2	19
NHL TOTALS			561	161	196	357	387	-27	48	1	21	19	3	7	10	56

	GP	G	Α	PTS	PIM		GP	G	Α	PTS	PIM		GP	G	Α	PTS	PIM	
Anaheim	12	6	5	11	4	Edmonton	12	7	5	12	12	Pittsburgh	23	4	5	9	12	
Arizona	12	2	4	6	6	Florida	28	9	16	25	10	San Jose	11	1	1	2	15	
Boston	33	8	11	19	28	Los Angeles	12	2	7	9	2	St. Louis	12	4	2	6	11	
Buffalo	30	7	8	15	33	Minnesota	12	3	4	7	18	Tampa Bay	29	7	12	19	25	
Calgary	11	4	3	7	2	Montreal	34	9	10	19	24	Toronto	-	-	-	-	-	
Carolina	23	4	8	12	14	Nashvile	13	3	5	8	2	Vancouver	11	1	1	2	24	
Chicago	12	3	1	4	4	New Jersey	24	6	10	16	10	Vegas	3	3	1	4	0	
Colorado	12	3	1	4	6	NY Islanders	21	7	14	21	14	Washington	22	7	7	14	18	
Columbus	17	8	6	14	21	NY Rangers	23	4	7	11	0	Winnipeg	16	8	6	14	14	
Dallas	13	7	8	15	26	Ottawa	31	13	9	22	14							
Detroit	27	5	8	13	12	Philadelphia	22	6	11	17	6							

ST VLADISLAV KAMENEV

POSITION: CENTER HEIGHT: 6'2" WEIGHT: 194 LBS. SHOOTS: LEFT

BORN: AUGUST 12, 1996 BIRTHPLACE: ORSK, RUSSIA

TRANSACTIONS

Nashville's second selection (second round, 42nd overall) in the 2014 NHL Draft...Acquired by Colorado, along with Samuel Girard and a second-round pick in the 2018 NHL Draft (later traded to Pittsburgh–Pittsburgh selected Filip Hallander), as well as Shane Bowers, Andrew Hammond, a first-round pick in the 2019 NHL Draft (Bowen Byram) and a third-round pick in the 2019 NHL Draft (Matthew Stienburg) from Ottawa; the Avalanche sent Matt Duchene to Ottawa, and Nashville received Kyle Turris from Ottawa to complete the trade. Nov. 5. 2017.

CAREER HIGHS

Goals/Game: 1 (2x), last: Nov. 21, 2018 at Los Angeles Assists/Game: 1 (3x), last: Nov. 21, 2018 at Los Angeles Points/Game: 2, Nov. 21, 2018 at Los Angeles Point Streak: 2 games (2x), last: Nov. 18-21, 2018

Goal Streak: None

Assist Streak: 2 games, Nov. 18-21, 2018 Shots/Game: 3, Oct. 27, 2018 at Minnesota Ice Time/Game: 14:34, Nov. 21, 2018 at Los Angeles Plus/Minus: +1 (4x), last: Nov. 28. 2018 vs. Pittsburch

Consec. Games: 13 games, Oct. 26 - Nov. 24, 2018 Mult. Pt. Games: 1 total – 2 pts (1)

Career Shootouts: No attempts
Career Penalty Shots: No attempts

2018-19 SEASON

Left the game with a shoulder injury on Dec. 8 at Tampa Bay, forcing him to miss the final 52 contests of the regular season...Was placed on Injured Reserve, Dec. 10 (retroactive to Dec. 8)...Recorded five points (2g/3a) in 23 NHL contests for Colorado...Ended the preseason

AVALANCHE PLAYERS

on the Avalanche's Injured Reserve list (Oct. 1), was activated on Oct. 4 and reassigned to the Colorado Eagles (AHL)...Skated in the Eagles' first two games to begin the season, tallying one assist...Was recalled by the Avalanche on Oct. 8...Recorded his first NHL point with an assist on Oct. 27 at Minnesota...Scored his first NHL goal on Nov. 1 at Calgary (shorthanded), the first Avalanche player to score his first career goal shorthanded since Greg Mauldin on Nov. 12, 2010 at Columbus...Recorded his first career multi-point game (1g/1a) on Nov. 21 at Los Angeles. **PLAYOFFS:** Was on Injured Reserve.

CAREER

2017-18: Acquired from Nashville in a three-team trade on Nov. 5, Kamenev wound up missing 50 games due to a broken arm he suffered in his Avalanche debut on Nov. 16 vs. Washington...Appeared in three NHL games with the Avalanche (0g/0a) and 17 combined AHL games between San Antonio and Milwaukee (3g/13a)...After being assigned to San Antonio following the trade, Kamenev was recalled by Colorado on Nov. 14...Was placed on Injured Reserve, Nov. 17 (retroactive to Nov. 16) and missed 50 games from Nov. 18-March 8...Was activated from IR and loaned to San Antonio on a conditioning assignment, March 10...Played three games for the Rampage (0g/4a) before being joining Colorado on March 17... Returned to the Avalanche's lineup on March 18, and dressed in two more games during the regular season. PLAYOFFS: Was on the Avalanche's postseason roster but did not appear in any playoff games. 2016-17: Spent the season with the Milwaukee Admirals (AHL) while also appearing in his first two NHL games with Nashville...Totaled 51 points (21g/30a) in 70 games for Milwaukee, finishing second on the team in points and third in both goals and assists...Led the Admirals with a +11 plus/minus rating...Was recalled by Nashville on Jan. 6 and made his NHL debut that night in Florida... Appeared in one more NHL game, Jan. 8 at Chicago, before being reassigned to Milwaukee on Jan. 10... Added one goal (1g/0a) in three AHL postseason contests for the Admirals. 2015-16: Recorded 37 points (15g/22a) in 57 games during his rookie season with Milwaukee (AHL)...Scored eight power-play goals, tied for second on the team and tied for fourth among AHL rookies...Represented Milwaukee at the 2016 AHL All-Star Game...Went on to tally one goal (1g/0a) in three postseason games. 2014-15: Spent his first full season in the KHL with Magnitogorsk, registering 10 points (6g/4a) in 41 contests... Was named the KHL Rookie of the Month for September...Also appeared in 10 playoff contests, scoring one goal (1g/0a). 2013-14: Split the 2013-14 season between Magnitogorsk (KHL), Magnitogorsk Jr. (MHL) and Yuzhny Ural Orsk (VHL). 2012-13: Recorded 15 points (9g/6a) in 36 games for Magnitogorsk Jr. (MHL).

INTERNATIONAL

Captained Russia to a silver medal at the 2016 IIHF World Junior Championship in Finland, leading his country with five goals (5g/1a) in seven games...

Logged a tournament-high 32 penalty minutes at that world juniors and was named one of Russia's top three players by the tournament coaches...Also won a silver medal with his country at the 2015 IIHF World Junior Championship in Canada, tallying four points (1g/3a) in seven contests...Served as Russia's captain at the 2014 IIHF World Under-18 Championship, where he shared the team scoring lead with seven points (2g/5a)

in five contests...Won a silver medal at the World Junior A Challenge in 2014-15 and also at the Under-17 World Hockey Challenge in 2012-13.

PERSONAL

Last name is pronounced *KA-men-ehv.*..Was the first player in Avalanche/Nordiques history to wear #91... Switched to #81 this past offseason.

STATISTICS

						REGL	PLAYOFFS									
SEASON	TEAM	LEAGUE	GP	G	Α	PTS	PIM	+/-	PP	SH	GW	GP	G	Α	PTS	PIM
2012-13	Magnitogorsk Jr.	Rus Jr.	36	9	6	15	22	-	-	-	-	3	0	0	0	0
2013-14	Magnitogorsk	KHL	16	1	0	1	2	-	-	-	-	-	-	-	-	-
	Magnitogorsk Jr.	Rus Jr.	15	4	6	10	12	-	-	-	-	5	1	2	3	4
	Yuzhny Ural Orsk	Rus-2	3	0	1	1	2	-	-	-	-	1	0	0	0	0
2014-15	Magnitogorsk	KHL	41	6	4	10	10	-	-	-	-	10	1	0	1	0
	Russia	WJC	7	1	3	4	0	-	-	-	-	-	-	-	-	-
2015-16	Milwaukee	AHL	57	15	22	37	35	-	-	-	-	3	1	0	1	0
	Russia	WJC	7	5	1	6	32	-	-	-	-	-	-	-	-	-
2016-17	Milwaukee	AHL	70	21	30	51	59	-	-	-	-	3	1	0	1	6
	Nashville	NHL	2	0	0	0	2	-1	0	0	0	-	-	-	-	-
2017-18	Milwaukee	AHL	10	3	5	8	25	-	-	-	-	-	-	-	-	-
	San Antonio	AHL	7	0	8	8	2	-	-	-	-	-	-	-	-	-
	Colorado	NHL	3	0	0	0	0	-2	0	0	0	-	-	-	-	-
2018-19	Colorado	AHL	2	0	1	1	2	-	-	-	-	-	-	-	-	-
	Colorado	NHL	23	2	3	5	10	-2	1	1	0	-	-	-	-	-
NHL TOTALS			28	2	3	5	12	-5	1	1	0	-	-	-	-	-

	GP	G	Α	PTS	PIM		GP	G	Α	PTS	PIM		GP	G	Α	PTS	PIM	
Anaheim	1	0	1	1	0	Edmonton	1	0	0	0	0	Pittsburgh	2	0	0	0	2	
Arizona	1	0	0	0	0	Florida	2	0	0	0	4	San Jose	-	-	-	-	-	
Boston	1	0	0	0	0	Los Angeles	2	1	1	2	0	St. Louis	1	0	0	0	0	
Buffalo	1	0	0	0	2	Minnesota	1	0	1	1	0	Tampa Bay	1	0	0	0	0	
Calgary	2	1	0	1	0	Montreal	-	-	-	-	-	Toronto	-	-	-	-	-	
Carolina	1	0	0	0	0	Nashville	1	0	0	0	2	Vancouver	1	0	0	0	0	
Chicago	1	0	0	0	0	New Jersey	1	0	0	0	0	Vegas	-	-	-	-	-	
Colorado	-	-	-	-	-	NY Islanders	-	-	-	-	-	Washington	2	0	0	0	0	
Columbus	-	-	-	-	-	NY Rangers	1	0	0	0	0	Winnipeg	1	0	0	0	0	
Dallas	1	0	0	0	2	Ottawa	1	0	0	0	0							
Detroit	1	0	0	0	0	Philadelphia	-	-	-	-	-							

GABRIEL LANDESKOG

POSITION: LEFT WING HEIGHT: 6'1" WEIGHT: 215 LBS. SHOOTS: LEFT

BORN: NOVEMBER 23, 1992

BIRTHPLACE: STOCKHOLM, SWEDEN

TRANSACTIONS

Colorado's first selection (first round, second overall) in the 2011 NHL Entry Draft.

CAREER HIGHS

Goals/Game: 3 (3x), last: Oct. 18, 2018 at New Jersey Assists/Game: 3 (3x), last: March 1, 2019 at San Jose Points/Game: 5, Dec. 16, 2017 vs. Tampa Bay Point Streak: 9 games, Jan. 24–Feb. 8, 2014 Goal Streak: 5 games, Feb. 12-20, 2015 Assist Streak: 5 games (2x), last: Dec. 2-11, 2018 Shots/Game: 12, Jan. 9, 2019 at Calgary Ice Time/Game: 23:45, Nov. 25, 2015 vs. Ottawa Plus/Minus: +4 (2x), last: March 15, 2018 at St. Louis Consec. GP: 178 games, Oct. 8, 2013 – Nov. 12, 2015 Multi Point Games: 91 total – 2 pts (72), 3 pts (16),

4 pts (2), 5 pts (1) **Career Shootouts:** 5-17 (29.4%), 4 GDG

Career Penalty Shots: 1-2 (50%)

Career OT goals: 4. last: Oct. 17, 2016 at Pittsburgh

2018-19 SEASON

Set career highs in points (75), goals (34) and assists (41)...Became only the second left wing in Avalanche history to reach the 30-goal mark, joining Valent Kamensky (38) in 1995-96...Led the team and finished tied for second in the NHL with nine game-winning goals...Ranked first in the league with 20 third-period goals, a single-season Avalanche record...Finished second on the club in goals and was third in points, power-play tallies (10) and plus/minus rating (+17)... His 34 goals tied for eighth among NHL left wingers and its 75 points ranked 10th...Captained the Avalanche to its second straight playoff appearance, the first Colorado

AVALANCHE PLAYERS

team to make back-to-back trips to the postseason in 13 years...Won 52.0% of his faceoffs (361-of-694)... Participated in his first NHL All-Star Game on Jan. 26 in San Jose and finished tied for first on the Central Division with seven points (4g/3a) in the two contests... Set an Avalanche record for goals in the month of October with 10...Led the NHL with four game-winning goals in October, tying the Avalanche record for a single month...He and Mikko Rantanen set a club record for the highest plus/minus rating (+14) in the month of October, the highest by a Colorado player in any month since Rob Blake (+14) in March 2006...Picked up his 200th NHL assist on Oct. 13 vs. Calgary...Tallied his third career hat trick on Oct. 18 at New Jersey, the first hat trick by an Avalanche player on the road since Dec. 28, 2015 (Nathan MacKinnon at San Jose)...Is one of only six players since the Avalanche relocated to tally three career hat tricks, joining Joe Sakic (10), Peter Forsberg (7), Milan Hejduk (5), Kamensky (5) and Claude Lemieux (3)...Was named the NHL's First Star of the Week for Oct. 15-21...Won 10-of-11 faceoffs (90.9%) on Jan. 8 at Winnipeg, the best percentage by an Avs player (min 10 att) since John Mitchell won 92.3% (12/13) on March 11, 2017 vs. Ottawa...Set a single-game franchise record with 12 shots on Jan. 9 at Calgary...Ranked first on the club with 11 points (4g/7a) in February...Tallied his 400th career point with an assist on Feb. 18 against Vegas, joining Nikita Kucherov as the only members of the 2011 NHL Draft to reach 400 points...Missed nine games (March 9-27) due to an upper-body injury he suffered on March 7 at Dallas...Returned from injury and tallied five points (1g/4a) in his first three games back to help the Avs clinch a playoff spot. PLAYOFFS: Finished tied for third on the Avalanche in playoff scoring with eight points (3g/5a) in 12 games...Ranked second on the club in hits (35) and led Colorado in takeaways (11)...Scored his first career playoff overtime goal in Game 6 of the second-round series vs. San Jose (May 6)...He became the fifth different player in franchise history to score an OT goal in an elimination contest and the first since Joe Sakic in Game 5 of the 2004 Western Conference Semifinal at San Jose.

CAREER

2017-18: Captained the Avalanche to a 47-point turnaround, tied for the fourth highest in NHL history, and a berth in the Stanley Cup Playoffs...Finished second on the club in plus/minus rating (+16) and ranked third in goals (25), points (62) and power-play tallies (8)...Led the Avs in takeaways (54) and ranked second in hits (149)...Recorded the first two hat tricks of his career, the first Avs player to have two in one season since Milan Hejduk in 2006-07... Tallied his first career hat trick on Nov. 16 vs. Washington...His first goal that night came 17 seconds into the first period, the fastest goal to begin a game by an Avs player since Feb. 15, 2009 (0:16, Ian Laperriere at Detroit), while his second tally was the first penalty-shot goal of his career...Served a four-game suspension, Nov. 29 to Dec. 5, for cross checking on Nov. 25 vs. Calgary... Recorded a career-high five points, including his second

hat trick of the season, and picked up his 300th NHI point on Dec. 16 against Tampa Bay...Notched four of his five points in the third period that night, becoming only the second player in Avalanche history to record four points in a single period (Peter Forsberg had five in the third period on March 3, 1999 at Florida)... Landeskog's effort marked only the second time that an Avs player tallied five points or more while recording a point on every one of the team's goals (Alex Tanguay had two goals and three assists in a 5-5 tie versus the Canucks on March 3, 2004)...Landeskog was the first Colorado player to have two hat tricks in a span of 31 days or less since Joe Sakic in 1999-2000 (March 7-23)...Scored a pair of power-play goals 109 seconds apart in the second period on Dec. 31 vs. Islanders, the fastest two PPG by a Colorado player since Jan. 17, 2006 (Hejduk, 0:34 vs. Toronto)...Was a career-best +4 on March 2 vs. Minnesota and again on March 15 at St. Louis...Appeared in his 500th NHL game on March 26 at Vegas, becoming the first player from the 2011 draft class to reach 500 contests...Also became just the fifth draft pick in Avalanche history (since 1995-96) to play 500 contests with Colorado, joining Alex Tanguay (598), Matt Duchene (586), Paul Stastny (538) and John-Michael Liles (523)...Had three points (1g/2a)

and a career-high 10 hits in the playoff-clinching victory over St. Louis in the season finale on April 7 at Pepsi Center. PLAYOFFS: Led the Avalanche in points (7) and goals (4) during the playoffs...Scored a goal in four straight games, April 14-20, the first Avalanche player to post a four-game goal streak during the playoffs since 2001, when Joe Sakic scored in the last two games of the Western Conference Final and the first two dates of the Stanley Cup Final (May 18-29, 2001)...Set a playoff career high with three points (1g/2a) in Game 3 vs. Nashville on April 16...Netted the tying goal with 4:11 left in regulation in Colorado's Game 5 victory at Nashville on April 20. 2016-17: Finished tied for second on the Avalanche in goals (18) and led the team in power-play goals (5)...Led the Avs in takeaways (65)... Scored twice, including his fourth career overtime winner, on Oct. 17 at Pittsburgh...Missed 10 games due to a lower-body injury. Nov 17 to Dec. 8...Was placed on IR, Nov. 30 (retroactive to Nov. 15) and activated on Dec. 10...Appeared in his 400th NHL game on Feb. 14 at New Jersey. 2015-16: Finished second on the Avalanche with 53 points (20g/33a) in 75 games...Scored a goal in each of his first three games, his longest streak to open a season... Recorded his first career four-point game (2g/2a) on Oct. 10 vs. Dallas,

STATISTICS

						REGU	PLAYOFFS									
SEASON	TEAM	LEAGUE	GP	G	Α	PTS	PIM	+/-	PP	SH	GW	GP	G	Α	PTS	PIM
2008-09	Djurgarden U18	Swe-U18	8	5	7	12	41	-	-	-	-	2	0	0	0	0
	Djurgarden Jr.	Swe-Jr.	31	7	14	21	63	-	-	-	-	6	1	0	1	8
	Djurgarden	Sweden	3	0	1	1	2	-	-	-	-	-	-	-	-	-
2009-10	Kitchener	OHL	61	24	22	46	51	-	-	-	-	20	8	15	23	18
2010-11	Kitchener	OHL	53	36	30	66	61	-	-	-	-	7	6	4	10	4
	Sweden	WJC	1	- 1	1	2	0	-	-	-	-	-	-	-	-	-
2011-12	Colorado	NHL	82	22	30	52	51	+20	6	0	5	-	-	-	-	-
	Sweden	WC	8	1	4	5	6	-	-	-	-	-	-	-	-	-
2012-13	Djurgardens	Sweden	17	6	8	14	32	-	-	-	-	-	-	-	-	-
	Colorado	NHL	36	9	8	17	22	-4	0	3	1	-	-	-	-	-
	Sweden	WC	10	3	1	4	18	-	-	-	-	-	-	-	-	-
2013-14	Colorado	NHL	81	26	39	65	71	+21	5	0	4	7	3	1	4	8
	Sweden	Olympics	6	0	1	1	4	-	-	-	-	-	-	-	-	-
2014-15	Colorado	NHL	82	23	36	59	79	-2	8	0	2	-	-	-	-	-
2015-16	Colorado	NHL	75	20	33	53	69	-5	4	1	2	-	-	-	-	-
2016-17	Colorado	NHL	72	18	15	33	62	-25	5	1	2	-	-	-	-	-
	Sweden	W-Cup	4	1	0	1	2	-	-	-	-	-	-	-	-	-
	Sweden	WC	10	2	3	5	2	-	-	-	-	-	-	-	-	-
2017-18	Colorado	NHL	78	25	37	62	37	+16	8	0	1	6	4	3	7	8
2018-19	Colorado	NHL	73	34	41	75	51	+17	10	0	9	12	3	5	8	10
	Sweden	WC	5	2	5	7	0	-	-	-	-	-	-	-	-	-
NHL TOTA	LS	579	177	239	416	442	+38	46	5	26	25	10	9	19	26	

	GP	G	Α	PIS	PIM		GP	G	Α	PIS	PIM		GP	G	Α	PTS	PIM	
Anaheim	23	7	10	17	16	Edmonton	25	5	14	19	10	Pittsburgh	13	6	7	13	6	
Arizona	24	8	8	16	21	Florida	13	5	4	9	12	San Jose	25	3	12	15	12	
Boston	12	2	3	5	23	Los Angeles	25	8	10	18	10	St. Louis	34	3	15	18	28	
Buffalo	11	6	5	11	12	Minnesota	36	12	13	25	44	Tampa Bay	13	4	8	12	8	
Calgary	26	6	14	20	20	Montreal	12	2	6	8	10	Toronto	12	2	3	5	6	
Carolina	12	5	4	9	6	Nashville	29	11	4	15	28	Vancouver	25	8	7	15	14	
Chicago	33	11	14	25	16	New Jersey	12	3	5	8	4	Vegas	5	0	1	1	0	
Colorado	-	-	-	-	-	NY Islanders	13	6	4	10	16	Washington	13	5	9	14	8	
Columbus	17	8	3	11	21	NY Rangers	13	7	3	10	18	Winnipeg	29	8	12	20	27	
Dallas	29	13	14	27	15	Ottawa	13	4	10	14	7							
Detroit	19	6	11	17	6	Philadelphia	13	3	6	9	18							

the first Avalanche player to tally four points in a game since Paul Stastny on Dec. 16, 2013 vs. Dallas... Recorded his 200th NHL point on Oct. 27 at Florida... Served a two-game suspension, Nov. 14-17, for an "illegal check to the head" on Nov. 12 at Boston... Suspension snapped a streak of 178 consecutive games...Appeared in his 300th NHL game on his 23rd birthday, Nov. 23 at Winnipeg...Missed two games due to a back injury, Dec. 9-12...Scored his third career OT goal on Jan. 6 vs. St. Louis...Recorded two assists in the NHL Stadium Series outdoor game on Feb. 27 vs. Detroit at Coors Field...Served a three-game suspension from March 12-18 for cross checking on March 9 vs. Anaheim... Tallied his 100th NHL goal on April 1 vs. Washington. 2014-15: Shared the team scoring lead with 59 points (23g/36a) while appearing in all 82 games...Also led the club in shots (214), power-play goals (8-tied) and PP points (17)...Finished second on the Avs in goals (23), third in assists (36) and fourth in hits (169)...Was one of four NHL players with at least 59 points and 165 hits, joining Alex Ovechkin, Nick Foligno and Andrew Ladd...Set a career high with 79 penalty minutes, second on the club...Finished the season with 28 points (13g/15a) in his final 28 contests...Appeared in his 200th NHL game on Opening Night at Minnesota on Oct. 9...Had a careerhigh five-game goal streak from Feb. 12-20, the first Avalanche player to score in five straight games since Milan Hejduk from March 4-14, 2007. 2013-14: Set career highs and finished second on the Avalanche in points (65), goals (26) and assists (39-tied)...Spent his second season as team captain and helped lead the Avs to a record-tying 52 wins and the franchise's first division title since 2002-03...Led the club with a +21 plus/minus rating, the highest by an Avalanche player since Paul Stastny was +22 in 2007-08...Was the first Colorado player to score 25 or more goals with a plus/ minus of +20 or better since Alex Tanguay in 2003-04...Finished second on the team in hits (176)...Led the team in both even-strength points (55) and evenstrength goals (21-tied)...Ranked first on the squad in road scoring with 36 points (15g/21a) in 41 away games...Missed his only game of the season on Oct. 4 vs. Nashville (leg)...Had a career-high nine-game point streak from Jan. 24 to Feb. 8... Also had an eight-game point streak from Dec. 23 to Jan. 8, making him the first Avs player to have two point streaks of at least eight games in the same season since Andrew Brunette in 2006-07...Recorded his 100th NHL point on Jan. 6 vs. Calgary...Tied for the league lead with 10 points (5g/5a) in seven games during the month of February... Scored the tying goal with 4:57 remaining in regulation and potted the game-winner with 32.2 seconds left in overtime on April 1 at Columbus...Became the first player in Avalanche/Nordiques history to score the tying goal in the final five minutes of regulation and then win the game in overtime. PLAYOFFS: Appeared in all seven postseason games, tallying three goals and one assist...His three goals tied him for second on the club...Scored a goal in his Stanley Cup Playoff debut on April 17 vs. Minnesota (Game 1)...Scored twice in the Avalanche's Game 2 victory against the Wild on April

19...At 21 years, 147 days, he became the youngest Avalanche player to score two goals in a postseason game (Alex Tanguay was 21 years, 200 days when he scored twice in Game 7 of the 2001 Stanley Cup Final). 2012-13: Named captain of the Avalanche prior to the season on Sept. 4, becoming the youngest captain in NHL history at the time (19 years, 286 days)...Was 11 days younger than Sidney Crosby, who was named captain of the Pittsburgh Penguins at 19 years, 297 days on May 31, 2007...Became just the fourth captain in Avalanche history, joining Joe Sakic, Adam Foote and Milan Heiduk...Is the 11th captain in the history of the Avalanche/Nordigues franchise and only the third European-born, following Hejduk and Peter Stastny... Led Colorado with three short-handed goals, the most by an Avs player since 2006-07 (Brad Richardson 3)... Landeskog's three short-handed goals tied him for second in the NHL, just one behind Ilya Kovalchuk... Missed 11 games due to injury (head/leg) suffered on Jan. 26 at San Jose...Was placed on IR, Feb. 1 (retro to Jan. 26) and activated on Feb. 22... Tallied a shorthanded goal in back-to-back games, March 18-20, the first Avalanche player to score a SHG in consecutive games since Sakic did it from Feb 23-25, 2001... Appeared in his 100th NHL game on March 20 vs. Dallas...Sat out on March 23 at Dallas (torso). 2011-12: Won the Calder Memorial Trophy as the NHL's rookie of the year...Joined Chris Drury (1998-99) as the only players in Avalanche history to win the Calder Trophy and was the fourth player in franchise history to claim the award...Became the third Swedish-born player to win the Calder, following Peter Forsberg (1994-95 with Quebec) and Daniel Alfredsson (1995-96 with Ottawa)...Named to the NHL All-Rookie Team...Finished tied for first among rookies with 52 points (22g/30a) while appearing in all 82 games... Was awarded the rookie scoring title in a tie-breaker over Ryan Nugent-Hopkins (18g/34a) on the basis of more goals...Ranked second among league rookies in goals and was third in assists, making him the only player to finish among the top three rookies in all three categories...Led all first-year players in shots (270) and takeaways (58), while ranking second in plus/minus (+20), game-winning goals (5), power-play goals (6tied) and hits (219)... Was the second NHL rookie to ever surpass 20 goals and 200 hits in a season, joining Dion Phaneuf with Calgary in 2005-06...Led the Avalanche in games, goals, plus/minus, shots, hits and GWG (tied)...Was the only NHL rookie to lead his respective club in goals...Became the youngest player in franchise history to lead the team in goal scoring, surpassing the previous mark held by Owen Nolan, who was 20 years, 63 days in 1991-92...Landeskog's 270 shots were a franchise rookie record and the secondhighest total by a rookie left wing in NHL history (Alex Ovechkin 425 in 2005-06)...Became the first Swedishborn teenager in NHL history to reach either the 20-goal or 50-point milestone...Led all freshmen in road goals (16) and road points (29)...His 219 hits led all rookie forwards, as did his average ice time of 18:36...Made his NHL debut as an 18-year-old in the season opener on Oct. 8 vs. Detroit...Became the youngest Swedish-

born player in league history to score a goal when he potted his first career tally on Oct. 12 at Columbus... Represented the Avalanche at the 2012 NHL All-Star Weekend in Ottawa, participating in the All-Star Skills Competition...Was named the NHL's Rookie of the Month for February after leading all first-year players with 13 points (7g/6a) in 12 games...Set a franchise rookie record with nine shots on Feb. 4 vs. Vancouver and equaled that on Feb. 19 at Winnipeg...Compiled a six-game point streak (5g/5a) from Feb. 17-27, the longest streak by an Avalanche player in 2011-12... Recorded his first NHL fight on March 1 vs. Columbus (Jack Johnson)...Scored his first career overtime goal on March 12 vs. Anaheim, becoming the youngest Colorado/Quebec player to score an OT goal (19 years, 110 days). 2010-11: Captained the Kitchener Rangers (OHL) in 2010-11, becoming the first European captain in the 48-year history of the Rangers franchise...Was named captain at the age of 17 on Oct. 24, 2010, becoming the youngest player in 30 years to be named captain of the Rangers...Despite an ankle injury shortening his season to 53 games, Gabriel led Kitchener with 36 goals and finished third on the team with 66 points...Suffered the injury during the 2011 IIHF World Junior Championship...Shared the team lead with six goals and ranked second with 10 points in seven games during the OHL playoffs... Was rated by NHL Central Scouting as the No. 2 overall North American skater entering the 2011 Entry Draft...He was the top-ranked skater at the mid-term rankings. 2009-10: Named to the OHL All-Rookie Team after tallying 46 points (24g/22a) in 61 games with Kitchener...Ranked third among league rookies in both goals and points...Finished third on the club with 23 points (8g/15a) in 20 playoff games. 2008-09: Debuted in the Swedish Elite League at 16 years and 90 days. making him the youngest player in Djurgarden's history.

INTERNATIONAL

Has represented Sweden at the 2014 Olympics, the 2016 World Cup of Hockey, four IIHF World Championships (2012, 2013, 2017, 2019), the 2011 IIHF World Junior Championship and the 2009 IIHF U18 World Championship...Won a gold medal with Sweden at the 2017 IIHF World Championship in Germany/ France...Recorded five points (2g/3a) with a +7 plus/ minus rating in 10 games at the tournament...Helped his country to the silver medal at the 2014 Olympic Winter Games in Sochi, Russia as the youngest member of the Swedish Olympic Team (21 years old)...Helped Sweden capture the gold medal at the 2013 IHF World Championship in Stockholm and Helsinki...Served as an alternate captain for Team Sweden at the 2012 IIHF World Championship...Was also an alternate captain at the 2011 IIHF World Junior Championship in Buffalo, but only played one game before being sidelined with a high ankle sprain...Competed for Sweden at the 2009 IIHF World Under-18 Championship, finishing second on the team with four goals in six games...Was also selected to play in the 2009 Under-20 Four Nations Tournament in Finland...Wore the 'C' as captain for Sweden's under-16, under-17 and under-18 teams.

PERSONAL

Is married (Melissa)...His dad, Tony, was a defenseman in the Swedish Elite League for Hammarby (1977-85)... Nickname is "Landy"...Has a twin sister...Colorado's nominee for the King Clancy Memorial Trophy in each of the last six seasons (leadership and humanitarian contribution)...Serves as a group ambassador for "Friends," a global anti-bullying effort based in Stockholm, Sweden...Founded in 1997, "Friends" has worked to provide pre-schools, schools and sports clubs with resources to combat bullying...Landeskog purchases suites to Avalanche home games which are donated to different charities on behalf of "Friends"... Became the face of unique initiative when he participated in the You Can Play Project, which featured a video of Landeskog that the Colorado High School Activities Association used as the kickoff for a statewide effort that puts diversity and inclusion messaging in every locker room and student activity in Colorado...Participated in UCHealth's 2018 #HealthySwings Home Run Derby at Coors Field on May 11, 2018 to benefit Gold Crown. a nonprofit youth organization...Landeskog joined the NHL and Avalanche in hosting a sled hockey exhibition match between the Warrior Avs (composed of military veterans) and the 2015 National Champion Colorado Avalanche sled hockey team at Coors Field one day after the Stadium Series on Feb. 28, 2016...Earlier in that month, Gabe joined 15 Colorado Sled Hockey Team members, ages 5-16, for a practice at The Ice Ranch on Feb. 8, 2016...On Dec. 10, 2014, Gabe was the guest speaker at a children's naturalization ceremony at the U.S. Citizenship and Immigration Services in Centennial, Cololorado...He congratulated the kids on becoming U.S. citizens and spoke to them about working hard and believing in yourself no matter where you are from...During Thanksgiving Week in 2013, Landeskog helped serve Thanksgiving meals at the Denver Rescue Mission-The Crossing, while also joining the Avalanche in donating street hockey equipment to the shelter... Developed "#Landeskoging" T-shirts following the 2011-12 season in which proceeds of every shirt sold were donated to the Children's Hospital Colorado Foundation...Joined with CCM to raise money and donate equipment to the Foothills Hockey Association in Colorado...Participates in the Icebreakers charity hockey games in Sweden.

54 LINDHOLM

POSITION: DEFENSEMAN

HEIGHT: 5'11" WEIGHT: 191 LBS. SHOOTS: LEFT

BORN: NOVEMBER 29, 1994

BIRTHPLACE: SKELLEFTEA, SWEDEN

TRANSACTIONS

Colorado's fifth selection (fifth round, 144th overall) in the 2014 NHL Draft.

CAREER HIGHS

Goals/Game: None

Assists/Game: 1 (4x), last: March 4, 2018 vs. Nashville **Points/Game:** 1 (4x), last: March 4, 2018 vs. Nashville

Point Streak: None Goal Streak: None Assist Streak: None

Shots/Game: 2 (3x), last: Feb. 11, 2018 at Buffalo **Ice Time/Game:** 20:59, Oct. 28, 2017 vs. Chicago **Plus/Minus:** +3, Feb. 11, 2018 at Buffalo

Consec. Games: 20 games, Jan. 2 - Feb. 18, 2018
Multi Point Games: None

Career Shootouts: No attempts
Career Penalty Shots: No attempts

2018-19 SEASON

Spent the majority of the season with the American Hockey League's Colorado Eagles, notching eight points (1g/7a) in 57 games...His 57 appearances tied for fifth on the Eagles...Also skated in two contests with the Avalanche (0g/0a)...Was recalled by the Avs on Dec. 20 and skated in back-to-back games, Dec. 21 vs. Chicago and Dec. 22 at Arizona...Was reassigned after the Coyotes game...Was recalled twice more, Jan. 20 and Feb. 6, but did not see any action...Went on to skate in all four Calder Cup Playoff games for the Eagles, scoring one goal while leading the club in plus/minus rating (+4). **PLAYOFFS:** Joined the Avalanche after the Eagles were eliminated but did not dress during the NHL postseason.

CAREER

2017-18: Skated in 48 games for the Avalanche, tallying four points (0g/4a) with a +4 plus/minus rating...Finished tied for seventh on the club in plus/ minus rating (+4)...Totaled 99 hits, third among team defensemen, and his 2.06 hits-per-game average ranked sixth among all NHL rookies...Was recalled from San Antonio (AHL) on Oct. 6 after being reassigned to the Rampage just prior to the season on Oct. 3...Suffered a fractured jaw on Nov. 4 at Philadelphia, forcing him to miss nine games from Nov. 5-25...Was placed on Injured Reserve, Nov. 5 (retroactive to Nov. 4) and activated on Nov. 28... Recorded his first career NHL point with an assist on Jan. 25 at St. Louis...Left the Feb. 18th contest against Edmonton due to an upper-body injury, forcing him to miss five games from Feb. 20-28...Was placed on Injured Reserve, Feb. 20 (retroactive to Feb. 18) and activated on March 2...Had appeared in a career-high 20 straight games prior to the injury. PLAYOFFS: Did not dress during the postseason. **2016-17**: Joined the Avalanche in mid-March after spending most of his first season in North America with the San Antonio Rampage (AHL)...Appeared in 12 games for Colorado (0g/0a), averaging 14:45 of ice time per night...Played in 62 games for the Rampage, totaling 13 points (2g/11a)... Was recalled from San Antonio on March 13...Made his NHL debut on March 15 vs. Detroit, posting a +1 rating and three hits in 14:22 of ice time...Became the second Swedish-born defenseman to play a game for the Avalanche, joining Daniel Tjarngvist (2008-09)... Dressed in 10 consecutive games for the Avs before sitting out on April 4 vs. Chicago due to a lower-body injury...Was reassigned to San Antonio on April 9 and played in the Rampage's final three contests of the season. 2015-16: Spent the entire season with Skelleftea AlK in Sweden...Recorded four points (0g/4a) and led the team with 85 hits in 30 Swedish Hockey League contests...Also added 26 blocked shots and finished with a +3 plus/minus rating while averaging 16:02 of ice time...Sat out 13 games due to an ankle injury he suffered on Sept. 30 vs. Orebro...Returned to the lineup for the Nov. 19 matchup against Vaxjo... Missed six games from Jan. 23 to Feb. 4 and the final three regular season contests (March 3-8)...Registered one assist while playing in all 16 SHL playoff contests, which saw Skelleftea fall in the Finals to Frolunda...Had one assist in six Champions Hockey League games with Skelleftea, which lost in the guarterfinals to HC Davos of Switzerland...Signed a three-year, entry-level contract with Colorado on May 24. 2014-15: Played his first full season of professional hockey in Sweden, appearing in 35 games with Skelleftea AlK of the Swedish Hockey League and five games with the Malmo Redhawks of HockeyAllsvenskan...Recorded seven assists and had a +12 plus/minus rating during the regular season with Skelleftea...Added five points (1g/4a) in 15 playoff games, helping the Skelleftea to the SHL Final for the second consecutive year...Loaned to Malmo on Nov. 24 and recorded three points (1g/2a) in five games with Malmo...Rejoined Skelleftea for its Dec. 11 contest vs. Brynas IF and remained with the club for the rest

AVALANCHE PLAYERS

of the season...Scored two goals in 11 Champions Hockey League games for Skelleftea, which lost in the semifinals of the IIHF's inaugural European tournament. 2013-14: Helped his hometown club, Skelleftea, to the Swedish Hockey League championship...Split time during the season between Skelleftea's junior and professional clubs...Recorded six points (1g/5a) in 39 games with Skelleftea Jr., where he played in 122 total games in the SuperElit league from 2010 to 2014 and registered 20 points (3g/17a)...Appeared in seven regular-season games and 14 postseason contests with Skelleftea's pro team...Contributed three points (1g/2a) in the playoffs during the club's title run...Had an assist in a one-game loan with Pitea HC. 2012-13: Played in 37 games with Skelleftea Jr., where he was an alternate captain...Contributed one goal in five postseason contests...Saw action in two professional games with Skelleftea. 2011-12: Spent the majority of the season with Skelleftea Jr., where he had four points (1g/3a) in 43 regular-season games and one assist in three playoff contests...Played four regular-season games with Skelleftea's Under-18 team...Also made his professional debut with Skelleftea, appearing in one game. 2010-11: Recorded 24 points (9g/15a) in 36 games for Skelleftea's Under-18 team...Added two

assists in seven playoff games...Played three games with Skelleftea Jr. 2009-10: Played 14 games with Skelleftea's Under-18 team...Also appeared in three games for the Under-16 squad.

INTERNATIONAL

Represented Sweden at the 2016 IIHF World Championship held in Russia, appearing in three contests (0g/0a).

PERSONAL

Is just the second Swedish-born defenseman to play a game for the Avalanche, joining Daniel Tjarnqvist (2008-09)...Helped run a practice for the Avalanche's Pee Wee Team, Arvada Pee Wee AA, on Feb. 13, 2018 at the Apex Center in Arvada...On Oct. 31, 2017, Lindholm visited Thunder Ridge Middle School in Aurora as part of the Avalanche Future Goals program...As part of the NHL/NHLPA's Industry Growth Fund Grant Program, Anton helped students from Farrell B. Howell Elementary School learn street hockey for the Playworks Street Hockey Extravaganza (Dec. 2, 2016).

STATISTICS

						REGU	JLAR S	EASO	N				PL	AYOF	FS	
SEASON	TEAM	LEAGUE	GP	G	Α	PTS	PIM	+/-	PP	SH	GW	GP	G	Α	PTS	PIM
2011-12	Skelleftea U-18	Sweden U-18	4	0	0	0	2	-	-	-	-	2	0	0	0	2
	Skelleftea Jr.	Sweden Jr.	43	1	3	4	20	-	-	-	-	3	0	1	1	0
	Skelleftea	Sweden	1	0	0	0	0	-	-	-	-	-				
2012-13	Skelleftea Jr.	Sweden Jr.	37	1	9	10	24	-	-	-	-	5	1	0	1	2
	Skelleftea	Sweden	2	0	0	0	2	-	-	-	-	-	-	-	-	-
2013-14	-14 Skelleftea Jr. Sweden Jr. 39 1 5 6 34													-	-	-
	Pitea	ea Sweden-3 1 0 1 1 0												-	-	-
	Skelleftea	Sweden	7	0	0	0	4	-	-	-	-	14	1	2	3	4
2014-15	Skelleftea	Sweden	35	0	7	7	35	-	-	-	-	15	1	4	5	8
	Malmo	Sweden-2	5	- 1	2	3	2	-	-	-	-	-	-	-	-	-
2015-16	Skelleftea	Sweden	30	0	4	4	18	-	-	-	-	16	0	1	1	6
	Sweden	WC	3	0	0	0	0	-	-	-	-	-	-	-	-	-
2016-17	San Antonio	AHL	62	2	11	13	39	-	-	-	-	-	-	-	-	-
	Colorado	NHL	12	0	0	0	2	-8	0	0	0	-	-	-	-	-
2017-18	Colorado	NHL	48	0	4	4	14	+4	0	0	0	-	-	-	-	-
2018-19	Colorado	AHL	57	1	7	8	16	-	-	-	-	4	1	0	1	0
	Colorado	NHL	2	0	0	0	0	-1	0	0	0	-	-	-	-	-
NHL TOTA	HL TOTALS 62 0 4 4 16 -5 0 0 0													-	-	-

	GP	G	Α	PTS	PIM		GP	G	Α	PTS	PIM		GP	G	Α	PTS	PIM	
Anaheim	1	0	0	0	2	Edmonton	4	0	1	1	0	Pittsburgh	2	0	0	0	2	
Arizona	2	0	0	0	0	Florida	2	0	0	0	0	San Jose	2	0	0	0	2	
Boston	1	0	0	0	2	Los Angeles	1	0	0	0	0	St. Louis	5	0	1	1	0	
Buffalo	2	0	1	1	0	Minnesota	4	0	0	0	4	Tampa Bay	2	0	0	0	0	
Calgary	1	0	0	0	0	Montreal	2	0	0	0	0	Toronto	2	0	0	0	0	
Carolina	2	0	0	0	2	Nashville	2	0	1	- 1	0	Vancouver	1	0	0	0	0	
Chicago	4	0	0	0	0	New Jersey	2	0	0	0	2	Vegas	2	0	0	0	0	
Colorado	-	-	-	-	-	NY Islanders	-	-	-	-	-	Washington	2	0	0	0	0	
Columbus	2	0	0	0	0	NY Rangers	1	0	0	0	0	Winnipeg	4	0	0	0	0	
Dallas	4	0	0	0	0	Ottawa	-	-	-	-	-							
Detroit	2	0	0	0	0	Philadelphia	1	0	0	0	0							

29 NATHAN Mackinnon

POSITION: CENTER HEIGHT: 6'0" WEIGHT: 200 LBS. SHOOTS: RIGHT

BORN: SEPTEMBER 1, 1995

BIRTHPLACE: HALIFAX, NOVA SCOTIA

TRANSACTIONS

Colorado's first choice (first round, first overall) in the 2013 NHL Draft.

CAREER HIGHS

Goals/Game: 3 (2x), last: Dec. 28, 2015 at San Jose Assists/Game: 4, Nov. 16, 2017 vs. Washington Points/Game: 5 (2x), last: March 2, 2018 vs. Minnesota Point Streak: 14 games, Feb. 24 – March 22, 2018 Goal Streak: 6 games, Oct. 4-16, 2018 Assist Streak: 5 games (3x), last: Dec. 11-19, 2018

Shots/Game: 11, March 18, 2018 vs. Detroit lee Time/Game: 26:41, April 4, 2019 vs. Winnipeg Plus/Minus: +5, March 2, 2018 vs. Minnesota Consec. Games: 146, Oct. 2, 2013 - March 4, 2015 Mult. Pt. Games: 103 total – 2 pts (73), 3 pts (25),

4 pts (3), 5 pts (2) **Career Shootouts:** 11-25 (44.0%), 4 GDG

Career Penalty Shots: 0-2

Career OT goals: 6. last: March 5. 2019 vs. Detroit

2018-19 SEASON

Led the team and finished tied for seventh in league scoring with a career-high 99 points (419/58a) in 82 games...His 99 points were the most by an Avalanche player since Joe Sakic had 100 in 2006-07...Joined Peter Forsberg (1997-99) as the only players in Avalanche history to record back-to-back seasons of 90+ points...Became the first Colorado skater to lead the team in scoring for three straight seasons since Sakic from 2003-04 to 2006-07...Finished tied for sixth in the NHL with 41 goals, surpassing the 40-goal mark for the first time in his career...Was Colorado's first 40-goal scorer since Milan Hejduk (50) in 2002-

AVALANCHE PLAYERS

03...Joined Hejduk (twice) and Sakic (three times) as the only Avalanche players since the franchise relocated to reach 40 goals in a season...Was the first Avs player to score 30+ goals in back-to-back campaigns since Sakic (three straight) from 2003-07, and only the second Colorado player to score 35+ goals in backto-back years (Hejduk, 2002-04)...Led the NHL with a franchise-record 365 shots, breaking Sakic's previous record of 339 that had stood since the Avalanche's inaugural season of 1995-96...Was the first Colorado player to lead the league in shots... Has recorded at least one shot in 151 consecutive games, the secondlongest active streak behind Dougle Hamilton (247)... Finished fourth in the NHL in power-play points (37) and was sixth in PP assists (25)...His 37 man-advantage points were the most by a Colorado player since 2006-07 (Sakic, 43)...Led the team in points, goals, assists, shots, ice time (22:05) and plus/ minus (+20)...Was the only NHL forward to lead his respective team in average ice time and the first forward to lead the Avalanche in ice time since Sakic in 1998-99 (25:35)...Has 196 points (80g/116a) since the start of the 2017-18 campaign, third most of any player in that span behind Nikita Kucherov (228) and Connor McDavid (224)... Led the team in both home (52) and road (47) points... Served as captain of the Central Division for the 2019 NHL All-Star Game but did not play in the contest due to injury...Was the first Avalanche player to be named All-Star captain since Sakic in 2006-07 and the first to be selected to three straight All-Star Games since Rob Blake from 2002-04...Scored a goal in each of his first six games, Oct. 4-16, establishing a franchise record for the longest goal streak to begin a season... He eclipsed the previous mark of five straight games with a goal set by Mats Sundin to open the 1992-93 campaign with Quebec...Tallied points in each of his first nine games, Oct. 4-22, tying the Avalanche record for the longest point streak to start a season (John-Michael Liles, 2010-11, and Mikko Rantanen this year)...Scored 11 seconds into the first period on Oct. 13 vs. Calgary, the fastest goal to begin a game by an Avalanche player since Antti Laaksonen set the club record by scoring eight seconds (:08) into the first period on Feb. 10, 2006 at Columbus...Was named the NHL's Second Star for the month of November after sharing the league lead with 23 points (9g/14a) in 14 games...His 23 points equaled the Avalanche record for the month of November (Forsberg, 1995-96)... Registered his 200th NHL assist on Nov. 7 vs. Nashville and skated in his 400th NHL game on Nov. 30 vs. St. Louis...Tied Sakic's 1995-96 Avalanche record for the fewest team games (30) to reach 20 goals on Dec. 8 at Tampa Bay...Finished the 2018 calendar year with the third-most points (110) and fourth-most goals (47) of any NHL player...His 40th goal of the season on April 2 vs. Edmonton was also his 400th career point...Became the first player from the 2013 draft class to reach 400 points and at 23 years, 213 days, the second-youngest Colorado/Quebec player to reach 400 points behind Sakic (23 years, 135 days)...Logged a career-high 26:41 of ice time on April 4 vs. Winnipeg. PLAYOFFS: Finished second on the Avalanche with

13 points (6g/7a) in 12 playoff contests...Tied Mikko Rantanen for the team lead in goals, the most by a Colorado skater in the postseason since Joe Sakic had seven in 2004...Led the NHL with three game-winning goals during the 2019 Stanley Cup Playoffs...Ranked first on the club in shots (57)... Had an eight-game point streak from April 13-May 2, the longest by an Avalanche player in the postseason since Peter Forsberg (eight) in 2002...In fact, MacKinnon's streak equaled the third longest in Avalanche postseason history behind only Sakic's 10-game run in 1996 and Claude Lemieux's nine-game streak in 1997...The eight-game streak also tied Vladimir Tarasenko for the longest during the 2019 postseason...MacKinnon had a five-game assist streak from April 15-28, matching David Krejci for the league high...Tallied his second career playoff overtime goal in Game 2 of the first-round series at Calgary on April 13...Scored two power-play goals and had an assist in the first period of Game 3 vs. Calgary (April 15), tying franchise playoff records for points and PPG in a single period...Was the 13th Colorado/Quebec player to have three points in a postseason period, the first since Forsberg on April 17, 2004, and just the third to score two PPG in a period, as Forsberg and Mike Ricci both did it during the 1996 postseason... Has 29 points (11g/18a) in 25 career playoff games, the highest points-per-game average (1.16) among active players and the eighth highest all-time (min 20 games).

CAREER

2017-18: Named a finalist for the Hart Trophy and Ted Lindsay Award and was selected to the NHL Second All-

Star Team...Finished second in Hart voting to Taylor Hall (1.264-1.094) in what was the closest Hart Trophy race since 2012-13, when Alex Ovechkin edged Sidney Crosby, 1,090-1,058...Was also the runner-up for the Ted Lindsay Award... Was the first Avalanche player to be selected to a postseason NHL All-Star Team since Semyon Varlamov (second team) in 2013-14...Finished fifth in league scoring with 97 points (39g/58a) in 74 games, becoming the first Avalanche player to end a season among the NHL's top-five scorers since Joe Sakic (T-2nd) in 2003-04...Ranked second in the NHL in points-per-game (1.31), and tied for the league lead with 12 game-winning goals, matching the Avalanche record set by Sakic in 2000-01...Three of those winners were overtime goals, equaling a single-season franchise record...Tied for the league lead with nine multi-goal games, the most by a Colorado player since 2002-03 (Hejduk, nine)...Notched 13 three-point performances, second in the NHL, and the most by an Avalanche skater since 2002-03 (Forsberg, 14)... MacKinnon was the first Avalanche player with two fivepoint games in a season since Stastny in 2007-08, and he joined Mathew Barzal (three times) as the only NHL players with multiple five-point games in 2017-18... MacKinnon's 27 multi-point efforts were the most by a Colorado player since 2006-07 (Sakic, 28)...Among the league leaders, MacKinnon finished tied for ninth in goals, tied for 11th in assists, ranked eighth in shots and tied for 14th in power-play goals (12)... Was the first NHL player to record 12-plus game-winning goals and 12-plus power-play tallies in the same season since 2011-12 (Steven Stamkos)...He also joined Sakic in

STATISTICS

						REGL	JLAR S	SEASOI	N				PL	.AYOF	FFS	
SEASON	TEAM	LEAGUE	GP	G	Α	PTS	PIM	+/-	PP	SH	GW	GP	G	Α	PTS	PIM
2011-12	Halifax	QMJHL	58	31	47	78	45	-	-	-	-	17	13	15	28	12
2012-13	Halifax	QMJHL	44	32	43	75	45	-	-	-	-	17	11	22	33	12
	Canada	WJC	6	0	1	1	4	-	-	-	-	-	-	-	-	-
2013-14	Colorado	NHL	82	24	39	63	26	+20	8	0	5	7	2	8	10	4
	Canada	WC	8	- 1	3	4	8	-	-	-	-	-	-	-	-	-
2014-15	Colorado	NHL	64	14	24	38	34	-7	3	0	2	-	-	-	-	-
	Canada	WC	10	4	5	9	6	-	-	-	-	-	-	-	-	-
2015-16	Colorado	NHL	72	21	31	52	20	-4	7	0	6	-	-	-	-	-
2016-17	Colorado	NHL	82	16	37	53	16	-14	2	2	4	-	-	-	-	-
	North America	W-Cup	3	2	- 1	3	2	-	-	-	-	-	-	-	-	-
	Canada	WC	10	6	9	15	6	-	-	-	-	-	-	-	-	-
2017-18	Colorado	NHL	74	39	58	97	55	+11	12	0	12	6	3	3	6	4
2018-19	Colorado	NHL	82	41	58	99	34	+20	12	0	6	12	6	7	13	2
NHL TOTA	LS		456	155	247	402	185	+26	44	2	35	25	11	18	29	10

	GP	G	Α	PTS	PIM		GP	G	Α	PTS	PIM		GP	G	Α	PTS	PIM
Anaheim	15	7	7	14	4	Edmonton	14	2	11	13	8	Pittsburgh	12	2	8	10	6
Arizona	17	3	12	15	40	Florida	12	3	2	5	2	San Jose	16	10	7	17	2
Boston	12	3	5	8	2	Los Angeles	16	3	7	10	6	St. Louis	25	8	10	18	8
Buffalo	10	6	7	13	2	Minnesota	26	9	12	21	8	Tampa Bay	12	8	9	17	0
Calgary	16	8	9	17	10	Montreal	11	5	6	11	0	Toronto	12	4	5	9	4
Carolina	11	2	9	11	2	Nashville	24	8	13	21	6	Vancouver	17	6	10	16	12
Chicago	27	8	13	21	12	New Jersey	11	2	6	8	8	Vegas	6	1	3	4	7
Colorado	-	-	-	-	-	NY Islanders	12	6	6	12	0	Washington	11	5	8	13	6
Columbus	11	3	7	10	2	NY Rangers	12	5	7	12	6	Winnipeg	26	5	11	16	4
Dallas	27	9	18	27	6	Ottawa	12	5	8	13	0						
Detroit	12	7	6	13	7	Philadelphia	11	2	5	7	5						

2000-01 as the only Avalanche players to ever reach 12 in both categories...Was the NHL's leading scorer at home with 67 points (27g/40a) in 39 contests, tying the Avalanche record for home points set by Sakic in 2000-01...It was the most points by an NHL player in his own building since 2011-12 (Evgeni Malkin, 67)... Eight of MacKinnon's game winners came at Pepsi Center, a new Avalanche record for GWG at home...Participated in the 2018 NHL All-Star Game in Tampa on Jan. 28, the first Avalanche player to be selected to two straight All-Star Games since Sakic in 2003-04 and 2006-07... Was named one of the NHL Three Stars of the Week on four occasions throughout the year, the first Colorado player to earn four weekly honors in a season since the three stars began in 2006-07...Scored 15% of the Avalanche's goals and had a hand in 38%...Tied Nikita Zadorov for the team lead with three fighting majors... Was named the NHL's First Star of the Month in November, the first Avalanche player to be named First Star of the Month since Craig Anderson in October of 2009...Paced the league in points-per-game (1.67), points (20-tied), assists (15) and plus/minus (+11) in 12 November games, with his 15 assists the most by an Avs player in a single month since 2002-03 (Forsberg, three times)...Registered 20 points (6g/14a) in a 10game stretch from Oct. 28-Nov. 22, the first Avalanche player to record 20 points in a span of 10 team games since Sakic from March 20 to April 9, 2006... MacKinnon had another 20 point in 10-game stretch from Feb. 20-March 10 (8g/12a)...Posted four consecutive multi-point games from Oct. 28-Nov. 5, the first Avalanche player to accomplish that feat since Matt Duchene did it from Dec. 16-21, 2013...Recorded his first career five-point game (1g/4a) on Nov. 16 vs. Washington, the first five-point effort by an Avalanche player since Dec. 9, 2007 (Hejduk six, Stastny five vs. St. Louis)...His four assists were also a personal best and the most by a Colorado player since T.J. Galiardi on Feb. 2, 2010 vs. Columbus...Scored overtime goals on Nov. 19 at Detroit and Nov. 29 vs. Winnipeg, becoming the fourth Colorado skater to score two OT goals in one calendar month (Forsberg, David Jones, Tyson Barrie)... Scored a goal in five straight games, Jan. 6-20, the longest stretch by an Avalanche player since Gabriel Landeskog from Feb. 12-20, 2015 (also five)...Had 52 points at the halfway point of the season (through 41 team games), the most by an Avalanche player since Sakic had 56 in 2000-01...Left the Jan. 30th contest at Vancouver due to an upper-body injury, forcing him to miss eight games...Placed on IR, Feb. 13 (retroactive to Jan. 30) and activated on Feb. 18...Became the thirdyoungest Avalanche/Nordiques player (22 years, 172 days) to reach 100 career goals with an OT winner on Feb. 20 at Vancouver...Compiled a career-high 14game point streak from Feb. 24-March 22, the thirdlongest run by an NHL player in 2017-18 (Taylor Hall 19, Patrik Laine 15)...It was the longest streak by a member of the Avalanche since Stastny had points in 20 straight games in 2006-07...Recorded 30 points (14q/16a) in a 15-game stretch from Feb. 20-March 20...Picked up his second five-point game and was +5 on March 2 vs. Minnesota, the first Avs player to record

a +5 rating since Rob Blake on March 19, 2006 at San Jose...Had a career-high 11 shots on March 18 vs. Detroit, the most by a Colorado player since Ryan Smyth (11) on Oct. 16, 2007 vs. Calgary...Finished the month of March with 22 points (9g/13a) in 15 games, second on the team (Mikko Rantanen, 23)...Tallied his 300th NHL point on April 1 at Anaheim... Was named the NHL First Star of the Week for Jan. 15-21 and Feb. 26-March 4, was the Second Star of the Week for March 12-18 and the Third Star of the Week for Nov. 13-19. PLAYOFFS: Finished second on the team with six points (3g/3a) in six games during the 2018 Stanley Cup Playoffs...Led the Avs in shots (28) and ranked second in goals...Collected his first career playoff multi-goal game on April 16 vs. Nashville (Game 3). 2016-17: Led the Avalanche in points (53), assists (37), shots (251), game-winning goals (4) and short-handed tallies (2)... Was the only Colorado player to appear in all 82 games...Represented the Avalanche at the 2017 NHL All-Star Game in Los Angeles, his first career All-Star Game selection...Led the NHL with 61 shots in November, setting a new Avalanche record for shots in the month of November...He topped the previous mark of 57 set by Claude Lemieux in 1995 and equaled by Rob Blake in 2003...MacKinnon's 61 shots were the most by a Colorado player in any month since Joe Sakic (67) in March 2001...Recorded his 100th NHL assist on Nov. 11 vs. Winnipeg...Scored his first career shorthanded goal on Nov. 17 at Dallas...Tallied his first career regular-season overtime goal on Dec. 23 at Chicago and added his second on Jan. 6 vs. NY Islanders...Appeared in his 300th NHL game on April 9 at St. Louis. 2015-16: Ranked first on the Avalanche in shots (245) and shared the club lead in game-winning goals (6)...Finished third on the Avs in points (52) and goals (21) and was fourth in assists (31)...Attempted two penalty shots, Feb. 4 vs. Dallas and March 3 vs. Florida (both unsuccessful)...Joined Milan Hejduk (2003-04) as the only Avalanche players to attempt two penalty shots in one season...Scored two goals 0:13 apart on Nov. 14 at Montreal, the fastest two goals by an Avalanche player since Hejduk on Jan. 18, 2001 vs. Vancouver (0:13)...Tallied his second career hat trick, which included a pair of power-play goals, on Dec. 28 at San Jose...Scored two game-tying goals in the final minute of regulation, Jan. 6 and Jan. 22, both against St. Louis at Pepsi Center...Recorded a goal and an assist in the NHL Stadium Series outdoor game against the Red Wings at Coors Field on Feb. 27...Appeared in his 200th NHL game and attempted his first career penalty shot on Feb. 4 vs. Dallas...Missed the final 10 games of the season due to injury (knee). 2014-15: Missed the final 18 games of the season due to a fractured foot...Had played in 146 consecutive games (153 including playoffs) to begin his NHL career prior to the foot injury...Appeared in his 100th NHL game on Nov. 13 at NY Rangers...Recorded his first fighting major on Feb. 5 vs. Detroit (Jonathan Ericsson)... Tallied his first career hat trick on Feb. 22 vs. Tampa Bay, becoming the youngest Avalanche player to ever record a hat trick (19 years, 174 days)...Only one player in

franchise history registered a hat trick at a younger age, Joe Sakic, who scored three goals at 19 years, 107 days on Oct. 22, 1988 at NY Islanders and also 19 years, 140 days on Nov. 24, 1988 vs. Montreal... MacKinnon's three-goal game was the first by an Avalanche player since Matt Duchene did it on Nov. 4. 2011 at Dallas and the first on home ice since March 6, 2010 (Chris Stewart vs. St. Louis)...Picked up his 100th NHL point on Feb. 24 at Nashville. 2013-14: Won the Calder Memorial Trophy as the NHL's rookie of the year...MacKinnon, who was 18 years, 224 days on the final day of regular season, became the youngest player to ever win the Calder Trophy...The previous mark was held by Carolina's Jeff Skinner, who was 18 years, 329 days when he won it in 2010-11...MacKinnon received 130 of the 137 first-place votes for the award, with his 1,347 total votes far out-distancing Tampa Bay forwards Ondrei Palat (791) and Tyler Johnson (352)... Became the third player in Avalanche history to win the Calder Trophy, joining Chris Drury (1998-99) and Gabriel Landeskog (2011-12)...Was the fifth player in the 34-year history of the Avalanche/Nordiques franchise to capture rookie of the year honors, joining Peter Stastny (1980-81). Peter Forsberg (1994-95). Drury and Landeskog...Named to the NHL All-Rookie Team...Led all rookies in points (63), goals (24-tied), assists (39), power-play goals (8), game-winning goals (5-tied), shots (241) and games played (82-tied)... Became the first NHL player to lead all rookies in goals, assists and points since Evgeni Malkin in 2006-07... Was one of only two Avs to appear in every game (Patrick Bordeleau) and one of only three NHL rookies to dress in all 82 contests (Tyler Johnson, Tom Wilson)... Led the Avalanche in shots, ranked second in assists (tied), plus/minus (+20) and PPG, and finished fourth in goals and points... Was the first NHL rookie to surpass 60 points with a plus/minus rating of +20 or better since 1992-93 (Joe Juneau, Eric Lindros, Shawn McEachern)...Made his NHL debut at the age of 18 years, 31 days on Oct. 2 vs. Anaheim, becoming the youngest player in franchise history...He was over 200 days younger than the previous record holder. Owen Nolan, who was 18 years, 235 days when he debuted for Quebec on Oct. 4, 1990 at Hartford...Notched two assists in that debut to become the youngest player to record two or more points in a game since Jan. 8, 1944, when Ted Kennedy (18 years, 27 days) had four points (1g/3a) for the Maple Leafs in a 12-3 win over the Bruins in Toronto...Had an assist in each of his first three NHL games, becoming the fifth player in franchise history to accomplish that feat...Scored his first NHL goal on Oct. 12 at Washington, becoming the youngest player in franchise history to score a goal (18 years, 41 days)...Equaled a franchise rookie record with nine shots on Nov. 12 at Carolina...Had back-to-back twogoal games, Jan. 4-6, becoming the youngest player in NHL history to record multiple goals in two straight games (18 years, 127 days)...Broke the previous mark set by Dale Hawerchuk (18 years, 204 days) from Oct. 23-25, 1981 with the Winnipeg Jets...Recorded his first career multi-goal game on Jan. 4 vs. San Jose, becoming the youngest player in franchise history to

score two goals in a game (18 years, 125 days)...He broke the previous mark set by Ryan O'Reilly, who was 18 years, 272 days when he lit the lamp twice on Nov. 6, 2009 vs. Chicago...Led the team and all NHL rookies with nine goals in January, the second-most ever by an Avs rookie in a single month...Led all rookies and tied for the league lead with 10 points (5g/5a) in seven games during the month of February...Compiled a 13game point streak from Jan. 25 to March 6, the longest streak by an 18-year-old in NHL history...He topped Wayne Gretzky's record of 12 straight games with a point from Dec. 9, 1979 to Jan. 5, 1980...MacKinnon's streak was the second-longest by an NHL rookie over the past 20 seasons, trailing only Paul Stastny's record 20-game stretch in 2006-07...Hit the 50-point mark on March 4 at Chicago, becoming the fifth-youngest player in NHL history to reach 50 points (18 years, 184 days)...Only Bep Guidolin (18 years, 58 days), Ted Kennedy (18 years, 97 days), Sidney Crosby (18 years, 161 days) and Brian Bellows (18 years, 182 days) were younger. PLAYOFFS: Shared the team scoring lead during the playoffs with 10 points (2g/8a) in seven contests...MacKinnon's 10 points were the third-most by an 18-year-old in one playoff year, behind only Jaromir Jagr (13, 1991) and Ed Olczyk (11, 1985)... Despite playing just seven games, Nathan's eight postseason assists tied for the league lead among rookies...Collected three assists in his playoff debut on April 17 vs. Minnesota, becoming the first rookie to ever record three assists in his postseason debut...At 18 years, 228 days, he was the second-youngest player in NHL history to record three points in his playoff debut (Pierre Turgeon was 18 years, 222 days on April 6, 1988 at Boston)...Had a goal and three assists in Game 2 on April 19, becoming the third 18-year-old in NHL history to record a four-point game in the postseason (Pierre Turgeon, 1988 and Trevor Linden, 1989)...With that four-point effort, Nathan tied the NHL record for most points in the first two playoff games of a career with seven (Odie Cleghorn, Montreal 1918-19 and Barry Pederson, Boston 1981-82)...Was the fourth player in NHL history to record three or more points in each of his first two career postseason games (Newsy Lalonde 1917-18, Cleghorn 1918-19, Bobby Smith 1979-80)...Scored the overtime winner in Game 5 on April 26 at Pepsi Center, becoming the second-youngest player in Stanley Cup Playoff history to score an OT goal (18 years, 237 days)...Don Gallinger was 17 years, 339 days when he did it for Boston on March 21, 1943 against Montreal. 2012-13: Helped lead the Halifax Mooseheads to their first-ever Quebec Major Junior Hockey League championship and first-ever Memorial Cup title...Named MVP of the 2013 Memorial Cup after recording a tournament-high 13 points (7g/6a) in four games, which included a hat trick and five points in the final against Portland on May 26...During the 2012-13 regular season, MacKinnon collected 75 points (32g/43a) in 44 contests for Halifax, averaging 1.70 points-per-game...He finished tied for fourth on the Mooseheads in scoring and added a +40 plus/minus rating en route to being named to the QMJHL Second All-Star Team...Went on to tally 33 points (11g/22a) in

17 playoff games as the Mooseheads won the league championship...Nathan's 33 postseason points tied him for second in the QMJHL...Led Halifax in gamewinning goals during the regular season (7-tie) and playoffs (4). 2011-12: As a rookie with Halifax in 2011-12. MacKinnon led the Mooseheads in goals (31). assists (47) and points (78)...His 78 points finished second among QMJHL rookies...Led Halifax in playoff scoring as well, registering 28 points (13g/15a) in 17 postseason contests...Was selected first overall by the Baie-Comeau Drakkar in the 2011 QMJHL Draft before his rights were traded to Halifax. Other: Helped his bantam team in Cole Harbour win the Atlantic AAA Championship in 2008...He then went on to play for Shattuck-St. Mary's prep school in Minnesota from 2009-11 before joining Halifax.

INTERNATIONAL

Played for Canada at the 2014, 2015 and 2017 IIHF World Championship, the 2013 IIHF World Junior Championship, and also represented Team North America at the World Cup of Hockey in 2016...Led Team Canada with 15 points (6g/9a) in 10 games at the 2017 IIHF World Championship in Germany/France, helping the Canadians to a silver medal...MacKinnon's 15 points tied him for second among all tournament scorers...Helped Canada capture the gold medal at the 2015 IIHF World Championship in the Czech Republic... Recorded nine points (4g/5a) in 10 games at the tournament, which included a tally in the gold-medal game against Russia on May 17...Had three points (2g/1a) in three games for Team North America at the 2016 World Cup of Hockey.

PERSONAL

Was the first player to be selected first overall by the Avalanche since the franchise moved to Denver in 1995...Was the fourth player in franchise history to be drafted first overall, joining Mats Sundin in 1989, Owen Nolan in 1990 and Eric Lindros in 1991...Was only the third 17-year old to be taken first overall since 1988, joining Sidney Crosby in 2005 and Joe Thornton in 1997...Was the first Halifax Mooseheads player to ever be selected first overall...Born in Halifax, Nova Scotia, Nathan grew up in Cole Harbour, Nova Scotia, the same hometown as Crosby...Nathan and Sidney donated their shares from winning the 2015 IIHF World Championship to the youth hockey organization in Cole Harbour...Crosby and MacKinnon have appeared in Tim Horton's commercials together...Co-hosted a floor hockey clinic with 70 intellectually disabled athletes from Special Olympics Colorado as part of the Avalanche Street/Floor Hockey program and Hockey is for Everyone month on Feb. 20, 2017 at Pepsi Center... As part of the NHL/NHLPA's Industry Growth Fund Grant Program, Nathan joined 120 third to fifth graders for a Playworks Street Hockey clinic on Dec. 10, 2015 at High Tech Early College in Denver...Playworks is a non-profit aimed at improving the health and well-being of kids by increasing opportunities for physical activity...Hosted a practice for the Avalanche's Pee Wee Team during each of his first two NHL seasons...MacKinnon himself participated in the Quebec Pee Wee Tournament as a youth hockey player...Skated with 50 children battling cancer and their families as part of the Avalanche's Break The Ice program on Nov. 6, 2018.



O MAKAR

POSITION: DEFENSEMAN

HEIGHT: 5'11"
WEIGHT: 187 LBS.

SHOOTS: RIGHT

BORN: OCTOBER 30, 1998

BIRTHPLACE: CALGARY, ALBERTA

TRANSACTIONS

Colorado's first selection (first round, fourth overall) in the 2017 NHL Draft.

CAREER HIGHS

Goals/Game: --Assists/Game: --Points/Game: --Point Streak: --Goal Streak: --Shots/Game: --Lee Time/Game: --Plus/Minus: --Consec. Games: --Mult. Pt. Games: --Career Shootouts: --Career Penalty Shots: --Career OT goals: ---

2018-19 SEASON

Captured the Hobey Baker Award as a sophomore at the University of Massachusetts, becoming the first player in school history to win college hockey's top individual prize...Helped UMass reach its first-ever NCAA Frozen Four (lost to Minnesota Duluth in the championship game), achieve its first No. 1 ranking in school history, and capture the team's first-ever Hockey East regularseason championship...Was voted the Hockey East Player of the Year by unanimous selection and was named an AHCA First Team (East) All-American... Became the first player in school history to win league player of the year...Also received the Leonard Fowle

AVALANCHE PLAYERS

Award as New England Player of the Year...Led Hockey East and ranked first nationally among all NCAA defensemen with 49 points (16g/33a) in 41 games... Was the first defenseman in history to lead Hockey East in overall scoring and broke the UMass single-season school record for points by a defenseman (41) set by Thomas Poeck in 2003-04...Makar's 1.20 pointsper-game average ranked eighth among all NCAA skaters...Totaled 30 points (8g/22a) in 24 conference games (1.25 per contest), first among blueliners and second overall in the league...Makar, the Minutemen's alternate captain, was recognized as Hockey East Defensive Player of the Week three times, Player of the Week three times and was the Hockey East Player of the Month in October...Was named the Most Outstanding Player of the NCAA Northeast Regional. PLAYOFFS: Seventy two hours after winning the Hobey Baker Award and 48 hours after playing in the NCAA championship game, Makar scored his first NHL goal on his first shot in the opening period of Colorado's Game 3 victory against Calgary on April 15...He became the first defenseman in history to score his first career goal while making his NHL debut in the Stanley Cup Playoffs...Overall, he was the seventh player in history to make his League debut in the playoffs and score, and the first Colorado/Quebec skater to do so...Despite playing just 10 games, Makar ended up leading all NHL rookie defensemen with six points (1g/5a) during the Stanley Cup Playoffs...His six points tied the franchise rookie record for a blueliner set by Quebec's Jeff Brown in 1987...Only two rookie skaters had more points during the 2019 postseason, Carolina left wing Warren Foegele (9) and Dallas left wing Roope Hintz (8)...Finished the playoffs with a +3 plus/minus rating, tied for fifth on the team, and his six points ranked second among Avalanche rearguards.

CAREER

2017-18: Named a Hockey East Third Team All-Star and was selected to the Hockey East All-Rookie Team as a freshman at the University of Massachusetts...Tallied 21 points (5g/16a) in 34 games, finishing second on the Minutemen in assists and fifth in scoring... His 21 points placed him fourth among Hockey East rookie defensemen...Ranked second on the team in shots (112) and plus/minus rating (+9)...Helped Team Canada win the gold medal at the 2018 IIHF World Junior Championship in Buffalo...Was named to the tournament's all-star team after recording eight points (3g/5a) in seven games, tops among Canadian defensemen and tied for first among all blueliners. 2016-17: Named the Canadian Junior Hockey League's Most Valuable Player, Alberta Junior Hockey League Most Valuable Player and the AJHL's Most Outstanding Defenseman...Led all AJHL defensemen in scoring with 75 points (24q/51a) in 54 games...That point total ranked sixth in the league and his 1.47 points-per-game average tied him for fourth...Added 18 points (5g/13a) in 13 playoff contests to help the Brooks Bandits to their second consecutive AJHL championship, earning playoff MVP honors...His 18 playoff points led all league blueliners...Registered eight points (3g/5a) in five games to help Brooks capture the 2017 Western

Canada Cup and received CJHL top defenseman honors...Received the Roland Mercier Trophy as MVP of the Royal Bank Cup (Canadian Junior A championship series), becoming the first player in the nearly 50-year history of the award to earn it in back-to-back seasons. 2015-16: Named the AJHL Rookie of the Year after totaling 55 points (10g/45a) in 54 games during his first full season for Brooks...His 45 assists were tied for first among league defensemen and ninth among all skaters...Added 14 points (3g/11a) in 13 postseason games...Earned the Roland Mercier Trophy as MVP of the Royal Bank Cup. 2014-15: Began the season with the Calgary Flames Midget AAA team of the Alberta Midget Hockey League, where he tallied 23 points (7g/16a) in 34 contests...Joined the Brooks Bandits and recorded five points (1g/4a) in three regular-season contests before adding seven points (1g/6a) in 20 postseason contests. Other: Is the highest-ever draft pick from the Alberta Junior Hockey League, surpassing Joe Colborne (Camrose Kodiaks), who was selected by the Boston Bruins with the 16th overall pick in 2008... Was the top-rated North American defenseman in NHL Central Scouting's final rankings for the 2017 draft... Was the ninth-best skater overall on that list...Selected by the Medicine Hat Tigers in the eighth round of the 2013 WHI Bantam Draft.

INTERNATIONAL

Helped Canada win the gold medal at the 2018 IIHF World Junior Championship in Buffalo...Was named to the tournament's all-star team after recording eight points (3g/5a) in seven games, tops among Canadian defensemen and tied for first among all blueliners... Served as captain of Team Canada West at the 2016 World Junior A Challenge, totaling eight points (4g/4a) in four games, including a single-game record five points by a defenseman.

PERSONAL

Resides in Calgary during the offseason.

STATISTICS

						REGU	JLAR S	EASO	N				PL	AYOR	FS	
SEASON	TEAM	LEAGUE	GP	G	Α	PTS	PIM	+/-	PP	SH	GW	GP	G	Α	PTS	PIM
2014-15	Flames Midget	taaa amhl	34	7	16	23	14	-	-	-	-	2	0	0	0	0
	Brooks	AJHL	3	1	4	5	4	-	-	-	-	20	- 1	6	7	4
2015-16	Brooks	AJHL	54	10	45	55	28	-	-	-	-	13	3	11	14	0
2016-17	Brooks	AJHL	54	24	51	75	18	-	-	-	-	13	5	13	18	4
2017-18	UMass	Hockey East	34	5	16	21	20	-	-	-	-	-	-	-	-	-
	Canada	WJC	7	3	5	8	0	-	-	-	-	-	-	-	-	-
2018-19	UMass	Hockey East	41	16	33	49	31	-	-	-	-	-	-	-	-	-
	Colorado	NHL	-	-	-	-	-	-	-	-	-	10	1	5	6	0
NHL TOTA	LS		-	-	-	-	-	-	-	-	-	10	1	5	6	0

	GP	G	Α	PTS	PIM		GP	G	Α	PTS	PIM		GP	G	Α	PTS	PIM	
Anaheim	-	-	-	-	-	Edmonton	-	-	-	-	-	Pittsburgh	-	-	-	-	-	
Arizona	-	-	-	-	-	Florida	-	-	-	-	-	San Jose	-	-	-	-	-	
Boston	-	-	-	-	-	Los Angeles	-	-	-	-	-	St. Louis	-	-	-	-	-	
Buffalo	-	-	-	-	-	Minnesota	-	-	-	-	-	Tampa Bay	-	-	-	-	-	
Calgary	-	-	-	-	-	Montreal	-	-	-	-	-	Toronto	-	-	-	-	-	
Carolina	-	-	-	-	-	Nashville	-	-	-	-	-	Vancouver	-	-	-	-	-	
Chicago	-	-	-	-	-	New Jersev	-	-	-	-	-	Vegas	-	-	-	-	-	
Colorado	-	-	-	-	-	NY Islanders	-	-	-	-	-	Washington	-	-	-	-	-	
Columbus	-	-	-	-	-	NY Rangers	-	-	-	-	-	Winnipeg	-	-	-	-	-	
Dallas	-	-	-	-	-	Ottawa	-	-	-	-	-	1.3						
Detroit	-	-	-	-	-	Philadelphia	_	-	-	-	-							

VALERI **NICHUSHKIN**

POSITION: RIGHT WING HEIGHT: 6'4"

WEIGHT: 210 LBS. SHOOTS: LEFT

BORN: MARCH 4, 1995

BIRTHPLACE: CHELYABINSK, RUSSIA

TRANSACTIONS

Dallas' first selection (first round, 10th overall) in the 2013 NHL Draft...Signed by Colorado as a free agent, Aug. 19, 2019.

CAREER HIGHS

Goals/Game: 2 (2x), last: Jan. 3, 2016 at NY Islanders Assists/Game: 3. Dec. 7, 2013 vs. Philadelphia Points/Game: 4, Dec. 7, 2013 vs. Philadelphia Point Streak: 3 games (5x), last Feb. 23-27, 2016 Goal Streak: 2 games, Feb. 5-8, 2014

Assist Streak: 3 games (2x), last: Nov. 28-Dec. 3, 2015 Shots/Game: 7, Feb. 27, 2016 vs. NY Rangers Ice Time/Game: 19:50, Oct. 3, 2013 vs. Florida

Plus/Minus: +4, Nov. 14, 2013 at Calgary Consec. GP: 42 games (2x), last: Jan. 3-April 9, 2016 Mult. Pt. Games: 8 total - 2 pts (5), 3 pts (2), 4 pts (1)

Career Shootouts: 0-1 (0.0%) Career Penalty Shots: 1-3 (33.3%)

2018-19 SEASON

Returned to the Dallas Stars for his fourth season with the club after spending the previous two years in Russia...Tallied 10 points (0g/10a) in 57 games played...Skated in his 200th career NHL game on Jan. 8 at St. Louis. **PLAYOFFS:** Appeared in one postseason contest. Game 3 of the first round series vs. Nashville on April 15.

CAREER

2017-18: Recorded 27 points (16g/11a) in 50 regularseason games with CSKA Moscow (KHL)...Led the team in games played...Ranked third on the squad in goals and fifth in points...Tied for first in the KHL

AVALANCHE PLAYERS

in shorthanded goals (3) and overtime goals (2), and ranked second in game-winning tallies (7)...Recorded nine points (3g/6a) in 19 postseason contests, helping CSKA reach the Gagarin Cup Final. 2016-17: Registered 24 points (11g/13a) in 36 regular-season games with CSKA Moscow (KHL)...Ranked eighth in the KHL with a team-high +25 plus/minus rating... Added five points (1g/4a) in nine postseason contests. 2015-16: Notched 29 points (9g/20a) in 79 regularseason contests with Dallas, matching career highs in assists and games played. PLAYOFFS: Dressed in 10 postseason contests with the Stars, notching one assist, 2014-15: Missed 59 games from Nov. 8-March 27 after having hip surgery...Returned to the lineup on April 3 vs. St. Louis...Also missed seven games earlier in the year due to injury from Oct. 14-28...Appeared in five games with the Texas Stars of the American Hockey League (0g/4a). 2013-14: Registered 34 points (14g/20a) in 79 games during his first NHL campaign... Finished the season tied for eighth among league rookies in points and tied for ninth in goals...Posted a +20 plus/minus rating, second on the team and tied for fifth among NHL rookies...Was an even-or-plus skater in 62 of his 79 tilts...Made his NHL debut on Oct. 3 vs. Florida, becoming the youngest player in Dallas Stars history and the fifth-youngest in franchise history (18 years, 276 days)...Scored his first NHL goal on Nov. 3 at Ottawa...Registered a career-high +4 rating and posted two assists (0g/2a) for the first multi-point game on Nov. 14 at Calgary... Earned a career-high four points (1g/3a) on Dec. 7 vs. Philadelphia. PLAYOFFS: Made his Stanley Cup Playoff debut, recording two points (1g/1a) in six contests...Recorded an assist in his first career playoff contest in Game 1 of the Western Conference First Round at Anaheim on April 16...Scored his first career postseason goal in Game 3 vs. Anaheim on April 21. 2012-13: Won the Aleksei Cherepanov Award as the top rookie in the Kontinental Hockey League (KHL) with Traktor Chelyabinsk.

INTERNATIONAL

Won a bronze medal with Team Russia at the 2017 IHF World Championship, recording three assists (0g/3a) in six games...Represented his country at the 2014 Winter Olympic Games in Sochi, Russia, scoring one goal (1g/0a) in five contests...He was the youngest player to compete for Team Russia at the Olympics...Won a bronze medal with his country at the 2013 IHF World Junior Championship in Ufa, Russia...Also competed for his nation at the 2013 IHF U18 World Championship in Sochi, finishing tied for fourth on the team with seven points (4g/3a) in six games...Skated for Team Russia at the 2012 IIHF U18 World Championship in the Czech Republic, posting two goals (2g/0) in six contests... Competed at the 2011 World Junior A Challenge, the 2012 World Under-17 Hockey Challenge.

PERSONAL

Resides in Russia with his wife, Svetlana...Last name is pronounced nih-CHOOSH-kihn.

STATISTICS

						REGU	ILAR S	SEASO	N				PL	AYOF	FS	
SEASON	TEAM	LEAGUE	GP	G	Α	PTS	PIM	+/-	PP	SH	GW	GP	G	Α	PTS	PIM
2012-13	Chelyabinsk	KHL	18	4	2	6	0	6	-	-	-	25	6	3	9	0
	C. Chelyabinsk	VHL	15	8	2	10	4	-	-	-	-	-	-	-	-	-
	B.M. Chelyabinsk	MHL	9	4	4	8	0	-	-	-	-	-	-	-	-	-
	Russia	WJC	6	1	1	2	25	-	-	-	-	-	-	-	-	-
2013-14	Dallas	NHL	79	14	20	34	8	+20	2	0	2	6	1	1	2	2
	Russia	Olympics	5	1	0	1	0	-	-	-	-	-	-	-	-	-
2014-15	Dallas	NHL	8	0	1	1	2	-5	0	0	0	-	-	-	-	-
	Texas	AHL	5	0	4	4	12	-6	-	-	-	-	-	-	-	-
2015-16	Dallas	NHL	79	9	20	29	12	+2	1	0	1	10	0	1	1	2
2016-17	CSKA Moscow	KHL	36	11	13	24	9	-	-	-	-	9	1	4	5	4
	Russia	WC	6	0	3	3	0	-	-	-	-	-	-	-	-	
2017-18	CSKA Moscow	KHL	50	16	11	27	14	-	-	-	-	19	3	6	9	12
2018-19	Dallas	NHL	57	0	10	10	0	-4	0	0	0	1	0	0	0	0
NHL TOTA	LS		223	23	51	74	22	+13	3	0	3	17	1	2	3	4

	GP	G	Α	PTS	PIM		GP	G	Α	PTS	PIM		GP	G	Α	PTS	PIM	
Anaheim	10	0	2	2	0	Edmonton	8	0	0	0	0	Pittsburgh	6	0	2	2	0	
Arizona	6	1	0	1	0	Florida	6	0	0	0	2	San Jose	8	1	2	3	0	
Boston	6	0	2	2	0	Los Angeles	8	1	2	3	0	St. Louis	14	0	2	2	0	
Buffalo	5	1	1	2	0	Minnesota	10	0	2	2	2	Tampa Bay	5	0	1	1	2	
Calgary	9	0	4	4	4	Montreal	6	1	1	2	2	Toronto	6	2	2	4	0	
Carolina	5	1	4	5	0	Nashville	17	1	4	5	4	Vancouver	8	3	2	5	0	
Chicago	12	1	1	2	0	New Jersey	4	1	3	4	0	Vegas	2	0	0	0	0	
Colorado	11	0	2	2	0	NY Islanders	6	3	0	3	0	Washington	6	0	2	2	0	
Columbus	6	0	1	1	0	NY Rangers	6	1	0	1	0	Winnipeg	11	2	4	6	6	
Dallas	-	-	-	-	-	Ottawa	6	1	1	2	0							
Detroit	5	1	1	2	0	Philadelphia	5	1	3	4	0							

MATT NIETO

POSITION: LEFT WING HEIGHT: 5'11" WEIGHT: 185 LBS. SHOOTS: LEFT

BORN: NOVEMBER 5, 1992 BIRTHPLACE: LONG BEACH, CALIFORNIA

TRANSACTIONS

San Jose's first pick (second round, 47th overall) in the 2011 NHL Entry Draft...Claimed by Colorado on waivers, Jan. 5, 2017.

CAREER HIGHS

Goals/Game: 3, Oct. 24, 2017 vs. Dallas Assists/Game: 2 (7x), last: Feb. 20, 2019 vs. Winnipeg Points/Game: 3 (4x), last: Dec. 9, 2017 at Florida Point Streak: 4 games, March 8-14, 2014 Goal Streak: 3 games, Feb. 28 — March 4, 2018 Assist Streak: 3 games, Jan. 4-7, 2014

Shots/Game: 7 (2x), last: Jan. 25, 2017 vs. Vancouver **Ice Time/Game:** 21:27, Jan. 31, 2015 vs. Chicago **Plus/Minus:** +4, Oct. 24, 2017 vs. Dallas

Consec. GP: 66 games, Dec. 30, 2014 – Nov. 21, 2015 Mult. Pt. Games: 17 total – 2 pts (13), 3 pts (4)

Career Shootouts: 0-1 (0.0%) Career Penalty Shots: 0-3 (0.0%)

2018-19 SEASON

Led all Avalanche forwards in average shorthanded time-on-ice (2:38)...Had 23 points, including a careerhigh 19 assists...Missed two straight games and three of five contests from Nov. 9-18 due to a lowerbody injury...Scored his fourth career shorthanded goal on Dec. 4 at Pittsburgh...Attempted his third career penalty shot on Jan. 21 vs. Nashville (no goal vs. Pekka Rinne)...Shared the team lead with seven assists during the month of February...Missed 15 games (Feb. 23–March 24) due to a lower-body injury he suffered on Feb. 22 at Chicago...Appeared in his 400th NHL game on April 2 vs. Edmonton. PLAYOFFS: Recorded seven points (4q/3a) with a +6 plus/minus

AVALANCHE PLAYERS

rating in 12 playoff games...Led all NHL players with two shorthanded goals, tying the franchise record for a single postseason...Shared the team lead in plus/ minus rating, finished tied for third on the club in goals and ranked sixth in points...Both shorthanded tallies came in the first-round series against Calgary. equaling the franchise mark for a single series...Netted shorthanded goals in back-to-back games, April 13-15, joining Andre Savard (1984 DSF vs. Buffalo) as the only players in Quebec/Colorado playoff history to accomplish that feat...Nieto was the first NHL player to score a SHG in back-to-back contests since Max Talbot with Philadelphia in Game 2 & 3 of the 2012 CQF vs. Pittsburgh...Scored his first playoff shorthanded goal on April 13 at Calgary (Game 2), the first SHG by an Avalanche player in the postseason since Paul Stastny on April 28, 2014 at Minnesota.

CAREER

2017-18: Set a career high with 15 goals, topping his previous best of 10 established in 2013-14 and 2014-15 with San Jose...Finished sixth on the team in goals...His 26 points fell one short of his personal best set in 2014-15...Finished tied for fourth on the club with a +6 plus/ minus rating...Ranked third among Colorado forwards in average shorthanded time-on-ice (2:17), helping the Avalanche's penalty kill finish fourth overall in the NHL and first at home...Set a career high with 74 games played...Tallied his first career hat trick on Oct. 24 vs. Dallas...Nieto's three points that night tied his personal best and he was a career-high +4...Missed two games (illness), Nov. 4-5... Attempted his second career penalty shot on Nov. 10 vs. Ottawa in Sweden (unsuccessful)...Tied his career high with three points (1g/2a) on Dec. 9 at Florida, his second three-point effort of the season and fourth of his career...Scored a goal in his 300th NHL game on Jan. 15 vs. Anaheim...Did not dress on Jan. 30 at Vancouver (lower body injury)... Recorded his 100th NHL point on Feb. 28 vs. Calgary... Had a three-game goal streak, Feb. 28-March 4. longest of his NHL career. PLAYOFFS: Recorded three points (0g/3a) in six playoff games for the Avalanche... His three assists tied him for third on the Avs...Led all Colorado forwards in shorthanded time-on-ice (2:32). 2016-17: Appeared in 43 of Colorado's 44 games after being claimed on waivers from San Jose on Jan. 5. tallying 11 points (7g/4a)...Had spent his entire career with San Jose prior to joining the Avs, appearing in 221 games (28g/42a)...Made his Avalanche debut on Jan. 6 vs. NY Islanders, recording four shots while also attempting his first career penalty shot (unsuccessful)... Did not dress on March 15 vs. Detroit due to a knee injury. 2015-16: Saw action in 67 games for the Sharks (8g/9a)...Scored his first career short-handed goal on Oct. 31 at Dallas, and added his second on Jan. 9 vs. Toronto...Played in his 200th NHL game on March 7 at Calgary...Missed the final 12 games of the season due to injury, PLAYOFFS: Appeared in 16 of San Jose's 24 playoff contests, including five of the six Stanley Cup Final games against the Penguins...Finished with one goal and two assists during the postseason...Scored in the series-cliniching Game 5 of the opening round

against the Kings in Los Angeles on April 22, 2014-**15:** Set a career high with 27 points (10g/17a) in 72 games for San Jose. 2013-14: Recorded 24 points (10g/14a) in 66 games as a rookie with the Sharks... Registered three points, including his first NHL goal and first two NHL assists, in his third career game on Oct. 8 vs. NY Rangers...Dressed in two contests for Worcester (AHL). PLAYOFFS: Appeared in all seven playoff games for the Sharks and tied Tomas Hertl for fourth on the club in scoring with five points (2g/3a)... Had an assist in his first career playoff game on April 17 vs. Los Angeles and went on to collect points in each of his first four postseason outings (2g/3a)...Scored his first career playoff goal in Game 3 at Los Angeles on April 22. 2012-13: Led Boston University in goals (18) and finished second in points (37) while appearing in 39 games as a junior...At the completion of BU's season, Nieto joined the Worcester Sharks (AHL) and recorded six points (2g/4a) in 11 games. 2011-12: Finished second on the Boston University Terriers with 42 points (16g/26a) in 37 games as a sophomore. 2010-11: Recorded 23 points (10g/13a) in 39 games as a freshman at Boston University. Other: Prior to enrolling at BU. Nieto was a member of the United States National Team Development Program.

INTERNATIONAL

Helped the United States win back-to-back gold medals at the 2009 and 2010 IIIIF World Under-18 Championships...Had four points (1g/3a) in seven games at the 2010 event in Belarus and finished tied for third on Team USA with four goals (4g/0a) in seven games at the 2009 tournament in Fargo-Moorhead.


PERSONAL

He and his wife. Carley, reside in California...Is the fourth California-born player to dress in a game for the Avalanche, joining Scott Parker, Ray Macias and Rocco Grimaldi...Is the first player in franchise history to wear jersey No. 83...Was the first California-born player selected by San Jose in the NHL Draft and was also the first Shark to wear No. 83...Played his youth hockey in Los Angeles for the Junior Kings...Volunteered his time at a telethon to benefit Hurricane Harvey victims on Aug. 29, 2017 in Denver...Participated in floor hockey games with athletes from Denver Prep League as part of the Avalanche's Industry Growth Fund Floor Hockey program and Hockey is for Everyone month on Feb. 24, 2017 at McAuliffe International School in Denver... Served dinner at the Denver Rescue Mission on Nov. 6. 2018...Purchases tickets to every Avalanche home game for charity.

STATISTICS

						REGU	JLAR S	EASO	N				PL	AYOR	FS	
SEASON	TEAM	LEAGUE	GP	G	Α	PTS	PIM	+/-	PP	SH	GW	GP	G	Α	PTS	PIM
2008-09	U.S. NTDP U-18	NAHL	38	11	24	35	14	-	-	-	-	-	-	-	-	-
2009-10	U.S. NTDP U-18	USHL	21	14	14	28	19	-	-	-	-	-	-	-	-	-
	U.S. NTDP U-17	USHL	3	1	0	1	0	-	-	-	-	-	-	-	-	-
2010-11	Boston Univ.	H-East	39	10	13	23	16	-	-	-	-	-	-	-	-	-
2011-12	Boston Univ.	H-East	37	16	26	42	26	-	-	-	-	-	-	-	-	-
2012-13	Boston Univ.	H-East	39	18	19	37	24	-	-	-	-	-	-	-	-	-
	Worcester	AHL	11	2	4	6	0	-	-	-	-	-	-	-	-	-
2013-14	San Jose	NHL	66	10	14	24	16	-4	1	0	2	7	2	3	5	0
	Worcester	AHL	2	2	3	5	0	-	-	-	-	-	-	-	-	-
2014-15	San Jose	NHL	72	10	17	27	20	-12	1	0	1	-	-	-	-	-
2015-16	San Jose	NHL	67	8	9	17	10	-8	0	2	1	16	1	2	3	8
2016-17	San Jose	NHL	16	0	2	2	4	-3	0	0	0	-	-	-	-	-
	Colorado	NHL	43	7	4	11	4	-9	0	0	1	-	-	-	-	-
2017-18	Colorado	NHL	74	15	11	26	14	+6	0	- 1	1	6	0	3	3	2
2018-19	Colorado	NHL	64	4	19	23	8	+2	0	1	1	12	4	3	7	2
NHL TOTA	LS		402	54	76	130	76	-28	2	4	7	41	7	11	18	12

	GP	G	Α	PTS	PIM		GP	G	Α	PTS	PIM		GP	G	Α	PTS	PIM
Anaheim	19	2	3	5	8	Edmonton	17	1	3	4	4	Pittsburgh	12	2	2	4	4
Arizona	19	2	7	9	4	Florida	9	3	3	6	0	San Jose	7	1	3	4	0
Boston	8	0	0	0	2	Los Angeles	19	1	2	3	4	St. Louis	18	2	2	4	2
Buffalo	10	1	3	4	0	Minnesota	15	2	2	4	2	Tampa Bay	10	2	3	5	2
Calgary	21	1	2	3	0	Montreal	11	1	1	2	0	Toronto	10	2	3	5	4
Carolina	11	0	2	2	2	Nashville	15	1	3	4	2	Vancouver	17	3	2	5	2
Chicago	20	1	2	3	0	New Jersey	10	2	0	2	6	Vegas	6	0	2	2	0
Colorado	9	0	2	2	4	NY Islanders	12	2	4	6	0	Washington	10	2	6	8	0
Columbus	9	2	0	2	0	NY Rangers	11	1	2	3	6	Winnipeg	18	2	5	7	4
Dallas	16	5	3	8	0	Ottawa	12	3	3	6	0						
Detroit	11	2	1	3	6	Philadelphia	10	5	0	5	8						



PO RANTANEN

POSITION: RIGHT WING HEIGHT: 6'4" WEIGHT: 215 LBS. SHOOTS: LEFT

BORN: OCTOBER 29, 1996

BIRTHPLACE: NOUSIAINEN, FINLAND

TRANSACTIONS

Colorado's first selection (first round, 10th overall) in the 2015 NHL Draft.

CAREER HIGHS

Goals/Game: 3, Feb. 7, 2017 vs. Montreal Assists/Game: 3 (7x), last: Dec. 11, 2018 vs. Edmonton Points/Game: 4 (6x), last: Dec. 11, 2018 vs. Edmonton Point Streak: 14 games, Nov. 18–Dec. 15, 2018 Goal Streak: 3 games (4x), last: Feb. 25–March 1, 2019 Assist Streak: 8 games, Oct. 4-20, 2018

Shots/Game: 6 (4x), last: Feb. 20, 2019 vs. Winnipeg lee Time/Game: 25:42, Jan. 9, 2019 at Calgary Plus/Minus: +4 (2x), last: March 15, 2018 at St. Louis Consec. Games: 104, Feb. 8, 2018 - March 21, 2019 Mult. Pt. Games: 49 total – 2 pts (29), 3 pts (14),

4 pts (6)

Career Shootouts: 3-7 (42.9%), 1 GDG Career Penalty Shots: 0-1

Career reliaity Silvis: 0-1

Career OT goals: 2, last: Nov. 18, 2018 at Anaheim

2018-19 SEASON

Finished second on the Avalanche in scoring with a career-high 87 points (319/56a) in 74 games... Surpassed the 30-goal mark for the first time in his career and joined Chris Drury as the only players in Avalanche history to score 20+ goals in each of their first three NHL seasons (Drury did it his first four campaigns)...Mikko's 56 assists also set a personal best and ranked second on the team...Led the club with 16 power-play goals, tied for sixth in the NHL, and the most by an Avalanche player since Joe Sakic scored 16 in 2006-07...Ranked third on the club in goals and fourth in plus/minus rating (+13)...Rantanen's 87

points ranked fifth among NHL right wingers and were the second most by a player at that position in Avalanche history (Milan Hejduk, 98 in 2002-03)...No Colorado right wing has ever produced more assists in a season than Rantanen's 56...Was selected to his first career NHL All-Star Game and tallied six points (4g/2a) in the two contests in San Jose...Was the first NHL player to reach the 30, 40 and 50-point marks during the 2018-19 season and reached the 60-point mark just a few hours after Nikita Kucherov on Dec. 27...Held at least a share of the NHL scoring lead for 66 consecutive days from Oct. 23 to Dec. 27...He was the outright scoring leader for 60 of those 66 days, including the last 43 in a row before being passed by Kucherov...Tallied points in each of his first nine games, Oct. 4-22, tying the Avalanche record for the longest point streak to start a season (John-Michael Liles, 2010-11, and Nathan MacKinnon this year)...Recorded an assist in each of his first eight games, Oct. 4-20, the second-longest assist streak to start a season in franchise history behind only Liles' mark of nine straight with a helper to open the 2010-11 campaign... Was named the NHL's First Star of the Month for October after pacing the NHL with 21 points and 16 assists in 12 games, tving Sakic's Avalanche records for the month of October in both categories...Rantanen's 16 helpers were the most in a single month by a Colorado player since 2002-03, when Peter Forsberg had three such months...Mikko and Gabriel Landeskog set an Avs October record for plus/ minus rating (+14), the highest by a Colorado player in any month since Rob Blake was +14 in March 2006... Was named the NHL's Third Star of the Week for Oct. 22-28...Was the first Avalanche player to lead the NHL in scoring through the end of October since Sakic in 1996-97...Netted his second career overtime goal on Nov. 18 at Anaheim, tied for the second-latest OT winner in franchise history (4:58)...Registered a career-high 14-game point streak, Nov. 18-Dec. 15, tied for the third longest in the NHL in 2018-19...Had a 14-game road point streak from Nov. 11-Jan. 9...Led the NHL in scoring at U.S. Thanksgiving (34 points)...Picked up his 100th career assist on Nov. 23 at Arizona...Joined Forsberg (1997-98) as the only players in Avalanche/ Nordiques franchise history to be the first NHL player to 50 points in a season on Dec. 11 vs. Edmonton... On Dec. 14 at St. Louis, he became the ninth different player in NHL history to record 40 assists in his team's first 32 games of a season, joining Wayne Gretzky (11x), Mario Lemieux (3x), Bobby Orr, Ron Francis, Forsberg, Denis Savard, John Mullen and Evgeni Malkin...Skated in his 200th NHL game on Dec. 19 vs. Montreal...Led the league with 59 points at the holiday break, joining Forsberg (48 in 1997-98) as the only Avalanche players to lead the NHL in points at Christmas...Rantanen's 59 points were the most by anyone at the holidays since Pittsburgh's Sidney Crosby had 60 in 2010-11...Was the fastest to the 60-point mark in Avalanche history (38 team games), three contests quicker than Forsberg (41) in 1995-96...Finished the 2018 calendar year with the second-most points (113) of any NHL player (Connor McDavid 121) and his 79 assists led all players in 2018...Rantanen's 62 points on Jan. 2 set a new

record for an Avalanche player at the halfway mark of the season (through 41 team games)... Was the quickest player to reach 70 points in Avalanche history (47 games), two contests faster than Sakic in 1995-96...Became the third different player in franchise history to reach 50 assists in less than 50 team games on Jan. 16, joining Peter Stastny (twice, 1981-82 and 1983-84) and Forsberg (1995-96)...Set an Avalanche record for the most points at the All-Star Break with 74, topping Sakic's 72 in 2000-01...Notched his 200th NHL point Feb. 22 at Chicago...Missed the final eight games of the regular season due to an upper-body injury he suffered on March 21 at Dallas. PLAYOFFS: Led Colorado in playoff scoring with 14 points (6g/8a) in 12 games, the most by an Avalanche player in the postseason since 2002 (Peter Forsberg 27, Joe Sakic 19)...Rantanen's 14 points tied for the league lead through two rounds, and his 1.17 points-per-game average finished as the highest among all NHL players who appeared in at least eight postseason contests... Also led the club in assists and tied Nathan MacKinnon for the team lead in goals...The six goals were the most by a Colorado skater in the postseason since Sakic had seven in 2004...Ranked first on the club with two game-winning tallies...Had four straight multi-point games, April 13-19, the first Avalanche player to do that in the postseason since Forsberg (five games) and Sakic (four) during the 2002 playoffs...Scored his first career playoff goal in Game 3 of the first-round series vs. Calgary on April 15...Notched the tying goal with 2:50 remaining in regulation and scored his first career overtime winner in Game 4 vs. Calgary on April 17... Became the second player in Avalanche history to score a tying goal in the final five minutes a playoff game and net the OT winner, joining Paul Stasthy in Game 1 of the 2014 first round vs. Minnesota...Recorded his first career playoff three-point effort (1g/2a) in the series-clinching Game 5 victory at Calgary on April 19.

CAREER

2017-18: Finished second on the Avalanche in scoring with 84 points (29g/55a) in 81 games...Also ranked second on the club in goals and assists, and led the team in games played, power-play tallies (12-tied) and PP points (35)...Rantanen's 84 points were the most by a Finnish-born player at the time since Teemu Selanne (94 with Anaheim) and Olli Jokinen (91 with Florida) in 2006-07...Tied for the NHL lead with three four-point games...Became only the fourth player in Avalanche history to score 20 goals in each of his first two full NHL seasons, joining Matt Duchene (2009-11), Paul Stastny (2006-08) and Chris Drury (1998-00)...Had

STATISTICS

						REGU	ILAR S	SEASOI	N				PL	AYOF	FS	
SEASON	TEAM	LEAGUE	GP	G	Α	PTS	PIM	+/-	PP	SH	GW	GP	G	Α	PTS	PIM
2011-12	TPS U18	Finland U18	22	5	8	13	6	-	-	-	-	-	-	-	-	-
2012-13	TPS U18	Finland U18	5	2	6	8	0	-	-	-	-	1	1	0	1	0
	TPS Jr.	Finland Jr.	35	10	14	24	14	-	-	-	-	9	2	4	6	4
	TPS	Finland	15	2	1	3	4	-	-	-	-	-	-	-	-	-
2013-14	TPS U18	Finland U18	2	0	2	2	0	-	-	-	-	-	-	-	-	-
	TPS Jr.	Finland Jr.	17	5	13	18	8	-	-	-	-	3	2	1	3	0
	TPS	Finland	37	5	4	9	10	-	-	-	-	-	-	-	-	-
2014-15	TPS	Finland	56	9	19	28	22	-	-	-	-	-	-	-	-	-
	TPS Jr.	Finland Jr.	-	-	-	-	-	-	-	-	-	7	6	8	14	2
	Finland	WJC	5	4	0	4	2	-	-	-	-	-	-	-	-	-
2015-16	Colorado	NHL	9	0	0	0	2	-7	0	0	0	-	-	-	-	-
	San Antonio	AHL	52	24	36	60	42	-	-	-	-	-	-	-	-	-
	Finland	WJC	7	2	3	5	2	-	-	-	-	-	-	-	-	-
	Finland	WC	5	0	1	1	2	-	-	-	-	-	-	-	-	-
2016-17	San Antonio	AHL	4	0	2	2	4	-	-	-	-	-	-	-	-	-
	Colorado	NHL	75	20	18	38	22	-25	4	0	2	-	-	-	-	-
	Finland	WC	10	4	6	10	0	-	-	-	-	-	-	-	-	-
2017-18	Colorado	NHL	81	29	55	84	34	0	12	0	3	6	0	4	4	0
	Finland	WC	8	5	6	11	6	-	-	-	-	-	-	-	-	-
2018-19	Colorado	NHL	74	31	56	87	54	+13	16	0	4	12	6	8	14	4
NHL TOTA	LS		239	80	129	209	112	-19	32	0	9	18	6	12	18	4

	GP	G	Α	PTS	PIM		GP	G	Α	PTS	PIM		GP	G	Α	PTS	PIM
Anaheim	10	3	4	7	4	Edmonton	9	4	7	11	6	Pittsburgh	5	1	5	6	4
Arizona	8	3	5	8	8	Florida	5	3	2	5	2	San Jose	6	3	2	5	0
Boston	7	1	4	5	4	Los Angeles	10	4	5	9	0	St. Louis	13	4	5	9	6
Buffalo	6	1	6	7	6	Minnesota	14	5	11	16	4	Tampa Bay	5	1	2	3	4
Calgary	9	2	4	6	2	Montreal	6	4	1	5	6	Toronto	6	3	1	4	2
Carolina	7	2	2	4	6	Nashville	13	2	7	9	2	Vancouver	9	5	8	13	2
Chicago	11	6	5	11	6	New Jersey	6	1	4	5	0	Vegas	5	0	1	1	2
Colorado	-	-	-	-	-	NY Islanders	6	0	1	1	4	Washington	5	3	4	7	2
Columbus	6	1	5	6	0	NY Rangers	6	4	3	7	8	Winnipeg	13	4	6	10	8
Dallas	14	5	5	10	4	Ottawa	6	1	6	7	2						
Detroit	6	1	6	7	6	Philadelphia	7	3	2	5	2						

a pair of eight-game point streaks, Dec. 12-29 and March 8-22...Posted a seven-game assist streak from March 8-20, the longest by an Avalanche player since 2010-11 (John-Michael Liles, nine)...Paced the Avs with 10 points (3g/7a) in 11 games during the month of October...Skated in his 100th NHL game on Oct. 11 vs. Ottawa in Sweden...Recorded his first career four-point game (1g/3a) on Nov. 16 vs. Washington... Missed his only contest of the year on Feb. 6 vs. San Jose due to a lower-body injury...Led the team with 23 points (8g/15a) in 15 games during the month of March, the most points by an Avalanche player in a single month since Peter Forsberg and Alex Tanguay both had 23 in January 2004...Notched four points (1g/3a), including his 100th NHL point, and was a career-best +4 on March 2 vs. Minnesota...Earned his third four-point effort of the year and was +4 on March 15 at St. Louis (2g/2a). PLAYOFFS: Tied for the team lead with four assists (0g/4a) in six games during the postseason...Had an assist in his Stanley Cup Playoff debut in Game 1 of the first-round series at Nashville on April 12...Recorded his first playoff multi-point game with a pair of assists in Game 3 vs. Nashville (April 16), 2016-17: Led the Avalanche with 20 goals during his rookie season...Added 18 assists to tie for third on the team in scoring with 38 points in 75 games...Rantanen's 20 goals tied him for fifth among NHL rookies, while his 38 points placed him 10th...Ranked eighth among NHL first-year players in power-play goals (4-tied), sixth in even-strength goals (16-tied) and fourth in shooting percentage (15.0%)... Became the eighth Avalanche rookie to score 20 goals in a season and the first since Nathan MacKinnon in 2013-14...Missed the entire preseason after suffering an ankle injury during the Rookie Showcase on Sept. 17 vs. San Jose...Began the regular season with the San Antonio Rampage (AHL) where he tallied two points (0g/2a) in four games before being recalled by Colorado on Oct. 24...Recorded his first NHL point with an assist on Nov. 5 vs. Minnesota and scored his first NHL goal on Nov. 11 vs. Winnipeg...Led the club with 10 points (3g/7a) in November...Tallied his first career hat trick on Feb. 7 vs. Montreal, becoming the second-youngest Avalanche player to record a hat trick at 20 years, 101 days...Only MacKinnon (19 years, 174 days) was younger...Rantanen became only the third Colorado rookie (fourth time) to record a hat trick, joining Marek Svatos (twice in 2005-06) and Radim Vrbata (2001-02)...Scored his first career overtime goal on Feb. 17 at Carolina, becoming the third-youngest Avalanche player to score an OT winner in the regular season (20 years, 111 days)...It was only the fifth regular-season OT goal by a rookie in Quebec/ Colorado franchise history, joining Mike Eagles (1985-86), Andrei Kovalenko (1992-93), Gabriel Landeskog (2011-12) and Tyson Barrie (2012-13)...Ended up ranking first on the club with six goals and 10 points in February...Missed two games due to injury (lower body), April 4-6...Scored his 20th goal of the year in the season finale on April 9 at St. Louis. 2015-16: Cowinner of the Dudley (Red) Garrett Memorial Award as the AHL's outstanding rookie...Shared the award with

Providence Bruins forward Frank Vatrano...Was named to the AHL Second All-Star Team and AHL All-Rookie Team...Led the San Antonio Rampage in scoring with 60 points (24g/36a) in 52 games...Also paced the team in goals, assists and plus/minus rating (+20)... Finished second among AHL rookies and ninth overall in league scoring...His 60 points set a new franchise rookie record and made him just the seventh teenager in AHL history to reach the 60-point mark...Also saw his first NHL action, appearing in nine games for the Avalanche (0g/0a)...Began the year with the Avs, dressing in each of the first six contests before being reassigned on Oct. 22...Made his NHL debut in the season opener on Oct. 8 vs. Minnesota, becoming the fifth 18-year-old to ever play for the Avalanche...Was recalled again by Colorado on March 19 and dressed in three more NHL contests before being reassigned to San Antonio on March 26...Represented the Rampage at the 2016 Toyota AHL All-Star Classic on Feb. 1 in Syracuse, becoming the second-youngest participant in the event's modern history...Won a gold medal as captain of Team Finland at the 2016 IIHF World Junior Championship in Helsinki and following the season won a silver medal for his country at the 2016 IHF World Championship in Moscow. 2014-15: Tallied 28 points (9g/19a) in 56 games while serving as an alternate captain for TPS in the Finnish Elite League (Liiga)... His 28 points ranked second on the team...Also played for the TPS junior club during the 2014-15 playoffs, helping the squad win the league championship with 14 points (6g/8a) in seven contests...Received the Ville Peltonen Award as the league's best postseason player...Represented Finland at the 2015 IIHF World Junior Championship in Toronto/Montreal...Rated the No. 1 international skater in NHL Central Scouting's final rankings for the 2015 NHL Draft...Signed a threeyear entry-level contract with the Avalanche on July 13, 2015. 2013-14: Played 37 games for TPS Turku, tallying nine points (5g/4a)...Also dressed in 17 games for the TPS junior club notching 18 points (5g/13a)... Added three points (2g/1a) in three postseason matches for the junior team...Represented Finland at the 2014 IIHF Under-18 World Junior Championship... Led Finland with seven points (3g/4a) in four games at the 2013 Ivan Hlinka Memorial Tournament. 2012-13: Registered three points (2g/1a) in 15 contests during his first professional stint with TPS...Concluded the season with 24 points (10g/14a) in 35 matches with the TPS junior club...Added six points (2g/4a) in nine postseason games. Other: Served as captain of the TPS Under-16 team in Finland's SM-sarja Q league during the 2011-12 season.


INTERNATIONAL


Has represented his nation at three IIHF World Championships (2016, 2017, 2018), two IIHF World Junior Championships (2015, 2016) and one IIHF Under-18 World Championship (2014)...Competed for Finland at the 2018 IIHF World Championship in Denmark, finishing third on the team with 11 points (5g/6a) in eight games...His five goals during the tournament tied him for second on the

squad...Represented Finland at the 2017 IHF World Championship in Germany/France, where he led his country with four goals and finished second with 10 points (4g/6a) in 10 games...Won a gold medal as captain of Team Finland at the 2016 IIHF World Junior Championship in Helsinki...Recorded five points (2g/3a) in seven games at the tournament, including a pair of assists in the semifinal win over Sweden and a goal in the gold-medal game against Russia... Won a silver medal for his country at the 2016 IIHF World Championship in Moscow...Appeared in five games during that tournament, recording one assist... Represented Finland at the 2015 IIHF World Junior Championship in Toronto/Montreal, recording four goals in five games...Competed for Finland at the 2014 IIHF Under-18 World Championship where he scored five points (3g/2a) in five games...Led Finland with seven points (3a/4a) in four games at the 2013 Ivan Hlinka Memorial Tournament.

PERSONAL

Is the first player in franchise history to wear #96... Participated in the Special Olympics Floor Hockey tournament at Pepsi Center on Jan. 22, 2019... Helped run a practice for the Avalanche's Pee Wee Team, Arvada Pee Wee AA, on Feb. 13, 2018 at the Apex Center in Arvada... On Oct. 31, 2017, Rantanen visited Thunder Ridge Middle School in Aurora as part of the Avalanche Future Goals program... Actively participates in the Avalanche's Break The Ice program, which teaches children learn how to ice skate... As part of the NHL/NHLPA's Industry Growth Fund Grant Program, Mikko helped students from Farrell B. Howell Elementary School learn street hockey for the Playworks Street Hockey Extravaganza (Dec. 2, 2016).





ROSEN

POSITION: DEFENSEMAN HEIGHT: 6'1"

WEIGHT: 6'1"
WEIGHT: 186 LBS.

SHOOTS: LEFT

BORN: FEBRUARY 2, 1994 BIRTHPLACE: VAXJO, SWEDEN

TRANSACTIONS

Signed by Toronto as a free agent, May 16, 2017.... Acquired by Colorado, along with Nazem Kadri and a third-round selection in the 2020 NHL Draft, in exchange for Tyson Barrie, Alexander Kerfoot and a sixth-round pick in the 2020 NHL Draft, July 1, 2019.

CAREER HIGHS

Goals/Game: 1, April 1, 2019 at NY Islanders **Assists/Game:** 1, Oct. 9, 2017 vs. Chicago

Points/Game: 1 (2x), last: April 1, 2019 at NY Islanders

Point Streak: None Goal Streak: None Assist Streak: None

Shots/Game: 3, Oct. 9, 2017 vs. Chicago Ice Time/Game: 20:10, April 6, 2019 at Montreal Plus/Minus: +1 (2x), last: April 1, 2019 at NY Islanders

Consec. Games: 4 games, April 1-6, 2019

Mult. Pt. Games: None Career Shootouts: None Career Penalty Shots: None

2018-19 SEASON

Spent his second season with the Toronto Marlies while also appearing in the Maple Leafs' final four games of the regular season (1g/0a)...Was recalled from the Marlies on March 31 and scored his first NHL goal on April 1 at the New York Islanders...Finished tied for seventh among AHL defensemen in scoring with 46 points (7g/39a) in 54 games for the Marlies... His 46 points ranked fourth on the team, while his 39 assists ranked second on the club and third among AHL blulliners...Skated in the 2019 AHL All-Star Classic. PLAYOFFS: Was on the Maple Leafs' postseason roster

AVALANCHE PLAYERS

but did not dress in any games...Re-joined the Marlies for their postseason run and dressed in seven Calder Cup playoff contests in the AHL (1g/Oa).

CAREER

2017-18: Began the season with the Male Leafs and appeared in four NHL games (0g/1a)...Made his NHL debut on Oct. 7 vs. NY Rangers and recorded his first NHL point with an assist on Oct. 9 vs. Chicago... Appeared in 62 regular season contests and 16 playoff games for the 2018 Calder Cup champion Toronto Marlies (AHL)...Ranked third among Marlies defensemen in assists (18) and points (22)...Went on to lead all Marlies defenders with 11 points (5g/6a) during the Calder Cup playoffs...Finished tied for third among AHL rearguards in postseason scoring. 2016-17: Ranked second among Vaxjo defencemen and 11th among all SHL defensemen with 19 points (6g/13a). 2016-17: Spent his first full season with Vaxjo in Sweden's top professional league, the SHL...Dressed in 52 games and totaled 14 points (3g/11a). Other: Played for Rogle BK and Karlskrona HK in Allsvenskan, the second-highest professional league in the Swedish ice hockey system (2012-15)...Led all Rogle BK defensemen in goals (10) and points (23) in 2014-15.

PERSONAL

Resides in Sweden during the offseason.

STATISTICS

						REGU	JLAR S	EASO	N				PL	AYOF	FS	
SEASON	TEAM	LEAGUE	GP	G	Α	PTS	PIM	+/-	PP	SH	GW	GP	G	Α	PTS	PIM
2012-13	Frolunda Jr.	SuperElit	35	3	16	19	10	-	-	-	-	-	-	-	-	-
	Karlskrona	Allsvenskan	12	1	2	3	0	-	-	-	-	-	-	-	-	-
2013-14	Karlskrona	Allsvenskan	52	7	7	14	18	-	-	-	-	-	-	-	-	-
2014-15	Vaxjo	SHL	3	0	0	0	2	-	-	-	-	-	-	-	-	-
	Rogle	Allsvenskan	42	10	13	23	8	-	-	-	-	-	-	-	-	-
2015-16	Vaxjo	SHL	52	3	11	14	4	-	-	-	-	13	1	4	5	0
2016-17	Vaxjo	SHL	41	6	13	19	10	-	-	-	-	6	0	0	0	2
2017-18	Toronto	NHL	4	0	1	1	4	-3	0	0	0	-	-	-	-	-
	Toronto	AHL	62	4	18	22	26	-	-	-	-	16	5	6	11	4
2018-19	Toronto	AHL	54	7	39	46	36	-	-	-	-	7	1	0	1	2
	Toronto	NHL	4	1	0	1	0	-3	0	0	0	-	-	-	-	-
NHL TOTA		8	1	1	2	4	-6	0	0	0	-	-	-	-	-	

	GP	G	Α	PTS	PIM		GP	G	Α	PTS	PIM		GP	G	Α	PTS	PIM	
Anaheim	-	-	-	-	-	Edmonton	-	-	-	-	-	Pittsburgh	-	-	-	-	-	
Arizona	-	-	-	-	-	Florida	-	-	-	-	-	San Jose	-	-	-	-	-	
Boston	-	-	-	-	-	Los Angeles	-	-	-	-	-	St. Louis	-	-	-	-	-	
Buffalo	-	-	-	-	-	Minnesota	-	-	-	-	-	Tampa Bay	1	0	0	0	0	
Calgary	-	-	-	-	-	Montreal	- 1	0	0	0	0	Toronto	-	-	-	-	-	
Carolina	1	0	0	0	0	Nashville	-	-	-	-	-	Vancouver	-	-	-	-	-	
Chicago	1	0	1	1	2	New Jersey	1	0	0	0	2	Vegas	-	-	-	-	-	
Colorado	-	-	-	-	-	NY Islanders	1	1	0	1	0	Washington	1	0	0	0	0	
Columbus	-	-	-	-	-	NY Rangers	1	0	0	0	0	Winnipeg	-	-	-	-	-	
Dallas	-	-	-	-	-	Ottawa	-	-	-	-	-							
Detroit	-	-	-	-	-	Philadelphia	-	-	-	-	-							

22 WILSON

POSITION: CENTER/LEFT WING HEIGHT: 6'1" WEIGHT: 215 LBS. SHOOTS: LEFT BORN: OCTOBER 20, 1989

BIRTHPLACE: GREENWICH, CONNECTICUT

TRANSACTIONS

Nashville's first selection (first round, seventh overall) in the 2008 NHL Entry Draft. ..Acquired by Colorado in exchange for a fourth-round selection in the 2019 NHL Draft (Marc Del Gaizo), July 1, 2017.

Goals/Game: 2 (10x), last: Oct. 6, 2018 vs. Philadelphia

CAREER HIGHS

Assists/Game: 4 (2x), last: March 25, 2017 vs. San Jose Points/Game: 4 (3x), last: Jan. 13, 2015 vs. Vancouver Point Streak: 5 games, Feb. 12-19, 2013 Goal Streak: 3 games, Dec. 22-27, 2014 Assist Streak: 4 games (2x), last: Jan. 6-13, 2015 Shots/Game: 7, Feb. 14, 2015 vs. New Jersey Ice Time/Game: 22:26, March 27, 2010 vs. Detroit Plus/Minus: +4, Dec. 21, 2015 vs. Montreal Consec. GP: 144 games, Feb. 9, 2010 - Dec. 28, 2011 Mult. Pt Games: 49 total -2 pts (39), 3 pts (7), 4 pts (3) Career Shootouts: 1-7 (14.3%), 1 GDG Career Penalty Shots: No attempts

2018-19 SEASON

Completed his 10th NHL season, his second with the Avalanche, tallying 27 points (12g/15a) in 65 games... Finished eighth on the team in goals and fourth in power-play tallies (5)...Matched his single-game career high with two goals on Oct. 6 vs. Philadelphia... Did not dress on Nov. 18 at Anaheim due to a lower-body injury...Suffered an upper-body injury on Dec. 21 vs. Chicago, forcing him to miss eight games from Dec. 22–Jan. 9...Was placed on Injured Reserve, Dec. 22 (retroactive to Dec. 21) and activated on Jan. 12...Appeared in his 600th NHL game on Feb. 2 vs. Vancouver, becoming the 13th member of the 2008

AVALANCHE PLAYERS

draft class to reach that milestone...Suffered an upperbody injury on Feb. 10 at Boston, forcing him to miss eight games from Feb. 12-25...Was placed on Injured Reserve, Feb. 13 (retroactive to Feb. 10), and activated on Feb. 27. **PLAYOFFS:** Recorded eight points (4g/4a) in 12 playoff games, tying him for third on the team in both goals and points...Led Colorado with three power-play goals, the most by an Avalanche skater in the playoffs since Andrew Brunette had three in 2008... Tied playoff career highs with two goals and three points in Colorado's first-round series clinching victory at Calgary on April 19 (Game 5)...lt marked his second career multi-goal game in the playoffs (April 15, 2015 vs. Chicago) and also his second career three-point effort (May 5, 2016 vs. San Jose).

CAREER

2017-18: Missed 26 contests with Colorado due to injury...Sat out six games due to a hip injury, Oct. 24-Nov. 5... Was placed on IR, Oct. 27 and activated on Nov. 10...Sat out three games due to a lower-body injury, Nov. 29-Dec. 3... Missed four games due to illness, Jan. 20-25... Tallied his 100th NHL goal on Feb. 11 at Buffalo...Missed eight games (head), March 4-18. PLAYOFFS: Appeared in all six playoff games for the Avalanche (0g/1a). 2016-17: Appeared in 70 games for the Predators, tallying 35 points (12g/23a)...Skated in his 500th NHL contest on April 1 vs. Minnesota and finished the season tied with Grea Johnson for sixth place on the franchise's all-time games played list with 502...Moved into 10th place on the franchise's all-time goals list on Feb. 28 at Buffalo. PLAYOFFS: Dressed in 14 playoff contests for Nashville, registering four points (2g/2a)...Skated in two games of the Stanley Cup Final against Pittsburgh. 2015-16: Played in his 400th NHL game on Dec. 29 vs. St. Louis...Notched his 200th NHL point (assist) on March 24 vs. Vancouver... Missed 17 games due to injury. PLAYOFFS: Led the Predators in playoff scoring with 13 points (5g/8a) in 14 contests...Shared the club lead in goals and assists and was a team-best +8... Matched a franchise record for points in a single series with eight (3g/5a) in the second round against San Jose...Set a franchise record with a seven-game playoff point streak (4g/5a) from April 27 to May 9. 2014-15: Set career highs in goals (20) and points (42), while tying a personal best in assists (22)...Led the team with a career-high +19 plus/minus rating... Tied a personal best and ranked third on the Predators in game-winning goals (5)...Recorded his 100th career assist on March 24 vs. Montreal...Named the NHL's Second Star of the Week for the period ending Dec. 28 (4g/1a)...Played in his 300th NHL game on Oct. 29 at Edmonton. PLAYOFFS: Led the Predators with five goals (5g/Oa) in six games during the postseason... Finished tied for second on the club in points...Set franchise records for goals (5) and power-play goals (4) in a single playoff series during the Western Conference Quarterfinal against Chicago. 2013-14: Appeared in a team-high 81 games for Nashville, totaling 33 points (11g/22a). 2012-13: Was leading the Predators in scoring with 19 points (7g/12a) in 25 games when he

sustained a season-ending shoulder injury on March 9 vs. Minnesota... The injury caused him to miss the final 23 games of the season...Recorded the first four-point (2g/2a) outing of his career on March 8 vs. Edmonton... His first point (assist) that night was the 100th of his career, 2011-12: Tied for second on the team in gamewinning goals (5) and ranked fourth in power-play goals (5)...Notched his first career overtime goal on Dec. 6 at Columbus. PLAYOFFS: Dressed in Nashville's final four games of the postseason...Scored his first career playoff goal in Game 5 of the Western Conference Semifinal at Phoenix on May 7, 2010-11: One of three Nashville players to dress in all 82 games... Finished tied for fifth on the Predators in goals (16). PLAYOFFS: Appeared in three of the club's six games against Vancouver in the Western Conference Semifinal. 2009-10: Split his first professional season between the Predators and Milwaukee Admirals (AHL)...Began the year with Nashville, making his NHL debut at the age of 19 years, 357 days on Oct. 12 vs. Edmonton to become the fourth player in franchise history to make his NHL debut as a teenager...Scored his first NHL goal on Oct. 21 at Boston and followed that up with his first career assist the next night in Ottawa, PLAYOFFS: Appeared in all six of Nashville's playoff games... Made his Stanley Cup Playoff debut in Game 1 of the Western Conference Quarterfinal at Chicago on April 16...Recorded his first career postseason point with an assist in Game 6 vs. Chicago on April 26. 2008-09: Was named to the 2009 Frozen Four All-Tournament Team after helping Boston University win the national championship as a sophomore...Recorded five points (2g/3a) in four NCAA Tournament games... Was one of three Hobey Baker "Hat Trick" finalists after finishing second in the nation in both points (55) and assists (38) in 43 games...Was selected to the Hockey East First All-Star Team and NCAA East First All-Star Team... Ranked fifth in the nation in points-per-game (1.28)... Was named the USA Hockey College Player of the Year and the Inside College Hockey Player of the Year...Won the Hockey East's overall scoring title and shared the conference scoring title (35 points). 2007-08: Named Hockey East Rookie of the Year as a freshman at Boston University...Finished tied for second among league freshmen with 35 points (12g/23a) in 37 games. Other: Was a member of the U.S. National Team Development Program prior to enrolling at BU.

INTERNATIONAL

Was the lone college player on Team USA at the 2009

STATISTICS

						REGU	JLAR S	EASO	N				PL	AY0F	FS	
SEASON	TEAM	LEAGUE	GP	G	Α	PTS	PIM	+/-	PP	SH	GW	GP	G	Α	PTS	PIM
2005-06	USNTDP	U-17	15	9	7	16	2	-	-	-	-	-	-	-	-	-
	USNTDP	U-18	16	2	. 4	6	8	-	-	-	-	-	-	-	-	-
2000 07	USNTDP	NAHL	34 41	10 19	11 31	21 50	10 32	-	-	-	-	2	0	0	0	2
2006-07	USNTDP USNTDP	U-18 NAHL	15	11	13	24	32 21	-	-	-	-	-	-	-	-	-
2007-08	Boston Univ.	H-East	37	12	23	35	22	_	-	_	_	_	_	_	_	_
200, 00	United States	WJC	6	6	1	7	4	-	-	-	-	-	-	-	-	-
2008-09	Boston Univ.	H-East	43	17	38	55	52	-	-	-	-	-	-	-	-	-
	United States	WJC	6	3	6	9	4	-	-	-	-	-	-	-	-	-
0000 40	United States	WC	9	0	2	2	2	-	-	-	-	-	-	Ī		-
2009-10	Nashville	NHL	35	8 13	7 21	15	7	-2	1	0	3	6	0	1	1	0
2010-11	Milwaukee Nashville	AHL NHL	40 82	16	18	34 34	19 17	+9	2	0	2	3	0	0	0	0
2011-11	Nashville	NHL	68	15	20	35	21	+5	5	0	5	4	1	n	1	Ö
2012-13	Nashville	NHL	25	7	12	19	4	+1	2	ő	1	-		-		-
2013-14	Nashville	NHL	81	11	22	33	21	-1	2	Õ	3	-	-	-	-	-
2014-15	Nashville	NHL	77	20	22	42	22	+19	3	0	5	6	5	0	5	0
2015-16	Nashville	NHL	64	6	18	24	14	-1	1	0	0	14	5	8	13	0
2016-17	Nashville	NHL	70	12	23	35	18	+7	6	0	0	14	2	2	4	2
2017-18 2018-19	Colorado Colorado	NHL NHL	56 65	6 12	12 15	18 27	6 8	-5 -6	1 5	0	2	6 12	0 4	4	1 8	0 2
		MITL					_			_					_	
NHL TOTA	LS		623	113	169	282	138	+26	28	0	22	65	17	16	33	4

	GP	G	Α	PTS	PIM		GP	G	Α	PTS	PIM		GP	G	Α	PTS	PIM	
Anaheim	27	8	7	15	6	Edmonton	25	7	5	12	0	Pittsburgh	13	2	2	4	7	
Arizona	26	1	8	9	4	Florida	14	3	5	8	0	San Jose	28	4	11	15	4	
Boston	14	3	1	4	8	Los Angeles	30	7	8	15	0	St. Louis	40	7	10	17	9	
Buffalo	13	4	6	10	4	Minnesota	36	4	11	15	16	Tampa Bay	12	1	2	3	2	
Calgary	21	3	6	9	8	Montreal	13	1	5	6	4	Toronto	12	2	6	8	0	
Carolina	15	1	3	4	0	Nashville	5	0	0	0	0	Vancouver	25	6	11	17	17	
Chicago	32	7	7	14	6	New Jersey	14	2	3	5	6	Vegas	1	0	0	0	0	
Colorado	25	7	9	16	0	NY Islanders	14	1	5	6	2	Washington	15	5	1	6	0	
Columbus	25	5	7	12	0	NY Rangers	13	2	1	3	4	Winnipeg	24	5	6	11	15	
Dallas	36	4	10	14	2	Ottawa	15	0	4	4	0							
Detroit	27	4	8	12	10	Philadelphia	13	7	1	8	4							

IIHF World Championship in Switzerland, appearing in all nine games (0g/2a)...Was named Team USA's most outstanding player at the 2009 IIHF World Junior Championship in Ottawa after tying for third on the squad with nine points (3g/6a) in six games...Led the United States and finished tied for the tournament lead with six goals (6g/1a) in seven games at the 2008 IIHF World Junior Championship in the Czech Republic... Won a gold medal with the United States at the 2006 IIHF World Under-18 Championship in Sweden and a silver at the 2007 IIHF World Under-18 Championship in the Czech Republic...He tied for the tournament scoring lead with teammate James van Riemsdyk at the 2007 event with 12 points (5g/7a) in seven games.

PERSONAL

Colin is a third generation NHL player...His father, Carey Wilson, played 552 NHL games over 10 seasons with the Calgary Flames, Hartford Whalers and New York Rangers...Carey tallied 427 points (169g/258a) during his NHL career...Colin's grandfather, Jerry Wilson, played for the Montreal Canadiens in 1956-57...Serves as the Avalanche's ambassador to the NHL's Hockey is for Everyone program...As a member of the Predators, he worked with STAR to prevent bullying in schools and Green Sports Alliance.



D NIKITA ZADOROV

POSITION: DEFENSEMAN HEIGHT: 6'6" WEIGHT: 235 LBS. SHOOTS: LEFT BORN: APRIL 16, 1995

BIRTHPLACE: MOSCOW, RUSSIA

TRANSACTIONS

Buffalo's second choice (first round, 16th overall) in the 2013 NHL Draft...Acquired by Colorado, along with Mikhail Grigorenko, J.T. Compher and a second-round pick (later traded to San Jose – San Jose selected Jeremy Roy) in the 2015 NHL Draft, in exchange for Jamie McGinn and Ryan O'Reilly, June 26, 2015.

CAREER HIGHS

Goals/Game: 1 (18x), last: March 1, 2019 at San Jose Assists/Game: 2 (5x), last: Jan. 13, 2018 at Dallas Points/Game: 2 (7x), last: Feb. 23, 2019 at Nashville Point Streak: 2 games (8x), last: April 2-4, 2019 Goal Streak: 2 games, Nov. 25-29, 2017 Assist Streak: 2 games (5x), last: April 2-4, 2019 Shots/Game: 6, Jan. 31, 2017 at Anaheim Ice Time/Game: 27:44, Dec. 15, 2014 vs. Ottawa Plus/Minus: +4, March 18, 2018 vs. Detroit Consec. GP: 84 games, Nov. 16, 2017 - Nov. 14, 2018

Mult. Pt Games: 7 total – 2 pts (7) Career Shootouts: No attempts Career Penalty Shots: No attempts

2018-19 SEASON

Led the Avalanche in hits for the third straight season with 228, becoming the first Colorado player to lead the team in hits for three consecutive years...Finished second on the Avs with a career-best +19 plus/minus rating and was the only NHL player to compile over 225 hits with a plus/minus rating of +19 or better...Tied for second among Avalanche defensemen with seven goals, matching his career high, and added seven assists to finish with 14 points...Ranked 14th in the NHL in hits... Left the game with a lower-body injury on Dec. 19 vs.

AVALANCHE PLAYERS

Montreal, forcing him to miss 10 contests from Dec. 21 to Jan. 12...Did not dress on March 7 at Dallas due to an upper-body injury. **PLAYOFFS:** Ranked first on the team with 59 hits during the postseason, a total that led all NHL players through the second round...Set a playoff career high with 11 hits on April 30 vs. San Jose, tied for the third-most in a single game in Avalanche postseason history...Only Adam Foote (13 in Game 3 of 2002 WCF vs. Detroit) and Darius Kasparaitis (12 in Game 4 of 2002 WCF vs. Detroit) had more.

CAREER

2017-18: Led the NHL and set an Avalanche record with 278 hits...Broke Cody McLeod's previous mark of 268 hits set in 2014-15...Was the first Colorado player to lead the league in that category...Set career highs in points (20), goals (7), assists (13) and games played (77)...Led the club in penalty minutes (103)...Was the first NHL defenseman to score seven-plus goals with over 270 hits in a season since the league began tracking hits in 1998-99... Tied Nathan MacKinnon for the team lead with three fighting majors...Set a singlegame Avalanche record with 15 hits on March 22 vs. Los Angeles, the third-most by an NHL player since the league began recording hits in 1998-99...Gary Roberts had 17 for Carolina on March 10, 1999 vs. Pittsburgh and Zdeno Chara also had 17 as an Islander on Nov. 3, 1999 at NY Rangers...Signed a two-year contract at the start of training camp on Sept. 15...Tallied goals in consecutive games for the first time in his NHL career, Nov. 25-29...Appeared in his 200th NHL game on Feb. 22 at Edmonton... Was a career-best +4 on March 18 vs. Detroit...Dressed in each of the final 66 games to end the regular season. PLAYOFFS: Finished second among Colorado defensemen in playoff scoring with three points (1g/2a) in six games...Led the team with 28 hits...Scored a goal in his Stanley Cup Playoff debut on April 12 at Nashville (Game 1)... Picked up his first career postseason assist in Game 2 at Nashville on April 14...Recorded nine hits in Game 6 vs. Nashville on April 22, which at the time were the most by an Avalanche player in a postseason game since Rob Blake also had nine on May 9, 2006 vs. Anaheim. 2016-17: Recorded 10 points (0g/10a) in 56 games for the Avalanche before suffering a seasonending ankle injury during practice on Feb. 20...Was placed on Injured Reserve, Feb. 25 (retroactive to Feb. 20) and missed the final 25 games of the season... Despite the injury, Zadorov still led the Avalanche in hits with 153...Appeared in his 100th NHL game on Nov. 6 at St. Louis. 2015-16: Began the season with the Avalanche and had three separate stints with Colorado throughout the year...Dressed in a total of 22 games for the Avs (0g/2a)...Skated in 52 games for the AHL's San Antonio Rampage, finishing second among Rampage defensemen with 19 points (10g/19a)...Made his Avalanche debut in the season opener on Oct. 8 vs. Minnesota...Recorded two points (0g/2a) in 11 games before being reassigned to San Antonio on Nov. 7... Was recalled by Colorado on Jan. 13 and reassigned on Jan. 23...Was recalled again on March 27 and finished the season with the Avalanche...Left the game with a

head injury on April 1 vs. Washington, forcing him to sit out on April 3 vs. St. Louis. 2014-15: Appeared in 60 games as a rookie for the Buffalo Sabres, tallying 15 points (3g/12a)...Led all NHL rookie defensemen with 134 hits, fourth most on the team...Finished sixth among NHL rookie blueliners in points, was tied for fourth in assists and ranked fifth in average time-on-ice (17:42)...His 15 points ranked second among Sabres defensemen...Picked up his first NHL assist on Nov. 13 at Minnesota...Scored the overtime winner on Dec. 13 vs. Florida, becoming the youngest defenseman in Sabres history to score an OT goal (19 years, 242 days). 2013-14: Appeared in seven games for Buffalo (1g/0a) before returning to his junior team, the London Knights of the Ontario Hockey League...Missed the first nine regular season games with a finger injury, Oct. 5-17... Was activated on Oct. 19 and made his NHL debut that night at home against Colorado...Scored his first NHL goal in his second career game on Oct. 23 vs. Boston... Was assigned to London on Nov 19 and went on to earn a spot on the OHL Second All-Star Team...Recorded 30 points (11g/19a) with a +30 plus/minus rating in 36 games with the Knights, leading all team defensemen in goals...Added nine points (4g/5a) in nine playoff games, tops among London blueliners. 2012-13: Helped London win the OHL championship and advance to the Memorial Cup tournament in his first year with the Knights...Led all OHL rookies with a +33 plus/minus rating and ranked second among first-year defensemen with 25 points (6a/19a) en route to being named to the OHL All-Rookie Team...His +33 rating tied for the club lead...Added six points (2g/4a) in 20 playoff games and two goals (2g/0a) in five games at the Memorial Cup. Other: Selected by the London Knights in the first round (ninth overall) of the 2012 CHL Import Draft...Spent the 2011-12 season playing in Russia for Krasnaya Armiya Moskva in the MHL...In 2010-11, he skated for the CSKA-Moscow U16 and U17 teams.

INTERNATIONAL

Won a bronze medal with Russia at the 2019 IIHF World Championship in Slovakia and at the 2014 IIHF World Junior Championship in Sweden...Led all Russian defensemen with four goals and five points during that 2014 tournament...Also represented his country at the 2012 IIHF Under-18 World Championship in the Czech Republic, notching two goals (2g/0a) in six games.

PERSONAL

Nikita and his wife, Aleksandra, have a daughter, Sophie (2)...Is only the second Avalanche player to have his last name start with the letter "Z" (Greg Zanon)...Last name is pronounced za-DOHR-aww...Volunteered his time at the Special Olympics Floor Hockey Tournament at Pepsi Center on Dec. 4, 2017...Co-hosted a practice for the Avalanche's Pee Wee Team, the Foothills Flyers, on Feb. 3, 2017...Joined students from Farrell B. Howell Elementary School for the Playworks Street Hockey Extravaganza as part of the NHL/NHLPA's Industry Growth Fund Grant Program in two of the past three years (Dec. 2, 2016 and Dec. 12, 2018).

STATISTICS

						REGU	JLAR S	SEASO	N				PL	AYOF	FS	
SEASON	TEAM	LEAGUE	GP	G	Α	PTS	PIM	+/-	PP	SH	GW	GP	G	Α	PTS	PIM
2012-13	London	OHL	63	6	19	25	54	-	-	-	-	20	2	4	6	36
2013-14	Buffalo	NHL	7	- 1	0	1	4	-4	0	0	0	-	-	-	-	-
	London	OHL	36	11	19	30	43	-	-	-	-	9	4	5	9	16
	Russia	WJC	7	4	- 1	5	6	-	-	-	-	-	-	-	-	-
2014-15	Buffalo	NHL	60	3	12	15	51	-10	2	0	1	-	-	-	-	-
2015-16	Colorado	NHL	22	0	2	2	12	-5	0	0	0	-	-	-	-	-
	San Antonio	AHL	52	10	19	29	90	-	-	-	-	-	-	-	-	-
2016-17	Colorado	NHL	56	0	10	10	73	-20	0	0	0	-	-	-	-	-
2017-18	Colorado	NHL	77	7	13	20	103	+4	0	0	1	6	1	2	3	32
2018-19	Colorado	NHL	70	7	7	14	75	+19	0	0	0	12	0	0	0	24
	Russia	WC	9	0	1	1	14	-	-	-	-	-	-	-	-	-
NHL TOTA	LS		292	18	44	62	318	-16	2	0	2	18	1	2	3	56

	GP	G	Α	PTS	PIM		GP	G	Α	PTS	PIM		GP	G	Α	PTS	PIM
Anaheim	13	1	0	1	15	Edmonton	8	1	1	2	0	Pittsburgh	8	0	0	0	10
Arizona	10	0	1	1	26	Florida	12	1	3	4	6	San Jose	8	1	2	3	6
Boston	10	1	2	3	11	Los Angeles	10	1	0	1	15	St. Louis	13	1	0	1	13
Buffalo	6	0	1	1	8	Minnesota	13	1	1	2	14	Tampa Bay	12	0	4	4	22
Calgary	8	2	0	2	10	Montreal	9	0	2	2	6	Toronto	9	0	3	3	23
Carolina	8	0	1	1	2	Nashville	15	2	3	5	15	Vancouver	10	1	5	6	10
Chicago	10	0	0	0	6	New Jersey	9	0	0	0	9	Vegas	4	0	1	1	2
Colorado	2	0	0	0	2	NY Islanders	9	0	1	- 1	11	Washington	7	0	0	0	14
Columbus	9	1	0	1	4	NY Rangers	6	0	0	0	4	Winnipeg	15	2	4	6	20
Dallas	17	0	4	4	22	Ottawa	7	1	1	2	4						
Detroit	7	0	3	3	4	Philadelphia	8	1	1	2	4						

THE LAST TIME IT HAPPENED

Regular Season Games Only

HAT TRICK BY AN AVALANCHE PLAYER

Home: Gabriel Landeskog, Dec. 16, 2017 vs. Tampa Bay Road: Carl Soderberg, Jan. 14, 2019 at Toronto

HAT TRICK BY AN OPPONENT

Alexander Radulov, March 7, 2019 at Dallas

FOUR-GOAL GAME BY AN AVALANCHE PLAYER

Mike Ricci (5 goals), Feb. 17, 1994 at San Jose

FOUR-GOAL GAME BY AN OPPONENT

Anze Kopitar, March 22, 2018 vs. Los Angeles

FIVE-GOAL GAME BY AN AVALANCHE PLAYER

Mike Ricci, Feb. 17, 1994 at San Jose

FIVE-GOAL GAME BY AN OPPONENT

Never

NATURAL HAT TRICK BY AVALANCHE PLAYER

Joe Sakic, March 13, 2003 at Columbus

HAT TRICK BY AN AVALANCHE DEFENSEMAN

Sandis Ozolinsh, Dec. 6, 1999 vs. Vancouver

HAT TRICK IN A LOSING GAME

Gabriel Landeskog, Dec. 16, 2017 vs. Tampa Bay

TWO HAT TRICKS IN ONE GAME

Dec. 14, 1985 vs. New Jersey (M. Goulet, B. Ashton)

THREE HAT TRICKS IN ONE GAME

Feb. 22, 1981 at Washington (Anton Stastny, Peter Stastny, Jacques Richard)

'GORDIE HOWE' HAT TRICK

J.T. Compher, Dec. 14, 2018 at St. Louis

AVALANCHE PLAYER WITH 5-POINT GAME

Nathan MacKinnon, March 2, 2018 vs. Minnesota

AVALANCHE DEFENSEMAN WITH 5-POINT GAME

Tyson Barrie, Feb. 20, 2018 at Vancouver

AVALANCHE PLAYER WITH FOUR ASSISTS

Tyson Barrie, Jan. 19, 2019 vs. Los Angeles

AVALANCHE PLAYER SCORING THREE PPG

Andrew Brunette, Dec. 19, 2006 at Edmonton

AVALANCHE PLAYER SCORING TWO SHG

J.T. Compher, Nov. 23, 2018 at Arizona

AVALANCHE PLAYER WITH 30 OR MORE PIM

Cody McLeod (30), Feb. 14, 2015 vs. Dallas

50-SAVE GAME BY AVALANCHE GOALIE

Home: Semyon Varlamov, Nov. 2, 2017 vs. Carolina Road: Semyon Varlamov, Jan. 6, 2015 at Chicago

AVALANCHE SCORED 10+ GOALS

Home: Dec. 5, 1995 vs. San Jose (12-2) Road: March 26, 1995 at Ottawa (11-4)

AVALANCHE ALLOWED 10+ GOALS

Home: Nov. 10, 1991 vs. Washington (3-10) Road: Dec. 10, 2016 at Montreal (1-10)

AVALANCHE HAD 50+ SHOTS

April 4, 2017 vs. Chicago (51)

AVALANCHE ALLOWED 50+ SHOTS

Nov. 2, 2017 vs. Carolina (60)

AVALANCHE GOALTENDER SCORED A GOAL

Never

OPPONENT GOALTENDER SCORED A GOAL

Never

AVALANCHE OVERCAME 4-GOAL DEFICIT TO WIN

Home: Oct. 16, 2007 vs. Calgary (down 0-4, won 5-4) Road: March 3, 1999 at Florida (down 0-5, won 7-5)

AVALANCHE SCORE IN FINAL 10 SECONDS OF REGULATION TO FORCE OVERTIME

Nathan MacKinnon, Jan. 17, 2015 at Tampa Bay (score with 0:07 remaining, Avs lost 3-2 in shootout)

AVALANCHE SYSTEM

A PTS	40 40 15 15 21 21 21 21 21 21 21 21 21 21 21 21 21		23 29 23 37 3 6 8 11	25 1 25 40 40 54	0 15 26		3 3 14 26 1 6	41 75 11 19	20 23 43 43 43 44 58 64 102 21 12 12 12 12 12 12 12 12 12 12 12 12	10 16 23 87 63 63 63 63	7 29 14 22 35 66 7 9	59 71 15 27 27 27 27 27 27 27 27 27 27 27 27 27
		76 76 82 82 82 66 66		7				USSIR JI.) 73 .) 51	82 312 Ten) 71 71 72 32 65 53 .) 65 64			
2018-19 CLUB Colorado (AHL)	Odan (EC/HJ) Rouyn-Cardy VEGAS Boston Univ (H-East)	Cobrado (Art.) WASAINGTON Brandon (MHL) COLORADO COLORADO COLORADO	oran (ECHL) SAN JOSE COLORADO COlorado (AHI)	Colorado (AHL) COLORADO Regina (WHL) Lethbridge (WHL)	Colorado (AHL) COLORADO	Colorado (AHL)	Colorado (AHL) Yaroslavi (Russia KHL)	Taloslavi Z (Nu COLORADO Colorado (AHL)	OLDIN (EACH) COLUGADO HOSTON (AH) NOTE DEM (SI) (SI) NOTE DEM (SI)	COLUTADO U. of Minn. (Big Ten) COLORADO Hamilton (OHL)	UShawa (UHL) Colorado (AHL) Penn State (Big Ten) St. Andrew's Col. (CAHS) St. Andrew's Col. (CAHS)	Sioux City, (USHL) Chicago (AHL) U. Neb-Omaha (NCHC) COL ORADO
BORN 08/17/98	07/25/01 03/06/85 07/30/99	02/09/95 01/07/00 12/24/89 04/08/95 11/17/97	04/13/92 th. 04/23/94	12/14/96 07/04/99	03/14/98	10/06/90 08/12/96	10/02/99 10/17/99	11/23/92 03/05/98	09/01/95 02/01/90 08/27/98 05/06/01 03/04/95 11/05/92 11/05/92	05/31/00 10/29/96 06/14/98	07/10/98 08/12/97 10/07/00	02/25/92 01/03/00
PLACE OF BIRTH Brampton, Ontario	Trois-Rivieres, Quebec Le Blanc-Mesnil, France Halifax, Nova Scotia	Klagenfurt, Austra Surrey, B.C. Brandon, Manitoba Northbrook, III. Halton Hills, Ontario	Raahe, Finland Macomb Township, Mich.	Joliette, Quebec Portage, Manitoba	St. Albert, Alberta	London, Ontario Orsk, Russia	Brno, Czech Republic Raleigh, North Carolina	Stockholm, Sweden Brandon, Manitoba	Halfax, Nova Scotla Fort Lauderdale, Ra Fort Lauderdale, Ra Aurora, Offstro Vancouver, B.C. St. John's Newfoundland Cholepatriek, Rissal Long Beach, Calif. Missouri Oly, Teass	Naantali, Finland Nousiainen, Finland Grimsby, Ontario	Magnitogorsk, Russia Moscow, Russia Halifax, Nova Scotta	Orland Park, Illinois Raleigh, North Carolina Graenwich, Com
ა ⊣	811		ш _	- ч	_		ш _		88181118		- L - R	8 J J
WT 205	192 198 186	201 184 190 195	180	210	187	192 194	190 180	215 180	200 210 200 200 210 185 175	195 215 190	200 180 182	165 155 215
∓ 6-1	6-1 6-0 6-2	6-3 6-0 6-0 6-2	6-0	6-3	5-11	6-0	6-2 5-10	6-0	6-0 6-1 6-3 6-0 5-10 6-4 6-4 6-0	6-2 6-4 6-1	6-1 5-9 6-1	5-8 5-10 6-1
POS LW	RW C C C	C.RRW LIW LIW C	RW	LW	O	00	RW	LW LW	\$\frac{1}{2}\frac{1}{2	C RW	ა‱ა	MT/O
FORWARDS (37) BARRON, Travis	BEAUCAGE, Alex BELLEMARE, Pierre-Edouard BOWERS, Shane	BURAKOVSKY, Andre BURZAN, Luka CALVERT, Matt COMPHER, J.T. DICKINSON, Josh	DONSKOI, Joonas DRIES, Sheldon	GREER, A.J. HENRY, Nick	JOST, Tyson	KADRI, Nazem KAMENEV, Vladislav	KAUT, Martin KOVALENKO, Nikolai	LANDESKOG, Gabriel LEWIS, Ty	MacKINNON, Nathan MGRNA, Jayson MORRSON, Cam MUTALA, Sasha NEWHOOK, Alex NICHUSHKN, Valeri NIETO, Math O'CONNOR, Logan	RANTA, Sampo RANTANEN, Mikko SAIGEON, Brandon	SHVYREV, Igor SMIRNOV, Denis STIENBURG, Matthew	TYNAN, T.J. WEISS, Tyler WILSON, Colin

AVALANCHE SYSTEM

DEFENSEMEN (22)	POS	토	M	s	PLACE OF BIRTH	BORN	2018-19 CLUB	СБ	5	A	PTS	PIM	
ALT, Mark	О	6-4	201	Ж	Kansas City, Mo.	10/18/91	Colorado (AHL)	61	9	13	19	8	
ANDERSON, Josh	0	6-3	230	_	Nanaimo, B.C.	08/29/98	COLORADO Utah (ECHL)	22	o –	0 9	0 ~	88	
O Morro	c	4	000	_	Montroal Ousboo	00/66/60	Colorado (AHL)	- ¢	0 +	0 0	0 -	0 5	
BOIKOV, Sergei	00	6-2	198		Khabarovsk, Russia	01/24/96	Colorado (AHL)	21		9	=	74	
A A A CAN	c	·	5	-		70077	Utah (EOHL)	- 5	0 8	0 ‡	0 7	0 8	
BYRAIN, BOWER		-0	B 6	_ 6	Cranbrook, B.C. Beulder Celemas	06/13/01	Note: Demo (Pig Tea)	/9	97	£ ,	_ <	g °	
COLE, lan		6-1	532	د ے	Ann Arbor, Mich.	02/21/89	COLORADO	23	0 0	ა ლ	ა ნ	112	
CONNAUTON, Kevin	٥	6-2	205		Edmonton, Alberta	02/23/90	ARIZONA	20	-	7	00	22	
GIRARD, Samuel	О	5-10	170	٦	Roberval, Quebec	05/12/98	COLORADO	82	4	83	27	9	
GRAVES, Ryan	O	9-2	220	_	Yarmouth, Nova Scotia	05/21/95	Colorado (AHL)	32	% c	~ c	o 10	% %	
HELLESON, Drew	O	6-3	190	8	Farmington, Minnesota	03/26/01	U.S. Nat'I (NTDP)	64	വ	1 20	23	8	
JOHNSON, Erik	O	6-4	225	В	Bloomington, Minn.	03/21/88	COLORADO	80	7	18	25	88	
LENERMANN, Nick	О	5-11	190	_	Edina, Minnesota	09/14/98	Notre Dame (Big Ten)	23	-	-	2	0	
LINDHOLM, Anton	Ω	5-11	191	_	Skelleftea, Sweden	11/29/94	Colorado (AHL)	22	-	7	00	16	
NA CONTRACTOR	c	c	000	-	C	00,000	COLORADO	2 0	0 +	0	0 +	0 0	
MacDUNALD, Jacob		0-9	504	_	Portiand, Uregon	02/20/93	PLUKIUA Springfold (A HI.)	2 5	- 5	0 0	- 67	0 6	
MAKAR, Cale	О	5-11	187	~	Calgary, Alberta	10/30/98	Univ. of Mass. (H-East)	41	± 9	3 8	49 5	3 6	
							COLORADO		! '		! !	'	
MELOCHE, Nicolas	0	6-3	205	æ .	LaSalle, Quebec	07/18/97	Colorado (AHL)	32	9	12	21	23	
RENOUF, Dan		6-3	198		Pickering, Ontario	06/01/94	Charlotte (AHL)	74	2 1	22 53	24	121	
noorly, calle	۵	5	001	_	vaxju, oweden	02/02/34	TOBONTO	₹ 4		g C	9	9 0	
TIMMINS, Conor		6-2	185	8	St. Catharines Ontario	09/18/98		. =	red – Did I	Not Play		•	
ZADOROV, NIKita	0	9-9	235	: _	Moscow, Russia	04/16/95	COLORADO	2	_	_		75	
ZHURAVLYOV, Danila	O	0-9	163	٦	Nizhny Novgorod, Russia	04/08/00	Bars Kazan (Russia 2)	9.	0	co o	C)	00 0	
							Irdis Kazan (Kussia Jr.)	4	0	0	0	0	
GOALTENDERS (6)		토	M	o	PLACE OF BIRTH	BORN	2018-19 CLUB	GP W	_	T SO	GAA	%AS	
ANNUNEN, Justus		6-4	210	_	Kempele, Finland	03/11/00	Karpat Jr. (Finland Jr.)				. 8		
							Natibat (Filliatio) Hermes (Finland 2)		. ∞				
FRANCOUZ, Pavel		0-9	179	æ	Plzen, Czech Republic	06/20/90	Colorado (AHL)	49 27	17	800	2.68	918	
GRUBAUER, Philipp		6-1	188	٦	Rosenheim, Germany	11/25/91	COLORADO	37 18	9 6	200			
MINER, Trent SHMAKOV Shamil		6-1	182		Brandon, Manitoba	02/05/01	Vancouver (WHL)		٦ -	2 -			
WERNER, Adam		6.5	205	. <u> </u>	Mariestad, Sweden	05/02/97	Farjestad (Sweden)	26 15	9	် - က	202		

-- ----



JOSH ANDERSON

DEFENSEMAN – SHOOTS LEFT BORN: AUGUST 29, 1998 – NANAIMO, B.C. 6-3, 230 LBS

COLORADO'S THIRD SELECTION (THIRD ROUND, 71st OVERALL) IN THE 2016 NHL DRAFT

PLAYING RECORD

				REGU	JLAR S	EASON			P	LAYO	FFS		
SEASON	CLUB	LEAGUE	GP	G	Α	PTS	PIM	GP	G	Α	PTS	PIM	
2013-14	South Island	BCMML	34	1	13	14	72	2	0	0	0	8	
	Prince George	WHL	2	0	0	0	2	-	-	-	-	-	
2014-15	Prince George	WHL	42	2	2	4	52	2	0	0	0	0	
2015-16	Prince George	WHL	39	1	5	6	86	-	-	-	-	-	
2016-17	Prince George	WHL	69	3	8	11	75	6	0	0	0	12	
2017-18	Prince George	WHL	25	1	6	7	42	-	-	-	-	-	
	Swift Current	WHL	29	2	5	7	32	26	0	2	2	15	
2018-19	Utah	ECHL	55	1	6	7	88	5	0	0	0	7	
	Colorado	AHL	1	0	0	0	0	-	-	-	-	-	

2018-19: Spent his first professional season with the Utah Grizzlies (ECHL), appearing in 55 regular-season games (1g/6a) and five playoff contests (0g/0a)... Also dressed in one game for the Colorado Eagles (AHL). 2017-18: Was acquired by Swift Current from Prince George on Jan. 7, and helped the Broncos capture the Ed Chynoweth Cup as Western Hockey League champions and advance to the 2018 Memorial Cup...Signed

a three-year, entry-level contract with the Avalanche on March 29. **Other:** Missed the second half of the 2015-16 season with Prince George due to a back injury he suffered on Jan. 16... Appeared in five games with Canada White at the World Under-17 Hockey Challenge in 2014-15... Picked No. 3 overall in the first round of the 2013 WHL Bantam Draft by Prince George.



JUSTUS ANNUNEN

GOALTENDER – CATCHES LEFT BORN: MARCH 11, 2000 – KEMPELE, FINLAND 6-4, 210 LBS COLORADO'S SECOND SELECTION (THIRD ROUND, 64th OVERALL) IN THE 2018 NHL DRAFT

PLAYING RECORD

					REG	ULA	AR SEA	SON							PLA	OFF:	S		
SEASON	CLUB	LGE	GP	W	L	Т	MNS	GA	S0	GAA	SV%	GP	W	L	MNS	GA	S0	GAA	SV%
2016-17	Karpat U18	Fin U18	30	-	-	-	-	-	-	-	.926	5	-	-	-	-	-	-	.922
2017-18	Karpat Jr.	Finland Jr.	26	-	-	-	-	-	-	2.31	.907	12	-	-	-	-	-	1.83	.935
	Karpat	Finland	1	-	-	-	-	-	-	4.00	.892	-	-	-	-	-	-	-	-
2018-19	Karpat Jr.	Finland Jr.	-	-	-	-	-	-		-	-	6	-	-	-	-	-	1.50	.930
	Karpat	Finland	1	0	0	1	61	4	0	4.00	.818	-	-	-	-	-	-	-	-
	Hermes	Finland 2	22	13	8	Ω	_	-	-	2 77	891	-	-	-	_	-	-	_	-

2018-19: Posted a 13-8 record with a 2.77 goals-against average for Hermes, who compete in Finland's second-highest hockey league, Mestis. Also appeared in one contest for Karpat...Joined Karpat Jr. for the playoffs and posted a 1.50 GAA and .930 50% in six appearances in helping his team win the Jr. A SM-liiga championship. 2017-18: Was the recipient of the Jorma Valtonen Award as the Jr. A SM-liiga's best goal-tender and was named to the league's First All-Star Team...Played 26 regular-season games for Karpat Jr. and added a 1.83 goals-against average and .935 save percentage in

12 postseason contests...Also appeared in one contest for Karpat in Finland's top professional league (Liiga)...Helped Finland capture the gold medal at the 2018 IIHF Under-18 World Championship in Russia, fashioning a 6-0 record with a 2.00 goals-against average and .914 save percentage in six tournament games. **Other:** Was rated as the fourth-best international goalie on NHL Central Scouting's final rankings for the 2018 NHL Draft...Represented Finland at the Under-17 World Hockey Challenge, recording a 3.05 GAA and .904 Sy% in three contests.

AVALANCHE SYSTEM



TRAVIS BARRON

LEFT WING – SHOOTS LEFT BORN: AUGUST 17, 1998 – BRAMPTON, ONTARIO 6-1, 205 LBS COLORADO'S SIXTH SELECTION (SEVENTH ROUND, 191st OVERALL) IN THE 2016 NHL DRAFT

PLAYING RECORD

				REGU	JLAR S	EASON			P	LAYU	JFFS		
SEASON	CLUB	LEAGUE	GP	G	Α	PTS	PIM	GP	G	Α	PTS	PIM	
2014-15	Ottawa	OHL	64	12	9	21	22	6	1	1	2	4	
2015-16	Ottawa	OHL	60	13	24	37	26	5	2	4	6	11	
2016-17	Ottawa	OHL	59	13	21	34	62	4	1	0	1	16	
2017-18	Ottawa	OHL	67	21	36	57	91	5	1	4	5	6	
	San Antonio	AHL	2	0	2	2	0	-	-	-	-	-	
	Colorado	ECHL	-	-	-	-	-	20	2	5	7	17	
2018-19	Colorado	AHL	38	3	2	5	37	-	-	-	-	-	
	Utah	ECHL	12	2	6	8	17	5	1	0	1	21	

2018-19: Spent most of his first full professional season with the Colorado Eagles (AHL) but also saw time with the Utah Grizzlies (ECHL). 2017-18: Played his final season with the Ottawa 67's (OHL) before making his professional debut with San Antonio (AHL) and eventually helping the Colorado Eagles win the Kelly Cup as ECHL champions...Captained the 67's for the second straight year and finished third on the team with 57 points (21g/36a) in 67 games...Also ranked third on the club in assists and led the team with 91 penalty minutes...Was voted the "Hardest Worker" and "Best Body Checker" in the OHL Eastern Conference Coaches Poll...Signed a three-year entry-level contract with the Avalanche on March 29...Added five points (1g/4a) in five OHL playoff games...Signed an ATO with San Antonio on April 2 and appeared in the Rampage's final two games of the season, making his professional debut

on April 6 at Cleveland...Joined the Colorado Eagles for the start of the playoffs and recorded seven points (2g/5a) in 20 postseason contests. 2016-17: Served as team captain of the Ottawa 67's after being appointed on Oct. 14. Otther: Prior to joining the 67's, he played for Toronto Junior Canadiens of the Greater Toronto Minor Midget Hockey League...Was picked No. 3 overall by the Ottawa 67's in the first round of the 2014 OHL Priority Selection...Played for Canada White at the World Under-17 Hockey Challenge in 2014-15. Personal: His uncle, Andrew Cassels, was drafted 17th overall by the Montreal Canadiens in 1987 and skated in 1,015 career NHL games with the Canadiens, Hartford Whalers, Calgary Flames, Vancouver Canucks, Columbus Blue Jackets and Washington Capitals... His cousin, Cole Cassels, was selected 85th overall by the Canucks in the 2013 NHL Draft.



ALEX BEAUCAGE

RIGHT WING – SHOOTS RIGHT BORN: JULY 25, 2001 – TROIS-RIVIERES, QUEBEC 6-1, 192 LBS COLORADO'S FIFTH SELECTION (THIRD ROUND, 78th OVERALL) IN THE 2019

PLAYING RECORD

				KEG	JLAK S	EASUN			۲	LAY	JFFS		
SEASON	CLUB	LEAGUE	GP	G	Α	PTS	PIM	GP	G	Α	PTS	PIM	
2017-18 2018-19	Rouyn-Noranda Rouyn-Noranda	QMJHL QMJHL	56 68	13 39	24 40	37 79	37 44	7 16	1 5	0 11	1 16	0 6	

2018-19: Registered 79 points (39g/40a) in 68 regular-season games and added 16 points (5g/11a) in 16 playoff contests to help Rouyn-Noranda capture the President's Cup as QMJHL champions and win the Memorial Cup. . Had two points (1g/1a) in five contests during the Memorial Cup tournament in Halifax,

Nova Scotia...His 79 points ranked third among all Huskies players who spent the entire year with the team...Led the team with 14 power-play goals. **Other:** Suited up for Team Canada Black at the 2017 Under-17 World Hockey Challenge and tallied three points (2g/1a) in five games.



SERGEI BOIKOV

DEFENSEMAN – SHOOTS LEFT BORN: JANUARY 24, 1996 – KHABAROVSK, RUSSIA 6-2, 195 LBS

COLORADO'S SIXTH SELECTION (SIXTH ROUND, 161st OVERALL) IN THE 2015 NHL DRAFT

PLAYING RECORD

		REGULAR SEASON								PLAYOFFS					
SEASON	CLUB	LEAGUE	GP	G	Α	PTS	PIM	GP	G	Α	PTS	PIM			
2013-14	Drummondville	QMJHL	68	2	10	12	89	11	0	1	1	8			
2014-15	Drummondville	QMJHL	64	3	18	21	64	-	-	-	-	-			
2015-16	Drummondville	QMJHL	52	6	20	26	73	4	0	0	0	6			
	San Antonio	AHL	4	0	0	0	0	-	-	-	-	-			
	Russia	WJC	7	0	0	0	6	-	-	-	-	-			
2016-17	San Antonio	AHL	63	3	13	16	69	-	-	-	-	-			
	Colorado	ECHL	7	1	1	2	2	18	3	7	10	12			
2017-18				-	NJURE	D -									
2018-19	Colorado	AHL	56	1	10	11	74	4	0	0	0	4			
	Utah	FCHI	1	Ω	0	0	Ω	-	_	_	_	-			

2018-19: Skated in 56 regular-season games (1g/10a) and four postseason contests (0g/0a) for the AHL's Colorado Eagles... Also dressed in one game for Utah (ECHL). 2017-18: Missed the entire season due to a shoulder injury he suffered during an Avalanche preseason game on Sept. 21 vs. Dallas. 2016-17: Spent the majority of his first professional season with the San Antonio Rampage (AHL) while also helping the Colorado Eagles (ECHL) win the 2017 Kelly Cup. 2015-16:

Spent his final season with Drummondville (QMJHL) before joining San Antonio as an amateur tryout...Won a silver medal with Russia at the 2016 IIHF World Junior Championship in Finland...Played for Russia at the Super Series vs. Team QMJHL...Signed a three-year, entry-level contract with the Avalanche on May 27. **Other:** Competed for Russia at the 2013 Ivan Hilinka Memorial Tournament.



SHANE BOWERS

CENTER - SHOOTS LEFT

BORN: JULY 30, 1999 - HALIFAX, NOVA SCOTIA

-2. 186 LBS

ACQUIRED FROM OTTAWA, WITH ANDREW HAMMOND, 1ST ROUND PICK IN 2019, 3RD ROUND PICK IN 2019, AS WELL AS SAMUEL GIRARD, VLADISLAV KAMENEV, 2ND ROUND PICK IN 2018 FROM NASHVILLE. AVS SENT MATT DUCHENE TO OTTAWA, NASHVILLE RECEIVED KYLE TURRIS FROM OTTAWA, NOV. 5, 2017

PLAYING RECORD

				REGI	EASON	PLAYOFFS							
SEASON	CLUB	LEAGUE	GP	G	Α	PTS	PIM	GP	G	Α	PTS	PIM	
2015-16	Waterloo	USHL	56	15	18	33	16	9	0	2	2	0	
2016-17	Waterloo	USHL	60	22	29	51	20	6	2	1	3	2	
2017-18	Boston University	Hockey East	40	17	15	32	14	-	-	-	-	-	
2018-19	Boston University	Hockey East	37	11	10	21	25	-	-	-	-	-	
	Colorado	AHL	4	0	0	0	2	4	0	1	1	0	
	Canada	W IC	5	n	2	2	2	l _		_	_		

2018-19: Tallied 21 points (11g/10a) in 37 games during his sophomore season at Boston University...Finished fourth on the team in points and ranked third in goals... Competed for Team Canada at the 2019 IIHF World Junior Championship in British Columbia, tallying two points (0g/2a)...Signed a three-year, entry-level contract beginning with the 2019-20 season on March 29 and reported to the Colorado Eagles on an Amateur Tryout Contract (ATO)...Appeared in four regular-season games for the Eagles (0g/0a) and also four Calder Cup Playoff contests (0g/1a)...Finished his college career with 53 points (28g/25a) in 77 NCAA outings. 2017-18: Named to the Hockey East All-Rookie Team as a freshman at Boston University...Appeared in all 40 games and finished second on the Terriers in goals (17) and third in points (32)...Had a team-best +16 plus/minus rating and tied for the school lead

in game-winning goals (4)...Led all Hockey East freshmen in scoring and was named a Hockey East Honorable Mention All-Star. 2016-17: Named to the All-USHL Third Team in his second season with Waterloo...Totaled 51 points (22g/29) in 60 games, tied for 10th among league scorers...Skated in the 2017 USHL/NHL Top Prospects Game...Played for Team Canada at 2016 Ivan Hlinka Memorial Tournament. 2015-16: Earned USHL All-Rookie Second Team honors after finishing ninth among league rookies with 33 points (15g/18a) in 56 games for Waterloo. Other: Was selected by Ottawa in the first round (28th overall) of the 2017 NHL Draft...Prior to Waterloo, played for Halifax MacDonald's in the Nova Scotia Major Midget League, earning 2014-15 MVP honors after leading the league in points (52).

AVALANCHE SYSTEM



LUKA BURZAN

CENTER/RIGHT WING – SHOOTS LEFT BORN: JANUARY 7, 2000 – SURREY, B.C. 6-0, 184 LBS COLORADO'S SEVENTH SELECTION (SIXTH ROUND, 171st OVERALL) IN THE 2019 NHL DRAFT

PLAYING RECORD

				PLAYOFFS									
SEASON	CLUB	LEAGUE	GP	G	Α	PTS	PIM	GP	G	Α	PTS	PIM	
2015-16	Valley West	BCMML	29	16	31	47	28	7	4	13	17	2	
	Moose Jaw	WHL	1	0	0	0	0	1	0	0	0	0	
2016-17	Moose Jaw	WHL	66	14	13	27	18	7	0	3	3	0	
2017-18	Moose Jaw	WHL	42	6	13	19	10	-	-	-	-	-	
	Brandon	WHL	30	9	12	21	10	11	5	2	7	0	
2018-19	Brandon	WHL	68	40	38	78	10	-	-	-	-	-	

2018-19: Finished second on the Brandon Wheat Kings in goals (40), assists (38) and points (78)...Paced the team with six game-winning goals...His 40 goals tied for 10th in the WHL. Other: Split the 2017-18 season between Moose Jaw

and Brandon...Represented his country at the 2018 Hlinka Gretzky Cup, appearing in five games as Canada captured the gold medal.



BOWEN BYRAM

DEFENSEMAN – SHOOTS LEFT BORN: JUNE 13, 2001 – CRANBROOK, B.C. 6-1, 190 LBS

COLORADO'S FIRST SELECTION (FIRST ROUND, FOURTH OVERALL) IN THE 2019
NHL DRAFT

PLAYING RECORD

			REGULAR SEASON						PLAYOFFS					
SEASON	CLUB	LEAGUE	GP	G	Α	PTS	PIM	GP	G	Α	PTS	PIM		
2016-17	Vancouver	WHL	11	0	0	0	8	-	-	-	-	-		
	Lethbridge Midget AAA	AMHL	8	3	5	8	6	-	-	-	-	-		
	Yale Academy Prep	CSSHL	20	5	24	29	32	3	1	3	4	2		
2017-18	Vancouver	WHL	60	6	21	27	52	7	3	4	7	6		
2018-19	Vancouver	WHL	67	26	45	71	80	22	8	18	26	18		

2018-19: Was named to the WHL (West) First All-Star Team after recording 71 points (26g/45a) in 67 regular-season games for the Vancouver Giants...Led all WHL defensemen in goals and finished third in points...Added 26 points (8g/18a) in 22 playoff games, leading all skaters in assists and points to become the first defenseman to ever lead the WHL in postseason scoring. Other: Signed a three-year entry-level contract with the Avalanche on July 19, 2019...Was rated as the second-best North American skater in NHL Central Scouting's

final rankings for the 2019 draft, having moved up from the fourth spot in the mid-term rankings...Was the top-rated defenseman...Represented Team Canada at the 2018 IIHF U18 World Championship in Russia, recording one point (0g/1a) in five contests...Tallied four points (1g/3a) in five games to help his nation capture the 2018 Hillinka Gretzky Cup...Also suited up for Team Canada Red at the 2017 World Under-17 Hockey Challenge, registering five points (1g/4a) in six outings.



NATE CLURMAN

DEFENSEMAN – SHOOTS RIGHT BORN: MAY 8, 1998 – BOULDER, COLORADO 6-2, 205 LBS COLORADO'S FIFTH SELECTION (SIXTH ROUND, 161st OVERALL) IN THE 2016 NHL DRAFT

PLAYING RECORD

			PLAYOFFS										
SEASON CLUB		LEAGUE	GP	G	Α	PTS	PIM	GP	G	Α	PTS	PIM	
2013-14	Culver Acad. U16	USHS	42	1	9	10	18	-	-	-	-	-	
2014-15	Culver Acad. U16	USHS	39	2	16	18	12	-	-	-	-	-	
2015-16	Culver Academy	USHS	48	9	34	43	49	-	-	-	-	-	
2016-17	Culver Academy	USHS	36	8	24	32	6	-	-	-	-	-	
	Tri-City	USHL	2	0	0	0	2	-	-	-	-	-	
2017-18	Tri City	USHL	23	0	3	3	21	-	-	-	-	-	
	Des Moines	USHL	15	1	2	3	2	-	-	-	-	-	
	Sioux City	USHL	19	0	7	7	4	-	-	-	-	-	
2018-19	Notre Dame	Big Ten	39	0	3	3	8	-	-	-	-	-	

2018-19: Appeared in 39 of Notre Dame's 40 games during his freshman year (0g/3a)...Helped the Irish win the Big Ten tournament and advance to the NCAA Northeast Regional Final. 2017-18: Split the season between three teams in the United States Hockey League, the Tri-City Storm, Des Moines Buccaneers and Sloux City Musketeers. 2016-17: Registered 32 points (8g/24a) in 36 games as a senior at

Culver Academy... Ranked second on the team in assists, while leading all Culver defensemen in points... Finished with a team-high +32 plus/minus rating... Also skated in two games for Tri-City of the USHL. **Other:** Is the second Colorado-born player to be drafted by the Avalanche (J.D. Corbin 2004)... Played with the Rocky Mountain RoughRiders hockey program prior to his time at Culver.



JOSH DICKINSON

CENTER – SHOOTS LEFT BORN: NOVEMBER 17, 1997 – HALTON HILLS, ONTARIO 6-2, 195 LBS SIGNED BY COLORADO AS A FREE AGENT, APRIL 5, 2018

PLAYING RECORD

			REGULAR SEASON						PLAYOFFS					
SEASON	CLUB	LEAGUE	GP	G	Α	PTS	PIM	GP	G	Α	PTS	PIM		
2014-15 2015-16	Georgetown Georgetown	OJHL OJHL	54 47	8 23	15 30	23 53	27 62	11	1	1	2 12	8 22		
2015-16	Georgetown	OJHL	52	25 25	41	66	58	22	8	14	22	26		
2017-18	Clarkson University San Antonio	ECAC AHL	40 5	15 0	11	26	12	-	-	-	-	-		
2018-19	Colorado	AHL	21	1	3	4	4	-	-	-	-	-		
	Utah	FCHI	31	- 8	21	29	25	1 5	- 3	- 4	- /	()		

2018-19: Split his first professional season between the Colorado Eagles (AHL) and Utah Grizzlies (ECHL)...Led the Grizzlies in playoff scoring with seven points (3g/4a) in five postseason contests. 2017-18: Collected 26 points (15g/11a) in 40 games as a freshman at Clarkson University...His 15 goals ranked second on the team...At the conclusion of his freshman campaign on April 5, Dickinson signed a three-year, entry-level contract with Colorado beginning with the 2018-19

season and reported to San Antonio (AHL)...Recorded two assists in five games with the Rampage. **Other:** Prior to enrolling at Clarkson, he played three seasons with the Georgetown Raiders of the Ontario Junior Hockey League...Named the club's captain in 2016-17...Finished second on the team with 22 points (8g/14a) in 22 playoff games during the 2017 postseason, helping the Raiders capture its first Buckland Cup as league champions.

AVALANCHE SYSTEM



DREW HELLESON

DEFENSEMAN – SHOOTS RIGHT BORN: MARCH 26, 2001 – FARMINGTON, MINNESOTA 6-3, 190 LBS COLORADO'S THIRD SELECTION (SECOND ROUND, 47th OVERALL) IN THE 2019 NHL DRAFT

PLAYING RECORD

				PLAYOFFS									
SEASON	CLUB	LEAGUE	GP	G	Α	PTS	PIM	GP	G	Α	PTS	PIM	
2017-18	Team USA	USHL	34	2	16	18	14	8	2	5	7	6	
	U.S. Nat'l U-17	NTDP	61	5	35	40	28	-	-	-	-	-	
2018-19	Team USA	USHL	28	4	7	11	18	-	-	-	-	-	
	U.S. Nat'l U-18	NTDP	64	5	18	23	28	-	-	-	-	-	

Has committed to Boston College for the 2019-20 season. 2018-19: Spent his second season with the U.S. National Team Development Program...Notched 23 points (§9/18a) in 64 contests for the Under-18 team and added 11 points (4g/7a) in 28 games for Team USA during USHL play...Recorded three points (0g/3a) in seven contests at the 2019 IIHF Under-18 Men's

World Championship in Sweden to help the United States capture the bronze medal. Other: Paced all USNTDP defensemen with 40 points (5g/35a) in 61 games in 2017-18...Earned a gold medal with Team USA at the 2018 Under-17 World Hockey Challenge, tallying one point (0g/1a) in six outings.

-- ----



NICK HENRY

RIGHT WING - SHOOTS RIGHT

BORN: JULY 4, 1999 - PORTAGE, MANITOBA

5-11, 190 LBS

COLORADO'S THIRD SELECTION (FOURTH ROUND, 94th OVERALL) IN THE 2017
NHL DRAFT

___...

PLAYING RECORD

			REGULAR SEASON						PLAYOFFS					
SEASON	CLUB	LEAGUE	GP	G	Α	PTS	PIM	GP	G	Α	PTS	PIM		
2015-16	Portage	MJHL	50	26	35	61	38	12	8	6	14	12		
2016-17	Regina	WHL	72	35	46	81	49	22	4	8	12	12		
2017-18	Regina	WHL	53	14	15	29	32	7	3	1	4	6		
2018-19	Regina	WHL	25	15	25	40	24	-	-	-	-	-		
	Lethbridge	WHL	44	14	40	54	42	7	4	2	6	4		
	Colorado	AHL	3	0	0	0	2	2	0	0	0	2		

2018-19: Split his final WHL season between Regina and Lethbridge...Recorded 40 points (15g/25a) in 25 games for the Pats before being traded to Lethbridge, where he had 54 points (14q/40a) in 44 contests...Henry's 94 combined points finished seventh in the WHL scoring race, while his 65 assists tied for second among all skaters...Added six points (4g/2a) in seven playoff outings for the Hurricanes...Signed a three-year, entry-level contract with the Avalanche on March 1...Reported to the Colorado Eagles on an ATO, where he appeared in three regular-season games and two postseason contests. 2017-18: Missed the start of the campaign with Regina while recovering from offseason shoulder surgery, which forced him to sit out the first 19 games...Participated in the 2018 Memorial Cup for the host Pats, where he tied for the tournament lead with five goals and tied for third among all skaters with seven points...Recorded a hat trick in the round-robin finale of the Memorial Cup on May 23 against Swift Current, helping Regina win 6-5. 2016-17: Finished second among WHL rookies in scoring with 81 points (35g/46a) in 72 games for the Regina Pats...Was also second among first-year players in goals and assists, and was one of only four WHL rookies to dress in every regular-season game...Led all WHL rookies in plus/ minus rating (+32) and power-play goals (13)...Finished tied for third on the Pats in goals, and was fifth in both points and assists...Added 12 points (4g/8a) in 22 postseason games, ranking him fourth among WHL rookies in playoff scoring. Other: Was named the Manitoba Junior Hockey League Rookie of the Year and was selected to the MJHL All-Rookie Team with his hometown Portage Terriers in 2015-16...Recorded 61 points (35g/46a) in 50 regular-season games and added 14 points (8g/6a) in 12 playoff contests to help the Terriers win the MJHL Championship.



MARTIN KAUT

RIGHT WING – SHOOTS RIGHT BORN: OCTOBER 2, 1999 – BRNO, CZECH REPUBLIC 6-2, 190 LBS COLORADO'S FIRST SELECTION (FIRST ROUND, 16th OVERALL) IN THE 2018 NHL DRAFT

PLAYING RECORD

		REGULAR SEASON								PLAYOFFS					
SEASON CLU	CLUB	LEAGUE	GP	G	Α	PTS	PIM	GP	G	Α	PTS	PIM			
2015-16	Pardubice U-18	Czech U-18	13	6	13	19	12	6	6	7	13	10			
2016-17	Pardubice Jr.	Czech Jr.	22	4	12	16	24	-	-	-	-	-			
	Pardubice	Czech	26	0	1	1	6	-	-	-	-	-			
2017-18	Pardubice	Czech	38	9	7	16	14	7	3	2	5	4			
	Czech Republic	WJC	7	2	5	7	6	-	-	-	-	-			
2018-19	Colorado	AHL	63	12	14	26	34	4	2	0	2	4			
	Czech Republic	WJC	5	3	1	4	14	-	-	-	-	-			

2018-19: Recorded 26 points (12g/14a) in 63 games with the Colorado Eagles (AHL) during his first season in North America...Finished second on the team in games played and was seventh in points...Represented the Czech Republic at the 2019 IIHF World Junior Championship where he scored a team-high three goals and finished tied for first on the squad with four points in five games...Went on to rank second on the Eagles with two goals (2g/0a) in four games during the Calder Cup Playoffs. 2017-18: Spent the season with HC Dynamo Pardubice in the Czech Republic's top professional league...Represented his country at the 2018 IIHF World Junior Championship in Buffalo, N.Y., where he ranked fourth on the team with seven points (2g/5a) in seven games en

route to a fourth-place finish at the tournament. 2016-17: Split the campaign with Pardubice and its junior team... Represented the Czech Republic at the 2017 IIHF World Under-18 Championship, finishing with two points (1g/1a) in five games...Helped his country win gold for the first time at the Ivan Hilnika Memorial Tournament in 2016, notching four points (1g/3a) in five games. Other: Was rated as the fourth-best international player in NHL Central Scouting's final rankings for the 2018 Draft...Was the second-highest rated forward on that list...Is the second-highest selection of a Czech-born player in franchise history (Vaclav Nedorost, 14th overall, 2000)... Registered two points (1g/1a) in five games for his country at the 2016 Under-17 World Hockey Challenge



NIKOLAI KOVALENKO

RIGHT WING – SHOOTS LEFT BORN: OCTOBER 17, 1999 – RALEIGH, NORTH CAROLINA 5-10, 180 LBS

COLORADO'S SEVENTH SELECTION (SIXTH ROUND, 171st OVERALL) IN THE 2018 NHL DRAFT

PLAYING RECORD

		REGULAR SEASON									PLAYOFFS				
SEASON	CLUB	LEAGUE	GP	G	Α	PTS	PIM	GP	G	Α	PTS	PIM			
2015-16	Loko Yaroslavl	Russia Jr.	4	4	1	5	0	-	-	-	-	-			
	Loko Yaroslavl Jr.	Russia Jr. 2	17	6	12	18	8	-	-	-	-	-			
2016-17	Loko Yaroslavl	Russia Jr.	35	3	11	14	35	3	0	1	1	12			
	Loko Yaroslavl Jr.	Russia Jr. 2	2	5	3	8	0	9	1	5	6	6			
2017-18	Loko Yaroslavl	Russia Jr.	33	10	21	31	34	13	1	11	12	22			
	Yaroslavl	KHL	2	0	0	0	0	4	0	0	0	7			
	Loko Yaroslavl Jr.	Russia Jr. 2	2	1	1	2	0	-	-	-	-	-			
2018-19	Yaroslavl	KHL	33	5	1	6	14	7	0	2	2	2			
	Loko Yaroslavl Jr.	Russia Jr.	-	-	-	-	-	11	3	6	9	8			
	Russia	W.IC	6	1	2	3	12	_	_	_	_	_			

2018-19: Spent his first full season in the KHL, skating in 33 regular-season games (5g/1a) and seven playoff contests (0g/2a) for YaroslavI...4so dressed in 11 MHL playoff contests for Loko YaroslavI...Won a bronze medal with his nation at the 2019 IIIHF World Junior Championship in British Columbia, tallying three points (1g/2a) in six games. 2017-18: Collected 31 points (10g/21a) in 33 games for Loko Yaroslavl of Russia's junior league, the MHL...Added 12 points, including a league-high 11 assists, in 13 postseason contests to help Yaroslavl capture the MHL championship...

Selected to the MHL All-Star Game...Also made his debut in the KHL for Lokomotiv Yaroslavl, skating in two regular-season games and four playoff contests. **Other:** Helped his country to a silver medal at the Under-17 World Hockey Challenge. **Personal:** Is the son of former Avalanche forward Andrei Kovalenko, who was drafted by the Quebec Nordiques in 1990 and recorded 379 points (173g/206a) in 620 career NHL games with Quebec/Colorado, Montreal, Edmonton, Philadelphia, Carolina and Boston...Andrei was playing for the Hurricanes when his son was born.

AVALANCHE SYSTEM



NICK LEIVERMANN

DEFENSEMAN – SHOOTS LEFT BORN: SEPTEMBER 14, 1998 – EDINA, MINNESOTA 5-11, 190 LBS COLORADO'S SEVENTH SELECTION (SEVENTH ROUND, 187th OVERALL) IN THE

2017 NHL DRAFT

PLAYING RECORD

				REGI	JLAR S	EASON			P	LAYO	FFS		
SEASON	CLUB	LEAGUE	GP	G	Α	PTS	PIM	GP	G	Α	PTS	PIM	
2014-15	Team Southwest	USHS	2	0	0	0	0	-	-	-	-	-	
	Eden Prairie	USHS	25	6	13	19	24	5	1	1	2	4	
2015-16	Team Northwest	USHS	20	5	3	8	4	-	-	-	-	-	
	Eden Prairie	USHS	25	10	22	32	16	6	3	7	10	4	
	Bloomington	USHL	1	0	0	0	0	-	-	-	-	-	
2016-17	Team Northwest	USHS	19	5	11	16	12	-	-	-	-	-	
	Eden Prairie	USHS	21	10	24	34	16	5	2	4	6	6	
	Bloomington	USHL	8	1	0	1	0	-	-	-	-	-	
2017-18	Penticton	BCHL	43	10	27	37	30	3	0	4	4	0	
2018-19	Notre Dame	Big Ten	23	1	1	2	0	-	-	-	-	-	

2018-19: Dressed in 23 games during his freshman season at Notre Dame, notching two points (1g/1a). 2017-18: Tallied 37 points (10g/27a) in 43 games for the Penticton Vees of the British Columbia Hockey League...Led all BCHL rookie defensemen in points while his 0.86 points-per-game average ranked fourth among all rookies...Leivermann's 27 assists tied for fourth among league newcomers...Added four points (0g/4a) in three playoff outings before suffering an injury and missing the remainder of the postseason. 2016-17: Served

as captain for the Eden Prairie High School Eagles...Also appeared in eight contests with the Bloomington Thunder (USHL)...Played three matches in the Minnesota state tournament (1g/1a)...Skated in 19 games with Team Northwest (USHS) and tallied 16 points (5g/11a)...Named to USHS All-USA Hockey Third Team. 2015-16: Recorded 32 points (10g/22a) in 25 games with Tean Prairie High School... Appeared in 20 games with Team Northwest (5g/3a)...Also played one game for the USHL's Bloomington Thunder.



TY I FWIS

LEFT WING – SHOOTS LEFT BORN: MARCH 5, 1998 – BRANDON, MANITOBA 6-0, 180 LBS SIGNED BY COLORADO AS A FREE AGENT, OCTOBER 3, 2017

PLAYING RECORD

				REGI	JLAR S	SEASON			P	LAYO)FFS		
SEASON	CLUB	LEAGUE	GP	G	Α	PTS	PIM	GP	G	Α	PTS	PIM	
2013-14	Brandon Midget AAA	MMHL	35	28	29	57	38	7	8	6	14	8	
2014-15	Brandon Midget AAA	MMHL	13	10	11	21	43	8	6	5	11	4	
	Brandon	WHL	2	0	0	0	0	3	0	0	0	0	
2015-16	Brandon	WHL	48	10	13	23	6	21	2	0	2	8	
2016-17	Brandon	WHL	70	30	38	68	40	4	0	3	3	0	
2017-18	Brandon	WHL	70	44	56	100	60	11	6	7	13	20	
2018-19	Colorado	AHL	51	8	11	19	32	-	-	-	-	-	
	Lltah	ECHI	7	5	Ω	12	1	5	Λ	2	2	4	

2018-19: Spent most of his first professional season with the Colorado Eagles (AHL) but also saw time with the Utah Grizzlies (ECHL)...Recorded 19 points (8g/11a) in 51 games for Colorado, finishing third among Eagles rookies in scoring... Tallied 13 points (5g/8a) in seven regular-season games for Utah and added three assists in five playoff contests. 2017-18: Led the Brandon Wheat Kings and finished tied for eighth in the Western Hockey League scoring race with 100 points (44g/56a) in 70 games...Also paced the Wheat Kings in goals and assists, tying him for 10th and 13th, respectively, in the WHL....Finished tied for fourth in the league with nine game-winning goals...Played for Team WHL at the Canada-Russia

Series...Added 13 points (6g/7a) in 11 playoff contests for the Wheat Kings, sharing the team lead in goals while finishing second in points and assists. 2016-17: Led the Brandon Wheat Kings in assists (38) and finished second in goals (30-tied) and points (68) in 70 games...Ranked first on the team in game-winning goals (6) and was second in power-play markers (11). 2015-16: Helped Brandon win the Ed Chynoweth Cup as WHL champions and advance to the 2016 Memorial Cup tournament...Dressed in all 21 WHL playoff contests (2g/0a) and in all three Wheat Kings contests at the Memorial Cup in Red Deer, Alberta. Other: Played with the Brandon Wheat Kings. Midget AAA program before joining the Brandon Wheat Kings.



JACOB MacDONALD

DEFENSEMAN - SHOOTS LEFT

BORN: FEBRUARY 26, 1993 - PORTLAND, OREGON

6-0, 204 LBS

ACQUIRED FROM FLORIDA IN EXCHANGE FOR DOMINIC TONINATO, JUNE 28, 2019

PLAYING RECORD

				REGI	JLAR S	EASON			P	LAYO	FFS	
SEASON	CLUB	LEAGUE	GP	G	Α	PTS	PIM	GP	G	Α	PTS	PIM
2009-10	Compuware U18	T1EHL U18	28	4	11	15	14	-	-	-	-	-
	Waterloo	USHL	29	4	6	10	8	2	0	0	0	0
2010-11	Waterloo	USHL	58	8	22	30	42	2	1	0	1	0
2011-12	Cornell University	ECAC	8	0	1	1	2	-	-	-	-	-
2012-13	Cornell University	ECAC	33	0	3	3	39	-	-	-	-	-
2013-14	Cornell University	ECAC	32	2	6	8	4	-	-	-	-	-
2014-15	Cornell University	ECAC	31	2	7	9	8	-	-	-	-	-
	Elmira	ECHL	8	1	2	3	2	-	-	-	-	-
2015-16	Elmira	ECHL	72	17	20	37	34	-	-	-	-	-
	Springfield	AHL	1	0	0	0	0	-	-	-	-	-
2016-17	Toledo	ECHL	30	7	19	26	24	-	-	-	-	-
	Albany	AHL	34	8	16	24	9	2	0	0	0	0
2017-18	Binghamton	AHL	75	20	35	55	35	-	-	-	-	-
2018-19	Florida	NHL	2	1	0	1	0	-	-	-	-	-
	Springfield	AHL	72	14	29	43	27	-	-	-	-	-
NHL TOTAL	.S		2	1	0	1	0	-	-	-	-	-

2018-19: Spent most of the 2018-19 campaign with the Springfield Thunderbirds (AHL), where he led all team defensemen with 43 points (14g/29a) in 72 games...Began the season with the Florida Panthers, scoring a goal in his NHL debut on Opening Night (Oct. 6) at Tampa Bay...Dressed in two games with Florida (1g/0a) before joining the Thunderbirds. Career: Signed with the Panthers as a free agent on July 2, 2018... Was named to the 2017-18 AHL First All-Star Team after he

paced all league blueliners with 55 points and 20 goals in 75 games for Binghamton...After a four-year career at Cornell University (2011-15), MacDonald spent most of his first professional campaign with the ECHL's Elmira Jackals in 2015-16, earning a spot on the ECHL All-Rookie Team...He then split the 2016-17 season between the ECHL (Toledo) and AHL (Albany) before joining Binghamton for the 2017-18 campaign.

AVALANCHE SYSTEM



JAYSON MEGNA

CENTER – SHOOTS RIGHT BORN: FEBRUARY 1, 1990 – FT. LAUDERDALE, FLORIDA

6-1, 195 LBS

SIGNED BY COLORADO AS A FREE AGENT, JULY 1, 2019

PLAYING RECORD

				REG	JLAR S	EASON			P	LAYO	FFS	
SEASON	CLUB	LEAGUE	GP	G	Α	PTS	PIM	GP	G	Α	PTS	PIM
2009-10	Cedar Rapids	USHL	56	11	15	26	62	5	0	0	0	6
2010-11	Cedar Rapids	USHL	60	30	28	58	45	8	4	3	7	4
2011-12	U. of Neb-Omaha	WCHA	38	13	18	31	27	-	-	-	-	-
2012-13	Wilkes-Barre/Scranton	AHL	56	5	7	12	28	12	2	3	5	0
2013-14	Wilkes-Barre/Scranton	AHL	25	9	6	15	4	13	1	2	3	4
	Pittsburgh	NHL	36	5	4	9	6	2	0	0	0	0
2014-15	Wilkes-Barre/Scranton	AHL	63	26	13	39	40	8	1	4	5	2
	Pittsburgh	NHL	12	0	1	1	14	-	-	-	-	-
2015-16	Hartford	AHL	68	15	29	44	22	-	-	-	-	-
	NY Rangers	NHL	6	1	1	2	2	-	-	-	-	-
2016-17	Utica	AHL	4	1	2	3	0	-	-	-	-	-
	Vancouver	NHL	58	4	4	8	6	-	-	-	-	-
2017-18	Utica	AHL	25	4	9	13	6	-	-	-	-	-
	Vancouver	NHL	1	0	0	0	0	-	-	-	-	-
2018-19	Hershey	AHL	71	20	23	43	34	9	4	4	8	6
NHL TOTAL	S		113	10	10	20	28	2	0	0	0	0

2018-19: Spent the 2018-19 campaign with the Hershey Bears, producing 43 points (200/23a) in 71 games for the Washington Capitals' AHL affiliate...Finished third on the team in goals and fourth in points...Added a team-high eight points (4g/4a) in nine postseason contests. Career: Has recorded 20 points (10g/10a) in 113 career NHL contests with the Pittsburgh Penguins, New York Rangers and Vancouver Canucks...Signed as a free agent with the Capitals on July 2, 2018...Missed 43 games with Utica during the 2017-18 AHL season due to injury (Dec. 20 to April 5)...Saw his most extensive NHL action in 2016-17, when he tallied eight points (4g/4a) in 58 games for the Canucks...Signed with Vancouver on July 1, 2016...Notched his first career multi-goal game on Dec. 8, 2016 at Tampa...Signed with the Rangers on July 1, 2015 and finished second on the Hartford Wolf Pack in scoring

with 44 points (15g/29a) in 68 games during the 2015-16 campaign...Made his NHL debut on Oct. 25, 2013 vs. NI slanders as a member of the Pittsburgh Penguins...Tallied his first NHL goal and first NHL assist in his second career game on Oct. 28, 2013 at Carolina...Appeared in two Stanley Cup Playoff games during Pittsburgh's first-round series against the Blue Jackets in 2014, making his NHL postseason debut on April 21, 2014 at Columbus...Played one season at the University of Nebraska-Omaha (2011-12) before signing with Pittsburgh as a free agent on Aug. 21, 2012...Prior to college, Megna spent two campaigns with the Cedar Rapids Roughriders in the USHL (2009-11)...Served as team captain during the 2010-11 season and tallied 58 points (30g/28a) in 60 games, getting named to the USHL All-Star Game and earning USHL First All-Star Team honors.



NICOLAS MELOCHE

DEFENSEMAN – SHOOTS RIGHT BORN: JULY 18, 1997 – LASALLE, QUEBEC 6-3, 205 LBS COLORADO'S THIRD SELECTION (SECOND ROUND, 40th OVERALL) IN THE 2015 NHL DRAFT

PLAYING RECORD

				REGU	JLAR S	EASON			P	LAYO	FFS		
SEASON	CLUB	LEAGUE	GP	G	Α	PTS	PIM	GP	G	Α	PTS	PIM	
2013-14	Baie-Comeau	QMJHL	54	6	19	25	47	22	0	8	8	8	
2014-15	Baie-Comeau	QMJHL	44	10	24	34	99	12	4	6	10	22	
2015-16	Baie-Comeau	QMJHL	25	8	8	16	54	-	-	-	-	-	
	Gatineau	QMJHL	28	5	12	17	38	9	1	2	3	10	
2016-17	Gatineau	QMJHL	26	7	14	21	38	-	-	-	-	-	
	Charlottetown	QMJHL	35	9	17	26	35	13	3	4	7	30	
2017-18	San Antonio	AHL	58	5	12	17	59	-	-	-	-	-	
	Colorado	ECHL	5	1	0	1	0	24	1	5	6	41	
2018-19	Colorado	AHL	55	6	15	21	53	4	0	2	2	0	

2018-19: Finished second among Colorado Eagles (AHL) defensemen with 21 points (6g/15a) in 55 games. ...His six goals tied for first among team defenders. ..Added two assists in four Calder Cup Playoff contests. 2017-18: Spent most of his first professional season with San Antonio (AHL) before joining the Colorado Eagles (ECHL) and helping them win the Kelly Cup. ..Skated in all 24 Kelly Cup Playoff games, tallying six points (1g/5a). 2016-17: Finished second among QMJHL defensemen with 16 goals and ranked seventh in scoring with 47 points (16g/31) in 61 combined games between Gatineau and Charlottetown...Posted a +33 combined plus/minus rating, fifth among league defensemen, and finished fourth among blueliners with eight power-play goals...Named to Team QMJHL for the CIBC Canada Russia Series...Signed an

entry-level contract with the Avalanche on March 6. 2015-16: Registered 33 points (13g/20a) and 92 penalty minutes 53 combined games between the Baie-Comeau Drakkar and Gatineau Olympiques of the QMJHL...Played in two contests for Team QMJHL in the Subway Super Series against Russia. 2014-15: Led all Baie-Comeau defensemen with 10 goals... Finished third on the team in penalty minutes (99)...Won a gold medal with Canada at the 2014 Ivan Hlinka Memorial Tournament. 2013-14: Was named to the QMJHL Rokokie All-Star Team with Baie-Comeau. .His 25 points ranked second among QMJHL rookie defensemen and set a Drakkar franchise record for scoring by a rookie defender...Added eight points (0g/8a) in 22 playoff games...Represented the QMJHL All-Stars at the 2014 Subway Super Series vs. Russia.



TRENT MINER

GOALTENDER – CATCHES LEFT BORN: FEBRUARY 5, 2001 – BRANDON, MANITOBA 6-1. 185 LBS

COLORADO'S EIGHTH SELECTION (SEVENTH ROUND, 202nd OVERALL) IN THE 2019 NHL DRAFT

PLAYING RECORD

					REG	ULA	R SEAS	SON						PLAY0	FFS		
SEASON	CLUB	LGE	GP	W	L	Т	MNS	S0	GAA	SV%	GP	W	L	MNS	S0	GAA	SV%
2017-18	Wheat Kings AA	A MMHL	20	-	-	-	-	-	1.64	.941	-	-	-	-	-	-	-
	Vancouver	WHL		3					4.20	.885	3	1	2	123	0	3.41	.901
2018-19	Vancouver	WHL	32	24	5	2	1876	3	1.98	.924	6	4	2	330	1	2.73	.885

2018-19: Posted a 24-5-2 record with a 1.98 goals-against average, .924 save percentage and three shutouts in 32 games with the Vancouver Giants...Ranked third among all WHL netminders in both goals-against average and save percentage...Went 4-2 in six postseason appearances. 2017-18:

Was named to the Manitoba AAA Midget Hockey League First All-Star Team after leading all netminders in GAA (1.64) and Sv% (.941) with the Brandon Wheat Kings Midget AAA team... Also appeared in nine regular-season games and three playoff contests with the Vancouver Giants.

AVALANCHE SYSTEM



CAM MORRISON

LEFT WING – SHOOTS LEFT BORN: AUGUST 27, 1998 – AURORA, ONTARIO 6-3. 210 LBS

COLORADO'S SECOND SELECTION (SECOND ROUND, 40th OVERALL) IN THE 2016 NHL DRAFT

PLAYING RECORD

				REGI	JLAR S	EASON			P	LAYO	DFFS		
SEASON	CLUB	LEAGUE	GP	G	Α	PTS	PIM	GP	G	Α	PTS	PIM	
2014-15	Aurora	OJHL	49	31	22	53	8	12	6	5	11	0	
2015-16	Youngstown	USHL	60	34	32	66	42	-	-	-	-	-	
2016-17	Notre Dame	Hockey East	40	12	12	24	12	-	-	-	-	-	
2017-18	Notre Dame	Big Ten	40	8	15	23	12	-	-	-	-	-	
2018-19	Notre Dame	Big Ten	32	11	10	21	12	-	-	-	-	-	

2018-19: Finished tied for third on the Irish with 11 goals as a junior...Helped the Irish win the Big Ten tournament and advance to the NCAA Northeast Regional Final...Scored the overtime winner in Notre Dame's 3-2 victory over Clarkson in the NCAA Northeast Regional Semifinal on March 29 in Manchester, New Hampshire. 2017-18: Appeared in all 40 games during his sophomore season at Notre Dame...Scored the overtime goal in Notre Dame's 3-2 victory over Ohio State in the Big Ten Tournament Championship game and was named to the Big Ten's All Tournament Team. 2016-17: Tallied 24 points (12g/12a) while appearing in all 40 games as a freshman at Notre Dame...Morrison's 24 points tied him for fifth on the team and seventh among Hockey East freshmen... Ranked fourth on the Fighting Irish in goals and shared the team lead with five power-play tallies...Scored twice in the

NCAA Northeast Regional Final against UMass-Lowell on March 26...Netted the Irish's only goal in their Frozen Four matchup against Denver on April 6 in Chicago. 2015-16: Named USHL Rookie of the Year after leading the Youngstown Phantoms and all first-year players in the league with 34 goals and 66 points in 60 games...His 32 assists finished third among USHL rookies...Finished tied for first in the league with eight game-winning goals and also led the USHL with a +38 plus/minus rating...Earned USHL All-Rookie Team and First All-Star Team honors...Scored a goal in the USHL/NHL Top Prospects Game...Represented Team Canada at the 2016 IIHF Under-18 World Championship, where he tallied four points (1g/3a) in seven contests. **Other:** Was named the 2014-15 Ontario Junior Hockey League Rookie of the Year with the Aurora Tigers.



SASHA MUTALA RIGHT WING - SHOOTS RIGHT

BORN: MAY 6, 2001 – VANCOUVER, B.C. 6-0, 200 LBS COLORADO'S SIXTH SELECTION (FIFTH ROUND, 140th OVERALL) IN THE 2019 NHL DRAFT

PLAYING RECORD

				REGI	JLAR S	EASON			P	PLAYO)FFS		
SEASON	CLUB	LEAGUE	GP	G	Α	PTS	PIM	GP	G	Α	PTS	PIM	
2016-17	Greater Van. Canadians	BCMML	39	20	43	63	38	8	2	11	13	2	
	Tri-City	WHL	3	0	0	0	2	-	-	-	-	-	
2017-18	Tri-City	WHL	68	11	15	26	28	14	1	3	4	4	
2018-19	Tri-City	WHL	65	20	21	41	28	5	0	1	1	2	

2018-19: Completed his second full season with the Tri-City Americans of the Western Hockey League, serving as an alternate captain and recording 41 points (20g/21a) in 65 games... Tied for the team lead with four game-winning goals, while his 20 goals overall tied for fifth. Other: Served as captain for Team

Canada Black at the 2017 Under-17 World Hockey Challenge and registered a team-high eight points (5g/3a) in five tournament games...Also represented his country at the 2018 Hlinka Gretzky Cup, recording four points (2g/2a) in five outings to help Canada to the gold medal.

DI AVOFFO



ALFX NFWHOOK

CENTER - SHOOTS LEFT

BORN: JANUARY 28, 2001 - ST. JOHN'S, NEWFOUNDLAND

5-10, 190 LBS

COLORADO'S SECOND SELECTION (FIRST ROUND, 16th OVERALL) IN THE 2019

DECLUAR CEACON

NHL DRAFT

PLAYING RECORD

				KEGI	JLAK 5	EASUN			- 1	LAY	JFF5	
SEASON	CLUB	LEAGUE	GP	G	Α	PTS	PIM	GP	G	Α	PTS	PIM
2017-18	Victoria	BCHL	45	22	44	66	10		3	6		8
2018-19	Victoria	BCHL	53	38	64	102	21	15	11	13	24	2

Is committed to Boston College for the 2019-20 campaign. 2018-19: Served as Victoria's team captain and led the British Columbia Hockey League with 102 points (38g/64a) in 53 games en route to winning the Vern Dye Memorial Trophy as league MVP...Earned BCHL First Team All-Star honors... Also paced the BCHL in assists and points-per-game (1.92) while his 38 goals ranked third...Added a league-leading 24 points (11q/13a) in 15 postseason contests for the Grizzlies... Represented Canada at the 2019 IIHF Under-18 Men's World Championship in Sweden, registering 10 points (5g/5a) in seven tournament contests to tie for the team scoring lead.

2017-18: Won the Bruce Allison Memorial Trophy as the BCHL's rookie of the year and was named a BCHL First-Team All-Star. during his first year with Victoria...Ranked first among league rookies with 66 points (22g/44a) in 45 games...Also led all rookies in assists and was second in goals. Other: Was the 13th-rated North American skater in NHL Central Scouting's final rankings for the 2019 draft, moving up from the No. 16 spot in the mid-term rankings...Is just the third player the franchise has selected that was born in Newfoundland and the first since the team moved to Denver...Suited up for Team Canada Black at the 2017 World Under-17 Hockey Challenge.



LOGAN O'CONNOR

RIGHT WING - SHOOTS RIGHT BORN: AUGUST 14, 1996 - MISSOURI CITY, TEXAS 6-0. 175 LBS SIGNED BY COLORADO AS A FREE AGENT, JULY 23, 2018

PLAYING RECORD

				REGI	JLAR S	EASON			P	LAY	OFFS	
SEASON	CLUB	LEAGUE	GP	G	Α	PTS	PIM	GP	G	Α	PTS	PIM
2013-14	Sioux Falls	USHL	59	3	7	10	23	3	0	0	0	12
2014-15	Sioux Falls	USHL	58	16	20	36	42	12	6	4	10	2
2015-16	University of Denver	NCHC	23	2	2	4	9	-	-	-	-	-
2016-17	University of Denver	NCHC	44	7	11	18	10	-	-	-	-	-
2017-18	University of Denver	NCHC	41	7	14	21	6	-	-	-	-	-
2018-19	Colorado	AHL	64	19	23	42	29	4	0	0	0	0
	Colorado	NHL	5	0	0	0	0	-	-	-	-	-
NHL TOTAL	.S		5	0	0	0	0	-	-	-	-	-

2018-19: Finished third on the Colorado Eagles in scoring with 42 points (19a/23a) in 64 games during his first professional season...Led the American Hockey League with five shorthanded goals...Ranked first on the Eagles in games played, tied for second in goals and was fourth in assists...His 19 goals tied for seventh among league rookies...Also appeared in five games for the Avalanche...Was recalled by Colorado on Dec. 30 and made his NHL debut on Dec. 31 vs. Los Angeles... Was reassigned on Jan. 9...Dressed in all four playoff contests for the Eagles (0g/0a)...Signed a two-year, entry-level contract with the Avalanche on July 23, 2018... Was named team captain for the University of Denver entering what would have been his senior season on June 7, 2018. 2017-18: Dressed in all 41 games as a junior at the University of Denver, registering 21 points (7g/14a) while leading the Pioneers with two shorthanded goals...Named to the NCHC Academic All-Conference Team for the second straight year...Finished tied for fifth on the team in goals and was seventh in points... Was named to the NCHC

Frozen Faceoff All-Tournament Team after helping the Pioneers win their conference tournament...Finished his college career with 43 points (16g/27a) in 108 games. 2016-17: Helped DU capture the NCAA championship as a sophomore, appearing in all 44 games while recording 18 points (7g/11a)...Named to the NCHC Academic All-Conference Team...Led the Pioneers with two shorthanded goals in helping DU to the NCHC's best regular-season record. Other: Prior to enrolling at DU, O'Connor tallied 46 points (19g/27a) in 117 career games with Sioux Falls of the United States Hockey League from 2013-15, where he helped the Stampede win the Clark Cup as league champions in 2015. Personal: Logan's father, Myles O'Connor, was drafted by New Jersey in the third round (45th overall) of the 1985 NHL Entry Draft and played 43 career NHL games (3g/4a) with the Devils (1990-93) and Mighty Ducks of Anaheim (1993-94)... Myles was an All-American at the University of Michigan.

AVALANCHE SYSTEM



SAMPO RANTA

LEFT WING – SHOOTS LEFT BORN: MAY 31, 2000 – NAANTALI, FINLAND 6-2, 195 LBS COLORADO'S THIRD SELECTION (THIRD ROUND, 78th OVERALL) IN THE 2018 NHL DRAFT

PLAYING RECORD

				REGI	JLAR S	EASON			P	LAY()FFS		
SEASON	CLUB	LEAGUE	GP	G	Α	PTS	PIM	GP	G	Α	PTS	PIM	
2016-17	Sioux City	USHL	30	6	3	9	4	1	0	0	0	0	
2017-18	Sioux City	USHL	53	23	14	37	24	-	-	-	-	-	
2018-19	Univ. of Minnesota	Bia Ten	36	6	10	16	29	-	-	-	-	-	

2018-19: Recorded 16 points (6g/10a) in 36 games as a freshman at the University of Minnesota. 2017-18: Finished tied for second on the USHL's Sioux City Musketeers in points (37) and ranked third in goals (23)...Won a gold medal with

Finland at the 2018 IIHF Under-18 World Championship in Russia, notching two points (1g/1a) in seven games. **Other:** Was rated No. 18 overall among North American skaters in NHL Central Scouting's final rankings for the 2018 NHL Draft.



DAN RENOUF

DEFENSEMAN – SHOOTS LEFT BORN: JUNE 1, 1994 – PICKERING, ONTARIO 6-3, 198 LBS

SIGNED BY COLORADO AS A FREE AGENT, JULY 1, 2019

PLAYING RECORD

				REGI	JLAR S	SEASON			P	LAYO	OFFS	
SEASON	CLUB	LEAGUE	GP	G	Α	PTS	PIM	GP	G	Α	PTS	PIM
2011-12	Youngstown	USHL	58	1	14	15	53	6	0	2	2	4
2012-13	Youngstown	USHL	57	10	18	28	83	9	0	1	1	7
2013-14	University of Maine	Hockey East	34	1	10	11	12	-	-	-	-	-
2014-15	University of Maine	Hockey East	39	3	9	12	24	-	-	-	-	-
2015-16	University of Maine	Hockey East	38	6	9	15	36	-	-	-	-	-
	Grand Rapids	AHL	6	0	1	1	5	-	-	-	-	-
2016-17	Grand Rapids	AHL	67	3	13	16	95	19	2	2	4	6
	Detroit	NHL	1	0	0	0	0	-	-	-	-	-
2017-18	Grand Rapids	AHL	73	2	10	12	83	5	0	1	1	19
2018-19	Charlotte	AHL	74	2	22	24	121	12	1	2	3	23
NHL TOTAL	.S		1	0	0	0	0	-	-	-	-	-

2018-19: Helped the Charlotte Checkers win the 2019 Calder Cup as American Hockey League champions, recording 24 points (29/22a) in 74 regular season games and adding three points (19/2a) in 12 postseason contests...His 74 games played led all Checkers defensemen and ranked second on the team. Career: Orginally signed by the Deroit Red Wings as a free agent on March 10, 2016, Renouf has played one NHL game, making his league debut on March 27, 2017 at

Carolina...Won a Calder Cup with the Grand Rapids Griffins in 2017...Played three seasons at the University of Maine from 2013-16, finishing his NCAA career with 38 points (10g/28a) in 111 outings...Prior to college, spent two campaigns with the Youngstown Phantoms of the United States Hockey League, tallying 43 points (11g/32a) in 115 appearances...Signed with Carolina on July 2, 2018.



BRANDON SAIGEON

CENTER – SHOOTS LEFT BORN: JUNE 14, 1998 – GRIMSBY, ONTARIO 6-1, 190 LBS COLORADO'S FIFTH SELECTION (FIFTH ROUND, 140th OVERALL) IN THE 2018 NHL DRAFT

PLAYING RECORD

				REGI	JLAR S	EASON			P	LAYO	FFS		
SEASON	CLUB	LEAGUE	GP	G	Α	PTS	PIM	GP	G	Α	PTS	PIM	
2014-15	Belleville	OHL	62	8	18	26	48	4	0	0	0	2	
2015-16	Hamilton	OHL	43	4	10	14	19	-	-	-	-	-	
2016-17	Hamilton	OHL	66	21	28	49	36	7	0	1	1	2	
2017-18	Hamilton	OHL	65	35	35	70	71	21	18	7	25	10	
2018-19	Hamilton	OHL	40	25	38	63	20	-	-	-	-	-	
	Oshawa	OHL	28	12	17	29	17	15	6	10	16	6	

2018-19: Split his final season in the Ontario Hockey League between Hamilton and Oshawa, tallying 92 points (37g/55a) in 68 games combined between the two teams. ..Finished 12th in the OHL scoring race while his 55 assists tied for 10th...Scored 16 power-play goals, tied for sixth in the league...Went on to lead Oshawa in playoff scoring with 16 points (6g/10a) in 15 postseason contests. 2017-18: Ranked second on the Hamilton Bulldogs with 70 points (35g/35a) in 65 contests...Also ranked second on the Bulldogs in goals and led the club in power-play tallies (16) and game-winning goals (9), both of which tied for second in the OHL...Added 25 points (18g/7a), including a team-high 18 goals, in

21 postseason contests to help Hamilton win the J. Ross Robertson Cup as OHL champions...His 18 playoff goals ranked second in the league and he led all skaters with eight power-play markers...Finished third on the Bulldogs and eighth in the OHL in postseason scoring...Registered four points (0g/4a) for Hamilton in four contests at the Memorial Cup. **Other:** Led Hamilton with a +26 plus/minus rating in 2016-17...Selected to represent Canada at the World Under-17 Hockey Challenge and recorded one point (0g/1a) in five games for Team Canada Black...Was the fourth overall pick in the 2014 OHL Priority Selection by the Belleville Bulls. **Personal:** Last name is pronounced SAY-gen.



SHAMIL SHMAKOV

GOALTENDER – CATCHES LEFT BORN: JULY 27, 1999 – MOSCOW, RUSSIA 6-6, 194 LBS COLORADO'S EIGHTH SELECTION (SEVENTH ROUND, 202nd OVERALL) IN THE 2018 NHL DRAFT

PLAYING RECORD

					REG	ULA	R SEAS	SON						PLAY0	FFS			
SEASON	CLUB	LGE	GP	W	L	Т	MNS	S0	GAA	SV%	GP	W	L	MNS	S0	GAA	SV%	
2016-17	Novosibirsk 2	Russia .	Jr. 15	4	6	3	766	-	2.74	.917	2	-	-	-	-	3.25	.896	
2017-18	Novosibirsk 2	Russia .	Jr. 51	36	11	2	2871	-	2.03	.932	3	-	-	-	-	3.62	.897	
2018-19	Novosibirsk 2	Russia.	lr. 23	7	11	1	1121	-	2.57	.915	-	-	-	-	-	-	-	

2018-19: Spent his third season with Sibirskie Snaipery Novosibirsk in Russia's junior league (MHL), posting a 2.57 GAA and .915 Sv% in 23 appearances. **0ther:** Selected

No. 200 overall by the Lincoln Stars in the 2019 USHL Entry Draft.

AVALANCHE SYSTEM



IGOR SHVYREV

CENTER - SHOOTS LEFT

BORN: JULY 10, 1998 – MAGNITOGORSK, RUSSIA

6-1. 200 LBS

COLORADO'S FIFTH SELECTION (FIFTH ROUND, 125th OVERALL) IN THE 2017 NHL DRAFT

PLAYING RECORD

				REGI	JLAR S	EASON			P	LAY(OFFS		
SEASON	CLUB	LEAGUE	GP	G	Α	PTS	PIM	GP	G	Α	PTS	PIM	
2015-16	Magnitogorsk	KHL	1	0	0	0	0	-	-	-	-	-	
	Magnitogorsk Jr.	Russian Jr.	44	12	26	38	40	8	1	4	5	4	
2016-17	Magnitogorsk	KHL	10	0	0	0	2						
	Magnitogorsk Jr.	Russian Jr.	40	21	49	70	26	5	2	1	3	4	
2017-18	Magnitogorsk	KHL	32	1	0	1	4	3	0	0	0	0	
	Magnitogorsk Jr.	Russia Jr.	10	5	12	17	24	2	1	2	3	27	
2018-19	Colorado	AHL	57	6	7	13	25	-	-	-	-	-	

2018-19: Skated in 57 games for the Colorado Eagles (AHL) during his first season in North America... Totaled 13 points (6g/7a)...Scored a goal in the Eagles' inaugural AHL game oct. 5 vs. Chicago. 2017-18: Spent most of the season with Metallurg Magnitogorsk of the KHL while also seeing time with Stalnye Lisy Magnitogorsk of Russia's junior league, the MHL.

2016-17: Split the season between Metallurg Magnitogorsk (KHL) and its junior team, Stalnye Lisy Magnitogorsk. Other: Won a bronze medal with Russia at the 2015 Ivan Hilinka Memorial tournament, where he had five assists...Played for Metallurg Magnitogorsk U17 squad in the Russia U17 Finals.



DENIS SMIRNOV

RIGHT WING – SHOOTS LEFT BORN: AUGUST 12, 1997 – MOSCOW, RUSSIA 5-9, 180 LBS

COLORADO'S SIXTH SELECTION (SIXTH ROUND, 156th OVERALL) IN THE 2017 NHL DRAFT

PLAYING RECORD

				REGI	JLAR S	EASON			P	LAYO	OFFS		
SEASON	CLUB	LEAGUE	GP	G	Α	PTS	PIM	GP	G	Α	PTS	PIM	
2013-14	Indiana	USHL	47	15	26	41	22	12	3	2	5	2	
2014-15	Fargo	USHL	53	18	22	40	28	-	-	-	-	-	
2015-16	Fargo	USHL	60	29	32	61	37	-	-	-	-	-	
2016-17	Penn State	Big Ten	39	19	28	47	18	-	-	-	-	-	
2017-18	Penn State	Big Ten	30	15	12	27	6	-	-	-	-	-	
2018-19	Penn State	Bia Ten	37	8	14	22	6	-	-	-	-	-	

2018-19: Recorded 22 points (8g/14a) in 37 games as a junior at Penn State...Named Academic All-Big Ten. 2017-18: Led Penn State with 15 goals during his sophormore campaign... Named Academic All-Big Ten. 2016-17: Led the entire nation in freshmen scoring with 47 points (19g/28a) in 39 games during his first year at Penn State...Ranked first on the Nittany Lions in assists and points, both of which set single-season school records, while his 19 goals established a school record for freshman...Was named to the Big Ten All-Freshman Team and was an honorable mention all-conference selection...His 28 assists also paced all NCAA freshmen...Was voted the team's MVP and Freshman of the Year after helpion the Nittany Lions

win the Big Ten tournament and advance to the NCAA Midwest Regional Final. 2015-16: Was named to the All-USHL Second Team after leading the Fargo Force and tying for fifth in the league with 61 points (29g/32a) in 60 games...Led the USHL with five short-handed goals. 2014-15: Led all Fargo skaters with 40 points (18g/22a) in 53 contests...Participated in the 2015 USHL/NHL Top Prospects Game on Jan. 13. 2013-14: Was named to the USHL All-Rookie Team as a member of the Indiana lec...Ranked fourth among USHL rookies with 41 points (15g/26a) in 47 contests...Added five points (3g/2a) in 12 postseason contests to help Indiana win the Clark Cup as USHL champions.



MATTHEW STIFNBURG

CENTER - SHOOTS RIGHT BORN: OCTOBER 7, 2000 - HALIFAX, NOVA SCOTIA 6-1. 182 LBS COLORADO'S FOURTH SELECTION (THIRD ROUND, 63rd OVERALL) IN THE 2019 NHL DRAFT

PLAYING RECORD

				REGU	JLAR S	EASON			P	LAYO	IFFS		
SEASON	CLUB	LEAGUE	GP	G	Α	PTS	PIM	GP	G	Α	PTS	PIM	
2018-19	St. Andrew's College	CAHS	48	31	35	66	70	-	-	-	-	-	
	St. Andrew's College	CISAA	8	2	7	9	28	4	4	2	6	12	
	Sioux City	USHL	3	0	1	1	15	-	-	-	-	-	

Is committed to Cornell University for the 2019-20 season. 2018-19: Served as team captain of St. Andrew's College, tallving 66 points (31g/35a) in 48 games for the Saints...Finished the regular season tied for third on the team in points...In CISAA (Conference of Independent Schools Athletic Association) play. Stienburg notched nine points (2g/7a) in eight contests and added six points (4g/2a) in four postseason outings to lead

St. Andrew's to the league championship for the second straight year...Joined the Sioux City Musketeers of the USHL following the conclusion of his season and registered one point (0g/1a) in three games. Other: Played for St. Andrew's College in 2017-18...Competed for Halifax McDonald's of the NSMMHL in 2015-16 and 2016-17.



CONOR TIMMINS

DEFENSEMAN - SHOOTS RIGHT BORN: SEPTEMBER 18, 1998 - ST. CATHARINES, ONTARIO

COLORADO'S SECOND SELECTION (SECOND ROUND, 32nd OVERALL) IN THE 2017 NHL DRAFT

PLAYING RECORD

				REGI	JLAR S	EASON			F	PLAYO	FFS		
SEASON	CLUB	LEAGUE	GP	G	Α	PTS	PIM	GP	G	Α	PTS	PIM	
2015-16 2016-17	Sault Ste. Marie Sault Ste. Marie	OHL OHL	60 67	4 7	9 54	13 61	20 69	12 11	0	1 7	1 8	6 10	
2017-18	Sault Ste. Marie Canada	OHL WJC	36 7	8	33	41 5	43 4	23	5	13	18	16	
2018-19	ounded	*****	IN.	IURED :	- DID N	OT PLAY	, ·						

2018-19: Did not play during the 2018-19 season due to a head injury. 2017-18: Recorded 41 points (8g/33a) in 36 games with Sault Ste. Marie (OHL)...Added 18 points (5g/13a) in 23 playoff contests, tying him for first among all OHL defensemen in postseason scoring...His five playoff goals also tied for first among league blueliners... Was named the Western Conference's "Best Defensive Defenseman" in the OHL Coaches Poll...Helped Team Canada win the gold medal at the 2018 IIHF World Junior Championship in Buffalo... Was a tournament-best +15 and recorded five points (1g/4a) in seven contests, including an assist on the game-winning tally in the gold-medal game against Sweden...His five points ranked second among Canadian defensemen and tied for fourth among all tournament blueliners...Played for Team OHL at the Canada-Russia Series in November...Missed the last

game of the OHL Final series against Hamilton due to injury. 2016-17: Led all Sault Ste. Marie defensemen and tied for fourth among OHL blueliners with 61 points (7g/54a) in 67 games for the Greyhounds...His 54 assists and +53 plus/ minus rating were both team highs and ranked third and fourth, respectively, among OHL defensemen...Finished fifth on the club in points... Tallied an additional eight points (1g/7a) in 11 playoff games, sharing the team lead in postseason assists... His eight points led all team defensemen during the playoffs. 2015-16: Appeared in 60 games during his first season with Sault Ste. Marie...Led the Greyhounds with a +27 plus-minus rating, which ranked third among OHL rookies. Other: Rated as the No. 18 North American skater in NHL Central Scouting's final rankings for the 2017 draft.

AVALANCHE SYSTEM



T.J. TYNAN

CENTER – SHOOTS RIGHT

BORN: FEBRUARY 25, 1992 - ORLAND PARK, ILLINOIS

5-8, 165 LBS

SIGNED BY COLORADO AS A FREE AGENT, JULY 1, 2019

PLAYING RECORD

				REGI	JLAR S	EASON			P	PLAYO	OFFS	
SEASON	CLUB	LEAGUE	GP	G	Α	PTS	PIM	GP	G	Α	PTS	PIM
2009-10	Des Moines	USHL	60	17	55	72	55	-	-	-	-	-
2010-11	Notre Dame	CCHA	44	23	31	54	36	-	-	-	-	-
2011-12	Notre Dame	CCHA	39	13	28	41	38	-	-	-	-	-
2012-13	Notre Dame	CCHA	41	10	18	28	28	-	-	-	-	-
2013-14	Notre Dame	H-East	40	8	30	38	30	-	-	-	-	-
	Springfield	AHL	3	0	0	0	2	-	-	-	-	-
2014-15	Springfield	AHL	75	13	35	48	48	-	-	-	-	-
2015-16	Lake Erie	AHL	76	6	40	46	38	17	1	5	6	8
2016-17	Cleveland	AHL	72	12	29	41	34	-	-	-	-	-
	Columbus	NHL	3	0	0	0	0	-	-	-	-	-
2017-18	Chicago	AHL	70	15	45	60	30	3	0	2	2	2
2018-19	Chicago	AHL	71	12	59	71	28	22	2	11	13	10
NHL TOTAL	S		3	0	0	0	0	-	-	-	-	-

2018-19: Led the American Hockey League with 59 assists and finished tied for third in AHL scoring with 71 points (12g/59a) in 71 games for the Chicago Wolves...Co-led the team in points...Went on to add 13 points (2g/11a) in 22 postseason contests for the Wolves, who lost in the Calder Cup Final...Finished the playoffs tied for fifth on the club in scoring. Career: A third-round selection (66th overall) of the Columbus Blue Jackets in the 2011 NHL Draft, Tynan has produced 266 points (58g/208a) in 367 career AHL regular-season games...

He has 21 points (3g/18a) in 42 total postseason contests and won a Calder Cup with the Lake Erie Monsters in 2016... Made his NHL debut on March 7, 2017 and has played in three NHL contests with the Blue Jackets...Spent four seasons at the University of Notre Dame, where he is tied as the program's all-time leader in games played (164) and finished his career with 161 points (54g/107a)...Internationally, he represented Team USA at the 2012 IIHF World Junior Championship, registering four points (1g/3a) in six appearances.



TYLER WEISS

LEFT WING – SHOOTS LEFT
BORN: JANUARY 3, 2000 – RALEIGH, NORTH CAROLINA
5-10, 155 LBS
COLORADO'S FOURTH SELECTION (FOURTH ROUND, 109th OVERALL) IN THE
2018 NHL DRAFT

PLAYING RECORD

				REG	JLAR S	EASON			- 1	PLAY	DFFS		
SEASON	CLUB	LEAGUE	GP	G	Α	PTS	PIM	GP	G	Α	PTS	PIM	
2016-17	U.S. Nat'l U-17	NTDP	57	8	21	29	36	-	-	-	-	-	
	Team USA	USHL	34	7	9	16	22	-	-	-	-	-	
2017-18	U.S. Nat'l U-18	NTDP	58	12	19	31	39	-	-	-	-	-	
	Team USA	USHL	22	3	8	11	21	-	-	-	-	-	
2018-19	U. Neb-Omaha	NCHC	25	3	8	11	37	-	-	-	-	-	

2018-19: Appeared in 25 games as a freshman at the University of Nebraska-Omaha, notching 11 points (3g/8a)... Made his collegiate debut against Arizona State (Nov. 23) after missing the first 10 games with an injury. 2017-18: Spent the season with the United States National Team Development Program, tallying 31 points (12g/19a) in 58 total games... Skated in 22 USHL games for Team USA, recording 11 points (3g/8a)...Helped the United States win a silver

medal at the 2018 IIHF Under-18 World Championship in Russia, notching four points (2g/2a) in seven games. **2016-17**: Totaled 29 points (8g/21a) in 57 outings for the U.S. Under-17 Team...Had 16 points (7g/9a) in 34 contests for Team USA in the USHL...Skated in five games at the 2016 Under-17 World Hockey Challenge. **Personal:** Last name is pronounced *WEES*.



ADAM WERNER

GOALTENDER – CATCHES LEFT BORN: MAY 2, 1997 – MARIESTAD, SWEDEN 6-5, 205 LBS COLORADO'S FOURTH SELECTION (FIFTH ROUND, 131st OVERALL) IN THE 2016 NHL DRAFT

PLAYING RECORD

					REG	ULA	R SEAS	SON						PLAY0	FFS			
SEASON	CLUB	LGE	GP	W	L	Т	MNS	GA	S0	AVG	GP	W	L	MNS	GA	S0	AVG	
2012-13	Mariestads U18	Swe-U18	10	8	1	0	562	22	0	2.35	-	-	-	-	-	-		
2013-14	Farjestad U18	Swe-U18	30	19	11	0	1749	64	4	2.19	4	2	2	242	10	0	2.48	
	Farjestad Jr.	Swe-Jr.	9	6	3	0	527	26	1	2.96	-	-	-	-	-	-		
2014-15	Farjestad U18	Swe-U18	- 1	0	1	0	60	4	0	4.00	-	-	-	-	-	-		
	Farjestad Jr.	Swe-Jr.	28	15	13	0	1692	85	2	3.01	6	3	3	357	20	0	3.36	
	Farjestad	Sweden	1	0	0	0	3	0	0	0.00	-	-	-	-	-	-		
2015-16	Farjestad Jr.	Swe-Jr.	30	20	10	0	1783	74	3	2.49	5	2	3	306	13	1	2.55	
	Koping HC	Swe-3	1	0	1	0	65	2	0	1.85	-	-	-	-	-	-		
	Forshaga IF	Swe-3	2	1	1	0	119	5	0	2.53	-	-	-	-	-	-	-	
2016-17	Bjorkloven	Swe-2	25	12	13	0	1471	73	2	2.98	-	-	-	-	-	-	-	
	Farjestad Jr.	Swe-Jr.	-	-	-	-	-	-	-	-	1	0	1	58	3	0	3.08	
	Sweden	WJC	-	-	-	-	-	-	-	-	-	-	-	-	-	-	-	
2017-18	Bjorkloven	Swe-2	47	26	21	0	2794	109	3	2.34	-	-	-	-	-	-	-	
	San Antonio	AHL	4	2	1	0	215	12	0	3.35	-	-	-	-	-	-	-	
2018-19	Fariestad	Sweden	26	15	6	3	1485	50	3	2.02	2	Ω	1	78	2	Ω	1.54	

2018-19: Spent the entire season with Farjestad in Sweden's top professional league (SHL)...Posted a 2.02 goals-against average and .926 save percentage in 26 games...Added a 1.54 GAA and .917 Sv% in two postseason outings. 2017-18: Spent the majority of the season with IF Bjorkloven of Sweden's Allsvenskan...Signed an amateur tryout (ATO) with the San Antonio Rampage on March 26 and was 2-1-0 in four appearances with the club. 2016-17: Saw action in 25 regular-season games for Bjorkloven in Sweden's Allsvenskan...

Joined Farjestad Jr. for their playoffs and appeared in one postseason contest...Was selected to Sweden's roster for the 2017 IIHF World Junior Championship but did not appear in a game during the tournament. Other: Was a member of Team Sweden at the IIHF Under-18 World Championship but did not see any game action...Appeared in two games with Sweden's under-18 team at the 2014-15 wan Hilinka Memorial Tournament...Played in one game at the 2013-14 Ivan Hilinka Memorial Tournament.



DANILA ZHURAVLYOV

DEFENSEMAN – SHOOTS LEFT BORN: APRIL 8, 2000 – NIZHNY NOVGOROD, RUSSIA 6-0, 163 LBS COLORADO'S SIXTH SELECTION (FIFTH ROUND, 146th OVERALL) IN THE 2018 NHL DRAFT

PLAYING RECORD

				REGU	ILAR S	EASON			P	LAY(FFS		
SEASON	CLUB	LEAGUE	GP	G	Α	PTS	PIM	GP	G	Α	PTS	PIM	
2016-17	Irbis Kazan	Russia Jr.	35	2	6	8	6	10	1	0	1	2	
2017-18	Bars Kazan	Russia 2	11	1	1	2	0	-	-	-	-	-	
	Irbis Kazan	Russia Jr.	28	9	9	18	12	5	0	1	1	0	
2018-19	Bars Kazan	Russia 2	40	0	5	5	8	-	-	-	-	-	
	Irbis Kazan	Russia Jr.	4	0	0	0	0	-	-	-	-	-	
	Ruccia	WIC	7	n	1	1	2	1 -	_	_	_	_	

2018-19: Spent most of the season with Bars Kazan in Russia's minor league, the VHL, tallying five assists in 40 games...Also saw time with Irbis Kazarn of Russia's junior league, the MHL...Had one assist in seven contests in helping Russia to the bronze medal at the 2019 IIHF World Junior Championship in British Columbia. 2017-18: Split the season between Irbis Kazan (MHL) and Bars Kazan (VHL)...Served as an alternate captain for his country at the 2018 IIHF Under-

18 World Championship, leading all Russian defensemen with five points (0g/5a) in five games. **Other:** Won a bronze medal with his country at the Under-17 World Hockey Challenge, recording one point (0g/1a) in six games. **Personal:** Is the first draft pick in Avalanche history who's last name starts with the letter "2"... The Quebec Nordiques had one such pick, Brad Zavisha in 1990.

MINOR LEAGUE



COLORADO EAGLES

1625 Pelican Lakes Point, Suite 100 Windsor, CO 80550 970-674-1743 www.coloradoeagles.com

Budweiser Events Center 5290 Arena Circle Loveland, CO 80538

EAGLES STAFF

Martin Lind, CEO Chris Stewart, President Greg Cronin, Head Coach Aaron Schneekloth, Assistant Coach Ryan Tobler, Assistant Coach Ryan Bach, Goaltending Coach

Steven Petrovek, Business/Video Coordinator Brent Woodside, Head Athletic Trainer Tim Martin, Strength & Conditioning Coach Tony Deynzer, Head Equipment Manager Kevin McGlue, Media Relations Director & Broadcaster

EAGLES HISTORY

The Colorado Eagles begin their second season as the American Hockey League affiliate of the Colorado Avalanche after a successful first year in which they advanced to the 2019 Calder Cup Playoffs.

The Eagles and Avalanche announced their affiliation agreement on Oct. 10, 2017. Prior to their jump to the AHL, the Eagles spent the previous two seasons as the Avalanche's ECHL affiliate, winning back-to-back Kelly Cup championships in 2017 and 2018.

"We are thrilled to begin this partnership with the Eagles franchise," said Avalanche Executive Vice President/General Manager Joe Sakic at the time of the announcement. "The Eagles are a first-class organization with a history of winning and we would like to thank (Eagles CEO) Martin Lind and his entire staff for all their hard work on this. We are excited that Avalanche fans can now see our top prospects competing and developing in an outstanding environment iust up the road."

Founded by former NHL player Ralph Backstrom, the Eagles began play in 2003 and won the Central Hockey League championship in just their second season in 2004-05. Colorado captured another CHL title in 2006-07 and hosted the league's All-Star Game in 2009.

The Eagles moved to the ECHL for the start of the 2011-12 campaign and qualified for the playoffs in each of their seven seasons in the league. Colorado became just the fourth team in the ECHL's 30-year history to win back-to-back titles, joining the Allen Americans (2015, 2016), Toledo Storm (1993, 1994) and Hampton Roads Admirals (1991, 1992).

Colorado went 7-2 in overtime during the 2018 Kelly Cup Playoffs, setting a new ECHL postseason record for most overtime wins in a single playoff year and surpassing the previous record of six overtime wins they set in 2017. The Eagles became the 18th team in ECHL history, and just the second in the Finals, to win a best-of-seven series after trailing 3 games to 2 and are the ninth team in 22 years, and the first since Florida in 2012, to win the Kelly Cup without home-ice advantage in the Finals.

The Eagles' run to the title in 2017 included a 17-game winning streak during the regular season—which equaled the second-longest streak in league history—and an eight-game playoff winning streak to close out the postseason, matching the fourth-longest postseason winning streak in ECHL history. Colorado defeated the South Carolina Stingrays in the final series in four games, becoming the first team to sweep the Kelly Cup Finals since 2002.

"I have always felt Northern Colorado is exceptional and the opportunity to acquire this AHL franchise puts the very pinnacle of exceptionalism solidly in the Budweiser Events Center," said Eagles CEO Martin Lind when the partnership was announced. "The incredible relationship with Joe Sakic, Craig Billington and the great Avalanche organization created this opportunity, but it was our fan base that gave us the confidence to seize it. The Colorado Eagles will now be firmly concreted into the greatest minor league in all of sports and we expect to become model operators and continue our tradition of winning excellence in this league."

The Avs and Eagles announced their ECHL agreement on July 20, 2016. Prior to that, the Eagles previously acted as the second-tier affiliate of the Winnipeg Jets in 2012-13 and Calgary Flames in 2014-15.

COLORADO EAGLES



GREG CRONIN

Greg Cronin was announced as the Colorado Eagles head coach on July 12, 2018 and enters his second season with the club. He led the Eagles to the 2019 Calder Cup Playoffs during his first season behind the bench.

Cronin, 56, has spent 31 seasons in coaching, including 12 years as an assistant in the NHL and three seasons as a head coach at the AHL level. Prior to coming to Colorado, he spent four years on the New York Islanders' coaching staff, serving three seasons as an assistant before being promoted to Associate Coach in 2017-18.

It marked his second stint with the Islanders, as he was previously an assistant coach with the team from 1998 to 2003. Between his stretches in New York, Cronin was an assistant with the Toronto Maple Leafs for three seasons from 2011-14, helping the Leafs to their first playoff appearance in nine years in 2013.

Cronin served two seasons as head coach of the Islanders' AHL team, the Bridgeport Sound Tigers, from 2003-05. The Arlington, Massachusetts, native led the Sound Tigers to the playoffs during his first season in 2003-04 with a record of 41-23-16 (98 points).

Following his time with Bridgeport, Cronin spent six seasons as the head coach at Northeastern University from 2005-06 to 2010-11. He helped rebuild the Huskies program, improving from three wins in his first season to an NCAA tournament appearance in 2009, the school's first in 15 years. That season, he won the Hockey East's Bob Kullen Coach of the Year Award.

Cronin was an assistant coach at the University of Maine (1988-90, 1993-95) and Colorado College (1990-93), and also spent time as interim head coach at both institutions as well (Colorado College in 1992 and Maine in 1995-96). Following a four-year playing career at Colby College (1982-86), Cronin began his coaching career at his alma mater in 1987-88.

One of the co-founders of the United States National Development Program in Ann Arbor, Mich., Cronin served as the head coach and director of player development for the U.S. Under-18 Team for two years from 1996-98. Internationally, Cronin worked as an assistant coach for Team USA at the 1997, 2011 and 2012 IIHF World Championship, as well as the 1997 and 1998 IIHF World Junior Championship, where he helped the U.S. Junior National Team to a silver medal in 1997.

Cronin earned a Master's Degree in Business at the University of Maine in 1990, while serving as a graduate assistant for the hockey team.



AARON SCHNEEKLOTH

Aaron Schneekloth enters his second year as an assistant coach at the American Hockey League level after winning back-to-back Kelly Cup championships as the head coach of the ECHL Colorado Eagles in 2016-17 and 2017-18.

In two seasons with Schneekloth as Colorado's head coach, the Eagles posted a 95-38-11 record (.698), including a 32-12 combined playoff mark with two league championships. He finished second in the ECHL's Coach of the Year voting in each of his two campaigns. This marks Schneekloth's second stint as an assistant coach for

the Eagles, as he spent three seasons in that role before getting the head coaching job.

In 2017-18, he led Colorado to a 48-18-4-2 regular-season record and a 16-8 mark in the postseason. In his first season behind the bench in 2016-17, he guided Colorado to a 47-20-2-3 record and a 16-4 mark in the playoffs, including wins in each of the team's final eight games of the postseason to capture the Kelly Cup.

A former defenseman, Schneekloth played 11 seasons professionally, including seven in an Eagles sweater, helping the team win a CHL championship in 2007. He was named the ECHL's Defenseman of the year in 2012, while being voted the CHL's Most Outstanding Defenseman in both 2009 and 2010. A four-time All-Star and a member of both the CHL's All-Decade Team and the Colorado Eagles All-Decade Team, Schneekloth was also named to the All-ECHL Team in 2012 and was voted to the All-CHL Team on three separate occasions (2008-2010).

Schneekloth retired in 2013 as the Eagles' all-time leader in points (356), goals (111) and assists (245) by a defenseman. He won an NCAA championship with the University of North Dakota in 2000.



RYAN TOBLER ASSISTANT COACH

Ryan Tobler enters his fourth season as an assistant coach for the Eagles, and his second at the AHL level. He helped guide the ECHL Eagles to the Kelly Cup championship in during each of his first two seasons behind the bench.

A two-time CHL champion with the club as a player, Tobler ranks fouth in Eagles history with 416 points in 367 games with Colorado. His No. 17 sweater was just the third number to be raised to the rafters of the Budweiser Events Center after retiring in 2010.

Prior to joining the Eagles coaching staff, he served as the head coach of the Bentley Generals of the Chinook Hockey League from 2013-16, leading the team to the league title in both 2014 and 2015 and ultimately culminating with the Generals winning the prestigious Allan Cup in 2016. The Calgary, Alberta, native saw action in 361 AHL and IHL contests, in addition to appearing in four NHL games with the Tampa Bay Lightning during the 2001-02 season.

COLORADO EAGLES



RYAN BACH
GOALTENDING COACH

Ryan Bach enters his 13th season as the goaltending coach for the Eagles.

Selected by the Detroit Red Wings in the 11th round (262nd overall) of the 1992 NHL Entry Draft, Bach played eight seasons of professional hockey, which included three NHL games with the Los Angeles Kings in 1998-99.

A native of Sherwood Park, Alberta, Bach spent four seasons at Colorado College from 1992-96, where he was a two-time All-WCHA First-Team Goaltender and also earned All-America honors twice. He began his career in the Red Wings'

system playing for Adirondack in the American Hockey League in 1996-97. The following season, he played for the Houston Aeros and was selected as an International Hockey League All-Star.

Bach won two straight English Superleague Championships with the Sheffield Steelers and the Belfast Giants in 2001-02 and 2002-03. He finished up his pro career with the Colorado Eagles, going 33-15-5 in 2003-04. He joined the Eagles' coaching staff in 2006-07.

COLORADO EAGLES STAFF



STEVEN PETROVEK
BUSINESS/VIDEO COORDINATOR



BRENT WOODSIDE



TIM MARTIN STRENGTH & CONDITIONING COACH



TONY DEYNZER
HEAD EQUIPMENT MANAGER



KEVIN McGLUE
MEDIA RELATIONS DIRECTOR &
BROADCASTER



UTAH GRIZZLIES

Utah Grizzlies Front Office 3200 Decker Lake Drive West Valley City, UT 84119 Phone: (801) 988-8000 www.utahgrizzlies.com Maverik Center 5290 Arena Circle Loveland, Colorado 80538 Phone: (970) 619-4100

UTAH GRIZZLIES STAFF

Dave Elmore, Owner/Co-Chairman
Donna Tuttle, Owner/Co-Chairman
Kevin Bruder, CEO
Tim Branham, Head Coach/General Manager
Tyson Whiting, Director of Communications & Broadcasting

The Utah Grizzlies enter their second season as the ECHL affiliate for the Colorado Avalanche, having announced an affiliation agreement on June 28, 2018. Under the agreement, the Grizzlies act as the ECHL affiliate for any player assigned to the league by the Colorado Eagles, the Avalanche's AHL team.

"We are excited for this partnership with the Grizzlies," said Avalanche Assistant General Manager Craig Billington, who also serves as General Manager of the Eagles, at the time of the announcement. "The Grizzlies are a strong organization with ties to the state of Colorado dating back even before the Avalanche came to Denver. The Grizzlies provide a great environment for our prospects to develop in and now gives us the opportunity to have our NHL, AHL and ECHL club all within the Rocky Mountain region."

The Grizzlies enter their 25th season in Utah in 2019-20 and have qualified for the playoffs in 18 of their first 24 campaigns and in 11 of their last 12. Prior to their time in Utah, the Grizzlies called Denver home for one year, 1994-95, when they won the Turner Cup as International Hockey League champions. The Grizzlies repeated as league champions during their first year in Salt Lake City, 1995-96.

The Grizzlies moved to the American Hockey League from 2001-05 and announced a move to the ECHL on June 14, 2005.

Utah previously served as the second-tier affiliate of the National Hockey League's New York Islanders from 2007-10, the Calgary Flames from 2009-13 and the Anaheim Ducks from 2015-17.

Utah is led by seventh-year head coach and general manager Tim Branham, 38, the longest-tenured head coach in team history and also the winningest coach in team history.

SEASON BEGAP



NATIONAL HOCKEY LEAGUE

EASTERN CONFERENCE

METROPOLITAN

		GP	W	L	OT	PTS	ROW	GF	GA	DIFF
1	y-Washington	82	48	26	8	104	44	278	249	29
2	x-NY Islanders	82	48	27	7	103	43	228	196	32
3	x-Pittsburgh	82	44	26	12	100	42	273	241	32
4	x-Carolina	82	46	29	7	99	44	245	223	22
5	x-Columbus	82	47	31	4	98	45	258	232	26
6	Philadelphia	82	37	37	8	82	34	244	281	-37
7	NY Rangers	82	32	36	14	78	26	227	272	-45
8	New Jersey	82	31	41	10	72	28	222	275	-53
ΑT	LANTIC									

<u>AT</u>	LANTIC									
		GP	W	L	OT	PTS	ROW	GF	GA	DIFF
1	p-Tampa Bay	82	62	16	4	128	56	325	222	103
2	x-Boston	82	49	24	9	107	47	259	215	44
3	x-Toronto	82	46	28	8	100	46	286	251	35
4	Montreal	82	44	30	8	96	41	249	236	13
5	Florida	82	36	32	14	86	33	267	280	-13
6	Buffalo	82	33	39	10	76	28	226	271	-45
7	Detroit	82	32	40	10	74	29	227	277	-50
8	Ottawa	82	29	47	6	64	29	242	302	-60

WESTERN CONFERENCE

CENTRAL

OL	HILLAL									
		GP	W	L	OT	PTS	ROW	GF	GA	DIFF
1	y-Nashville	82	47	29	6	100	43	240	214	26
2	x-Winnipeg	82	47	30	5	99	45	272	244	28
3	x-St. Louis	82	45	28	9	99	42	247	223	24
4	x-Dallas	82	43	32	7	93	42	210	202	8
5	x-Colorado	82	38	30	14	90	36	260	246	14
6	Chicago	82	36	34	12	84	33	270	292	-22
7	Minnesota	82	37	36	9	83	36	211	237	-26

<u>PA</u>	PACIFIC													
		GP	W	L	OT	PTS	ROW	GF	GA	DIFF				
1	z-Calgary	82	50	25	7	107	50	289	227	62				
2	x-San Jose	82	46	27	9	101	46	289	261	28				
3	x-Vegas	82	43	32	7	93	40	249	230	19				
4	Arizona	82	39	35	8	86	35	213	223	-10				
5	Vancouver	82	35	36	11	81	29	225	254	-29				
6	Anaheim	82	35	37	10	80	32	199	251	-52				
7	Edmonton	82	35	38	9	79	32	232	274	-42				
8	Los Angeles	82	31	42	9	71	28	202	263	-61				

X - clinched playoff spot Y - clinched division Z - clinched conference P - clinched Presidents' Trophy

REGULAR SEASON NOTES

SEASON RECAP

The Avalanche finished with a 38-30-14 record (90 points), advancing to the postseason for the second straight year...tl marked Colorado's first back-to-back appearances in the Stanley Cup Playoffs since making 11 straight trips from 1994-95 to 2005-06...The Avs qualified as the second wild card team after finishing fifth in the Central Divison and eighth in the Westen Conference...The Avalanche got into the playoffs thanks to an 8-0-2 run from March 17–April 4 and a 15-5-3 run from Feb. 18–April 4...Colorado won its final six home games of the season, its longest home winning streak of the year, and was 11-2-1 in its last 14 at Pepsi Center.

8-0-2 RUN PROPELS AVS INTO POSTSEASON

The Avalanche woke up on the morning of St. Patrick's Day with 72 points, six points out of the second wild card spot (seven including the tiebreaker) and had to jump three different teams, Arizona (78), Minnesota (76) and Chicago (73)...The Avs responded with a league-best 8-0-2 record (,900) in their next 10 contests, gaining 18 out of a possible 20 points in 19 days to earn their second straight playoff berth.

BEST RECORDS, MARCH 17-APRIL 4

P%	Team	W-L-0	PTS
.900	Colorado	8-0-2	18
.800	St. Louis	7-1-2	16
.778	Detroit	7-2-0	14
.722	Montreal	6-2-1	13
.722	Washington	6-2-1	13

BEST FINAL 11 GAMES, AVALANCHE HISTORY

Year	W-L-0-0L	PTS	P%
2018-19	8-1-2	18	.818
2013-14	8-1-2	18	.818
2006-07	8-2-1	17	.773
1998-99	8-2-1	17	.773
1999-00	8-2-1-0	17	.773

LIGHTING THE LAMP

Colorado finished 10th in the NHL with 258 goals, the club's highest total since 2006-07 (267)...The Avs scored six or more goals on 12 occasions, tied for the second-most such games in Avalanche history (18 in 1995-96 and 12 in 1996-97)...Colorado was 34-10-5 when scoring three or more times.

THE THIRD DEGREE

The Avalanche scored 103 goals in the third period, the highest total by an Avalanche team since the franchise relocated to Denver...They broke the previous mark of 96 third-period tallies set by the 1996-97 squad...Colorado wound up ranking fourth among NHL teams in third-period scoring...Individually, Gabriel Landeskog led the NHL and set an Avalanche record with 20 third-period goals...Over the last six seasons, only one NHL player had more in a single year, Jamie Benn (22) in 2015-16... Mikko Rantanen led the team with 36 points (11q/25a) in the final frame, which was the second-highest total by an Avalanche player in a single season (Peter Forsberg, 43 in 1998-99).

THIRTY SOMETHINGS

Nathan MacKinnon led the team with 41 goals, followed by Gabriel Landeskog with 34 and Mikko Rantanen with 31...This was just the second Avalanche team to feature three 30-goal scorers, as the 1995-96 club had four (Joe Sakic 51, Claude Lemieux 39, Valeri Kamensky 38, Peter Forsberg 30).

LET'S GRUUB TONIGHT

Philipp Grubauer backstopped the Avalanche into the playoffs by going 7-0-2 in his final nine starts with a 1.63 goals-against average and .953 save percentage...His .953 Sv% during that stretch led all NHL goaltenders while his seven wins tied Jordan Binnington for the highest total since March 17...Grubauer was 9-2-2 in his final 14 appearances (13 starts) with three shutouts, a 1.44 GAA and .956 Sv%...The German netminder recorded three shutouts in a five-start span from Feb. 23-March 17, joining Patrick Roy (five times) as the only goaltenders in franchise history to accomplish that feat...He started a career-high eight consecutive games from March 17-April 1, posting a 6-0-2 record with a 1.59 GAA and .954 Sv%...Grubauer finished second among NHL goaltenders in both Sv% (.955) and GAA (1.48) during the month of March, trailing only Ben Bishop (0.88, .969)...Philipp's .955 Sv% was the highest ever by an Avalanche/Nordiques goalie in March and the second highest in ANY calendar month, trailing only Peter Budaj's .957 in December 2009...Grubauer ended up setting career highs in wins (18), games (37) and shutouts (3-tied).

HIGHER POWER

Colorado's power-play unit finished seventh in the NHL at 22.0% (63-286), the club's second straight top-10 finish after ranking eighth the year before (22.0%, 65-296)...lt was the first time in 13 years that the PP unit has finished among the top 10 in back-to-back seasons...After leading all teams with 296 manadvantage opportunities the previous season, the Avalanche led the NHL again in that category with 286 power-play chances in 2018-19...The Avs were 27-15-6 when scoring a PPG, 11-0-0 when scoring two or more...Mikko Rantanen finished tied for sixth in the league with 16 power-play goals, while Nathan MacKinnon ranked fourth with 37 power-play points...Both of those numbers were the most by an Avs player since Joe Sakic in 2006-07 (16 PPG, 43 PPP).

ALL-STAR TRIO

Gabriel Landeskog, Nathan MacKinnon and Mikko Rantanen represented the Avalanche at the 2019 NHL All-Star Game in San Jose... It marked the first time that three Avalanche players were named to the All-Star Game since 2003-04 (Rob Blake, Joe Sakic, Alex Tanguay)... MacKinnon, who was voted captain of the Central Division, was unable to participate in the game due to a foot injury but was on the bench throughout as an assistant coach...He was the first Avalanche player to serve as an All-Star Game captain since Sakic in 2007 and the first to be selected to three straight All-Star Games since Blake from 2002-04.

DAYDREAM BELIEVER

The Avalanche finished 4-2-0 in home day games, winning their last three by a 10-2 combined margin...Colorado improved to 9-3-1 in afternoon games at Pepsi Center since the start of the 2017-18 campaign...The Avs played 13 afternoon games overall, finishing 7-4-2.

DAY IN. DAY OUT

Four different Avalanche players appeared in all 82 games, the club's most since 2015-16 (five)...Nathan MacKinnon and Carl Soderberg played all 82 games for the third time in their respective careers, while Matt Calvert and Samuel Girard competed in every game for the first time...Girard owns the longest ironman streak on the team at 150 regular-season games.

REGULAR SEASON NOTES

MACK ATTACK

Nathan MacKinnon led the team and finished tied for seventh in league scoring with a career-high 99 points (41g/58a) in 82 games...His 99 points were the most by an Avalanche player since Joe Sakic had 100 in 2006-07...MacKinnon joined Peter Forsberg (1997-99) as the only players in Avalanche history to record back-to-back seasons of 90+ points and became the first Colorado skater to lead the team in scoring for three straight seasons since Sakic from 2003-04 to 2006-07...MacKinnon tied for sixth in the NHL with 41 goals, surpassing the 40-goal mark for the first time in his career and becoming Colorado's first 40-goal scorer since Milan Hejduk (50) in 2002-03...He led the NHL with a franchise-record 365 shots, breaking Sakic's previous record of 339 that had stood since the Avalanche's inaugural season of 1995-96...The 23-year-old center ranked fourth in the NHL in power-play points (37) and was sixth in PP assists (25), with his 37 man-advantage points the most by a Colorado player since 2006-07 (Sakic, 43)...MacKinnon led the team in points, goals, assists, shots, ice time (22:05) and plus/minus (+20)...He was the only NHL forward to lead his respective team in average ice time and the first forward to lead the Avalanche in ice time since Sakic in 1998-99 (25:35).

CAREER NUMBERS

The following players set career highs in 2018-19:

Andrighetto – games (64)

 Barrie – points (59), assists (45), goals (14-tied), shots (218)

Calvert – games (82), points (26), assists (15-tied)
 Compher – surpassed rookie season totals in

points (32), goals (16), assists (16)
Girard – surpassed rookie season totals in points (27), goals (4-tjed), assists (23).

points (27), goals (4-tied), assists (23) games (82)

Grubauer – wins (18), shutouts (3-tied), games (37)
 Kerfoot – surpassed rookie total in assists (27)

Johnson – games (80-tied)

Jost – surpassed rookie season totals in points (26), assists (15)

 Landeskog – points (75), goals (34), assists (41), game-wining goals (9), power-play goals (10)

 MacKinnon – points (99), goals (41), assists (58-tied), shots (365)

Nemeth – games (74)
 Nieto – assists (19)

 Rantanen – points (87), goals (31), assists (56), power-play goals (16)

Soderberg – goals (23)
 Zadorov – goals (7-tied)

BACK-TO-BACK

The Avalanche played 11 back-to-back games, finishing 5-3-3 in both the first and second game...The Avs swept two straight back-to-backs, Nov. 23-24 (Arizona/Dallas) and Nov. 27-28 (Nashville/Pittsburgh), the first time Colorado has swept two straight back-to-back sets since November 2013.

EAST SIDE STORY

Colorado finished 16-10-6 against Eastern Conference teams, 9-5-2 at home.

THREE'S COMPANY

Gabriel Landeskog (75)—Nathan MacKinnon (99)—Mikko Rantanen (87), combined for 261 points (106g/155a), with all three setting career highs in nearly every offensive catergory. A look at the All-Star trio:

- The trio scored 41% of Colorado's goals (106/258) and factored on 55% (141/258).
- · 23 times all three got points on the same goal.
- 96 times at least two of the three factored on a goal.
- 61 times BOTH MacKinnon and Rantanen were involved in a goal
- Avs were 6-0-0 when the trio scored a goal in the same game and 24-6-5 when they each collected a point.
- The trio had the most points (167) by three teammates at the halfway point of a season (through 41 games) since Mario Lemieux (93), Jaromir Jagr (84) and Ron Francis (69) combined for 246 points for the 1995-96 Penguins.

DYNAMIC DUO

Nathan MacKinnon and Mikko Rantanen combined for 186 points (72g/114a), the highest total by a pair of Avalanche tearmates since 2002-03, when Peter Forsberg (106) and Milan Hejduk (98) combined for 204...The MacKinnon/Rantanen connection put up some noteworty numbers during the first half of the season:

- First NHL teammates to each have 70 points prior to the All-Star Break since Pittsburgh's Mario Lemieux (79) and Jaromir Jagr (72) in 1996-97.
- Rantanen and MacKinnon ranked 1-2 in league scoring for 31 consecutive days from Nov. 21 to Dec. 22.
- Fifth set of teammates since 1981-82 to be the first NHL players to hit 50 points in a season, joining Evgeni Malkin and Sidney Crosby (2008-09), Mario Lemieux and Jaromir Jagr (1995-96), Wayne Gretzky and Glenn Anderson (1985-86) and Gretzky and Jari Kurri (1983-84).
- First teammates in 10 years since Pittsburgh's Evgeni Malkin and Sidney Crosby in 2008-09 to be the first two NHL players to 50 points in a season...In fact, they were just the fifth set of teammates since 1981-82 to be the first NHL players to hit 50 points in a season, joining Malkin/Crosby, Mario Lemieux and Jaromir Jagr (1995-96), Wayne Gretzky and Glenn Anderson (1985-86) and Gretzky and Jari Kurri (1983-84).
- Since teams began playing an 82-game schedule in 1995-96, only two other clubs featured multiple teammates with at least 60 points at the halfway point: the 1995-96 Penguins (Ron Francis, Jaromir Jagr, Mario Lemieux) and the 1996-97 Penguins (Jagr, Lemieux).
- Sixth set of NHL teammates in the last 20 years to be the first players to reach 40 points in any season.
- The last teammates to have as many points (83) at the end of November was Lemieux (52) and Jagr (47) in 1995-96.

FEELS LIKE THE FIRST TIME

Six Avalanche players scored their first NHL goals in 2018-19: Sheldon Dries (Nov. 1 at Calgary), Vladislav Kamenev (Nov. 1 at Calgary), Ryan Graves (Jan. 4 vs. NY Rangers), Dominic Toninato (Feb. 14 vs. Wegas) and A.J. Greer (Feb. 20 vs. Winnipeg)...Agozzino and Greer did it in consecutive games, marking the first time that the Avalanche had a player score his first career goal in back-to-back games since Oct. 30–Nov. 6, 2010, when it happened in three straight contests (David Liffton, David Van Der Gulik, Philippe Dupuis).

REGULAR SEASON NOTES

IT WAS A BARRIE GOOD YEAR

Tyson Barrie finished seventh among NHL defensemen with a career-high 59 points (14g/45a), the most by an Avalanche blueliner since Ray Bourque had 59 in 2000-01... Barrie became the first defenseman in Avalanche/Nordiques history to score 10+goals in five different seasons and just the second to reach 50 points in three different seasons, joining Ozolinsh (four times)... Tyson finished with eight goals and 15 points in his final 16 games, the most goals of any defenseman since March 5 and tied for the most points (Jacob Trouba)...Barrie ended the season as the franchise's all-time leader in goals (75), assists (232) and points (307) by a defenseman.

RECORD OCTOBER

Mikko Rantanen was named the NHL's First Star of the Month for October...He paced the NHL with 21 points and 16 assists in 12 games, tying Joe Sakic's Avalanche record for the month of October in both categories...Rantanen's 16 helpers were the most in a single month by a Colorado player since 2002-03, when Peter Forsberg had three such months...Gabriel Landeskog led the Avs with 10 goals in October, setting a new Avalanche record for the month of October (since 1995-96)...Landeskog and Rantanen tied for the league lead with a +14 rating, an Avalanche record for October...It was the best plus/minus by a Colorado player in any month since Rob Blake was +14 in March 2006.

Mackinnon Named Second Star for November

Nathan MacKinnon was named the NHL's Second Star for the month of November...He tied for the league lead with 23 points (9g/14a) in 14 games during the month, equaling the Avalanche record for scoring in November set by Peter Forsberg in 1995-96...The 23 points were a career high for MacKinnon in a single month.

ROAD, SWEET ROAD

The Avalanche won six consecutive road games from Nov. 11—Dec. 2, one shy of the franchise record for the longest road winning streak set in 1998-99...The Avs posted their 10th road win in their 16th away game on Dec. 2, the second-fastest Avalanche team to reach 10 road wins in a season behind only 2013-14 squad (13 games)...The Avalanche finished 3-0-1 (.875) on its four-game trip to New York, New Jersey, Carolina and Philadelphia in October, the club's best road trip of at least four games since 2011-12, when they went 5-0-0 on a five-game swing Oct. 10-17, 2011...Colorado swept its "Thanksgiving" road trip to Anaheim/Los Angeles/Arizona in late November, marking the first time the Avs swept a three-game road swing since Dec. 12-15, 2015.

RECORD FIRST HALF

Mikko Rantanen held at least a share of the scoring lead for 66 days consecutive days from Oct. 23 to Dec. 27... He was the outright leader for 60 of those 66 days, including the last 43 in a row before being passed by Nikita Kucherov on Dec. 27...Rantanen was the first NHL player to reach the 30, 40 and 50-point marks in 2018-19, and reached the 60-point mark just a few hours after Kucherov on Dec. 27...Mikko joined Forsberg (1997-98) as the only players in Avalanche/Nordiques franchise history to be the first NHL player to 50 points in a season on Dec. 11 vs. Edmonton...The Finland native led the league with 59 points at the holiday break, joining Forsberg (48 in 1997-98) as the only Avalanche players to lead the NHL in points at Christmas... Rantanen's 59 points were the most by anyone at the holidays since Pittsburgh's Sidney Crosby had 60 in 2010-11...Mikko was the fastest Avalanche player to 60 points (38 team games) and 70 (47 games)...He set new Avalanche records for points at the halfway mark of a season with 62 and at the All-Star Break with 74.

SEASON OPENING STREAKS

Nathan MacKinnon scored a goal in each of his first six games, Oct. 4-16, establishing a franchise record for the longest goal streak to begin a season...MacKinnon and Mikko Rantanen tallied points in each of their first nine games, matching the longest scoring streak to begin a season in Avalanche history (since 1995-96)...MacKinnon and Rantanen were the first set of teammates in Avalanche/Nordigues franchise history to open a season with simultaneous nine-game point streaks...Rantanen tallied an assist in each of his first eight games, Oct. 4-20, the second-longest assist streak to start a season in franchise history behind only John-Michael Liles' mark of nine straight with a helper to open the 2010-11 campaign.

CONSECUTIVE GAMES WITH GOAL TO START SEASON AVALANCHE/NORDIQUES HISTORY

6	Nathan MacKinnon	2018-19
5	Mats Sundin	1992-93
4	John Mitchell	2015-16
4	Michel Goulet	1983-84

LONGEST SEASON-OPENING POINT STREAKS AVALANCHE HISTORY (Since 1995-96)

9	John-Michael Liles	2010-11
9	Nathan MacKinnon	2018-19
9	Mikko Rantanen	2018-19
8	.lne Sakic	1999-00

TEAM GAME-BY-GAME

							GW				W/L	
#	Date	Team	Result	Record	GF-GA	Scorers	Goal	PP	PK	SF-SA	Gltdr	Attend.
1	10/04/2018	MIN	W	01-00-00	4-1	34,29,96,37p	29	1-3	3-3	40-21	1 / 40	18086+
2	10/06/2018	PHI	W	02-00-00	5-2	22,37,92,22p,29	92	1-4	3-3	35-37	1 / 37	16768
3	10/09/2018	@CBJ	L	02-01-00	2-5	29,34p	9	1-4	5-6	27-35	72 / 31	11694
4 5	10/11/2018	@BUF	W 0*	03-01-00	6-1 2-3	17p,22p,34,29,13,29	22	2-4 0-3	7-7 4-4	30-31 26-41	1 / 40 33 / 1	15396 17334
6	10/13/2018	CGY @NYR	0**	03-01-01 03-01-02	2-3	29,37	13 22	1-3	5-6	33-43	30 / 1	17334
7	10/16/2018 10/18/2018	@NJD	W	04-01-02	5-3	92p,29 10,92p,92,92,96	92	1-6	3-5	34-30	31 / 1	13374
8	10/20/2018	@CAR	W	05-01-02	3-1	92,92p,29	92	1-4	5-5	22-43	31 / 35	11753
9	10/22/2018	@PHI	W	06-01-02	4-1	96p,83,92,96	83	1-2	3-3	33-38	1 / 37	19326+
	10/24/2018	TBL	L	06-02-02	0-1	-	86	0-4	2-3	22-24	88 / 1	16753
11	10/26/2018	0TT	W	07-02-02	6-3	49,96p,34p,92,29,83	92	2-3	2-2	37-24	31 / 41	16851
12	10/27/2018	@MIN	L	07-03-02	2-3	44,92	25	0-6	4-5	32-28	40 / 1	19093+
13	11/01/2018	@CGY	L	07-04-02	5-6	91s,15,22,34,92p	67	1-2	3-4	26-37	41 / 1	17317
14	11/02/2018	@VAN	0*	07-04-03	6-7	15,28,29,13,16,29p	5	1-2	2-4	29-37	25 / 31	18334
	11/07/2018	NSH	L	07-05-03	1-4	11p	10	1-3	2-3	25-34	35 / 1	16923
16	11/09/2018	@WPG	L	07-06-03	2-5	6,17	27	0-4	2-4	30-24	37 / 1	15321+
17	11/11/2018	@EDM BOS	W	08-06-03	4-1 6-3	96,34,13p,4	34 29	1-2 3-3	3-3 1-3	28-27 25-23	1 / 33 1 / 41	18347+ 16124
18 19	11/14/2018 11/16/2018	WSH	0*	09-06-03 09-06-04	2-3	92,96p,11,29,17p,13p 34,22	19	0-2	2-3	26-29	1 / 31	18050+
	11/18/2018	@ANA	W*	10-06-04	4-3	10,29p,92,96p	96	2-2	2-3	42-33	31 / 30	16502
	11/21/2018	@LAK	W	11-06-04	7-3	91p,29p,12,22p,4,16,11		3-4	3-3	34-36	1 / 40	17840
	11/23/2018	@ARI	W	12-06-04	5-1	37s,37s,96,4,92p	37	1-5	2-3	39-38	31 / 32	12029
23	11/24/2018	DAL	W	13-06-04	3-2	29,37,96	96	0-4	2-2	36-29	1 / 35	18010+
24	11/27/2018	@NSH	W	14-06-04	3-2	29p,29,17p	17	2-2	3-3	25-38	1 / 35	17163+
25	11/28/2018	PIT	W	15-06-04	6-3	49,6,22,92,29,34	92	0-1	3-4	26-25	31 / 35	17348
26	11/30/2018	STL	0*	15-06-05	2-3	16,96p	55	1-4	2-3	29-37	34 / 1	18021+
27	12/02/2018	@DET	W	16-06-05	2-0	29p,92	29	1-1	2-2	29-24	1 / 45	18248
28	12/04/2018	@PIT	L	16-07-05	3-6	4p,34,83s	72	1-3	2-3	45-32	1/1	18415+
	12/06/2018	@FLA	W	17-07-05	5-2	96,34s,37,83,92	37	0-4	4-5	37-35	31 / 1	10077
30	12/08/2018	@TBL	L	17-08-05 17-09-05	1-7 4-6	29	91 29	0-2	1-3 1-3	30-38 43-26	70 / 1 19 / 31	19092+ 15809
	12/11/2018 12/14/2018	EDM @STL	L 0*	17-09-05	3-4	96,22p,92,92 10,11,37p	90	1-5 1-6	3-3	42-28	34 / 31	16366
33	12/15/2018	DAL	W	18-09-06	6-4	92p,11,96p,96p,92,29		3-7	2-3	37-42	1/30	17626
	12/17/2018	NYI	Ľ	18-10-06	1-4	92p	55	1-5	2-4	31-21	1/1	15066
	12/19/2018	MTL	W	19-10-06	2-1	96,92	92	0-4	3-4	26-36	31 / 31	15469
36	12/21/2018	CHI	L	19-11-06	1-2	37	15	0-5	3-3	36-28	60 / 31	17850+
37	12/22/2018	@ARI	L	19-12-06	4-6	13,92p,13,29	15	1-4	2-2	28-39	31 / 39	13896
	12/27/2018	@VGK	L	19-13-06	1-2	37p	73	1-4	4-4	32-43	29 / 31	18505+
	12/29/2018	CHI	0*	19-13-07	2-3	96p,29	88	1-3	2-4	32-37	60 / 1	18028+
	12/31/2018	LAK	0*	19-13-08	2-3	29,34	23	0-4	2-3	24-18	32 / 1	18017+
	01/02/2019	SJS	L	19-14-08	4-5	11,17,4,17p	52	1-4	1-3	35-27	31 / 39	17891+
42 43	01/04/2019 01/08/2019	NYR @WPG	W L	20-14-08 20-15-08	6-1 4-7	29p,96p,92,13,96p,27 92p,34,27,92	96 9	3-10 1-5	3-3 1-4	47-25 41-21	31 / 40 37 / 31	17287 15321+
	01/09/2019	@CGY	L	20-15-08	3-5	6,29,96	67	0-4	1-4	35-16	33 / 1	18220
	01/12/2019	@MTL	Ĺ	20-17-08	0-3	0,23,30	17	0-4	3-3	28-31	31 / 1	21302+
	01/14/2019	@TOR	W	21-17-08	6-3	92,96,34s,34,11,34	34	0-2	2-2	38-20	1 / 31	19248+
47	01/16/2019	@0TT	L	21-18-08	2-5	16,29p	18	1-3	3-3	32-31	31 / 1	14468
48	01/19/2019	LAK	W	22-18-08	7-1	34,92p,13,96p,15s,96,22	92	2-6	3-4	40-31	1 / 32	18043+
49	01/21/2019	NSH	L	22-19-08	1-4	13	33	0-4	3-3	36-27	35 / 1	18018+
	01/23/2019	MIN	L	22-20-08	2-5	34,4p	12	1-2	4-6	22-28	40 / 31	17310
	02/02/2019	VAN	L	22-21-08	1-5	11	6	0-3	1-2	35-26	25 / 1	18027+
52	02/05/2019	CBJ	L	22-22-08	3-6	6,16,49	77	0-4	1-2	30-37	72 / 31	15398
53	02/07/2019	@WSH	0*	22-22-09	3-4	29,96,22	92	0-2	5-6	37-42	1/1	18506+
54 55	02/09/2019 02/10/2019	@NYI @BOS	0* 0*	22-22-10 22-22-11	3-4 1-2	34,6,37 29	6 63	0-1 0-4	2-3 5-5	28-41 36-35	40 / 1 41 / 1	14216 17565+
	02/12/2019	TOR	L	22-23-11	2-5	27,13	43	0-3	3-6	36-28	31 / 1	16426
57	02/12/2019	@WPG	W	23-23-11	4-1	47,92,37s,10	92	0-3	4-4	35-25	1/37	15321+
	02/16/2019	STL	Ľ	23-24-11	0-3	,, 5,.0	91	0-3	3-3	32-33	34 / 1	18076+
	02/18/2019	VGK	W	24-24-11	3-0	17,26,11	17	0-3	4-4	38-40	1 / 30	17808
60	02/20/2019	WPG	W	25-24-11	7-1	34,96,29p,11,17,92,24	96	1-6	3-4	46-27	1 / 37	15021
61	02/22/2019	@CHI	W	26-24-11	5-3	34,37p,92,37,34s	37	1-4	2-4	31-44	1 / 60	17760+
	02/23/2019	@NSH	W	27-24-11	5-0	29,13p,92,29p,16	29	2-5	5-5	21-38	31 / 35	21653+
	02/25/2019	FLA	0*	27-24-12	3-4	17,96,18	5	0-2	1-2	39-38	1/1	14338
	02/27/2019	VAN	W**	28-24-12	3-2	29,96p	34	1-3	5-5	45-32	1 / 25	14867
CO	03/01/2019	@SJS	L	28-25-12	3-4	16,96p,49	8	1-2	2-3	25-40	31 / 1	17351

TEAM GAME-BY-GAME

							GW				W/L	
#	Date	Team	Result	Record	GF-GA	Scorers	Goal	PP	PK	SF-SA	Gltdr	Attend.
66	03/03/2019	@ANA	L	28-26-12	1-2	18p	4	1-4	2-3	26-23	36 / 31	16690
67	03/05/2019	DET	W*	29-26-12	4-3	37,96p,4,29	29	1-3	2-3	34-23	1 / 45	18011+
68	03/07/2019	@DAL	L	29-27-12	0-4	-	47	0-2	1-1	31-33	30 / 1	18011
69	03/09/2019	BUF	W	30-27-12	3-0	29,96p,57	29	1-3	1-1	43-18	31 / 40	18052+
70	03/11/2019	CAR	L	30-28-12	0-3	-	19	0-3	1-1	38-33	34 / 31	16711
71	03/15/2019	ANA	L	30-29-12	3-5	29,96p,10	10	1-3	1-2	44-37	36 / 1	18025+
72	03/17/2019	NJD	W	31-29-12	3-0	4,4,29	4	0-3	4-4	34-22	31 / 35	18037+
73	03/19/2019	@MIN	W	32-29-12	3-1	4,17,28	17	0-3	2-3	38-37	31 / 40	18785+
74	03/21/2019	@DAL	W	33-29-12	3-1	6,4,34	4	0-3	2-2	32-45	31 / 30	17543
75	03/23/2019	CHI	W	34-29-12	4-2	37,22p,10,18	10	1-5	3-3	25-31	31 / 50	17099
76	03/24/2019	@CHI	0*	34-29-13	1-2	13p	2	1-3	1-2	20-42	50 / 31	21410+
77	03/27/2019	VGK	W	35-29-13	4-3	11,29p,4,57	57	1-2	3-3	30-37	31 / 30	16799
78	03/29/2019	ARI	W**	36-29-13	3-2	29p,18p	29	2-4	3-3	27-44	31 / 35	18045+
79	04/01/2019	@STL	0**	36-29-14	2-3	92,13	90	0-1	1-1	26-27	50 / 31	17767
80	04/02/2019	EDM	W	37-29-14	6-2	29p,4,13,22,13,10	13	1-3	1-1	29-29	1 / 19	17021
81	04/04/2019	WPG	W*	38-29-14	3-2	4,34,6	6	0-4	3-3	38-36	31 / 37	18003+
82	04/06/2019	@SJS	L	38-30-14	2-5	17,29	62	0-2	2-2	30-30	31 / 1	17562+

Overtime decision
Shootout decision



Philipp Grubauer backstopped the Avalanche into the playoffs by posting a 7-0-2 record in his final nine starts with a league-best .953 save percentage

SCORING SUMMARY

Player		G	P	G	Α	Р	+/-	PIM	PPG	SHG	GW	s	S%	TOI/GP		F0%
Nathan MacKinnon		8	2	41	58	99	20	34	12	0	6	365	11.2	22:05		43.7
Mikko Rantanen		7	4	31	56	87	13	54	16	0	4	193	16.1	20:51		37.0
Gabriel Landeskog		7	3	34	41	75	17	51	10	0	9	243	14.0	21:09		52.0
Tyson Barrie		7	8	14	45	59	-3	36	2	0	2	218	6.4	21:47		0.0
Carl Soderberg		8	2	23	26	49	-5	26	2	3	2	188	12.2	17:27		49.3
Alexander Kerfoot		7	8	15	27	42	-9	38	4	0	1	116	12.9	14:53		56.0
J.T. Compher		6	6	16	16	32	-8	31	4	3	3	118	13.6	17:29		49.2
Samuel Girard		8	2	4	23	27	8	6	0	0	0	116	3.4	19:54	1	0.00
Colin Wilson		6	i5	12	15	27	-6	8	5	0	2	104	11.5	13:34		38.5
Matt Calvert		8	2	11	15	26	-10	58	1	0	0	141	7.8	14:12		43.6
Tyson Jost		7	0	11	15	26	-2	14	4	0	3	114	9.6	13:00		37.7
Erik Johnson		8	0	7	18	25	8	38	0	0	1	144	4.9	21:49		0.0
Matt Nieto		6	i4	4	19	23	2	8	0	1	1	86	4.7	13:46		52.9
Sven Andrighetto		6	i4	7	10	17	10	14	0	0	1	95	7.4	11:04		27.3
lan Cole		7	1	2	13	15	-1	115	0	0	0	82	2.4	19:45		0.0
Nikita Zadorov		7	0	7	7	14	19	75	0	0	0	100	7.0	17:12		0.0
Patrik Nemeth		7	4	1	9	10	5	53	0	0	0	57	1.8	16:29		0.0
Gabriel Bourque		5	5	2	6	8	3	10	0	0	1	34	5.9	9:44		35.0
Sheldon Dries		4	0	3	3	6	-7	26	0	1	0	44	6.8	9:04		50.4
Vladislav Kamenev		2	13	2	3	5	-2	10	1	1	0	22	9.1	9:02		50.0
Ryan Graves		2	6	3	2	5	4	2	0	0	0	26	11.5	11:06		0.0
Derick Brassard	COL	2	0.	4	0	4	-7	8	2	0	0	32	12.5	15:00		50.7
	TOT	7	0	14	9	23	-19	39	2	0	0	110	12.7	15:00		48.1
A.J. Greer		1	5	1	1	2	-2	14	0	0	0	9	11.1	6:16		40.0
Andrew Agozzino		1	1	1	1	2	2	0	0	0	0	11	9.1	7:49		42.1
Dominic Toninato			2	1	0	1	0	0	0	0	0	1	100.0	6:42		0.0
Mark Barberio		1	2	1	0	1	-6	4	0	0	0	11	9.1	15:14		0.0
Logan O'Connor			5	0	0	0	-2	0	0	0	0	1	0.0	6:49		0.0
Marko Dano			8	0	0	0	-1	7	0	0	0	3	0.0	6:53		0.0
Mark Alt			2	0	0	0	0	0	0	0	0	2	0.0	9:55		0.0
Anton Lindholm			2	0	0	0	-1	0	0	0	0	0	0.0	7:11		0.0
		GP	GS	w	L	OT	SA	SV	GA	Sv%	GAA	S0	MIN	-	Α	PIM
Semyon Varlamov		49	49	20	19	9	1496	1360	136	.909	2.87	2	2839:12	0	0	2
Philipp Grubauer		37	33	18	9	5	1071	982	89	.917	2.64	3	2020:44	0	0	0
Pavel Francouz		2	0	0	2	0	35	33	2	.943	1.96	0	61:11	0	0	0

SEASON BREAKDOWN

TEAM RECORDS

MONTH-BY-MONTH RECORDS

	W	L	OT	PTS
October:	7	3	2	16
November:	8	3	3	19
December:	4	7	3	11
January:	3	7	0	6
February:	6	4	4	16
March:	8	5	1	17
April:	2	1	1	5
Totals:	38	30	14	90

GOALS BY PERIOD

	1	2	3	OT	T	Avg
Colorado Avalanche:	59	93	103	3	258	(3.1 avg.)
Opponents:	65	78	89	12	244	(3.0 avg.)

SHOTS BY PERIOD

		2	3	UI		Avg
Colorado Avalanche:	896	921	833	26	2676	(32.6 avg.)
Opponentss:	807	894	872	46	2619	(31.9 avg.)

POWER PLAY

	u	All	rui	ndiik
Overall:	63	286	22.0	(7th NHL)
Home:	32	153	20.9	(12th NHL)
Road:	31	133	23.3	(6th NHL)

5 SHORT HANDED GOALS ALLOWED (T-8th NHL)

PENALTY KILL

	ն	Αττ	PCT	капк
Overall:	58	272	78.7	(25th NHL)
Home:	30	128	76.6	(23rd NHL)
Road:	28	144	80.6	(13th NHL)

9 SHORT HANDED GOALS SCORED (T-9th NHL)

PENALTIES

GP	Min	Avg.	Rank
82	772	9.4	(28th NHL)

INDIVIDUAL LEADERS

Points: N. MacKinnon (99), M. Rantanen (87), G. Landeskog (75) Goals: N. MacKinnon (41), G. Landeskog (34), M. Rantanen (31) N. MacKinnon (58), M. Rantanen (56), T. Barrie (45) Assists: PP Goals: M. Rantanen (16), N. MacKinnon (12), G. Landeskog (10) SH Goals: C. Soderberg (3), J. Compher (3), M. Nieto (1) GW Goals: G. Landeskog (9), N. MacKinnon (6), M. Rantanen (4) 3+ Goals: G. Landeskog (1), C. Soderberg (1) PIM: I. Cole (115), N. Zadorov (75), M. Calvert (58)

N. MacKinnon (+20), N. Zadorov (13), W. Zadorov (14), T. Barrie (218)

N. MacKinnon (+20), N. Zadorov (+19), G. Landeskog (+17)

SITUATIONAL GOALS

	FOR	AGAINST		FOR	AGAINST
5 on 5:	157	154	3 on 4:	0	4
5 on 4:	56	4	3 on 5:	0	5
5 on 3:	2	0	4 on 5:	8	48
4 on 4:	5	0	Empty Net:	17	17
4 on 3:	2	1	Penalty Shots:	0	0
3 on 3:	1	8	Total:	258	244

SPECIAL TEAMS SCORING

POWER PLAY	G	Α	P	SHORT HANDED	G	Α	P
Nathan MacKinnon	12	25	37	J.T. Compher	3	0	3
Mikko Rantanen	16	17	33	Matt Nieto	1	2	3
Gabriel Landeskog	10	17	27	Carl Soderberg	3	0	3
Tyson Barrie	2	23	25	Matt Calvert	0	2	2
Alexander Kerfoot	4	12	16	Gabriel Bourque	0	1	1
Carl Soderberg	2	8	10	Sheldon Dries	1	0	1
J.T. Compher	4	5	9	Vladislav Kamenev	1	0	1
Samuel Girard	0	9	9	Patrik Nemeth	0	1	1
Colin Wilson	5	2	7				
Tyson Jost	4	1	5				
Derick Brassard	2	0	2				
Matt Calvert	1	1	2				
Vladislav Kamenev	1	0	1				

SHOOTOUT

SH00TER	G/S	PCT.	GDG	GOALTENDER	REC.	G/S	PCT.	
Mikko Rantanen	2/2	100	0	Semyon Varlamov	1-1	3/9	.667	
Carl Soderberg	1/1	100	1	Philipp Grubauer	1-1	1/6	.833	
Nathan MacKinnon	1/4	25	1					
Derick Brassard	0/1	0	0					
Gabriel Landeskog	0/4	0	0					
Sven Andrighetto	0/1	0	0					
J.T. Compher	0/1	0	0					

TRANSACTIONS

Sept. 19	-	J.C. Beaudin, Matthew Boucher, Kevin Davis, Nolan	Dec. 26	-	Ryan Graves recalled from the Colorado Eagles (AHL).
		De Jong, Josh Dickinson, Grayson Downing, Julien Nantel, Turner Ottenbreit reassigned to the Colorado	Dec. 30	-	Logan O'Connor recalled from Colorado Eagles (AHL).
		Eagles (AHL) Nick Henry reassigned to Regina	Jan. 1	-	Pavel Francouz recalled from Colorado Eagles (AHL).
Sept. 24	_	(WHL), Brandon Saigeon reassigned to Hamilton (OHL Joe Cannata reassigned to the Colorado Eagles (AHL).	Jan. 3	-	Martin Kaut reassigned to the Colorado Eagles (AHL) from the Czech National Junior Team.
Sept. 24 Sept. 26	_	Josh Anderson, Travis Barron, A.J. Greer, Spencer	Jan. 5	_	Pavel Francouz reassigned to Colorado Eagles (AHL).
Зерт. 20		Martin, Nicolas Meloche reassigned to the Colorado Eagles (AHL).	Jan. 9 Jan. 12	-	Logan O'Connor reassigned to Colorado Eagles (AHL).
Sept. 27	_	Andrew Agozzino, Sergei Boikov, Pavel Francouz,	Jan. 12	_	Mark Barberio and Colin Wilson activated from Injured Reserve.
		Mason Geertsen, Martin Kaut, Scott Kosmachuk, Ty Lewis, Igor Shvyrev, reassigned to the Colorado Eagles (AHL) Cody Bass released from his	Jan. 17 Jan. 20	-	Ryan Graves and Tyson Jost reassigned to the Colorado Eagles (AHL). Anton Lindholm and Dominic Toninato recalled from
		Professional Tryout (PTO).	Jáll. 20	_	the Colorado Eagles (AHL).
Sept. 28	-	Ryan Graves reassigned to the Colorado Eagles (AHL).	Jan. 22	_	Anton Lindholm reassigned to Colorado Eagles
Oct. 1	-	Sven Andrighetto, Vladislav Kamenev, Anton Lindholm placed on Injured Reserve Conor Timmins designed as Injured Non-Roster.	lan 22		(AHL) Ryan Graves recalled from the Colorado Eagles (AHL). Shalden Price Price Craves and Deminio Tenington
Oct. 2	-	Mark Alt, Logan O'Connor, David Warsofsky reas	Jan. 23	_	Sheldon Dries, Ryan Graves and Dominic Toninato reassigned to the Colorado Eagles (AHL).
		signed to the Colorado Eagles (AHL).	Jan. 31	-	Sheldon Dries recalled from the Colorado Eagles (AHL)
Oct. 3	-	Dominic Toninato reassigned to Colorado Eagles (AHL).	Feb. 5	-	Mark Barberio placed on Injured Reserve
Oct. 4 Oct. 7	_	Vladislav Kamenev, Anton Lindholm activated from Injured Reserve and reassigned to the Colorado Eagles (AHL). Vladislav Kamenev recalled from the Colorado			(retroactive to Jan. 21) Max McCormick acquired from the Ottawa Senators in exchange for forward J.C. Beaudin McCormick reports to the Colorado Eagles (AHL).
		Eagles (AHL).	Feb. 6	-	A.J. Greer and Anton Lindholm recalled from the
Oct. 12	-	Sheldon Dries reassigned to Colorado Eagles (AHL).	Feb. 8		Colorado Eagles (AHL). Ryan Graves recalled from Colorado (AHL) lan
Oct. 14	-	Sheldon Dries recalled from the Eagles (AHL).	160.0	_	Cole placed on IR (retroactive to Feb. 7).
Oct. 15	-	Marko Dano claimed on waivers from Winnipeg.	Feb. 10	_	Anton Lindholm reassigned to the Colorado Eagles (AHL)
Oct. 17 Oct. 18	-	J.T. Compher placed on IR (retroactive to Oct. 13). Sven Andrighetto activated from IR.	Feb. 11	_	Tyson Jost recalled from the Colorado Eagles (AHL)
Oct. 19	_		Feb. 13	_	Colin Wilson placed on Injured Reserve (retroactive
UGI. 19	_	Sheldon Dries reassigned to the Colorado Eagles (AHL) Marko Dano added to the active roster			to Feb. 10) Dominic Toninato recalled from the Colorado Eagles (AHL).
Oct. 30	-	Sven Andrighetto placed on IR (retroactive to Oct. 27) Sheldon Dries, A.J. Greer recalled from Colorado Eagles (AHL).	Feb. 16	-	Mark Barberio activated from IR Sheldon Dries and Dominic Toninato reassigned to the Colorado Eagles (AHL).
Oct. 31	-	Tyson Jost placed on IR (retroactive to Oct. 26).	Feb. 17	_	Andrew Agozzino recalled from Colorado Eagles (AHL).
Nov. 3	-	A.J. Greer reassigned to the Colorado Eagles (AHL).	Feb. 23	_	Sheldon Dries recalled from Colorado Eagles (AHL).
Nov. 8	-	A.J. Greer recalled from the Colorado Eagles (AHL).	Feb. 25	-	Derick Brassard acquired from Florida, along with a
Nov. 9	-	Tyson Jost activated from Injured Reserve.			conditional sixth-round pick in the 2020 NHL Draft, in exchange for a third-round choice in the 2020
Nov. 12	-	A.J. Greer reassigned to the Colorado Eagles (AHL).			NHL Draft Andrew Agozzino and A.J. Greer reas
Nov. 16	-	Sven Andrighetto activated from Injured Reserve.			signed to the Colorado Eagles (AHL).
Nov. 22	-	Marko Dano placed on waivers.	Feb. 27	-	Colin Wilson activated from Injured Reserve.
Nov. 23	-	Marko Dano claimed by Winnipeg J.T. Compher activated from Injured Reserve.	Mar. 1	-	lan Cole activated from Injured Reserve Nick Henry signed to three-year, entry-level contract.
Nov. 29	-	Sheldon Dries reassigned to the Colorado Eagles	Mar. 6	-	Andrew Agozzino recalled from Colorado Eagles (AHL).
		(AHL) Mark Alt recalled from the Colorado Eagles (AHL) Mark Barberio placed on IR	Mar. 8	-	Sheldon Dries reassigned to Colorado Eagles (AHL).
		(retroactive to Nov. 28).	Mar. 18	-	A.J. Greer recalled from the Colorado Eagles (AHL).
Dec. 10	-	Vladislav Kamenev placed on Injured Reserve	Mar. 19	-	A.J. Greer reassigned to the Colorado Eagles (AHL).
		(retroactive to Dec. 8) A.J. Greer recalled from the Colorado Eagles (AHL).	Mar. 23	-	A.J. Greer recalled from the Colorado Eagles (AHL).
Dec. 16	_	Mark Alt, A.J. Greer reassigned to the Colorado	Mar. 24	-	A.J. Greer reassigned to the Colorado Eagles (AHL).
500.10		Eagles (AHL) Sheldon Dries recalled from the Colorado Eagles (AHL).	Mar. 27	-	Mark Barberio loaned to the Colorado Eagles (AHL) on a conditioning assignment.
Dec. 19	-	Martin Kaut reassigned to Czech National Junior Team	Mar. 29	-	Shane Bowers signed to a three-year, entry-level contract beginning with the 2019-20 season. Bowers reports to the Colorado Eagles (AHL) on an
Dec. 20	-	Anton Lindholm recalled from Colorado Eagles (AHL).			Amateur Tryout contract (ATO).
Dec. 21	-	Sheldon Dries reassigned to Colorado Eagles (AHL).	Mar. 31	-	Mark Barberio returned from conditioning assignment
Dec. 22	-	Sheldon Dries, A.J. Greer, Pavel Francouz recalled from the Colorado Eagles (AHL) Colin Wilson	April 5	-	Andrew Agozzino placed on waivers.
		placed on IR (retroactive to Dec. 21).	April 6	-	Andrew Agozzino cleared waivers and was
Dec. 22	-	A.J. Greer, Pavel Francouz, Anton Lindholm reas signed to the Colorado Eagles (AHL).			reassigned to the Colorado Eagles (AHL).

TOTAL

220

16th in NHL

PLAYER	#	DATES
Sven Andrighetto	12	leg (6 games, Oct. 4-16); lower body (6 games, Nov. 1-16)
Mark Barberio	41	upper body (19, Nov. 30-Jan. 9); head (8, Jan. 23-Feb. 14); lower body (14, Feb. 25-March 24)
Tyson Barrie	4	lower body (Nov. 27 – Dec. 2)
lan Cole	11	facial fracture (Feb. 9 – 27)
J.T. Compher	16	head (Oct. 16 - Nov. 21)
Sheldon Dries	3	upper body (1 game, Dec. 22); illness (2 games, Feb. 14 - 16)
Erik Johnson	2	head (Jan. 21-23)
Tyson Jost	4	head (Oct. 27 - Nov. 9)
Vladislav Kamenev	52	shoulder (Dec. 11 – April 6 *end of season)
Alexander Kerfoot	4	upper body (Dec. 11-17)
Gabriel Landeskog	9	upper body (March 9-27)
Patrik Nemeth	5	upper body (2 games, Oct. 6-9); illness (3 games, Jan. 12-16)
Matt Nieto	18	lower body (1 game, Nov. 9); lower body (2 games, Nov. 16-18); lower body (15 games, Feb. 23 March 24)
Mikko Rantanen	8	upper body (March 23 – April 6 *end of season)
Semyon Varlamov	3	illness (Dec. 22), lower body (2 games, Jan. 2-4)
Colin Wilson	17	lower body (Nov. 18); upper body (8 games, Dec. 22 - Jan. 12); upper body (8 games, Feb. 12-25)
Nikita Zadorov	11	lower body (10 games, Dec. 21 - Jan. 12); upper body (1 game, March 7)



J.T. Compher was the first Avalanche player to score at least three shorthanded, power-play and game-winning goals in a season since Joe Sakic in 2000-01

		BARRIE	JOHNSON	ALT	ANDRIGHETTO	CALVERT
Date	Opp.	#4	#6	#7	#10	#11
Oct 4 6 Oct 4 6 Oct 9 1 Oct 1 13 Oct 1 16 Oct 20 2 Oct 22 Oct 22 Oct 22 Oct 22 Oct 27 Nov 2 7 Nov 1 14 Nov 16 Nov 18 Nov 21 Nov 20 Nov 11 Nov 20 Nov 11 Nov 20 Dec 20 Dec 4 Dec 15 Dec 16 Dec 16 Dec 17 Dec 19 Dec 20 Dec 2	Opp. VS MPH. VS WPH. WINDER OF THE	#4 0-0.2/0 20:02 0-0.3/0 21:09 0-0.0/0 22:11 0-0.3/0 21:09 0-0.0/0 22:11 0-2.0/2 19:58 0-1.4/0 20:05 0-1.1/1 24:09 0-1.1/1 7:37 0-1.0/0 17:15 0-0.3/1 20:02 0-0.2/0 20:29 0-1.4/0 23:20 0-1.2/1 21:50 0-1.2/1 21:50 0-1.2/1 21:50 0-1.2/1 21:50 0-1.2/1 21:50 0-1.2/1 21:50 0-1.2/1 21:50 0-1.2/1 21:50 0-1.2/1 21:50 0-1.2/1 21:50 0-1.2/1 21:50 0-1.2/1 21:50 0-1.2/1 21:50 0-1.2/1 21:50 0-1.1/1 22:50 0-1.1/1 22:50 0-1.1/1 22:50 0-1.1/1 22:50 0-1.1/1 22:50 0-1.1/1 22:35 0-1.1/1 22:35 0-1.1/1 22:35 0-1.1/1 22:35 0-1.1/1 22:35 0-1.1/1 21:35	#6 0-0.21 19:45 0-0.27 19:45 0-3.7/3 22:21 0-1.2/0 22:02 0-1.2/0 22:02 10-1.2/0 22:02 10-1.2/0 22:02 10-0.0/1 21:17 0-0.0/0 21:36 0-0.6/0 22:54 0-1.7/3 21:37 0-0.1/1 22:50 0-0.2/1 24:11 0-0.2/0 23:39 0-0.2/1 12:02 0-0.0/1 22:49 0-0.2/1 23:54 0-0.2/1 23:12 0-0.1/2 23:12 0-0.1/2 23:12 0-0.2/2 21:54 1-1.2/2 21:49 0-0.2/2 21:54 1-1.2/2 21:49 0-0.2/1 23:53 0-0.2/1 23:53 0-0.2/1 23:33 0-0.2/1 23:33 0-0.2/1 23:33 0-0.2/1 23:33 0-0.2/1 23:33 0-0.2/1 23:33 0-0.2/1 23:33 0-0.2/1 23:33 0-0.1/1 20:22 0-0.1/1 28:59 0-0.0/0 23:33 0-0.1/1 20:23 0-0.1/1 23:33 0-0.1/1 20:23 0-0.1/1 23:33 0-0.1/1 24:33	0-0,1/0 09:43 0-0,1/0 10:06 DNP DNP DNP DNP DNP MIN	#10 1-0.3/1 10:33 0-0.0/1 10:33 0-0.0/1 10:33 0-0.0/1 10:33 0-0.3/0 14:48 0-0.2/0 16:24 INJ	#11 0-0,4/0 12:52 0-0,1/1 13:19 0-0,2/-1 14:39 0-0,2/0 11:40 0-0,1/1 14:04 0-0,3/0 13:39 0-0,2/0 13:15 0-0,1/1 14:33 0-0,0/0 13:46 0-1,1/-2 14:56 0-0,1/-1 13:03 0-0,0/0 14:49 0-0,1/0 16:32 1-0,1/1 15:52 0-0,2/-1 15:36 0-1,1/1 16:52 0-0,2/-1 15:36 0-1,1/1 16:52 0-0,2/-1 16:53 0-1,1/1 16:52 0-0,2/-1 16:53 0-1,1/1 16:52 0-0,2/-1 16:53 0-1,1/1 16:52 0-0,2/-1 16:53 0-1,1/1 13:18 0-1,2/2 16:53 0-0,1/-1 16:24 1-0,4/-1 14:40 0-0,2/0 12:51 0-0,0/-1 14:04 0-0,2/0 14:10 0-1,3/1 15:05 0-0,0/-1 14:04 0-1,2/0 14:29 0-1,1/0 15:05 0-0,1/0 11:30 0-1,2/1 15:18 0-1,2/2 13:52 0-1,1/1 13:06 1-0,4/0 16:12 0-1,1/0 15:55 0-0,0/-1 14:04 0-1,2/0 14:42 0-1,1/0 15:55 0-0,0/-1 13:09 0-0,2/0 11:30 0-0,2/0 11:30 0-0,2/0 11:30 0-0,2/0 11:30 0-0,2/1 11:30 0-0,2/1 15:18 0-1,2/2 14:49 0-1,0/0 13:57 0-0,0/-1 13:09 1-0,2/1 15:18 0-1,2/2 14:49 0-1,1/0 17:32 0-0,3/0 10:51 0-0,1/0 14:21 0-0,2/0 15:55 0-0,3/0 12:31 0-0,3/0 15:16 0-0,1/0 14:59 0-0,0/0 14:13 0-0,2/0 15:56 0-0,3/0 15:16 0-0,1/0 14:59 0-0,0/0 14:13 0-0,2/0 15:56 0-0,0/0 14:13 0-0,2/0 15:56 0-0,0/0 14:13 0-0,2/0 15:56 0-0,0/0 14:13 0-0,2/0 15:56 0-0,0/0 14:13 0-0,2/0 15:56 0-0,0/0 14:13 0-0,2/0 15:56 0-0,0/0 14:13 0-0,2/0 15:56 0-0,0/0 14:13 0-0,2/0 15:56 0-0,0/0 14:13 0-0,2/0 15:56 0-0,0/0 14:13 0-0,2/0 15:56 0-0,0/0 14:13 0-0,2/0 15:56 0-0,0/0 14:13 0-0,2/0 15:56 0-0,0/0 14:13 0-0,2/0 15:56 0-0,0/0 14:13 0-0,2/0 15:56 0-0,0/0 14:13 0-0,2/0 15:56 0-0,0/0 14:13 0-0,2/0 15:56 0-0,0/0 14:13 0-0,0/0 14:14 0-0,0/0 14:13 0-0,0/0 14:13 0-0,0/0 14:14

Date	Орр.	NEMETH #12	KERFOOT #13	DRIES #15	ZADOROV #16	JOST #17
Oct 4 Oct 6 Oct 9 Oct 11 Oct 13 Oct 12 Oct 22 Oct 24 Oct 26 Oct 27 Nov 2 Nov 11 Nov 14 Nov 15 Nov 2 Nov 2 Nov 2 Oct 26 Oct 27 Oct 2	YEAR ON THE LITTING WAS ANA FILLED BY A STANDARD WAS ANA FILLED BY A STAND	0-1,3/1 19:23 INJ	0-1,1/0 12:17 0-2,4/0 14:50 0-1,2/-2 16:12 1-0,3/1 12:47 0-0,2/0 11:59 0-0,2/-1 17:11 0-1,1/0 15:47 0-0,2/0 11:59 0-0,2/-1 11:11 0-1,1/0 15:49 0-0,2/0 13:14 0-0,3/0 11:04 0-0,3/0 11:04 0-0,3/0 11:04 0-0,3/0 11:04 0-0,3/0 11:04 0-0,3/0 11:04 0-0,3/0 11:04 0-0,1/0 15:26 1-1,1/1 13:59 0-1,1/0 13:59 1-0,1/0 14:18 1-1,1/0 13:24 0-0,1/-1 13:21 0-3,1/2 14:07 0-0,2/0 13:21 0-3,1/2 14:07 0-0,2/0 11:33 0-1,1/1 13:04 0-0,0/-1 13:18 0-0,0/-1 13:19 0-0,0/-1 13:19 0-0,0/-1 13:19 0-0,0/-1 13:19 0-0,0/-1 13:19 0-0,0/-1 13:19 0-0,0/-1 13:19 0-0,0/-1 13:19 0-0,0/-1 13:19 0-0,0/-1 13:19 0-0,0/-1 13:19 0-0,0/-1 13:19 0-0,0/-1 13:19 0-0,0/-1 13:19 0-0,0/-1 13:19 0-0,0/-1 13:19 0-0,0/-1 13:59 0-0,0/-1 13:59 0-0,0/-1 13:59 0-0,0/-1 13:59 0-0,0/-1 13:59 0-0,0/-1 13:59 0-0,0/-1 13:59 0-0,0/-1 13:59 0-0,0/-1 13:59 0-0,0/-1 13:59 0-0,0/-1 13:59 0-0,0/-1 13:59 0-0,0/-1 13:44 0-0,1/-1 13:59 0-0,0/-1 13:59 0-0,0/-1 13:59 0-0,0/-1 13:44 0-0,1/-1 13:48 0-0,0/-1 13:59 0-0,0/-1 13:44 0-0,1/-1 13:59 0-0,0/-1 13:44 0-0,1/-1 13:59 0-0,0/-1 13:59 0-0,0/-1 13:59 0-0,0/-1 13:44 0-0,1/-1 13:48 0-0,0/-1 13:59 0-0,0/-1 13:44 0-0,1/-1 13:48 0-0,0/-1 13:59	MIN	0-0,3/1 16:25 0-0,0/2 13:15 0-0,1/2 14:59 0-0,0/2 13:15 0-0,1/2 14:59 0-0,0/0 15:55 0-0,0/1 15:55 0-0,0/1 16:31 0-0,2/1 15:40 0-1,0/2 15:08 0-0,3/2 18:17 0-0,0/0 13:29 0-0,1/1 16:49 0-0,1/1 16:49 0-0,1/2 17:25 0-1,2/1 12:58 0-1,2/1 16:42 0-0,0/1 07:22 DNP 0-1,1/0 14:34 1-0,2/2 17:13 1-0,0/1 07:22 DNP 0-1,1/0 14:34 1-0,2/2 17:13 1-0,1/0 13:58 0-0,1/0 13:58 0-0,1/0 13:58 0-0,1/0 13:58 0-0,1/1 14:59 0-1,1/1 14:53 0-0,1/1 14:53 0-1,0/1 14:59 0-1,1/1 15:59 0-1,1/1 15:59 0-1,1/1 19:59 0-1,1/2 18:46 0-1,1/1 14:53 0-1,0/1 19:04 0-1,1/1 19:59 0-1,1/2 18:05 0-1,1/1 19:59 0-1,1/2 18:05 0-1,1/1 19:59 0-1,1/2 18:05 0-1,1/1 19:59 0-1,1/2 18:05 0-1,1/1 19:59 0-1,1/2 18:05 0-1,1/1 19:59 0-1,1/2 18:05 0-1,1/1 19:59 0-1,1/2 18:05 0-1,1/1 18:21 0-0,0/0 18:28 0-0,1/1 15:50 0-0,0/1 14:58 0-0,0/1 14:58 0-0,0/1 14:58 0-0,0/1 18:21 0-0,0/1 18:21 0-0,0/1 18:22 0-0,0/1 18:38 0-1,2/1 15:12 0-0,0/1 18:38 0-1,2/1 18:38	0-0,0/0 12:32 0-0,0/0 18:31 0-0,2/-1 15:00 1-0,3/1 16:22 0-0,20 13:36 0-1,1/-1 17:02 0-0,0/0 13:24 0-0,1/-1 17:02 0-0,0/0 13:24 0-0,1/-1 11:16 0-0,0/0 07:46 INJ INJ INJ 1-0,1/0 11:50 0-0,2/0 15:33 1-0,3/0 15:31 0-1,0/-1 12:60 0-0,3/0 15:33 1-0,3/0 15:31 0-1,0/-1 12:26 0-0,0/0 13:49 0-2,2/2 14:59 0-1,3/1 11:36 0-0,3/0 15:31 0-1,0/-1 13:54 0-0,3/0 15:31 0-1,0/-1 13:54 0-0,3/0 15:30 0-1,3/1 12:38 0-0,3/0 15:30 0-1,3/1 12:38 0-0,3/0 15:30 0-1,3/1 12:38 0-0,3/0 15:30 0-1,3/1 12:38 0-0,3/0 15:30 0-1,3/1 12:38 0-0,3/0 15:30 0-1,3/1 12:38 0-0,3/0 15:30 0-1,3/1 12:38 0-0,3/1 11:36 0-0,3/1 11:36 0-0,3/1 11:36 0-0,3/1 11:36 0-0,3/1 11:36 0-0,3/1 11:36 0-0,3/1 11:36 0-0,3/1 11:36 0-0,3/1 11:36 0-0,3/1 11:36 0-0,3/1 11:36 0-0,3/1 11:36 0-0,3/1 11:36 0-0,3/1 11:36 0-0,3/1 11:36 0-0,3/1 11:36 0-0,3/1 11:36 0-0,3/1 11:36 0-0,3/1 11:39

Date	Орр.	BRASSARD #18	WILSON #22	GREER #24	O'CONNOR #25	AGOZZINO #26
Oct 4 Oct 4 Oct 5 Oct 9 Oct 113 Oct 16 Oct 120 Oct 22 Oct 22 Oct 22 Nov 7 Nov 1 Nov 23 Nov 7 Nov 11 Nov 11 Nov 11 Nov 11 Nov 11 Nov 12 Nov 23 Nov 27 Nov 20 Dec 2 Dec 6 Dec 11 Dec 15 Dec 17 Dec 22 Dec 27 Dec 22 Dec 27 Dec 21 Dec 17 Dec 15 Dec 11 Dec 14 Dec 15 Dec 17 Dec 15 Dec 17 De	VS MINING GO GO WAS WELLOW WE WELLOW WE WAS ALLARIAND WAS ARRIAD W	1-0,3/1 13:20 0-0,2/-1 15:13 0-0,0/-1 14:49 1-0,2/-1 13:56 0-0,1/-2 17:55 0-0,5/0 19:25 0-0,2/-2 20:09 0-0,2/-2 20:09 0-0,1/-0 17:49 0-0,0/1 16:36 0-0,0/1 16:36 0-0,0/1 14:33 1-0,3/0 09:55 1-0,1/0 13:52 0-0,0/1 12:48 0-0,0/1 12:48 0-0,3/-1 11:33 1-0,3/-1 11:31 0-0,3/-1 13:01 0-0,2/-3 10:53	0-0,2/0 10:00 2-0,2/0 10:00 2-0,2/0 12:36 0-0,1/-1 14:47 1-0 (W),5/0 10:36 0-0,1/-1 11:51 0-0,0/-1 12:44 0-0,0/0 12:09 0-0,3/0 10:18 0-0,1/0 12:09 0-0,3/0 10:18 0-0,1/0 12:09 0-0,3/0 10:18 0-0,1/0 12:09 0-0,0/0 12:56 0-0,4/0 13:37 0-0,2/0 11:45 1-1,1/1 15:25 0-0,2/0 14:00 0-0,1/1 13:31 0-0,2/0 14:00 10.1/1 11:22 1-0,1/0 11:39 0-0,0/0 14:57 0-0,1/-1 13:58 0-0,3/0 14:57 0-0,1/-1 13:58 0-0,3/0 14:57 0-0,1/-1 13:58 0-0,3/0 14:57 0-0,1/-1 13:58 0-0,3/0 14:57 0-0,1/-1 13:58 0-0,3/0 14:57 0-0,1/-1 13:58 0-0,3/0 14:57 0-0,1/-1 13:58 0-0,3/0 14:57 0-0,1/-1 13:58 0-0,3/0 14:57 0-0,1/-1 13:58 0-0,3/0 14:57 0-0,1/-1 13:58 0-0,3/0 14:57 0-0,1/-1 13:58 0-0,3/0 14:57 0-0,1/-1 13:59 0-0,1/-1 13:59 0-0,1/-1 13:59 0-1,1/0 10:20 0-0,2/0 12:21 0-1,1/0 12:21 0-1,1/0 13:39 0-0,0/0 00:51 INJ	0-0,0/0 05:06 MIN DNP DNP MIN	0-0,0/0 05:51 0-0,0/1 06:31 0-0,1/0 99:20 0-0,0/1 07:38 0-0,0/0 04:44 MIN	1-1,1/2 06:27 0-0,2/1 10:57 0-0,0/0 06:42 0-0,0/0 07:52 0-0,0/0 07:55 DNP DNP DNP DNP DNP DNP DNP DNP

Date	Орр.	GRAVES #27	COLE #28	MacKINNON #29	SODERBERG #34	COMPHER #37
Oct 4 Oct 6 Oct 9 Oct 9 Oct 9 Oct 9 Oct 9 Oct 11 Oct 11 Oct 11 Oct 11 Oct 12 Oct 22 Oct 22 Oct 22 Oct 26 Nov 1 Nov 7 Nov 9 Nov 11 Nov 14 Nov 16 Nov 18 Nov 23 Nov 27 Nov 28 Nov 27 Nov 28 Nov 20 Dec 6 Dec 8 Dec 11 Dec 12 Dec 14 Dec 15 Dec 17 Dec 19 Dec 21 Dec 14 Dec 15 Dec 17 Dec 19 Dec 21 Dec 14 Dec 15 Dec 11 Dec 15 Dec 17 Dec 19 Dec 11 Dec 15 Dec 17 Dec 19 Dec 27 Dec 27 Dec 27 Dec 29 Dec 31 Jan 2 Jan 16 Jan 19 Jan 19 Jan 19 Jan 2 Jan 16 Jan 17 Jan 23 Feb 5 Feb 17 Feb 18 Feb 10 Feb 10 Feb 11 Feb 14 Feb 16 Feb 18 Feb 25 Feb 27 Mar 1 Mar 29 Mar 11 Mar 17 Mar 19 Mar 29 Apr 1 Apr 2 Apr 4 Apr 6	VS PHI VS	0-0,2/0 08:26 0-0,0/0 08:59 0-0,0/0 08:59 0-0,1/2 10:20 0-0,0/0 09:32 DNP 0-0,0/0 09:32 DNP MIN 0-0,2/-1 16:08 MIN MIN 0-0,2/-1 16:08 MIN MIN 0-0,2/-1 16:08 MIN MIN 0-0,0/-1 12:14 0-0,0/-1 12:14 0-0,0/-1 12:18 0-0,3/2 14:18 0-0,3/2 14:18 0-0,3/2 14:18 0-0,2/-1 12:15 DNP DNP 0-0,1/-1 12:15 DNP DNP DNP 0-0,1/-1 12:19 0-0,0/-0 06:19 0-0,0/0 06:59 0-0,0/0 06:59 0-0,0/0 04:12 DNP	0-0,1/1 19:37 0-0,2/1 19:38 0-0,2/2 18:13 0-0,0/2 21:81:3 0-0,0/2 21:81:3 0-0,0/2 21:83 0-1,0/0 17:51 0-0,0/2 21:46 0-2,0/3 17:29 0-0,1/0 18:07 0-0,2/0 18:07 0-0,2/0 18:07 0-0,2/0 18:07 0-0,2/0 18:07 0-0,2/0 18:07 0-0,2/0 18:12 0-0,2/1 20:43 0-0,1/1 19:10 0-1,0/3 13:14 1-0,2/0 22:36 0-0,2/1 20:14 0-0,1/1 20:11 0-0,1/1 20:11 0-0,1/1 20:11 0-0,1/1 20:13 0-0,0/2 24:16 0-0,1/2 19:36 0-1,2/1 21:34 0-1,1/0 26:05 0-1,3/1 29:36 0-1,2/1 21:34 0-1,1/0 26:05 0-1,3/1 20:37 0-1,0/2 19:36 0-1,2/1 21:34 0-0,1/0 21:27 0-0,0/1 22:03 0-0,0/1 22:03 0-0,0/1 22:03 0-0,0/1 22:03 0-0,0/1 22:03 0-0,0/1 22:03 0-0,0/1 22:03 0-0,0/1 22:03 0-0,0/1 22:03 0-0,0/1 22:03 0-0,0/1 22:03 0-0,0/1 22:02 0-0,0/1 22:03 0-0,0/1 22:03 0-0,0/1 22:02 0-0,1/1 23:36 0-0,0/1 22:02 0-0,1/1 22:02 0-0,1/1 22:00 0-0,1/1 22:00 0-0,1/1 22:00 0-0,1/1 22:00 0-0,1/1 22:00 0-0,1/1 22:00 0-0,1/1 22:00 0-0,1/1 23:36 0-0,0/1 18:39 0-0,0/1 18:39 0-0,0/1 18:39 0-0,0/1 18:39 0-0,0/1 18:59 0-0,0/1 18:59 0-0,0/1 18:59 0-0,0/1 18:59 0-0,0/1 18:59 0-0,0/1 18:59 0-0,0/1 18:59 0-0,0/1 18:59 0-0,0/1 18:59 0-0,0/1 18:59 0-0,0/1 18:59 0-0,0/1 18:59 0-0,0/1 18:59 0-0,0/1 18:59 0-0,0/1 18:59 0-0,0/1 18:50 0-0,0/1 18:93 0-0,0/1 18:93 0-0,0/1 18:93 0-0,0/1 18:93 0-0,0/1 18:93	1-0(W),8/1 22:32 1-1,7/1 23:55 1-0,4/-2 20:46 2-0,4/2 19:20 1-0,3/0 22:25 1-0,3/0 22:25 1-0,3/0 22:25 1-2,5/2 20:58 0-1,1/2 19:51 0-0,4/0 22:45 1-2,5/2 20:58 0-1,1/2 19:51 0-0,4/0 22:45 1-2,5/3 23:48 0-0,3/0 22:45 1-2,5/3 23:48 0-0,3/0 22:45 1-2,5/3 23:48 0-0,3/0 22:25 1-1(W),2/1 22:08 0-0,3/1 22:21 0-0,3/1 22:23 1-1,6/1 22:23 1-1,6/1 22:23 1-1,6/1 22:23 1-1,6/1 22:23 1-1,6/1 22:23 1-1,6/1 22:23 1-1,6/1 22:23 1-1,6/1 22:23 1-1,6/1 22:23 1-1,6/1 22:23 1-1,6/1 22:23 1-1,6/1 22:23 1-1,6/1 22:23 1-1,6/1 22:23 1-1,6/1 22:23 1-1,6/1 22:23 1-1,6/2 22:23 1-1,6/2 22:23 1-1,6/2 22:23 1-1,6/2 22:23 1-1,6/1 23:41 1-1,3/1 23:45 1-1,3/1 23:45 1-1,3/1 23:45 1-1,3/1 23:45 1-1,3/1 23:45 1-1,3/1 23:45 1-1,3/1 23:45 1-1,3/1 23:45 1-1,3/1 23:45 1-1,3/1 23:45 1-1,3/1 23:45 1-1,3/1 23:45 1-1,3/1 23:45 1-1,3/1 23:45 1-1,3/1 23:45 1-1,3/1 23:45 1-1,3/1 23:45 1-1,3/1 23:45 1-1,3/1 23:29 1-1,6/1 22:20 1-1,6/1 23:29 1-1,6/1 23:29 1-1,6/1 23:29 1-1,6/1 23:29 1-1,6/1 23:29 1-1,6/1 23:29 1-1,6/1 23:29 1-1,6/1 23:29 1-1,6/1 23:29 1-1,6/1 23:29 1-1,6/1 23:29 1-1,6/1 23:29 1-1,6/1 23:31 1-1,6/1 23:31 1-1,6/1 23:33	1-1,2/1 16:33 0-1,0/0 15:01 1-0,2/0 16:43 1-0,3/1 14:24 0-0,3/-2 16:33 0-1,0/0 15:01 0-0,1/0 15:27 0-0,4/0 16:58 1-0,4/0 16:58 1-0,4/0 16:58 1-0,4/2 16:41 0-0,1/1 16:21 0-1,0/1 16:09 0-1,1/0 17:58 1-0,4/2 16:41 0-0,1/1 16:32 1-0,5/1 14:44 0-0,1/1 16:32 1-0,5/1 14:44 0-0,1/1 16:32 1-0,5/1 14:44 0-0,1/1 16:32 1-0,5/1 14:44 0-0,1/1 16:32 0-1,1/1 16:45 1-0,1/2 18:16 0-0,4/1 18:36 0-1,1/1 17:35 1-0,1/2 18:16 0-0,3/1 16:55 0-0,0/1 16:35 1-1,1/2 17:34 1-1,2/1 17:47 0-0,4/2 17:04 0-0,1/2 18:10 0-0,1/2 18:10 0-0,1/2 18:10 0-0,1/2 18:10 0-0,1/2 18:10 0-0,1/2 18:10 0-0,1/2 18:10 0-1,1/1 16:45 1-0,4/0 16:36 0-1,3/1 17:23 1-1,2/1 17:47 1-1,3/2 14:45 1-0,4/0 16:36 0-1,3/1 15:27 1-1,3/2 14:45 1-0,4/0 16:36 0-1,3/1 15:27 1-1,3/2 14:45 1-0,4/0 16:36 0-0,3/1 15:27 1-1,3/2 14:45 1-0,4/0 16:36 0-0,3/1 15:27 1-1,3/2 14:45 1-0,4/0 18:40 0-0,1/1 18:29 0-0,2/1 17:53 1-1,5/2 18:08 0-0,3/1 17:23 0-0,1/2 18:50 0-0,2/1 17:53 1-1,5/2 18:08 0-0,2/1 17:53 1-1,5/2 18:08 0-0,2/1 17:53 1-1,5/2 18:08 0-0,2/1 17:53 1-1,5/2 18:08 0-0,2/1 17:53 1-1,5/2 18:08 0-0,2/1 17:53 1-1,5/2 18:08 0-0,2/1 17:53 0-0,2/1 18:50 0-0,2/1 17:53 0-0,2/1 18:50 0-0,2/1 17:59 0-0,3/-2 17:09	1-0, 4/0 10:37 1-0, 2/1 10:57 1-0, 2/1 10:57 1-0, 1/-1 14:12 1-1, 1/-1 14:17 1-0, 2/1 13:44 INJ

Date	Opp.	BARBERIO #44	TONINATO #47	GIRARD #49	LINDHOLM #54	DANO #56
Oct 4 Oct 6 Oct 9 Oct 113 Oct 168 Oct 113 Oct 168 Oct 20 Oct 224 Oct 267 Nov 1 Nov 12 Nov 7 Nov 18 Nov 11 Nov 14 Nov 18 Nov 21 Nov 27 Nov 28 Nov 27 Nov 28 Nov 27 Nov 10 Dec 20 Dec 6 Dec 11 Dec 15 Dec 17 Dec 21 Dec 21 Dec 21 Dec 27 Dec 23 Jan 2 Jan 14 Jan 23 Feb 25 Feb 17 Feb 10 Feb 12 Feb 14 Feb 16 Feb 18 Feb 27 Feb 17 Feb 18 Feb 27 Feb 17 Mar 19 Mar 29 Mar 19	WIND PERJURY OF THE JURY OF TH	0-0,1/-1 13:55 0-0,0/-1 14:52 DNP	1-0,1/1 07:33 0-0,0/-1 05:51 MIN MIN MIN MIN MIN MIN MIN MIN MIN MIN	0-0,1/0 20:47 0-1,1/0 20:47 0-1,1/0 20:51 0-1,2/2 15:20 0-1,0/1 19:35 0-0,2/1 18:43 0-0,2/1 11:43 0-0,0/1 19:52 0-0,0/0 20:23 0-0,0/1 20:30 0-0,2/2 19:23 0-0,0/1 20:30 0-1,1/0 20:42 0-1,1/3 19:56 0-0,4/2 21:13 0-1,4/0 20:42 0-2,1/2 21:13 0-1,4/0 20:42 0-2,1/2 21:13 0-1,4/0 20:42 0-2,1/2 21:13 0-1,4/0 20:42 0-2,1/2 21:13 0-1,4/0 20:42 0-2,1/2 21:13 0-1,0/1 17:36 0-0,1/0 12:20 0-0,2/0 12:20 0-0,2/1 12:33 0-0,1/1 17:36 0-0,1/1 12:35 0-0,1/1 12:35 0-1,0/1 17:48 0-0,2/0 17:46 0-0,2/0 17:46 0-0,2/0 17:46 0-0,2/0 17:46 0-0,2/0 17:46 0-0,2/0 17:46 0-0,2/0 17:46 0-0,2/0 17:46 0-0,2/0 17:46 0-0,2/0 17:46 0-0,2/0 17:46 0-0,2/0 17:46 0-0,2/0 17:46 0-0,2/0 17:46 0-0,2/0 17:46 0-0,2/0 17:46 0-0,2/0 17:46 0-0,2/0 17:52 0-0,1/1 18:39 0-0,4/0 20:14 0-0,0/2 19:38 0-0,0/1 18:39 0-0,1/1 18:02 0-0,1/1 18:02 0-0,1/1 18:02 0-0,1/1 18:02 0-0,1/1 18:02 0-0,1/1 18:02 0-0,1/1 18:02 0-0,1/1 18:02 0-0,1/1 18:02 0-0,1/1 18:02 0-0,1/1 18:02 0-0,1/1 18:02 0-0,1/1 18:02 0-0,1/2 19:23 0-0,0/1 18:25 0-0,1/2 19:40 0-1,1/1 19:10 0-0,2/2 12:57 0-0,1/1 18:30 0-0,1/1 18:30 0-0,1/1 18:30 0-0,1/1 20:32 0-0,1/1 18:56 0-0,2/2 12:57 0-0,1/1 18:56 0-0,2/2 12:57 0-0,1/1 18:30 0-0,1/1 20:32 0-0,1/1 18:30 0-0,1/1 20:32 0-0,1/1 18:30 0-0,1/1 20:32 0-0,1/1 18:30 0-0,1/1 20:32 0-0,1/1 18:30 0-0,1/1 20:32 0-0,1/1 18:30 0-0,1/1 20:32 0-0,1/1 18:30 0-0,1/1 20:32 0-0,1/1 18:30 0-0,1/1 20:32 0-0,1/1 18:30 0-0,1/1 20:32 0-0,1/1 18:30 0-0,1/1 20:32 0-0,1/1 18:30 0-0,1/1 20:32 0-0,1/1 18:30 0-0,1/1 20:32 0-0,1/1 18:30 0-0,1/1 20:32 0-0,1/1 18:30 0-0,1/1 20:32 0-0,1/1 18:30 0-0,1/1 20:32 0-0,1/1 18:30 0-0,1/1 20:32 0-0,1/1 18:30 0-0,1/1 20:32 0-0,1/1 18:30 0-0,1/1 20:32 0-0,1/1 18:30 0-0,1/1 20:32 0-0,1/1 20:32 0-0,1/1 20:32 0-0,1/1 20:32 0-0,1/1 20:32 0-0,1/1 20:32	0-0,0/0 07:18 0-0,0/-1 07:03 MIN	0-0,2/-1 09:23 0-0,0/0 06:36 0-0,0/0 06:36 0-0,0/0 06:48 DNP 0-0,1/-1 06:59 0-0,0/0 06:20 DNP DNP DNP O-0,0/0 06:20 DNP MIN

Date	Орр.	BOURQUE #57	NIETO #83	KAMENEV #91	LANDESKOG #92	RANTANEN #96
Oct 4 Oct 6 Oct 9 Oct 113 Oct 113 Oct 116 Oct 118 Oct 120 Oct 227 Nov 1 Nov 12 Nov 7 Nov 1 Nov 14 Nov 14 Nov 14 Nov 18 Nov 23 Nov 24 Nov 27 Nov 23 Nov 27 Nov 23 Nov 26 Dec 11 Dec 15 Dec 17 Dec 19 Dec 20 Dec 21 Dec 25 Dec 17 Dec 19 Dec 21 Dec 21 Dec 25 Dec 27 Dec 19 Dec 21 Dec 26 Dec 27 Dec 27 Dec 29 Dec 31 Jan 24 Jan 34 Jan 39 Jan 12 Jan 24 Jan 4 Jan 16 Jan 19 Jan 21 Jan 23 Jan 12 Jan 24 Jan 34 Jan 16 Jan 19 Jan 21 Jan 23 Jan 17 Jan 23 Jan 18 Jan 21 Jan 24 Jan 18 Jan 21 Jan 27 Mar 37 Mar 37 Mar 37 Mar 4 Mar 24 Mar 29 Apr 4 Apr 6	. S. MININ PEBJIFY STAR AND ST	0-0,0/1 14:30 0-0,0/0 09:28 0-0,1/0 10:43 0-1,2/1 15:15 0-0,0/0 11:15:15 0-0,0/0 11:15:15 0-0,0/1 11:50 0-0,0/1 11:50 0-0,1/1 11:59 0-0,1/1 08:30 DNP 0-0,0/1 08:30 0-1,0/1 13:30 0-0,0/0 08:15 0-0,0/0 08:15 0-0,0/0 08:15 0-0,0/0 08:15 0-0,0/0 12:26 0-1,0/1 11:49 0-0,0/0 09:47 DNP	0-1,1/1 15:15 0-0,1/0 11:56 0-0,2/2 11:0:25 0-0,0/1 16:15 0-0,0/2 14:27 0-0,3/0 15:32 0-0,2/0 13:05 0-0,3/1 17:21 1-0(W),2/1 15:11 0-0,0/0 14:27 1-0,2/-1 13:36 0-0,2/-1 13:36 0-0,0/-1 13:35 0-0,0/0 13:51 INJ	0-0,0/0 07:02 0-0,0/1 07:51 0-0,2/0 08:57 0-0,1/0 12:36 0-0,1/0 12:36 0-0,1/0 10:33 0-1,0/0 08:22 1-0,1/0 11:56 0-0,1/1 09:57 0-0,0/0 10:00 0-1,3/0 08:22 1-0,1/0 11:56 0-0,1/1 09:57 0-0,1/0 10:42 0-1,1/1 09:57 0-0,1/0 10:42 0-1,1/1 09:57 0-0,1/1 14:34 0-0,2/0 12:35 0-0,1/0 09:51 0-0,1/1 14:34 0-0,2/0 12:35 0-0,1/1 14:34 0-0,2/0 16:35 0-0,1/1 14:34 0-0,2/0 16:35 0-0,1/1 14:34 0-0,2/0 16:35 0-0,1/1 14:34 0-0,2/0 16:35 0-0,1/1 14:34 0-0,2/0 16:35 0-0,1/1 15:35 0-	0-1,0/1 21:43 1-0(W),2/2 19:06 0-0,2/-1 17:37 0-0,4/2 17:19 0-1,3/1 21:25 1-1,4/1 20:05 3-0(W),5/3 19:53 2-0(W),5/3 19:53 2-0(W),5/3 19:53 2-0(W),5/3 19:53 2-0(W),5/3 19:53 2-0(W),5/3 19:53 1-0,2/0 23:45 0-0,2/2 23:45 1-0,2/0 23:45 0-0,2/2 23:45 0-0,2/2 23:59 0-0,1/0 22:49 0-1,1/2 19:12 1-0,3/1 21:32 1-0,3/1 21:32 1-0,3/1 21:32 1-0,3/1 21:32 0-1,3/1 21:35 0-0,1/1 21:55 0-0,1/1 21:57 0-1,1/1 22:57 0-1,1/1 11:50 0-1,1/1 21:20 0-1,1/1	1-1,4/1 19:59 0-1,1/0 20:45 0-1,2/1 18:50 0-3,1/2 17:18 0-1,3/1 21:49 1-3,3/2 20:14 0-1,1/2 20:25 2-0,3/2 18:54 0-0,1/0 23:10 1-3,2/2 22:15 0-1,4/0 23:44 0-0,3/3 20:49 0-1,0/1 23:44 0-0,1/0 23:30 0-1,2/1 24:44 0-0,1/0 22:39 0-0,0/1 24:44 0-0,1/2 22:39 0-0,0/1 21:00 1-2(W),3/1 24:13 0-2,1/0 12:03 0-2,1/0 16:22 1-1,6/2 19:49 1-1,1/2 18:55 1-2,4/1 20:38 0-2,1/0 12:30 0-1,1/1 22:15 0-2,1/1 19:10 0-1,1/1 22:21 1-0,3/1 21:39 0-1,1/1 22:31 1-0,3/1 21:39 0-1,1/1 29:31 1-0,3/1 21:39 0-1,1/1 29:31 1-0,3/1 20:31 0-1,5/1 20:23 1-0,2/2 20:31 0-1,6/0 18:19 1-3,3/2 23:36 0-1,1/2 20:31 0-1,6/0 18:19 1-3,3/2 23:36 0-1,1/2 20:21 1-1,1/2 20:08 0-1,2/2 20:31 0-1,1/1 20:33 0-1,1/1 20:33 0-1,1/1 20:33 0-1,1/1 20:33 0-1,1/1 20:33 0-1,1/1 20:30 0-1,2/2 20:36 0-1,2/2 20:36 0-1,2/2 20:36 0-1,2/2 20:36 0-1,2/2 20:30 0-1,1/1 22:37 0-1,3/0 21:25 1-1,5/1 25:42 0-0,1/1 22:17 0-0,0/1 20:15 0-1,3/1 19:13 1-0,3/0 22:15 0-1,3/1 19:13 1-0,3/0 20:15 1-1,4/2 20:08 0-0,2/2 22:16 0-0,2/2 22:08 0-0,2/2 22:08 0-0,2/2 22:08 0-0,2/2 22:08 0-1,0/1 20:15 0-1,3/1 19:13 1-0,3/0 22:15 1-1,5/1 28:39 0-0,3/1 19:37 NJI NJI NJ

PLAYER GAME-BY-GAME

Date Opp. #1 #31 0ct 4 Vs MIN 1/21 W 60:00 DND 0ct 6 Vs PHI 2/37 W 60:00 DND 0ct 9 @ CBJ DND 4/34 L 59:03 0ct 11 @ BUF 1/31 W 59:53 DND 0ct 12 Vs CGY 3/41 0 60:21 DND	
Date	7 2 2 3 3 3 3 3 3 3 3 3 3 3 3 3 3 3 3 3

TEAM SCORING GOALS - GAME	7 (3x)	Feb. 20 vs. Winnipeg
doals - daivil	7 (SA)	Jan. 19 vs. Los Angeles
		Nov. 21 at Los Angeles
GOALS - PERIOD	6	Jan. 19 vs. Los Angeles (2nd) *tied franchise recor
GOALS AGAINST - GAME	7 (3x)	Jan. 8 at Winnipeg
		Dec. 8 at Tampa Bay
		Nov. 2 at Vancouver
GOALS AGAINST - PERIOD	5	Nov. 1 at Calgary (3rd)
FEWEST GOALS - GAME	0 (5x)	March 11 vs. Carolina
		March 7 at Dallas Feb. 16 vs. St. Louis
		Jan. 12 at Montreal
		Oct. 24 vs. Tampa Bay
FEWEST GOALS AGAINST - GAME	0 (5x)	March 17 vs. New Jersev
	- ()	March 9 vs. Buffalo
		Feb. 23 at Nashville
		Feb. 18 vs. Vegas
		Dec. 2 at Detroit
MOST COMBINED GOALS - GAME	13	Nov. 2 at Vancouver (6-7 in OT)
POWER PLAY/PENALTY KILL		
POWER PLAY GOALS - GAME	3 (4x)	Jan. 4 vs. NY Rangers
		Dec. 15 vs. Dallas
		Nov. 21 at Los Angeles
		Nov. 14 vs. Boston
POWER PLAY GOALS AGAINST - GAME	3 (2x)	Feb. 12 vs. Toronto
DOWED DI AV COAL C. DEDIOD	0 (0.)	Jan. 8 at Winnipeg
POWER PLAY GOALS - PERIOD MOST POWER-PLAY CHANCES, GAME	2 (6x) 10	last: Jan. 19 vs. Los Angeles (2nd) Jan. 4 vs. NY Rangers
FEWEST POWER-PLAY CHANCES, GAME	1 (4x)	April 1 at St. Louis
TEWEST FOWEIT-FEAT OFFANGES, GAINE	I (4A)	Feb. 9 at NY Islanders
		Dec. 2 at Detroit
		Nov. 28 vs. Pittsburgh
SHORT-HANDED GOALS - GAME	2	Nov. 23 at Arizona
SHORT-HANDED GOALS AGAINST - GAME	1 (5x)	last: Jan. 12 at Montreal
MOST PENALTY KILLS	7	Oct. 11 at Buffalo (7-for-7)
CONSECUTIVE PENALTY KILLS	16	Oct. 9 - 13
SHOTS ON GOAL		
SHOTS - GAME	47	Jan. 4 vs. NY Rangers
SHOTS AGAINST - GAME	45	March 21 at Dallas
SHOTS - PERIOD	20	Dec. 15 vs. Dallas (1st)
SHOTS AGAINST - PERIOD	24	March 21 at Dallas (3rd)
FEWEST SHOTS - GAME FEWEST SHOTS AGAINST - GAME	20 16	March 24 at Chicago Jan. 9 at Calgary
FEWEST SHOTS AGAINST - GAINE FEWEST SHOTS - PERIOD (not including OT)	2	April 1 at St. Louis (1st)
FEWEST SHOTS AGAINST - PERIOD (not including OT)	3 (4x)	April 1 at St. Louis (1st) April 1 at St. Louis (2nd)
TEMEST SHOTS Normality 11	0 (4%)	March 9 vs. Buffalo (2nd)
		Jan. 4 vs. NY Rangers (1st)
		Nov. 16 vs. Washington (3rd)
COMEBACKS		
LARGEST COMEBACK WIN	2 goals (6x)	April 4 vs. Winnipeg (trailed 0-2, won 3-2 in OT)
		April 2 vs. Edmonton (trailed 0-2, won 6-2)
		Jan. 12 at Toronto (trailed 0-2, won 6-3)
		Nov. 18 at Anaheim (trailed 1-3, won 4-3 in OT)
		Nov. 14 vs. Boston (trailed 1-3, won 6-3)
LARGEST LEAD BLOWN, DEFEAT	3 goals	Nov. 14 vs. Boston (trailed 1-3, won 6-3) Oct. 26 vs. Ottawa (trailed 0-2 and 1-3, won 6-3 Nov. 1 at Calgary (led 4-1, lost 6-5)

SEASON HIGHS/LOWS

PENAL	TY	MIN	<u>utes</u>
-------	----	-----	-------------

30	Feb. 7 at Washington
33	Feb. 20 vs. Winnipeg
54	Feb. 20 vs. Winnipeg (21-33)
2 (4x)	April 2 vs. Edmonton
	April 1 at St. Louis
	March 11 vs. Carolina
	March 7 at Dallas
2 (2x)	April 1 at St. Louis
	Nov. 28 vs. Pittsburgh
4	April 1 at St. Louis (2-2)
	33 54 2 (4x)

MISCELLANEOUS

MOST HITS - GAME	35	March 24 at Chicago
MOST BLOCKED SHOTS - GAME	31	Jan. 12 at Montreal
MOST TAKEAWAYS - GAME	16	March 29 vs. Arizona
MOST FACEOFF WINS - GAME	44	Dec. 15 vs. Dallas
BEST FACEOFF WIN PERCENTAGE - GAME	62.3%	Dec. 11 vs. Edmonton (38-23)
LARGEST MARGIN OF VICTORY	6 goals (2x)	Feb. 20 vs. Winnipeg (7-1)
		Jan. 19 vs. Los Angeles (7-1)
LARGEST MARGIN OF DEFEAT	6 goals	Dec. 8 at Tampa Bay (1-7)

WINNING/LOSING STREAKS

LONGEST WINNING STREAK	6 games	Nov. 18-28
HOME WINNING STREAK	6 games	March 17 - April 4 (end of season)
ROAD WINNING STREAK	6 games	Nov. 11 - Dec. 2
LONGEST WITHOUT REGULATION LOSS	11 games	Nov. 11 - Dec. 2 (9-0-2)
LONGEST LOSING STREAK (regulation)	4 games	Jan. 21 – Feb. 5
LONGEST WINLESS STREAK	8 games	Jan. 21 - Feb. 12 (0-5-3)
HOME LOSING STREAK (regulation)	6 games	Jan. 21 – Feb. 16
ROAD LOSING STREAK (regulation)	5 games	Dec. 22 – Jan. 12
CONSECUTIVE HOME GAMES WITH A POINT	6 games (2x)	March 17 - April 4 (6-0-0, end of season)
		Feb. 18 – March 9 (5-0-1)
CONSECUTIVE ROAD GAMES WITH A POINT	6 games (2x)	Feb. 7-23 (3-0-3)
		Nov. 11 - Dec. 2 (6-0-0)
HOME WINLESS STREAK	6 games	Jan. 21 - Feb. 16 (0-6-0)
ROAD WINLESS STREAK	7 games	Dec. 8 - Jan. 12 (0-6-1)

SH00T0UTS

LONGEST SHOOTOUT 6 rounds (12 shooters) Feb. 27 vs. Vancouver

SEASON HIGHS/LOWS

INDIVIDUAL HIGHS		
GOALS - GAME	3 (2x)	Carl Soderberg, Jan. 14 at Toronto Gabriel Landeskog, Oct. 18 at New Jersey
ASSISTS - GAME	4	Tyson Barrie, Jan. 19 vs. Los Angeles
POINTS - GAME	4 (7x)	last: Tyson Barrie, Jan. 19 vs. Los Angeles
POINTS BY A DEFENSEMAN - GAME	4	Tyson Barrie, Jan. 19 vs. Los Angeles
SHOTS - GAME	12	Gabriel Landeskog, Jan. 9 at Calgary *franchise record
PENALTY MINUTES - GAME	22	lan Cole, Feb. 7 at Washington
BEST PLUS/MINUS RATIO - GAME	+5	Tyson Barrie, April 2 vs. Edmonton
MOST ICE TIME	29:22	Erik Johnson, Dec. 2 at Detroit
BLOCKED SHOTS	8 (2x)	Tyson Barrie, March 21 at Dallas
		lan Cole, Oct. 27 at Minnesota
HITS	8 (2x)	Nikita Zadorov, March 15 vs. Anaheim
		Nikita Zadorov, Nov. 28 vs. Pittsburgh
FACEOFF WINS	14 (2x)	Nathan MacKinnon, Feb. 25 vs. Florida
		Carl Soderberg, Dec. 15 vs. Dallas
FACEOFF PERCENTAGE (min 15 draws)	80%	Carl Soderberg, Dec. 14 at St. Louis (12-3)
POWER-PLAY GOALS - GAME	2 (2x)	Mikko Rantanen, Jan. 4 vs. NY Rangers
		Mikko Rantanen, Dec. 15 vs. Dallas
SHORTHANDED GOALS – GAME	2	J.T. Compher, Nov. 23 at Arizona
GOALS - PERIOD	2 (6x)	Tyson Barrie, March 17 vs. New Jersey (2nd)
		Mikko Rantanen, Jan. 19 vs. Los Angeles (2nd)
		Carl Soderberg, Jan. 14 at Toronto (3rd) Gabriel Landeskog, Dec. 11 vs. Edmonton (3rd)
		J.T. Compher, Nov. 23 at Arizona (1st)
		Gabriel Landeskog, Oct. 18 at New Jersey (3rd)
POINTS - PERIOD	3 (5x)	Tyson Barrie, Jan. 19 vs. Los Angeles (2nd
1 011110 1 1111010	0 (0%)	Landeskog & Rantanen, Dec. 11 vs. Edmonton (3rd)
		Mikko Rantanen, Oct. 26 vs. Ottawa (3rd)
		Mikko Rantanen, Oct. 18 at New Jersey (3rd)
		(,
INDIVIDUAL STREAKS		
LONGEST POINT STREAK	14 games	Mikko Rantanen, Nov. 18 – Dec. 15
LONGEST GOAL STREAK	6 games	Nathan MacKinnon, Oct. 4-16
LONGEST ASSIST STREAK	8 games	Mikko Rantanen, Oct. 4-20
GOALTENDING		
SAVES - GAME	44	Philipp Grubauer, March 21 at Dallas
SAVES - PERIOD	20	Semyon Varlamov, Nov. 27 at Nashville (3rd)
LONGEST WINNING STREAK	5 games	Semyon Varlamov, Nov. 11-27
LONGEST STREAK W/O REGULATION LOSS	9 games (2x)	Philipp Grubauer, March 17-April 4*
	- ' '	end of season (7-0-2); Philipp Grubauer,
LONGEST CHRITOLIT CTDEAL	104.40	Oct. 18—Dec. 6 (7-0-2)
LONGEST SHUTOUT STREAK	124:40	Philipp Grubauer, March 3-11
MOST CONSECUTIVE STARTS	9 games	Semyon Varlamov, Feb. 7-22.

SEASON HIGHS/LOWS

FASTEST GOALS

0:11	Nathan MacKinnon, Oct. 13 vs. Calgary
0:53	Oliver Bjorkstrand, Feb. 5 vs. Columbus
0:11	Nathan MacKinnon, Oct. 13 vs. Calgary (1st)
0:14	Vladimir Tarasenko, April 1 at St. Louis (3rd)
0:11	Nathan MacKinnon 0:59, Matt Calvert 1:10 (3rd), Feb. 20 vs. Winnipeg
0:22	Nazem Kadri 6:46, Kasperi Kapanen 7:08 (2nd), Feb. 12 vs. Toronto
1:25	J.T. Compher 7:28 and 8:53 (1st), Nov. 23 at Arizona
0:42	Sidney Crosby 19:08 and 19:50 (2nd), Nov. 28 vs.Pittsburgh
2:11	J.T. Compher 7:28, 8:53, Mikko Rantanen 9:39 (1st) Nov. 23 at Arizona
1:49	Auston Matthews 5:19, Nazem Kadri 6:46, Kasperi Kapanen 7:08 (2nd), Feb. 12 vs. Toronto
7:08	Nathan MacKinnon 4:56, Tyson Barrie 5:56, Alexander Kerfoot 7:43, Colin Wilson 12:04 (2nd), April 2 vs. Edmonton
1:49	Erik Johnson, April 4 vs. Winnipeg
0:22	Nicklas Backstrom, Nov. 16 vs. Washington
	0:53 0:11 0:14 0:11 0:22 1:25 0:42 2:11 1:49

HAT TRICKS

AVALANCHE (2): Gabriel Landeskog, Oct. 18 at New Jersey; Carl Soderberg, Jan. 14 at Toronto

OPPONENT (4): Colton Sissons, Nov. 7 vs. Nashville; Sidney Crosby, Nov. 28 vs. Pittsburgh; Patric Hornqvist, Dec. 4 at Pittsburgh; Alexander Radulov, March 7 at Dallas

PENALTY SHOTS

AVALANCHE (0-1): Matt Nieto, Jan. 21 vs. Nashville (no goal vs. Pekka Rinne)

OPPONENT (0-2): Oskar Sundqvist, Nov. 30 vs. St. Louis (no goal vs. Semyon Varlamov); Jimmy Vesey, Jan. 4 vs. NY Rangers (no goal vs. Philipp Grubauer)

EMPTY-NET GOALS

AVALANCHE (17): Mikko Rantanen & J.T. Compher, Oct. 4 vs. Minnesota; Nathan MacKinnon, Oct. 6 vs. Philadelphia; Mikko Rantanen, Oct. 18 at New Jersey; Mikko Rantanen, Oct. 22 at Philadelphia; Nathan MacKinnon, Nov. 28 vs. Pittsburgh; Gabriel Landeskog, Dec. 2 at Detroit; Gabriel Landeskog, Dec. 6 at Florida; Nathan MacKinnon, Dec. 15 vs. Dallas; Matt Calvert and Carl Soderberg. Jan. 14 at Toronto; Carl Soderberg, Feb. 22 at Chicago; Gabriel Bourque, March 9 vs. Buffalo; Nathan MacKinnon, March 17 vs. New Jersey; lan Cole, March 19 at Minnesota; Carl Soderberg, March 21 at Dallas; Perick Brassard, March 29 vs. Chicago; Carl Soderberg, March 21 at Dallas; Perick Brassard, March 29 vs. Chicago.

OPPONENT (17; Josh Anderson, Oct. 9 at Columbus; Jonas Brodin, Oct. 27 at Minnesota; Ryan Hartman, Nov. 7 vs. Nashville; Blake Wheeler, Nov. 9 at Winnipeg; Valtteri Flipulla, Dec. 17 vs. NY Islanders; Brad Richardson, Dec. 22 at Arizona; Jacob Trouba, Jan. 8 at Winnipeg; Matthew Tkachuk, Jan. 9 at Calgary; Jordle Benn, Jan. 12 at Montreal; Matt Duchene, Jan. 16 at Ottawa; Ryan Ellis, Jan. 21 vs. Nashville; Pierre-Luc Dubois, Feb. 5 vs. Columbus; Jaden Schwartz, Feb. 16 vs. St. Louis; Alexander Radulou, March 7 at Dallas; Andrei Svechnikov, March 11 vs. Carolina; Hampus Lindholm, March 15 vs. Anahlem; Micheal Haley, April 6 vs. San Jose

PULLED-GOALIE GOALS (IN FINAL 3 MINUTES OF THIRD PERIOD)

AVALANCHE (9 times, 1-6-2 record): Gabriel Landeskog, Oct. 27 at Minnesota (19-18, made game 2-3, Avs lost 2-3); Gabriel Landeskog, Dec. 11 vs. Edmonton (18:53, made game 4-6, Avs lost 4-6); Carl Soderberg, Dec. 31 vs. Los Angeles (made game 2-2, Avs lost 3-2 in OT); Gabriel Landeskog, Jan. 8 at Winnipeg (16:24, made game 4-6, Avs lost 4-7); Mikko Rantanen, Jan. 9 at Calgary (19:22, made game 3-4, Avs lost 3-5); Nathan MacKinnon, Jan. 6 at Ottawa (16:01, made game 2-4, Avs lost 2-5); Tyson Barrie, March 5 vs. Detroit (18:25, made game 3-3, Avs won 4-3 in OT); Alexander Kerfoot, April 1 at St. Louis (19:13, made game 2-2, Avs lost 3-2 in shootout)

OPPONENT (3 times, opponent has 2-0-1 record, Avs 1-0-2): Eilas Lindholm, Oct. 13 vs. Calgary (18:06, tied game 2-2, Calgary won 3-2 in OT); Eilas Pettersson, Nov. 2 at Vancouver (19:24, made game 6-6, Canucks won 7-6 in OT); Oliver Ekman-Larsson, March 29 vs. Arizona (19:09, made game 2-2, Avs won 3-2 in shootbut).

OVERTIME GOALS

AVALANCHE (3): Mikko Rantanen, Nov 18 at Anaheim; Nathan MacKinnon, March 5 vs. Detroit; Erik Johnson, April 4 vs. Winnipeq

OPPONENT (12): Johnny Gaudreau, Oct. 13 vs. Calgary; Derrick Pouliot, Nov. 2 at Vancouver; Nicklas Backstrom, Nov. 16 vs. Washington; Colton Parayko, Nov. 30 vs. St. Louis; Ryan O'Reilly, Dec. 14 vs. St. Louis; Patrick Kane, Dec. 29 vs. Chicago; Dustin Brown, Dec. 31 vs. Los Angeles; Evgeny Kuznetsov, Feb. 7 at Washington; Ryan Pulock, Feb. 9 at NY Islanders; Brad Marchand, Feb. 10 at Boston; Aaron Ekblad, Feb. 25 vs. Florida; Duncan Keith, March 24 at Chicago

WESTERN CONFERENCE FIRST ROUND (1) CALGARY FLAMES vs. (WC2) COLORADO AVALANCHE

SUMMARY: WON 4 - LOST 1

GAME Game 1 Game 2 Game 3 Game 4 Game 5	Thu, Apr 11 Sat, Apr 13 Mon, Apr 15 Wed, Apr 17 Fri, Apr 19	at CA CA	Calgary Calgary LGARY LGARY Calgary	! \ \ \	RESULT -, 0-4 V, 3-2 (V, 6-2 V, 3-2 (V, 5-1	OT)	ATT. 19,289+ 19,289+ 18,098+ 18,102+ 19,289+	GOALTENDERS Smith/Grubauer Grubauer/Smith Grubauer/Smith Grubauer/Smith Grubauer/Smith	GW GOAL Mangiapane MacKinnon Makar Rantanen Rantanen
GOALS BY Colorado Calgary	PERIOD	1ST 5	2ND 5 5	3RD 5 5	0T 2 0	TOTAL 17 11			
SHOTS BY Colorado Calgary	PERIOD	1ST 73 46	2ND 66 61	3RD 58 45	0T 8 12	TOTAL 205 164			

COLORADO POWER PLAY: 5-25 (20.0%)

COLORADO PENALTY KILL: 17-22 (77.3%)

CALGARY POWER PLAY: 5-21 (22.7%)

CALGARY PENALTY KILL: 20-25 (80.0%)

WESTERN CONFERENCE SECOND ROUND (2) SAN JOSE SHARKS vs. (WC2) COLORADO AVALANCHE

SUMMARY: WON 3 - LOST 4

GAME	DATE	SIT	E	F	ESULT		ATT.	GOALTENDERS	GW GOAL
Game 1	Fri, Apr 26	at S	an Jose	L	, 2-5		17,562+	Jones/Grubauer	Labanc
Game 2	Sun, Apr 28	at S	an Jose	V	V, 4-3		17,562+	Grubauer/Jones	MacKinnon
Game 3	Tue, Apr 30	SAN	I JOSE	L	, 2-4		18,106+	Jones/Grubauer	Couture
Game 4	Thu, May 2	SAN	JOSE	V	V, 3-0		18,110+	Grubauer/Jones	MacKinnon
Game 5	Sat, May 4	at S	an Jose	L	, 1-2		17,562+	Jones/Grubauer	Hertl
Game 6	Mon, May 6	SAN	I JOSE	V	V, 4-3 (0	OT)	18,098+	Grubauer/Jones	Landeskog
Game 7	Wed, May 8	at S	an Jose	L	, 2-3		17,562+	Jones/Grubauer	Donskoi
GOALS BY F Colorado San Jose	PERIOD	1ST 2	2ND 8 7	3RD 7 7	OT 1	TOTAL 18 20			
		0	,	,	U	20			

 COLORADO POWER PLAY:
 2-23 (8.7%)
 SAN JOSE POWER PLAY:
 2-20 (10.0%)

 COLORADO PENALTY KILL:
 18-20 (90.0%)
 SAN JOSE PENALTY KILL:
 21-23 (91.3%)

PLAYOFF PLAYER GAME-BY-GAME

Date Opp	#4 BARRIE	#6 JOHNSON	#8 MAKAR	#10 ANDRIGHETTO
Apr 11: @ CGY	0-0,1/-1 24:41	0-0,2/-1 18:15		
Apr 13: @ CGY	0-0,4/2 28:13	0-0,7/-1 22:40	1.0/1/1.0/1.14.10	0.00/0.07.50
Apr 15: Vs CGY	0-1,6/0 22:24	1-1,4/2 21:04	1-0(W),2/1 14:19	0-0,0/0 07:50
Apr 17: Vs CGY	0-1,7/0 30:08	0-0,1/0 23:33	0-0,0/1 20:06	0-0,3/-1 06:48
Apr 19: @ CGY	0-3,2/1 20:03	0-0,1/-1 19:57	0-1,0/2 19:26	0-0,2/0 09:19 DNP
Apr 26: @ SJS	0-0,3/-2 24:35	0-0,0/-2 16:11	0-1,2/0 18:08	
Apr 28: @ SJS Apr 30: Vs. SJS	1-2,4/2 22:52	0-0,0/0 19:29	0-0,3/0 14:57	DNP 0-0,1/0 08:54
May 2: @ SJS	0-0,0/-2 25:07	0-0,1/-1 16:09	0-1,1/0 16:57	0-0,170 06.54 DNP
May 4: @ SJS	0-0,1/0 23:19 0-0,3/0 23:38	1-0,3/1 17:16 0-0,0/1 19:26	0-1,0/1 15:55 0-0,0/-1 18:17	0-0,1/-1 06:56
May 6: @ SJS	0-0,1/1 22:30	0-0,0/1 19:20	0-1,2/0 18:07	DNP
May 8: @ SJS	0-0,0/0 22:44	0-0,4/0 18:24	0-0,4/-1 17:30	DNP
Way 0. @ 333	0-0,0/0 22.44	0-0,4/0 10.24	0-0,4/-1 17.30	DINI
Date Opp	#11 CALVERT	#12 NEMETH	#13 KERF00T	#16 ZADOROV
Apr 11: @ CGY	0-0,0/0 09:54	0-0,0/0 13:36	0-0,1/-1 17:31	0-0,0/-1 20:10
Apr 13: @ CGY	0-0,1/0 14:53	0-0,2/1 15:46	0-0,1/0 20:19	0-0,0/-1 19:55
Apr 15: Vs CGY	0-0,0/0 10:44	0-0,2/0 15:40	0-1,2/1 17:25	0-0,4/1 17:03
Apr 17: Vs CGY	0-1,3/1 16:08	0-0,2/1 18:24	0-0,0/0 17:56	0-0,0/0 20:53
Apr 19: @ CGY	0-0,2/-1 16:12	0-0,2/2 17:56	0-0,1/1 15:00	0-0,3/1 19:18
Apr 26: @ SJS	0-0,0/0 13:52	DNP	0-0,2/-4 16:48	0-0,1/-1 18:11
Apr 28: @ SJS	0-2,3/2 13:14	DNP	0-0,2/-1 13:52	0-0,1/0 20:09
Apr 30: Vs SJS	INJ	DNP	0-0,2/1 14:33	0-0,1/-1 20:40
May 2: Vs SJS	0-1,2/1 15:34	DNP	0-0,1/0 11:57	0-0,0/0 20:30
May 4: @ SJS	INJ	DNP	0-0,3/1 13:14	0-0,1/0 18:25
May 6: Vs SJS	INJ	0-0,0/1 09:54	0-1,0/1 14:38	0-0,0/-1 19:04
May 8: @ SJS	INJ	0-0,0/-1 08:32	0-1,2/0 16:45	0-0,0/-2 11:33
may 0. 0 000		0 0,07 1 00.02	0 1,270 10.10	0 0,07 2 11100
Date Opp	#17 JOST	#18 BRASSARD	#22 WILSON	#28 COLE
Apr 11: @ CGY	0-0,1/-1 07:57	0-0,3/-1 13:45	0-0,1/0 15:39	0-0,1/0 16:31
Apr 13: @ CGY	0-0,1/0 06:43	0-0,3/0 13:48	0-0,1/-1 13:19	0-1,0/2 20:52
Apr 15: Vs CGY	0-0,4/0 11:10	INJ	0-1,4/1 15:12	0-2,2/3 20:57
Apr 17: Vs CGY	0-0,1/0 09:24	INJ	0-0,5/0 21:44	0-0,3/0 21:55
Apr 19: @ CGY	0-0,3/1 10:16	INJ	2-1,2/2 17:32	0-0,0/-1 19:48
Apr 26: @ SJS	0-1,1/1 08:59	0-0,1/0 09:46	1-0,3/-1 15:40	0-0,0/-1 16:13
Apr 28: @ SJS	0-0,1/-1 08:25	0-0,0/0 07:44	0-0,0/-1 16:48	0-0,0/1 23:23
Apr 30: Vs SJS	0-0,2/1 09:00	0-0,0/-1 11:01	0-0,4/-2 17:32	0-1,1/1 17:06
May 2: Vs SJS	0-0,0/0 07:53	0-0,1/0 08:13	1-0,1/0 13:35	0-0,2/1 21:02
May 4: @ SJS	1-0,2/1 10:34	0-0,0/0 06:01	0-0,1/0 12:38	0-0,0/0 16:49
May 6: Vs SJS	1-0,3/1 15:44	0-1,2/1 10:23	0-1,2/2 18:32	0-1,0/0 16:43
May 8: @ SJS	1-0,2/0 11:56	0-0,1/-1 12:21	0-1,1/0 15:25	0-0,2/0 16:28
D-4- 0	#00 M KININO**	#04 00DFDDFF	#07 00MDUED	#40 OID 4 C C
Date Opp	#29 MacKINNON	#34 SODERBERG	#37 COMPHER	#49 GIRARD
Apr 11: @ CGY	0-0,5/-1 25:04	0-0,3/0 15:30	0-0,1/-2 12:59	0-0,1/0 19:07
Apr 13: @ CGY	1-0(W),7/2 26:26	0-0,0/0 22:37	1-0,1/1 12:09	0-0,2/0 22:05
Apr 15: Vs CGY	2-1,5/0 20:51	0-0,2/1 16:37	0-1,2/0 16:27	INJ
Apr 17: Vs CGY	0-1,7/-1 28:49	0-1,4/1 16:03	1-0,2/1 17:19	INJ
Apr 19: @ CGY	0-3,2/0 17:44	0-0,1/1 15:37	0-0,1/0 16:08	INJ
Apr 26: @ SJS	0-1,3/-3 23:35	0-0,4/-2 14:20	0-0,1/-1 15:16	0-0,0/-1 21:10 0-0,2/1 15:43
Apr 28: @ SJS Apr 30: Vs SJS	1-1(W),7/2 23:15	0-0,0/1 16:30 0-0,3/1 13:47	0-0,2/1 14:36 0-0,1/-2 16:32	0-0,2/1 15:43
May 2: Vs SJS	1-0,5/-2 24:56 1-0(W),7/1 23:33	0-0,3/1 13:47	0-0,0/0 14:20	0-1,0/0 16.33
May 4: @ SJS	0-0,1/-1 22:49	0-0,2/1 16:17	0-0,0/0 14:20	0-0,1/1 17:04
May 6: Vs SJS	0-0,5/-2 26:32	0-1,1/1 15:47	2-1,4/3 14:55	0-0,0/0 18:37
May 8: @ SJS	0-0,3/+1 20:59	0-0,4/-1 14:25	0-0,1/-1 20:24	0-1,1/+2 18:56
iviay o. w ooo	0.0,0/±1.70.09	0-0,4/-1 14.23	0-0,1/-1 20.24	0-1,1/#2 10.30

Skaters: Goals-Assists (GameWinning or GameTying) Shots / (+/-) TOI

Goalies: Goals Allowed / Shots Decision Minutes

PLAYOFF PLAYER GAME-BY-GAME / FINAL STATISTICS

Date Opp	#57 BOURQUE	#83 NIETO	#92 LANDESKOG	#96 RANTANEN
Apr 11: @ CGY	0-0,1/0 05:24	0-0,1/0 11:13	0-0,3/-1 25:04	0-0,1/-1 21:36
Apr 13: @ CGY	0-0,0/0 06:12	1-0,3/1 15:13	0-1,4/2 25:54	0-2,2/2 22:53
Apr 15: Vs CGY	0-0,3/1 10:23	1-1,2/2 14:55	0-1,6/1 18:59	1-1,6/0 16:24
Apr 17: Vs CGY	0-0,0/0 05:36	0-1,1/1 15:57	0-1,6/1 27:26	2-0(W),7/0 27:49
Apr 19: @ CGY	0-0,0/0 09:44	0-0,3/-1 15:37	1-0,2/1 18:07	2-1(W),5/2 17:15
Apr 26: @ SJS	1-0,1/1 07:54	0-0,0/0 13:08	0-0,4/-3 23:50	0-1,2/-2 21:50
Apr 28: @ SJS	0-0,1/0 08:07	1-0,3/1 11:38	1-1,3/1 22:33	0-1,0/1 22:38
Apr 30: Vs SJS	0-0,0/0 07:50	1-0,1/1 10:42	0-0,1/-2 23:47	0-0,3/-3 20:18
May 2: Vs SJS	0-0,0/0 07:34	0-1,1/1 15:02	0-0,4/1 22:35	0-2,2/1 22:21
May 4: @ SJS	0-0,1/-1 10:27	0-0,2/0 15:56	0-0,2/0 23:49	0-0,2/0 21:28
May 6: Vs SJS	0-0,0/0 07:52	0-0,0/0 15:30	1-0(W),3/-2 24:14	0-0,1/-2 24:39
May 8: @ SJS	0-0,0/-1 09:43	0-0,1/0 16:54	0-1,1/-1 22:33	1-0,3/+1 20:38

Date Opp	#1 VARLAMOV	#31 GRUBAUER
Apr 11: @ CGY	DND	3/31 L 59:15
Apr 13: @ CGY	DND	2/37 W 67:57
Apr 15: Vs CGY	DND	2/29 W 59:56
Apr 17: Vs CGY	DND	2/37 W 70:23
Apr 19: @ CGY	DND	1/29 W 59:01
Apr 26: @ SJS	DND	4/26 L 58:23
Apr 28: @ SJS	DND	3/34 W 60:00
Apr 30: Vs SJS	DND	3/30 L 58:36
May 2: Vs SJS	DND	0/32 W 60:00
May 4: @ SJS	DND	2/39 L 57:54
May 6: Vs SJS	DND	3/22 W 62:32
May 8: @ SJS	DND	3/27 L 57:50

Skaters: Goals-Assists (GameWinning or GameTying) Shots / (+/-) TOI

Goalies: Goals Allowed / Shots Decision Minutes

FINAL PLAYOFF STATISTICS

PLAYER	POS	GP	G	Α	Р	+/-	PIM	PPG	SHG	GW	0Т	s	S%	TOI/G	F0%
Mikko Rantanen	R	12	6	8	14	-1	4	2	0	2	1	34	17.6	21:39	0.0
Nathan MacKinnon	С	12	6	7	13	-4	2	2	0	3	1	57	10.5	23:43	44.0
Colin Wilson	С	12	4	4	8	0	2	3	0	0	0	25	16.0	16:08	33.3
Gabriel Landeskog	L	12	3	5	8	-2	10	0	0	1	1	39	7.7	23:14	50.0
Tyson Barrie	D	12	1	7	8	1	4	0	0	0	0	32	3.1	24:11	0.0
Matt Nieto	L	12	4	3	7	6	2	0	2	0	0	18	22.2	14:19	16.7
J.T. Compher	L	12	4	2	6	1	0	0	0	0	0	18	22.2	15:51	45.0
Cale Makar	D	10	1	5	6	3	0	0	0	1	0	14	7.1	17:22	0.0
lan Cole	D	12	0	5	5	6	16	0	0	0	0	11	0.0	18:59	0.0
Tyson Jost	С	12	3	1	4	3	0	0	0	0	0	21	14.3	9:50	37.5
Matt Calvert	L	8	0	4	4	3	18	0	0	0	0	11	0.0	13:49	20.0
Erik Johnson	D	12	2	1	3	-1	4	0	0	0	0	25	8.0	19:14	0.0
Alexander Kerfoot	С	12	0	3	3	-1	6	0	0	0	0	17	0.0	15:50	46.7
Carl Soderberg	С	12	0	2	2	4	8	0	0	0	0	25	0.0	16:03	41.2
Samuel Girard	D	9	0	2	2	3	0	0	0	0	0	6	0.0	18:42	0.0
Gabriel Bourque	L	12	1	0	1	0	2	0	0	0	0	7	14.3	8:04	42.9
Derick Brassard	С	9	0	1	1	-2	8	0	0	0	0	11	0.0	10:20	58.1
Sven Andrighetto	R	5	0	0	0	-2	2	0	0	0	0	7	0.0	7:57	0.0
Nikita Zadorov	D	12	0	0	0	-5	24	0	0	0	0	11	0.0	18:49	0.0
Patrik Nemeth	D	7	0	0	0	4	4	0	0	0	0	8	0.0	14:15	0.0
DLAVED	CD	cc	NA/		C A		C A /		u cu	n/ c r			DIM	MNC	

 PLAYER
 GP
 GS
 W
 L
 SA
 GA
 GAA
 SV
 SV
 SO
 G
 A
 PIM
 MNS

 Phillipp Grubauer
 12
 12
 7
 5
 373
 28
 2.30
 345
 .925
 1
 0
 1
 0
 7 31:47

FRANCHSE BEGREEN

YEAR-BY-YEAR RECORD

1996-97 1997-98 1998-99	82 82	39 44	26 28	9 17 10	-	107 95 98	1st, Pacific 1st, Pacific 1st, Northwest	Lost Conf. Quarter-Final Lost Conf. Final
2000-01 2001-02	82 82	52 45	16 28	10	4 1	118 99	1st, Northwest 1st, Northwest	Won Stanley Cup Lost Conf. Final
2002-03 2003-04 2004-05	82 82	42 40	19 22	13 13	8 7 -	105 100	1st, Northwest 2nd, Northwest	Lost Conf. Quarter-Final Lost Conf. Semi-Final
2005-06 2006-07	82 82	43 44	30 31	-	9 7	95 95	2nd, Northwest 4th, Northwest	Lost Conf. Semi-Final None
2007-08 2008-09	82 82 82	44 32 43	31 45 30	-	7 5 9	95 69 95	2nd, Northwest 5th, Northwest	Lost Conf. Semi-Final None Lost Conf. Quarter-Final
2009-10 2010-11 2011-12	82 82 82	43 30 41	30 44 35	-	9 8 6	95 68 88	2nd, Northwest 4th, Northwest 3rd, Northwest	None None
2012-13 2013-14	48 82	16 52	25 22	-	7 8	39 112	5th, Northwest 1st, Central	None Lost 1st Round
2014-15 2015-16	82 82	39 39	31 39	-	12 4	90 82	7th, Central 6th, Central	None None
2016-17 2017-18 2018-19	82 82 82	22 43 38	56 30 30	-	4 9 14	48 95 90	7th, Central 4th, Central 5th, Central	None Lost 1st Round Lost 2nd Round
Totals (QUE)	1256	497	599	160	0	30	Jui, Ociliai	LUST ZITU HUUHU
	1852	926	695	101	130			
Totals (COL)								

PLAYOFF RECORD

YEAR	GP	w	L	FINISHED	YEAR	GP	w	L	FINISHED
1981	5	2	3	Lost Prelim, Round	2002	21	11	10	Lost Conf. Final
1982	16	7	9	Lost Conf. Championship	2003	7	3	4	Lost Conf. Quarter-Final
1983	4	1	3	Lost Div. Semi-Final	2004	11	6	5	Lost Conf. Semi-Final
1984	9	5	4	Lost Div. Final	2006	9	4	5	Lost Conf. Semi-Final
1985	18	9	9	Lost Conf. Championship	2008	10	4	6	Lost Conf. Semi-Final
1986	3	0	3	Lost Div. Semi-Final	2010	6	2	4	Lost Conf. Quarter-Final
1987	13	7	6	Lost Div. Final	2014	7	3	4	Lost 1st Round
1993	6	2	4	Lost Div. Semi-Final	2018	6	2	4	Lost 1st Round
1995	6	2	4	Lost Conf. Quarter-Final	2019	12	7	5	Lost 2nd Round
1996	22	16	6	Won Stanley Cup	Ouebec	80	35	45	
1997	17	10	7	Lost Conf. Final	4				
1998	7	3	4	Lost Conf. Quarter-Final	Colorado	194	109	85	
1999	19	11	8	Lost Conf. Final	Total	274	144	130	
2000	17	11	6	Lost Conf. Final					
2001	23	16	7	Won Stanley Cup					

ALL-TIME RECORD

HOME RECORI

YEAR	GP	W	L	т	0TL
1979-80	40	17	16	7	-
1980-81	40	18	11	11	-
1981-82	40	24	13	3	-
1982-83 1983-84	40 40	23 24	10 11	7 5	-
1984-85	40	24	12	4	-
1985-86	40	23	13	4	-
1986-87	40	20	13	7	_
1987-88	40	15	23	2	-
1988-89	40	16	20	4	-
1989-90	40	8	26	6	-
1990-91	40	9	23	8	-
1991-92	40	18	19	3	-
1992-93 1993-94	42 42	23	17 17	2 6	-
1993-94	42 24	19 19	17	4	-
1995-96	41	24	10	7	-
1996-97	41	26	10	5	_
1997-98	41	21	10	10	-
1998-99	41	21	14	6	-
1999-00	41	25	12	4	0
2000-01	41	28	6	5	2
2001-02	41	24	12	4	1
2002-03 2003-04	41	21	9	8	3
2003-04	41	19	14	6	2
2005-06	41	25	10	-	6
2006-07	41	22	16	_	3
2007-08	41	27	12	-	2
2008-09	41	18	21	-	2 2 3
2009-10	41	24	14	-	3
2010-11	41	16	21	-	4
2011-12	41	22	17	-	2
2012-13	24	12	9	-	3 4
2013-14 2014-15	41 41	26 23	11 15	-	3
2014-15	41	23 17	20		3 4
2016-17	41	13	26	_	2
2017-18	41	28	11	-	2
2018-19	41	21	14	-	6
Totals	1554	803	559	138	54
Totals (COL)	926	503	314	55	54
McNichols	164	92	44	28	-
Pepsi Center	760	411	269	27	53
Coors Field Globe (Sweden)	1	0	1 0		0 1

ROAD RECORD

HUAD HE	שווטט				
YEAR	GP	W	L	T	0TL
1979-80	40	8	28	4	-
1980-81	40	12	21	7	-
1981-82	40	9	18	13	-
1982-83	40	11	24	5	-
1983-84	40	18	17	5	-
1984-85	40	17	18	5 2	-
1985-86 1986-87	40 40	20 11	18 26	3	-
1987-88	40	17	20		-
1988-89	40	11	26	3	-
1989-90	40	4	35	1	-
1990-91	40	7	27	6	_
1991-92	40	2	29	9	_
1992-93	42	24	10	8	-
1993-94	42	15	25	2	-
1994-95	24	11	12	1	-
1995-96	41	23	15	3	-
1996-97	41	23	14	4	-
1997-98	41	18	16	7	-
1998-99	41	23	14	4	-
1999-00	41	17	16	7	1
2000-01	41	24	10	5 4	2
2001-02	41	21 21	16 10	4 5	0 5
2002-03 2003-04	41 41	21	8	5 7	5 5
2003-04	41	21	-	,	-
2005-06	41	18	20	_	3
2006-07	41	22	15	_	4
2007-08	41	17	19	_	5
2008-09	41	14	24	-	3
2009-10	41	19	16	-	6
2010-11	41	14	23	-	4
2011-12	41	19	18	-	4
2012-13	24	4	16	-	4
2013-14	41	26	11	-	4
2014-15	41	16	16	-	9
2015-16	41	22	19	-	0
2016-17	41	9	30	-	2 7
2017-18 2018-19	41 41	15 17	19 16	-	8
7018-19 Totals	1554	620	735	123	76
Totals (COL)	926	423	735 381	46	76 76
iutais (GUL)	920	423	301	40	70

RECORD BY MONTH (note: the Nordiques played one game in May - 5/3/95, a 4-1 win over Hartford)

Year	October	November	December	January	February	March	April
1979-80	3-5-1	4-7-3	8-5-1	4-6-2	3-9-1	3-10-1	0-2-2
1980-81	1-6-3	4-7-3	5-6-2	2-8-5	10-2-0	8-2-4	0-2-2
1981-82	7-6-0	7-4-4	5-5-1	6-5-3	4-3-5	2-7-3	2-1-0
1982-83	6-4-1	6-6-1	5-4-4	7-7-0	4-5-4	4-8-2	2-0-0
1983-84	7-5-1	6-6-2	7-5-0	8-2-3	7-5-1	7-5-3	2-0-0
1984-85	4-6-1	7-5-0	5-5-5	8-4-1	7-4-1	8-4-1	2-2-0
1984-85	4-6-1 8-2-1	4-8-0	7-5-1	9-4-1	6-7-1	8-4-1	1-1-1
1985-86	6-3-2	6-6-2	4-8-2	3-9-1	5-6-1	4-7-2	3-0-0
1987-88	5-4-1	5-7-0	6-6-1	5-8-1	5-8-1	6-8-1	0-2-0
1988-89	5-7-0	3-9-2	5-7-2	5-6-2	4-8-0	5-7-1	0-2-0
1989-90	3-7-0	3-11-1	1-6-4	2-11-0	2-11-0	1-13-1	0-2-0
1990-91	3-7-3	1-11-2	5-7-2	2-11-0	1-9-2	4-8-3	0-1-0
1990-91	2-9-1	4-8-1	5-5-3	1-10-1	1-9-3	5-7-2	2-0-1
1992-93	7-3-1	6-5-4	9-4-1	6-4-2	7-4-1	8-4-1	4-3-0
1992-93	5-6-1	3-6-3	8-5-1	4-8-0	4-8-0	7-6-2	3-3-1
1993-94	3-0-1	3-0-3	0-3-1	5-0-0	8-4-2	10-4-1	6-5-2
1994-95	7-3-1	8-2-3	7-6-1	4-4-4	9-3-1	8-5-0	4-2-0
1996-97	8-4-1	8-2-3	7-4-1	8-2-3	7-4-0	8-5-1	3-3-0
1990-97	7-2-5	6-4-3	8-2-4	5-5-4	5-1-0	6-7-0	2-5-1
1998-99	2-6-1	6-5-1	8-6-1	9-2-1	5-3-4	9-4-2	5-2-0
1999-00	5-5-2-1	6-5-1-0	7-5-1-0	7-4-3-0	3-7-3-0	10-2-1-0	4-0-0-0
2000-01	9-1-2-0	8-3-1-0	8-4-2-0	10-0-3-1	5-4-1-1	10-3-0-2	2-1-1-0
2000-01	7-6-0-0	6-6-1-0	9-3-3-0	8-3-2-1	4-2-1-0	7-6-0-0	4-2-1-0
2001-02	4-1-3-2	4-5-5-1	6-3-1-2	6-5-2-0	10-1-0-2	10-3-2-1	2-1-0-0
2002-03	5-4-0-0	9-3-2-1	4-3-5-0	11-1-2-2	4-4-2-2	6-7-2-1	1-0-0-1
2004-05	3 + 0 0		-	-		-	-
2005-06	6-4-1	8-5-2	6-8-0	9-2-2	4-2-1	7-5-2	3-4-1
2006-07	5-4-2	7-7-0	6-7-0	7-3-2	5-8-1	11-1-2	3-1-0
2007-08	7-4-0	6-6-1	8-5-2	6-5-1	6-6-2	9-5-1	2-0-0
2008-09	5-5-0	6-7-0	8-5-1	4-9-0	5-8-0	3-9-1	1-2-3
2009-10	10-2-2	5-6-3	8-5-1	7-5-0	5-2-0	6-8-1	2-2-2
2010-11	6-4-1	7-5-1	7-4-3	5-6-1	1-11-1	2-10-1	2-4-0
2011-12	7-4-0	4-9-1	10-5-0	5-6-1	7-3-2	8-6-2	0-2-0
2012-13	-	-	-	3-4-0	5-4-3	4-10-1	4-7-3
2013-14	10-1-0	9-5-0	5-5-4	10-3-1	4-3-0	9-4-1	5-1-2
2014-15	3-4-4	6-6-1	5-5-3	7-3-3	6-7-0	8-4-1	4-2-0
2015-16	3-6-1	6-8-0	9-3-2	9-5-0	5-6-1	7-6-0	0-5-0
2016-17	4-3-0	5-8-1	3-12-0	1-9-1	4-9-1	4-12-0	1-3-1
2017-18	6-5-0	6-4-2	7-7-1	8-2-1	7-6-1	8-4-3	1-2-1
2018-19	7-3-2	8-3-3	4-7-3	3-7-0	6-4-4	8-5-1	2-1-1
Totals	205-162-49	213-219-65	235-197-71	229-195-65	200-210-57	258-235-58	82-76-26

RECORD SELLOUT STREAK

The Avalanche registered 487 consecutive home sellouts from Nov. 9, 1995 to Oct. 14, 2006, the longest recorded streak in NHL history. That run came to an end on Oct. 16, 2006 against Chicago, the team's first non-sellout crowd since Nov. 1, 1995. The Avalanche celebrated its 500th sellout since the franchise moved to Denver with a 3-1 victory over the Detroit Red Wings on Jan. 20, 2007.

ALL-TIME ATTENDANCE

REGULAR SEASON HOME ATTENDANCE

<u>IEUULAN SI</u>	<u>EASUN</u>	HUIVIE AT LEIV	IDANUE		
SEASON	GM	TOTAL	AVERAGE	SELLOUTS	RANK
1979-80	40	429,672	10,742	5	10-1111
1980-81	40	489,096	12,227	18	
1981-82	40	604,817	15,120	24	
1982-83	40	602,318	15,058	22	_
				22	-
1983-84	40	599,420	14,986		-
1984-85	40	594,712	14,868	15	-
1985-86	40	591,376	14,784	16	-
1986-87	40	593,289	14,832	17	-
1987-88	40	597,707	14,943	14	-
1988-89	40	581,795	14,545	9	-
1989-90	40	603,193	15,080	8	-
1990-91	40	567,762	14,194	4	-
1991-92	40	558,967	13,974	3	-
1992-93	42	613,479	14,607	17	-
1993-94	42	600,695	14,302	3	-
1994-95	24	299,353	14,261	8	-
1995-96	41	656,708	16,017	38	-
1996-97	41	658,501	16,061	41	_
1997-98	41	658,501	16,061	41	_
1998-99	41	658,501	16,061	41	
1999-00	41	738,287	18,007	41	
2000-01	41	738,287	18,007	41	8th
2001-02	41	738,287	18,007	41	10th
2001-02	41	738,287	18,007	41	10th
2003-04	41	738,287	18,007	41	10th
2004-05	- 44	700.007	40.007	-	440
2005-06	41	738,287	18,007	41	11th
2006-07	41	722,127	17,613	15	13th
2007-08	41	690,552	16,843	1 <u>3</u>	17th
2008-09	41	632,602	15,429	7	26th
2009-10	41	571,849	13,948	5	27th
2010-11	41	607,650	14,821	5	24th
2011-12	41	635,440	15,499	5	23rd
2012-13	24	370,677	15,445	3	26th
2013-14	41	668,133	16,296	9	22nd
2014-15	41	663,247	16,177	12	23rd
2015-16	41	698,327	17,032	10	19th
2016-17	41	608,252	14,835	2	25th
2017-18	41	639,063	15,587	9	25th
2018-19	41	702.446	17.133	18	22nd
TOTAL	1554	24,199,949	15,573	725	
Colorado Total		15,272,298	16,493	520	
McNichols	164	2,632,211	16,050	161	
Pepsi Center	760	12,576,596	16,548	358	_
Coors Field	1	50,095	50,095	1	-
Globe (Swede		13,396	13,396	Ö	-
alone (Swelle	ıı, ı	13,350	13,390	U	-

AVALANCHE PLAYOFF ATTENDANCE (SINCE 1995-96)

			-	
SEASON	GM	TOTAL	AVERAGE	SELLOUTS
1995-96	11	176,671	16,061	11
1996-97	9	144,549	16,061	9
1997-98	4	64,244	16,061	4
1998-99	9	144,549	16,061	9
1999-00	9	162,063	18,007	9
2000-01	13	234,091	18,007	13
2001-02	11	198,077	18,007	11
2002-03	4	72,028	18,007	4
2003-04	6	108,042	18,007	6
2005-06	4	72,028	18,007	4
2007-08	5	90,035	18,007	5
2009-10	3	54,021	18,007	3
2013-14	4	73,405	18,351	4
2017-18	3	54,261	18,087	3
2018-19	5	90,514	18,103	5
Colorado	100	1,738,578	17,386	100

ALL-TIME COACHES

		Regular Season						offs
	YEARS	GM	W	L	T/OT	Pct.	W	L
lacques Demers	1979-80	80	25	44	11	.381	0	0
otals	1 Season	80	25	44	11	.381	0	0
Maurice Filion	1980-81	6	1	3	2	.333	0	0
otals	1 Season	6	1	3	2	.333	0	0
Alabal Dargaran	1000 01	74	29	29	16	F07	0	3
Michel Bergeron	1980-81 1981-82	74 80	33	31	16	.507 .513	2 7	3 9
Michel Bergeron Michel Bergeron	1982-83	80	33 34	34	12	.500	1	3
Michel Bergeron	1983-84	80	42	28	10	.587	5	4
Michel Bergeron	1984-85	80	41	30	9	.569	9	9
Michel Bergeron	1985-86	80	43	31	6	.575	Ő	3
Michel Bergeron	1986-87	80	31	39	10	.450	7	6
Michel Bergeron	1989-90	80	12	61	7	.194	0	Õ
otals	8 Seasons	634	265	283	86	.486	31	37
							-	
Andre Savard	1987-88	24	10	13	1	.438	0	0
Totals	1 Season	24	10	13	1	.438	0	0
Ron Lapointe	1987-88	56	22	30	4	.429	0	0
Ron Lapointe	1988-89	33	11	20	2	.364	0	0
Totals	2 Seasons	89	33	50	6	.404	0	0
					_			
Jean Perron	1988-89	47	16	26	5	.394	0	0
Totals	1 Season	47	16	26	5	.394	0	0
D Ohh	1000.01	00	10		4.4	000	0	^
Dave Chambers Dave Chambers	1990-91 1991-92	80 18	16	50 14	14 1	.288	0	0
Totals	2 Seasons	98	3 19	64	15	.194	0	0
otais	2 Seasons	98	19	64	15	.270	U	U
Pierre Page	1991-92	62	17	34	11	.363	0	0
Pierre Page	1992-93	84	47	27	10	.619	2	4
Pierre Page	1993-94	84	34	42	8	.452	0	0
Totals	3 Seasons	230	98	103	29	.489	2	4
otalo	0 00000110	200	00	100	20	.400	-	7
Marc Crawford	1994-95	48	30	13	5	.677	2	4
Marc Crawford	1995-96	82	47	25	10	.634	16	6
Marc Crawford	1996-97	82	49	24	9	.652	10	7
Marc Crawford	1997-98	82	39	26	17	.579	3	4
Totals	4 Seasons	294	165	88	41	.631	31	21
Bob Hartley	1998-99	82	44	28	10	.598	11	8
Bob Hartley	1999-00	82	42	29	11	.579	11	6
Bob Hartley	2000-01	82	52	20	10	.695	16	7
Bob Hartley Bob Hartley	2001-02 2002-03	82 31	45 10	29 12	8 9	.598 .468	11 0	10 0
Totals		359	193	118	48	.604	49	31
υιαιο	5 Seasons	ააყ	193	110	40	.004	49	JΙ
Tony Granato	2002-03	51	32	15	4	.667	3	4
Fony Granato	2002-03	82	32 40	29	13	.567	6	5
Tony Granato	2008-09	82	32	45	5	.421	0	0
otals	3 Seasons	215	104	89	22	.535	9	9
oudo	J JUGGOTIS	213	104	00	~~	.555	J	ð
loel Quenneville	2005-06	82	43	30	9	.579	4	5
loel Quenneville	2006-07	82	44	31	7	.579	Ó	Ő
Joel Quenneville	2007-08	82	44	31	7	.579	4	6
Totals	3 Seasons	246	131	92	23	.579	8	11
loe Sacco	2009-10	82	43	30	9	.579	2	4
loe Sacco	2010-11	82	30	44	8	.415	0	0
Joe Sacco	2011-12	82	41	35	6	.537	0	0
loe Sacco	2012-13	48	16	25	7	.406	0	0
otals	4 Seasons	294	130	134	30	.493	2	4
							_	
Patrick Roy	2013-14	82	52	22	8	.683	3	4
Patrick Roy	2014-15	82	39	31	12	.549	0	0
atrick Roy	2015-16	82	39	39	4	.500	0	0
Totals	3 Seasons	246	130	92	24	.577	3	4
lared Bednar	2016-17	82	22	56	4	.293	0	0
lared Bednar	2017-18	82	43	30	9	.579	2 7	4
lared Bednar	2018-19	82	38	30	14	.549		5
Totals	3 Seasons	246	103	116	27	.474	9	9

GENERAL MANAGERS, ASSISTANT COACHES, CAPTAINS

GENERAL MANAGERS

NAME	YEAR
Maurice Filion	1979-80 to 1987-88
Martin Madden/Maurice Filion	1988-89 to 1989-90
Pierre Page	1990-91 to 1993-94
Pierre Lacroix	1994-95 to 2005-06
Francois Giguere	2006-07 to 2008-09
Greg Sherman	2009-10 to 2012-13
Joe Sakic	2013-14 to present

ASSISTANT COACHES

	YEAR	I	YEAR
Andre Boudrias	1979-80	Jacques Cloutier, Bryan Trottier	1998-01
Andre Boudrias, Michel Bergeron	1980-81	Jacques Cloutier, Eric Lacroix, Bryan Trottier	2001-02
Charles Thiffault	1981-82	Jacques Cloutier, Tony Granato,	2002-03
Jacques Martin, Don Jackson,	1982-83	Paul Jerrard, Rick Tocchet	
Simon Nolet, Charles Thiffault		Jacques Cloutier, Rick Tocchet	2003-04
Simon Nolet, Charles Thiffault	1983-84	Jacques Cloutier, Tony Granato	2005-06
Don Jackson, Andre Savard,	1984-85	Jacques Cloutier, Tony Granato, Jeff Hackett	2006-08
Simon Nolet, Guy Lapointe		Jacques Cloutier, Dave Barr, Jeff Hackett	2008-09
Simon Nolet, Ron Harris	1985-86	Sylvain Lefebvre, Steve Konowalchuk,	2009-10
Simon Nolet, Charles Thiffault, Guy Lapointe	1986-87	Adam Deadmarsh, Jocelyn Thibault	
Guy Lapointe, Alain Chainey	1987-88	Sylvain Lefebvre, Steve Konowalchuk,	2010-11
Guy Lapointe, Alain Chainey, Serge Aubry	1988-89	Adam Deadmarsh, Kirk McLean	
Guy Lapointe, Alain Chainey, Serge Aubry, Robbie Ftorek	1989-90	Sylvain Lefebvre, Adam Deadmarsh, Tim Army, Kirk McLean	2011-12
Jacques Martin, Robbie Ftorek	1990-91	Tim Army, David Quinn, Kirk McLean	2012-13
Jacques Martin, Don Jackson, Andre Savard	1991-92	Tim Army, Andre Tourigny, Mario Duhamel	2013-14
Andre Savard, Clement Jodoin	1992-93	Francois Allaire, Adam Foote	
Clement Jodoin, Lucien Deblois	1993-94	Tim Army, Andre Tourigny, Mario Duhamel Francois Allaire, Adam Foote	2014-15
Jacques Martin, Joel Quenneville	1994-95	Tim Army, Dave Farrish, Francois Allaire	2015-16
Joel Quenneville, Jacques Cloutier, Jacques Martin	1995-96	Tim Army, Dave Farrish, Nolan Pratt	2016-17
Joel Quenneville, Jacques Cloutier, Mike Foligno	1996-97	Ray Bennett, Nolan Pratt, Jussi Parkkila Brett Heimlich	2017-19
Jacques Cloutier, Mike Foligno	1997-98		

CAPTAINS

	YEAR		YEAR
Marc Tardif	1979-80 to 1980-81	Mike Hough	1991-92
Robbie Ftorek, Andre Dupont	1981-82	Joe Sakic	1992-93 to 2008-09
Mario Marois	1982-83 to 1984-85	Adam Foote	2009-10 to 2010-11
Mario Marois, Peter Stastny	1985-86	Milan Hejduk	2011-12
Peter Stastny	1986-87 to 1989-90	Gabriel Landeskog	2012-13 to present
Joe Sakic, Steven Finn	1990-91		

MOST TEAM GOALS, FRANCHISE HISTORY

G	DATE (Final Score)	G	DATE (Final Score)
-	,	-	,
12	Dec. 5, 1995 vs. San Jose (12-2)	10	March 6, 1993 vs. NY Rangers (10-2)
12	Oct. 20, 1984 at Toronto (12-3)	10	March 5, 1992 at Hartford (10-4)
12	Feb. 1, 1983 vs. Hartford (12-3)	10	Feb. 10, 1985 at Hartford (10-4)
11	March 26, 1995 at Ottawa (11-4)	10	Dec. 29, 1984 vs. Pittsburgh (10-2)
11	Oct. 22, 1983 vs. Minnesota North Stars (11-2)	10	March 5, 1983 vs. Hartford (10-3)
11	Feb. 22, 1981 at Washington (11-7)	10	Dec. 7, 1982 vs. Boston (10-5)

FRANCHISE CAREER LEADERS

GAMES PLA	/EN
Joe Sakic Milan Hejduk Adam Foote Michel Goulet Peter Stastny Alain Cote Cody McLeod Anton Stastny Steven Finn Alex Tanguay GOALS	1378 1020 967 813 737 696 659 650 605 598
Joe Sakic Michel Goulet Peter Stastny Milan Hejduk Anton Stastny Peter Forsberg Matt Duchene Gabriel Landeskog	625 456 380 375 252 217 178 177
Alex Tanguay Valeri Kamensky ASSISTS	167 166
Joe Sakic Peter Stastny Peter Forsberg Michel Goulet Milan Hejduk Anton Stastny Dale Hunter Alex Tanguay Paul Stastny Matt Duchene	1016 668 538 490 430 384 322 321 298 250
POINTS	
Joe Sakic Peter Stastny Michel Goulet Milan Hejduk Peter Forsberg Anton Stastny Alex Tanguay Dale Hunter Paul Stastny Matt Duchene	1641 1048 946 805 755 636 488 464 458 428

PENALTY MIN	UTES
Dale Hunter	1562
Steven Finn	1514
Cody McLeod	1359
Paul Gillis	1354
Adam Foote	1279
Randy Moller	1002
Mario Marois	778
Adam Deadmarsh	723
Peter Stastny	687
Gord Donnelly	668
POWER-PLAY 6	OALS
Joe Sakic Michel Goulet Milan Hejduk Peter Stastny Anton Stastny Peter Forsberg Valeri Kamensky Owen Nolan Paul Stastny Gabriel Landeskog	205 146 140 120 80 57 51 49 47
SHORT-HANDED	GOALS
Joe Sakic	32
Peter Forsberg	15
Michel Goulet	15
Alain Cote	10
Scott Young	10
Mike Hough	9
Dale Hunter	9
Mats Sundin	8
Stephane Yelle	7
(4) Players Tied	6
Scott Young	9
Mike Hough	9
Dale Hunter	8
Mats Sundin	7
Stephane Yelle	6

	MULTI-POINT GA	AMES
	Joe Sakic Peter Stastny Michel Goulet Peter Forsberg Milan Hejduk Anton Stastny Alex Tanguay Dale Hunter Paul Stastny	473 313 256 222 198 167 125 117
	GOALS BY DEFENS	SEMAN
	Tyson Barrie Sandis Ozolinsh John-Michael Liles Rob Blake Erik Johnson Adam Foote Jeff Brown Alexei Gusarov Mario Marois Curtis Leschyshyn	75 72 68 62 57 56 53 38 38 34
_	ASSISTS BY DEFEN	ISEMAN
<u>S</u>	Tyson Barrie John-Michael Liles Adam Foote Sandis Ozolinsh Mario Marois Rob Blake Erik Johnson Alexei Gusarrov Randy Moller Jeff Brown	232 207 203 181 162 146 139 121 119
	POINTS BY DEFEN	SEMAN
<u>s</u>	Tyson Barrie John-Michael Liles Adam Foote Sandis Ozolinsh Rob Blake Mario Marois Erik Johnson Jeff Brown Alexei Gusarov Randy Moller	307 275 259 253 208 200 196 170 159
	SAVE PERCENT	AGE

Patrick Roy Semyon Varlamov Peter Budaj 478 389 242 Dan Bouchard 226 Mario Gosselin 192 Stephane Fiset 188 174 David Aebischer Ron Tugnutt 153 Clint Malarchuk 139 104 Craig Anderson WINS Patrick Roy 262 Semyon Varlamov Dan Bouchard Peter Budaj 183 107 101 David Aebischer 89 Stephane Fiset 84 79 Mario Gosselin Clint Malarchuk 62 Craig Anderson 51 Jose Theodore 42

APPEARANCES

Patrick Roy Semyon Varlamov David Aebischer Peter Budaj Craig Anderson Stephane Fiset Mario Gosselin Dan Bouchard Clint Malarchuk J.S. Giguere	37 21 13 9 7 6 6 5 5
GOALS-AGAINST A	VERAGE
MINIMUM 50 GAM	AFS.
minimom oo arti	iiLU

SHUTOUTS

MINIMUM 50 GAMES				
Patrick Roy	.918			
Semyon Varlamov	.915			
David Aebischer	.915			
J.S. Giguere	.914			
Calvin Pickard	.914			
Craig Anderson	.911			
Craig Billington	.910			
Jose Theodore	.902			
Peter Budaj	.901			
MINUTES				
Patrick Roy	28317			
Semyon Varlamov	22255			
Dan Bouchard	13370			
Peter Budaj	13313			
Mario Gosselin	10525			
Stephane Fiset	10384			
David Aebischer	9992			
Ron Tugnutt	8356			
Clint Malarchuk	7984			

6045

Craig Anderson

SINGLE SEASON LEADERS

	GAMES PLAYE	D _		POWER PLAY GO	ALS	P(DINTS BY DEFENS	EMAN
84	Joe Sakic	1993-94	29	Michel Goulet	1987-88	82	Steve Duchesne	1992-93
84	Mats Sundin		28 28	Michel Goulet	1985-86	68	Sandis Ozolinsh	1996-97
83	Mike Ricci		20	Joe Sakic	1992-93	68	Jeff Brown	1988-89
82	(56) Players Tied		20 20	Peter Stastny	1987-88	59	Tyson Barrie	2018-19
02			20 19	Joe Sakic	2000-01	59	Ray Bourgue	2000-01
	GOALS		18	Milan Hejduk	2000-01	57	Tyson Barrie	2017-18
	Mishal Osulat		18	Valeri Kamensky	1995-96	56	Rob Blake	2017-16
57	Michel Goulet	1002 00	17	Joe Sakic		53	Tyson Barrie	2001-02
56	Michel Goulet	1000 01	17	Owen Nolan	1995-96 1991-92	52	Sandis Ozolinsh	1999-00
55	Michel Goulet	100100	17	Michel Goulet	1986-87	52	Jeff Brown	1987-88
54	Joe Sakic	2000 0.	17	Michel Goulet	1984-85	32	Jeli Diowii	1907-00
53	Michel Goulet	1000 00	17	Michel doulet	1904-00		GOALS BY ROOF	(IE
52 51	Jacques Richard Joe Sakic	1980-81 1995-96	S	HORT-HANDED G	OALS	39	Anton Stastny	1980-81
50	Milan Hejduk	2002-03	6	Joe Sakic	1995-96	39	Peter Stastny	1980-81
49	Michel Goulet	1986-87	6	Scott Young	1993-90	35	Marian Stastny	1981-82
49 48			6			32		
46 48	Joe Sakic Joe Sakic	1992-93	5	Michel Goulet	1981-82	28	Marek Svatos	2005-06
		1990-91	о 4	Joe Sakic	1998-99		Paul Stastny	2006-07
48	Michel Goulet	1987-88	4	Peter Forsberg	1996-97	27	Andrei Kovalenko	1992-93
	ASSISTS			Mats Sundin	1992-93	24	Nathan MacKinnon	2013-14
	D 1 01 1	1001.00	4	Michel Goulet	1982-83	24	Matt Duchene	2009-10
93	Peter Stastny	1981-82	3	(24) Players Tied		23	Joe Sakic	1988-89
86	Peter Forsberg	1995-96	G	AME-WINNING G	OALS	23	Mats Sundin	1990-91
81	Peter Stastny	1985-86					ASSISTS BY ROO	KIE
77	Peter Forsberg		16	Michel Goulet	1983-84			
77	Peter Stastny		12	Nathan MacKinnon	2017-18	70	Peter Stastny	1980-81
73	Peter Stastny		12	Joe Sakic	2000-01	54	Marian Stastny	1981-82
70	Peter Stastny		10	Claude Lemieux	1995-96	50	Paul Stastny	2006-07
69	Joe Sakic		10	Mike Ricci	1992-93	46	Anton Stastny	1980-81
68	Peter Stastny	1984-85	9	Gabriel Landeskog	2018-19	44	Dale Hunter	1980-81
67	Peter Forsberg	1998-99	9	Marek Svatos	2005-06	41	Andrei Kovalenko	1992-93
67	Mats Sundin	1992-93	9	Milan Hejduk	2000-01	39	Nathan MacKinnon	2013-14
	POINTS		9	Milan Hejduk	1999-00	39	Joe Sakic	1988-89
			9	Joe Sakic	1993-94	36	Mats Sundin	1990-91
139	Peter Stastny	1981-82	9	Mats Sundin	1992-93	35	Peter Forsberg	1994-95
124	Peter Stastny	1982-83	9	Peter Stastny	1984-85		POINTS BY ROOF	KIE
122	Peter Stastny	1985-86		DI UC / MINU	•		T CHILL DI HOO	
				PLUS / MIINUS	5			
122	Michel Goulet	1983-84		PLUS / MINUS		109	Peter Stastny	1980-81
120	Joe Sakic	1983-84 1995-96 +	62	Michel Goulet	1983-84	89	Marian Stastny	1981-82
120 119	Joe Sakic Peter Stastny	1983-84 1995-96 1983-84 +	52	Michel Goulet Peter Forsberg	1983-84 2002-03	89 85	Marian Stastny Anton Stastny	1981-82 1980-81
120 119 118	Joe Sakic Peter Stastny Joe Sakic	1983-84 1995-96 1983-84 2000-01 +	52 52	Michel Goulet Peter Forsberg Milan Hejduk	1983-84 2002-03 2002-03	89 85 78	Marian Stastny Anton Stastny Paul Stastny	1981-82 1980-81 2006-07
120 119 118 116	Joe Sakic Peter Stastny Joe Sakic Peter Forsberg	1983-84 1995-96 1983-84 2000-01 1995-96 +	52 52 51	Michel Goulet Peter Forsberg Milan Hejduk Mario Marois	1983-84 2002-03 2002-03 1983-84	89 85 78 68	Marian Stastny Anton Stastny Paul Stastny Andrei Kovalenko	1981-82 1980-81 2006-07 1992-93
120 119 118 116 114	Joe Sakic Peter Stastny Joe Sakic Peter Forsberg Mats Sundin	1983-84 1995-96 1983-84 2000-01 1995-96 1992-93	52 52 51 45	Michel Goulet Peter Forsberg Milan Hejduk Mario Marois Joe Sakic	1983-84 2002-03 2002-03 1983-84 2000-01	89 85 78 68 63	Marian Stastny Anton Stastny Paul Stastny Andrei Kovalenko Nathan MacKinnon	1981-82 1980-81 2006-07 1992-93 2013-14
120 119 118 116	Joe Sakic Peter Stastny Joe Sakic Peter Forsberg	1983-84 — 1995-96 + 1983-84 + 2000-01 + 1995-96 + 1992-93 + 1987-88 +	52 52 51 45 41	Michel Goulet Peter Forsberg Milan Hejduk Mario Marois Joe Sakic Normand Rochefort	1983-84 2002-03 2002-03 1983-84 2000-01 1983-84	89 85 78 68 63 63	Marian Stastny Anton Stastny Paul Stastny Andrei Kovalenko Nathan MacKinnon Dale Hunter	1981-82 1980-81 2006-07 1992-93 2013-14 1980-81
120 119 118 116 114	Joe Sakic Peter Stastny Joe Sakic Peter Forsberg Mats Sundin Peter Stastny	1983-84	52 52 51 45 41 35	Michel Goulet Peter Forsberg Milan Hejduk Mario Marois Joe Sakic Normand Rochefort Dale Hunter	1983-84 2002-03 2002-03 1983-84 2000-01 1983-84 1983-84	89 85 78 68 63 63 63	Marian Stastny Anton Stastny Paul Stastny Andrei Kovalenko Nathan MacKinnon Dale Hunter Joe Sakic	1981-82 1980-81 2006-07 1992-93 2013-14 1980-81 1988-89
120 119 118 116 114 111	Joe Sakic Peter Stastny Joe Sakic Peter Forsberg Mats Sundin Peter Stastny PENALTY MINUT	1983-84 1995-96 1983-84 2000-01 1995-96 1992-93 1987-88 + TES	52 52 51 45 41 35 35	Michel Goulet Peter Forsberg Milan Hejduk Mario Marois Joe Sakic Normand Rochefort Dale Hlunter Alex Tanguay	1983-84 2002-03 2002-03 1983-84 2000-01 1983-84 1983-84 2000-01	89 85 78 68 63 63 62 59	Marian Stastny Anton Stastny Paul Stastny Andrei Kovalenko Nathan MacKinnon Dale Hunter Joe Sakic Mats Sundin	1981-82 1980-81 2006-07 1992-93 2013-14 1980-81 1988-89 1990-91
120 119 118 116 114 111	Joe Sakic Peter Stastny Joe Sakic Peter Forsberg Mats Sundin Peter Stastny PENALTY MINUT Gord Donnelly	1983-84 1995-96 1983-84 2000-01 1995-96 1992-93 1987-88 + 1987-88 + 1987-88	52 52 51 45 41 35 35 35	Michel Goulet Peter Forsberg Milan Hejduk Mario Marois Joe Sakic Normand Rochefort Dale Hunter Alex Tanguay Michel Goulet	1983-84 2002-03 2002-03 1983-84 2000-01 1983-84 1983-84 2000-01 1981-82	89 85 78 68 63 63 63	Marian Stastny Anton Stastny Paul Stastny Andrei Kovalenko Nathan MacKinnon Dale Hunter Joe Sakic	1981-82 1980-81 2006-07 1992-93 2013-14 1980-81 1988-89
120 119 118 116 114 111 301 272	Joe Sakic Peter Stastny Joe Sakic Peter Forsberg Mats Sundin Peter Stastny PENALTY MINUT Gord Donnelly Dale Hunter	1983-84 1995-96 1983-84 2000-01 1995-96 1992-93 1987-88 + 1987-88 + 1987-88 + 1987-88 + 1987-88 +	52 52 51 45 41 35 35	Michel Goulet Peter Forsberg Milan Hejduk Mario Marois Joe Sakic Normand Rochefort Dale Hlunter Alex Tanguay	1983-84 2002-03 2002-03 1983-84 2000-01 1983-84 1983-84 2000-01	89 85 78 68 63 63 62 59	Marian Stastny Anton Stastny Paul Stastny Andrei Kovalenko Nathan MacKinnon Dale Hunter Joe Sakic Mats Sundin Matt Duchene	1981-82 1980-81 2006-07 1992-93 2013-14 1980-81 1988-89 1990-91 2009-10
120 119 118 116 114 111 301 272 267	Joe Sakic Peter Stastny Joe Sakic Peter Forsberg Mats Sundin Peter Stastny PENALTY MINUT Gord Donnelly Dale Hunter Paul Gillis	1983-84 1995-96 1983-84 2000-01 1995-96 1992-93 1987-88 + 1987-88 + 1987-88 + 1981-82 1986-87	52 52 51 45 41 35 35 35 34	Michel Goulet Peter Forsberg Milan Hejduk Mario Marois Joe Sakic Normand Rochefort Dale Hunter Alex Tanguay Michel Goulet Alex Tanguay	1983-84 2002-03 2002-03 1983-84 2000-01 1983-84 1983-84 2000-01 1981-82 2002-03	89 85 78 68 63 63 62 59 55	Marian Stastny Anton Stastny Paul Stastny Andrei Kovalenko Nathan MacKinnon Dale Hunter Joe Sakic Mats Sundin Matt Duchene SHOTS BY ROOM	1981-82 1980-81 2006-07 1992-93 2013-14 1980-81 1988-89 1990-91 2009-10
120 119 118 116 114 111 301 272 267 265	Joe Sakic Peter Stastny Joe Sakic Peter Forsberg Mats Sundin Peter Stastny PENALTY MINUT Gord Donnelly Dale Hunter Paul Gillis Dale Hunter	1983-84 1995-96 1983-84 2000-01 1995-96 1992-93 1987-88 + 1987-88 1987-88 + 1987-88 + 1988-86 1986-87	52 52 51 45 41 35 35 35 34	Michel Goulet Peter Forsberg Milan Hejduk Mario Marois Joe Sakic Normand Rochefort Dale Hunter Alex Tanguay Michel Goulet Alex Tanguay JALS BY DEFENS	1983-84 2002-03 2002-03 1983-84 2000-01 1983-84 1983-84 2000-01 1981-82 2002-03	89 85 78 68 63 63 62 59 55	Marian Stastny Anton Stastny Paul Stastny Andrei Kovalenko Nathan MacKinnon Dale Hunter Joe Sakic Mats Sundin Matt Duchene SHOTS BY ROOP Gabriel Landeskog	1981-82 1980-81 2006-07 1992-93 2013-14 1980-81 1988-89 1990-91 2009-10 (IE
120 119 118 116 114 111 301 272 267 265 259	Joe Sakic Peter Stastny Joe Sakic Peter Forsberg Mats Sundin PENALTY MINUT Gord Donnelly Dale Hunter Paul Gillis Dale Hunter Jeff Odgers	1983-84	52 52 51 45 41 35 35 35 34 G (Michel Goulet Peter Forsberg Milan Hejduk Mario Marois Joe Sakic Normand Rochefort Dale Hunter Alex Tanguay Michel Goulet Alex Tanguay DALS BY DEFENS Sandis Ozolinsh	1983-84 2002-03 2002-03 1983-84 2000-01 1983-84 1983-84 2000-01 1981-82 2002-03 EMAN	89 85 78 68 63 63 62 59 55	Marian Stastny Anton Stastny Paul Stastny Andrei Kovalenko Nathan MacKinnon Dale Hunter Joe Sakic Mats Sundin Matt Duchene SHOTS BY ROOP Rathan MacKinnon	1981-82 1980-81 2006-07 1992-93 2013-14 1980-81 1980-91 2009-10 (IE
120 119 118 116 114 111 301 272 267 265 259 250	Joe Sakic Peter Stastny Joe Sakic Peter Forsberg Mats Sundin Peter Stastny PENALTY MINUT Gord Donnelly Dale Hunter Paul Gillis Dale Hunter Jeff Odgers Chris Simon	1983-84	52 52 51 45 41 35 35 35 34 G (23 21	Michel Goulet Peter Forsberg Milan Hejduk Mario Marois Joe Sakic Normand Rochefort Dale Hunter Alex Tanguay Michel Goulet Alex Tanguay DALS BY DEFENS Sandis Ozolinsh Jeff Brown	1983-84 2002-03 2002-03 1983-84 2000-01 1983-84 1983-84 2000-01 1981-82 2002-03 EMAN	89 85 78 68 63 62 59 55 270 241 232	Marian Stastny Anton Stastny Paul Stastny Andrei Kovalenko Nathan MacKinnon Daie Hunter Joe Sakic Mats Sundin Matt Duchene SHOTS BY ROOP Gabriel Landeskon Peter Stastny	1981-82 1980-81 2006-07 1992-93 2013-14 1980-81 1988-89 1990-91 2009-10 (IE 2011-12 2013-14 1980-81
120 119 118 116 114 111 301 272 267 265 259 250 235	Joe Sakic Peter Stastny Joe Sakic Peter Forsberg Mats Sundin Peter Stastny PENALTY MINUT Gord Donnelly Dale Hunter Paul Gillis Dale Hunter Jeff Odgers Chris Simon Steven Finn	1983-84	52 52 51 45 41 335 335 335 334 GO 23 21	Michel Goulet Peter Forsberg Milan Hejduk Mario Marois Joe Sakic Normand Rochefort Dale Hunter Alex Tanguay Michel Goulet Alex Tanguay DALS BY DEFENS Sandis Ozolinsh Jeff Brown Steve Duchesne	1983-84 2002-03 2002-03 1983-84 2000-01 1983-84 1983-84 2000-01 1981-82 20002-03 EMAN 1996-97 1988-89 1992-93	89 85 78 68 63 63 62 59 55 270 241 232 185	Marian Stastny Anton Stastny Paul Stastny Andrei Kovalenko Nathan MacKinnon Dale Hunter Joe Sakic Mats Sundin Matt Duchene SHOTS BY ROOP Gabriel Landeskog Nathan MacKinnon Peter Stastny Paul Stastny	1981-82 1980-81 2006-07 1992-93 2013-14 1980-81 1988-89 1990-91 2009-10 (IE 2011-12 2013-14 1980-81 2006-07
120 119 118 116 114 111 301 272 267 265 259 250 235 234	Joe Sakic Peter Stastny Joe Sakic Peter Forsberg Mats Sundin PENALTY MINUT Gord Donnelly Dale Hunter Paul Gillis Dale Hunter Jeff Odgers Chris Simon Steven Finn Paul Gillis	1983-84	52 52 51 445 441 335 335 335 334 GO 23 21 20 17	Michel Goulet Peter Forsberg Milan Hejduk Mario Marois Joe Sakic Normand Rochefort Dale Hunter Alex Tanguay Michel Goulet Alex Tanguay DALS BY DEFENS Sandis Ozolinsh Jeff Brown Steve Duchesne Rob Blake	1983-84 2002-03 2002-03 1983-84 2000-01 1983-84 1983-84 2000-01 1981-82 2002-03 EMAN 1996-97 1988-89 1992-93 2002-03	89 85 78 68 63 63 62 59 55 270 241 232 185 180	Marian Stastny Anton Stastny Paul Stastny Andrei Kovalenko Nathan MacKinnon Dale Hunter Joe Sakic Mats Sundin Matt Duchene SHOTS BY ROOP Gabriel Landeskog Nathan MacKinnon Peter Stastny Paul Stastny Matt Duchene	1981-82 1980-81 2006-07 1992-93 2013-14 1980-81 1988-89 1990-91 2009-10 (IE 2011-12 2013-14 1980-81 1980-81 2006-07 2009-10
120 119 118 116 114 111 301 272 267 265 259 250 235 234 232	Joe Sakic Peter Stastny Joe Sakic Peter Forsberg Mats Sundin Peter Stastny PENALTY MINUT Gord Donnelly Dale Hunter Paul Gillis Dale Hunter Jeff Odgers Chris Simon Steven Finn Paul Gillis Dale Hunter	1983-84	52 52 51 445 41 335 335 335 334 GO 23 21 220 117 116	Michel Goulet Peter Forsberg Milan Hejduk Mario Marois Joe Sakic Normand Rochefort Dale Hunter Alex Tanguay Michel Goulet Alex Tanguay DALS BY DEFENS Sandis Ozolinsh Jeff Brown Steve Duchesne Rob Blake Rob Blake	1983-84 2002-03 2002-03 1983-84 2000-01 1983-84 2000-01 1981-82 2002-03 EMAN 1996-97 1988-89 1992-93 2002-03 2001-02	89 85 78 68 63 63 62 59 55 270 241 232 185 180 178	Marian Stastny Anton Stastny Paul Stastny Andrei Kovalenko Nathan MacKinnon Dale Hunter Joe Sakic Mats Sundin Matt Duchene SHOTS BY ROOM Gabriel Landeskog Nathan MacKinnon Peter Stastny Paul Stastny Matt Duchene Millan Hejduk	1981-82 1980-81 2006-07 1992-93 2013-14 1980-81 1980-89 1990-91 2009-10 (IE 2011-12 2013-14 1980-81 2006-07 2009-10 1998-99
120 119 118 116 114 111 301 272 267 265 259 250 235 234	Joe Sakic Peter Stastny Joe Sakic Peter Forsberg Mats Sundin PENALTY MINUT Gord Donnelly Dale Hunter Paul Gillis Dale Hunter Jeff Odgers Chris Simon Steven Finn Paul Gillis	1983-84	52 52 51 445 41 335 335 335 334 GU 23 21 20 117 116 116	Michel Goulet Peter Forsberg Milan Hejduk Mario Marois Joe Sakic Normand Rochefort Dale Hunter Alex Tanguay Michel Goulet Alex Tanguay DALS BY DEFENS Sandis Ozolinsh Jeff Brown Steve Duchesne Rob Blake Sandis Ozolinsh	1983-84 2002-03 2002-03 1983-84 2000-01 1983-84 2000-01 1981-82 2002-03 EMAN 1996-97 1988-89 1992-93 2002-03 2001-02	89 85 78 68 63 62 59 55 270 241 232 185 180 178	Marian Stastny Anton Stastny Paul Stastny Andrei Kovalenko Nathan MacKinnon Dale Hunter Joe Sakic Mats Sundin Matt Duchene SHOTS BY ROOP Gabriel Landeskog Nathan MacKinnon Peter Stastny Matt Duchene Milan Hejduk Anton Stastny	1981-82 1980-81 2006-07 1992-93 2013-14 1980-89 1990-91 2009-10 (IE 2011-12 2013-14 1980-81 2006-07 2009-10 1998-99 1998-99
120 119 118 116 114 111 301 272 267 265 259 250 235 234 232	Joe Sakic Peter Stastny Joe Sakic Peter Forsberg Mats Sundin Peter Stastny PENALTY MINUT Gord Donnelly Dale Hunter Paul Gillis Dale Hunter Jeff Odgers Chris Simon Steven Finn Paul Gillis Dale Hunter Steven Finn	1983-84	52 52 51 445 441 335 335 335 334 GO 23 21 220 117 116 116 116	Michel Goulet Peter Forsberg Milan Hejduk Mario Marois Joe Sakic Normand Rochefort Dale Hunter Alex Tanguay Michel Goulet Alex Tanguay DALS BY DEFENS Sandis Ozolinsh Jeff Brown Steve Duchesne Rob Blake Rob Blake Sandis Ozolinsh Jeff Brown Jeff Brown	1983-84 2002-03 2002-03 1983-84 2000-01 1983-84 1983-84 2000-01 1981-82 2002-03 2002-03 2002-03 2002-03 2001-02 1999-00	89 85 78 68 63 63 62 59 55 270 241 232 185 180 178 177 176	Marian Stastny Anton Stastny Anton Stastny Paul Stastny Andrei Kovalenko Nathan MacKinnon Dale Hunter Joe Sakic Mats Sundin Matt Duchene SHOTS BY ROOP Gabriel Landeskog Nathan MacKinnon Peter Stastny Paul Stastny Matt Duchene Milan Hejduk Anton Stastny Marian Stastny	1981-82 1980-81 2006-07 1992-93 2013-14 1980-81 1988-89 1990-91 2009-10 (IE 2011-12 2013-14 1980-81 1980-81 1990-91 1998-99 1989-91
120 119 118 116 114 111 301 272 267 265 259 250 235 234 232 228	Joe Sakic Peter Stastny Joe Sakic Peter Forsberg Mats Sundin Peter Stastny PENALTY MINUT BOTH STASTNY PENALTY MINUT GOTH STASTNY PENALTY MINUT GOTH STASTNY PENALTY MINUT FOR AUTOMATIC BOTH STASTNY BOTH STANTY BOTH STASTNY BOTH STASTNY BOTH STASTNY BOTH STASTNY BOTH STANTY BOTH STASTNY BOTH STANTY BOTH S	1983-84 1995-96 1983-84 2000-01 1995-96 1992-93 1987-88 1987-88 1981-82 1986-87 1986-87 1986-86 1998-90 1988-89 1995-96 1988-89 1989-90 1983-84 1990-91	52 52 51 45 41 335 335 335 334 GO 23 21 20 117 116 116 116	Michel Goulet Peter Forsberg Milan Hejduk Mario Marois Joe Sakic Normand Rochefort Dale Hunter Alex Tanguay Michel Goulet Alex Tanguay JALS BY DEFENS Sandis Ozolinsh Jeff Brown Steve Duchesne Rob Blake Rob Blake Sandis Ozolinsh Jeff Brown Tyson Barrie	1983-84 2002-03 2002-03 1983-84 1983-84 2000-01 1983-84 2000-01 1981-82 2002-03 EMAN 1996-97 1988-89 1992-93 2002-03 2001-02 1997-08 1997-88 2018-19	89 85 78 68 63 63 62 59 55 270 241 232 185 180 178 177 176 165	Marian Stastny Anton Stastny Anton Stastny Paul Stastny Andrei Kovalenko Nathan MacKinnon Dale Hunter Joe Sakic Mats Sundin Matt Duchene SHOTS BY ROOP Gabriel Landeskog Nathan MacKinnon Peter Stastny Paul Stastny Matt Duchene Milan Hejduk Anton Stastny Marian Stastny Marian Stastny Marian Stastny Marian Stastny Marian Stastny	1981-82 1980-81 2006-07 1992-93 2013-14 1980-81 1980-81 1990-91 2009-10 (IE 2011-12 2013-14 1980-81 1998-99 1980-81 1998-99 1980-81 1981-82 2005-06
120 119 118 116 114 111 301 272 267 265 259 250 235 234 232 228	Joe Sakic Peter Stastny Joe Sakic Peter Forsberg Mats Sundin Peter Forsberg Mats Sundin Peter Stastny PENALTY MINUT Gord Donnelly Dale Hunter Paul Gillis Dale Hunter Jeff Odgers Chris Simon Steven Finn Paul Gillis Dale Hunter Steven Finn SHOTS-ON-GOJ Nathan MacKinnon	1983-84	52 552 551 445 441 335 335 335 335 321 220 23 221 17 16 16 16 114	Michel Goulet Peter Forsberg Milan Hejduk Mario Marois Joe Sakic Normand Rochefort Dale Hunter Alex Tanguay Michel Goulet Alex Tanguay DALS BY DEFENS Sandis Ozolinsh Jeff Brown Steve Duchesne Rob Blake Sandis Ozolinsh Jeff Brown Tyson Barrie Tyson Barrie	1983-84 2002-03 2002-03 1983-84 2000-01 1983-84 2000-01 1981-82 2002-03 EMAN 1996-97 1988-89 1992-93 2002-03 2001-02 1999-00 1987-88 2018-19 2011-18	89 85 78 68 63 63 62 59 55 270 241 232 185 180 178 177 176	Marian Stastny Anton Stastny Anton Stastny Paul Stastny Andrei Kovalenko Nathan MacKinnon Dale Hunter Joe Sakic Mats Sundin Matt Duchene SHOTS BY ROOP Gabriel Landeskog Nathan MacKinnon Peter Stastny Paul Stastny Matt Duchene Milan Hejduk Anton Stastny Marian Stastny	1981-82 1980-81 2006-07 1992-93 2013-14 1980-81 1988-89 1990-91 2009-10 (IE 2011-12 2013-14 1980-81 1980-81 1980-81 1989-91
120 119 118 116 114 111 301 272 267 265 259 250 235 234 232 228	Joe Sakic Peter Stastny Joe Sakic Peter Forsberg Mats Sundin Peter Stastny PENALTY MINUT Gord Donnelly Dale Hunter Paul Gillis Dale Hunter Jeff Odgers Chris Simon Steven Finn Paul Gillis Dale Hunter Steven Finn SHOTS-ON-GO/ Nathan MacKinnon Joe Sakic	1983-84	52 552 551 45 41 335 335 335 335 34 GO 23 21 220 117 116 116 114 114	Michel Goulet Peter Forsberg Milan Hejduk Mario Marois Joe Sakic Normand Rochefort Dale Hunter Alex Tanguay Michel Goulet Alex Tanguay DALS BY DEFENS Sandis Ozolinsh Jeff Brown Steve Duchesne Rob Blake Rob Blake Sandis Ozolinsh Jeff Brown Tyson Barrie John-Michael Liles	1983-84 2002-03 2002-03 1983-84 2000-01 1983-84 1983-84 2000-01 1981-82 2002-03 2002-03 2001-02 1992-03 2001-02 1999-00 1987-88 2018-19 2017-18	89 85 78 68 63 63 62 59 55 270 241 232 185 180 178 177 176 165	Marian Stastny Anton Stastny Anton Stastny Paul Stastny Andrei Kovalenko Nathan MacKinnon Dale Hunter Joe Sakic Mats Sundin Matt Duchene SHOTS BY ROOP Gabriel Landeskog Nathan MacKinnon Peter Stastny Paul Stastny Matt Duchene Milan Hejduk Anton Stastny Marian Stastny	1981-82 1980-81 2006-07 1992-93 2013-14 1980-81 1980-81 1990-91 2009-10 (IE 2011-12 2013-14 1980-81 1998-99 1980-81 1998-99 1980-81 1981-82 2005-06 2006-07
120 119 118 116 114 111 301 272 267 265 259 235 234 232 228	Joe Sakic Peter Stastny Joe Sakic Peter Forsberg Mats Sundin Peter Stastny PENALTY MINUT Gord Donnelly Dale Hunter Paul Gillis Dale Hunter Jeff Odgers Chris Simon Steven Finn Paul Gillis Dale Hunter Steven Finn SHOTS-ON-GO/ Nathan MacKinnon Joe Sakic	1983-84	52 52 551 445 441 335 335 335 335 21 20 17 16 116 116 114 114 114	Michel Goulet Peter Forsberg Milan Hejduk Mario Marois Joe Sakic Normand Rochefort Dale Hunter Alex Tanguay Michel Goulet Alex Tanguay Michel Goulet Sandis Ozolinsh Jeff Brown Steve Duchesne Rob Blake Randis Ozolinsh Jeff Brown Tyson Barrie Tyson Barrie Tyson Barrie John-Michael Liles Rob Blake	1983-84 2002-03 2002-03 1983-84 1983-84 2000-01 1981-82 2002-03 EMAN 1996-97 1988-89 1992-93 2002-03 2001-02 1999-00 1987-88 2018-19 2017-18 2005-06	89 85 78 68 63 63 62 59 55 270 241 232 185 180 178 177 176 165 165	Marian Stastny Anton Stastny Paul Stastny Andrei Kovalenko Nathan MacKinnon Dale Hunter Joe Sakic Mats Sundin Matt Duchene SHOTS BY ROOP Gabriel Landeskog Nathan MacKinnon Peter Stastny Paul Stastny Matt Duchene Milan Hejduk Anton Stastny Marian Stastny Marian Stastny Marek Svatos Wojtek Wolski GW GOALS BY RO	1981-82 1980-81 1980-81 1980-81 1980-81 1980-81 1988-89 1990-91 2009-10 (IE 2011-12 2013-14 1980-81 2006-07 2009-10 1980-99 1980-81 1981-82 2005-06 2006-07 OKIE
120 119 118 116 114 111 301 272 267 265 259 250 235 234 232 228 365 339 332 315	Joe Sakic Peter Stastny Joe Sakic Peter Forsberg Mats Sundin Peter Forsberg Mats Sundin Peter Stastny PENALTY MINUT Gord Donnelly Dale Hunter Paul Gillis Dale Hunter Jeff Odgers Chris Simon Steven Finn Paul Gillis Dale Hunter Steven Finn SHOTS-ON-GOJ Nathan MacKinnon Joe Sakic Claude Lemieux	1983-84	52 552 551 45 41 335 335 335 335 34 GO 23 21 220 117 116 116 114 114	Michel Goulet Peter Forsberg Milan Hejduk Mario Marois Joe Sakic Normand Rochefort Dale Hunter Alex Tanguay Michel Goulet Alex Tanguay DALS BY DEFENS Sandis Ozolinsh Jeff Brown Steve Duchesne Rob Blake Rob Blake Sandis Ozolinsh Jeff Brown Tyson Barrie John-Michael Liles	1983-84 2002-03 2002-03 1983-84 2000-01 1983-84 1983-84 2000-01 1981-82 2002-03 2002-03 2001-02 1992-03 2001-02 1999-00 1987-88 2018-19 2017-18	89 85 78 68 63 63 62 59 55 270 241 232 185 180 178 177 176 165	Marian Stastny Anton Stastny Paul Stastny Andrei Kovalenko Nathan MacKinnon Dale Hunter Joe Sakic Mats Sundin Matt Duchene SHOTS BY ROOD Gabriel Landeskog Nathan MacKinnon Peter Stastny Matt Duchene Milan Hejduk Anton Stastny Marian Stastny Marek Svatos Wojtek Wolski GW GOALS BY RO Marek Svatos	1981-82 1980-81 2006-07 1992-93 2013-14 1980-81 1980-81 1980-81 1980-91 2009-10 (IE 2011-12 2013-14 1980-81 1980-81 1980-81 1980-81 1981-82 2005-06 0KIE
120 119 118 116 114 1111 301 272 267 259 250 235 232 228 365 339 332 235 331 329 292	Joe Sakic Peter Stastny Joe Sakic Peter Forsberg Mats Sundin Peter Stastny PENALTY MINUT Gord Donnelly Dale Hunter Paul Gillis Dale Hunter Jeff Odgers Chris Simon Steven Finn Paul Gillis Dale Hunter Steven Finn SHOTS-ON-GO Nathan MacKinnon Joe Sakic Joe Sakic Claude Lemieux Claude Lemieux	1983-84	52 52 51 45 41 35 35 35 35 34 GO 23 116 116 114 114 114	Michel Goulet Peter Forsberg Milan Hejduk Mario Marois Joe Sakic Normand Rochefort Dale Hunter Alex Tanguay Michel Goulet Alex Tanguay DALS BY DEFENS Sandis Ozolinsh Jeff Brown Steve Duchesne Rob Blake Rob Blake Sandis Ozolinsh Jeff Brown Tyson Barrie Tyson Barrie Tyson Barrie Tyson Barrie Rob Blake Rob Blake John-Michael Liles Rob Blake	1983-84 2002-03 2002-03 2002-03 1983-84 1983-84 1983-84 2000-01 1981-82 2002-03 EMAN 1996-97 1988-89 1992-93 2001-02 1999-00 1987-88 2018-19 2017-18 2005-06 2005-06	89 85 78 68 63 62 59 55 270 241 232 185 180 177 176 165	Marian Stastny Anton Stastny Anton Stastny Paul Stastny Andrei Kovalenko Nathan MacKinnon Dale Hunter Joe Sakic Mats Sundin Matt Duchene SHOTS BY ROOD Gabriel Landeskog Nathan MacKinnon Peter Stastny Matt Duchene Milan Hejduk Anton Stastny Marian Stastny	1981-82 1980-81 2006-07 1992-93 2013-14 1980-81 1980-81 1988-89 1990-91 2009-10 (IE 2011-12 2013-14 1980-81 2006-07 2009-10 1998-99 1980-81 1981-82 2005-06 2006-07
120 119 118 116 114 1111 301 272 265 259 250 235 234 232 228 365 339 332 315 292 292	Joe Sakic Peter Stastny Joe Sakic Peter Forsberg Mats Sundin Peter Stastny PENALTY MINUT Gord Donnelly Dale Hunter Jeff Odgers Chris Simon Steven Finn Paul Gillis Dale Hunter Jeff Odgers Loris Simon Steven Finn Steven Finn SHOTS-ON-GO/ Nathan MacKinnon Joe Sakic Claude Lemieux Claude Lemieux Nathan MacKinnon	1983-84	52 52 51 45 41 335 335 335 334 GO 23 21 20 117 116 116 114 114 114 114 114	Michel Goulet Peter Forsberg Milan Hejduk Mario Marois Joe Sakic Normand Rochefort Dale Hunter Alex Tanguay Michel Goulet Alex Tanguay JOALS BY DEFENS Sandis Ozolinsh Jeff Brown Steve Duchesne Rob Blake Rob Blake Rob Blake Sandis Ozolinsh Jeff Brown Tyson Barrie Tyson Barrie Tyson Barrie Tyson Barrie Tyson Barle Rob Blake John-Michael Liles Rob Blake	1983-84 2002-03 2002-03 1983-84 1983-84 1993-84 2000-01 1981-82 2002-03 EMAN 1996-97 1988-89 1992-93 2001-02 1999-00 1997-88 2018-19 2017-18 2006-07 2005-06 2005-06	89 85 78 68 63 63 62 59 55 270 241 232 185 180 178 177 176 165 165	Marian Stastny Anton Stastny Paul Stastny Andrei Kovalenko Nathan MacKinnon Dale Hunter Joe Sakic Mats Sundin Matt Duchene SHOTS BY ROOP Gabriel Landeskog Nathan MacKinnon Peter Stastny Paul Stastny Matt Duchene Milan Hejduk Anton Stastny Marian Stastny Marian Stastny Marian Stastny Marian Stastny Marek Syatos Wojtek Wolski GW GOALS BY RO Marek Syatos Paul Stastny Nathan MacKinnon	1981-82 1980-81 2006-07 1992-93 2013-14 1980-81 1980-81 1980-81 1980-81 2009-10 (IE 2011-12 2013-14 1980-81 2006-07 2009-10 1981-82 2005-06 2006-07 OKIE 2005-06 2006-07 2005-06 2006-07
120 119 118 116 114 1111 301 272 267 255 259 250 235 232 228 365 339 315 292 284 284	Joe Sakic Peter Stastny Joe Sakic Peter Forsberg Mats Sundin Peter Forsberg Mats Sundin Peter Stastny PENALTY MINUT Gord Donnelly Dale Hunter Paul Gillis Dale Hunter Jeff Odgers Chris Simon Steven Finn Paul Gillis Dale Hunter Steven Finn SHOTS-ON-GO/ Nathan MacKinnon Joe Sakic Joe Sakic Claude Lemieux Claude Lemieux Claude Lemieux Nathan MacKinnon Michel Goulet	1983-84	52 52 552 51 445 41 335 335 335 335 321 20 17 16 16 11 14 14 14 14 14 14 14	Michel Goulet Peter Forsberg Milan Hejduk Mario Marois Joe Sakic Normand Rochefort Daile Hunter Alex Tanguay Michel Goulet Alex Tanguay DALS BY DEFENS Sandis Ozolinsh Jeff Brown Steve Duchesne Rob Blake John-Michael Liles Rob Blake Rob Blake Steve Duchesne	1983-84 2002-03 2002-03 1983-84 2000-01 1983-84 2000-01 1983-84 2000-01 1981-82 2002-03 EMAN 1996-97 1988-89 1992-93 2001-02 1999-00 1987-88 2018-19 2017-18 2006-07 2005-06 EMAN 1992-93	89 85 78 68 63 62 59 55 270 241 232 185 180 177 176 165 165	Marian Stastny Anton Stastny Paul Stastny Andrei Kovalenko Nathan MacKinnon Dale Hunter Joe Sakic Mats Sundin Matt Duchene SHOTS BY ROOP Gabriel Landeskog Nathan MacKinnon Peter Stastny Matt Duchene Milan Hejduk Anton Stastny Marian Stastny Marek Svatos Wojtek Wolski GW GOALS BY RO Marek Svatos Paul Stastny Marian Stastny Marian Stastny Marek Svatos Paul Stastny Marek Svatos Paul Stastny Marek Svatos Paul Stastny Marek Svatos	1981-82 1980-81 2006-07 1992-93 2013-14 1980-81 1980-81 1980-81 1980-81 2009-10 (IE 2011-12 2013-14 1980-81 2006-07 2009-10 1980-81 1980-81 1980-81 1980-81 2005-06 2006-07 2013-14 2011-12
120 119 118 116 114 1111 301 272 267 265 259 235 234 228 365 339 332 228 365 339 322 228 228 228 228 228 228 228 228 228	Joe Sakic Peter Stastny Joe Sakic Peter Forsberg Mats Sundin Peter Stastny PENALTY MINUT Gord Donnelly Dale Hunter Paul Gillis Dale Hunter Jeff Odgers Chris Simon Steven Finn Paul Gillis Dale Hunter Jeff Odgers Chris Simon Steven Finn Paul Gillis Dale Hunter Jeff Odgers Chris Simon Steven Finn Paul Gillis Dale Hunter Jeff Odgers Chris Simon Joe Sakic Joe Sakic Claude Lemieux Nathan MacKinnon Michel Goulet Michel Goulet Michel Goulet Joe Sakic	1983-84	52 52 552 51 445 441 335 335 335 335 321 20 17 16 16 11 14 14 14 14 14 14 14 14 14 14 14 16 16 16 16 16 16 16 16 16 16 16 16 16	Michel Goulet Peter Forsberg Milan Hejduk Mario Marois Joe Sakic Normand Rochefort Dale Hunter Alex Tanguay Michel Goulet Alex Tanguay Michel Goulet Alex Tanguay DALS BY DEFENS Sandis Ozolinsh Jeff Brown Steve Duchesne Rob Blake Rob Blake Sandis Ozolinsh Jeff Brown Tyson Barrie John-Michael Liles Rob Blake Sandis Ozolinsh Jeff Brown Tyson Barrie John-Michael Liles SISTS BY DEFENS SISTS BY DEFENS SISTS BY DEFENS SISTS BY DEFENS Steve Duchesne Ray Bourque	1983-84 2002-03 2002-03 2002-03 1983-84 2000-01 1983-84 2000-01 1981-82 2002-03 2002-03 2001-02 1999-00 1997-88 2018-19 2017-18 2006-07 2005-06 2005-06 2005-06 2005-06 2005-06 2005-06	89 85 78 68 63 63 62 59 55 55 270 241 232 185 65 165 165 5 5 5 5 5	Marian Stastny Anton Stastny Anton Stastny Paul Stastny Andrei Kovalenko Nathan MacKinnon Dale Hunter Joe Sakic Mats Sundin Matt Duchene SHOTS BY ROOD Gabriel Landeskog Nathan MacKinnon Peter Stastny Matt Duchene Milan Hejduk Anton Stastny Marian Hejduk	1981-82 1980-81 2006-07 1992-93 2013-14 1980-81 1980-81 1980-81 1988-89 1990-91 2009-10 1980-81 1980-81 2006-07 2009-10 1988-99 1980-81 1981-82 2005-06 2006-07 OKIE
120 119 118 116 114 111 272 267 265 259 250 235 234 232 228 365 339 332 315 292 2284 284 279 276	Joe Sakic Peter Stastny Joe Sakic Peter Stastny Joe Sakic Peter Forsberg Mats Sundin Peter Stastny PENALTY MINUT Gord Donnelly Dale Hunter Paul Gillis Dale Hunter Jeff Odgers Chris Simon Steven Finn Paul Gillis Dale Hunter Steven Finn SHOTS-ON-GO/ Nathan MacKinnon Joe Sakic Claude Lemieux Nathan MacKinnon Michel Goulet Joe Sakic Joe	1983-84 1995-96 1983-84 2000-01 1995-96 1987-88 1987-88 1981-82 1986-87 1985-86 1998-99 1989-90 1988-89 1989-90 1983-84 1990-91 AL 2018-19 1995-96 1998-99 2017-18 1997-98 1998-99 2017-18 1997-98	52 52 51 45 41 35 33 33 33 4 GO 23 21 17 16 16 11 14 14 14 14 14 14 14 14 14 14 14 16 16 16 16 17 18 18 18 18 18 18 18 18 18 18 18 18 18	Michel Goulet Peter Forsberg Milan Hejduk Mario Marois Joe Sakic Normand Rochefort Dale Hunter Alex Tanguay Michel Goulet Alex Tanguay JALS BY DEFENS Sandis Ozolinsh Jeff Brown Steve Duchesne Rob Blake Rob Blake Rob Blake Sandis Ozolinsh Jeff Brown Tyson Barrie Tyson Barrie Tyson Barrie Tyson Barrie Sohn-Michael Liles Rob Blake John-Michael Liles SISTS BY DEFENS Steve Duchesne Ray Bourque Jeff Brown	1983-84 2002-03 2002-03 2002-03 1983-84 2000-01 1983-84 2000-01 1981-82 2002-03 EMAN 1996-97 1988-89 1992-93 2001-02 1999-00 1987-88 2018-19 2017-18 2005-06 2005-06 2005-06 2005-06 2005-06 2005-06 2005-06 2005-06	89 85 78 68 63 62 59 9 55 185 165 5 5 5 4	Marian Stastny Anton Stastny Paul Stastny Andrei Kovalenko Nathan MacKinnon Dale Hunter Joe Sakic Mats Sundin Matt Duchene SHOTS BY ROOM Gabriel Landeskog Nathan MacKinnon Peter Stastny Matt Duchene Milan Hejduk Anton Stastny Marian Stastny Narian Stastny Narian Stastny Narian Stastny Narian Stastny Narian Stastny Narian Stastny Nathan MacKinnon Gabriel Landeskog Milan Hejduk Andrei Kovalenko	1981-82 1980-81 1980-81 1980-81 1980-81 1980-81 1980-81 1980-81 1980-81 2009-10 (IE 2011-12 2013-14 1980-81 2006-07 2009-10 1981-82 2005-06 2006-07 OKIE 2005-06 2006-07 OKIE 2005-06 2006-07 1981-82 2005-06 2006-07
120 119 118 116 114 1111 301 272 267 265 259 235 234 228 365 339 332 228 365 339 322 228 228 228 228 228 228 228 228 228	Joe Sakic Peter Stastny Joe Sakic Peter Forsberg Mats Sundin Peter Stastny PENALTY MINUT Gord Donnelly Dale Hunter Paul Gillis Dale Hunter Jeff Odgers Chris Simon Steven Finn Paul Gillis Dale Hunter Jeff Odgers Chris Simon Steven Finn Paul Gillis Dale Hunter Jeff Odgers Chris Simon Steven Finn Paul Gillis Dale Hunter Jeff Odgers Chris Simon Joe Sakic Joe Sakic Claude Lemieux Nathan MacKinnon Michel Goulet Michel Goulet Michel Goulet Joe Sakic	1983-84 1995-96 1993-96 1992-93 1987-88 1987-88 1981-82 1986-87 1985-86 1998-90 1995-96 1998-99 1995-96 2017-18 1997-88 1993-94 1993-94 1993-94 1993-94 1993-94	52 52 51 45 41 35 33 33 4 G (23 17 16 16 11 14 14 14 14 14 14 14 14 14 14 14 14	Michel Goulet Peter Forsberg Milan Hejduk Mario Marois Joe Sakic Normand Rochefort Dale Hunter Alex Tanguay Michel Goulet Alex Tanguay Michel Goulet Alex Tanguay DALS BY DEFENS Sandis Ozolinsh Jeff Brown Steve Duchesne Rob Blake Rob Blake Rob Blake Rob Blake Sandis Ozolinsh Jeff Brown Tyson Barrie John-Michael Liles Rob Blake Steve Duchesne Rob Blake Steve Duchesne Rob Blake John-Michael Liles SISTS BY DEFENS Steve Duchesne Ray Bourque Jeff Brown Tyson Barrie	1983-84 2002-03 2002-03 1983-84 2000-01 1983-84 2000-01 1983-84 2000-03 1981-82 2002-03 2001-02 1998-83 2002-03 2001-02 1999-00 1987-88 2018-19 2017-18 2006-07 2005-06 2005-06 2005-06 2005-06 3EMAN	89 85 78 68 63 63 62 59 95 5 180 176 165 165 5 5 4 4	Marian Stastny Anton Stastny Anton Stastny Paul Stastny Andrei Kovalenko Nathan MacKinnon Dale Hunter Joe Sakic Mats Sundin Matt Duchene SHOTS BY ROOD Gabriel Landeskog Nathan MacKinnon Peter Stastny Matt Duchene Milan Hejduk Anton Stastny Marian Stastny Marian Stastny Marek Svatos Wojtek Wolski GW GOALS BY RO Marek Svatos Paul Stastny Marian Stastny Marian Stastny Marian Stastny Marian Stastny Marek Svatos Polit Stastny Nathan MacKinnon Gabriel Landeskog Milan Hejduk Andrei Kovalenko Andrei Kovalenko Anton Stastny	1981-82 1980-81 2006-07 1992-93 2013-14 1980-81 1980-81 1980-81 1980-81 2009-10 (IE 2011-12 2013-14 1980-81 2006-07 2009-10 1980-81 1980-81 1980-81 2005-06 2006-07 2013-14 1980-81 1980-81 1980-81 1980-81 1980-81 1980-81 1989-93 1992-93
120 119 118 116 114 111 272 267 265 259 250 235 234 232 228 365 339 332 315 292 2284 284 279 276	Joe Sakic Peter Stastny Joe Sakic Peter Stastny Joe Sakic Peter Forsberg Mats Sundin Peter Stastny PENALTY MINUT Gord Donnelly Dale Hunter Paul Gillis Dale Hunter Jeff Odgers Chris Simon Steven Finn Paul Gillis Dale Hunter Steven Finn SHOTS-ON-GO/ Nathan MacKinnon Joe Sakic Claude Lemieux Nathan MacKinnon Michel Goulet Joe Sakic Joe	1983-84 1995-96 1993-98 1987-88 1987-88 1987-88 1987-88 1988-87 1985-86 1998-99 1998-99 1998-99 1998-99 1998-99 1998-99 1998-99 1998-99 1998-99 1998-99 1998-99 1998-99 1998-99 1998-99 1998-99 1998-99 1998-99 1998-99 1998-99 1998-98 1998-98 1998-98 1998-88	52 52 51 45 41 33 33 33 4 GO 23 22 17 16 16 11 14 14 14 14 14 14 14 14 14 14 14 14	Michel Goulet Peter Forsberg Milan Hejduk Mario Marois Joe Sakic Normand Rochefort Dale Hunter Alex Tanguay Michel Goulet Alex Tanguay Michel Goulet Alex Tanguay DALS BY DEFENS Sandis Ozolinsh Jeff Brown Steve Duchesne Rob Blake Rob Blake Rob Blake Sandis Ozolinsh Jeff Brown Tyson Barrie John-Michael Liles Rob Blake Rob Bla	1983-84 2002-03 2002-03 2002-03 1983-84 2000-01 1983-84 2000-01 1981-82 2002-03 2002-03 2001-02 1999-00 1996-97 2005-06 2005-0	89 85 78 68 63 63 62 59 55 55 84 4 4 4 4	Marian Stastny Anton Stastny Anton Stastny Paul Stastny Andrei Kovalenko Nathan MacKinnon Dale Hunter Joe Sakic Mats Sundin Matt Duchene SHOTS BY ROOD Gabriel Landeskog Nathan MacKinnon Peter Stastny Matt Duchene Milan Hejduk Anton Stastny Marek Svatos Wojtek Wolski GW GOALS BY RO Marek Svatos Paul Stastny Marek Svatos Wojtek Wolski GW GOALS BY RO Marek Svatos Paul Stastny Nathan MacKinnon Gabriel Landeskog Millan Hejduk Andrei Kovalenko Anton Stastny Nathan MacKinnon Gabriel Landeskog Millan Hejduk Andrei Kovalenko Anton Stastny	1981-82 1980-81 1980-81 1980-81 1980-81 1980-81 1980-81 1980-81 1980-81 2009-10 (IE 2011-12 2013-14 1980-81 2006-07 2009-10 1981-82 2005-06 2006-07 OKIE 2005-06 2006-07 OKIE 2005-06 2006-07 1981-82 2005-06 2006-07
120 119 118 116 114 111 272 267 265 259 250 235 234 232 228 365 339 332 315 292 2284 284 279 276	Joe Sakic Peter Stastny Joe Sakic Peter Stastny Joe Sakic Peter Forsberg Mats Sundin Peter Stastny PENALTY MINUT Gord Donnelly Dale Hunter Paul Gillis Dale Hunter Jeff Odgers Chris Simon Steven Finn Paul Gillis Dale Hunter Steven Finn SHOTS-ON-GO/ Nathan MacKinnon Joe Sakic Claude Lemieux Nathan MacKinnon Michel Goulet Joe Sakic Joe	1983-84 1995-96 1986-87 1987-88 1987-88 1987-88 1987-88 1988-89 1995-96 1988-89 1995-96 1988-89 1995-96 1988-89 1985-96 1985-86	52 52 51 45 41 33 33 33 33 33 33 33 33 33 33 33 33 34 43 41 41 41 41 41 41 41 41 41 41 41 41 41	Michel Goulet Peter Forsberg Milan Hejduk Mario Marois Joe Sakic Normand Rochefort Dale Hunter Alex Tanguay Michel Goulet Alex Tanguay JOLIS BY DEFENS Sandis Ozolinsh Jeff Brown Steve Duchesne Rob Blake Rob Blake Rob Blake Sandis Ozolinsh Jeff Brown Tyson Barrie Tyson Barrie Tyson Barrie John-Michael Liles SISTS BY DEFENS SISTS BY DEFENS Steve Duchesne Ray Bourque Jeff Brown Tyson Barrie John-Michael Liles SISTS BY DEFENS Steve Duchesne Ray Bourque Jeff Brown Tyson Barrie John Barrie Sandis Ozolinsh Tyson Barrie	1983-84 2002-03 2002-03 1983-84 2000-01 1983-84 2000-01 1981-82 2002-03 EMAN 1996-97 1988-89 1992-93 2001-02 1999-00 1987-88 2018-19 2017-18 2005-06 2005-06 2005-06 2005-06 2005-06 2005-06 2005-06 2005-06 2005-06 2005-06	89 85 78 68 63 63 62 59 95 5 180 176 165 165 5 5 4 4	Marian Stastny Anton Stastny Anton Stastny Paul Stastny Andrei Kovalenko Nathan MacKinnon Dale Hunter Joe Sakic Mats Sundin Matt Duchene SHOTS BY ROOD Gabriel Landeskog Nathan MacKinnon Peter Stastny Matt Duchene Milan Hejduk Anton Stastny Marian Stastny Marian Stastny Marek Svatos Wojtek Wolski GW GOALS BY RO Marek Svatos Paul Stastny Marian Stastny Marian Stastny Marian Stastny Marian Stastny Marek Svatos Polit Stastny Nathan MacKinnon Gabriel Landeskog Milan Hejduk Andrei Kovalenko Andrei Kovalenko Anton Stastny	1981-82 1980-81 2006-07 1992-93 2013-14 1980-81 1980-81 1980-81 1980-81 2009-10 (IE 2011-12 2013-14 1980-81 2006-07 2009-10 1980-81 1980-81 1980-81 2005-06 2006-07 2013-14 1980-81 1980-81 1980-81 1980-81 1980-81 1980-81 1989-93 1992-93
120 119 118 116 114 111 272 267 265 259 250 235 234 232 228 365 339 332 315 292 2284 284 279 276	Joe Sakic Peter Stastny Joe Sakic Peter Stastny Joe Sakic Peter Forsberg Mats Sundin Peter Stastny PENALTY MINUT Gord Donnelly Dale Hunter Paul Gillis Dale Hunter Jeff Odgers Chris Simon Steven Finn Paul Gillis Dale Hunter Steven Finn SHOTS-ON-GO/ Nathan MacKinnon Joe Sakic Claude Lemieux Nathan MacKinnon Michel Goulet Joe Sakic Joe	1983-84 1995-96 1998-99 1998-96 1998-99 1998-96 1998-99 1998-96 1998-99 1998-96 1998-99 1998-96 1998-99 1998-96 1998-99 1998-96 1998-99 1998-96 1998-99 1998-96 1998-99 1998-96 1998-99 1998-96 1998-99 1998-96 1998-99 1998-96 1998-99 1998-96	52 52 51 45 41 33 33 33 33 33 33 33 33 33 33 33 33 34 41 41 41 41 41 41 44 44 44 44 44 44 44	Michel Goulet Peter Forsberg Milan Hejduk Mario Marois Joe Sakic Normand Rochefort Dale Hunter Alex Tanguay Michel Goulet Alex Tanguay Michel Goulet Alex Tanguay DALS BY DEFENS Sandis Ozolinsh Jeff Brown Steve Duchesne Rob Blake Sandis Ozolinsh Jeff Brown Tyson Barrie John-Michael Liles Rob Blake Sandis Ozolinsh Jeff Brown Tyson Barrie John-Michael Liles Rob Blake SISTS BY DEFENS Steve Duchesne Ray Bourque Jeff Brown Tyson Barrie John Barrie Sandis Ozolinsh Tyson Barrie Sandis Ozolinsh Tyson Barrie Sandis Ozolinsh	1983-84 2002-03 2002-03 1983-84 2000-01 1983-84 2000-01 1983-84 2000-03 1981-82 2002-03 2001-02 1982-93 2002-03 2011-02 1999-00 1987-88 2018-19 2017-18 2005-06 2005-06 2005-06 3EMAN	89 85 78 68 63 63 62 59 55 55 84 4 4 4 4	Marian Stastny Anton Stastny Anton Stastny Paul Stastny Andrei Kovalenko Nathan MacKinnon Dale Hunter Joe Sakic Mats Sundin Matt Duchene SHOTS BY ROOD Gabriel Landeskog Nathan MacKinnon Peter Stastny Matt Duchene Milan Hejduk Anton Stastny Marek Svatos Wojtek Wolski GW GOALS BY RO Marek Svatos Paul Stastny Marek Svatos Wojtek Wolski GW GOALS BY RO Marek Svatos Paul Stastny Nathan MacKinnon Gabriel Landeskog Millan Hejduk Andrei Kovalenko Anton Stastny Nathan MacKinnon Gabriel Landeskog Millan Hejduk Andrei Kovalenko Anton Stastny	1981-82 1980-81 2006-07 1992-93 2013-14 1980-81 1980-81 1980-81 1980-81 2009-10 (IE 2011-12 2013-14 1980-81 2006-07 2009-10 1980-81 1980-81 1980-81 2005-06 2006-07 2013-14 1980-81 1980-81 1980-81 1980-81 1980-81 1980-81 1989-93 1992-93
120 119 118 116 114 111 272 267 265 259 250 235 234 232 228 365 339 332 315 292 2284 284 279 276	Joe Sakic Peter Stastny Joe Sakic Peter Stastny Joe Sakic Peter Forsberg Mats Sundin Peter Stastny PENALTY MINUT Gord Donnelly Dale Hunter Paul Gillis Dale Hunter Jeff Odgers Chris Simon Steven Finn Paul Gillis Dale Hunter Steven Finn SHOTS-ON-GO/ Nathan MacKinnon Joe Sakic Claude Lemieux Nathan MacKinnon Michel Goulet Joe Sakic Joe	1983-84 1995-96 1998-98 1987-88 1987-88 1987-88 1988-87 1985-86 1998-99 1998-98 1998-98 1998-88 1998-88 1998-88	52 52 51 52 51 51 51 52 52 51 51 52 52 52 51 51 51 51 51 51 51 51 51 51 51 51 51	Michel Goulet Peter Forsberg Milan Hejduk Mario Marois Joe Sakic Normand Rochefort Dale Hunter Alex Tanguay Michel Goulet Alex Tanguay Michel Goulet Alex Tanguay DALS BY DEFENS Sandis Ozolinsh Jeff Brown Steve Duchesne Rob Blake Rob Blake Rob Blake Rob Blake Sandis Ozolinsh Jeff Brown Tyson Barrie John-Michael Liles Rob Blake John-Michael Liles Rob Barrie John-Michael Liles	1983-84 2002-03 2002-03 2002-03 1983-84 2000-01 1983-84 2000-01 1983-84 2000-01 1981-82 2002-03 2002-03 2001-02 1999-00 1998-89 2018-19 2007-08 2006-07 2005-06 2005-06 2005-06 2005-07 2005-0	89 85 78 68 63 63 62 59 55 55 84 4 4 4 4	Marian Stastny Anton Stastny Anton Stastny Paul Stastny Andrei Kovalenko Nathan MacKinnon Dale Hunter Joe Sakic Mats Sundin Matt Duchene SHOTS BY ROOD Gabriel Landeskog Nathan MacKinnon Peter Stastny Matt Duchene Milan Hejduk Anton Stastny Marek Svatos Wojtek Wolski GW GOALS BY RO Marek Svatos Paul Stastny Marek Svatos Wojtek Wolski GW GOALS BY RO Marek Svatos Paul Stastny Nathan MacKinnon Gabriel Landeskog Millan Hejduk Andrei Kovalenko Anton Stastny Nathan MacKinnon Gabriel Landeskog Millan Hejduk Andrei Kovalenko Anton Stastny	1981-82 1980-81 2006-07 1992-93 2013-14 1980-81 1980-81 1980-81 1980-81 2009-10 (IE 2011-12 2013-14 1980-81 2006-07 2009-10 1980-81 1980-81 1980-81 2005-06 2006-07 2013-14 1980-81 1980-81 1980-81 1980-81 1980-81 1980-81 1989-93 1992-93
120 119 118 116 114 111 272 267 265 259 250 235 234 232 228 365 339 332 315 292 2284 284 279 276	Joe Sakic Peter Stastny Joe Sakic Peter Stastny Joe Sakic Peter Forsberg Mats Sundin Peter Stastny PENALTY MINUT Gord Donnelly Dale Hunter Paul Gillis Dale Hunter Jeff Odgers Chris Simon Steven Finn Paul Gillis Dale Hunter Steven Finn SHOTS-ON-GO/ Nathan MacKinnon Joe Sakic Claude Lemieux Nathan MacKinnon Michel Goulet Joe Sakic Joe	1983-84 1995-96 1998-98 1987-88 1987-88 1987-88 1988-87 1985-86 1998-99 1998-98 1998-98 1998-88 1998-88 1998-88	52 52 51 45 41 33 33 33 33 33 33 33 33 33 33 33 33 34 41 41 41 41 41 41 44 44 44 44 44 44 44	Michel Goulet Peter Forsberg Milan Hejduk Mario Marois Joe Sakic Normand Rochefort Dale Hunter Alex Tanguay Michel Goulet Alex Tanguay Michel Goulet Alex Tanguay DALS BY DEFENS Sandis Ozolinsh Jeff Brown Steve Duchesne Rob Blake Sandis Ozolinsh Jeff Brown Tyson Barrie John-Michael Liles Rob Blake Sandis Ozolinsh Jeff Brown Tyson Barrie John-Michael Liles Rob Blake SISTS BY DEFENS Steve Duchesne Ray Bourque Jeff Brown Tyson Barrie John Barrie Sandis Ozolinsh Tyson Barrie Sandis Ozolinsh Tyson Barrie Sandis Ozolinsh	1983-84 2002-03 2002-03 1983-84 2000-01 1983-84 2000-01 1983-84 2000-03 1981-82 2002-03 2001-02 1992-93 2001-02 1998-88 2018-19 2017-18 2005-06 2005-06 2005-06 2005-06 3EMAN	89 85 78 68 63 63 62 59 55 55 84 4 4 4 4	Marian Stastny Anton Stastny Anton Stastny Paul Stastny Andrei Kovalenko Nathan MacKinnon Dale Hunter Joe Sakic Mats Sundin Matt Duchene SHOTS BY ROOD Gabriel Landeskog Nathan MacKinnon Peter Stastny Matt Duchene Milan Hejduk Anton Stastny Marek Svatos Wojtek Wolski GW GOALS BY RO Marek Svatos Paul Stastny Marek Svatos Wojtek Wolski GW GOALS BY RO Marek Svatos Paul Stastny Nathan MacKinnon Gabriel Landeskog Millan Hejduk Andrei Kovalenko Anton Stastny Nathan MacKinnon Gabriel Landeskog Millan Hejduk Andrei Kovalenko Anton Stastny	1981-82 1980-81 2006-07 1992-93 2013-14 1980-81 1980-81 1980-81 1980-81 2009-10 (IE 2011-12 2013-14 1980-81 2006-07 2009-10 1980-81 1980-81 1980-81 2005-06 2006-07 2013-14 1980-81 1980-81 1980-81 1980-81 1980-81 1980-81 1989-93 1992-93

SINGLE SEASON / YEAR-BY-YEAR LEADERS

	APPEARANCE	s
71 65 63 63 63 63 62 62 62 62 61	Craig Anderson Patrick Roy Semyon Varlamov Patrick Roy Patrick Roy Patrick Roy David Aebischer Patrick Roy Patrick Roy Patrick Roy Patrick Roy Patrick Roy Patrick Roy	2009-10 1997-98 2013-14 2002-03 2001-02 1999-00 2003-04 2000-01 1996-97 1998-99
	WINS	
41 40 38 38 35 32 32 32 32 32	Semyon Varlamov Patrick Roy Craig Anderson Patrick Roy Patrick Roy David Aebischer Patrick Roy Patrick Roy (2) Players Tied	2013-14 2000-01 2009-10 1996-97 2002-03 2003-04 2001-02 1999-00 1998-99

	SHUTOUTS	
9	Patrick Roy	2001-02
7	Craig Anderson	2009-10
7	Patrick Roy	1996-97
5	Semyon Varlamov	2014-15
5	Patrick Roy	2002-03
5	Patrick Roy	1998-99
4	Semyon Varlamov	2011-12
4	David Aebischer	2003-04
4	Patrick Roy	2000-01
4	Patrick Roy	1997-98
4	Clint Malarchuk	1985-86
G0	ALS-AGAINST AV	ERAGE
	QUALIFIERS (OR 25 0	iP)
1.94	Patrick Roy	2001-02
2.09	David Aebischer	2003-04
2.18	Patrick Roy	2002-03
2.21	Patrick Roy	2000-01
2.24	David Aebischer	2000-01
2.27	J.S. Giguere	2011-12

J.S. Giguere Patrick Roy

Patrick Roy

Patrick Roy

Jocelyn Thibault

2.28

2.29

2.32

2.34

1999-00

1998-99

1996-97

1994-95

	SAVE PERCENTA	AGE			
QUALIFIERS (OR 25 GP)					
.927 .925 .924 .923 .921 .920 .920 .919 .917 .917	Semyon Varlamov Patrick Roy David Aebischer Patrick Roy Semyon Varlamov Semyon Varlamov Patrick Roy J.S. Giguere Jocelyn Thibault Patrick Roy Philipp Grubauer Craio Anderson	2013-14 2001-02 2003-04 1996-97 2014-15 2017-18 2002-03 2011-12 1994-95 1998-99 2018-19 2009-10			
	MINUTES				
4235 3835 3773 3769 3704 3703 3698 3648 3640 3585	Craig Anderson Patrick Roy Patrick Roy Patrick Roy Patrick Roy David Aebischer Patrick Roy Patrick Roy Semyon Varlamov Patrick Roy	2009-10 1997-98 2001-02 2002-03 1999-00 2003-04 1996-97 1998-99 2013-14 2000-01			

YEAR-BY-YEAR LEADERS

YEAR	GOALS		ASSISTS		POINTS		PIM		PP GOALS	
1979-80	R. Cloutier	42	R. Cloutier	46	R. Cloutier	88	P. Baxter	145	R. Cloutier	13
1980-81	J. Richard	52	Pe. Stastny	70	Pe. Stastny	109	D. Hunter	226	J. Richard	16
1981-82	Pe. Stastny	46	Pe. Stastny	93	Pe. Stastny	139	D. Hunter	272	Pe. Stastny	16
1982-83	M. Goulet	57	Pe. Stastny	77	Pe. Stastny	124	D. Hunter	206	M. Stastny	13
1983-84	M. Goulet	56	Pe. Stastny	73	M. Goulet	122	D. Hunter	232	Goulet/Pe.Stastny	11
1984-85	M. Goulet	55	Pe. Stastny	68	Pe. Stastny	100	D. Hunter	209	M. Goulet	17
1985-86	M. Goulet	53	Pe. Stastny	81	Pe. Stastny	122	D. Hunter	265	M. Goulet	28
1986-87	M. Goulet	49	Pe. Stastny	52	M. Goulet	96	B. McRae	149	M. Goulet	17
1987-88	M. Goulet	48	Pe. Stastny	65	Pe. Stastny	111	G. Donnelly	301	M. Goulet	29
1988-89	W. Poddubny	38	Pe. Stastny	50	Pe. Stastny	85	S. Finn	235	W. Poddubny	14
1989-90	J. Sakic	39	J. Sakic	63	J. Sakic	102	P. Gillis	234	Pe. Stastny	10
1990-91	J. Sakic	48	J. Sakic	61	J. Sakic	109	S. Finn	228	J. Sakic	12
1991-92	O. Nolan	42	J. Sakic	65	J. Sakic	94	S. Finn	194	O. Nolan	17
1992-93	J. Sakic	48	M. Sundin	67	M. Sundin	114	O. Nolan	185	J. Sakic	20
1993-94	M. Sundin	32	J. Sakic	64	J. Sakic	92	S. Finn	159	M. Ricci	13
1994-95	O. Nolan	30	J. Sakic	43	J. Sakic	62	C. Simon	106	O. Nolan	13
1995-96	J. Sakic	51	P. Forsberg	86	J. Sakic	120	C. Simon	250	V. Kamensky	18
1996-97	A. Deadmarsh	33	P. Forsberg	58	P. Forsberg	86	B. Severyn	193	Ozolinsh/Jones	13
1997-98	J. Sakic	27	P. Forsberg	66	P. Forsberg	91	J. Odgers	213	J. Sakic	12
1998-99	J. Sakic	41	P. Forsberg	67	P. Forsberg	97	J. Odgers	259	J. Sakic	12
1999-00	M. Hejduk	36	J. Sakic	53	J. Sakic	81	J. Odgers	162	M. Hejduk	13
2000-01	J. Sakic	54	J. Sakic	64	J. Sakic	118	S. Parker	155	J. Sakic	19
2001-02	J. Sakic	26	J. Sakic	53	J. Sakic	79	S. Parker	154	R. Blake	10
2002-03	M. Hejduk	50	P. Forsberg	77	P. Forsberg	106	A. Foote	88	M. Hejduk	18
2003-04	M. Hejduk	35	Sakic/Tanguay	54	J. Sakic	87	P. Worrell	179	M. Hejduk	16
2004-05										
2005-06	Sakic/Svatos	32	J. Sakic	55	J. Sakic	87	I. Laperriere	116	M. Hejduk	14
2006-07	J. Sakic	36	J. Sakic	64	J. Sakic	100	I. Laperriere	133	J. Sakic	16
2007-08	M. Hejduk	29	Pa. Stastny	47	Pa. Stastny	71	I. Laperriere	140	M. Hejduk	8
2008-09	M. Hejduk	27	R. Smyth	33	Hejduk/Smyth		I. Laperriere	163	Hejduk/Smyth	10
2009-10	C. Stewart	28	Pa. Stastny	59	Pa. Stastny	79	C. McLeod	138	M. Duchene	10
2010-11	Duchene/Jones		Duchene/Liles	40	M. Duchene	67	C. McLeod	189	M. Hejduk	10
2011-12	G. Landeskog	22	R. O'Reilly	37	R. O'Reilly	55	C. McLeod	164	Pa. Stastny	7
2012-13	P. Parenteau	18	M. Duchene	26	Duchene/Parente		C. McLeod	83	P. Parenteau	6
2013-14	R. O'Reilly	28	M. Duchene	47	M. Duchene	70	C. McLeod	122	R. O'Reilly	9
2014-15	J. Iginla	29	T. Barrie	41	Iginla/Landesko		C. McLeod	191	Iginla/Landeskog	
2015-16	M. Duchene	30	C. Soderberg	39	M. Duchene	59	C. McLeod	138	J. Iginla	13
2016-17	M. Rantanen	20	N. MacKinnon	37	N. MacKinnon		N. Zadorov	73	G. Landeskog	5
2017-18	N. MacKinnon	39	N. MacKinnon	58	N. MacKinnon		N. Zadorov	103	MacKinnon/Rantaner	
2018-19	N. MacKinnon	41	N. MacKinnon	58	N. MacKinnon	99	I. Cole	115	M. Rantanen	16

YEAR-BY-YEAR LEADERS

YEAR-BY-YEAR LEADERS

YEAR	SH GOALS		GW GOALS		PLUS/MINUS		SHOTS		TOI/GAME	
1979-80	(4) Players Tied	1	M. Tardif	4	R. Ftorek +	+6	R. Cloutier	254		
1980-81	(3) Players Tied	2	J. Richard	6	M. Marois +1	11	M. Goulet	265		
1981-82	M. Goulet	6	R. Cloutier	5	M. Goulet +3	35	M. Goulet	251		
1982-83	M. Goulet	4	A. Stastny	7	M. Goulet +3	30	M. Goulet	256		
1983-84	W. Paiement	3	M. Goulet 1	6	M. Goulet +6		M. Goulet	239		
1984-85	Hunter/McKegney	3	Pe. Stastny	9	B. Bell +3		M. Goulet	257		
1985-86	Anderson/Cote	3		8	D. Shaw +1		M. Goulet	244		
1986-87	(3) Players Tied	2		6	J. Brown +1		M. Goulet	276		
1987-88	Eagles/Jackson	2		4		+8	M. Goulet	284		
1988-89	M. Hough	3		5		+2	J. Brown	276		
1989-90	C. Loiselle	3		3		+2	J. Sakic	234		
1990-91	J. Sakic	3		7		+6	J. Sakic	245		
1991-92	J. Sakic	3		4		+8	M. Sundin	231		
1992-93	S. Young	6	M. Ricci 1		C. Leschyshyn +2		J. Sakic	264		
1993-94	M. Ricci	3		9	C. Wolanin +1		J. Sakic	279		
1994-95	S. Young	3		8	C. Leschyshyn +2		S. Young	167		
1995-96	J. Sakic	6	C. Lemieux 1		C. Leschyshyn +3		J. Sakic	339		
1996-97	P. Forsberg	4		7	P. Forsberg +3		J. Sakic	261		
1997-98	P. Forsberg	3		7	U. Krupp +2		C. Lemieux	261		
1998-99 1999-00	J. Sakic	5 1		8	P. Forsberg +2 J. Sakic +3		C. Lemieux J. Sakic	292 242	A. Foote	25:52
2000-01	(3) Players Tied J. Sakic	3	M. Hejduk J. Sakic 1		J. Sakic +3		J. Sakic	332	R. Bourgue	26:06
2000-01	(6) Players Tied	ა 1		6	G. deVries +1		J. Sakic	260	R. Blake	27:35
2001-02	R. Blake	2		7	Forsberg/Hejduk +5		R. Blake	269	R. Blake	26:21
2002-03	D. Hinote	2		6	A. Tanguay +3		J. Sakic	253	R. Blake	24:23
2003-04	D. Tilliote	2	ivi. Hejuuk	U	A. ranguay To	30	J. Jakic	200	11. Diane	24.20
2004-03	(3) Players Tied	2		9	M. Heiduk +1	13	R. Blake	264	R. Blake	24:22
2006-07	B. Richardson	3		6	K. Klee +1		J. Sakic	258	B. Clark	23:40
2007-08	Finger/Heiduk	1		6	Pa. Stastny +2		M. Heiduk	205	B. Clark	23:09
2008-09	(4) Players Tied	i		3		+2	R. Smyth	257	S. Hannan	22:22
2009-10	Jones/O'Reilly	2		5	W. Wolski +1		C. Stewart	221	K. Quincey	23:36
2010-11	Mauldin/Winnik	2		4		+5	M. Duchene	202	J. Liles	22:00
2011-12	(5) Players Tied	1	Jones/Landeskog		G. Landeskog +2		G. Landeskog		K. Quincey	22:21
2012-13	G. Landeskog	3		3		+6	M. Duchene	132	T. Barrie	21:34
2013-14	(3) Players Tied	1	Duchene/O'Reilly	6	G. Landeskog +2		N. MacKinnon		E. Johnson	23:00
2014-15	(4) Players Tied	1	Duchene/Tanguay			+5	G. Landeskog		E. Johnson	24:25
2015-16	Comeau/Johnson	n2	Duchene/MacKinnon		Z. Redmond +	+5	N. MacKinnon		F. Beauchemin	25:04
2016-17	N. MacKinnon	2	N. MacKinnon	4	S. Henley +	+1	N. MacKinnon	251	T. Barrie	23:18
2017-18	B. Comeau	3	N. MacKinnon 1	2	P. Nemeth +2		N. MacKinnon	284	E. Johnson	25:26
2018-19	Compher/Soderberg	3	G. Landeskog	9	N. MacKinnon +2	20	N. MacKinnon	365	N. MacKinnon	22:05
2010-19	Comprier/Soderberg	J	G. Landeskog	IJ	IN. IVIAUNIIIIIIIII +2	20	IV. IVIAUNIIIIIIII	303	IN. IVIAUNIIIIIIIII	22.00

RECORDS VS. SINGLE OPPONENT

MOST POINTS VS. ONE TEAM, CAREER

Peter Stastny 115 vs. Hartford/Carolina Joe Sakic 103 vs. Calgary Joe Sakic 99 vs. Edmonton Michel Goulet 98 vs. Hartford/Carolina Joe Sakic 97 vs. Vancouver

MOST GOALS VS. ONE TEAM, CAREER

Michel Goulet 60 vs. Hartford/Carolina vs. Montreal Michel Goulet 50 vs. Montreal Michel Goulet 42 vs. Boston Joe Sakic 40 vs. Calgary

MOST ASSISTS VS. ONE TEAM, CAREER

 Peter Stastny
 77
 vs. Hartford/Carolina

 Peter Stastny
 69
 vs. Boston

 Joe Sakic
 66
 vs. Vancouver

 Joe Sakic
 63
 vs. Calgary

MOST POINTS VS. ONE TEAM, SEASON

 Joe Sakic
 20
 2006-07 vs. Calgary

 Peter Stastny
 20
 1987-88 vs. Hartford

 Peter Stastny
 18
 1982-83 vs. Hartford

MOST GOALS VS. ONE TEAM, SEASON

 Michel Goulet
 13
 1982-83 vs. Hartford

 Michel Goulet
 11
 1981-82 vs. Hartford

 Michel Goulet
 9
 1987-88 vs. Montreal

 Michel Goulet
 9
 1986-87 vs. Buffalo

MOST ASSISTS VS. ONE TEAM, SEASON

 Joe Sakic
 15
 2006-07 vs. Calgary

 Peter Stastny
 14
 1987-88 vs. Hartford

 Peter Stastny
 13
 1981-82 vs. Boston

 Peter Stastny
 13
 1982-83 vs. Hartford

YEAR-BY-YEAR GOALTENDER LEADERS

YEAR	GAMES		WINS		SHUTOUTS		GAA		SAVE PCT.	
1979-80	M. Dion	50	M. Dion	15	M. Dion	2	M. Dion	3.70		
1980-81	M. Plasse	33	D. Bouchard	19	D. Bouchard	2	D. Bouchard	3.17		
1981-82	D. Bouchard	60	D. Bouchard	27	D. Bouchard	1	D. Bouchard	3.86		
1982-83	D. Bouchard	50	D. Bouchard	20	J. Garrett	3	D. Bouchard	4.01	D. Bouchard	.875
1983-84	D. Bouchard	56	D. Bouchard	29	Bouchard/Gosselin	1	D. Bouchard	3.20	D. Bouchard	.880
1984-85	M. Gosselin	35	M. Gosselin	19	Gosselin/Sevigny	1	M. Gosselin	3.34	M. Gosselin	.877
1985-86	C. Malarchuk	46	C. Malarchuk	26	C. Malarchuk	4	C. Malarchuck	3.21	C. Malarchuk	.895
1986-87	C. Malarchuk	54	C. Malarchuk	18	C. Malarchuk	1	M. Gosselin	3.18	C. Malarchuk	.884
1987-88	M. Gosselin	54	M. Gosselin	20	M. Gosselin	2	M. Brunetta	3.72	M. Brunetta	.874
1988-89	M. Gosselin	39	M. Gosselin	11			R. Tugnutt	3.60	R. Tugnutt	.890
1989-90	R. Tugnutt	35	R. Tugnutt	5			R. Tugnutt	4.61	R. Tugnutt	.856
1990-91	R. Tugnutt	56	R. Tugnutt	12			R. Tugnutt	4.04	R. Tugnutt	.885
1991-92	R. Tugnutt	30	S. Fiset	7	(3) Players Tied	1	J. Cloutier	3.93	J. Cloutier	.876
1992-93	R. Hextall	54	R. Hextall	29			S. Fiset	3.40	R. Hextall	.888
1993-94	S. Fiset	50	S. Fiset	20	S. Fiset	2	J. Thibault	3.31	J. Thibault	.892
1994-95	S. Fiset	32	S. Fiset	17	S. Fiset	2	J. Thibault	2.34	J. Thibault	.917
1995-96	P. Roy	39	P. Roy/S. Fiset	22	P. Roy/S. Fiset	1	P. Roy	2.68	P. Roy	.909
1996-97	P. Roy	62	P. Roy	38	P. Roy	7	P. Roy	2.32	P. Roy	.923
1997-98	P. Roy	65	P. Roy	31	P. Roy	4	P. Roy	2.39	P. Roy	.916
1998-99	P. Roy	61	P. Roy	32	P. Roy	5	P. Roy	2.29	P. Roy	.917
1999-00	P. Roy	63	P. Roy	32	M. Denis	3	P. Roy	2.28	P. Roy	.914
2000-01	P. Roy	62	P. Roy	40	P. Roy	4	P. Roy	2.21	P. Roy	.913
2001-02	P. Roy	63	P. Roy	32	P. Roy	9	P. Roy	1.94	P. Roy	.925
2002-03	P. Roy	63	P. Roy	35	P. Roy	5	P. Roy	2.18	P. Roy	.920
2003-04	D. Aebischer	62	D. Aebischer	32	D. Aebischer	4	D. Aebischer	2.09	D. Aebischer	.924
2004-05										
2005-06	D. Aebischer	43	D. Aebischer	25	D. Aebischer	3	P. Budaj	2.86	P. Budaj	.900
2006-07	P. Budaj	57	P. Budaj	31	P. Budaj	3	P. Budaj	2.68	P. Budaj	.905
2007-08	J. Theodore	53	J. Theodore	28	J. Theodore	3	J. Theodore	2.44	J. Theodore	.910
2008-09	P. Budaj	56	P. Budaj	20	P. Budaj	2	P. Budaj	2.86	P. Budaj	.899
2009-10	C. Anderson	71	C. Anderson	38	C. Anderson	7	C. Anderson	2.64	C. Anderson	.917
2010-11	P. Budaj	45	P. Budaj	15	P. Budaj	1	P. Budaj	3.20	C. Anderson	.897
2011-12	S. Varlamov	53	S. Varlamov	26	S. Varlamov	4	J. Giguere	2.27	J. Giguere	.919
2012-13	S. Varlamov	35	S. Varlamov	11	S. Varlamov	3	J. Giguere	2.84	J. Giguere	.908
2013-14	S. Varlamov	63	S. Varlamov	41	Giguere/Varlamov		S. Varlamov	2.41	S. Varlamov	.927
2014-15	S. Varlamov	57	S. Varlamov	28	S. Varlamov	5	S. Varlamov	2.56	S. Varlamov	.921
2015-16	S. Varlamov	57	S. Varlamov	27	S. Varlamov	2	S. Varlamov	2.81	S. Varlamov	.914
2016-17	C. Pickard	50	C. Pickard	15	C. Pickard	2	C. Pickard	2.98	C. Pickard	.904
2017-18	S. Varlamov	51	S. Varlamov	24	Bernier/Varlamov		S. Varlamov	2.68	S. Varlamov	.920
2018-19	S. Varlamov	49	S. Varlamov	20	P. Grubauer	3	P. Grubauer	2.64	P. Grubauer	.917

|--|

NO	NAME	DATE	OPPONENT
70	Ron Tugnutt	March 21, 1991	at Boston
57	Semyon Varlamov	Nov. 2, 2017	Carolina
54	Semyon Varlamov	Jan. 6, 2015	at Chicago
51	Semyon Varlamov	Dec. 11, 2016	at Toronto
51	Patrick Roy	Dec. 10, 1997	at Toronto
50	Semyon Varlamov	Feb. 16, 2013	at Edmonton
49	Semyon Varlamov	Oct. 28, 2014	San Jose
49	Jacques Cloutier	Feb. 23, 1991	at Calgary
49	Scott Gordon	Feb. 4, 1990	Boston

MOST SAVES, AVALANCHE HISTORY

NO	NAME	DATE	OPPONENT
57	Semyon Varlamov	Nov. 2, 2017	Carolina
54	Semyon Varlamov	Jan. 6, 2015	at Chicago
51	Semyon Varlamov	Dec. 11, 2016	at Toronto
51	Patrick Roy	Dec. 10, 1997	at Toronto
50	Semyon Varlamov	Feb. 16, 2013	at Edmonton
49	Semyon Varlamov	Oct. 28, 2014	San Jose
48	Craig Anderson	Oct. 24, 2009	Detroit
48	Craig Anderson	March 14, 2010	at Dallas
48	Patrick Roy	Oct. 15, 1997	at Edmonton

LONGEST WINNING STREAKS, GOALTENDER

PLAYER GAMES DATES Patrick Roy 11 games Jan. 12 - Feb. 7, 1999 Jonathan Bernier 9 games Dec. 31, 2017 - Jan. 22, 201 Stephane Fiset 9 games Dec. 31, 2017 - Jan. 22, 201 Jocelyn Thibault 8 games March 6-26, 1995 J.S. Giguere 7 games Oct. 10 - Dec. 6, 2013 Andrew Raycroft 7 games Nov. 29, 2008 - Jan. 10, 20	Patrick Roy Patrick Roy Clint Malarchuk	GAMES 7 games	DATES Jan. 3-17, 2006 Oct. 21 - Nov. 10, 2005 Jan. 10-30, 2001 Oct. 10-28, 2000 Dec. 31, 1985 - Jan. 11, 1986 Nov. 24 - Dec. 10, 1983
--	---	---	---

ALL-TIME SCORING STREAKS

LONGEST FRANCHISE SCORING STREAKS

GM	PLAYER	DATES
30	Mats Sundin	Oct. 8 - Dec. 10, 1992
20	*Paul Stastny	Feb. 3 - March 17, 2007
19	Peter Stastny	Nov. 29, 1983 - Jan. 14, 1984
18	Peter Stastny	Jan. 17 - Feb. 23, 1982
16	Alex Tanguay	Feb. 6 - March 7, 2003
16	Peter Stastny	Oct. 8 - Nov. 13, 1987
16	Peter Stastny	Feb. 10 - March 15, 1983
16	*Peter Stastny	Oct. 25 - Nov. 30, 1980
15	Steve Duchesne	Nov. 3-30, 1992
15	J.F. Sauve	Nov. 30, 1985 - Jan. 2, 1986
15	Michel Goulet	Feb. 25 - March 25, 1984
14	Mikko Rantanen	Nov. 18 - Dec. 15, 2018
14	Nathan MacKinnon	Feb. 24 - March 22, 2018
14	Joe Sakic	Feb. 29 - March 29, 2000
14	Michel Goulet	Oct. 19 - Nov. 22, 1985
13	*Nathan MacKinnon	Jan. 25 - March 6, 2014
13	Joe Sakic	March 12 - April 9, 2006
13	Milan Hejduk	Feb. 11 - March 7, 2003
13	Milan Hejduk	Dec. 6, 2002 - Jan. 2, 2003
13	Valeri Kamensky	March 2-31, 1993
13	Joe Sakic	Feb. 26 - March 24, 1992
13	Peter Stastny	Dec. 19, 1985 - Jan. 17, 1986
13	*Marian Stastny	Nov. 9 - Dec. 2, 1981
13	Marc Tardif	March 4-31, 1981
13	Michel Goulet	Nov. 24 - Dec. 21, 1980

^{* -} indicates rookie

GM PLAYER

AVALANCHE GOAL / ASSIST STREAKS (SINCE 1995-96)

LONGEST GOAL-SCORING STREAKS **AVALANCHE HISTORY (Since 1995-96)** DATES

7	Milan Hejduk	Feb. 11-23, 2003
7	Joe Sakic	Feb. 29 - March 14, 2000
7	Joe Sakic	Oct. 7-22, 1997
6	Nathan MacKinnon	Oct. 4-16, 2018
6	Joe Sakic	March 13-24, 2001
6	Peter Forsberg	Dec. 13-27, 1997
6	Peter Forsberg	March 3-14, 1997
5	Nathan MacKinnon	Jan. 6-20, 2018
5	Gabriel Landeskog	Feb. 12-20, 2015
5	Milan Hejduk	March 4-14, 2007
5	Milan Hejduk	March 29 - April 6, 2003
5	Chris Drury	Jan. 19-26, 2002
5	Adam Deadmarsh	Jan. 28 - Feb. 5, 1999
5	Valeri Kamensky	March 11-21, 1998
5	Claude Lemieux	Oct. 27 - Nov. 5, 1995

LONGEST ASSIST STREAKS **AVALANCHE HISTORY (Since 1995-96)** DATES

GM PLAYER

u	LATILIT	DATE
10	Joe Sakic	Feb. 6-24, 2007
10	Joe Sakic	Dec. 27, 1999 - Jan. 17, 2000
9	John-Michael Liles	Oct. 7-26, 2010
8	Mikko Rantanen	Oct. 4-20, 2018
8	Joe Sakic	Oct. 19 - Nov. 5, 2007
8	Andrew Brunette	March 7-25, 2007
8	Alex Tanguay	Feb. 8-21, 2003
8	Alex Tanguay	Nov. 1-16, 2000
7	Mikko Rantanen	March 8-20, 2018
7	Peter Forsberg	Jan. 2-13, 2004
7	Peter Forsberg	Jan. 6-18, 2001
7	Milan Hejduk	Nov. 15 - Dec. 1, 2000
7	Peter Forsberg	Dec. 26, 1998 - Jan. 6, 1999
7	Peter Forsberg	Oct. 15 - Nov. 2, 1998
7	Valeri Kamensky	April 2-18, 1998
7	Joe Sakic	Oct. 9-24, 1997
7	Valeri Kamensky	Dec 1-13 1995

FRANCHISE ROOKIE GOAL-SCORING STREAKS

GM	PLAYER	DATES
5	Anton Stastny	Dec. 14-23, 1980
4	Paul Stastny	Feb. 6-13, 2007
4	Marek Svatos	Jan. 5-11, 2006
4	Andrei Kovalenko	Feb. 28 - March 6, 1993
4	Joe Sakic	Oct. 8-14, 1988
4	Marian Stastny	Oct. 28 - Nov. 4, 1981
4	Marian Stastny	Feb. 27 - March 6, 1982

HAT TRICKS

		PLAYER	DATE	SCORE GOALTENDER	
1979-80 (3)	1. 2. 3.	Real Cloutier Marc Tardif Real Cloutier	Oct. 10, 1979 Mar. 29, 1980 Mar. 30, 1980	ATL 5 vs QUE 3 QUE 7 at DET 9 NYI 9 vs QUE 6	Daniel Bouchard Rogatien Vachon Glenn Resch
1980-81	4.	John Wensink	Dec. 14, 1980	EDM 5 vs QUE 6	Ron Low (2)
(8)	5.	Marc Tardif	Jan. 31, 1981	NYI 1 vs QUE 5	Ed Mio (1) Billy Smith
	6. 7. 8.*	Peter Stastny Anton Stastny	Jan. 31, 1981 Feb. 20, 1981 Feb. 20, 1981	QUE 9 at VAN 3 QUE 9 at VAN 3	Garry Bromley Garry Bromley Mike Palmateer (3)
	8.*	Peter Stastný (4 goals)	Feb. 22, 1981	QU 11 at WSH 7	Mike Palmateer (3)
	9.	Anton Stastny	Feb. 22, 1981	QUE 11 at WSH 7	Wayne Stephenson (1) Mike Palmateer (1) Wayne Stephenson (2)
	10.	Jacques Richard	Feb. 22, 1981	QUE 11 at WSH 7	Mike Palmateer (1) Wayne Stephenson (2)
	11.	Robbie Ftorek	Mar. 18, 1981	QUE 6 at WSH 4	Mike Palmateer (2) Dave Parro (1)
1981-82 (14)	12. 13.	Miroslav Frycer Dale Hunter	Oct. 17, 1981 Oct. 21, 1981	TOR 4 vs QUE 6 QUE 6 at WSH 3	Michel Larocque Mike Palmateer
. ,	14.	Real Cloutier Peter Stastny	Oct. 24, 1981 Oct. 27, 1981 Nov. 22, 1981 Nov. 28, 1981	DET 3 vs QUE 8 QUE 7 at LA 8 QUE 6 at BOS 1	Gilles Gilbert Mario Lessard
	15. 16.	Miroslav Frycer	Nov. 22, 1981	QUE 6 at BOS 1	Marco Baron
	17. 18.	Marc Tardif Dale Hunter	Nov. 28, 1981	NYR 4 vs QUE 7	Steve Weeks Ron Low
	19.	Marc Tardif	Dec. 2, 1981 Dec. 12, 1981 Dec. 29, 1981	NYR 4 vs QUE 7 EDM 8 vs QUE 9 STL 6 vs QUE4 CHI 1 vs QUE 8	Mike Liut
	20.	Michel Goulet			Tony Esposito (2) Murray Bannerman (1)
	21.	Miroslav Frycer	Feb. 2, 1982	COL 7 vs QUE 8	Philippe Myre
	21. 22. 23. 24.	Miroslav Frycer Wilf Paiement	Feb. 2, 1982 Feb. 16, 1982 Mar. 13, 1982 Apr. 1, 1982	COL 7 vs QUE 8 WPG 3 vs QUE 7 CHI 3 vs QUE 9 QUE 8 at BOS 5	Doug Soetaert Murray Bannerman
	24.	Peter Stastny	Apr. 1, 1982	QUE 8 at BOS 5	Murray Bannerman Marco Baron (2) Bonatien Vachon (1)
	25.	Alain Cote	Apr. 1, 1982	QUE 8 at BOS 5	Rogatien Vachon (1) Rogatien Vachon
1982-83	26. 27.	Peter Stastny	Oct. 6, 1982 Oct. 9, 1982 Oct. 21, 1982	QUE 6 at BUF 4 BUF 4 vs QUE 6	Robert Sauve Robert Sauve
(10)	28.	Peter Stastný Marian Stastny	Oct. 21, 1982	PIT 4 vs. QUF 8	Greg Millen
	29. 30.	Michel Goulet Marian Stastny	Oct. 26, 1982 Nov. 16, 1982	TOR 4 vs QUE 9 BOS 7 vs QUE 4	Michel Larocque Pete Peeters
	31.	Real Cloutier	Dec. 7, 1982	BOS 5 vs QUE 10	Pete Peeters (1)
	32.	Peter Stastny	Dec. 11, 1982	QUE 7 at PIT 4	Mike Moffat (2)' Denis Herron
	33.	Real Cloutier	Jan. 29, 1983 Mar. 5, 1983	NJ 4 vs QUE 6	Glenn Resch
	34.	Michel Goulet		HFD 3 vs QUE 10	Greg Millen (2) Mike Veisor (1)
1983-84	35. 36.	Peter Stastny Dale Hunter	Mar. 6, 1983 Oct. 4, 1983	QUE 7 at HDF 3 NYI 3 vs QUE 7	Greg Millen ` Roland Melanson
(4)	37. 38.	Anton Stastny	Oct. 4, 1983 Oct. 8, 1983	BUF 2 vs QUE 9 BOS 3 vs QUE 7	Robert Sauve
	38. 39.	Michel Goulet Michel Goulet	Oct. 8, 1983 Jan. 17, 1984 Mar. 8, 1984	BOS 3 vs QUE 7 QUE 8 at PIT 6	Pete Peeters Denis Herron
1984-85	40.	Tony McKeaney	Oct. 31, 1984 Dec. 1, 1984 Dec. 29, 1984 Jan. 31, 1985 Feb. 3, 1985 Mar. 5, 1985 Mar. 18, 1985		
(7)	41. 42.	Marian Stastny Michel Goulet	Dec. 1, 1984 Dec. 20, 1984	QUE 5 at HFD 3 HFD 4 vs QUE 8 PIT 2 vs QUE 10	Greg Millen Greg Millen Denis Herron
	43.	Paul Gillis	Jan. 31, 1985	QUE 5 at BOS 6	Pete Peeters
	44. 45.	Brent Ashton Brent Ashton	Mar. 5, 1985	MIN 1 vs QUE 5 BOS 4 vs QUE 6	Don Beaupre Pete Peeters
	46.	Michel Goulet	Mar. 18, 1985	QUE 8 at BOS 4	Doug Keans
1985-86 (6)	47. 48.*	Peter Stastny Michel Goulet (4 goals)	Nov. 28, 1985	QUE 3 at BOS 0 N.I.3 vs QUE 9	Doug Keans Alain Chevrier
(0)	49.	Brent Ashton	Dec. 14, 1985 Dec. 14, 1985	NJ 3 vs QUE 9 NJ 3 vs QUE9	Alain Chevrier
	50. 51.*	Michel Goulet Michel Goulet (4 goals)	Mar. 8, 1986 Mar. 17, 1986 Mar. 29, 1986	QUE 8 at MTL 6	Mike Liut Patrick Roy
	52.	Peter Stastny	Mar. 29, 1986	QUE 5 at LA 3	Roland Melanson
1986-87 (4)	53. 54.	Brent Ashton Michel Goulet	Oct. 28, 1986 Nov. 21, 1986	LA 2 vs QUE 6 QUE 6 at BUF 1 BUF 0 vs QUE 7	Darren Eliot Jacques Cloutier
(-)	54. 55. 56.	Brent Ashton Lane Lambert	Nov. 21, 1986 Dec. 13, 1986	BUF 0 vs QUE 7 QUE 6 at BOS 4	Jacques Cloutier Jacques Cloutier Bill Ranford
1987-88	57.	Michel Goulet	Apr. 5, 1987 Oct 12 1987	OUE 5 at MTL 2	Patrick Roy
(6)	58.	Peter Stastny	Oct. 24, 1987	CGY 7 vs QUE 5 STL 3 vs QUE 4	Mike Vernon
	59. 60.	Alan Haworth Michel Goulet	Nov. 3, 1987 Dec. 27, 1987	HFD 3 vs QUE 5	Greg Millen Mike Liut
	61. 62.	Peter Stastny Peter Stastny	Oct. 12, 1987 Oct. 24, 1987 Nov. 3, 1987 Dec. 27, 1987 Jan. 26, 1988 Feb. 21, 1988	LA 3 vs QUE 5 QUE 6 at BUF 5	Glenn Healy Tom Barrasso
1988-89	63.	Jne Sakic	Oct. 22, 1988	OUE 3 at NVL7	Kelly Hrudey
(5)	64. 65.	Walt Poddubny Joe Sakic	Oct. 22, 1988 Nov. 3, 1988 Nov. 24, 1988 Feb. 11, 1989	QUE 6 at PIT 2 MTL 3 vs QUE 5	Charin Creamatta
	66.*	Peter Stastny (4 goals)	Feb. 11, 1989	PIT 1 vs QUE 8	Brian Hayward Wendell Young (2) Frank Pietrangelo (2)
	67.	Peter Stastny	Mar. 18, 1989	NYR 3 vs QUE 8	Frank Pietrangelo (2) Bob Froese
1989-90	68.	Joe Sakic	Oct. 8,1989	HFD 9 vs QUE 6	Kay Whitmore
(2)	69.	Peter Stastny	Nov. 9,1989	QUE 7 at NYI 5	Mark Fitzpatrick (1) Glenn Healy (2)
1990-91	70.	Mats Sundin	Nov. 24,1990	WPG 11 vs QUE 4	Richard Tabaracci
(5)	71. 72.	Bryan Fogarty Jeff Jackson	Dec. 1.1990	BUF 2 vs QUE 4 QUE 7 at STL 8	Clint Malarchuk Vincent Riendeau
	73.	Mats Sundin	Jan. 3, 1991 Feb. 23, 1991	QUE 8 at CGY 10	Mike Vernon
1991-92	74. 75.	Joe Sakic Owen Nolan	Mar. 19,1991 Oct. 12,1991	EDM 7 vs QUE 6	Bill Ranford Daren Puppa
1991-92 (4)	76. 76. 77.*	Owen Nolan	Oct. 12,1991 Oct. 29,1991 Mar. 5, 1992	BUF 5 vs QUE 4 WPG 2 vs QUE 7 QUE 10 at HFD 4	Bob Essensa
	77.*	Mats Sundin (5 goals)	Mar. 5, 1992	QUE 10 at HFD 4	Peter Sidorkiewicz (3) Kay Whitmore (2)
	78.*	Joe Sakic (4 goals)	Apr. 14,1992	BUF 3 vs QUE 7	Clint Malarchuk (4)

ALL-TIME HAT TRICKS

HAT TRICKS (continued)

1992-93	79.	PLAYER Owen Nolan	DATE 0ct.10,1992	SCORE GOALTENDER OTT 2 vs QUE 9	Steve Weeks (1) Peter Sidorkiewicz (2)
5)	80.	Andrei Kovalenko	Nov. 11,1992	QUE 7 at OTT 3	Steve Weeks
	81.	Owen Nolan	Nov. 26,1992	QUE 5 at TOR 4 MIN 7 vs QUE 4	Felix Potvin
	82. 83	Mats Sundin Scott Young	Dec. 5,1992 Dec. 12, 1992	MIN 7 vs QUE 4 QUE 8 at SJ 7	Jon Casey Brian Hayward
993-94	84.			SJ 5 vs QUE 7	Jimmy Waite
2)	85.*	Scott Young Mike Ricci (5 goals)	Dec. 19, 1993 Feb. 17, 1994	QUE 8 at SJ 2	Arturs Irbe (3), Jimmy Waite (2)
994-95 3)	86. 87.	Wendel Clark Uwe Krupp	Feb. 9, 1995	BOS 3 vs QUE 4 TB 2 vs QUE 8	Vincent Riendean Daren Puppa
")	88.	Owen Nolan	Mar. 1, 1995 Mar. 6, 1995	NJ 3 vs QUE 6	Martin Brodeur (2) Chris Terreri (1)
	89.	Scott Young	Mar. 26, 1995	OTT 4 vs QUE 11	Don Beaupre (2) Craig Billington (1)
	90.	Owen Nolan	Mar. 30, 1995	NYR 4 vs QUE 5	Mike Richter (2) Glenn Healy (1)
	91.	Owen Nolan	Apr. 2, 1995	OTT 5 vs QUE 7	Don Beaupre
995-96 6)	92. 93.	Claude Lemieux Valeri Kamensky	Nov. 28, 1995 Dec. 5, 1995	COL 7 at NYI 3 SJ 2 vs COL 12	Jamie McLennan Chris Terreri (2) Wade Flaherty (1)
	94.	Claude Lemieux	Jan. 16, 1996	COL 5 at PIT 2	Ken Wregget
	95. 96.	Peter Forsberg Peter Forsberg	Feb. 11, 1996 Feb. 19, 1996	COL 5 at PIT 2 COL 5 at PHI 3 COL 7 at EDM 5	Ron Hextall Curtis Joseph
	97.	Valeri Kamensky	Mar. 20, 1996	COL 5 at LA 2	Kelly Hrudey
996-97	98.	Fric Lacroix	Oct. 15, 1996 Nov. 9, 1996	EDM 2 vs COL 7 MTL 2 vs COL 5	Curtis Joseph
5)	99.	Scott Young	Nov. 9, 1996	MTL 2 vs COL 5	Pat Jablonski
	100. 101.	Joe Sakic Valeri Kamensky	Mar. 14, 1997 Mar. 26, 1997	PIT 3 vs COL 6 COL 5 at DET 6	Ken Wregget Mike Vernon
	102.	Peter Forsberg	Apr. 2, 1997	COL 5 at CGY 1	Trevor Kidd
997-98)	103. 104.	Claude Lemeiux Valeri Kamensky	Nov. 18, 1997 Jan. 3, 1998	COL 6 at WSH 6 COL 5 at PIT 4	Bill Ranford Peter Skudra
998-99	105.	Valeri Kamensky	Nov. 6, 1998	COL 5 at EDM 2	Bob Essensa
1)	106. 107.	Joe Sakic Peter Forsberg	Feb. 19, 1999 Mar. 3, 1999 Mar. 28,1999	COL 4 at NSH 4 COL 7 at FLA 5 COL 5 vs LA 2	Mike Dunham Sean Burke
	108.	Theo Fleury	Mar. 28,1999	COL 5 vs LA 2	Jamie Storr (1) Stephane Fiset (2)
999-00	109. 110.	Sandis Ozolinsh Adam Deadmarsh	Dec. 6, 1999 Jan. 5, 2000	COL 5 vs VAN 2 COL 4 vs CGY 0	Kevin Weekes Fred Brathwaite
")	111.	Shjon Podein	Feb. 18, 2000 Mar. 7, 2000	COL 4 at NYR 2	Mike Richter
	112. 113.	Joé Sakic Joe Sakic	Mar. 7, 2000 Mar. 23, 2000	COL 8 at CGY 3 COL 4 at PHO 2	Fred Brathwaite Bob Essensa
000-01	114.	Joe Sakic	Dec. 12, 2000 Apr. 4, 2001	COL 5 vs LAK 2 COL 5 vs EDM 3	Jamie Storr
001-02	115. 116.	Joe Sakic Radim Vrbata	Feb. 8, 2002 Apr. 3, 2002	COL 6 at MIN 0	Tommy Salo Emmanuel Fernandez
002-03	117.	Seven Reinprecht Peter Forsberg	Apr. 3, 2002 Dec. 29, 2002	COL 6 vs ATL 0	Frederic Cassivi Felix Potvin
6)	119.	Steven Reinprecht	Jan. 4, 2003	COL 6 at SJS 1	Evgeni Nabokov (1) Miikka Kiprusoff (2)
	120.	Milan Hejduk	Feb. 8, 2003 Feb. 9, 2003 Mar. 13, 2003 Mar. 22, 2003	COL 5 vs DET 3	Curtis Joseph
	121. 122.	Peter Forsberg Joe Sakic	Feb. 9, 2003 Mar 13, 2003	COL 4 vs CGY 2 COL 5 at CBJ 1	Roman Turek Marc Denis
	123.	Alex Tanguay	Mar. 22, 2003	COL 8 vs CHI 1	Craig Anderson
003-04	124.	Peter Forsberg	Oct. 23, 2003	COL 6 vs EDM 1	Ty Conklin (2)
i)	125.	Joe Sakic	Dec. 20, 2003	COL 3 at LAK 3	Ty Conklin (2) Tommy Salo (1) Roman Cechmanek (2)
	126	Alex Tanguay	Jan 21 2004	COL 6 at FLA.5	Cristobal Huet (1) Roberto Luongo
	126. 127.	Joe Sakic	Jan. 21, 2004 Mar. 3, 2004	COL 6 at FLA 5 COL 5 vs VAN 5	Dan Cloutier
	128.	Milan Hejduk	Mar. 8, 2004	COL 9 at VAN 2	Dan Cloutier (1) Johan Hedberg (2)
005-06 ?)	129. 130.	Marek Svatos Marek Svatos	Oct. 10, 2005 Jan. 9, 2006	COL 7 vs CGY 3 COL 6 vs STL 1	Miikka Kiprusoff Jason Bacashihua
006-07 3)	131. 132.	Andrew Brunette Milan Hejduk	Dec. 19, 2006 Feb. 15, 2007	COL 7 at EDM 6 COL 7 at CGY 5	Dwayne Roloson Miikka Kiprusoff
"/	133.	Milan Hejduk	Apr. 5, 2007	COL 3 at VAN 1	Roberto Luongo
007-08	134.	Paul Stastny	Oct. 3, 2007	COL 4 vs DAL 3	Marty Turco
3)	135. 136.	Joe Sakic Milan Heiduk	Oct. 13, 2007 Dec. 9, 2007	COL 5 vs CBJ 1 COL 9 vs STL 5	Pascal Leclaire Hannu Toivonen
008-09	None	Wilder Flojudit	200: 0, 2007	0020 10 0120	Tidamia Torronon
009-10	137.	Chris Stewart	March 6, 2010	COL 7 vs STL 3	Chris Mason (2) Ty Conklin (1)
010-11 2)	138. 139.	Chris Stewart Tomas Fleischmann	Oct. 28, 2010 Dec. 15, 2010	COL 6 at CGY 5 COL 4 at CHI 3	Henrik Karlsson Corey Crawford
011-12	140.	Matt Duchene	Nov. 4, 2011	COL 6 at DAL 7	Kari Lehtonen
) 012-13	None				
013-14	None				
014-15	141.	Nathan MacKinnon	Feb. 22, 2015	COL 5 vs TBL 4	Andrei Vasilevskiy
015-16 1)	142.	Nathan MacKinnon	Dec. 28, 2015	COL 6 at SJS 3	Martin Jones (2), empty net (1)
016-17	143.	Joe Colborne	Oct. 15, 2016 Feb. 7, 2017	COL 6 vs DAL 5	Antti Niemi
<u>2)</u> 017-18	144.	Mikko Rantanen Matt Nieto	reb. 7, 2017 Oct 24 2017	COL 4 vs MTL 0 COL 5 vs DAL 3	Carey Price Ben Bishop (2), empty net (1)
3)	146. 147.	Gabriel Landeskog Gabriel Landeskog	Oct. 24, 2017 Nov. 16, 2017 Dec. 16, 2017	COL 6 vs WSH 2 COL 5 vs TBL 6	Philipp Grubauer Peter Budaj
018-19	148.	Gabriel Landeskog	Oct. 18, 2018	COL 5 at NJD 3	Keith Kinkaid
2)	149.	Carl Soderberg	Jan. 14, 2019	COL 6 at TOR 3	Frederik Andersen (2), empty ne

HAT TRICKS BY PLAYER

Peter Stastny	Nathan MacKinnon 2	Andrei Kovalenko 1
Joe Sakic	Steven Reinprecht2	Uwe Krupp
Michel Goulet	Chris Stewart 2	Eric Lacroix
Owen Nolan	Marek Svatos	Lane Lambert1
Peter Forsberg	Alex Tanguay	Tony McKegney
Brent Ashton 5	Andrew Brunette1	Matt Nieto
Real Cloutier5	Wendel Clark	Sandis Ozolinsh
Milan Hejduk	Joe Colborne	Wilf Paiement
Valeri Kamensky 5	Alain Cote	Walt Poddubny
Miroslav Frycer	Adam Deadmarsh 1	Shjon Podein
Mats Sundin	Matt Duchene	Mikko Rantanen
Marc Tardif	Tomas Fleischmann 1	Mike Ricci
Scott Young	Theo Fleury	Jacques Richard1
Dale Hunter	Bryan Fogarty	Carl Soderberg
Gabriel Landeskog	Robbie Ftorek	Paul Stastny
Claude Lemeiux	Paul Gillis	Radim Vrbata
Anton Stastny	Alan Haworth	John Wensink
Marian Stastny	Jeff Jackson1	

YOUNGEST PLAYERS TO SCORE HAT TRICK, FRANCHISE HISTORY

AGE DATE / OPPONENT PLAYER Joe Sakic 19 years, 107 days Oct. 22, 1988 at NY Islanders Joe Sakic 19 years, 140 days Nov. 24, 1988 vs. Montreal Nathan MacKinnon 19 years, 174 days Feb. 22, 2015 vs. Tampa Bay

TOP SINGLE GAME PERFORMANCES, FRANCHISE HISTORY

MOST GOALS SCORED IN A SINGLE GAME FRANCHISE HISTORY

G	PLAYER	DATES
5	Mike Ricci	Feb. 17,1994 at San Jose
5	Mats Sundin	March 5, 1992 at Hartford
4	Joe Sakic	April 14, 1992 vs. Buffalo
4	Peter Stastny	Feb. 11, 1989 vs. Pittsburgh
4	Michel Goulet	March 17, 1986 at Montreal
4	Michel Goulet	Dec. 14, 1985 vs. New Jersey
4	Peter Stastny	Feb. 22, 1981 at Washington

MOST ASSISTS IN A SINGLE GAME FRANCHISE HISTORY DATES

PLAYER

5	Peter Forsberg	March 22, 2003 vs. Chicago
5	Peter Forsberg	Jan. 1, 2003 at Nashville
5	Joe Sakic	Oct. 15, 1996 vs. Edmonton
5	Peter Forsberg	Feb. 23, 1996 vs. Los Angeles
5	Mike Ricci	Dec. 12, 1992 at San Jose
5	Owen Nolan	March 5, 1992 at Hartford
5	Michel Goulet	Jan. 3, 1984 vs. Montreal
5	Anton Stastny	Feb. 22, 1981 at Washington

MOST POINTS IN A SINGLE GAME FRANCHISE HISTORY

P	PLAYER	DATES
8	Anton Stastny	Feb. 22, 1981 at Washington
8	Peter Stastny	Feb. 22, 1981 at Washington
7	Mats Sundin	March 5, 1992 at Hartford
7	Peter Stastny	April 1, 1982 at Boston
6	Milan Hejduk	Dec. 9, 2007 vs. St. Louis
6	Peter Forsberg	Jan. 1, 2003 at Nashville
6	Peter Forsberg	March 3, 1999 at Florida
6	Joe Sakic	Oct. 15, 1996 vs. Edmonton
6	Mike Ricci	Dec. 12, 1992 at San Jose
6	Owen Nolan	March 5, 1992 at Hartford
6	Brent Ashton	March 5, 1985 vs. Boston
6	Michel Goulet	Jan. 3, 1984 vs. Montreal

ALL-TIME PENALTY SHOTS

PENALTY SHOTS BY AVALANCHE - REGULAR SEASON

49 Total (25 Made, 24 Missed)

49 1	Total (25 Made, 24 Missed)				
	PLAYER	DATE	OPPONENT	GOALTENDER	RESULT
1.	Peter Stastny	Oct. 14, 1980	at Colorado	Al Smith	No Goal
2.	Michel Goulet	Feb. 6, 1983	Washington	Pat Riggin	Goal
3.	Dale Hunter	Dec. 6, 1983	Calgary	Réjean Lemelin	Goal
4.	Michel Goulet	Jan. 26, 1984	at NY Islanders	Kelly Hrudey	Goal
5.	Michel Goulet	Dec. 29, 1984	Pittsburgh	Denis Herron	No Goal
6.	Michel Goulet	Jan. 10, 1987	Montréal	Patrick Roy	Goal
7.	Michel Goulet	Mar. 12, 1987	Pittsburgh	Pat Riggin	No Goal
8.	Mike Eagles	Nov. 9, 1987	Boston	Doug Keans	Goal
9.	Lane Lambert	Mar. 15, 1988	Toronto	Ken Wregget	No Goal
10.	Michel Goulet	Dec. 29, 1988	Toronto	Allan Bester	No Goal
11.		Mar. 7, 1989	Toronto	Allan Bester	No Goal
12.	Claude Loiselle	Oct. 28, 1989	Edmonton	Bill Ranford	No Goal
13.	Joe Sakic	Dec. 9, 1989	Philadelphia	Ken Wregget	Goal
14.		Mar. 16, 1991	at Pittsburgh	Tom Barrasso	Goal
15.		Mar. 3, 1992	Buffalo	Tom Draper	Goal
	Mats Sundin	Feb. 2, 1993	Los Angeles	Kelly Hrudey	No Goal
	Alexei Gusarov	Mar. 10, 1993	Buffalo	Grant Fuhr	Goal
18.		Dec. 4, 1993	Vancouver	Kirk McLean	Goal
19.	Joe Sakic	Jan. 14, 1996	Calgary	Trevor Kidd	Goal
20.		Feb. 1, 1996	Winnipeg	Tim Cheveldae	No Goal
	Valeri Kamensky	Oct. 26, 1996	at Edmonton	Curtis Joseph	Goal
22.		Dec. 6, 1996	St. Louis	Grant Fuhr	No Goal
23.		Mar. 1, 1997	Chicago	Jeff Hackett	Goal
24.	Joe Sakic	Nov. 1, 1997	Calgary	Tyler Moss	Goal
25.		Mar. 18, 2000	Detroit	Ken Wregget	Goal
26.	Alex Tanguay	Dec. 1, 2000	Dallas	Ed Belfour	No Goal
27.		Oct. 27, 2001	at Phoenix	Sean Burke	No Goal
28.	Shjon Podein	Dec. 12, 2001	Columbus	Marc Denis	No Goal
29.	Chris Drury	Apr. 12, 2002	at Anaheim	J. Giguere	Goal
30.	Dean McAmmond	Jan. 23, 2003	Columbus	Marc Denis	No Goal
31.		Jan. 11, 2004	at Chicago	Michael Leighton	Goal
32.		Jan 19, 2004	at Tampa Bay	Nikolai Khabibulin	Goal - OT
33.	Paul Kariya	Feb. 28, 2004	at Columbus	Marc Denis	No Goal
34.	Alex Tanguay	Nov. 12, 2005	at Calgary	Miikka Kiprusoff	Goal
35.	Brett Clark	Nov. 18, 2005	at Anaheim	Ilya Bryzgalov	No Goal
36.	Marek Svatos	Dec. 4, 2005	Buffalo	Martin Biron	Goal
37.	Joe Sakic	Dec. 18, 2005	at NY Rangers	Kevin Weekes	Goal
38.	Milan Hejduk	Oct. 12, 2008	at Edmonton	Mathieu Garon	Goal
39.	Jordan Leopold	Dec. 15, 2008	at Detroit	Chris Osgood	Goal
40.		Mar. 6, 2010	St. Louis	Ty Conklin	Goal No Goal
41. 42.	Kevin Porter Nathan MacKinnon	Jan. 18, 2011	Vancouver Dallas	Roberto Luongo	No Goal
42.		Feb. 4, 2016	Florida	Antti Niemi	No Goal
	Nathan MacKinnon Matt Nieto	Mar. 3, 2016	NY Islanders	Roberto Luongo Thomas Greiss	No Goal
44.	Mikko Rantanen	Jan. 6, 2017 Feb. 28, 2017	at Philadelphia	Steve Mason	No Goal
46.		Mar. 15, 2017	Detroit	Jimmy Howard	No Goal
47.		Nov. 10, 2017	Ottawa (in Sweden)	Craig Anderson	No Goal
48.	Gabriel Landeskog	Nov. 16, 2017	Washington	Philipp Grubauer	Goal
49.		Jan. 21, 2019	Nashville	Pekka Rinne	No Goal
чэ.	Wate Micto	oun. 21, 2010	INCOTANIC	i olaka i iii ii io	NO GODI

PENALTY SHOTS BY OPPONENTS — REGULAR SEASON

43 Total (18 Made, 25 Missed)

	PLAYER	DATE	OPPONENT	GOALTENDER	RESULT
1.	Dave Lumley	Dec. 2, 1981	Edmonton	Daniel Bouchard	Goal
2.	Brent Peterson	Dec. 19, 1982	at Buffalo	Daniel Bouchard	No Goal
3.	Blaine Stoughton	Mar. 5, 1983	Hartford	Clint Malarchuk	No Goal
4.	Jim Peplinski	Oct. 13, 1984	at Calgary	Mario Gosselin	Goal
5.	Mario Lemieux	Dec. 29, 1984	Pittsburgh	Mario Gosselin	Goal
6.	Doug Smail	Oct. 13, 1985	at Winnipeg	Richard Sévigny	No Goal
7.	Ron Francis	Jan. 17, 1986	at Hartford	Clint Malarchuk	Goal
8.	Bobby Smith	Jan. 29, 1986	at Montréal	Mario Gosselin	No Goal
9.	Dave Andreychuk	Nov. 22, 1986	Buffalo	Clint Malarchuk	No Goal
10.	Mike Bullard	Mar. 19, 1988	Calgary	Mario Brunetta	No Goal
11.	Lindy Ruff	Nov. 26, 1989	at NY Rangers	Mario Brunetta	Goal
12.	Theoren Fleury	Feb. 23, 1991	Calgary	Ron Tugnutt	Goal
13.	Dave McLlwain	Oct. 12, 1991	Buffalo	Ron Tugnutt	No Goal
14.	Craig Janney	Jan. 9, 1992	at Boston	Stéphane Fiset	No Goal
15.	Chris Dahlquist	Mar. 21, 1992	Minnesota	Stéphane Fiset	No Goal
16.	Tony Granato	Nov. 25, 1993	Los Angeles	Jocelyn Thibault	No Goal
17.	Martin Straka	Mar. 16, 1995	Pittsburgh	Jocelyn Thibault	No Goal
18.	Kevin Miller	Dec. 5, 1995	San Jose	Stephane Fiset	Goal
19.	Ville Peltonen	Mar. 5, 1996	San Jose	Patrick Roy	No Goal
20.	Jamie Baker	Mar. 28, 1996	at San Jose	Patrick Roy	No Goal
21.	Theoren Fleury	Oct. 22, 1996	at Calgary	Patrick Roy	Goal
22.	Tom Chorske	Mar. 7, 1998	at NY Islanders	Patrick Roy	Goal
23.	Andrew Cassels	Nov. 30, 1999	at Vancouver	Patrick Roy	No Goal
24.	Alex Kolanos	Mar. 30, 2002	at Phoenix	Patrick Roy	Goal
25.	Mike Comrie	Mar. 14, 2004	Phoenix	Tommy Salo	No Goal
26.	Jonathan Hedstrom	Mar. 22, 2006	at Anaheim	Peter Budaj	Goal
27.	Matthew Lombardi	Mar. 31, 2006	at Calgary	Peter Budaj	Goal
28.		Oct. 25, 2006	Washington	Peter Budaj	No Goal
29.	Mike Grier	Dec. 7, 2006	at San Jose	Jose Theodore	No Goal
30.	Tomas Holmstrom	Mar. 4, 2007	at Detroit	Peter Budaj	No Goal
31.	Jay McClement	Dec. 9, 2007	St. Louis	Jose Theodore	Goal
32.	Simon Gagne	Oct. 16, 2008	Philadelphia	Andrew Raycroft	Goal
33.	Taylor Pyatt	Nov. 12, 2008	at Vancouver	Peter Budaj	Goal
34.	Rick Nash	Jan. 2, 2009	Columbus	Peter Budaj	Goal
35.	Pavol Demitra	Mar. 27, 2009	Vancouver	Andrew Raycroft	No Goal
36.	Ray Whitney	Oct. 23, 2009	Carolina	Craig Anderson	No Goal
37.	Teemu Selanne	Mar. 28, 2011	at Anaheim	Brian Elliott	Goal
38.	Oliver Ekman-Larsson	Dec. 29, 2011	Phoenix	Semyon Varlamov	No Goal
39.	Devin Setoguchi	Mar. 6, 2012	Minnesota	Semyon Varlamov	Goal
40.	Jim Slater	Mar. 10, 2014	Winnipeg	Semyon Varlamov	No Goal
41.	Eric Staal	Dec. 20, 2016	at Minnesota	Semyon Varlamov	No Goal
42.	Oskar Sundqvist	Nov. 30, 2018	St. Louis	Semyon Varlamov	No Goal
43.	Jimmy Vesey	Jan. 4, 2019	NY Rangers	Philipp Grubauer	No Goal

OPPONENT RECORDS VS. AVALANCHE/NORDIQUES

MOST CAREER POINTS MOST POINTS IN A SEASON MOST GOALS IN A SEASON 1981-82 Peter McNab, Boston 1988-89 Chris Chelios, Montreal 16 9 Ray Bourque.....132 1982-83 Rick Middleton, Boston 1990-91 Craig Janney, Boston 1981-82 Peter McNab, Boston 1982-83 Steve Shutt, Montreal 8 Wayne Gretzky 132 15 15 1993-94 Adam Oates, Boston 8 1992-93 Alexander Mogilny, Buffalo 15 8 MOST CAREER ASSISTS 1982-83 Rick Middleton, Boston 8 MOST ASSISTS IN A SEASON Ray Bourque.....100 1988-89 Chris Chelios, Montreal 1993-94 Ray Bourque, Boston 1989-90 Ray Bourque, Boston Wayne Gretzky 94 13 12 1991-92 Dale Hawerchuk, Buffalo MOST CAREER GOALS 11 1985-86 Wayne Gretzky, Edmonton Stephane Richer 40 Wayne Gretzky 38

TEAM RECORDS

WINS & LOSSES

MOST WINS, SEASON

52 2013-14 2000-01

MOST HOME WINS

2017-18

2000-01 MOST ROAD WINS

26 2013-14

FEWEST WINS

1989-90 12 FEWEST HOME WINS

8 1989-90

FEWEST ROAD WINS

2 1991-92

MOST LOSSES

61 1989-90

MOST HOME LOSSES

2016-17 26 1989-90

MOST ROAD LOSSES 35 1989-90

FEWEST LOSSES (FULL SEASON)

16 2000-01

FEWEST HOME LOSSES (FULL SEASON)

2000-01

FEWEST ROAD LOSSES (FULL SEASON)

2003-04

MOST WINS, SINGLE MONTH

March, 2007 (11-1-2) January 2004 (11-1-2-2)

LONGEST WINNING STREAK

Jan. 10 - Feb. 7, 1999 12

LONGEST HOME WINNING STREAK

Dec. 29, 2017 - Feb. 14, 2018 March 6 - April 16, 1995 Nov. 26, 1983 - Jan. 10, 1984

LONGEST ROAD WINNING STREAK

Jan. 10 - Feb. 7, 1999 7

LONGEST UNDEFEATED STREAK

Jan. 10 - Feb. 7, 1999 (12-0-0) Dec. 23, 1996 - Jan. 20, 1997 (9-0-3)

LONGEST HOME UNDEFEATED STREAK

Nov. 19, 1983 - Jan. 21, 1984 (11-0-3)

LONGEST ROAD UNDEFEATED STREAK

Jan. 10 - March 3, 1999 (8-0-2)

CONSECUTIVE GAMES WITH AT LEAST ONE POINT

Dec. 27, 2000 - Jan. 30, 2001 (12-0-3-1) CONSECUTIVE HOME GAMES WITH AT LEAST ONE POINT

17 Jan. 20 - April 6, 2003 (14-0-2-1)

CONSECUTIVE ROAD GAMES WITH AT LEAST ONE POINT

Dec. 20, 2003 - Feb. 14, 2004 (9-0-4-2)

LONGEST LOSING STREAK (REGULATION)

Oct. 21 - Nov. 19, 1990

LONGEST HOME LOSING STREAK (REGULATION)

Nov. 29 - Dec. 31, 2016 Oct. 21 - Nov. 24, 1990

LONGEST ROAD LOSING STREAK (REGULATION)

Jan. 18 - April 1, 1990

LONGEST WINLESS STREAK

Oct. 21 - Nov. 25, 1990 (0-15-2) 17

LONGEST HOME WINLESS STREAK

Nov. 14 - Dec. 26, 1989 (0-7-4)

WINS & LOSSES (continued)

LONGEST ROAD WINLESS STREAK

Oct. 8, 1991 - Feb. 27, 1992 (0-25-8)

MARGIN OF VICTORY & DEFEAT

LARGEST MARGIN OF VICTORY

Dec. 12, 1995 vs. San Jose (12-2) LARGEST MARGIN OF DEFEAT

Feb. 6, 1990 at Washington (2-12)

COMEBACK WINS

LARGEST DEFICIT OVERCOME, VICTORY

March 3, 1999 at Florida (trailed 0-5, won 7-5)

TIES

MOST TIES, SEASON

18 1980-81

MOST HOME TIES, SEASON 1020-21

MOST ROAD TIES, SEASON

13 1981-82

FEWEST TIES, SEASON (FULL SEASON) 5

1987-88

FEWEST HOME TIES. SEASON (FULL SEASON)

2 1987-88, 1992-93

FEWEST ROAD TIES, SEASON (FULL SEASON)

1 1989-90

OVERTIME

MOST OVERTIME GAMES, SEASON 28

2003-04

2002-03

MOST OT WINS, SEASON (NOT INCLUDING SHOOTOUTS)

2013-14

MOST OT LOSSES, SEASON (NOT INCLUDING SHOOTOUTS)

12 2018-19

FEWEST OVERTIME WINS. SEASON

5x (1983-84, '86-87, '89-90, '91-92, '93-94) 0

FEWEST OVERTIME LOSSES

1993-94 0

GOALS

MOST GOALS, SEASON

360 1983-84 MOST GOALS, HOME, SEASON

203 1982-83

MOST GOALS, ROAD, SEASON 171 1992-93

FEWEST GOALS, SEASON (FULL SEASON)

165 2016-17

FEWEST GOALS, HOME, SEASON (FULL SEASON)

95 2016-17

FEWEST GOALS, ROAD, SEASON (FULL SEASON)

70 2016-17

MOST GOALS SCORED BY DEFENSEMEN

1992-93

MOST GOALS, GAME

Dec. 5, 1995 vs. San Jose (12-2) Oct. 20, 1984 at Toronto (12-3) Feb. 1, 1983 vs. Hartford (12-3)

MOST GOALS, GAME, HOME

Dec. 5, 1995 vs. San Jose (12-2) Feb. 1, 1983 vs. Hartford (12-3)

GOALS (continued)

MOST GOALS, GAME, ROAD

12 Oct. 20, 1984 at Toronto (12-3)

MOST GOALS, PERIOD

6 10x (last: Jan. 19, 2019 vs. Los Angeles - 2nd)

MOST GOALS, PERIOD, HOME

Jan. 19, 2019 vs. Los Angeles (2nd) 6 Dec. 5, 1995 vs. San Jose (1st) Nov. 1, 1983 vs. Los Angelès (1st) Feb. 1, 1983 vs. Hartford (1st) Dec. 7, 1982 vs. Boston (2nd) Feb. 2, 1982 vs. Colorado (3rd)

MOST GOALS, PERIOD, ROAD

March 3, 1999 at Florida (3rd) Feb. 16, 1985 at Pittsburgh (2nd) Oct. 20, 1984 at Toronto (3rd) April 1, 1982 at Boston (1st)

MOST GOALS AGAINST, SEASON

407 1989-90

MOST GOALS AGAINST, HOME, SEASON

1989-90 192

MOST GOALS AGAINST, ROAD, SEASON

1989-90

MOST GOALS AGAINST, GAME

Feb. 6, 1990 at Washington (2-12) MOST GOALS AGAINST, GAME, HOME

Nov. 24, 1990 vs. Winnipeg (4-11) 11 March 8, 1983 vs. Boston (5-11)

MOST GOALS AGAINST, GAME, ROAD

Feb 6, 1990 at Washington (2-12)

MOST GOALS AGAINST, PERIOD

Feb. 27, 1995 vs Pittsburgh (2nd) Feb. 18, 1989 at Los Angeles (3rd) April 4, 1980 at Hartford (2nd)

MOST GOALS AGAINST, HOME, PERIOD

Feb. 27, 1995 vs Pittsburgh (2nd)

MOST GOALS AGAINST, ROAD, PERIOD

Feb. 18, 1989 at Los Angeles (3rd) April 4, 1980 at Hartford (2nd)

FEWEST GOALS AGAINST, SEASON (FULL SEASON)

2001-02

FEWEST GOALS AGAINST, HOME, SEASON (FULL SEASON)

2001-02 1999-00

FEWEST GOALS AGAINST, ROAD, SEASON (FULL SEASON)

COMBINED GOALS

MOST GOALS COMBINED, GAME

Feb. 23, 1991 at Calgary (8-10) Feb. 22, 1981 at Washington (11-7)

MOST GOALS, COMBINED, PERIOD

Dec. 7, 1982 vs. Boston (2nd)

SHUTOUTS

MOST SHUTOUTS, ONE SEASON 11

2001-02

FEWEST SHUTOUTS, ONE SEASON

4x (1988-89, 1989-90, 1990-91, 1992-93)

MOST TIMES SHUTOUT. ONE SEASON

2016-17 2008-09

FEWEST TIMES SHUTOUT, ONE SEASON

6x ('80-81, '81-82, '83-84, '86-87, '92-93, '94-95)

MOST CONSECUTIVE SHUTOUTS

3 Nov. 14-18, 2001

SHUTOUTS (continued)

MOST CONSECUTIVE GAMES BEING SHUTOUT

7x (last: Dec. 20-22, 2016)

SPECIALTY TEAMS

MOST POWER-PLAY GOALS, SEASON

1992-93

FEWEST POWER-PLAY GOALS. SEASON (FULL SEASON)

30 2016-17

MOST POWER-PLAY GOALS AGAINST, SEASON

98 1990-91 1989-90

FEWEST POWER-PLAY GOALS AGAINST, SEASON (FULL SEASON) 37

2014-15

FEWEST POWER-PLAY OPPORTUNITIES, SEASON (FULL SEASON)

5

MOST POWER-PLAY GOALS, GAME

Feb. 20, 2018 at Vancouver Dec. 27, 1992 at Ottawa April 14, 1992 vs. Buffalo Oct. 13, 1986 at Vancouver Dec. 14, 1985 vs. New Jersey

MOST POWER-PLAY GOALS AGAINST, GAME

Oct. 13, 1993 at NY Rangers

MOST POWER-PLAY GOALS, PERIOD

13x (last: Feb. 20, 2018 at Vancouver - 2nd)

MOST POWER-PLAY GOALS AGAINST, PERIOD

4 Oct. 10, 1983 vs. Montreal (1st) MOST SHORT-HANDED GOALS, SEASON

21 2x (1992-93, 1995-96)

FEWEST SHORT-HANDED GOALS, SEASON

2 2007-08

MOST SHORT-HANDED GOALS, GAME

Dec. 26, 2005 vs. Phoenix Jan. 17, 1989 vs. New Jersey Oct. 20, 1984 at Toronto

MOST SHORT-HANDED GOALS, PERIOD

Nov. 23, 2018 at Arizona (1st) April 4, 2017 vs. Chicago (2nd) Feb. 2, 2010 vs. Columbus (3rd) Dec. 26, 2005 vs. Phoenix (3rd) Dec. 3, 1995 vs. Dallas (2nd) Oct. 13, 1992 vs. Philadelphia (3rd) Oct. 31, 1991 at NY Rangers (3rd) Jan. 17, 1989 vs. New Jersey (3rd)

MOST SHORT-HANDED GOALS AGAINST, SEASON

22 1995-96

FEWEST SHORT-HANDED GOALS AGAINST, SEASON

2013-14

MOST POWER-PLAY GOALS, COMBINED, GAME

5x (last: Nov. 25, 1993 vs. Los Angeles)

MOST POWER-PLAY GOALS, COMBINED, PERIOD

3x (last: Dec. 23, 1989 vs. Buffalo - 2nd) MOST SHORT-HANDED GOALS, COMBINED, GAME

3x (last: Dec. 3, 1995 vs. Dallas)

MOST SHORT-HANDED GOALS, COMBINED, PERIOD

Dec. 3, 1995 vs. Dallas (2nd)

SCORING PLATEAUS

MOST 30-GOAL SCORERS, SEASON

1981-82

MOST 20-GOAL SCORERS, SEASON

1983-84 1981-82

TEAM RECORDS

SHOTS-ON-GOAL

MOST SHOTS-ON-GOAL, SEASON

2676 2018-19

FEWEST SHOTS-ON-GOAL, SEASON

2030 1990-91

MOST SHOTS-ON-GOAL, GAME

57 March 5, 1996 vs San Jose

FEWEST SHOTS-ON-GOAL, GAME

9 Jan. 18, 1981 at Chicago

LARGEST SHOT DIFFERENTIAL

+31March 5, 1996 vs San Jose (57-26)

MOST SHOTS AGAINST, SEASON

1990-91

FEWEST SHOTS AGAINST, SEASON (FULL SEASON)

2059 2000-01

MOST SHOTS AGAINST, GAME

March 21, 1991 at Boston

MOST SHOTS-ON-GOAL, PERIOD

Feb. 11, 1997 vs. Los Angeles (1st)

MOST SHOTS AGAINST, PERIOD

Feb. 4, 1990 vs. Boston (1st) 26

FEWEST SHOTS-ON-GOAL, PERIOD

Many Times (last: Oct. 27, 2005 vs. Vancouver - 3rd)

FEWEST SHOTS AGAINST, GAME

Jan. 27, 2001 at Nashville

FEWEST SHOTS AGAINST, PERIOD

Feb. 16, 2015 vs. Arizona (2nd)

PENALTIES

MOST PENALTY MINUTES, SEASON

2104 1989-90

FEWEST PENALTY MINUTES, FULL SEASON

767 2016-17

FEWEST TOTAL PENALTIES, FULL SEASON

2014-15

MOST PENALTY MINUTES, GAME

April 15, 1992 at Buffalo

MOST PENALTY MINUTES AGAINST, GAME

Feb. 26, 1987 at Boston

MOST PENALTY MINUTES, PERIOD Jan. 11, 1982 vs. Hartford (3rd)

MOST PENALTY MINUTES AGAINST, PERIOD

Feb. 26, 1987 at Boston (2nd)

FEWEST PENALTY MINUTES, GAME

6x (last: April 4, 2015 at Los Angeles)

MOST PENALTY MINUTES. COMBINED. GAME

Feb. 26, 1987 at Boston (Que-102, Bos-129)

PENALTIES (continued)

FEWEST PENALTY MINUTES, COMBINED, GAME

Nov. 30, 2013 vs. Minnesota April 9, 2000 vs. Detroit

FASTEST GOALS

FASTEST GOAL TO START A GAME

Antti Laaksonen, Feb. 10, 2006 at Columbus ∩.U8

FASTEST GOAL TO START A GAME, OPPONENT

0.08 Alex Steen, March 16, 2010 at St. Louis Paul Kariya, March 9, 1997 vs. Anaheim

FASTEST GOAL TO START A PERIOD

0:05 Dale Hunter, Oct. 30, 1985 at Hartford (3rd) Marc Tardif, Nov. 2, 1981 vs. Montreal (3rd)

FASTEST GOAL TO START A PERIOD, OPPONENT

0.06 F. Olausson, Oct. 29, 1991 vs. Winnipeg (2nd)

FASTEST TWO GOALS SCORED

0.09 April 7, 2015 vs. Nashville (Iginla 15:32 - O'Reilly 15:41 of 2nd)

0.09 Feb. 16, 2015 vs. Arizona

(McLeod 2:54 - Duchene 3:03 of 1st) Jan. 23, 2002 at Edmonton

0:09 (Foote 3:25 - Drury 3:34 of 1st)

0:09 Oct. 17, 1997 at Calgary (Klemm 12:15 and 12:24 of 1st)

FASTEST THREE GOALS SCORED

0.51

March 8, 2004 at Vancouver (Konowalchuk 14:40, Sakic 15:09, Hendrickson 15:31 of 1st)

FASTEST TWO GOALS AGAINST

Feb. 10, 2001 vs. St. Louis

(S. Young 7:26, J. Mayers 7:35 of 2nd)

FASTEST THREE GOALS AGAINST

0.27 Oct. 17, 1989 vs. Calgary (G. Roberts (2), J. Peplinski)

FASTEST TWO GOALS BY ONE PLAYER

Jon Klemm, Oct. 17, 1997 at Calgary 0.09

(12:15 & 12:24)

FASTEST THREE GOALS BY ONE PLAYER

2:17 Alain Cote, April 1, 1982 at Boston

FASTEST TWO GOALS BY BOTH TEAMS

Nov. 5, 1985 vs. Boston (3rd) **FASTEST OVERTIME GOAL**

Kyle Cumiskey, Feb. 10, 2010 vs. Atlanta

FASTEST OVERTIME GOAL, OPPONENT

∩.U8 K.E. Andersson, Nov. 20, 1983 at NY Rangers

CONSECUTIVE STARTS BY A GOALTENDER. FRANCHISE HISTORY GS GOALTENDER DATES

26	Ron Tugnutt	Nov. 21, 1990 - Jan. 22, 1991
24	Dan Bouchard	Feb. 13 - April 5, 1981
23	Craig Anderson	Jan. 9 - March 14, 2010
22	Semyon Varlamov	Jan. 15 - March 8, 2015
18	Dan Bouchard	Nov. 15 - Dec. 27, 1983
16	Patrick Roy	Jan. 12 - Feb. 21, 1999
15	Craig Anderson	Oct. 1 - Nov. 1, 2009 (start of season)
14	Peter Budaj	March 9 - April 9, 2006

ALL-TIME WINNING/LOSING RECORDS

LONGEST WINNING / LOSING STREAKS (SINGLE SEASON)

LONGEST WINNING STREAKS

GM DATES

- 12 Jan. 10 - Feb. 7, 1999
- 10 Dec. 29, 2017 - Jan. 22, 2018
- 9 Oct. 10-28, 2000
- Dec. 31, 2005 Jan. 17, 2006
- 8 March 23 - April 9, 2000
- Ω Oct. 18 - Nov. 5, 1995
- 7 Jan. 16-30, 2001
- 7 Feb. 4-16, 1995
- Dec. 31, 1985 Jan. 11, 1986
- Oct. 10-21, 1985
- Nov. 24 Dec. 10, 1983

LONGEST LOSING STREAKS (regulation)

DATES

- 14 Oct. 21 - Nov. 19, 1990
- 11 Jan. 18 - Feb. 10, 1990
- Jan. 26 Feb. 14, 2011
- Jan. 2-23, 1992
- March 18 April 1, 1990 8
- Q Oct. 25 - Nov. 8, 1989
- 7 March 18-29, 2017 Feb. 9-23, 1980

LONGEST UNBEATEN STREAKS (SINGLE SEASON)

LONGEST UNBEATEN STREAKS

GM	W-L-T	DATES
12	12-0-0	Jan. 10 - Feb. 7, 1999
12	9-0-3	Dec. 23, 1996 - Jan. 20, 1997
11	9-0-2	Oct. 23 - Nov. 13, 1996
11	7-0-4	March 10-31, 1981
10	10-0-0	Dec. 29, 2017 - Jan. 22, 2018
10	8-0-2	Jan. 20 - Feb. 11, 2003
10	8-0-2	Nov. 24 - Dec. 12, 2001
10	9-0-1	Jan. 10-30, 2001
10	6-0-4	Dec. 23, 1997 - Jan. 3, 1998
10	9-0-1	Oct. 18 - Nov. 11, 1995

LONGEST STREAKS WITH AT LEAST ONE POINT

GM	W-L-T-0L	PTS	DATES
16	12-0-3-1	28	Dec. 27, 2000 - Jan. 30, 2001
14	11-0-2-1	25	Jan. 20 - Feb. 20, 2003
12	10-0-2	22	Feb. 27 - March 25, 2007
12	7-0-3-2	19	Jan. 19 - Feb. 14, 2004
12	12-0-0	24	Jan. 10 - Feb. 7, 1999
12	9-0-3	21	Dec. 23, 1996 - Jan. 20, 1997
11	9-0-2	20	Nov. 11 - Dec. 2, 2018
11	9-0-2	20	Oct. 23 - Nov. 13, 1996
11	7-0-4	18	March 10-31, 1981
10	10-0-0	20	Dec. 29, 2017 - Jan. 22, 2018
10	8-0-2	18	Oct. 10-28, 2009
10	8-0-2-0	18	Nov. 24 - Dec. 12, 2001
10	8-0-0-2	18	Feb. 19 - March 11, 2001
10	9-0-1-0	19	Jan. 10-30, 2001
10	6-0-4	16	Dec. 23, 1997 - Jan. 3, 1998
10	9-0-1	19	Oct. 18 - Nov. 11, 1995

HOME/ROAD WINNING STREAKS (SINGLE SEASON)

LONGEST HOME WINNING STREAKS

GM DATES

- 10 Dec. 29, 2017 - Feb. 14, 2018
- March 6 April 16, 1995
- 10 Nov. 26, 1983 - Jan. 10, 1984
- 8 Nov. 30 - Dec. 23, 2011
- 7 Jan. 23 - Feb. 25, 2003
- 7 Dec. 19. 1981 - Jan. 11. 1982 6
- March 17 April 4, 2019 (end of season)
- 6 Oct. 1 - Nov. 6, 2009 (start of season)
- 6 Oct. 3 - Nov. 1, 2007 (start of season)
- 6 March 20 - April 6, 2003
- 6 Nov. 11 - Dec. 1, 2000
- 6 Jan. 5-17, 2000
- 6 Feb. 19 - March 3, 1996
- 6 Jan. 24 - Feb. 11, 1995 (start of season)
- 6 Nov. 21 - Dec. 10, 1991
- 6 Nov. 30 Dec. 19, 1985
- Jan. 4 Feb. 1, 1983

LONGEST ROAD WINNING STREAKS

DATES

- 7 Jan. 10 - Feb. 7, 1999
- Nov. 11 Dec. 2, 2018 6
- Oct. 8 Nov. 1, 2013 (start of season)
- 6 Oct. 10-22, 2011 (start of season)
- 6 Jan. 19 March 11, 2002
- 6 March 7 April 7, 2000 Dec. 5-26, 2001
- 5 5 Oct. 10-26, 2000
- 5 Oct. 25 - Nov. 11, 1995
- 5 Feb. 28 - March 24, 1986

INDIVIDUAL FRANCHISE RECORDS

SERVICE TIME

MOST SEASONS, NORDIQUES/AVALANCHE

Joe Sakic, 1988-89 to 2008-09

GAMES PLAYED

MOST GAMES PLAYED, CAREER

1378 Joe Sakic

MOST GAMES PLAYED, SEASON

Joe Sakic, 1993-94 Mats Sundin, 1993-94

MOST GAMES PLAYED, CONSECUTIVE

312 Dale Hunter, Oct. 9, 1980 - March 13, 1984

GOALS

MOST GOALS, CAREER

625 Joe Sakic

MOST GOALS, SEASON

Michel Goulet, 1982-83

MOST GOALS, SEASON, RIGHT WING

52 Jacques Richard, 1980-81

MOST GOALS, SEASON, LEFT WING 57

Michel Goulet, 1982-83

MOST GOALS, SEASON, CENTER

Joe Sakic, 2000-01 54

MOST GOALS, SEASON, DEFENSEMAN

Sandis Ozolinsh, 1996-97

MOST GOALS, SEASON, ROOKIE

Anton Stastny, 1980-81 39 Peter Stastny, 1980-81

MOST GOALS, MONTH

Michel Goulet, December 1985 Michel Goulet, January 1984

MOST GOALS, ROOKIE, MONTH

12 Peter Stastny, February 1981

MOST GOALS, GAME

Mike Ricci, Feb. 17, 1994 at San Jose Mats Sundin, March 5, 1992 at Hartford

MOST GOALS, PERIOD

15x (last: Fleischmann, Dec. 15, 2010 at Chi. - 3rd)

POWER PLAY GOALS

MOST POWER-PLAY GOALS, CAREER

205 Joe Sakic

MOST POWER-PLAY GOALS, SEASON

29 Michel Goulet, 1987-88

MOST POWER-PLAY GOALS, SEASON, ROOKIE

Marek Svatos, 2005-06 Anton Stastny, 1980-81

MOST POWER-PLAY GOALS, GAME

Andrew Brunette, Dec. 19, 2006 at Edmonton Joe Sakic, April 14, 1992 vs. Buffalo Michel Goulet, Dec. 14, 1985 vs. New Jersey

SHORT-HANDED GOALS

MOST SHORT-HANDED GOALS, CAREER

Joe Sakic

MOST SHORT-HANDED GOALS, SEASON

Joe Sakic, 1995-96 Scott Young, 1992-93 Michel Goulet, 1981-82

MOST SHORT-HANDED GOALS, GAME

J.T. Compher, Nov. 23, 2018 at Arizona Ryan O'Reilly, Feb. 2, 2010 vs. Columbus Tony McKegney, Oct. 20, 1984 at Toronto Wilf Paiement, March 13, 1982 vs. Chicago

MOST SHORT-HANDED GOALS, PERIOD

J.T. Compher, Nov. 23, 2018 at Arizona (1st) Ryan O'Reilly, Feb. 2, 2010 vs. Columbus (3rd)

GAME-WINNING GOALS

MOST GAME-WINNING GOALS, CAREER

86 Joe Sakic

MOST GAME-WINNING GOALS, SEASON

Michel Goulet, 1983-84

MOST GAME-WINNING GOALS, SEASON, ROOKIE

Marek Svatos, 2005-06

GAME-TYING GOALS

MOST GAME-TYING GOALS, CAREER Joe Sakic

13

MOST GAME-TYING GOALS, SEASON

Michel Goulet, 1981-82 Real Cloutier, 1979-80

OVERTIME GOALS

MOST OVERTIME GOALS, CAREER

Milan Hejduk

MOST OVERTIME GOALS BY A DEFENSEMAN, CAREER

Tyson Barrie

MOST OVERTIME GOALS, SEASON

Nathan MacKinnon, 2017-18 Tyson Barrie, 2013-14 David Jones, 2010-11

ASSISTS

MOST ASSISTS, CAREER

Joe Sakic

MOST ASSISTS, SEASON

93 Peter Stastny, 1981-82

MOST ASSISTS, SEASON, RIGHT WING

60 Real Cloutier, 1981-82

MOST ASSISTS, SEASON, LEFT WING

65 Michel Goulet, 1983-84

MOST ASSISTS, SEASON, CENTER

93 Peter Stastnv. 1981-82

MOST ASSISTS, SEASON, DEFENSEMAN

Steve Duchesne, 1992-93

MOST ASSISTS, SEASON, ROOKIE

70 Peter Stastnv. 1980-81

MOST ASSISTS, GAME

8x (last: Forsberg, March 22, 2003 vs. Chicago)

MOST ASSISTS, PERIOD

Owen Nolan, March 5, 1992 vs. Hartford (2nd) Anton Stastny, April 4, 1987 vs. NJ (2nd)

INDIVIDUAL FRANCHISF RECORDS

POINTS

MOST POINTS, CAREER

1641 Joe Sakic

MOST POINTS, SEASON

Peter Stastny, 1981-82 139

MOST POINTS, SEASON, RIGHT WING

Jacques Richard, 1980-81

MOST POINTS, SEASON, LEFT WING

Michel Goulet 1983-84 122

MOST POINTS, SEASON, CENTER

139 Peter Stastny, 1981-82

MOST POINTS, SEASON, DEFENSEMAN

Steve Duchesne, 1992-93 82

MOST POINTS, SEASON, ROOKIE

109 Peter Stastny, 1980-81

MOST POINTS, MONTH

Peter Stastny, February, 1981

MOST POINTS. MONTH. ROOKIE

Peter Stastny, February 1981

MOST POINTS, GAME

Anton Stastny, Feb. 22, 1981 at Washington Peter Stastny, Feb. 22, 1981 at Washington

MOST POINTS, GAME, DEFENSEMAN

Tyson Barrie, Feb. 20, 2018 at Vancouver

MOST POINTS, GAME, ROOKIE

Anton Stastny, Feb. 22, 1981 at Washington Peter Stastny, Feb. 22, 1981 at Washington

MOST POINTS, PERIOD

5 Peter Forsberg, March 3, 1999 at Florida (3rd)

MOST MULTIPLE POINT GAMES, SEASON

Peter Stastnv. 1981-82

SCORING PLATEAUS

MOST 30-GOAL SEASONS

Joe Sakic

MOST 100-POINT SEASONS

Peter Stastny

SHOTS ON GOAL

MOST SHOTS-ON-GOAL, CAREER

Jne Sakin

MOST SHOTS-ON-GOAL, SEASON

365 Nathan MacKinnon, 2018-19

MOST SHOTS-ON-GOAL, SEASON, DEFENSEMAN

Jeff Brown, 1988-89

MOST SHOTS-ON-GOAL, SEASON, ROOKIE

Gabriel Landeskog, 2011-12

MOST SHOTS-ON-GOAL GAME

Gabriel Landeskog, Jan. 9, 2019 at Calgary

MOST SHOTS-ON-GOAL, GAME, ROOKIE

Nathan MacKinnon, Nov. 12, 2013 at Carolina Gabriel Landeskog, Feb. 19, 2012 at Winniped Gabriel Landeskog, Feb. 4, 2012 vs. Vancouver

PENALTY MINUTES

MOST PENALTY MINUTES, CAREER

1562 Dale Hunter

MOST PENALTY MINUTES, SEASON

Gord Donnelly, 1987-88

MOST PENALTY MINUTES, SEASON, ROOKIE

Dale Hunter, 1980-81

MOST PENALTY MINUTES, GAME

Jim Cummins, Dec. 20, 2003 at Los Angeles MOST PENALTY MINUTES, GAME, ROOKIE

Chris Simon, March 23, 1993 at Washington

MOST PENALTY MINUTES, PERIOD

Jim Cummins, Dec. 20, 2003 at Los Angeles

MOST 100-PIM SEASONS, CAREER

8 Cody McLeod

SCORING STREAKS

LONGEST POINT STREAK

Mats Sundin, Oct. 8-Dec. 10, 1992 (21g/25a)

LONGEST POINT STREAK, ROOKIE

Paul Stastny, Feb. 3-March 17, 2007 (11g/18a) LONGEST POINT STREAK, DEFENSEMAN

Steve Duchesne, Nov. 3-30, 1992

LONGEST POINT STREAK, ROOKIE DEFENSEMAN

Kevin Shattenkirk, Nov. 17-Dec. 4, 2010 (4g/9a)

LONGEST POINT STREAK, START OF A SEASON

Mats Sundin, Oct. 8-Dec. 10, 1992 (21g/25a) LONGEST POINT STREAK, DEFENSEMAN, START OF A SEASON

John-Michael Liles, Oct. 7-26, 2010 (0g/11a)

LONGEST GOAL-SCORING STREAK

Michel Goulet, Dec. 14, 1983-Jan. 5, 1984 (10g) LONGEST GOAL-SCORING STREAK, ROOKIE

Anton Stastny, Dec. 14-23, 1980

LONGEST GOAL-SCORING STREAK, START OF A SEASON

Nathan MacKinnon, Oct. 4-16, 2018

LONGEST ASSIST STREAK

Joe Sakic, Feb. 27-March 24, 1992 (15a)

LONGEST ASSIST STREAK, ROOKIE

Miroslav Frycer, Jan. 31-Feb. 19, 1982

LONGEST ASSIST STREAK, DEFENSEMAN

John-Michael Liles, Oct. 7-26, 2010 (11a)

LONGEST ASSIST STREAK, START OF A SEASON

John-Michael Liles, Oct. 7-26, 2010

CONSECUTIVE MULTI-POINT GAMES

Peter Stastny, Dec. 2-19, 1981

INDIVIDUAL FRANCHISE RECORDS

PLUS / MINUS

HIGHEST PLUS/MINUS RATING, CAREER

+210 Peter Forsberg

HIGHEST PLUS/MINUS RATING, SEASON

+62 Michel Goulet, 1983-84

HIGHEST PLUS/MINUS RATING, DEFENSEMAN, SEASON

Mario Marois, 1983-84

HIGHEST PLUS/MINUS RATING, SEASON, ROOKIE

Bruce Bell, 1984-85 +32

APPEARANCES BY GOALTENDER

MOST GAMES, GOALTENDER, CAREER

478 Patrick Roy

MOST GAMES, GOALTENDER, SEASON

Craig Anderson, 2009-10 71

STARTS BY GOALTENDER

MOST GAMES STARTED, GOALTENDER, CAREER

471 Patrick Roy

MOST GAMES STARTED, GOALTENDER, SEASON

Craig Anderson, 2009-10

MOST GAMES STARTED, CONSECUTIVE, ONE SEASON

Ron Tugnutt, Nov. 21, 1990-Jan. 22, 1991

MINUTES

MOST MINUTES, GOALTENDER, CAREER

28317 Patrick Roy

MOST MINUTES, GOALTENDER, SEASON

Craig Anderson, 2009-10

WINS BY GOALTENDER

MOST WINS, CAREER

262 Patrick Roy

MOST WINS, SEASON

41 Semvon Varlamov, 2013-14

MOST WINS, HOME, SEASON

Semyon Varlamov, 2013-14

Patrick Roy, 2000-01

MOST WINS, ROAD, SEASON

18 David Aebischer, 2003-04

MOST WINS, MONTH

Semyon Varlamov, January 2014 Craig Anderson, October 2009 Peter Budaj, March 2007 Dan Bouchard, February 1981

LONGEST WINNING STREAK

Patrick Roy, Jan. 12 - Feb. 7, 1999

LONGEST HOME WINNING STREAK

Jonathan Bernier, Dec. 31, 2017 - April 7, 2018

MOST LOSSES

MOST LOSSES, CAREER

140 Patrick Roy

MOST LOSSES, SEASON

31 Calvin Pickard, 2016-17

GOALS-AGAINST AVERAGE

LOWEST GOALS-AGAINST AVERAGE, CAREER (MIN 50 GP)

2 27 Patrick Rov

LOWEST GOALS-AGAINST AVERAGE, SEASON (MIN 25 GP)

1.94 Patrick Roy, 2001-02

SAVE PERCENTAGE

HIGHEST SAVE PERCENTAGE, CAREER (MIN 50 GP)

.918 Patrick Roy

HIGHEST SAVE PERCENTAGE, SEASON (MIN 25 GP)

Semyon Varlamov, 2013-14

HIGHEST SAVE PERCENTAGE, MONTH (MIN 7 GP)

Peter Budaj, December 2009

SHUTOUTS

MOST SHUTOUTS, CAREER

Patrick Rov 37

MOST SHUTOUTS, SEASON Patrick Rov. 2001-02

MOST SHUTOUTS, HOME, SEASON

Craig Anderson, 2009-10 Patrick Roy, 2001-02

MOST SHUTOUTS, ROAD, SEASON

Semvon Varlamov, 2011-12 4 Patrick Roy, 2001-02

MOST SHUTOUTS, MONTH

Patrick Rov. November 2001

MOST SHUTOUTS. CONSECUTIVE

Patrick Roy, Nov. 14-18, 2001

LONGEST SCORELESS STREAK, ONE SEASON (MIN.)

192:39 Patrick Roy, Nov. 10-20, 2001

MOST SAVES

MOST SAVES, CAREER 11924 Patrick Roy

MOST SAVES, SEASON

Craig Anderson, 2009-10

MOST SAVES, GAME

70 Ron Tugnutt, March 21, 1991 at Boston

MOST SAVES, HOME GAME

Semyon Varlamov, Oct. 28, 2014 vs. San Jose Scott Gordon, Feb. 4, 1990 vs. Boston

MOST SAVES, ROAD GAME

70 Ron Tugnutt, March 21, 1991 at Boston

MOST SAVES IN A SHUTOUT

Semyon Varlamov, Jan. 6, 2015 at Chicago

MOST SAVES, PERIOD

Scott Gordon, Feb. 4, 1990 vs. Boston

SHOTS FACED

MOST SHOTS FACED, CAREER Patrick Roy

12994

MOST SHOTS FACED, SEASON

2233 Craig Anderson, 2009-10

MOST SHOTS FACED, GAME

Ron Tugnutt, March 21, 1991 at Boston

MOST SHOTS FACED, PERIOD

Scott Gordon, Feb. 4, 1990 vs. Boston (1st)

GOALS ALLOWED

MOST GOALS ALLOWED, CAREER

Patrick Rov

MOST GOALS ALLOWED, SEASON

Daniel Bouchard, 1981-82

MOST GOALS ALLOWED, GAME

Scott Gordon, Feb. 6, 1990 at Washington

		POV	VER F	PLAY					PEN	ALTY	KILL		
YEAR	GM	ADV	PPG	PCT		SHGA	YEAR	GM	TSH	PPGA	PCT	RK	SHGF
1979-80	80	298	63	21.1	13th	9	1979-80	80	266	71	73.3	20th	4
1980-81	80	339	81	23.9	8th	10	1980-81	80	335	79	76.4	12th	7
1981-82	80	314	83	26.4	4th	9	1981-82	80	331	71	78.5	7th	17
1982-83	80	294	61	20.7	19th	6	1982-83	80	348	92	73.6	16th	6
1983-84	80	316	69	21.8	10th	10	1983-84	80	361	70	80.6	5th	11
1984-85	80	306	64	20.9	17th	12	1984-85	80	306	66	78.4	10th	11
1985-86	80	424	99	23.3	7th	20	1985-86	80	379	71	81.3	2nd	11
1986-87	80	354	76	21.5	8th	12	1986-87	80	311	52	83.3	2nd	8
1987-88	80	456	99	21.7	8th	17	1987-88	80	410	96	76.6	19th	8
1988-89	80	392	85	21.7	6th	13	1988-89	80	385	82	78.7	13th	12
1989-90	80	371	70	18.9	16th	15	1989-90	80	382	98	74.3	21st	8
1990-91	80	328	51	15.5	21st	11	1990-91	80	368	98	73.4	21st	10
1991-92	80	385	66	17.1	20th	14	1991-92	80	421	87	79.3	16th	11
1992-93	84	464	101	21.8	5th	16	1992-93	84	438	85	80.6	15th	21
1993-94	84	430	67	15.6	22nd	18	1993-94	84	426	87	79.6	22nd	10
1994-95	48	186	45	24.2	3rd	3	1994-95	48	203	38	81.3	15th	9
1995-96	82	404	86	21.3	2nd	22	1995-96	82	439	71	80.8	7th	21
1996-97	82	403	83	20.6	3rd	12	1996-97	82	339	42	87.6	2nd	14
1997-98	82	426	74	17.4	7th	12	1997-98	82	409	53	87.1	3rd	8
1998-99	82	375	71	18.9	5th	12	1998-99	82	386	63	83.7	17th	7
1999-00	82	302	59	19.5	4th	7	1999-00	82	335	52	84.5	14th	3
2000-01	82	363	80	22.0	3rd	11	2000-01	82	342	59	82.7	19th	11
2001-02	82	344	62	18.0	5th	7	2001-02	82	315	41	87.0	2nd	7
2002-03	82	363	68	18.7	6th	6	2002-03	82	359	63	82.5	21st	5 7
2003-04	82	363	74	20.4	3rd	14	2003-04	82	357	58	83.8	16th	
2004-05 2005-06	 82	 473	89	 18.8	 9th	12	2004-05 2005-06	 82	 447	69	84.6	 6th	11
2005-06	82	374	79	21.1	4th	9	2005-06	82	353	70	80.2	24th	7
2000-07	82	335	49	14.6	28th	5	2000-07	82	301	56	81.4	21st	2
2007-08	82	318	50	15.7	T-25th		2007-08	82	318	64	79.9	21st	4
2009-10	82	310	56	18.1	15th	9	2009-10	82	303	60	80.2	21st	8
2010-11	82	265	49	18.5	11th	11	2010-11	82	314	75	76.1	30th	8
2010-11	82	223	49	18.4	T-9th	4	2010-11	82	277	47	83.0	12th	5
2012-13	48	140	21	15.0	24th	3	2012-13	48	183	36	80.3	T-20th	
2013-14	82	252	50	19.8	T-5th	1	2012-13	82	249	48	80.7	T-23rd	
2013-14	82	247	37	15.0	29th	2	2013-14	82	241	37	84.6	5th	4
2015-16	82	266	48	18.0	19th	9	2015-16	82	258	51	80.2	23rd	7
2016-17	82	239	30	12.6	30th	2	2016-17	82	274	64	76.6	29th	5
2017-18	82	296	65	22.0	8th	13	2017-18	82	269	45	83.3	4th	7
2018-19	82	286	63	22.0	7th	5	2018-19	82	272	58	78.7	25th	9

PLAYER	SEASON	G	PLAYER	SEASON	G	PLAYER	SEASON	G
Real Cloutier	1979-80	42	Michel Goulet	1985-86	53	Valeri Kamensky	1995-96	38
Marc Tardif	1979-80	33	Peter Stastny	1985-86	41	Peter Forsberg	1995-96	30
Jacques Richard	1980-81	52	Anton Stastny	1985-86	31	Adam Deadmarsh	1996-97	33
Anton Stastny	1980-81	39	Michel Goulet	1986-87	49	Joe Sakic	1998-99	41
Peter Stastny	1980-81	39	Michel Goulet	1987-88	48	Peter Forsberg	1998-99	30
Michel Goulet	1980-81	32	Peter Stastny	1987-88	46	Milan Hejduk	1999-00	36
Peter Stastny	1981-82	46	Walt Poddubny	1988-89	38	Joe Sakic	2000-01	54
Michel Goulet	1981-82	42	Peter Stastny	1988-89	35	Milan Hejduk	2000-01	41
Marc Tardif	1981-82	39	Joe Sakic	1989-90	39	Milan Hejduk	2002-03	50
Real Cloutier	1981-82	37	Joe Sakic	1990-91	48	Milan Hejduk	2003-04	35
Marian Stastny	1981-82	35	Owen Nolan	1991-92	42	Joe Sakic	2003-04	33
Michel Goulet	1982-83	57	Mats Sundin	1991-92	33	Joe Sakic	2005-06	32
Peter Stastny	1982-83	47	Joe Sakic	1992-93	48	Marek Svatos	2005-06	32
Marian Stastny	1982-83	36	Mats Sundin	1992-93	47	Joe Sakic	2006-07	36
Anton Stastny	1982-83	32	Owen Nolan	1992-93	36	Milan Hejduk	2006-07	35
Michel Goulet	1983-84	56	Scott Young	1992-93	30	Matt Duchene	2015-16	30
Peter Stastny	1983-84	46	Mats Sundin	1993-94	32	Nathan MacKinnon	2017-18	39
Wilf Paiement	1983-84	39	Mike Ricci	1993-94	30	Nathan MacKinnon	2018-19	41
Michel Goulet	1984-85	55	Owen Nolan	1994-95	30	Gabriel Landeskog	2018-19	34
Anton Stastny	1984-85	38	Joe Sakic	1995-96	51	Mikko Rantanen	2018-19	3
Peter Stastny	1984-85	32	Claude Lemieux	1995-96	39			

ALL-TIME SCORING LEADERS

	PLAYER	YEARS	GP	G	А	PTS	PIM	1ST FRANCHISE GOAL
1	Joe Sakic	20	1378	625	1016	1641	614	10/08/88 vs New Jersey
2	Peter Stastny	10	737	380	668	1048	687	10/26/80 vs Chicago
3	Michel Goulet	11	813	456	490	946	613	11/10/79 vs NY Rangers
4	Milan Hejduk	14	1020	375	430	805	316	10/10/98 vs Ottawa
5	Peter Forsberg	12	591	217	538	755	556	01/27/95 vs Buffalo
6	Anton Stastny	9	650	252	384	636	150	10/14/80 vs Colorado
7	Alex Tanguay	9	598	167	321	488	287	10/08/00 at Pittsburgh
8 9	Dale Hunter Paul Stastny	8 8	535 538	142 160	322 298	464 458	1562 264	10/29/80 vs Vancouver 10/21/06 at Montreal
10	Matt Duchene	9	586	178	250	428	144	10/17/09 at Detroit
11	Gabriel Landeskog	8	579	177	239	416	442	10/12/11 at Columbus
12	Valeri Kamensky	8	460	166	248	414	303	02/26/92 vs San Jose
13	Nathan MacKinnon	6	456	155	247	402	185	10/12/13 at Washington
14	Mats Sundin	4	324	135	199	334	317	10/04/90 vs Hartford
15	Tyson Barrie	8	484	75	232	307	163	02/18/13 vs Nashville
16	Alain Cote	10	696	103	190	293 288	383	01/20/80 vs Washington
17 18	Adam Deadmarsh Real Cloutier	7 4	453 236	138 122	150 162	284	723 94	01/27/95 vs Buffalo 10/10/79 vs Atlanta
19	John-Michael Liles	7	523	68	207	275	218	10/16/03 at Minnesota
20	Adam Foote	17	967	56	203	259	1279	01/14/92 vs Calgary
21	Sandis Ozolinsh	5	333	72	181	253	271	11/01/95 vs Calgary
22	Scott Young	5	359	113	134	247	112	10/10/92 vs Ottawa
23	Ryan O'Reilly	6	427	90	156	246	64	10/15/09 at Montreal
24	Marc Tardif	4	272	116	128	244	154	10/18/79 vs Colorado
25	Marian Stastny	4 9	252	98	143	241	89	10/08/81 vs Boston
26 27	Paul Gillis Mike Ricci	6	576 339	87 91	146 137	233 228	1354 389	03/20/83 vs Winnipeg 10/08/92 vs Buffalo
28	Owen Nolan	6	268	117	107	224	540	10/12/90 vs Buffalo
29	Wilf Paiement	5	280	102	121	223	621	03/09/82 vs Calgary
30	Chris Drury	4	314	85	137	222	189	10/18/98 vs Los Angeles
31	Claude Lemieux	5	297	106	106	212	381	10/11/95 vs Boston
32	Mikko Rantanen	4	239	80	129	209	112	11/11/16 vs Winnipeg
33 34	Rob Blake Andrew Brunette	5 3	322 246	62 70	146 135	208 205	278 98	02/25/01 vs Atlanta
35	Mario Marois	8	403	70 38	162	200	98 778	10/19/05 vs Los Angeles 10/14/81 vs Buffalo
36	Erik Johnson	9	514	57	139	196	312	02/22/11 at St. Louis
37	Wojtek Wolski	5	302	73	120	193	81	10/10/05 vs Calgary
38	Jacques Richard	4	186	79	103	182	126	02/18/80 vs Minnesota
39	Jeff Brown	5	237	53	117	170	166	02/28/86 vs Buffalo
40	Mike Hough	7	363	68	97	165	461	12/04/86 vs Boston
41 42	Marek Svatos Alexei Gusarov	6 11	316 565	96 38	68 121	164 159	207 301	04/02/04 at Columbus 02/07/91 vs Montreal
43	Brent Ashton	3	172	78	75	153	121	12/20/84 vs Detroit
44	Randy Moller	7	508	33	119	152	1002	10/11/80 vs Montreal
45	Carl Soderberg	4	321	57	94	151	106	10/30/15 at Carolina
46	Andrei Kovalenko	4	210	68	79	147	150	10/17/92 vs St. Louis
47 48	Stephane Yelle	8 9	516	54 34	90 107	144 141	256 431	11/01/95 vs Calgary
49	Curtis Leschyshyn Normand Rochefort	8	522 480	32	107	136	452	12/06/88 vs Calgary 12/30/80 vs NY Rangers
50	Robbie Ftorek	3	149	43	90	133	136	10/13/79 vs Montreal
51	Tony McKegney	4	203	69	63	132	124	10/18/83 vs Boston
52	Brett Clark	6	371	30	100	130	205	02/18/04 vs Edmonton
	Jean-Francois Sauve	4	192	41	89	130	47	12/06/83 vs Calgary
54 55	David Jones	6 3	272 225	70 59	56 65	126	84 137	03/11/08 at Atlanta 10/24/14 vs Vancouver
56	Jarome Iginla Cody McLeod	10	659	66	51	124 117	1359	12/27/07 vs Detroit
57	Claude Lapointe	6	256	40	73	113	299	01/08/91 vs Boston
	Martin Skoula	5	383	27	86	113	198	11/22/99 at Dallas
	Chris Stewart	3	166	52	61	113	165	12/09/08 vs Los Angeles
60	lan Laperriere	4	307	40	72	112	552	10/19/05 vs Los Angeles
61	John Mitchell Martin Rucinsky	5 5	326 183	45 35	61 71	106 106	183 139	01/19/13 at Minnesota 04/14/92 vs Buffalo
63	Robert Picard	4	289	25	71	104	299	12/10/85 vs Buffalo
00	Steven Reinprecht	3	165	40	64	104	38	03/08/01 at St. Louis
65	Tyler Arnason	3	223	31	71	102	56	10/14/06 vs Edmonton
	Steven Finn	10	605	29	73	102	1514	02/04/87 vs Montreal
67	Marc Fortier	5	196	42	59	101	124	03/08/88 vs Hartford
69	Pierre Lacroix	4 2	218	18	83	101 96	179	11/14/79 vs Minnesota
70	Ryan Smyth Rene Corbet	6	132 247	40 40	56 51	91	112 293	10/07/07 vs San Jose 01/02/94 vs Dallas
, 0	Craig Wolanin	7	364	24	67	91	398	11/10/90 vs Philadelphia
72	Blake Comeau	3	237	33	57	90	166	11/14/15 at Montreal
	Dave Pichette	4	189	16	74	90	275	12/10/80 vs Boston
74	Alexander Kerfoot	2	157	34	51	85	66	10/11/17 vs Boston
76	Jon Klemm	9 5	408 379	29 22	56 60	85 82	212 311	04/08/95 vs Ottawa 01/27/99 vs Anaheim
70	Greg de Vries Steve Duchesne	5 1	379 82	22	60 62	82 82	311 57	10/08/92 vs Ananeim 10/08/92 vs Buffalo
78	Jamie Hislop	2	130	38	42	80	21	10/28/79 vs Montreal
	Pat Price	5	255	8	72	80	497	03/29/83 vs Boston
80	Jamie McGinn	4	162	42	37	79	73	03/04/12 at Minnesota

ALL-TIME SCORING LEADERS

				_				
81	PLAYER Uwe Krupp	YEARS 4	GP 188	G 19	A 59	PTS 78	PIM 110	1ST FRANCHISE GOAL 01/31/95 vs Philadelphia
82	Gaetan Duchesne	2	150	32	59 44	78 76	139	10/24/87 vs Calgary
02	Derek Morris	2	144	17	59	76	115	11/4/02 vs Vancouver
	PA Parenteau	2 2 3	103	32	44	76	68	01/22/13 vs Los Angeles
85	Mike Eagles	3	224	34	41	75	180	10/13/85 vs Winnipeg
	Brett McLean	2	160	24	51	75	87	10/10/05 vs Calgary
	Walt Poddubny	1	72	38	37	75	107	10/08/88 vs New Jersey
88	Ray Bourque	2	94	15	58	73	54	03/10/00 at Edmonton
89	T.J. Galiardi	4	171	33	39	72	93	03/27/09 vs Vancouver
	Sylvain Lefebvre	5	351	11	61	72	192	02/23/95 vs Philadelphia
	Eric Messier	7	385	25	47	72	130	10/11/97 vs Phoenix
92 93	Shjon Podein	4	239	34	37	71	160	03/30/99 vs Calgary
93	Eric Lacroix	3	170 230	34 7	33 60	67	112 157	10/04/96 vs St. Louis
95	Ryan Wilson Dan Hinote	6 6	353	27	38	67 65	254	11/17/09 at Calgary 03/04/00 vs Tampa Bav
96	Mike Keane	4	223	27	37	64	153	12/15/95 vs Hartford
97	Dale Hoganson	3	168	7	56	63	79	10/28/79 vs Montreal
	Aaron Miller	8	311	17	46	63	179	10/11/96 vs Chicago
	Andre Savard	2	95	29	34	63	46	10/13/83 vs Hartford
100	Guy Lafleur	2	98	24	38	62	6	10/05/89 vs Buffalo
	Louis Sleigher	5	111	30	32	62	81	10/21/82 vs Pittsburgh
102	Nick Holden	3	214	21	40	61	74	11/10/13 vs. Washington
	Jeff Jackson	4	176	24	37	61	206	10/10/87 vs Boston
405	liro Jarvi	2	116	18	43	61	58	10/09/88 vs Minnesota
105	J.T. Compher	3	156	32	28 44	60	55	03/15/17 vs Detroit
	Bryan Fogarty Tony Hrkac	3 2	111 92	16 20	44	60 60	71 18	11/30/89 vs Montreal 12/14/89 vs Calgary
	Radim Vrbata	2	118	29	31	60	30	11/21/01 at NY Islanders
	Matt Nieto	3	181	26	34	60	26	01/17/17 vs Chicago
110	Jan Hejda	4	286	13	46	59	134	11/10/11 vs NY Islanders
111	Richard Leduc	2	97	24	34	58	55	10/21/79 vs Chicago
	Wally Weir	5	272	19	39	58	535	11/04/79 vs Detroit
113	Alan Haworth	1	72	23	34	57	112	10/10/87 vs Boston
	Keith Jones	3	102	28	29	57	147	11/06/96 vs San Jose
	Jason Lafreniere	2	96	23	34	57	12	10/13/86 vs Vancouver
116	Chris Simon	4	146	24	32	56	555	03/20/93 vs New Jersey
117	Sven Andrighetto	3	133	20	35	55	32	03/11/17 vs Ottawa
440	Lane Lambert	2 2	89	20	35	55	139	03/07/87 vs Buffalo
119 120	Steve Konowalchuk Scott Hannan	4	97 267	25 5	29 48	54 53	84 127	10/25/03 at Nashville 12/05/07 at Columbus
120	Kyle Quincey	3	154	11	42	53	154	10/08/09 at Nashville
	Pierre Turgeon	2	79	20	33	53	42	10/08/05 at Dallas
123	François Beauchemin	2	163	13	39	52	70	11/01/15 vs San Jose
120	Stephane Morin	3	84	15	37	52	46	11/11/90 vs Montreal
125	Mikhail Grigorenko	2	149	16	34	50	26	11/14/15 at Montreal
126	John Anderson	1	65	21	28	49	26	10/12/85 vs Toronto
	Patrice Brisebois	2	113	11	38	49	77	10/05/05 at Edmonton
	Tyson Jost	3	141	24	45	49	40	04/06/17 vs Minnesota
129	Bo Berglund	2 2	87	20	28	48	26	10/04/83 vs NY Islanders
130	Samuel Girard	2 2	150	7	40	47	12	02/01/18 at Edmonton
132	Michel Petit Bob Bassen	2	82 84	16 23	31 23	47 46	262 88	10/19/89 vs Chicago 01/25/94 vs Philadelphia
132	Mark Kumpel	3	129	23 19	23 27	46	59	12/29/84 vs Pittsburgh
	Ville Nieminen	3	104	24	22	46	68	11/18/00 at Los Angeles
	Risto Siltanen	3	79	12	34	46	38	03/14/86 vs Calgary
	Mikhail Tatarinov	2	94	13	33	46	100	10/10/91 vs Minnesota
	Nikita Zadorov	4	225	14	32	46	263	10/13/17 vs Anaheim
138	Ben Guite	3	168	19	26	45	93	01/09/07 vs Detroit
	Greg Paslawski	1	80	28	17	45	18	10/05/91 vs Hartford
	David Shaw	5	167	7	38	45	158	10/13/85 vs Winnipeg
	Colin Wilson	2	121	18	27	45	14	11/16/17 vs Washington
142	Andre Dupont	3	169	12	32	44	262	11/24/80 vs Los Angeles
144	Daniel Winnik	2	143	16	28	44	77	10/12/10 at Detroit
144	Karlis Skrastins	4 4	275	9 18	33 23	42 41	141 92	11/02/03 at NY Rangers
140	Pierre Aubry Brandon Yip	3	162 113	23	23 18	41	92 84	10/08/81 vs Boston 12/22/09 vs. Anaheim
147	Claude Loiselle		131	16	24	40	190	10/21/89 vs Minnesota
177	Brad Richardson	3	136	19	21	40	48	01/28/06 vs Vancouver
	Maxime Talbot	2 3 2	133	12	28	40	70	12/06/13 at Calgary
	Darcy Tucker	2	134	18	22	40	114	10/18/08 at Dallas
151	Antti Laaksonen	2	122	19	19	38	56	10/05/05 at Edmonton
	Jordan Leopold	3	122	13	25	38	52	01/26/07 vs Phoenix
153	Bruce Bell	1	75	6	31	37	44	10/20/84 vs Toronto
	lain Fraser	1	60	17	20	37	23	10/21/93 vs Chicago
	Miroslav Frycer	1	49	20	17	37	47	10/17/81 vs Toronto
157	Garry Lariviere	2 1	127 51	5 11	32 25	37 36	106	11/18/79 vs Toronto
157	Paul Kariya Peter Mueller	2	47	16	25	36	22 16	10/10/03 vs Chicago 03/03/10 at Anaheim
159	Kyle Cumiskey	5	132	9	26	35	48	01/06/07 at Minnesota
100	T.J. Hensick	3	99	11	24	35	16	12/01/07 at Los Angeles
	Kevin Porter	3	125	20	15	35	44	03/27/10 at Phoenix

	PLAYER	YEARS	GP	G	Α	PTS	PIM	1ST FRANCHISE GOAL
162	Ruslan Salei	3	101	8	26	34	105	03/01/08 vs Los Angeles
163	Ken McRae	5	126	13	20	33	326	01/19/89 vs New Jersey\
164	Tommy Albelin	2	74	5	27	32	74	10/08/87 vs Hartford
	Serge Bernier	2	78	10	22	32	49	10/18/79 vs Colorado
	Gino Cavallini	2	85	10	22	32	38	03/05/92 vs Hartford
	Shean Donovan	3	133	13	19	32	93	12/06/97 vs Vancouver
	Bob Fitchner	2	78	12	20	32	59	10/18/79 vs Colorado
	Scott Pearson	3	86	25	7	32	195	11/19/90 vs Montreal
	Teemu Selanne	1	78	16	16	32	32	10/16/03 at Minnesota
171	Brad Maxwell	1	50	7	24	31	119	01/31/85 vs Boston
172	Joe Cirella	2	95	6	24	30	126	10/17/89 vs Calgary
	Wendel Clark	1	37	12	18	30	45	01/27/95 vs Buffalo
	Cody McCormick	5	190	9	21	30	250	11/04/03 vs Minnesota
175	Andre Benoit	1	79	7	21	28	26	11/21/13 at Phoenix
	Jaroslav Hlinka	1	63	8	20	28	16	10/23/07 at Edmonton
	Kerry Huffman	2	81	4	24	28	82	10/10/92 vs Ottawa
	Dave Reid	2	138	12	16	28	49	11/13/00 at Calgary
400	Doug Smail	1	46	10	18	28	47	11/02/91 vs San Jose
180	Terry Carkner	1	63	3	24	27	159	01/06/88 vs Chicago
182	John Ogrodnick	1	32 82	11 11	16 15	27 26	4 58	01/18/87 vs Chicago
182	Matt Calvert		82 77		23	2 6	58 69	11/07/18 vs Nashville
	Gerry Hart	2 2	96	3 7	23 19		34	12/09/79 vs Los Angeles
	Zach Redmond Kevin Shattenkirk	1	96 46	7	19	26 26	20	11/08/14 at Philadelphia
100								11/17/10 vs San Jose
186	Patrik Nemeth	2	142 94	4	21	25	94	11/02/17 vs Carolina
	Jeff Finger	2 1		9 10	15 14	24	51 18	03/01/07 at Chicago
	Theoren Fleury		15 173			24	80	03/01/99 vs Edmonton
	Nate Guenin	3 2	104	3	21 21	24 24	165	02/28/14 vs. Phoenix 11/26/11 vs Edmonton
	Shane O'Brien			7				
	Herb Raglan	2	77 119		17 18	24 24	150 187	03/23/91 vs Hartford 03/15/83 vs St. Louis
193	Blake Wesley Mark Barberio	3 3	92	6 6	17	24 23	39	03/15/83 VS St. Louis 02/14/17 at New Jersev
193		2						
	Chuck Kobasew Basil McRae	3	95 75	12 14	11 9	23 23	72 277	10/15/11 at Montreal 12/15/81 vs NY Islanders
196	Gilbert Delorme	2	83	4	18	22	65	10/10/85 vs Chicago
130	Gord Donnelly	6	213	10	12	22	668	02/23/86 vs Winnipeg
	Matt Hunwick	4	128	3	19	22	40	02/24/12 at Columbus
	Jari Kurri	1	70	5	17	22	12	10/03/97 vs Calgary
	Rick Lapointe	2	65	4	18	22	71	11/10/82 vs Hartford
	Alain Lemieux	3	37	11	11	22	14	02/14/85 vs Philadelphia
	Kip Miller	2	49	9	13	22	19	02/10/91 vs Boston
	Mark Olver	3	74	10	12	22	39	03/17/11 at Calgary
	Ron Sutter	1	37	9	13	22	44	02/01/94 vs Hartford
205	Lucien Deblois	2	84	11	10	21	58	10/28/89 vs Edmonton
200	Steve Downie	3	33	3	18	21	58	02/24/12 at Columbus
	Tomas Fleischmann	1	22	8	13	21	8	12/10/10 at Atlanta
	Darin Kimble	3	105	10	11	21	448	01/17/89 vs New Jersey
	Jay McClement	2	104	11	10	21	43	04/01/11 at Phoenix
	Troy Murray	1	63	7	14	21	22	10/27/95 vs Buffalo
	Ryan O'Byrne	3	172	2	19	21	182	10/20/11 vs Chicago
	Jeff Odgers	3	205	8	13	21	634	11/05/97 vs NY Rangers
213	Paul Baxter	ĩ	61	7	13	20	145	10/24/79 vs Hartford
	Ken Quinney	3	59	7	13	20	23	10/22/86 vs Toronto
215	Jamie Baker	3	71	9	10	19	40	11/25/90 vs Los Angeles
	Gabriel Bourgue	3	119	7	12	19	22	01/06/18 vs Minnesota
	Ken Klee	1	81	3	16	19	68	11/02/06 at St. Louis
	Bill Lindsay	2	67	6	13	19	30	02/11/92 vs Washington
	Brian Willsie	5	115	8	11	19	43	10/23/01 vs Carolina
220	Rene Bourque	1	65	12	6	18	56	10/29/16 at Arizona
	Philippe Dupuis	3	86	6	12	18	46	11/06/10 vs Dallas
	Stefan Elliott	4	63	6	12	18	12	11/26/11 vs Edmonton
	David Karpa	4	79	5	13	18	175	10/09/93 vs Boston
	Andreas Martinsen	2	110	7	11	18	79	11/21/15 at Washington
	Dean McAmmond	1	41	10	8	18	10	12/06/02 vs Montreal
	Pierre Plante	1	69	4	14	18	68	10/28/79 vs Montreal
	Brian Rolston	1	50	8	10	18	12	11/19/99 vs NY Islanders
	Kurt Sauer	4	153	2	16	18	108	10/12/05 vs Nashville
	Mark Vermette	4	67	5	13	18	33	03/17/90 vs Philadelphia
230	Andre Dore	1	25	1	16	17	25	02/21/84 vs Montreal
	Steve Patrick	1	27	4	13	17	17	02/18/86 vs Los Angeles
	Patrick Roy (G)	8	478	0	17	17	152	
	Randy Velischek	2	117	4	13	17	64	12/18/90 vs Montreal
234	Patrick Bordeleau	3	129	8	8	16	185	04/11/13 at Los Angeles
	Jean Hamel	2	91	3	13	16	70	10/08/81 vs Boston
	Matt Hendricks	2	60	9	7	16	87	10/10/09 at Chicago
	Brad Larsen	5	92	4	12	16	60	03/28/02 at San Jose
	Scott Parker	6	237	5	11	16	538	11/16/00 at Phoenix
	Everett Sanipass	2	38	8	8	16	49	03/10/90 vs New Jersey
	Reggie Thomas	1	39	9	7	16	6	12/15/79 vs Detroit
	Nail Yakupov	1	58	9	7	16	26	10/09/17 at Boston

				_				
242	PLAYER Ian Cole	YEARS 1	GP 71	G 2	A 13	PTS 15	PIM 115	1ST FRANCHISE GOAL 11/02/18 at Vancouver
242	Dan Lambert	2	29	6	9	15	22	11/21/91 vs Montreal
	Mike McKee	ī	48	3	12	15	41	11/25/93 vs Los Angeles
245	Curt Brackenbury	1	63	6	8	14	55	11/22/79 vs Boston
	Marc-Andre Cliche	2	150	3	11	14	34	02/01/14 vs. Buffalo
	Chris Lindberg Jack Skille	1	37 74	6 8	8 6	14 14	12 11	10/10/93 vs Pittsburgh 10/16/15 at Anaheim
	Blair Stewart	1	30	8	6	14	15	12/06/79 vs St. Louis
	Pascal Trepanier	2	89	4	10	14	77	11/03/01 at Toronto
251	Shawn Anderson	1	31	3	10	13	21	12/31/90 vs NY Islanders
	Serge Aubin	3	82	6	7	13	70	04/07/00 at Calgary
	Chris Dingman	3	110	9	4	13	247	11/5/99 vs NY Rangers
	Riku Hahl Vaclav Nedorost	3 2	92 67	5 6	8 7	13 13	38 22	04/01/02 vs Nashville 10/03/01 at Pittsburgh
	Brad Stuart	2	71	3	10	13	16	01/08/15 vs Ottawa
	Fedor Tyutin	1	69	1	12	13	38	12/16/16 vs Florida
258	Mikkel Boedker	1	18	4	8	12	2	03/03/16 vs Florida
	Daniel Briere	1	57	8	4	12	18	10/13/14 at Boston
	Daniel Bouchard (G) Garth Butcher	5 1	225 34	0	12 9	12 12	69 67	10/26/93 at Chicago
	Dennis Everberg	2	70	3	9	12	10	11/02/14 vs Anaheim
	Martin Gelinas	ī	31	6	6	12	8	10/06/93 vs Ottawa
	David Latta	4	36	4	8	12	4	10/14/88 vs Buffalo
	Mike McNeill	2	40	3	9	12	12	03/23/91 vs Hartford
	Steve Moore	3	69	5	7	12	41	12/31/03 at Calgary
	Andrei Nikolishin Mark Rycroft	1	49 66	5 6	7 6	12 12	24 31	10/16/03 at Minnesota 11/01/06 at Columbus
	Trevor Stienburg	4	71	8	4	12	166	04/02/86 vs New Jersey
	Ossi Vaananen	3	139	2	10	12	127	11/17/06 at Columbus
	Patrick Wiercioch	1	57	4	8	12	23	10/17/16 at Pittsburgh
272	Wayne Babych	1	15	6	5	11	18	10/30/85 vs Hartford
	Brian Lawton Shawn Matthias	1	14 20	5	6 5	11 11	10 8	12/09/89 vs Philadelphia 02/24/16 vs San Jose
	David Van Der Gulik	4	42	6 2	9	11	10	11/04/10 vs. Vancouver
276	Greg Mauldin	i	29	5	5	10	8	11/12/10 at Columbus
	Warren Rychel	3	88	6	4	10	233	12/01/95 vs NY Rangers
	Cory Sarich	1	54	1	9	10	38	10/08/13 at Toronto
280	Tommy Sjodin Peter Andersson	1	22 12	1	9	10 9	18 4	03/05/94 vs Toronto
280	Matthew Barnaby	1	13	4	5	9	37	03/29/86 vs Los Angeles 03/12/04 at Phoenix
	Aaron Broten	i	20	5	4	9	6	10/07/90 vs Boston
	Ron Chipperfield	2	16	4	5	9	10	03/23/80 vs Vancouver
	Stephane Fiset (G)	6	188	0	9	9	20	
	Paul MacDermid	2	58	5	4 5	9	57 39	01/12/94 vs Vancouver
	Brad Malone Greg Malone	2	54 33	4	6	9	39 18	04/08/13 vs Calgary 02/02/86 vs Hartford
	Jimmy Mann	3	82	1	8	9	244	02/18/84 vs Minnesota
	Josef Marha	3	19	2	7	9	4	10/07/97 vs Boston
	Brad May	2	64	3	6	9	90	10/22/05 at Vancouver
	Aaron Palushaj Jeff Shantz	1	25 74	2	7	9	8 35	02/14/13 at Minnesota
	Wayne Van Dorp	2	28	4	6 5	9	139	10/27/02 vs Minnesota 11/21/90 vs Hartford
	John Wensink	ī	53	6	3	9	124	12/14/80 vs Edmonton
295	Joe Colborne	1	62	4	4	8	34	10/15/16 vs Dallas
	Richard David	3	31	4	4	8	10	04/04/82 vs Buffalo
	Bill Derlago Chris Durno	1 2	18 43	3	5 4	8	6 47	01/18/87 vs Chicago 12/26/09 vs. Dallas
	Mario Gosselin (G)	6	192	0	8	8	40	12/20/09 VS. Dallas
	Tim Hunter	1	48	5	3	8	94	10/22/92 vs Minnesota
	John Smrke	1	30	3	5	8	2	11/04/79 vs Detroit
	Gaston Therrien	3	22	0	8	8	12	
20.4	John Van Boxmeer	1	18	5	3	8	12	10/08/83 vs Buffalo
304	Bates Battaglia Bob Boughner	2	17 52	1	6 6	7 7	14 62	03/20/03 vs San Jose 01/03/06 vs Nashville
	Travis Brigley	1	36	3	4	7	10	11/02/03 at NY Rangers
	Peter Budaj (G)	6	242	Ō	7	7	12	
	Jean-Marc Gaulin	5	26	4	3	7	8	11/13/84 vs Los Angeles
	John Paddock	1	32	2	5	7	25	11/11/80 vs Boston
	Reggie Savage	1 2	17	3 1	4 6	7 7	16 235	10/18/93 vs Montreal
	Brent Severyn Rvan Stoa	2	101 37	4	3	7	200	01/21/97 vs Tampa Bay 04/09/10 vs. Chicago
	Tim Tookey	ī	12	1	6	7	4	01/22/83 vs Pittsburgh
	Tony Twist	4	151	0	7	7	433	
	Brad Werenka	1	11	0	7	7	8	
316	Sheldon Dries	1	40 37	3	3	6	26 47	11/01/18 at Calgary
	A.J. Greer Jonas Holos	3 1	37 39	1 0	5 6	6 6	47 10	02/20/19 vs. Winnipeg
	Daniel Poudrier	3	25	1	5	6	10	02/28/86 vs Buffalo
	John Tonelli	1	19	2	4	6	14	03/05/92 vs Hartford
	Semyon Varlamov (G)	8	389	0	6	6	18	
	Greg Zanon	1	44	0	6	6	28	

323	PLAYER David Aebischer (G)	YEARS 5	GP 174	G	A 5	PTS 5	PIM 28	1ST FRANCHISE GOAL
323	Andrew Agozzino	3	21	1	4	5	0	02/18/19 vs. Vegas
	Kim Clackson	1	61	0	5	5	204	
	Roland Cloutier	1	14 17	2	3	5	0 59	12/06/79 vs St. Louis
	Daniel Dore Mario Doyon	2 2	21	2	3 3	5 5	10	10/12/89 vs Philadelphia 03/07/90 vs Winnipeg
	Luc Dufour	1	30	2	3	5	27	11/14/84 vs St. Louis
	Ryan Graves	1	26	3	2	5	2	01/04/19 vs. NY Rangers
	Cody Goloubef	1	33	0	5	5	25	
	Jari Gronstrand Vladislav Kamenev	2 2	32 26	1 2	4 3	5 5	16 10	01/12/89 vs Philadelphia 11/01/18 at Calgary
	Joakim Lindstrom	1	16	2	3	5	0	10/13/11 at Ottawa
	Clint Malarchuk (G)	5	140	0	5	5	67	
	Christian Matte	4	22	2	3	5	10	12/29/96 vs Dallas
	Max Middenforf Dwayne Norris	3 2	10 17	1 2	4	5 5	4 6	12/17/86 vs Edmonton 03/07/94 vs New Jersey
	David Warsofsky	1	16	0	5	5	0	
340	Greg C. Adams	i	7	1	3	4	17	10/08/89 vs Hartford
	Craig Anderson (G)	2	104	0	4	4	20	
	Rick Berry Chris Bigras	2 2	76 46	0 1	4	4	98 18	03/01/16 at Minnesota
	Derick Brassard	1	20	4	0	4	8	02/25/19 vs. Florida
	Todd Gill	1	36	0	4	4	25	
	Rocco Grimaldi	2	10	1	3	4	2	10/28/17 vs Chicago
	Darby Hendrickson	1	20	1	3 2	4	6	03/08/04 at Vancouver
	Bill Huard Janne I aukkanen	1 2	7 14	2 1	3	4	13 4	04/08/95 vs Ottawa 12/09/95 vs Ottawa
	Anton Lindholm	3	62	Ó	4	4	16	
	Bryan Muir	3	62	1	3	4	32	03/30/02 at Phoenix
	Yves Sarault	2	30	3	1	4	6	01/15/97 vs Tampa Bay
	Daniel Tjarnqvist Ron Tugnutt (G)	1 5	37 153	2	2	4 4	8 4	11/26/08 vs St. Louis
	Chris Wagner	1	26	4	0	4	9	11/25/15 vs Ottawa
	Landon Wilson	2	16	2	2	4	29	11/29/95 vs New Jersey
	Peter Worrell	1	49	3	1	4	179	12/31/03 at Calgary
358	Dave Andreychuk	1	14 55	1	2	3	2 147	04/05/00 at Edmonton
	Jim Cummins Bobby Dollas	2	25	0	3	3	18	10/28/03 vs Calgary
	Jim Dowd	1	18	2	1	3	2	03/25/06 at St. Louis
	Anders Eldebrink	1	12	1	2	3	8	02/06/83 vs Washington
	Tom Fitzgerald	1	11	2	1	3	22	03/28/98 vs Anaheim
	Jere Gillis Chris Gratton	1	12 13	2	1	3	18	01/09/82 vs Boston 03/16/04 at Montreal
	Barry Legge	i	31	0	3	3	18	
	Francois Leroux	1	50	1	2	3	140	01/08/98 vs Vancouver
	Peter Loob	1	8 14	1 0	2	3	0 33	10/20/84 vs Toronto
	Bryan Marchment Andrei Mironov	1	10	1	2	3	33 12	11/18/17 at Nashville
	Calvin Pickard (G)	3	86	Ö	3	3	2	
	Nolan Pratt	1	46	1	2	3	40	03/06/01 at Atlanta
	Jean-Marc Richard Cam Russell	2	5	2	1 2	3	2 84	02/02/88 vs Buffalo
	John Slaney	i	35 7	0	3	3	84 4	12/08/98 vs NY Islanders
	Wyatt Smith	i	25	0	3	3	8	
	Greg Smyth	4	53	0	3	3	265	
	Jose Theodore (G)	3	91 39	0	3	3	8 12	00/14/10 -+ \\\\\\\\\\\\\\\\\\\\\\\\\\\\\\\\\\\
380	Dominic Toninato Wade Belak	2	39 35	1	2	3 2	109	02/14/19 at Winnipeg 10/22/97 vs Washington
000	Andrew Bodnarchuk	1	21	ò	2	2	6	
	Craig Billington (G)	3	67	0	2	2	6	
	Paul Brousseau	1	8	1	1	2	2	01/10/96 vs Florida
	Marc Denis (G) Kelly Fairchild	3 1	28 10	0	2	2 2	6 2	01/09/02 vs Chicago
	Ron Hextall (G)	i	54	0	2	2	56	01/05/02 vs Gilicayo
	Joey Hishon	i	13	1	1	2	0	04/07/15 vs Nashville
	Dean Hopkins	1	5	0	2	2	4	
	Terry Johnson	4 2	25 78	0	2	2 2	55 164	10/00/00 -1 0-1
	David Koci John Kordic	1	19	0	2	2	115	10/28/09 at Calgary
	Jordan Krestanovich	2	22	0	2	2	6	
	Stu Kulak	1	14	1	1	2	28	11/14/87 vs Los Angeles
	Ron Low (G)	1	15	0	2	2	0	00/04/10 -+ 11 1 11
	Justin Mercier Lee Norwood	1 2	9 13	1	1	2	0 11	02/04/10 at Nashville 10/12/80 vs Vancouver
	Borna Rendulic	2	14	1	1	2	6	12/31/14 vs Philadelphia
	Jaroslav Sevcik	1	13	0	2	2	2	
	Doug Shedden	1	16	0	2	2	8	
	Duncan Siemens Charlie Stephens	3 2	20 8	1 0	1 2	2	25 4	02/28/18 vs Calgary
	Paul Stewart	1	8 21	2	0	2	74	03/23/80 vs Vancouver
		•		-		-		

	PLAYER	YEARS	GP	G	Α	PTS	PIM	1ST FRANCHISE GOAL
	Daniel Vincelette	2	27	0	2	2	63	
	Tomas Vincour Richard Zemlak	2 1	9 21	0	2	2	4 47	
406	Niklas Andersson	1	3	0	1	1	2	
400	Jonathan Bernier (G)	i	37	0	i	i	0	
	Reto Berra (G)	3	35	0	1	1	2	
	Gilles Bilodeau	1	9	0	1	1	25	
	Paul Carey	2	22	0	1	1	0	
	Ted Crowley Jeff Daw	1	7 1	0	1	1	2	
	Michel Dion (G)	2	62	0	i	i	8	
	Leonard Esau	1	4	0	1	1	2	
	John Garrett (G)	2	29	0	1	1	2	
	Cameron Gaunce	1 2	11 33	1	0	1	16	02/16/11 vs. Pittsburgh
	Eric Gelinas Brandon Gormley	1	26	0	1	1	12 8	
	Freddie Hamilton	i	17	1	Ö	i	0	03/19/15 at Arizona
	Dave Hannan	1	4	1	0	1	2	04/11/96 vs St. Louis
	Samuel Henley	1	1	1	0	1	2	12/01/16 vs Columbus
	Pat Hickey	1	7	0	1	1	4 25	
	Claude Julien David Liffiton	1	14 4	0 1	0	1 1	25 17	10/30/10 vs. Columbus
	Vitaly Kolesnik (G)	i	8	Ó	1	i	2	
	Ray Macias	1	6	0	1	1	0	
	Bob Mason (G)	1	22	0	1	1	2	
	Chris McAllister	2	48	0	1	1	88	
	Anders Myrvold Tom Preissing	1	4 4	0	1	1 1	6 0	
	Michel Plasse (G)	2	41	0	i	i	0	
	Bernie Saunders	2	10	0	1	i	8	
	Michael Sgarbossa	2	9	0	1	1	14	
	D.J. Smith	1	34	1	0	1	55	01/23/03 vs Columbus
	Dennis Sobchuk	1	2	1 0	0 1	1 1	2	03/20/83 vs Winnipeg
	Greg Tebbutt Ed Ward	1	7	1	Ó	i	5	11/02/93 vs Tampa Bay
438	Sami Aittokallio (G)	2	0	0	0	Ö	0	
	Mark Alt	2	9	0	0	0	0	
	Yuri Babenko	1	3	0	0	0	0	
	Joel Baillargeon Don Barber	1	5 2	0	0	0	4 0	
	Shawn Belle	1	4	0	0	0	2	
	Michel Bolduc	2	10	0	0	0	6	
	Dennis Bonvie	1	1	0	0	0	0	
	Johnny Boychuk	1	4	0	0	0	0	
	Richard Brennan Evan Brophey	1	2	0	0	0	0	
	Steve Brule	i	2	0	0	0	0	
	Mario Brunetta (G)	3	40	Ō	Ō	0	16	
	Jeff Buchanan	1	6	0	0	0	6	
	Jordan Caron	1	19	0	0	0	2	
	Stephane Charbonneau Colby Cohen	1	2	0	0	0	0 4	
	Mike Connolly	i	2	0	0	0	2	
	Jacques Cloutier (G)	4	58	0	0	0	12	
	Alain Cote	1	6	0	0	0	4	
	Marko Dano	1	8 1	0	0	0	7 0	
	Jim Dobson Brian Elliott (G)	1	12	0	0	0	0	
	David Farrish	i	4	0	Ő	0	0	
	Brian Ford (G)	1	3	0	0	0	0	
	Pavel Francouz (G)	1	2	0	0	0	0	
	Mike Gaul	1	1 72	0	0	0	0 10	
	J.S. Giguere (G) Scott Gordon (G)	2	23	0	0	0	0	
	Ron Grahame (G)	1	8	0	0	0	2	
	Wayne Groulx	1	1	0	0	0	0	
	Philipp Grubauer (G)	1	37	0	0	0	0	
	Stephane Guerard	2	34 3	0	0	0	40	
	Roger Hagglund Andrew Hammond (G)	1	1	0	0	0	0	
	Darren Haydar	i	i	0	0	0	0	
	Paul Healey	1	2	0	0	0	14	
	Sami Helenius	1	33	0	0	0	46	
	Yves Heroux	1	1	0	0	0	0	
	Goran Hogosta (G) Mike Hurlbut	1	21 1	0	0	0	0	
	Kevin Kaminski	2	6	0	0	0	45	
	Darius Kasparaitis	1	11	0	0	0	19	
	Mikhail Kuleshov	1	3	0	0	0	0	
	Francois Lacombe	1	3	0	0	0	2	
	Per Ledin	1	3	U	0	U	2	

528

PLAYER	YEARS	GP	G	Α	PTS	PIM	1ST FRANCHISE GOAL
Fd Lee	1	2	0	0	0	5 F IIVI	
Aaron MacKenzie	i	5	0	0	0	0	
Jacques Mailhot	i	5	0	0	0	33	
Bruce Major	i	4	0	0	0	0	
David Marcinyshyn	i	5	0	0	0	26	
Spencer Martin (G)	i	3	0	0	0	0	
Terry Martin	i	3	0	0	0	0	
Greg Millen (G)	i	18	0	0	0	0	
Sergei Mylnikov (G)	i	10	0	0	0	0	
Mike Natyshak	i	4	0	0	0	0	
Lawrence Nycholat	i	5	0	0	0	0	
Logan O'Connor	1	5	Õ	0	Ô	o	
Wes O'Neill	2	5	0	0	0	6	
Jaroslav Obsut	1	3	0	0	0	0	
George Parros	2	0	0	0	0	0	
Jeff Paul	1	2	0	0	0	7	
Derek Peltier	2	14	0	0	0	2	
Joel Prpic	1	3	0	0	0	2	
Serge Roberge	i	9	0	0	0	24	
Andrew Raycroft (G)	i	31	0	0	0	2	
Jean-Marc Routhier	i	8	0	0	0	9	
Andy Rymsha	i	6	0	0	0	23	
Tommy Salo (G)	i	5	0	0	0	0	
Philippe Sauve (G)	i	17	0	0	0	2	
Paxton Schulte	i	1/	0	0	0	2	
Richard Sevigny (G)	4	35	0	0	0	30	
Scott Shaunessy	2	7	0	0	0	23	
Rob Shearer	1	2	0	0	0	0	
Ben Smith	i	4	0	0	0	0	
Colin Smith	i	1	0	0	0	0	
Dan Smith	2	15	0	0	0	9	
Jeremy Smith (G)	1	10	0	0	0	0	
Garth Snow (G)	2	7	0	0	0	2	
John C. Stewart	1	2	0	0	0	0	
Karl Stollery	2	7	0	0	0	4	
Ben Street	2	10	0	0	0	4	
Rick Tabaracci (G)	1	2	0	0	0	0	
Christian Tanguay	i	2	0	0	0	0	
John Tanner (G)	3	21	0	0	0	6	
Jocelyn Thibault (G)	3	57	0	0	0	2	
Yvon Vautour	1	5	0	0	0	2	
Mike Vernace	1	12	0	0	0	8	
Tyler Weiman (G)	1	12	0	0	0	8	
Brian White	1	2	0	0	0	0	
Roman Will (G)	1	0	0	0	0	0	
nullali Will (G)	1	U	U	U	U	U	

ALL-TIME GOALTENDERS

NAME	GP	MIN	GA	S0	EN	GAA	SV %	W-L-T
David Aebischer	174	9992	391	13	18	2.35	.915	89-58-14
Sami Aittokallio	2	89	5	0	0	3.37	.884	0-1-0
Craig Anderson	104	6045	285	7	11	2.83	.911	51-40-10
Jonathan Bernier	37	2001	95	2	2	2.85	.913	19-13-3
Reto Berra	35	1541	69	3	5	2.69	.915	10-13-2
Craig Billington	67	3448	150	2	5	2.61	.910	30-23-7
Daniel Bouchard	226	13370	802	5	7	3.60	.877	107-80-36
Mario Brunetta	40	1967	128	0	3	3.90	.868	12-17-1
Peter Budai	242	13313	627	9	32	2.83	.901	101-91-27
Jacques Cloutier	58	2803	183	0	3	3.92	.881	12-26-7
Marc Denis	28	1480	63	3	3	2.55	.916	10-10-4
Michel Dion	62	3461	232	2	7	4.02		15-33-9
Brian Elliott	12	690	44	0	1	3.83	.891	2-8-1
Stephane Fiset	188	10384	575	6	16	3.32	.892	84-67-22
Brian Ford	3	123	13	0	0	6.34	.814	1-1-0
Pavel Francouz	2	61	2	0	1	1.97	.943	0-2-0
John Garrett	29	1673	126	0	4	4.52	.868	10-13-5
J.S. Giguere	72	3940	165	4	9	2.51	.914	31-21-8
Scott Gordon	23	1082	101	0	3	5.60	.828	2-16-0
Mario Gosselin	192	10525	643	6	9	3.67	.870	79-82-12
Ron Grahame	8	439	40	0	1	5.47		1-5-1
Philipp Grubauer	37	2021	89	3	4	2.64	.917	18-9-5
Andrew Hammond	1	58	2	0	0	2.07	.939	0-1-0
Ron Hextall	54	2988	172	0	3	3.45	.888	29-16-5
Goran Hogosta	21	1199	83	1	3	4.15		5-12-3
Vitaly Kolesnik	8	370	20	0	0	3.24	.888	3-3-0
Ron Low	15	828	51	0	1	3.70		5-7-2
Clint Malarchuk	139	7984	482	5	1	3.62	.881	62-53-18
Spencer Martin	3	179	13	0	0	4.36	.865	0-2-1
Bob Mason	22	1168	92	0	1	4.73	.852	5-14-1
Greg Millen	18	1080	95	0	3	5.28	.849	3-14-1
Sergei Mylnikov	10	568	47	0	1	4.96	.855	1-7-2
Calvin Pickard	86	4700	217	3	18	2.77	.914	28-44-6
Michel Plasse	41	2321	153	0	3	3.96		12-17-10
Andrew Raycroft	31	1722	90	0	4	3.14	.892	12-16-0
Patrick Roy	478	28317	1070	37	34	2.27	.918	262-140-65
Tommy Salo	5	304	12	0	0	2.37	.912	1-3-1
Philippe Sauve	17	986	50	0	2	3.04	.896	7-7-3
Richard Sevigny	35	1716	106	1	0	3.71	.866	13-13-3
Jeremy Smith	10	543	32	0	3	3.54	.888	1-6-1
Garth Snow	7	398	27	0	0	4.07	.858	4-3-0
Rick Tabaracci	2	60	2	0	0	2.00	.889	1-0-0
John Tanner	21	1084	65	1	1	3.60	.883	2-11-5
Jose Theodore	91	5072	233	3	10	2.76	.902	42-39-5
Jocelyn Thibault	57	2960	146	1	3	2.96	.897	23-19-7
Ron Tugnutt	153	8356	568	1	13	4.08	.875	35-83-19
Semyon Varlamov	389	22255	1009	21	61	2.72	.915	183-156-38
Tyler Weiman	1	16	0	0	0	0.00	1.000	0-0-0
Roman Will	1	18	1	0	0	3.33	.667	0-0-0

OVERTIME RESULTS

1983-84 (0-5-10)

Date, Opponent	Result	OT Goal
Oct. 13, 1983 at Hartford	T, 4-4	-
Oct. 29, 1983 at Detroit	L, 3-4	Manno 0:21
Nov. 5, 1983 vs. NY Rangers	T, 4-4	-
Nov. 19, 1983 vs. Hartford	T, 4-4	-
Nov. 20, 1983 at NY Rangers	L, 5-6	Andersson 0:08
Jan. 14, 1984 vs. Philadelphia	T, 3-3	-
Jan. 21, 1984 vs. Chicago	T, 4-4	-
Jan. 29, 1984 at Hartford	T, 5-5	-
Feb. 25, 1984 vs. St. Louis	T, 3-3	-
March 4, 1984 at Buffalo	T, 1-1	-
March 11, 1984 at Winnipeg	L, 5-6	Hawerchuk 0:42
March 13, 1984 vs. Edmonton	L, 5-6	Coffey 4:35
March 18, 1984 at Minnesota	T, 5-5	- 1
March 24, 1984 vs. Hartford	L, 2-3	Currie 0:46
March 25, 1984 at Hartford	T. 6-6	-

1984-85 (3-2-9)

Date, Opponent		OT Goal
Oct. 26, 1984 vs. Toronto	T, 2-2	
Nov. 13, 1984 vs. Los Angeles	L, 4-5	Nicholls 2:57
Nov. 20, 1984 vs. Chicago	W, 3-2	Goulet 1:17
Nov. 25, 1984 at NY Rangers	W, 3-2	Hunter 3:36
Dec. 3, 1984 vs. Boston	T, 3-3	-
Dec. 6, 1984 at Philadelphia	T, 1-1	-
Dec. 9, 1984 at Buffalo	T, 4-4	-
Dec. 13, 1984 at Boston	T, 5-5	-
Dec. 23, 1984 at Chicago	W, 3-2	Gillis, 3:33
Dec. 31, 1984 at Montreal	T, 4-4	-
Jan. 22, 1985 vs. Toronto	T, 2-2	-
Feb. 9, 1985 vs. New Jersey	T, 2-2	-
March 9, 1985 at Calgary	T, 2-2	-
March 15, 1985 vs. Winnipeg	L, 2-3	MacLean 4:41

1985-86 (4-1-6)

Feb. 1, 1986 vs. Philadelphia Feb. 9, 1986 at Boston	T, 4-4 T, 1-1 W, 5-4 W, 3-2 T, 6-6 T, 2-2 W, 4-3	Gillis 4:57 Ashton 3:59 - P. Stastny 4:49
	W, 4-3 L, 3-4	P. Stastny 4:49 Preston 4:56 Eagles 3:28

1986-87 (0-4-10)

Date, Opponent	Result	OT Goal
Oct. 11, 1986 vs. Minnesota	T, 4-4	-
Oct. 21, 1986 vs. Washington	T, 4-4	-
Nov. 1, 1986 at Hartford	T, 2-2	-
Nov. 2, 1986 vs. Hartford	T, 3-3	-
Nov. 18, 1986 vs. NY Islanders	L, 3-4	Bossy 4:45
Dec. 21, 1986 at Winnipeg	T, 4-4	-
Dec. 27, 1986 vs. New Jersey	T, 2-2	-
Jan. 8, 1987 at New Jersey	T, 4-4	-
Jan. 24, 1987 vs. NY Islanders	L, 1-2	Haanpaa 2:28
Feb. 17, 1987 vs. Winnipeg	T, 3-3	-
Feb. 21, 1987 at St. Louis	L, 3-4	Paslawski 1:23
Mar. 7, 1987 vs. Buffalo	T, 5-5	-
Mar. 21, 1987 vs. Philadelphia	T, 2-2	-
March 26, 1987 at Philadelphia	L, 2-3	Poulin 3:22

1987-88 (2-2-5)

Date, Opponent Oct. 10, 1987 vs. Boston Oct. 16, 1987 at Buffalo Oct. 31, 1987 vs. Pittsburgh Nov. 23, 1987 vs. Montreal Dec. 11, 1987 at Winnipeo	W, 6-5 T, 2-2 L, 4-5	OT Goal Moller 2:56 - Simpson 4:05 A. Stastny 1:44
Jan. 19, 1988 vs. Edmonton Feb. 7, 1988 vs. Chicago March 19, 1988 vs. Calgary March 31, 1988 at Philadelphia	T, 4-4 T, 5-5 L, 4-5	- Loob 2:43

1988-89 (2-1-7)

Date, Opponent	Result	OT Goal
Oct. 29, 1988 vs. NY Islanders	W, 3-2	Albelin 2:33
Nov. 13, 1988 at Chicago	T, 5-5	-
Nov. 15, 1988 vs. Boston	T, 5-5	-
Dec. 17, 1988 at Boston	T, 2-2	-
Dec. 28, 1988 vs. Hartford	T, 4-4	-
Jan. 10, 1989 vs. Washington	T, 4-4	-
Jan. 14, 1989 vs. Buffalo	T, 1-1	-
Jan. 28, 1989 at Hartford	W, 3-2	Fortier 0:32
March 16, 1989 at Boston	T, 2-2	-
March 30, 1989 at St. Louis	1.3-4	Paslawski 1:3

1989-90 (0-1-7)

Date, Opponent	Result	OT Goal
Oct. 17, 1989 vs. Calgary	T, 8-8	-
Nov. 21, 1989 vs. Calgary	T, 4-4	-
Dec. 5, 1989 vs. Boston	T, 3-3	-
Dec. 9, 1989 vs. Philadelphia	T, 6-6	-
Dec. 17, 1989 at Vancouver	T, 2-2	-
Dec. 16, 1989 vs. Hartford	T, 3-3	-
March 3, 1990 vs. Buffalo	T, 3-3	-
March 24, 1990 vs. Toronto	L, 3-4	Osborne 0:49

1990-91 (1-3-14)

Date, Opponent	Result	OT Goal
Oct. 4, 1990 at Hartford	T, 3-3	-
Oct. 13, 1990 vs. Buffalo	T, 4-4	-
Oct. 16, 1990 vs. Hartford	T, 1-1	-
Nov. 11, 1990 at Montreal	L, 4-5	Lefebvre 4:07
Nov. 21, 1990 at Hartford	T, 4-4	-
Nov. 25, 1990 vs. Los Angeles	T, 4-4	-
Dec. 2, 1990 vs. Calgary	T, 5-5	-
Dec. 10, 1990 at Vancouver	W, 3-2	Sakic 4:05
Dec. 19, 1990 at Montreal	T, 1-1	-
Jan. 12, 1991 vs. St. Louis	T, 4-4	-
Jan. 22, 1991 vs. Toronto	T, 4-4	-
Feb. 12, 1991 vs. Buffalo	T, 4-4	-
Feb. 14, 1991 at Chicago	L, 1-2	Roenick 1:26
Feb. 18, 1991 at Vancouver	T, 3-3	-
March 2, 1991 vs. Hartford	T, 3-3	-
March 19, 1991 vs. Edmonton	L, 6-7	Messier 4:34
March 21, 1991 at Boston	T, 3-3	-
March 28, 1991 at Buffalo	T, 4-4	-

1991-92 (0-5-12)

Date, Opponent		OT Goal
Oct. 13, 1991 vs. NY Islanders	T, 1-1	-
Oct. 23, 1991 at Montreal	L, 2-3	Svoboda 3:22
Nov. 27, 1991 at Buffalo	T, 4-4	-
Dec. 5, 1991 at Boston	T, 2-2	-
Dec. 19, 1991 at Calgary	T, 5-5	-
Dec. 22, 1991 at Vancouver	T, 6-6	-
Jan. 31, 1992 at Winnipeg	T, 4-4	-
eb. 15, 1992 at Montreal	T, 4-4	-
eb. 20, 1992 at Pittsburgh	T, 4-4	-
eb. 23, 1992 at Montreal	T, 3-3	-
March 3, 1992 vs. Buffalo	T, 4-4	-
March 7, 1992 vs. Detroit	T, 4-4	-
March 14, 1992 vs. Boston	L, 4-5	Carpenter 1:27
March 17, 1992 at Toronto	L, 3-4	Anderson 2:08
March 26, 1992 vs. Chicago	L, 4-5	Goulet 4:25
March 31, 1992 vs. Boston	L, 4-5	Hughes 4:24
April 12, 1992 at Boston	T, 1-1	- "

1992-93 (4-1-10)

1002 00	 - - - - - - - - 	10)
Date, Opponent	Result	OT Goal
Oct. 21, 1992 at St. Louis	T, 5-5	-
Nov. 3, 1992 at Hartford	T, 3-3	-
Nov. 8, 1992 vs. Calgary	T, 5-5	-
Nov. 12, 1992 at Pittsburgh	T, 4-4	-
Nov. 25, 1992 at Buffalo	T, 1-1	-
Nov. 26, 1992 at Toronto	W, 5-4	Nolan 0:23
Dec. 3, 1992 at Philadelphia	L, 2-3	Boivin 2:03
Dec. 12, 1992 at San Jose	W, 8-7	Young 4:19
Dec. 13, 1992 at Vancouver	T, 3-3	- "
Jan. 7, 1993 at Boston	W, 3-2	Kovalenko 1:35
Jan. 26, 1993 vs. Boston	T, 4-4	-
Jan. 29, 1993 at Washington	T, 3-3	-
Feb. 12, 1993 at Calgary	T, 4-4	-
Feb. 14, 1993 at Edmonton	W, 3-2	Sundin 2:28
March 4, 1993 at Chicago	T, 3-3	-

1993-94 (0-0-8)

1000 01	100	<u> </u>
Date, Opponent	Result	OT Goal
Oct. 6, 1993 at Ottawa	T, 5-5	-
Nov. 20, 1993 vs. Winnipeg	T, 5-5	-
Nov. 23, 1993 vs. New Jersey	T, 1-1	-
Nov. 27, 1993 vs. Buffalo	T, 2-2	-
Dec. 7, 1993 vs. Calgary	T, 4-4	-
March 7, 1994 at New Jersey	T, 2-2	-
March 10, 1994 vs. Montreal	T, 4-4	-
April 5, 1994 vs. Florida	T, 3-3	-

1994-95 (1-0-5)

Date, Opponent	Result	OT Goal
Feb. 23, 1995 vs. Philadelphia	T, 6-6	-
Feb. 25, 1995 vs. Boston	T, 1-1	-
March 4, 1995 vs. Buffalo	T, 1-1	-
March 20, 1995 vs. Florida	W, 5-4	Nolan 2:33
April 8, 1995 at Ottawa	T, 2-2	-
April 26, 1995 vs. Montreal	T, 1-1	-

1995-96 (2-3-10)

Date, Opponent	Result	OT Goal
Oct. 9, 1995 vs. Pittsburgh	T, 6-6	-
Nov. 9, 1995 vs. Dallas	T, 1-1	-
Nov. 20, 1995 at Edmonton	T, 3-3	-
Nov. 25, 1995 at Montreal	T, 2-2	-
Nov. 29, 1995 at New Jersey	L, 3-4	Richer 0:57
Dec. 23, 1995 at Los Angeles	T, 2-2	-
Jan. 4, 1996 vs. Philadelphia	T, 2-2	-
Jan. 10, 1996 vs. Florida	T, 4-4	-
Jan. 14, 1996 vs. Calgary	T, 4-4	-
Jan. 25, 1996 vs. Vancouver	T, 2-2	-
Jan. 27, 1996 at San Jose	W, 4-3	Kamensky 2:49
Feb. 7, 1996 vs. Tampa Bay	T, 4-4	- '
Feb. 9, 1996 vs. Hartford	L, 2-3	Burt 3:24
Feb. 16, 1996 at Florida	W, 5-4	Keane 0:55
April 14, 1996 vs. Los Angeles	L, 4-5	Perreault 4:12

1996-97 (3-3-9)

Date, Opponent Oct. 10, 1996 vs. Anaheim Nov. 2, 1996 vs. Buffalo Nov. 3, 1996 at Anaheim Nov. 16, 1996 vs. Hartford Dec 18, 1996 at Edmonton Jan. 4, 1997 at Edmonton Jan 6, 1997 at NY Rangers	T, 6-6 T, 0-0 T, 1-1 T, 4-4 T, 4-4 T, 4-4 T, 2-2	-
Nov. 3, 1996 at Anaheim Nov. 16, 1996 vs. Hartford Dec 18, 1996 at Edmonton Jan. 4, 1997 at Edmonton	T, 1-1 T, 4-4 T, 4-4 T, 4-4 T, 2-2 T, 1-1 L, 2-3 W, 4-3	-

1997-98 (2-3-17)

Date, Opponent	Result	OT Goal
Oct. 1, 1997 at Dallas	T, 2-2	-
Oct. 11, 1997 vs. Phoenix	T, 3-3	-
Oct. 17, 1997 at Calgary	L, 5-6	Nylander 4:40
Oct. 19, 1997 at Vancouver	T, 4-4	-
Oct. 23, 1997 vs. Los Angeles	L, 1-2	Robitaille 2:43
Oct. 24, 1997 vs. Carolina	T, 3-3	-
Oct. 30, 1997 at St. Louis	T, 2-2	-
Nov. 1, 1997 vs. Calgary	T, 3-3	-
Nov. 18, 1997 at Washington	T, 6-6	-
Nov. 26, 1997 at Tampa Bay	T, 3-3	-
Dec. 10, 1997 at Toronto	T, 2-2	-
Dec. 17, 1997 vs. Detroit	T, 2-2	-
Dec. 19, 1997 vs. Pittsburgh	T, 3-3	-
Dec. 29, 1997 vs. Montreal	T, 1-1	-
Jan. 2, 1998 at Buffalo	T. 2-2	-
Jan. 3, 1998 at Pittsburgh	W, 5-4	Kamensky 3:04
Jan. 8, 1998 vs. Vancouver	T, 4-4	- '
Jan. 10, 1998 vs. Ottawa	T, 3-3	-
Jan. 15, 1998 vs. San Jose	T, 2-2	-
Jan. 26, 1998 vs. Edmonton	W, 2-1	Lacroix 1:49
March 2, 1998 vs. Edmonton	L, 4-5	Fraser 0:11
April 13, 1998 at Anaheim	T, 2-2	-

1998-99 (2-0-10)

1990-99	2-0-	10)
Date, Opponent	Result	OT Goal
Oct. 18, 1998 at Los Angeles	T, 5-5	-
Nov. 10, 1998 at Phoenix	T, 1-1	-
Dec. 14, 1998 vs. St. Louis	T, 0-0	-
Jan. 6, 1999 vs. Florida	T, 2-2	-
Jan. 10, 1999 at Chicago	W, 3-2	Lemieux 3:31
Feb. 14, 1999 vs. Philadelphia	T, 4-4	-
Feb. 19, 1999 at Nashville	T, 4-4	-
Feb.21, 1999 at Dallas	T, 1-1	-
Feb. 23, 1999 vs. Vancouver	T, 4-4	-
March 9, 1999 at Washington	W, 3-2	Ozolinsh 0:19
March 20, 1999 vs. Chicago	T, 5-5	-
March 30, 1999 vs. Calgary	T. 3-3	-

^{* -} Denotes shootout Note: OT losses counted as a point starting in 1999-00

1999-00 (5-1-11)

Date, Opponent	Result	OT Goal
Oct. 8, 1999 at Pittsburgh	T, 3-3	-
Oct. 11, 1999 at Boston	T, 3-3	-
Oct. 23, 1999 at Atlanta	W, 3-2	Sakic 0:40
Oct. 28, 1999 at Philadelphia	L, 4-5	Zelepukin 4:51
Nov. 15, 1999 at Vancouver	T, 2-2	-
Nov. 22, 1999 at Dallas	W, 3-2	Deadmarsh 0:34
Dec. 12, 1999 at Vancouver	W, 3-2	Hejduk 1:36
Dec. 18, 1999 at Nashville	T, 2-2	- 1
Jan 3, 2000 vs. Edmonton	T, 2-2	-
Jan. 19, 2000 vs. San Jose	T, 0-0	-
Jan. 21, 2000 at Anaheim	T, 3-3	-
Feb. 3, 2000 vs. San Jose	T, 3-3	-
Feb. 17, 2000 at New Jersey	T, 5-5	-
Feb. 27, 2000 at Dallas	T, 1-1	-
March 16, 2000 vs. Nashville	T, 2-2	-
March 26, 2000 at Dallas	W, 2-1	Hejduk 3:17
April 2, 2000 vs. Dallas	W, 3-2	Podein 4:13

2000-01 (6-4-10)

Date, Opponent Oct. 4, 2000 at Dallas Oct. 7, 2000 at Dallas Oct. 7, 2000 at Dallas Oct. 7, 2000 at Schorling Oct. 7, 2000 at Washington Oct. 25, 2000 vs. Nashville Nov. 9, 2000 vs. St. Douis Nov. 25, 2000 vs. St. Douis Nov. 25, 2000 vs. Calgary Nov. 25, 2000 vs. Calgary Dac. 11, 2000 vs. Philadelphin Dac. 11, 2000 vs. Philadelphin Dac. 23, 2000 vs. Philadelphin Jan. 7, 2001 at Defroit Jan. 7, 2001 at Defroit Jan. 14, 2001 vs. St. Louis Feb. 13, 2001 vs. St. Louis Feb. 13, 2001 vs. St. Louis Feb. 13, 2001 vs. St. Louis Amortina Schorling Feb. 17, 2001 at Toronto March 2, 2010 vs. Buffalo	T, 2-2 T, 1-1 W, 4-3 W, 2-1 T, 3-3 W, 3-2 W, 3-2 T, 2-2 a T, 3-3 W, 3-2 T, 2-2 L, 3-4 T, 2-2 L, 3-4	Forsberg 2:37 Forsberg 3:58 - Sakic 3:56 Hejduk 0:39 - Hejduk 3:59
Feb. 17, 2001 at Toronto	T, 5-5	- Barnes 2:08

2001-02 (4-1-8)

2001-02 (4-1-0)		
Date, Opponent		OT Goal
Nov. 6, 2001 at Montreal	T, 1-1	-
Dec. 1, 2001 at Calgary	T, 2-2	-
Dec. 10, 2001 vs. Anaheim	T, 1-1	-
Dec. 16, 2001 at Minnesota		Sakic 4:09
Dec. 21, 2001 vs. Calgary	T, 2-2	-
Jan. 1, 2002 at Nashville	T, 4-4	-
Jan. 3, 2002 vs. NY Rangers		Blake 1:41
Jan. 12, 2002 at Edmonton	T, 2-2	-
Jan. 15, 2002 vs. San Jose	L, 0-1	Selanne 4:57
Jan. 17, 2002 vs. Phoenix	W, 3-2	Nieminen 4:58
Feb. 26, 2002 vs. Calgary	T, 2-2	-
Feb. 28, 2002 vs. Phoenix	W, 2-1	Drury 3:15
April 14, 2002 vs. Dallas	T, 2-2	-

2002-03 (7-8-13)

Date, Opponent	Result	UT GOAL
Oct. 9, 2002 vs. Dallas	T, 1-1	-
Oct. 20, 2002 at Anaheim	L, 2-3	McDonald 4:49
Oct. 22, 2002 vs. Edmonton	T, 3-3	-
Oct. 27, 2002 vs. Minnesota	T, 3-3	-
Oct. 29, 2002 at Minnesota	L, 2-3	Sekeras 3:43
Nov. 2, 2002 at Calgary	T, 4-4	-
Nov. 8, 2002 vs. Anaheim	L, 2-3	Havelid 0:20
Nov. 17, 2002 at Phoenix	T, 4-4	-
Nov. 21, 2002 vs. Nashville	T, 1-1	-
Nov. 27, 2002 vs. St. Louis	T, 4-4	-
Nov. 29, 2002 at Minnesota	T, 2-2	-
Dec. 6, 2002 vs. Montreal	W, 7-6	Vrbata 1:52
Dec. 13, 2002 at Edmonton	L, 0-1	Chimera 3:21
Dec. 16, 2002 vs. Washington	T, 2-2	-
Dec. 27, 2002 vs. Philadelphia	L, 1-2	Desjardins 1:38
Jan. 12, 2003 at Carolina	W, 3-2	Hejduk 2:04
Jan. 20, 2003 vs. Dallas	T, 1-1	-
Jan. 28, 2003 at Columbus	T, 2-2	-
Jan. 30, 2003 at NY Rangers	W, 4-3	de Vries 2:29
Feb. 4, 2003 at Boston	W, 3-2	de Vries 4:17
Feb. 13, 2003 at Vancouver	L, 1-2	Morrison 1:58
Feb. 27, 2003 vs. Atlanta	L, 3-4	Savard 1:12
March 2, 2003 at Chicago	W, 3-2	Tanguay 3:38
March 8, 2003 at Philadelphia	W, 2-1	Forsberg 0:26
March 10, 2003 vs. Phoenix	T, 2-2	-
March 24, 2003 at Buffalo	L, 3-4	Hecht 4:15
March 25, 2003 at Ottawa	T, 2-2	-
April 4, 2003 at Anaheim	W, 4-3	Hejduk 4:50

Date, Opponent	Result	OT Goal
Nov. 2, 2003 at NY Rangers	W, 3-2	Skrastins 1:14
Nov. 4, 2003 vs. Minnesota	T, 4-4	-
Nov. 9, 2003 at Chicago	W, 4-3	Konovalchuk 454
Nov. 13, 2003 at Phoenix	L, 2-3	Radivojevic 1:51
Nov. 18, 2003 vs. Anaheim	W, 2-1	Selanne 3:11
Nov. 27, 2003 at Calgary	W, 6-5	Morris 2:24
Nov. 30, 2003 vs. New Jersey	T, 1-1	-
Dec. 4, 2003 at San Jose	T, 2-2	-
Dec. 11, 2003 at Vancouver	T, 1-1	-
Dec. 13, 2003 at Calgary	T, 1-1	-
Dec. 20, 2003 at Los Angeles	T, 3-3	-
Dec. 26, 2003 at St. Louis	T, 3-3	-
Dec. 27, 2003 vs. Philadelphia		Hejduk 1:42
Jan. 8, 2004 at Nashville	L, 3-4	York 1:12
Jan. 11, 2004 at Chicago	W, 5-4	Tanguay 3:42
Jan. 19, 2004 at Tampa Bay	W, 5-4	Hejduk 0:59
Jan. 22, 2004 at Atlanta	T, 1-1	-
Jan. 29, 2004 at Los Angeles	T, 3-3	-
Jan. 30, 2004 at Anaheim	L, 3-4	Havelid 3:39
Feb. 5, 2004 vs. Detroit	L, 2-3	Hull 0:57
Feb. 10, 2004 vs. NY Islanders		-
Feb. 26, 2004 vs. St. Louis	T, 2-2	-
Feb. 28, 2004 at Columbus	L, 4-5	Spacek 3:24
March 3, 2004 vs. Vancouver	T, 5-5	-
March 10, 2004 at Edmonton	W, 3-2	Foote 2:37
March 31, 2004 at Minnesota	L, 4-5	Chouinard 0:53
April 4, 2004 vs. Nashville	L, 1-2	Legwand 0:32
March 23, 2004 vs. Chicago	T, 2-2	-
0005.00	/C 0	
2005-06	(b-9)

3-3 in overtime 3-6 in shootouts

3-3 111 0461 111116, 3-0 111 31100101113				
Date, Opponent	Result	OT Goal		
Oct. 14, 2005 vs. Chicago	L, 2-3*	-		
Oct. 29, 2005 vs. Vancouver	W, 4-3	Laperriere 1:55		
Nov. 5, 2005 vs. Dallas	L, 2-3*	- "		
Nov. 21, 2005 vs. Calgary	L, 2-3*			
Dec. 9, 2005 at New Jersey	W, 4-3*	-		
Jan. 7, 2006 vs. Columbus	W, 3-2*			
Jan. 14, 2006 at Philadelphia		Tanguay 4:14		
Jan. 26, 2006 vs. Dallas	L, 2-3*	-		
Jan. 28, 2006 vs. Vancouver	L, 3-4*	-		
Feb. 2, 2006 at Nashville		Sullivan 2:09		
March 7, 2006 at St. Louis	W, 2-1*	-		
March 22, 2006 at Anaheim	L, 4-5	Hedstrom 3:22		
March 25, 2006 at St. Louis	W, 3-2	Sakic 0:57		
March 26, 2006 vs. Edmonton				
April 15, 2006 at Vancouver	L, 3-4	Morrison 4:23		

2006-07 (8-7)

3-3 in overtime, 5-4 in shootouts

Date, Opponent	Result	OT Goal
Oct. 4, 2006 vs. Dallas		Sydor 2:07
Oct. 5, 2006 at Dallas	L, 2-3	White 1:03
Nov. 18, 2006 at Minnesota	W, 2-1*	-
Nov. 22, 2006 vs. Anaheim	W, 3-2*	-
Jan. 6, 2007 at Minnesota	W, 2-1*	-
Jan. 9, 2007 vs. Detroit	L, 3-4*	-
Jan. 13, 2007 vs. Anaheim	W, 3-2*	-
Jan. 26, 2007 vs. Phoenix	L, 4-5*	-
Feb. 6, 2007 vs. Florida	W, 5-4	Sakic 0:25
Feb. 24, 2007 at Los Angeles	L, 5-6*	-
March 4, 2007 at Detroit	W, 4-3	Richardson 2:4
March 11, 2007 at Minnesota	L, 2-3	Bums 4:41
March 18, 2007 vs. San Jose	W, 4-3	Hejduk 0:19
March 23, 2007 at Edmonton	L, 3-4*	- 1
March 25, 2007 at Vancouver	W, 5-4*	-

2007-08 (11-7)

4-4 in overtime, 7-3 in shootouts			
Date, Opponent	Result	OT Goal	
Oct. 16, 2007 vs. Calgary	W, 5-4*		
Oct. 26, 2007 at Calgary	W, 3-2	Smyth 0:23	
Nov. 7, 2007 vs. Edmonton	W, 4-3*	-	
Nov. 9, 2007 at Vancouver		H. Sedin 1:22	
Dec. 19, 2007 at Anaheim	L, 1-2	Schneider 3:31	
Dec. 21, 2007 vs. NY Rangers	W, 4-3	Wolski 1:16	
Dec. 31, 2007 at Phoenix	L, 3-4*	-	
Jan. 5, 2008 vs. NY Islanders	W, 2-1	Svatos 2:05	
Jan. 13, 2008 at Florida	W, 4-3*		
Jan. 18, 2008 vs. Chicago	L, 1-2*	-	
Feb. 4, 2008 vs. Phoenix	L, 3-4	Vrbata 3:23	
Feb. 20, 2008 at Anaheim	L, 2-3*	-	
Feb. 22, 2008 at Phoenix	W, 3-2*	-	
Feb. 26, 2008 at Calgary		Stastny 3:02	
Feb. 27, 2008 at Vancouver	W, 3-2*		
March 28, 2008 vs. Edmonton			
March 30, 2008 at Minnesota	L, 2-3	Gaborik 3:10	
April 6, 2008 vs. Minnesota	W, 4-3*	-	

2008-09 (12-5)

3-1 in overtime, 9-4 in shootouts

Date, Opponent	Result	OT Goal
Oct. 25, 2008 vs. Buffalo	W, 2-1*	-
Nov. 12, 2008 at Vancouver	W, 2-1*	-
Nov. 15, 2008 at Edmonton	W, 3-2*	-
Nov. 22, 2008 at Los Angeles	W, 4-3*	-
Dec. 5, 2008 at Dallas	L, 1-2*	-
Dec. 7, 2008 vs. Vancouver	W, 5-4*	-
Dec. 18, 2008 at Tampa Bay	W, 2-1*	-
Dec. 23, 2008 vs. Phoenix	W, 5-4	Clark 1:48
Dec. 27, 2008 vs. Detroit	W, 4-3*	-
Feb. 15, 2009 at Detroit	W, 6-5*	-
Feb. 17, 2009 vs. Ottawa	W, 3-2	Wolski 1:20
March 12, 2009 vs. Minnesota	W, 2-1*	-
March 14, 2009 at Edmonton	W, 3-2	Liles 0:42
March 17, 2009 at Minnesota	L, 2-3*	-
April 7, 2009 at San Jose	L, 0-1*	-
April 9, 2009 vs. Dallas	L, 2-3*	-
April 11, 2009 vs. Vancouver	L. 0-1	H.Sedin 0:40

2009-10 (9-9)

2-4 in overtime, 7-5 in shootouts

Date, Opponent	Result	OT Goal
Oct. 10, 2009 at Chicago	L, 3-4*	-
Oct. 17, 2009 at Detroit	W, 4-3*	-
Oct. 21, 2009 at Minnesota	L, 2-3*	-
Nov. 6, 2009 vs. Chicago	W, 4-3*	-
Nov. 11, 2009 at Chicago	L, 2-3*	-
Nov. 25, 2009 vs. Nashville	L, 3-4	Legwand 3:07
Nov. 28, 2009 vs. Minnesota	L, 2-3*	-
Dec. 2, 2009 at Florida	L, 5-6*	-
Dec. 11, 2009 vs. Tampa Bay	W, 2-1*	-
Jan. 9, 2010 at Buffalo	W, 4-3*	-
Jan. 11, 2010 at Calgary	W, 3-2*	-
Feb. 10, 2010 vs. Atlanta	W, 4-3	Cumiskey 0:09
March 22, 2010 at Los Angeles	L, 3-4	Doughty 3:40
March 24, 2010 vs. Los Angeles	W, 4-3*	-
April 4, 2010 vs. San Jose	W, 5-4	Liles 2:59
April 6, 2010 at Vancouver	W, 4-3*	-
April 7, 2010 at Edmonton	L, 4-5	R. Whitney 3:50
April 11, 2010 vs. Los Angeles	L, 1-2	D. Brown 1:31

2010-11 (12-8)

6-7 in overtime, 6-1 in shootouts

Date, Opponent Oct. 7, 2010 vs. Chicago Oct. 12, 2010 at Detroit Oct. 26, 2010 at Vancouver	Result W, 4-3 W, 5-4* L, 3-4 W 4-3	Stastny 3:40 - Raymond 0:28
Nov. 17, 2010 vs. San Jose Nov. 20, 2010 et Dallais Nov. 30, 2010 vs. Alfarria Dec. 2, 2010 at Carolinia Dec. 7, 2010 vs. Detroit Dec. 17, 2010 vs. Detroit Dec. 20, 2010 at Edmonton Jan. 4, 2011 vs. Buffalo Jan. 18, 2011 vs. Marcouver Feb. 16, 2011 vs. Puffalor Jan. 18, 2011 vs. Marcouver Feb. 16, 2011 vs. Puffalor March 12, 2011 vs. Columbus March 19, 2011 at Edmonton March 22, 2011 vs. Columbus April 1, 2011 at Edmonton March 22, 2011 vs. Columbus April 1, 2011 at Florenix	W, 4-3 W, 4-3* L, 2-3 L, 1-2 L, 3-4 W, 6-5 L, 3-4 W, 4-3* W, 4-3 L, 2-3 L, 1-2* W, 3-2* W, 5-4* W, 4-3*	Stewart 1:49 Sutter 1:16 Weiss 0:43 Duchene 2:36 Kronwall 3:42 - Jones 4:17 Tavares 3:52 Jones 2:52 Kennedy 4:10
April 10, 2011 vs. Edmonton	W, 4-3	Jones 3:57

^{* -} Denotes shootout Note: OT losses counted as a point starting in 1999-00

OVERTIME RESULTS

2011-12 (16-6)

7-4 in overtime, 9-2 in shootouts

Date, Opponent	Result	OT Goal
Oct. 12, 2011 at Columbus	W, 3-2*	-
Oct. 15, 2011 at Montreal	W, 6-5*	-
Oct. 17, 2011 at Toronto	W, 3-2	Jones 1:11
Oct. 22, 2011 at Chicago	W, 5-4*	-
Nov. 4, 2011 at Dallas	L, 6-7	Eriksson 3:55
Nov. 10, 2011 vs. NY Islanders	W, 4-3	Quincey 2:39
Dec. 2, 2011 vs. St. Louis	W, 3-2*	-
Dec. 13, 2011 vs. San Jose	W, 4-3*	-
Dec. 19, 2011 vs. Philadelphia	W, 3-2*	-
Dec. 23, 2011 vs. Tampa Bay	W, 2-1	Duchene 3:38
Jan. 2, 2012 at Los Angeles	W, 2-1*	-
Jan. 12, 2012 at Nashville	L, 2-3	Legwand 0:34
Jan. 18, 2012 vs. Florida	W, 4-3	O'Reilly 3:55
Feb. 4, 2012 vs. Vancouver	L, 2-3*	- 1
Feb. 10, 2012 vs. Carolina	W, 4-3	O'Reilly 4:58
Feb. 11, 2012 at St. Louis	L, 2-3	Colaiacovo 3:18
March 10, 2012 vs. Edmonton	W, 3-2*	-
March 12, 2012 vs. Anaheim	W, 3-2	Landeskog 1:52
March 14, 2012 at Buffalo	W, 5-4*	- "
March 15, 2012 at New Jersey	L, 0-1*	-
March 20, 2012 vs. Calgary	W, 2-1	Jones 3:51
March 24, 2012 vs. Vancouver	L, 2-3	Higgins 1:40

2012-13 (5-7)

3-5 in	overtime,	2-2 ir	ı shoo	touts
--------	-----------	--------	--------	-------

3-3 III OVERUINE, Z-Z III SHOOLOUIS			
Date, Opponent	Result	OT Goal	
Feb. 11, 2013 vs. Phoenix	L, 2-3	Doan 4:01	
Feb. 14, 2013 at Minnesota	W, 4-3*	-	
Feb. 20, 2013 vs. St. Louis	W, 1-0	Jones 4:43	
Feb. 24, 2013 at Anaheim	L, 3-4	Perry 4:14	
Feb. 26, 2013 at San Jose	L, 2-3*	-	
March 3, 2013 at Columbus	L, 1-2	Anisimov 2:26	
March 10, 2013 vs. San Jose	W, 3-2	Duchene 4:59	
March 30, 2013 vs. Nashville	W, 1-0	Barrie 0:50	
April 5, 2013 vs. Detroit	L, 2-3	Datsyuk 4:44	
April 11, 2013 at Los Angeles	L, 2-3*	-	
April 15, 2013 vs. Columbus	L, 3-4	Foligno 4:31	
April 26, 2013 at Phoenix	W, 5-4*	-	

2013-14 (15-8)

10-4 in overtime 5-4 in shortouts

10-4 III OVERUITIE, 5-4 III SHO	utuuts	
Date, Opponent Nov. 1, 2013 at Dallas Nov. 21, 2013 at Phoenix	Result W, 3-2	OT Goal Stastny 3:36 O'Reilly 4:18
Nov. 23, 2013 at Los Angeles Nov. 30, 2013 vs. Minnesota	W, 1-0 W, 3-2*	
Dec. 12, 2013 at Winnipeg Dec. 14, 2013 vs. Minnesota	W, 4-3* L, 1-2*	-
Dec. 21, 2013 at Los Angeles Dec. 23, 2013 at San Jose	L, 2-3* L, 4-5*	-
Dec. 29, 2013 vs. Winnipeg Jan. 8, 2014 vs. Ottawa	L, 1-2 W, 4-3	Wheeler 4:58 Barrie 0:33
Jan. 10, 2014 vs. NY Islanders Jan. 14, 2014 vs. Chicago	L, 1-2 W, 3-2	Grabner 1:46 Barrie 4:09
Jan. 16, 2014 vs. New Jersey Feb. 3, 2014 at New Jersey	W, 2-1* W, 2-1	0'Reilly 0:28
March 6, 2014 at Detroit March 10, 2014 vs. Winnipeg	W, 3-2 W, 3-2	Duchene 2:33
March 19, 2014 at Winnipeg March 25, 2014 at Nashville	L, 4-5 W, 5-4*	Wheeler 1:42
March 27, 2014 vs. Vancouver April 1, 2014 at Columbus	W, 3-2	Barrie 0:55 Landeskog 4:2
April 3, 2014 vs. NY Rangers April 6, 2014 vs. Pittsburgh April 13, 2014 at Anaheim	W, 3-2* L, 2-3* L. 2-3	- Bonino 1:33
April 13, 2014 di Alidielli	L, Z-3	DUIIIIU 1.33

2014-15 (12-12)

2-8 in overtime, 10-4 in shootouts

Date, Opponent	Result	OT Goal
Oct. 14, 2014 at Toronto	L, 2-3	Kessel 0:34
Oct. 21, 2014 vs. Florida	L, 3-4	Boyes 2:23
Oct. 26, 2014 at Winnipeg	L, 1-2	Little 4:35
Oct. 28, 2014 vs. San Jose	L, 2-3*	-
Nov. 1, 2014 at St. Louis	L, 2-3*	-
Nov. 6, 2014 vs. Toronto	W, 4-3*	-
Nov. 13, 2014 at NY Rangers	W, 4-3*	-
Nov. 25, 2014 at Arizona	W, 4-3	Briere 3:16
Dec. 4, 2014 at Calgary	L, 3-4	Monahan 1:47
Dec. 11, 2014 vs. Winnipeg	W, 4-3*	-
Dec. 13, 2014 vs. St. Louis	L, 2-3	Oshie 1:03
Dec. 18, 2014 at Pittsburgh	L, 0-1	Comeau 2:24
Dec. 21, 2014 at Detroit	W, 2-1*	-
Dec. 31, 2014 vs. Philadelphia	W, 4-3	O'Reilly 4:40
Jan. 2, 2015 vs. Edmonton	W, 2-1*	-
Jan. 13, 2015 at Carolina	L, 2-3*	-
Jan. 17, 2015 at Tampa Bay	L, 2-3*	-
Jan. 21, 2015 vs. Boston	W, 3-2*	-
Jan. 27, 2015 at Nashville	L, 3-4	Smith 2:46
Feb. 3, 2015 at Dallas	W, 3-2*	-
Feb. 27, 2015 at Dallas	W, 5-4*	-
March 12, 2015 vs. New Jersey	W, 2-1*	-
March 20, 2015 at Anaheim	L, 2-3	Perry 1:25
April 9, 2015 vs. Winnipeg	W, 1-0*	-

2015-16 (6-4)

2-4 in overtime 4-0 in shootouts

2 4 iii ovciume, 4 0 iii shootous									
Date, Opponent	Result	OT Goal							
Oct. 21, 2015 vs. Carolina	L, 0-1	Rask 1:49							
Dec. 7, 2015 vs. Minnesota	W, 2-1	Mitchell 3:35							
Dec. 27, 2015 vs Arizona	L, 1-2	Boedker 4:17							
Dec. 31, 2015 vs. Chicago	L, 3-4	Toews 3:29							
Jan. 6, 2016 vs. St. Louis	W, 4-3	Landeskog 4:43							
Jan. 22, 2016 vs. St. Louis	W, 2-1*	-							
Feb. 4, 2016 vs. Dallas	L, 3-4	Klingberg 0:35							
Feb. 12, 2016 vs. Detroit	W, 3-2*	-							
Feb. 24, 2016 vs. San Jose	W, 4-3*	-							
March 18, 2016 vs. Calgary	W, 4-3*	-							

2016-17 (8-4)

7-2 in overtime, 1-2 in shootouts									
Date, Opponent	Result	OT Goal							
Oct. 17, 2016 at Pittsburgh	W, 4-3	Landeskog 0:23							
Nov. 11, 2016 vs. Winnipeg	W, 3-2	R. Bourque 1:23							
Nov. 21, 2016 at Columbus	W, 3-2	Duchene 1:49							
Nov. 26, 2016 vs. Vancouver	L, 2-3*	-							
Dec. 23, 2016 at Chicago	W, 2-1	MacKinnon 0:25							
Jan. 6, 2017 vs. NY Islanders	W, 2-1	MacKinnon 4:43							
Jan. 21, 2017 at San Jose	L, 2-3	Schlemko 1:1							
Feb. 17, 2017 at Carolina	W, 2-1	Rantanen 4:23							
Feb. 19, 2017 vs. Tampa Bay	L, 2-3	Drouin 2:27							
March 31, 2017 vs. St. Louis	W, 2-1*	-							
April 4, 2017 vs. Chicago	W, 4-3	Johnson 1:57							
April 8, 2017 at Dallas	L, 3-4*	-							

2017-18 (8-9)

6-8 in overtime, 2-1 in shootouts

Date, Opponent	Result	OT Goal
Nov. 4, 2017 at Philadelphia	W, 5-4*	-
Nov. 10, 2017 vs. Ottawa (Sweden)	L, 3-4	Stone 0:59
Nov. 19, 2017 at Detroit	W, 4-3	MacKinnon 2:55
Nov. 24, 2017 at Minnesota	L, 2-3*	-
Nov. 29, 2017 vs. Winnipeg	W, 3-2	MacKinnon 0:59
Dec. 21, 2017 at Los Angeles	L, 1-2	Brown 0:44
Dec. 29, 2017 vs. Toronto	W, 4-3	Compher 3:25
Jan. 2, 2018 vs. Winnipeg	W, 3-2	Johnson 4:50
Jan. 30, 2018 at Vancouver	L, 3-4	Baertschi 1:07
Feb. 1, 2018 at Edmonton	W, 4-3	Compher 2:28
Feb. 20, 2018 at Vancouver	W, 5-4	MacKinnon 3:36
Feb. 22, 2018 at Edmonton	L, 2-3	McDavid 2:19
March 4, 2018 vs. Nashville	L, 3-4	Forsberg 1:07
March 6, 2018 at Chicago	L, 1-2	Toews 0:09
March 8, 2018 at Columbus	L, 4-5	Jones 0:59
March 24, 2018 vs. Vegas	W, 2-1*	-
April 1, 2018 at Anaheim	L, 3-4	Kase 1:34

2018-19 (5-14)

2.12 in quartima 2.2 in chaotaute

3-12 in overume, 2-2 in shootouts									
Date, Opponent	Result	OT Goal							
Oct. 13, 2018 vs. Calgary	L, 2-3	Gaudreau 0:46							
Oct. 16, 2018 at NY Rangers	L, 2-3*	-							
Nov. 2, 2018 at Vancouver	L, 6-7	Pouliot 4:38							
Nov. 16, 2018 vs. Washington	L, 2-3	Backstrom 0:22							
Nov. 18, 2018 at Anaheim	W, 4-3	Rantanen 4:58							
Nov. 30, 2018 vs. St. Louis	L, 2-3	Parayko 1:34							
Dec. 14, 2018 at St. Louis	L, 3-4	O'Reilly 2:05							
Dec. 29, 2018 vs. Chicago	L, 2-3	Kane 0:41							
Dec. 31, 2018 vs. Los Angeles	L, 2-3	Brown 0:54							
Feb. 7, 2019 at Washington	L, 3-4	Kuznetsov 4:12							
Feb. 9, 2019 at NY Islanders	L, 3-4	Pulock 2:23							
Feb. 10, 2019 at Boston	L, 1-2	Marchand 4:03							
Feb. 25, 2019 vs. Florida	L, 3-4	Ekblad 0:26							
Feb. 27, 2019 vs. Vancouver	W, 3-2*	-							
March 5, 2019 vs. Detroit	W, 4-3	MacKinnon 2:29							
March 24, 2019 at Chicago	L, 1-2	Keith 1:23							
March 29, 2019 vs. Arizona	W, 3-2*	-							
April 1, 2019 at St. Louis	L, 2-3*	-							
April 4, 2019 vs. Winnipeg	W, 3-2	Johnson 1:49							

^{* -} Denotes shootout

Note: OT losses counted as a point starting in 1999-00

2005-06 (9 GAMES, 3-6 RECORD)

		Final	Shootout				
Date	Opponent	Score	Score	COL	OPP	Deciding Goal	Goalies (Road / Home)
Oct. 14, 2005	CHICAGO	L, 2-3	1-3	1-2	3-3	T. Ruutu	Khabibulin / BUDAJ
Nov. 5, 2005	DALLAS	L, 2-3	0-2	0-2	2-2	Zubov	Turco / BUDAJ
Nov. 21, 2005	CALGARY	L, 2-3	0-1	0-3	1-3	Amonte	Sauve / BUDAJ
Dec. 9, 2005	at New Jersey	W, 4-3	1-0	1-7	0-7	LAAKSONEN	KOLESNIK / Brodeur
Jan. 7, 2006	COLUMBUS	W, 3-2	2-1	2-4	1-4	TANGUAY	Leclaire / AEBISCHER
Jan. 26, 2006	DALLAS	L, 2-3	1-2	1-3	2-3	Jokinen	Turco / BUDAJ
Jan. 28, 2006	VANCOUVER	L, 3-4	0-1	0-3	1-3	J. Ruutu	Auld / AEBISCHER
March 7, 2006	at St. Louis	W, 2-1	1-0	1-3	0-3	HEJDUK	AEBISCHER / Sanford
March 26, 2006	EDMONTON	L, 3-4	0-1	0-3	1-3	Samsonov	Roloson / BUDAJ

2006-07 (9 GAMES, 5-4 RECORD)

Date	Opponent	Final Score	Shootout Score	COL	0PP	Deciding Goal	Goalies (Road / Home)
Nov. 18, 2006	at Minnesota	W, 2-1	2-1	2-3	1-3	SAKIC	BUDAJ / Backstrom
Nov. 22, 2006	ANAHEIM	W, 3-2	1-0	1-3	0-3	SAKIC	Giguere / THEODORE
Jan. 6, 2007	at Minnesota	W, 2-1	2-1	2-4	1-4	HEJDUK	BUDAJ / Fernandez
Jan. 9, 2007	DETROIT	L, 3-4	1-2	1-3	2-3	Zetterberg	Hasek / BUDAJ
Jan. 13, 2007	at Anaheim	W, 3-2	2-1	2-4	1-4	HEJDUK	BUDAJ / Bryzgalov
Jan. 26, 2007	PHOENIX	L, 4-5	0-1	0-3	1-2	Nagy	Joseph / BUDAJ
Feb. 24, 2007	at Los Angeles	L, 5-6	3-4	3-6	4-6	D. Brown	BUDAJ / Burke
March 23, 2007 March 25, 2007	at Edmonton at Vancouver	L, 3-4 W. 5-4	0-1 1-0	0-5 1-2	1-5 0-3	Reasoner McI FAN	BUDAJ / Roloson THEODORE / Luongo
IVIAI 611 23, 2007	at varioutiver	w, 3-4	1-0	1-2	0-0	IVICLEMIN	THEODOTIL / LUOHGO

2007-08 (10 GAMES, 7-3 RECORD)

Date	Opponent	Final Score	Shootout Score	COL	OPP	Deciding Goal	Goalies (Road / Home)
Oct. 16, 2007	CALGARY	W, 5-4	2-1	2-3	1-3	SMYTH	Kiprusoff / THEODORE
Nov. 7, 2007	EDMONTON	W, 4-3	2-1	2-4	1-4	SVATOS	Roloson / BUDAJ
Dec. 31, 2007	at Phoenix	L, 3-4	0-2	0-2	2-2	Mueller	BUDAJ / Bryzgalov
Jan. 13, 2008	at Florida	W, 4-3	1-0	1-3	0-3	HEJDUK	THEODORE / Vokoun
Jan. 18, 2008	CHICAGO	L, 1-2	1-2	1-4	2-4	Lang	Lalime / THEODORE
Feb. 20, 2008	at Anaheim	L, 2-3	0-1	0-3	1-3	Perry	BUDAJ / Giguere
Feb. 22, 2008	at Phoenix	W, 3-2	3-2	3-12	2-12	McLEOD	THEODORE / Tellqvist
Feb. 27, 2008	at Vancouver	W, 3-2	2-0	2-3	0-2	SAKIC	THEODORE / Luongo
March 28, 2008	EDMONTON	W, 5-4	3-1	3-3	1-2	SAKIC	Roloson / THEODORE
April 6, 2008	MINNESOTA	W, 4-3	2-0	2-2	0-2	WOLSKI	Harding / THEODORE

2008-09 (13 GAMES, 9-4 RECORD)

Date	Opponent	Final Score	Shootout Score	COL	OPP	Deciding Goal	Goalies (Road / Home)
Oct. 25, 2008	BUFFALO	W, 2-1	3-2	3-5	2-5	SMYTH	Miller / BUDAJ
Nov. 12, 2008	at Vancouver	W, 2-1	2-1	2-3	1-3	SVATOS	BUDAJ / Luongo
Nov. 15, 2008	at Edmonton	W, 3-2	2-1	2-5	1-5	TUCKER	BUDAJ / Roloson
Nov. 22, 2008	at Los Angeles	W, 4-3	2-0	2-2	0-2	SVATOS	BUDAJ / Ersberg
Dec. 5, 2008	at Dallas	L, 1-2	1-2	1-4	2-4	Modano	BUDAJ / Turco
Dec. 7, 2008	VANCOUVER	W, 5-4	3-1	3-3	1-2	SVATOS	Schneider / BUDAJ
Dec. 18, 2008	at Tampa Bay	W, 2-1	1-0	1-2	0-3	HEJDUK	RAYCROFT / M.Smith
Dec. 27, 2008	DETROIT	W, 4-3	1-0	1-3	0-3	WOLSKI	Conklin / BUDAJ
Feb. 15, 2009	at Detroit	W, 6-5	2-1	2-5	1-5	LEOPOLD	RAYCROFT / Osgood
March 12, 2009	MINNESOTA	W, 2-1	2-0	2-2	0-2	WOLSKI	Backstrom / BUDAJ
March 17, 2009	at Minnesota	L, 2-3	1-2	1-3	2-3	Zidlicky	BUDAJ / Backstrom
April 7, 2009	at San Jose	L, 0-1	0-1	0-3	1-3	Pavelski	BUDAJ / Nabokov
April 9, 2009	DALLAS	L, 2-3	2-3	2-3	3-3	Ribeiro	Climie / BUDAJ

2009-10 (12 GAMES, 7-5 RECORD)

Date	Opponent	Final Score	Shootout Score	COL	OPP	Deciding Goal	Goalies (Road / Home)
Oct. 10, 2009	at Chicago	L, 3-4	3-4	3-9	4-9	Ladd	ANDERSON / Huet
Oct. 17, 2009	at Detroit	W, 4-3	2-1	2-2	1-3	HEJDUK	ANDERSON / Osgood
Oct. 21, 2009	at Minnesota	L, 2-3	0-1	0-3	1-3	Koivu	ANDERSON / Backstrom
Nov. 6, 2009	CHICAGO	W, 4-3	2-1	2-8	1-8	STEWART	Niemi / ANDERSON
Nov. 11, 2009	at Chicago	L, 2-3	1-2	1-3	2-3	Sharp	ANDERSON / Huet
Nov. 28, 2009	MINNESŌTA	L, 2-3	0-2	0-2	2-2	Ebbett	Harding / ANDERSON
Dec. 2, 2009	at Florida	L, 5-6	0-1	0-5	1-5	Weiss	BUDAJ / Clemmensen
Dec. 11, 2009	TAMPA BAY	W, 2-1	1-0	1-3	0-3	WOLSKI	Niittymaki / ANDERSON
Jan. 9, 2010	at Buffalo	W, 4-3	4-3	4-11	3-11	HENDRICKS	ANDERSON / Lalime
Jan. 11, 2010	at Calgary	W, 3-2	2-1	2-3	1-3	STEWART	ANDERSON / Kiprusoff
March 24, 2010	LOS ANGELES	W, 4-3	2-1	2-3	1-3	STEWART	Ersberg / ANDERSON
April 6, 2010	at Vancouver	W, 4-3	1-0	1-3	0-3	DUCHENE	ANDERSON / Luongo

ALL-TIME SHOOTOUTS

2010-11 (7 GAMES, 6-1 RECORD)

Date	Opponent	Final Score	Shootout Score	COL	0PP	Deciding Goal	Goalies (Road / Home)
Oct. 12, 2010	at Detroit	W, 5-4	1-0	1-6	0-6	YIP	BUDAJ / Howard
Nov. 20, 2010	at Dallas	W, 4-3	2-1	2-5	1-5	PORTER	BUDAJ / Lehtonen
Dec. 30, 2010	at Edmonton	W, 4-3	1-0	1-2	0-3	HEJDUK	ANDERSON / Dubnyk
March 1, 2011	at San Jose	L, 1-2	0-1	0-3	1-3	Clowe	ELLIOTT / Niemi
March 19, 2011	at Edmonton	W, 3-2	1-0	1-4	0-4	STOA	ELLIOTT / Khabibulin
March 22, 2011	COLUMBUS	W, 5-4	1-0	1-3	0-3	HEJDUK	Mason / ELLIOTT
April 1, 2011	at Phoenix	W, 4-3	1-0	1-2	0-3	O'REILLY	BUDAJ / Bryzgalov

2011-12 (11 GAMES, 9-2 RECORD)

Date	Opponent	Final Score	Shootout Score	COL	0PP	Deciding Goal	Goalies (Road / Home)
Oct. 12, 2011	at Columbus	W, 3-2	2-1	2-2	1-3	DUCHENE	VARLAMOV / Mason
Oct. 15, 2011	at Montreal	W, 6-5	2-0	2-2	0-2	HEJDUK	VARLAMOV / Price
Oct. 22, 2011	at Chicago	W, 5-4	1-0	1-3	0-3	LINDSTROM	VARLAMOV / Crawford
Dec. 2, 2011	ST. LOUIS	W, 3-2	1-0	1-3	0-3	O'REILLY	Halak / VARLAMOV
Dec. 13, 2011	SAN JOSE	W, 4-3	2-1	2-5	1-5	LANDESKOG	Niemi / VARLAMOV
Dec. 19, 2011	PHILADELPHIA	W, 3-2	3-2	3-3	2-3	O'REILLY	Bryzgalov / GIGUERE
Jan. 2, 2012	at Los Angeles	W, 2-1	1-0	1-2	0-3	HEJDUK	VARLAMOV / Quick
Feb. 4, 2012	VANCOUVER	L, 2-3	0-1	0-3	1-2	Raymond	Luongo / GIGUERE
March 10, 2012	EDMONTON	W, 3-2	2-0	2-2	0-2	HEJDUK	Khabibulin / VARLAMOV
March 14, 2012	at Buffalo	W, 5-4	1-0	1-2	0-3	MUELLER	VARLAMOV / Miller
March 15, 2012	at New Jersey	L, 0-1	0-2	0-2	2-2	Kovalchuk	GIGUERE / Brodeur

2012-13 (4 GAMES, 2-2 RECORD)

Date 0	-		ootout core CC	OL O	PP I	Deciding Goal	Goalies (Road / Home)
Feb. 26, 2013 at April 11, 2013 at	t San Jose L t Los Angeles L	, 2-3 , 2-3	2-0 2- 1-2 1- 1-3 1- 2-0 2-	-4 2 -2 3	-4 I -3 I	Marleau Brown	GIGUERE / Backstrom VARLAMOV / Niemi GIGUERE / Quick VARLAMOV / Smith

2013-14 (9 GAMES, 5-4 RECORD)

Date	Opponent	Final Score	Shootout	COL	0PP	Deciding Goal	Goalies (Road / Home)
Nov. 30, 2013 Dec. 12, 2013 Dec. 14, 2013 Dec. 21, 2013 Dec. 23, 2013 Jan. 16, 2014 March 25, 2014 April 3, 2014	MINNESOTA at Winnipeg MINNESOTA at Los Angeles at San Jose NEW JERSEY at Nashville NY RANGERS	W, 3-2 W, 4-3 L, 1-2 L, 2-3 L, 4-5 W, 2-1 W, 5-4 W, 3-2	1-0 2-0 1-2 0-1 0-2 2-0 2-1 1-0	1-3 2-2 1-3 0-3 0-2 2-3 2-3 1-3	0-3 0-2 2-2 1-3 2-3 0-2 1-3 0-3 1-2	O'REILLY DUCHENE Koivu Kopitar Couture DUCHENE LANDESKOG BARRIE Jokinen	Harding / VARLAMOV VARLAMOV / Pavelec Harding / VARLAMOV VARLAMOV / Jones VARLAMOV / Niemi Schneider / VARLAMOV VARLAMOV / Rinne Hundqvist / VARLAMOV
April 6, 2014	PITTSBURGH	L, 2-3	0-1	0-3	1-2	JUNITETT	Fleury / VARLAMOV

2014-15 (14 GAMES, 10-4 RECORD)

Date	Opponent	Final Score	Shootout Score	COL	0PP	Deciding Goal	Goalies (Road / Home)
Oct. 28, 2014	SAN JOSE	L, 2-3	0-2	0-2	2-2	Marleau	Niemi / VARLAMOV
Nov. 1, 2014	at St. Louis	L, 2-3	0-1	0-3	1-3	Lindstrom	VARLAMOV / Elliott
Nov. 6, 2014	TORONTO	W, 4-3	3-1	3-3	1-2	DUCHENE	Bernier / BERRA
Nov. 13, 2014	at NY Rangers	W, 4-3	2-1	2-3	1-3	TANGUAY	VARLAMOV / Lundqvist
Dec. 11, 2014	WINNIPEG	W, 4-3	2-0	2-2	0-2	MacKINNON	Pavelec / PICKARD
Dec. 21, 2014	at Detroit	W, 2-1	3-2	3-9	2-9	IGINLA	PICKARD / Mrazek
Jan. 2, 2015	EDMONTON	W, 2-1	2-0	2-3	0-2	DUCHENE	Scrivens / VARLAMOV
Jan. 13, 2015	at Carolina	L, 2-3	0-2	0-2	2-2	Rask	PICKARD / Khudobin
Jan. 17, 2015	at Tampa Bay	L, 2-3	1-2	1-3	2-3	Callahan	VARLAMOV / Bishop
Jan. 21, 2015	BOSTON	W, 3-2	1-0	1-3	0-3	MacKINNON	Rask / VARLAMOV
Feb. 3, 2015	at Dallas	W, 3-2	4-3	4-11	3-11	TALBOT	VARLAMOV / Lehtonen
Feb. 27, 2015	at Dallas	W, 5-4	1-0	1-3	0-3	O'REILLY	VARLAMOV / Lehtonen
March 12, 2015	NEW JERSEY	W, 2-1	2-1	2-3	1-3	IGINLA	Schneider / VARLAMOV
April 9, 2015	WINNIPEG	W, 1-0	2-0	2-2	0-2	O'REILLY	Pavelec / VARLAMOV

2015-16 (4 GAMES, 4-0 RECORD)

Date	Opponent	Final Score	Shootout Score	COL	0PP	Deciding Goal	Goalies (Road / Home)
Jan. 22, 2016	ST. LOUIS	W, 2-1	1-0	1-3	0-3	LANDESKOG	Elliott / VARLAMOV
Feb. 12, 2016	at Detroit	W, 3-2	2-1	2-4	1-4	COMEAU	VARLAMOV / Mrazek
Feb. 24, 2016	SAN JOSE	W, 4-3	2-0	2-3	0-2	MacKINNON	Jones / PICKARD
March 18, 2016	at Calgary	W, 4-3	1-0	1-2	0-3	BOEKDER	VARLAMOV / Ortio

2016-17 (3 GAMES, 1-2 RECORD)


	Opponent	Score	Score	COL	OPP	Deciding Goal	Goalies (Road / Home)
Nov. 26, 20	2017 ST. LOUIS	L, 2-3	0-1	0-3	1-2	Granlund	Markstrom / PICKARD
March 31, 2		W, 2-1	2-0	2-3	0-2	DUCHENE	Allen / PICKARD
April 8, 201		L, 3-4	0-1	0-3	1-2	Seguin	SMITH / Lehtonen

2017-18 (3 GAMES, 2-1 RECORD)

Date	Opponent	Final Score	Shootout Score	COL	0PP	Deciding Goal	Goalies (Road / Home)
Nov. 4, 2017	at Philadelphia	W, 5-4	2-1	2-3	1-3	RANTANEN	VARLAMOV / Neuvirth
Nov. 24, 2017	at Minnesota	L, 2-3	0-2	0-2	2-3	Coyle	BERNIER / Stalock
March 24, 2018	VEGAS	W, 2-1	1-0	1-3	0-3	LANDESKOG	Fleury / VARLAMOV

2018-19 (4 GAMES, 2-2 RECORD)

Date	Opponent	Final Score	Shootout Score	COL	OPP	Deciding Goal	Goalies (Road / Home)
Oct. 16, 2018	at NY Rangers	L, 2-3	1-2	1-3	2-3	Shattenkirk	VARLAMOV / Lundqvist
Feb. 27, 2019	VANCOUVER	W, 3-2	2-1	2-6	1-6	SODERBERG	Markstrom / VARLAMOV
March 29, 2019	ARIZONA	W, 3-2	1-0	1-2	0-3	MacKINNON	Kuemper / GRUBAUER
April 1, 2019	at St. Louis	L, 2-3	0-1	0-3	1-3	O'Reilly	GRUBAUER / Binnington



Cody McLeod ended the longest shootout in franchise history when he scored in the 12th round on Feb. 22, 2008 in Phoenix

ALL-TIME SHOOTOUT STATISTICS

2005-06 (9 GAMES, 3-6 RECORD)								
Team Totals AVALANCHE OPPONENT		Att 30 31	Goals 6 11	Pct. 20.0 35.5				
Players Brunette Hejduk Laaksonen Sakic Svatos Tanguay Turgeon	1	Att 1 7 3 7 5 6 1		Pct. 0.0 14.3 33.3 0.0 40.0 33.3 0.0				
Totals	;	30	6	20.8				
Goaltenders Aebischer Budaj Kolesnik Totals	2-1 0-5 1-0	10 14 7	GA 2 9 0	.800 .357 1.000				

2006-07 (9 GAMES, 5-4 RECORD)									
Team Totals AVALANCHE OPPONENT	;	Att 33 33	Goals 12 11	Pct. 36.4 33.3					
Players Brunette Hejduk McLean Sakic Stastny Svatos	,	Att 1 7 3 8 8 3 5		Pct. 0.0 28.6 66.7 50.0 0.0 20.0					
Wolski Totals	;	6 33	3 12	50.0 36.4					
Goaltenders Budaj Theodore	Record 3-4 2-0	Att 27 6	GA 11 0	Sv Pct. .593 1.000					
Totals	5-4	33	11	.667					

2007-08 (10 GAMES, 7-3 RECORD)								
Team Totals AVALANCHE OPPONENT	3	Att 39 37		Pct. 41.0 27.0				
Players	Α	tt	Goals	Pct.				
Arnason Brunette Guite Hejduk Hensick Jones, D. Laperriere Liles McLeod Sakic Smyth Stastny Svatos Wolski		1 1 1 6 2 1 1 1 5 3 1 7 8		100.0 0.0 0.0 50.0 0.0 0.0 100.0 60.0 33.3 0.0 28.6 50.0				
Totals	3	9	16	41.0				
Goaltenders	Record 1-2	Att 9	GA	Sv Pct. .556				
Budaj Theodore	6-1	28	4 6	.786				
Totals	7-3	37	10	.730				

2008-09 (13 GAMES, 9-4 RECORD)								
Team Totals AVALANCHE OPPONENT	A 4 4		Goals 22 14	Pct. 51.2 32.5				
Players Hejduk Hensick Leopold Sakic Smyth Stewart Svatos Tucker Wolski	1 1 1 2 1 1 2 1 1 2 1 1 2 1 1 1 1 1 1 1	Att 13 1 1 1 1 1 1 1 1 1 1 1 1 1 1 1 1 1		Pct. 46.2 0.0 100.0 0.0 25.0 0.0 33.3 100.0 83.3				
Totals	4	3	22	51.2				
Goaltenders	Record	Att	GA	Sv Pct.				
Budaj Raycroft	7-4 2-0	35 8	13 1	.629 .875				
Totals	9-4	43	14	.674				

2009-10 (12 GAMES, 7-5 RECORD)

Team Totals AVALANCHE OPPONENT	A 5 5		Goals 18 17	Pct. 32.7 30.4
Players Duchene Gallardi Hejduk Hendricks Jones Lilies Mueller O'Reilly Stewart Svatos Tucker Wolski Yip	A	7 2 3 3 4 7 7 7 3 3 3 3	Goals 2 0 4 1 0 0 1 1 1 0 3 4 1 1 0	Pct. 28.6 0.0 50.0 50.0 0.0 0.0 0.0 42.9 57.1 33.3 12.5 0.0 0.0
Totals	5	5	18	32.7
Goaltenders	Record	Att	GA	Sv Pct.
Anderson Budaj	7-4 0-1	51 5	16 1	.686 .800
Totals	7-5	56	17	.696
2010-	11 (7 GAI	MES, 6	-1 RECOF	RD)
Team Totals AVALANCHE OPPONENT	A 2 2	5	Goals 7 2	Pct. 28.0 7.4
Players	Α	tt	Goals	Pct.
Duchene Hejduk Jones O'Reilly Porter Stewart Stoa Yip		1	0 2 0 1 1 1 1	0.0 33.3 0.0 50.0 50.0 50.0 50.0 100.0
Totals	2	5	7	28.0
Goaltenders Anderson Budaj Elliott	1-0 3-0 2-1	Att 3 14 10	GA 0 1 1	Sv Pct. 1.000 .929 .900

Budaj Elliott Totals

ALL-TIME SHOOTOUT STATISTICS

2011	-12 (11 GA	MES, 9)-2 RECO	RD)
Team Totals AVALANCHE OPPONENT	2	a tt 29 31	Goals 15 7	Pct. 51.7 22.6
Players	A	tt	Goals	Pct.
Duchene Hejduk Jones Landeskog Lindstrom Mueller O'Reilly	1	6 1 1 2 2 1 3 5	3 6 0 1 1 2 2	50.0 54.5 0.0 50.0 100.0 66.7 40.0
Totals	2	29	15	51.7
Goaltenders	Record	Att	GA	Sv Pct.
Giguere Varlamov	1-2 8-0	7 24	5 2	.286 .917
Totals	9-2	31	7	.774

2012	2-13 (4 GA	MES, 2	-2 RECOF	(D)
Team Totals	-	Att	Goals	Pct.
AVALANCHE OPPONENT		10 11	6 5	60.0 45.5
Players	ı	٨tt	Goals	Pct.
Duchene Hejduk Landeskog Mitchell Parenteau		3 2 1 1 3	2 1 0 0 3	66.7 50.0 0.0 0.0 100.0
Totals	1	10	6	60.0
Goaltenders	Record	Att	GA	Sv Pct.
Giguere Varlamov	1-1 1-1	5 6	3 2	.400 .667
Totals	2-2	11	5	.545

2013	2013-14 (9 GAMES, 5-4 RECURD)						
Team Totals	А	tt	Goals	Pct.			
AVALANCHE OPPONENT		25 23		36.0 30.4			
Players	А	tt	Goals	Pct.			
Barrie	:	2	1	50.0			
Duchene	(6 3 3 1		50.0			
Landeskog	;	3	1	33.3			
MacKinnon	;	3	0	0.0			
O'Reilly		7	3	42.9			
Parenteau		4	1	25.0			
Totals	2	25	9	36.0			
Goaltenders	Record	Att	GA	Sv Pct.			
Varlamov	5-4	23	7	.696			
Totals	5-4	23	7	.696			

2014-	15 (14 GAI	MES, 1	<u>0-4 RECC</u>	ORD)
Team Totals AVALANCHE OPPONENT		Att 52 50	Goals 23 15	Pct. 44.2 30.0
Players	ı	۸tt	Goals	Pct.
Barrie Briere Duchene Iginla Landeskog MacKinnon Mitchell O'Reilly Redmond Talbot Tanguay		2 2 14 3 3 9 2 6 1 1 9	0 1 6 2 1 6 0 3 0 1 3 2	0.0 50.0 42.9 66.7 33.3 66.7 0.0 50.0 100.0 33.3 44.2
Goaltenders	Record	Att	GA	Sv Pct.
Berra Pickard Varlamov	2-0 2-1 6-3	4 13 33	1 4 10	.750 .692 .697
Totals	10-4	50	15	.700

2015	-16 (4 GAI	VIES, 4	-0 RECOR	RD)
Team Totals AVALANCHE OPPONENT	1	. tt 2 2	Goals 6 1	Pct. 50.0 8.3
Players	А	tt	Goals	Pct.
Boedker Comeau Duchene Johnson Landeskog MacKinnon	;	1 1 3 1 3 3 3	1 1 1 0 1 2	100.0 100.0 33.3 0.0 33.3 66.7
Totals	1	2	6	50.0
Goaltenders	Record	Att	GA	Sv Pct.
Pickard Varlamov	1-0 3-0	2 10	0 1	1.000 .900
Totals	4-0	12	1	.917

2016	6-17 (3 GAI	MES, 1	-2 RECOF	RD)		
Team Totals	A	tt	Goals	Pct.		
AVALANCHE OPPONENT		9				22.2 33.3
Players	А	tt	Goals	Pct.		
Duchene Jost MacKinnon Rantanen		3 1 3 2	1 0 1 0	33.3 0.0 33.3 0.0		
Totals		9	2	22.2		
Goaltenders	Record	Att	GA	Sv Pct.		
Pickard Smith	1-1 0-1	4 2	1 1	.750 .500		
Totals	1-2	6	2	.667		

ALL-TIME SHOOTOUT STATISTICS

2017	7-18 (3 GAI	MES, 2	-1 RECOF	RD)
Team Totals AVALANCHE OPPONENT		. tt 8 9	Goals 3 3	Pct. 37.5 33.3
Players Duchene Landeskog		a tt 1 1	Goals 0 1	Pct. 0.0 100.0
MacKinnon Rantanen	:	3	1	33.3 33.3
Totals	;	В	3	37.5
Goaltenders	Record	Att	GA	Sv Pct.
Bernier Varlamov	0-1 2-0	3 6	2 1	.333 .833
Totals	2-1	9	3	.667

2018	3-19 (4 GA	MES, 2	-2 RECO	RD)
Team Totals AVALANCHE OPPONENT		Att 14 15	Goals 4 4	Pct. 28.6 26.7
Players		Att	Goals	Pct.
Andrighetto Brassard Compher Landeskog MacKinnon Rantanen Soderberg		1 1 1 4 4 4 2 1	0 0 0 0 1 2	0.0 0.0 0.0 0.0 25.0 100.0 100.0
Totals		14	4	28.6
Goaltenders	Record	Att	GA	Sv Pct.
Grubauer Varlamov	1-1 1-1	6 9	1 3	.833 .667
Totals	2-2	15	4	.733

ALL-TIME	SHO	отоит	STATIS	STICS					
ALL-TIME REG HOME (49 GP)	CORD (1 0): 33-16	09 GP): 72 ROAD (-40 (63 GP):	39-24	SHOOTERS O'Reilly Parenteau	ATT 23 7	GOALS 10 4	PCT. 43.5 57.1	GDG 6 0
ALL-TIME SHO	OTOLIT	DEBCENTAC	EC		Parenteau	2	1	50.0	1
ALL-TIME SH			ALS	PCT.	Rantanen	7	3	42.9	i
AVALANCHE			49	38.8	Redmond	1	Ő	0.0	Ò
OPPONENT	3	84 1	09	.716	Sakic	21	7	33.3	4
					Smyth	7	2	28.6	2
SH00TERS	ATT	GOALS	PCT.	GDG	Soderberg	1	1	100.0	1
Andrighetto	1	0	0.0	0	Stastny	8	0	0.0	0
Arnason	1	1	100.0	0	Stewart	10	4	40.0	3
Barrie	4	1	25.0	1	Stoa	2	1	50.0	1
Boedker	1	1	100.0	1	Svatos	33 1	12 1	36.4 100.0	4 1
Brassard	1	0	0.0	0	Talbot, M.	15	5	33.3	2
Briere	2	1	50.0	0	Tanguay Tucker	15 4	2	50.0	1
Brunette	3	0 1	0.0	0 1	Turgeon	1	0	0.0	0
Comeau Compher	1	0	0.0	0	Yip	2	1	50.0	1
Duchene	49	18	36.7	8	Wolski	34	18	52.9	4
Galiardi	49	0	0.0	0	Totals	384	149	38.8	72
Guite	1	0	0.0	0	1014110			00.0	
Heiduk	60	25	41.7	12					
Hendricks	2	1	50.0	1	GOALIES	REC	ORD AT	T GA	SV%
Hensick	3	Ó	0.0	ò	Aebischer	2	-1 1	0 2	.800
Iginla	3	2	66.7	2	Anderson			4 16	.704
Johnson	Ĩ	0	0.0	0	Bernier		-1	3 2	.333
Jones, D.	7	0	0.0	0	Berra		-0	4 1	.750
Jost	1	0	0.0	0	Budaj)4 39	.625
Laaksonen	3	1	33.3	1	Elliott			0 1	.900
Landeskog	17	5	29.4	4	Giguere			2 8	.333
Laperriere	1	0	0.0	0	Grubauer		-1	6 1	.833
Leopold	1	1	100.0	1	Kolesnik		-0	7 0	1.000
Liles	2	1	50.0	0	Pickard			9 5 8 1	.737 .875
Lindstrom	1	.1	100.0	1	Raycroft Smith		-0 -1	2 1	.875
MacKinnon McLean	25 3	11 2	44.0 66.7	4 1	Theodore			2 I 34 6	.824
McLean	1	1	100.7	1	Varlamov		5-9 11		.766
Mitchell	3	0	0.0	0	Totals		-40 38		.700 .716
Mueller	3 4	3	75.0	1	101013	12	-10 00	- 103	.,,,,
MUGIIGI	4	<u> </u>	7 3.0		I				



Gabriel Landeskog 2012 Calder Trophy



Peter Forsberg 2003 Hart Trophy



Milan Hejduk 2003 Rocket Richard Trophy

INDIVIDUAL AWARDS

HART TROPHY

Joe Sakic, 2001 Peter Forsberg, 2003

CONN SMYTHE TROPHY

Joe Sakic, 1996 Patrick Roy, 2001

ART ROSS TROPHY

Peter Forsberg, 2003

CALDER MEMORIAL TROPHY

Peter Stastny, 1981 Peter Forsberg, 1995 Chris Drury, 1999 Gabriel Landeskog, 2012 Nathan MacKinnon, 2014

JACK ADAMS AWARD

Marc Crawford, 1995 Patrick Roy, 2014

LADY BYNG MEMORIAL TROPHY Joe Sakic, 2001

Ryan O'Reilly, 2014

MAURICE "ROCKET" RICHARD TROPHY

Milan Heiduk, 2003

WILLIAM JENNINGS TROPHY

Patrick Roy, 2002

KING CLANCY MEMORIAL TROPHY

Shion Podein, 2001

NHL FOUNDATION PLAYER AWARD

Joe Sakic, 2007

LESTER B. PEARSON AWARD

Joe Sakic, 2001

BUD LIGHT PLUS/MINUS AWARD Joe Sakic, 2001

Peter Forsberg & Milan Hejduk, 2003

NHL/SHERATON ROAD PERFORMER AWARD

Joe Sakic, 2004

NHL ALL-STAR TEAM

1982-83

Michel Goulet (second team)

Michel Goulet (first team)

1985-86

Michel Goulet (first team)

Michel Goulet (first team)

1987-88 Michel Goulet (second team)

Sandis Ozolinsh (first team)

1007-02

Peter Forsberg (first team)

Peter Forsberg (first team)

Ray Bourque (first team) Joe Sakic (first team) Rob Blake (second team)

2001-02

Patrick Roy (first team) Joe Sakic (first team) Rob Blake (second team)

2002-03

Peter Forsberg (first team) Milan Hejduk (second team)

2003-04

Joe Sakic (first team) 2013-14

Semyon Varlamov (second team)

Nathan MacKinnon (second team)

NHL ALL-ROOKIE TEAM

1984-85 Bruce Bell

1994-95

Peter Forsberg

1998-99 Chris Drury Milan Hejduk

2003-04 John-Michael Liles 2006-07 Paul Stastny

2009-10 Matt Duchene

2011-12 Gabriel Landeskog

2013-14

Nathan MacKinnon

AVAIANCHE IN THE ALL-STAR GAME

1979-80 (February 5, 1980 in Detroit)

Real Cloutier (1+1=2)

1980-81 (February 10, 1981 in Los Angeles)

Peter Stastny (0+0=0)

1981-82 (February 9, 1982 in Washington)

Peter Stastny (0+1=1) Marc Tardif (1+0=1)

1982-83 (February 8, 1983 in Uniondale, NY)

Peter Stastny (0+1=1) Marian Stastny (0+0=0) Michel Goulet (1+0=1)

1983-84 (January 31, 1984 in New Jersey)

Michel Goulet (0+0=0) Peter Stastny (0+1=0)

1984-85 (February 12, 1985 in Calgary)

Michel Goulet (0+1=1)

1985-86 (February 4, 1986 in Hartford)

*Mario Gosselin (31:03, GA 1) *Michel Goulet (0+0=0) Peter Stastny (0+0=0)

1986-87 (Rendezvous '87, Feb. 11-13, 1987 in Quebec City)

*Michel Goulet *Clint Malarchuk Normand Rochefort

1987-88 (February 9, 1988 in St. Louis)

*Michel Goulet (0+0=0) Peter Stastny (1+0=1)

1988-89 (February 7, 1989 in Edmonton)

Walt Poddubny (2+0=2)

1989-90 (January 21, 1990 in Pittsburgh) Joe Sakic (0+2=2)

1990-91 (January 19, 1991 in Chicago) *Joe Sakic (0+1=1)

1991-92 (January 18, 1992 in Philadelphia) Joe Sakic (0+2=2)

Owen Nolan (1+1=2)

1992-93 (February 6, 1993 in Montreal)

Joe Sakic (0+3=3) Steve Duchesne (0+0=0)

1993-94 (January 22, 1994 in New York) Jne Sakic (1+2=3)

1995-96 (January 20, 1996 in Boston)

Joe Sakic (0+0=0) Peter Forsberg (0+0=0)

1996-97 (January 18, 1997 in San Jose)

Patrick Roy (20:00, GA 4) *Sandis Ozolinsh (0+3=3) +Peter Forsberg (injured - DND)

*+Joe Sakic (injured - DND)

1997-98 (January 18, 1998 in Vancouver)

*Peter Forsberg (0+1=1) Valeri Kamensky (0+0=0) Jari Kurri (1+0=1) *Sandis Ozolinsh (0+0=0) *Patrick Roy (20:00, 3 GA) Joe Sakic (0+2=2)

1998-99 (January 24,1999 in Tampa Bay)

*Peter Forsberg (0+0=0)

1999-00 (February 6, 2000 in Toronto)

+Peter Forsberg (injured - DND) Milan Hejduk (0+1=1)

Joe Sakic (1+0=1) *Sandis Ozolinsh (0+0=0)

2000-01 (February 4, 2001 in Denver)

*Joe Sakic (1+0=1) *Peter Forsberg (1+2=3) *Ray Bourgue (0+0=0) **Milan Hejduk (1+0=0) *Patrick Roy (20:00, 3 GA)

2001-02 (February 2, 2002 in Los Angeles)

Joe Sakic (0+0) *Rob Blake (0+1) *Patrick Roy (20:00, 2 GA)

2002-03 (February 2, 2003 in Florida)

*Rob Blake (0+0) Peter Forsberg (1+0) *Patrick Roy (20:00, 2 GA)

2003-04 (February 8, 2004 in Minnesota)

*Rob Blake (0+0=0) Joe Sakic (3+0=3) MVP Alex Tanguay (0+0=0)

2006-07 (January 24, 2007 in Dallas)

*Joe Sakic (0+4=4) Team Captain

2007-08 (January 27, 2008 in Atlanta)

+Paul Stastny (injured - DND)

2008-09 (January 25, 2009 in Montreal)

Milan Heiduk (1+2=3)

2010-11 (January 30, 2011 in Carolina) Matt Duchene (1+0=1)

Paul Stastny (1+1=2)

2014-15 (January 25, 2015 in Columbus)

+Erik Johnson (injured - DND)

2015-16 (January 31, 2016 in Nashville) Matt Duchene (1 game of 3-on-3 format, 0+2=2)

2016-17 (January 29, 2017 in Los Angeles)

Nathan MacKinnon (1 game of 3-on-3 format, 0+0=0)

2017-18 (January 28, 2018 in Tampa)

Nathan MacKinnon (1 game of 3-on-3 format, 1+1=2)

2018-19 (January 26, 2019 in San Jose)

Gabriel Landeskog (2 games of 3-on-3 format, 4+3=7) Nathan MacKinnon (injured, team captain, assistant coach) Mikko Rantanen (2 games of 3-on-3 format, 4+2=6)

* Voted a starter ** Named as a replacement starter

+ Did not participate due to injury

- Rendezvous 87. The NHL did not play an All-Star Game in 1986-87 and instead held a two-game exhibition tournament featuring the NHL All-Stars against the Soviet National Team.

- No All-Star Game in 1994-95, 2004-05 or 2012-13 due to lockout

No All-Star Game in 2005-06, 2009-10, 2013-14 due to Olympics

- No Avalanche players selected in 2011-12

AVALANCHE IN THE NHL YOUNG STARS GAME / NHL SUPERSKILLS

2003

2007

David Aebischer (29:38, 7 GA)

Peter Budaj (29:12, 9 GA, 1 assist) Woitek Wolski (0+2=2)

2011 (rookies participated in SuperSkills)

Kevin Shattenkirk

2012 (rookies participated in SuperSkills)

Gabriel Landeskog

Phil Sauve (30:00, 3 GA)


RETIRED NUMBERS - QUEBEC NORDIQUES



3 | J.C. TREMBLAY

TREMBLAY'S #3 WAS RETIRED BY THE QUEBEC NORDIQUES IN 1979

- Tremblay's #3 jersey was retired by the Nordiques just before the franchise's move into the National Hockey League in 1979
- Has the distinction of being one of only three players to have a number retired by an NHL team without ever actually playing for it (the others being Johnny McKenzie by the Hartford Whalers and Frank Finnigan by the modern-day Ottawa Senators)
- Was the only player to play for the Nordiques all seven seasons of the World Hockey Association from 1972-79
- . Named the WHA's top defenseman in 1973 and 1975
- Named to the WHA's First All-Star Team in 1973, 1975, 1976 and Second All-Star Team in 1974
- Led the WHA in assists in 1973 and 1976
 Second in WHA history in career assists (358)
- Led his team to the 1977 AVCO World Trophy championship
- Played 13 seasons with the Montreal Canadiens, winning five Stanley Cups



8 | MARC TARDIF

TARDIF'S #8 WAS RETIRED BY THE QUEBEC NORDIQUES IN 1983

- Was the Quebec Nordiques' first captain when the franchise joined the NHL in 1979
- Played six seasons with the Nordiques in the World Hockey Association (1974-79) and then four more after Quebec joined the NHL (1979-83)
- · WHA's all-time leading goal scorer with 316 goals
- Ranks second in WHA history in points (666) and third in assists (350)
- Two-time winner of the Gordie Howe Trophy as WHA player of the year (1976, '78)
- Two-time winner of the Bill Hunter Trophy as WHA scoring champion (1976, '78)
- WHA First All-Star Team (1976, '77, '78) and Second All-Star Team (1975)



16 | MICHEL GOULET

GOULET'S #16 WAS RETIRED BY THE QUEBEC NORDIQUES ON MARCH 16, 1995

- Inducted into the Hockey Hall of Fame in 1998
- Five-time NHL All-Star
 First Team (1983-84, 1985-86, 1986-87)
- Second Team (1982-83, 1987-88)

 Amassed 548 goals, 604 assists and 1,152 points in

1.089 career NHL games

- Ranked 11th on the all-time goal-scoring list at the time of his retirement in 1995
- Compiled eight 30-goal seasons, seven 40-goal seasons and four 50-goal campaigns
- Owns the top three goal-scoring seasons in franchise history, including a record 57 in 1982-83
- . Still ranks second in franchise history with 456 goals
- Selected to five All-Star Games



26 | PETER STASTNY

STASTNY'S #26 WAS RETIRED BY THE QUEBEC NORDIQUES IN FEBRUARY OF 1996

- Inducted into the Hockey Hall of Fame in 1998
- Inducted into the International Ice Hockey Federation's Hall of Fame in 2000
- Retired as the 17th highest scorer in NHL history with 1,239 career points (450 goals, 789 assists)
- His 1.268 career points-per-game average still ranks seventh all time
- After Wayne Gretzky, Stastny was the most prolific scorer in the NHL during the decade of the 1980s (986 points in 675 games)
- Captured the Calder Trophy in 1980-81 after setting an NHL rookie record with 109 points
- Was the leading scorer in Quebec Nordiques history with 1,048 points. Only Joe Sakic is above him on the franchise scoring list
- His 668 assists in a Nordiques sweater is also No. 1 all-time, second to only Sakic in franchise annals
- · Played in six NHL All-Star Games
- Represented Czechoslovakia in the 1980 Olympic Games...He also represented Canada in the 1984 Canada Cup and skated for his native Slovakia at the 1994 Olympics


RETIRED NUMBERS - COLORADO AVALANCHE



77 | RAY BOUROUE

BOURQUE'S #77 WAS RETIRED BY THE COLORADO AVALANCHE ON NOVEMBER 24, 2001

- Inducted into the Hockey Hall of Fame in 2004
- NHL's all-time leading scorer among defensemen with 1.579 career points
- Ranks first among defensemen in all three scoring categories: goals (410), assists (1,169) and points
- 19-time NHL All-Star, most-ever by a defenseman
- Only Gordie Howe (21) was named to more All-Star teams in league history
- . NHL-record 13 First-Team All-Star selections
- Five-time Norris Trophy winner (1987, '88, '90, '91,'94)
- · Calder Memorial Trophy (1980)
- . King Clancy Award (1992)
- . NHL-record 19 consecutive All-Star Game selections
- Captured Stanley Cup in his 22nd and final season in the NHL, 2000-01 with Colorado



33 | PATRICK ROY

ROY'S #33 WAS RETIRED BY THE COLORADO AVALANCHE ON OCTOBER 28, 2003

- · Inducted into the Hockey Hall of Fame in 2006
- Retired as the winningest goaltender in NHL history with 551 victories...Currently ranks second in that category.
- Is still the winningest playoff goaltender in NHL history with 151 postseason victories.
- Only goaltender in NHL history to win 200 or more games with two different teams
- Four-time Stanley Cup Champion -- two with Montreal (1986, '93) and two with Colorado (1996, '01)
- Only player in NHL history to win three Conn Smythe Trophies as playoff MVP (1986, '93, 2001)

- Three Vezina Trophies (1989, '90, '92)
- Five William Jennings Trophies (1987, '88, '89, '92, '02)
- Selected to NHL All-Star Team on six occasions
 First Team (1988-89, 1989-90, 1991-92, 2001-02)
 Second Team (1987-88, 1990-91)
- Participated in 11 All-Star Games
- NHL All-Rookie Team (1985-86)
- · First NHL goalie to play in 1,000 games
- Spent parts of 11 seasons with the Montreal Canadiens...Traded to Colorado in December of 1995 and spent parts of eight seasons with the Avalanche




19 | JOE SAKIC

SAKIC'S #19 WAS RETIRED BY THE COLORADO AVALANCHE ON OCTOBER 1, 2009

- Inducted into the Hockey Hall of Fame in 2012
- Won two Stanley Cups (1996, 2001)
- 20 NHL seasons, all with the Colorado Avalanche/ Quebec Nordiques
- Team captain for 16 consecutive seasons (17 seasons overall), the second-longest serving captain in NHL history
- 2001 Hart Trophy (league MVP), Lester B. Pearson Award (NHLPA MVP) and Lady Byng Trophy (sportsmanship)
- 1996 Conn Smythe Trophy (playoff MVP)
- NHL First Team All-Star: 2001, 2002, 2004
- Retired as the eighth-highest scorer in NHL history with 1,641 career points
- Ranked 14th all-time in goals (625) and 11th in assists (1,016) at the time of his retirement

- Ranked seventh all-time in both playoff goals (84) and playoff points (188-tied)
- . Holds NHL record with eight postseason overtime goals
- · Tied for third all-time in playoff game-winning goals (19)
- Franchise leader (regular season and playoffs) in games, goals, assists, points, power-play goals, shorthanded goals and game-winning goals
- Selected to 13 NHL All-Star Games, making 12 appearances...MVP of the 2004 All-Star Game
- Holds All-Star Game record for career assists with 16
- Three-time Olympian with Canada (1998, 2002, 2006)...MVP of the 2002 Olympics after lifting Canada to gold medal
- 2007 NHL Foundation Player Award for community service



21 | PETER FORSBERG

FORSBERG'S #21 WAS RETIRED BY THE COLORADO AVALANCHE ON OCTOBER 8, 2011

- Inducted into the Hockey Hall of Fame in 2014
- Won two Stanley Cups (1996, 2001)
- 2003 Hart Trophy (league MVP)
- · 2003 Art Ross Trophy (NHL scoring champion)
- Named to NHL First All-Star Team on three occasions: 1998, 1999, 2003
- 1995 Calder Trophy (NHL rookie of the year)
- 1995 NHL All-Rookie Team
 Selected to seven NHL All-Star Games and participated
- in five (1996, 1998, 1999, 2001, 2003)

 Ranks 8th all-time in points-per-game (1.25)
- · Ranks fourth all-time in assists-per-game (.898).

- . 14 NHL seasons, 12 with the Avalanche franchise
- Retired as the fourth-highest scorer in franchise history with 755 points (217g/538a) in 591 games
- Ranks second in franchise playoff history with 159 points (58g/101a) in 140 postseason contests
- Represented Sweden at four Olympics, five World Championships, two World Cups of Hockey and two World Junior Championships
- Helped Sweden capture two Olympic gold medals, 1994 and 2006
- Also won gold at the 1992 and 1998 World Championships

RETIRED NUMBERS - COLORADO AVALANCHE



52 | ADAM FOOTE

FOOTE'S #52 WAS RETIRED BY THE COLORADO AVALANCHE ON NOVEMBER 2, 2013

- Won two Stanley Cups (1996, 2001)
- Played 19 seasons in the NHL, 17 of those with the Avalanche/Nordiques franchise
- Appeared in more regular season games (967) and playoff contests (170) than any other defenseman in franchise history
- Is the second-highest scoring defenseman in Avalanche/Nordiques history with 259 points (56g/203a) in 967 games
- . Spent two seasons as Colorado's team captain (2009-11)
- Helped the franchise capture an NHL-record nine consecutive division titles from 1995 to 2003
- Was a combined +99 throughout his career...Was +129 in an Avs sweater, the second-highest plus/ minus rating in franchise annals behind only Peter Forsberg (+210)
- Selected by Quebec in the second round (22nd overall) of the 1989 Entry Draft
- Represented Canada in three Olympics: 1998, 2002 and 2006
- Helped Canada win the gold medal at the 2002 Winter Olympic Games in Salt Lake City
- Foote also won a gold medal and was named to the All-Tournament Team at the 2004 World Cup of Hockey



23 | MILAN HEJDUK

HEJDUK'S #23 WAS RETIRED BY THE COLORADO AVALANCHE ON JANUARY 6, 2018

- . Played all 14 of his NHL seasons with the Avalanche
- . Member of the 2001 Stanley Cup championship team
- . Served as team captain during the 2011-12 season
- Captured the franchise's first-ever Maurice "Rocket" Richard Trophy as the NHL's leading goal scorer in
- Calder Trophy finalist and a member of the NHL All-Rookie Team in 1998-99
- Named to the NHL's Second All-Star Team in 2002-03
- Competed in three NHL All-Star Games: 2000, 2001 and 2009
- Was the first player in Colorado Avalanche history to play 1,000 career regular season games in an Avs sweater
- Ranks fourth on the franchise's all-time list in both goals and points, and sits fifth in assists.

- Only Joe Sakic (391) scored more goals with the Avalanche after the team relocated from Quebec
- Is the franchise's all-time leader in regular season overtime goals with nine
- His 59 career game-winning tallies rank second in franchise annals
- Reached the 20-goal mark in 11 consecutive seasons from 1999-00 to 2010-11, tying the franchise record for consecutive years of 20 or more goals
- In NHL history, only two Czech-born players registered more points and goals than Hejduk: Jaromir Jagr and Patrik Filas
- Is Pepsi Center's all-time leader with 188 goals and 397 points in 466 games at the Avalanche's home rink
- A three-time Olympian, Hejduk captured a gold medal with the Czech Republic at the 1998 Winter Games in Nagano, Japan, and a bronze medal at the 2006 Olympics in Torino. Italy

AVALANCHE STARS OF THE WEEK, MONTH (SINCE 1995-96)

NHL THREE STARS OF THE MONTH

Peter Budaj (First Star) Craig Anderson (First Star) Chris Stewart (Third Star) Matt Duchene (Third Star) Nathan MacKinnon (First Star) Jonathan Bernier (Third Star) Mikko Rantanen (First Star) Nathan MacKinnon (Second Star)

March, 2007 October, 2009 October, 2010 November 2015 November 2017 January 2018 October 2018 November 2018

NHL PLAYER OF THE MONTH

Peter Forsberg Patrick Rov Joe Sakic Peter Forsberg February, 1996 January, 1999 March, 2000 February, 2003

NHL THREE STARS OF THE WEEK

Joe Sakic (Third Star) Peter Budaj (Third Star) Joe Sakic (Second Star) Joe Sakic (Second Star) Paul Stastny (First Star) Milan Hejduk (First Star) Peter Budaj (Second Star) Wojtek Wolski (First Star) Craig Anderson (Second Star) Craig Anderson (Second Star) Matt Duchene (Third Star) Craig Anderson (Second Star) Chris Stewart (First Star) John-Michael Liles (Second Star) Matt Duchene (First Star) Tomas Fleischmann (Second Star) Ryan O'Reilly (Second Star) J.S. Giguere (Third Star) Giguere/Varlamov (Second Star) Matt Duchene (Third Star) Semyon Varlamov (Second Star) Semyon Varlamov (Second Star) Semvon Varlamov (Second Star) Ryan O'Reilly (Third Star) Matt Duchene (First Star) Semyon Varlamov (First Star) Tyson Barrie (Third Star) Semyon Varlamov (First Star) Nathan MacKinnon (Third Star) Jonathan Bernier (Second Star) Nathan MacKinnon (First Star) Nathan MacKinnon (First Star) Nathan MacKinnon (Second Star) Gabriel Landeskog (First Star) Mikko Rantanen (Third Star) Semyon Varlamov (First Star) Philipp Grubauer (Third Star)

Feb. 12-18, 2007 Feb. 26 - March 4, 2007 March 12-18, 2007 April 2-8, 2007 Oct. 3-7, 2007 Dec. 3-9, 2007 Oct. 20-26, 2008 Jan. 5-11, 2009 Oct. 1-4, 2009 Oct. 12-18, 2009 Nov. 30 - Dec. 6, 2009 Jan. 18-24, 2010 March 1-7, 2010 Nov. 15-21, 2010 Dec. 13-19, 2010 Dec. 13-19, 2010 Nov. 28 - Dec. 4, 2011 Dec. 19-25, 2011 Oct. 7-13, 2013 Dec. 16-22, 2013 March 31 - April 6, 2014 Jan. 5-11, 2015 March 2-8, 2015 March 23-29, 2015 Nov. 9-15, 2015 Dec. 14-20, 2015 Jan. 4-10, 2016 Jan. 18-24, 2016 Nov. 13-19, 2017 Jan. 1-7, 2018 Jan. 15-21, 2018 Feb. 26 - March 4, 2018 March 12-18, 2018 Oct. 15-21, 2018 Oct. 22-28, 2018 Feb. 18-24, 2019 March 18-24, 2019

Wojtek Wolski Paul Stastny Matt Duchene Gabriel Landeskog

NHL PLAYER OF THE WEEK

Peter Forsberg Joe Sakic Patrick Roy Patrick Rov Claude Lemieux Joe Sakio Peter Forsberg Patrick Roy Peter Forsberg Patrick Roy Alex Tanguay Peter Forsberg Joe Sakic Ine Sakic Patrick Roy Joe Sakic Joe Sakic Patrick Roy Patrick Roy* Milan Hejduk (co) Milan Hejduk (offensive) .Ine Sakic (offensive) D. Aebischer (co-defensive)

-- consecutive

NHL ROOKIE OF THE MONTH

Radim Vrbata February 2002 December, 2006 February, 2007 December, 2009 February, 2012

Dec. 4-10, 1995 Oct. 14-20, 1996 Jan. 6-12, 1997 Oct. 1-5, 1997 Nov. 17-23, 1997 Jan. 18-24, 1999 March 1-7, 1999 March 22-28, 1999 Jan. 10-16, 2000 Oct. 4-15, 2000 Jan. 15-21, 2001 Feb. 19-25, 2001 March 19-25, 2001 April 2-8, 2001 Nov. 12-18, 2001 Dec. 3-9, 2001 Oct. 28 - Nov. 3, 2002 Jan. 20-26, 2003 Feb. 3-9, 2003 March 31 - April 6, 2003 Jan. 19-25, 2004 March 8-14, 2004 Jan. 2-8, 2006

FRANCHISE ALL-TIME ROSTER

A (17)

ADAMS, GREG C AEBISCHER, DAVID AGOZZINO, ANDREW AITTOKALLIO, SAMI ALBELIN, TOMMY ALT, MARK ANDERSON, CRAIG ANDERSON, JOHN ANDERSON, SHAWN ANDERSSON, NIKLAS ANDERSSON, PETER ANDREYCHUK, DAVE ANDRIGHETTO, SVEN ARNASON, TYLER ASHTON, BRENT AUBIN, SERGE AUBRY, PIERRE

B (52)

BABENKO, YURI

BABYCH, WAYNE BAILLARGEON, JOEL BAKER, JAMIE BARBER, DON BARBERIO, MARK BARNABY, MATTHEW BARRIE, TYSON BASSEN, BOB BATTAGLIA, BATES BAXTER, PAUL BEAUCHEMIN, FRANCOIS BELAK, WADE BELL, BRUCE BELLE, SHAWN BENOIT, ANDRE BERGLUND, BO BERNIER, JONATHAN BERNIER, SERGE BERRA, RETO BERRY, RICK BIGRAS, CHRIS BILLINGTON, CRAIG BILODEAU, GILLES BLAKE, ROB BODNARCHUK, ANDREW BOEDKER, MIKKEL BOLDUC, MICHEL BONVIE. DENNIS BORDELEAU, PATRICK BOUCHARD, DANIEL BOUGHNER BOR BOURQUE, GABRIEL BOURQUE, RAYMOND BOURQUE, RENE BOYCHUK, JOHNNY BRACKENBURY, CURT BRASSARD, DERICK BRENNAN, RICHARD BRIERE, DANIEL BRIGLEY, TRAVIS BRISEBOIS, PATRICE BROPHEY, EVAN BROTEN, AARON BROUSSEAU, PAUL BROWN, JEFF BRULE, STEVE BRUNETTA, MARIO BRUNETTE, ANDREW BUCHANAN, JEFF BUDAJ, PETER BUTCHER, GARTH

C (27)

CALVERT, MATT CARFY, PAUL CARKNER, TERRY CARON, JORDAN CAVALLINI, GINO CHARBONNEAU, STEPHANE CHIPPERFIFI D. RON CIRELLA, JOE CLACKSON, KIM CLARK, BRETT CLARK, WENDEL CLICHE, MARC-ANDRE CLOUTIER, JACQUES CLOUTIER, REAL CLOUTIER, ROLAND COHEN, COLBY COLBORNE, JOE COLE. IAN COMEAU, BLAKE COMPHER, J.T. CONNOLLY, MIKE CORBET, RENE COTE, ALAIN COTE, ALAIN G. CROWLEY, TED CUMISKEY, Kyle

D (29)

CUMMINS, JÍM

DANO, MARKO DAVID, RICHARD DAW, JEFF DEADMARSH, ADAM DeBLOIS, LUCIEN DELORME, GILBERT DENIS, MARC DERLAGO, BILL DE VRIES, GREG DINGMAN, CHRIS DION, MICHEL DOBSON, JIM DOLLAS, BOBBY DONNELLY, GORD DONOVAN, SHEAN DORE, ANDRE DORE, DANIEL DOWD, JIM DOWNIE, STEVE DOYON, MARIO DRIES, SHELDON DRURY CHRIS DUCHENE, MATT DUCHESNE, GAETAN DUCHESNE, STEVE DUFOUR, LUC DUPONT, ANDRE DUPUIS, PHILIPPE DURNO, CHRIS

E (6)

EAGLES, MIKE ELDEBRINK, ANDERS ELLIOTT, BRIAN ELLIOTT, STEFAN ESAU, LEN EVERBERG, DENNIS

F (18)

FAIRCHILD, KELLY FARRISH, DAVE FINGER, JEFF FINN, STEVEN FISET, STEPHANE FITCHNER, BOB FITZGERALD, TOM FLEISCHMANN, TOMAS FLEURY, THEOREN FOGARTY, BRYAN FOOTE, ADAM FORD, BRIAN FORSBERG, PETER FORTIER, MARC FRANCOUZ, PAVEL FRASER, IAIN FRYCER, MIROSLAV FTOREK, ROBBIE

G (30)

GALIARDI, T.J. GARRETT, JOHN GAUL, MIKE GAULIN, JEAN-MARC GAUNCE, CAMERON GELINAS, ERIC GELINAS, MARTIN GIGUERE, JEAN-SEBASTIEN GILL, TODD GILLIS, JERE GILLIS, PAUL GIRARD, SAMUEL GOLOUBEF, CODY GORDON, SCOTT GORMLEY, BRANDON GOSSELIN, MARIO GOULET, MICHEL GRAHAME, RON GRATTON, CHRIS GRAVES, RYAN GREER A.I. GRIGORENKO, MIKHAIL GRIMAI DI. ROCCO GRONSTRAND JARI GROULX, WAYNE GRUBAUER, PHILIPP GUENIN, NATE GUERARD, STEPHANE GUITE, BEN GUSAROV. ALEXEI

H (38)

HAGGLUND, ROGER HAHL, RIKU HAMEL, JEAN HAMILTON, FREDDIE HAMMOND, ANDREW HANNAN, DAVE HANNAN, SCOTT HART, GERRY HAWORTH, ALAN HAYDAR, DARREN HEALEY, PAUL HEJDA, JAN HEJDUK, MILAN HELENIUS, SAMI HENDRICKS MATT HENDRICKSON, DARBY HENLEY, SAMUEL HENSICK, T.J. HEROUX, YVES HEXTALL, RON HICKEY, PAT HINOTE, DAN HISHON, JOEY HISLOP, JAMIE HLINKA, JAROSLAV HOGANSON, DALE HOGOSTA, GORAN HOLDEN, NICK HOLOS, JONAS HOPKINS, DEAN HOUGH, MIKE HRKAC, TONY HUARD, BILL HUFFMAN, KERRY HUNTER, DALE HUNTER TIM HUNWICK, MATT HURLBUT, MIKE

I (1)

IGINLA, JAROME

J (8)

JACKSON, JEFF JARVI, IIRO JOHNSON, ERIK JOHNSON, TERRY JONES, DAVID JONES, KEITH JOST, TYSON JULIEN, CLAUDE

FRANCHISE ALL-TIME ROSTER

K (23)

KAMENEV, VLADISLAV KAMENSKY, VALERI KAMINSKI, KEVIN KARIYA, PAUL KARPA, DAVID KASPARAITIS, DARIUS KFANF, MIKE KERFOOT, ALEXANDER KIMBLE, DARIN KLEE, KEN KLEMM, JON KOBASEW, CHUCK KOCI, DAVID KOLESNIK, VITALY KONOWALCHUK, STEVE KORDIC, JOHN KOVALENKO, ANDREL KRESTANOVICH, JORDAN KRUPP, UWE KULAK, STU KULESHOV, MIKHAIL KUMPEL, MARK KURRI, JARI

L (36)

LAAKSONEN, ANTTI LACOMBE, FRANCOIS LACROIX, ERIC LACROIX, PIERRE LAFLELIR GLIY LAFRENIERE, JASON LAMBERT, DAN LAMBERT, LANE LANDESKOG, GABRIEL LAPERRIERE, IAN LAPOINTE, CLAUDE LAPOINTE, RICK LARIVIERE, GARRY LARSEN, BRAD LATTA, DAVID LAUKKANEN, JANNE LAWTON, BRIAN LEDIN, PER LEDUC, RICHARD LEE. ED LEFEBVRE, SYLVAIN LEGGE, BARRY LEMIEUX, ALAIN LEMIEUX, CLAUDE LEOPOLD, JORDAN LEBOLIX FRANCOIS LESCHYSHYN, CURTIS LIFFITON, DAVID LILES, JOHN-MICHAEL LINDBERG, CHRIS LINDHOLM, ANTON LINDSAY, BILL LINDSTROM, JOAKIM LOISELLE, CLAUDE LOOB, PETER LOW, RON

M (52)

MacDERMID, PAUL

MACIAS, RAY MacKENZIE, AARON MacKINNON, NATHAN MAILHOT, JACQUES MAJOR, BRUCE MAI ARCHUK, CLINT MALONE, BRAD MALONE, GREG MANN, JIMMY MARCHMENT, BRYAN MARCINYSHYN, DAVID MARHA, JOSEF MAROIS, MARIO MARTIN, SPENCER MARTIN, TERRY MARTINSEN, ANDREAS MASON, BOB MATTE, CHRISTIAN MATTHIAS, SHAWN MAULDIN, GREG MAXWELL, BRAD MAY, BRAD McALLISTER, CHRIS McAMMOND, DEAN McCLEMENT, JAY McCORMICK, CODY McGINN, JAMIE McKEE, MIKE McKEGNEY, TONY McI FAN, BRFT1 McLEOD, CODY McNEILL, MIKE McRAE, BASIL McRAE, KEN MERCIER, JUSTIN MESSIER, ERIC MIDDENDORF, MAX MILLEN, GREG MILLER, AARON MILLER, KIP MIRONOV. ANDREI MITCHELL, JOHN MOLLER, RANDY MOORE, STEVE MORIN, STEPHANE MORRIS, DEREK MUELLER, PETER MUIR, BRYAN MURRAY, TROY MYLNIKOV. SERGEI MYRVOLD, ANDERS

N (10)

NATYSHAK, MIKE NEDOROST, VACLAV NEMETH, PATRIK NIEMINEN, VILLE NIETO, MATT NIKOLISHIN, ANDREI NOLAN, OWEN NORRIS, DWAYNE NORWOOD, LEE NYCHOLAT, LAWRENCE

0 (10)

OBSUT, JAROSLAV O'BRIEN, SHANE O'BYRNE, RYAN O'CONNOR, LOGAN ODGERS, JEFF OGRODNICK, JOHN OLVER, MARK O'NEILL, WES O'REILLY, RYAN OZOLINSH, SANDIS

P (25)

PADDOCK, JOHN PAIFMENT, WILE PALUSHAJ, AARON PARENTEAU, PA PARKER, SCOTT PARROS, GEORGE PASLAWSKI, GREG PATRICK STEVE PAUL, JEFF PEARSON, SCOTT PFI TIER, DEREK PETIT, MICHEL PICARD, ROBERT PICKARD, CALVIN PICHETTE, DAVE PLANTE, PIERRE PLASSE, MICHEL PODDLIBNY WALT PODEIN, SHJON PORTER, KEVIN POUDRIER, DANIEL PRATT, NOLAN PREISSING, TOM PRICE, PAT PRPIC, JOEL

0 (2)

QUINCEY, KYLE QUINNEY, KEN

R (21)

RAGLAN, HERB RANTANEN, MIKKO RAYCROFT, ANDREW REDMOND, ZACH RFID. DAVE REINPRECHT, STEVEN RENDULIC, BORNA RICCI, MIKE RICHARD, JACQUES RICHARD, JEAN-MARC RICHARDSON, BRAD ROBERGE, SERGE ROCHEFORT, NORMAND ROLSTON, BRIAN ROUTHIER, JEAN-MARC ROY, PATRICK RUCINSKY, MARTIN RUSSELL, CAM RYCHEL, WARREN RYCROFT, MARK RYMSHA, ANDY

S (63)

SAKIC, JOE SALEI, RUSLAN SALO, TOMMY SANIPASS, EVERETT SARAULT, YVES SARICH, CORY SAUER, KURT SAUNDERS, BERNIE SAUVE, JEAN-FRANCOIS SAUVE, PHILIPPE SAVAGE, REGINALD SAVARD, ANDRE SCHULTE, PAXTON SELANNE, TEEMU SEVCIK, JAROSLAV SEVERYN, BRENT SEVIGNY, RICHARD SGARBOSSA, MICHAEL SHANTZ, JEFF SHATTENKIRK, KEVIN SHAUNESSY, SCOTT SHAW, DAVID SHEARER, ROB SHEDDEN, DOUG SIEMENS, DUNCAN SILTANEN, RISTO SIMON, CHRIS SJODIN, TOMMY SKILLE, JACK SKOULA, MARTIN SKRASTINS, KARLIS SLANEY, JOHN SLEIGHER LOUIS SMAIL, DOUG SMITH, BEN SMITH, COLIN SMITH, DAN SMITH, D.J. SMITH, JEREMY SMITH, WYATT SMRKE, JOHN SMYTH, GREG SMYTH, RYAN SNOW, GARTH SOBCHUK, DENNIS SODERBERG, CARL STASTNY, ANTON STASTNY, MARIAN STASTNY, PAUL STASTNY, PETER STEPHENS, CHARLIE STEWART, BLAIR STEWART, CHRIS STEWART, J.C. STEWART, PAUL STIFNBURG, TREVOR STOA, RYAN STOLLERY, KARL STREET, BEN STUART, BRAD SUNDIN, MATS SUTTER, RON SVATOS, MAREK

ROSTER BREAKDOWN

528 players have appeared in a regular season game for the Avalanche/Nordiques, 479 skaters and 49 goaltenders.

FRANCHISE ALL-TIME ROSTER

T (22)

TABARACCI, RICK TALBOT, MAXIME TANGUAY, ALEX TANGUAY, CHRISTIAN TANNER, JOHN TARDIF, MARC TATARINOV, MIKHAIL TEBBUTT, GREG THEODORE, JOSE THERRIEN, GASTON THIBAULT, JOCELYN THOMAS, REGGIE TJARNQVIST, DANIEL TONELLI, JOHN TONINATO, DOMINIC TOOKEY, TIM TREPANIER, PASCAL TUCKER, DARCY TUGNUTT, RON TURGEON, PIERRE TWIST, TONY TYUTIN, FEDOR

U (0)

V (12)

VAANANEN, OSSI
VAN BOXMEER, JOHN
VAN DER GULIK, DAVID
VAN DORP, WAYNE
VALAMOV, SEMYON
VALTOUR, YVON
VELISCHEK, RANDY
VERNACE, MIKE
VINCOLETTE, DANIEL
VINCOUR, TOMAS
VBBATA, RADIM

W (19)

WAGNER, CHRIS WARD, ED WARSOFSKY, DAVID WEIMAN, TYLER WEIR, WALLY WENSINK, JOHN WERENKA, BRAD WESLEY, BLAKE WHITE, BRIAN WIERCIOCH, PATRICK WILL, ROMAN WILLSIE, BRIAN WILSON, COLIN WILSON, LANDON WILSON, RYAN WINNIK, DANIEL WOLANIN, CRAIG WOLSKI, WOJTEK WORRELL, PETER

X (0)

Y (4)

YAKUPOV, NAIL YELLE, STEPHANE YIP, BRANDON YOUNG, SCOTT

Z (3)

ZADOROV, NIKITA ZANON, GREG ZEMLAK, RICHARD



Erik Johnson is one of only three defensemen to appear in 500 games in an Avalanche sweater

FRANCHISE SWEATER NUMBERS

1

Michel Plasse, 1980-82 John Garrett, 1982-83 Richard Sevigny, 1984-87 Bob Mason, 1988-89 Ron Tugnutt, 1989-92 Ron Hextall, 1992-93 Garth Snow, 1994-99 David Aebischer, 2000-06 Andrew Raycroft, 2008-09 Semyon Varlamov, 2011-19

2

Wally Weir, 1979-84
Daniel Poudrier, 1986-88
Dobly Dollas, 1988-89
Joe Cirella, 1989-90
Greg Smyth, 1990-90
Greg Smyth, 1990-94
Tommy Sjodin, 1993-94
Sylvain Lefebvre, 1995-99
Bryan Muir, 2001-03
Ken Klee, 2006-07
Wes O'Neill, 2009-10
Nick Holden, 2013-16

3

Aaron Miller, 1996-2001 Pascal Trepanier, 2001-02 Karlis Skrastins, 2003-08 Lawrence Nycholat, 2008-09 Ryan O'Byrne, 2010-13 Karl Stollery, 2013-15 Chris Bigras, 2015-18

4

Paul Baxter, 1979-80 Kim Clackson, 1980-81 Michel Bolduc, 1982-83 Jean Hamel, 1983-84 John Van Boxmeer, 1983-84 Brad Maxwell, 1984-85 David Shaw, 1985-87 Terry Carkner, 1987-88 Greg Smyth, 1988-90 Mikhail Tatarinov, 1991-93 Mike Hurlbut, 1993-94 Uwe Krupp, 1995-98 Cam Russell, 1998-99 Rob Blake, 2001-06 John-Michael Liles, 2006-11 Greg Zanon, 2012-13 Tyson Barrie, 2013-19

5

Garry Lariviere, 1979-81 Normand Rochefort, 1981-88 Jari Gronstrand, 1988-89 Brent Severyn, 1989-90 Wayne Van Dorp, 1990-91 Mikhail Tatarinov, 1991 Alexei Gusarov, 1991-2000 Todd Gill, 2001-02 Brett Clark, 2003-10 David Liffiton, 2010-11 Shawn Belle, 2010-11 Shawn Belle, 2010-13 Nate Guenin, 2013-16 David Warsofsky, 2017-18 6

Gerry Hart, 1979-81
Rick Lapointe, 1982-84
Bruce Bell, 1984-85
Gillbert Delorme, 1985-86
Scott Shaunessy, 1986-87
Stephane Guerard, 1987-89
Craig Wolanin, 1989-99
Rick Berry, 2001-02
D.J. Smith, 2002-03
Bob Boughner, 2004-06
Jeff Flinger, 2007-08
Derek Peltier, 2009-10
Jonas Holos, 2010-11
Erik Johnson, 2010-11

7

Robbie Florek, 1979-80 Ron Chipperfield, 1980-81 David Shaw, 1982-83 Pat Price, 1983-84 Lane Lambert, 1986-89 Curtis Leschyshyn, 1989-96 Pascal Trepanier, 1997-98 Greg de Vries, 1998-2003 Darby Hendrickson, 2004 Johnny Boychuk, 2008 T.J. Hensick, 2009-10 David Van Der Gulik, 2010-12 John Mitchell, 2012-17 Mark Alt, 2017-19

8

Marc Tardif, 1979-83 Sandis Ozolinsh, 1995-2000 Teemu Selanne, 2003-04 Wojtek Wolski, 2005-10 Kevin Shattenkirk, 2010-11 Jan Hejda, 2011-15 Jack Skille, 2015-16 Joe Colborne, 2016-17

0

Real Cloutier, 1979-83 Tony McKegney, 1983-85 Brent Ashton, 1984-87 Doug Shedden, 1987 Marc Fortier, 1987-92 Mike Ricci, 1992-98 Brad Larsen, 2000-03 Paul Kariya, 2003-04 Matt Duchene, 2009-18

10

Richard Leduc, 1979-81 Gaston Therrien, 1982-83 Anders Eldebrink, 1982-83 Jimmy Mann, 1983-86 Max Middendorf, 1986-87 Bill Derlago, 1986-87 Jason Lafreniere, 1987-88 Mark Vermette, 1988-89 Guy Lafleur, 1989-91 Troy Murrary, 1995-96 Josef Marha, 1996-98 Warren Rychel, 1997-98 Ville Nieminen, 2001-02 Serge Aubin, 2002-03 Brad May, 2005-07 Wyatt Smith, 2007-08 Kyle Cumiskey, 2009-11 Ben Street, 2014-16 Sven Andrighetto, 2016-19 11

Jamie Hislop, 1979-81 Basii McRae, 1981-83 Andre Savard, 1984-85 Mike Eagles, 1985-88 Iiro Jarvi, 1988-99 Owen Nolan, 1990-95 Keith Jones, 1996-98 Chris Dingman, 1999-2001 Darius Kasparatiis, 2002 Jeff Shantz, 2002-03 Andrei Nikolishin, 2003-04 Cody McCormick, 2005-09 Philippe Dupuis, 2009-11 Jamie McGinn, 2011-15 Matt Calvert, 2018-19

12

Bob Fitchner, 1979-80 John Paddock, 1980-81 Jere Gillis, 1981-82 Louis Sleigher, 1981-84 Wayne Groulx, 1984 Claude Julien, 1984-85 Risto Siltanen, 1985-87 Max Middendorf, 1987-88 Ken Quinney, 1987-88 Ken McRae, 1988-92 Chris Simon, 1992-96 Shean Donovan, 1997-99 Mike Keane, 2002-03 Brad Richardson, 2005-08 Darren Haydar, 2009-10 Kevin Porter, 2010-12 Chuck Kobasew, 2012-13 Jarome Iginla, 2014-17 Patrik Nemeth, 2017-19

13

Mats Sundin 1990-94 Valeri Kamensky, 1995-99 Dan Hinote, 2000-06 Freddie Hamilton, 2014-15 Alexander Kerfoot, 2017-19

14

Pierre Plante, 1979-80 Bob Fitchner, 1980-81 Pierre Aubry, 1981-84 Luc Dufour, 1984-85 Alain Lemieux, 1984-85 Trevor Stienburg, 1985-87 John Anderson, 1985-86 Jean-Francois Sauve, 1986-87 Gaetan Duchesne, 1987-89 Jean-Marc Routhier, 1989 Tony McKegney, 1989-90 Herb Raglan, 1990-92 Dwayne Norris, 1993-95 Landon Wilson, 1995-96 Dave Hannan, 1996 Christian Matte, 1997-98 Tom Fitzgerald, 1997-98 Theoren Fleury, 1999 Dave Reid, 1999-2001 lan Laperriere, 2005-09 Tomas Fleischmann, 2010-11 David Van Der Gulik, 2012-14 Blake Comeau, 2015-18

15

Curt Brackenbury, 1979-80 Miroslav Frycer, 1981-82 Richard David, 1982-83 Jean-François Sauve, 1983-86 Jason Lafreniere, 1986-87 Alan Haworth, 1987-88 Dean Hopkins, 1988-89 Darin Kimble, 1989-90 Tony Twist, 1990-94 Bill Huard, 1994-95 Josef Marha, 1995-96 Yves Sarault, 1996-98 Ted Crowley, 1998-99 Mike Gaul. 1998-99 Brian Rolston, 1999-2000 Brad Larsen, 2003-04 Andrew Brunette, 2005-08 Matt Hendricks, 2009-10 PA Parenteau, 2012-14 Duncan Siemens, 2016-18 Sheldon Dries, 2018-19

16

Michel Goulet, 1979-90 Warren Rychel, 1995-96 Jeff Odgers, 1997-98 Warren Rychel, 1998-99 Darcy Tucker, 2008-10 Jay McClement, 2010-12 Cory Sarich, 2013-14 Duncan Siemens, 2014-15 Nikita Zadorov, 2015-19

<u> 1</u>

Blair Stewart, 1979-80 Pierre Aubry, 1980-81 Pat Hickey, 1981-82 Christian Tanguay, 1981-82 Tim Tookey, 1982-83 Bo Berglund, 1983-84 Mark Kumpel, 1984-86 Basil McRae, 1986-87 Stu Kulak, 1987-88 Trevor Stienburg, 1988-89 Daniel Vincelette, 1989-90 Kevin Kaminski, 1989-90 Brian Lawton, 1989-90 Valeri Kamensky, 1991-93 Chris Lindberg, 1993-94 Wendel Clark, 1994-95 Landon Wilson, 1996-97 Jari Kurri, 1997-98 Christian Matte, 1998-2000 Radim Vrbata, 2001-03 Jim Cummins, 2003-04 Jaroslav Hlinka, 2007-08 Chuck Kobasew, 2011-12 Aaron Palushaj, 2012-13 Steve Downie, 2013-14 Brad Stuart, 2014-16 Rene Bourgue, 2016-17 Tyson Jost, 2017-19

FRANCHISE SWEATER NUMBERS

18

John Smrke, 1979-80 John Wensink, 1980-81 Marian Stastny, 1981-85 Wayne Babych, 1985-86 Greg Malone, 1985-86 Mike Natyshak, 1986 Scott Shaunessy, 1986 Mike Hough, 1986-93 Adam Deadmarsh, 1995-2001 Chris Drury, 2001-02 Alex Tanguay, 2003-06 Brian Willsie, 2008-10 Stephane Yelle, 2009-10 Brandon Yip, 2010-12 Mike Connolly, 2011-12 Shawn Matthias, 2015-16 Cody Goloubef, 2016-17 Derick Brassard, 2018-19

19 - RETIRED

Alain Cote, 1979-89 Joe Sakic, 1989-2009

20

Terry Martin, 1979-80 Anton Stastny, 1980-89 Claude Loiselle, 1989-91 Mike McNeill, 1991-92 Valeri Kamensky, 1991-92 Bill Lindsay, 1992-93 Rene Corbet, 1995-99 Kelly Fairchild, 2001-02 Bryan Marchment, 2002-03 Cody McCormick, 2003-04 Vitaly Kolesnik, 2005-06 Mark Rycroft, 2006-07 Tom Preissing, 2009-10 Greg Mauldin, 2010-11 Reto Berra, 2013-16 Ben Smith, 2016-17 Rocco Grimaldi, 2017-18

21 - RETIRED

Serge Bernier, 1979-81 Louis Sleigher, 1981-82 Randy Moller, 1982-89 Michel Petit, 1989-90 Jamie Baker, 1989-90 Steptane Charbonneau, 1991-92 John Tonelli, 1991-92 Peter Forsberg, 1995-04, 2008, 2011

22

Reggie Thomas, 1979-80 François Lacombe, 1979-80 John C. Stewart, 1979-80 Bernie Saunders, 1979-80 Gaston Therrien, 1980 Mario Marois, 1980-85 Jeff Brown, 1986-89 Stephane Morin, 1989-90 Shawn Anderson, 1990-91 Scott Pearson, 1991-93 Martin Gelinas, 1993-94 Ron Sutter, 1993-94 Janne Laukkanen, 1994-95 Claude Lemieux, 1995-99 Vaclav Nedorost, 2001-03 Steve Konowalchuk, 2003-06 Scott Hannan, 2007-11 Matt Hunwick, 2011-14 Zach Redmond, 2014-16 Rocco Grimaldi, 2016-17 Colin Wilson, 2017-19

23 - RETIRED

Roland Cloutier, 1979-80 Dave Farrish, 1979-80 Jacques Richard, 1979-83 Paul Gillis, 1983-91 Greg Paslawski, 1991-92 Paul MacDermid, 1993-95 Brent Severyn, 1996-97 Milan Hejduk, 1998-2013

24

Ron Chipperfield, 1979-80 Gilles Bilodeau, 1979-80 Terry Johnson, 1980-83 Andre Dore, 1983-84 Jean-Marc Gaulin, 1982-85 Robert Picard, 1985-89 Michel Petit, 1989-91 Wayne Van Dorp, 1991-92 Paxton Schulte, 1993-94 Jon Klemm, 1995-2001 Chris McAllister, 2003-04 Chris Gratton, 2003-04 Antti Laaksonen, 2005-07 Ruslan Salei, 2007-10 Tomas Vincour, 2012-13 Marc-Andre Cliche, 2013-15 A.J. Greer, 2017-19

25

Barry Legge, 1979-80 Bernie Saunders, 1979-80 Pierre Lacroix, 1980-83 Blake Wesley, 1983-85 Steve Patrick, 1985-86 Steven Finn, 1985-86 John Ogrodnick, 1986-87 Richard Zemlak, 1986-87 Jeff Jackson, 1987-90 Stephane Morin, 1990-92 Martin Rucinsky, 1992-95 Mike Keane, 1995-97 Shjon Podein, 1998-2002 Chris Stewart, 2009-11 Maxime Talbot, 2013-15 Mikhail Grigorenko, 2015-17 Logan O'Connor, 2018-19

26

Pierre Lacroix, 1979-80 Peter Stastny, 1980-90 Stephane Yelle, 1995-2002 John-Michael Liles, 2003-06 Paul Stastny, 2006-14 Andrew Agozzino, 2018-19

27

Paul Stewart, 1979-80 Richard David, 1980-82 Wilfrid Paiement, 1982-86 David Latta, 1986-89 Mark Vermette, 1989-90 Jaroslav Sevcik, 1989-90 Randy Velischek, 1990-92 Ron Hextall, 1992-93 Brad Werenka, 1993-94 Christian Matte, 1996-97 Francois Leroux, 1997-98 Scott Parker, 1998-2003 Ossi Vaananen, 2004-07 Scott Parker, 2007-08 Kyle Quincey, 2009-12 Steve Downie, 2011-13 Andreas Martinsen, 2015-17 Tyson Jost, 2016-17 Ryan Graves, 2018-19

28

Greg Tebbutt, 1979-80 Louis Sleigher, 1979-80 Terry Johnson, 1979-80 Andre Dupont, 1980-83 Gord Donnelly, 1983-84 Ed Lee, 1984-85 Yvon Vautour, 1984-85 Alain Lemieux, 1984-86 Jeff Brown, 1985-86 Tommy Albelin, 1987-89 Jacques Mailhot, 1988-89 Tony Hrkac, 1989-90 Mario Doyon, 1989-90 Aaron Broten, 1990 Jamie Baker, 1990-92 Steve Duchesne, 1992-93 Bob Bassen, 1993-95 Eric Lacroix, 1996-98 Steven Reinprecht, 2001-03 Peter Worrell, 2003-04 Ben Guite, 2006-09 David Koci, 2009-11 Joakim Lindstrom, 2011-12 Paul Carey, 2013-15 Andrew Agozzino, 2015-16 Patrick Wiercioch, 2016-17 lan Cole, 2018-19

29

Goran Hogosta, 1979-80 Dave Pichette, 1980-84 Jim Dobson, 1983-84 Roger Hagglund, 1984-85 Peter Andersson, 1985-86 Yves Heroux, 1986-97 Steven Finn, 1986-95 Eric Messier, 1996-2003 Scott Parker, 2006-07 Daniel Tjarmqvist, 2008-09 Ryan Stoa, 2009-11 Nathan MacKinnon, 2013-19

30

Michel Dion, 1979-81 Clint Malarchuk, 1981-87 Mario Brunetta, 1987-89 Stephane Fiset, 1989-90 Scott Gordon, 1990-91 Marc Denis, 1996-2000 Philippe Sauve, 2003-04 Brian Elliott, 2010-11 Sami Alttokallio, 2012-14 Spencer Martin, 2016-17

3

Normand Rochefort, 1980-81 Michel Bolduc, 1981-83 Jean-Marc Gaulin, 1985-86 Peter Loob, 1984-85 Mike Hough, 1986-87 Greg Malone, 1986-87 Greg Millen, 1989-90 John Tanner, 1989-90 Stephane Fiset, 1989-92 Valeri Kamensky, 1993-94 Aaron Miller, 1995-96 Peter Budaj, 2005-11 Calvin Pickard, 2014-17 Philipp Grubauer, 2018-19

32

Lucien Deblois, 1988-90 Jeff Jackson, 1990-91 Jacques Cloutier, 1991-94 Richard Brennan, 1996-97 Jeff Buchanan, 1998-99 Riku Hahl, 2002-04 Kevin Porter, 2009-10 Andrew Agozzino, 2014-15 Francois Beauchemin, 2015-17

33 - RETIRED

Dale Hoganson, 1979-82 Dennis Sobchuk, 1982-83 Paul Gillis, 1982-83 Mario Gosselin, 1983-89 Daniel Dore, 1989-91 Reginald Savage, 1993-94 Patrick Roy, 1995-2003

34

Lee Norwood, 1980-82 Brian Ford, 1983-85 Gord Donnelly, 1985-89 Sergei Mylnikov, 1989-90 John Tanner, 1990-92 Kurt Sauer, 2004-08 Aaron MacKenzie, 2009 Daniel Winnik, 2010-12 Carl Soderberg, 2015-19

3

Ron Grahame, 1980-81 Daniel Bouchard, 1981-85 Andy Rymsha, 1991-92 Stephane Fiset, 1992-96 Rick Tabaracci, 1999-2000 Tommy Salo, 2003-04 Tyler Weiman, 2007-08 J.S. Giguere, 2011-14 Roman Will, 2015-16 Andrew Hammond, 2017-18

36

Ken Quinney, 1990-91 Jeff Odgers, 1998-2000 Steve Moore, 2002-04 Colby Cohen, 2010-11 Jonas Holos, 2010-11

37

Richard Zemlak, 1986-87 John Kordic, 1991-92 Martin Rucinsky, 1991-92 Chris Drury, 1998-2001 Jordan Krestanovich, 2002-04 Dean McAmmond, 2002-03 Dennis Borvie, 2003-04 T.J. Hensick, 2007-09 Ryan O'Reilly, 2009-12 Colin Smith, 2014-15 J.T. Compher, 2016-19

FRANCHISE SWEATER NUMBERS

38

Robbie Ftorek, 1980-82 Joël Baillargeon, 1988-89 David Latta, 1990-91 David Marcinyshyn, 1991-92 lain Fraser, 1993-94 Paul Brousseau, 1995-96 Dan Hinote, 1999-2000 Dave Andreychuk, 1999-2000 Charlie Stephens, 2002-03 Matthew Barnaby, 2004 Jim Dowd, 2005-06 Joey Hishon, 2014-15

39

Ken McRae, 1987-88 Serge Roberge, 1990-91 Ville Nieminen, 1999-2001 Jeff Paul, 2002-03 Tyler Arnason, 2006-09 T.J. Galiardi, 2009-12 Pavel Francouz, 2018-19

40

Ron Tugnutt, 1987-89 Tony Hrkac, 1990-91 Kevin Kaminski, 1991-92 Brad Larsen, 1997-98 Alex Tanguay, 1999-2003 Marek Svatos, 2003-10 Mark Olver, 2010-13 Alex Tanguay, 2013-16 Jeremy Smith, 2016-17

Jean-Marc Richard, 1987-90 Doug Smail, 1991-92 Jocelyn Thibault, 1993-95 Martin Skoula, 2000-04 Mike Vernace, 2008-09 Craig Anderson, 2009-11 Tyson Barrie, 2011-13 Andrew Bodnarchuk, 2015-16

42

Bruce Major, 1990-91 Jon Klemm, 1992-94 Chris Stewart, 2008-09 Ray Macias, 2010-11 Brad Malone, 2011-14 Samuel Henley, 2016-17

43

Bryan Fogarty, 1989-92 Len Esau, 1992-93 Dan Smith, 1998-2000 Jaroslav Obsut, 2001-02 Mikhail Kuleshov, 2003-04 T.J. Galiardi, 2008-09 Justin Mercier, 2009-10 Cameron Gaunce, 2010-11 Michael Sgarbossa, 2012-13 2014-15

44

Ken Quinney, 1986-88 Mario Marois, 1988-90 John Kordic, 1991-92 Gino Cavallini, 1992-93 Aaron Miller, 1993-94 Serge Aubin, 1998-99 Sami Helenius, 1999-2000 Rob Shearer, 2000-01 Nolan Pratt, 2000-01 Bates Battaglia, 2003-04 Jordan Leopold, 2006-09 Ryan Wilson, 2009-15 Eric Gelinas, 2015-17 Mark Barberio, 2017-19

Mark Vermette, 1990-92 Mike McKee, 1993-94 Rick Berry, 2000-01 Jeff Daw, 2001-02 Steve Brule, 2002-03 Chris Durno, 2008-10 Dennis Everberg, 2014-16 Mark Barberio, 2016-17 Jonathan Bernier, 2017-18

Curtis Leschyshyn, 1988-89 Niklas Andersson, 1992-93 Yuri Babenko, 2000-01 Stefan Elliott, 2011-15 Brandon Gormley, 2015-16 A.J. Greer, 2016-17

47

Claude Lapointe, 1990-95 Ray Macias, 2008-09 Evan Brophey, 2011-12 Dominic Toninato, 2017-19

Max Middendorf, 1987-90 Scott Young, 1992-97 Kyle Cumiskey, 2006-09 Matt Hunwick, 2010-11 Daniel Briere, 2014-15

Kip Miller, 1991-92 Serge Aubin, 1999-2000 Samuel Girard, 2017-19

50 Dan Lambert, 1990-92

Brian Willsie, 2000-2003 Derek Peltier, 2008-09

Andrei Kovalenko, 1992-95 Fedor Tyutin, 2016-17

52 - RETIRED

Adam Foote, 1991-2004. 2008-11

53

Jamie Baker, 1989-90 Bill Lindsay, 1992-93 Derek Morris, 2002-04 Brett McLean, 2005-07 Matt Hendricks, 2008-09 54

Ed Ward, 1993-94 David Jones, 2007-13 Anton Lindholm, 2016-19

55

Rene Corbet, 1993-94 Garth Butcher, 1993-94 Anders Myrvold, 1995-96 Martin Skoula, 1999-2000 Cody McLeod, 2007-17

56

Marko Dano, 2018-19

George Parros, 2006-07 Gabriel Bourque, 2016-19

Mario Dovon, 1990-91 Patrick Bordeleau, 2012-15

Dave Karpa, 1992-95 Brian White, 1998-99 Philippe Dupuis, 2008-09 Brandon Yip, 2009-10

Andy Rymsha, 1991-92 Don Barber, 1991-92 Travis Brigley, 2003-04 Jose Theodore, 2005-08

Andre Benoit, 2013-14

62

Paul Stastny, 2006-07 Wes O'Neill, 2008-09 Chris Wagner, 2015-16

63

Joel Prpic, 2000-01

64

Nail Yakupov, 2017-18

65

Tim Hunter, 1992-93

Patrice Brisebois, 2005-07 Borna Rendulic, 2014-16

Alain Cote, 1993-94

Walt Poddubny, 1988-89

77 - RETIRED

Raymond Bourgue, 2000-01

81

Tomas Vincour, 2014-15

Matt Nieto, 2016-19

87

Pierre Turgeon, 2005-07

88

Joe Sakic, 1988-89 Owen Nolan, 1990-91 Peter Mueller, 2009-12

89

Mikkel Boedker, 2015-16

90

Ryan O'Reilly, 2012-15

91

Vladislav Kamenev. 2017-19

92

Gabriel Landeskog, 2011-19

94

Ryan Smyth, 2007-09 Andrei Mironov, 2017-18

Mikko Rantanen, 2015-19

97

Per Ledin, 2008-09

	PLAYER	CHOICE	TEAM	RD	PLAYER	CHOICE	TEAM
197	70			1985			
	Michel Goulet, LW	20	Birmingham (WHA)		rid Latta, LW	15	Kitchener (OHL)
2.	Dale Hunter, C	41	Sudbury (OHL)		on Lafreniere, C	36	Hamilton (OHL)
3.	Lee Norwood, D	62	Oshawa (OHL)		x Middendorf, RW	57	Sudbury (OHL)
	Anton Stastny, LW	83	Slovan Bratislava (Czech.)		er Massey, LW	65	New Hampton (USHS)
	Pierre Lacroix, D	104	Trois Rivieres (QMJHL)		e Espe, D	78	White Bear Lake (USHS)
	Scott McGeown, D	125	Toronto (OHL)		ce Major, C	99	Richmond Jr. A
			,		dy Akervik, C	120	Eau Claire Memorial (USHS)
198					e Oliverio, C	141	Sault Ste-Marie (OHL)
	Normand Rochefort, D	24	Quebec (QMJHL)		rio Brunetta, G	162	Quebec (QMJHL)
	Jay Miller, LW	66	Univ. of New Hamp. (H.E.)	Brit	Peer, RW	183	Sault Ste-Marie (OHL)
	Basil McRae, LW	87	London (OHL)	10. Ton	n Sasso, C	204	Babson College (IND.)
	Mark Kumpel, RW	108	Univ. of Mass Lowell (H.E.)	11. Gar	y Murphy, D	225	Arlington (USHS)
7.	Gaston Therrien, D	129	Quebec (QMJHL)	12. Jea	in Bois, LW	246	Trois Rivieres (QMJHL)
	Michel Bolduc, D	150	Chicoutimi (QMJHL)	4000			
9.	Christian Tanguay, RW	171	Trois Rivieres (QMJHL)	1986		4.0	0 (0)
10.	William Robinson, D	192	Boxborough - Mass. (USHS)		McRae, C	18	Sudbury (OHL)
198	H				in-Marc Routhier, RV		Hull (QMJHL)
	Randy Moller, D	11	Lethbridge (WHL)		phane Guerard, D	41	Shawinigan (QMJHL)
	Jean-Marc Gaulin, RW	53	Sorel (QMJHL)		Tugnutt, G	81	Peterborough (OHL)
	Clint Malarchuk, G	74	Portland (WHL)		ald Bzdel, D	102	Regina (WHL)
	Ed Lee, RW	95	Princeton Univ. (ECAC)		ott White, D	117	Mich. Tech Univ. (WCHA)
	Mike Eagles, C	116	Kitchener (OHL)		rgan Samuelsson, F		Boden (SWEDEN)
	Andre Cote, RW	158	Quebec (QMJHL)		rk Vermette, RW	134	Lake Superior State (CCHA)
	Marc Brisebois, RW	179	Sorel (QMJHL)		in-Francois Nault, C		Granby (QMJHL)
	Karri Takko, G	200	Assat (Finland)		th Miller, LW	165	Guelph (OHL)
		200	7 toout (i intaria)		rre Millier, D	186	Chicoutimi (QMJHL)
198	32				is Lappin, D	207	Canterbury (USHS)
	David Shaw, D	13	Kitchener (OHL)		rtin Latreille, D	228	Laval Titans (QMJHL)
2.	Paul Gillis, C	34	Niagara Falls (OHL)	12. 588	ın Boudreault, F	249	Mount St. Charles (USHS)
3.	Mario Gosselin, G	55	Shawinigan (QMJHL)	1987			
4.	Jiri Lala, RW	76	Dukla Jihlava (Czech.)		an Fogarty, D	9	Kingston (OHL)
5.	Phil Stanger, LW	97	Seattle (WHL)		Sakic, C	15	Swift Current (WHL)
	Daniel Poudrier, D	131	Shawinigan (QMJHL)		Sprott, D	51	London (OHL)
	Mike Hough, LW	181	Kitchener (OHL)		Miller, C	72	Michigan State U (CCHA)
	Vincent Luka, LW	202	Dukla Jihlava (Czech.)		Mendel, D	93	Univ. of Wisconsin (WCHA)
11.	Andre Martin, D	223	Montreal (QMJHL)		th Snow, G	114	Mount St. Charles (USHS)
	Jozef Lukac, C	244	Kosice (Czech.)		Hanus, LW	135	Minnetonka (USHS)
12.	Jan Jasko, LW	248	Slovan Bratislava (Czech.)		e Enebak, LW	156	Northfield Prep (USHS)
198	12				oslav Sevcik, LW	177	Zetor Brno (Czech.)
	Yves Heroux, RW	32	Chicoutimi (QMJHL)	9. Lac	lislav Tresl, C	183	Zetor Brno (Czech.)
	Bruce Bell, D	53	Windsor (OHL)	10. Dar	ren Nauss, RW	198	North Battleford (Canada H.S
	liro Jarvi. RW	55	IFK Helsinki (Finland)	11. Mik	æ Williams, G	219	Ferris State Univ. (CCHA)
	Luc Guenette, G	95	Quebec (QMJHL)	4000			
	Brad Walcott, D	116	Kingston (OHL)	1988			0 1 1 4444
	Craig Mack, D	137	East Grand Forks (USHS)		tis Leschyshyn, D	3	Saskatoon (WHL)
7 . 8.	Tommy Albelin, D	158	Djurgardens (Sweden)		niel Dore, RW	5	Drummondville (QMJHL)
9.	Wayne Groulx, C	179	Sault Ste-Marie (OHL)	2. Ste	phane Fiset, G	24	Victoriaville (QMJHL)
	Scott Shaunessy, D	200	St. John's Prep (USHS)		ri Aaltonen, C	45	IFK Helsinki (Finland)
	Bo Berglund, RW	242	Djurgardens (Sweden)		in Kimble, RW	66	Prince Albert (WHL)
	Jindrich Kokrment, C	249	Czechoslovakia Nat'l Team		phane Venne, D	87	Univ. of Vermont (ECAC)
		_ 10			Ward, RW	108	Northern Mich. Univ. (WCHA
198	34				eri Kamensky, LW	129 150	CSKA Moscow (Russia)
	Trevor Stienburg, RW	15	Guelph (OHL)		kari Lindfors, G n Wiebe. LW	171	IFK Helsinki (Finland)
2.	Jeff Brown, D	36	Sudbury (OHL)			213	Univ. of Alberta (CIAU)
	Steven Finn, D	57	Laval (QMJHL)		xei Gusarov, D		CSKA Moscow (Russia)
3.	Terry Perkins, RW	78	Portland (WHL)	ız. Uld	ude Lapointe, C	234	Laval (QMJHL)
4.	Darren Cota, RW	120	Kelowna (WHL)	1989			
4. 6.		141	Brynas (Sweden)		ts Sundin, RW	1	Nacka (Sweden)
4. 6. 7.	Henrik Cedergren, RW		St. Paul Simley (USHS)		am Foote, D	22	Sault Ste-Marie (OHL)
4. 6. 7. 8.	Henrik Cedergren, RW Jyrki Maki, D	162			phane Morin. C	43	Chicoutimi (QMJHL)
4. 6. 7. 8. 9.	Henrik Cedergren, RW Jyrki Maki, D Guy Ouellette, C	183	Quebec (QMJHL)	Ste			
4. 6. 7. 8. 9.	Henrik Cedergren, RW Jyrki Maki, D Guy Ouellette, C Ken Quinney, RW	183 203	Quebec (QMJHL) Calgary (WHL)				
4. 6. 7. 8. 9.	Henrik Cedergren, RW Jyrki Maki, D Guy Ouellette, C	183	Quebec (QMJHL)	Joh	in Tanner, G	54	Peterborough (OHL)
4. 6. 7. 8. 9.	Henrik Cedergren, RW Jyrki Maki, D Guy Ouellette, C Ken Quinney, RW	183 203	Quebec (QMJHL) Calgary (WHL)	 Joh Nik 	in Tanner, G las Andersson, LW	54 68	Peterborough (OHL) Frolunda (Sweden)
4. 6. 7. 8. 9.	Henrik Cedergren, RW Jyrki Maki, D Guy Ouellette, C Ken Quinney, RW	183 203	Quebec (QMJHL) Calgary (WHL)	3. Joh 4. Nik 4. Erio	in Tanner, G las Andersson, LW Dubois, D	54 68 76	Peterborough (OHL) Frolunda (Sweden) Laval (QMJHL)
4. 6. 7. 8. 9.	Henrik Cedergren, RW Jyrki Maki, D Guy Ouellette, C Ken Quinney, RW	183 203	Quebec (QMJHL) Calgary (WHL)	3. Joh 4. Nik 4. Eric 5. Kev	in Tanner, G las Andersson, LW c Dubois, D rin Kaiser, LW	54 68	Peterborough (OHL) Frolunda (Sweden) Laval (QMJHL) Univ. of Minn. Duluth (WCH.
4. 6. 7. 8. 9.	Henrik Cedergren, RW Jyrki Maki, D Guy Ouellette, C Ken Quinney, RW	183 203	Quebec (QMJHL) Calgary (WHL)	3. Joh 4. Nik 4. Eric 5. Kev 6. Dar	in Tanner, G las Andersson, LW c Dubois, D rin Kaiser, LW n Lambert, D	54 68 76 85 106	Peterborough (OHL) Frolunda (Sweden) Laval (QMJHL) Univ. of Minn. Duluth (WCH. Swift Current (WHL)
4. 6. 7. 8. 9.	Henrik Cedergren, RW Jyrki Maki, D Guy Ouellette, C Ken Quinney, RW	183 203	Quebec (QMJHL) Calgary (WHL)	3. Joh 4. Nik 4. Eric 5. Kev 6. Dar 7. Ser	in Tanner, G las Andersson, LW c Dubois, D rin Kaiser, LW n Lambert, D gei Mylnikov, G	54 68 76 85 106 127	Peterborough (OHL) Frolunda (Sweden) Laval (QMJHL) Univ. of Minn. Duluth (WCH. Swift Current (WHL) Traktor Chel. (Russia)
4. 6. 7. 8. 9.	Henrik Cedergren, RW Jyrki Maki, D Guy Ouellette, C Ken Quinney, RW	183 203	Quebec (QMJHL) Calgary (WHL)	3. Joh 4. Nik 4. Eric 5. Kev 6. Dar 7. Ser 8. Pau	in Tanner, G las Andersson, LW c Dubois, D rin Kaiser, LW n Lambert, D gei Mylnikov, G ul Krake, G	54 68 76 85 106 127 148	Peterborough (OHL) Frolunda (Sweden) Laval (OMJHL) Univ. of Minn. Duluth (WCH. Swift Current (WHL) Traktor Chel. (Russia) Univ. of Alaska-Anch. (WCH
4. 6. 7. 8. 9.	Henrik Cedergren, RW Jyrki Maki, D Guy Ouellette, C Ken Quinney, RW	183 203	Quebec (QMJHL) Calgary (WHL)	3. Joh 4. Nik 4. Eric 5. Kev 6. Dar 7. Ser 8. Pau 9. Via	in Tanner, G las Andersson, LW c Dubois, D vin Kaiser, LW n Lambert, D gei Mylnikov, G al Krake, G cheslav Bykov, C	54 68 76 85 106 127	Peterborough (OHL) Frolunda (Sweden) Laval (QMJHL) Univ. of Minn. Duluth (WCH. Swift Current (WHL) Traktor Chel. (Russia) Univ. of Alaska-Anch. (WCH CSKA Moscow (Russia)
4. 6. 7. 8. 9.	Henrik Cedergren, RW Jyrki Maki, D Guy Ouellette, C Ken Quinney, RW	183 203	Quebec (QMJHL) Calgary (WHL)	3. Joh 4. Nik 4. Eric 5. Kev 6. Dar 7. Ser 8. Pau 9. Via 10. And	in Tanner, G las Andersson, LW c Dubois, D rin Kaiser, LW n Lambert, D gei Mylnikov, G ul Krake, G	54 68 76 85 106 127 148 169	Peterborough (OHL) Frolunda (Sweden) Laval (OMJHL) Univ. of Minn. Duluth (WCH. Swift Current (WHL) Traktor Chel. (Russia) Univ. of Alaska-Anch. (WCH

Bradley Zwisha, LW 43 Seattle (WHL) 127 Minimesota-Dublith (WCH4) 27 Michigan State (CCH4) 28 Andreis Koralenko, PM 148 CScA Moscow (Russia) 3. Alexander Karpovisev, D158 Dynamo Moscow (Russia) 4. Andreis Koralenko, PM 148 CScA Moscow (Russia) 5. Brent Johnson, G 129 Owen Sound (OHL) 29 Owen Sound (OHL) 20 Owen Sound (OHL) 21 Owen Sound (OHL) 22 Owen Sound (OHL) 23 Owen Sound (OHL) 24 Owen Sound (OHL) 24 Owen Sound (OHL) 25 Owen Sound (OHL) 26 Owen Sound (OHL) 27 Owen Sound (OHL) 28 Owen Sound (OHL) 29 Owen Sound (OHL) 29 Owen Sound (OHL) 20 Owen Sound (RD PLAYER	CHOICE	TEAM	RD	PLAYER	CHOICE	TEAM
Down Nolan, RW							
2. Pypar hughes, C. 2		1	Cornwall (OHL)			25	Chicoutimi (OM.IHI.)
3. Bradley Zavisha, LW 43 5. settle (WHL) 1. 20 winnesota-Duluth (WCHA) 2. Dwayer Norris, RW 148 5. settle (WHL) 2. 20 winnesota-Duluth (WCHA) 4. 3. Andrei Koralenko, RW 148 5. settle (WHL) 2. 20 winnesota-Duluth (WCHA) 4. 3. Andrei Koralenko, RW 148 5. settle (WHL) 2. 3. Andrei Koralenko, RW 148 5. settle (WHL) 3. Andrei Koralenko, RW 148 5. settle (WHL) 4. 3. Andrei Koralenko, RW 148 5. settle (WHL) 4. 3. Andrei Koralenko, RW 148 5. settle (WHL) 4. 3. Andrei Koralenko, RW 148 5. settle (WHL) 4. 3. Andrei Koralenko, RW 148 5. settle (WHL) 4. 3. Andrei Koralenko, RW 148 5. settle (WHL) 4. 3. Andrei Koralenko, RW 148 5. settle (WHL) 4. 3. Andrei Koralenko, RW 148 5. settle (WHL) 4. 3. Andrei Koralenko, RW 148 5. settle (WHL) 4. 3. Andrei Koralenko, RW 148 5. settle (WHL) 4. 3. Andrei Koralenko, RW 148 5. settle (WHL) 4. 3. Andrei Koralenko, RW 148 5. settle (WHL) 4. 3. Andrei Koralenko, RW 148 5. settle (WHL) 4. 3. Andrei Koralenko, RW 148 5. settle (WHL) 5. Settle (WHL) 6. 3. Andrei Koralenko, RW 148 5. settle (WHL) 6. Settle (WHL) 6. 3. Andrei Koralenko, RW 148 5. settle (WHL) 6. Settle (WHL) 6. 3. Andrei Koralenko, RW 148 5. settle (WHL) 6. Settle (WHL) 6. 3. Andrei Koralenko, RW 148 5. settle (WHL) 6. Settle (WHL) 6. 3. Andrei Koralenko, RW 148 5. settle (WHL) 6. Settle (WHL) 6. 3. Andrei Koralenko, RW 148 5. settle (WHL) 6. 3. Andrei Koralenko, RW 148 5. settle (WHL) 6. 3. Andrei Koralenko, RW 148 5. settle (WHL) 6. 3. Andrei Koralenko, RW 148 5. settle (WHL) 6. 3. Andrei Koralenko, RW 148 5. settle (WHL) 6. 3. Andrei Koralenko, RW 148 5. settle (WHL) 6. 3. Andrei Koralenko, RW 148 5. settle (WHL) 6. 3. Andrei Koralenko, RW 148 5. settle (WHL) 6. 3. Andrei Koralenko, RW 148 5. settle (WHL) 6. Andrei Koralenko, RW 148 5. settle (WHL) 6. 3. Andrei Koralenko, RW 148 5. settle (WHL) 6. 3. Andrei Koralenko, RW 148 5. settle (WHL) 6. 3. Andrei Koralenko, RW 148 5. settle (WHL) 6. 3. Andrei Koralenko, RW 148 5. settle (WHL) 6. 3. Andrei Koralenko, RW 148 5. settle (WHL) 6. 3. Andrei Koralenko, RW 148 5. settle (WH				2 1	Jic Regudoin TW		
3. Jet Parrott, D. 106 Minnesoiza-Düluth (VCHA) 4. Tomi Kalilo, LW 4. Kinchigan State (CottA) 5. Rent Johnson, G. 129 129 Winnesourd (OHL) 3. Andreik Kovalenko, RW 148 CSKÁ Moscow (Russia) 6. John Cirjak, RW 15 Spoarne Moscow (Russia) 6. John Cirjak, RW 15 Spoarne (WHL) 5. John Smith, D. 129 More Sound (OHL) 15 Spoarne (WHL) 129 More Sound (OHL) 120 More Sound (OHL) 120 More Sound (OHL) 120 More Sound (OHL) 120 120 More Sound (OHL) 120 More Sound (OHL) 120							
. Dwayne Norris, RW 127 Michigan State (CCHA) a. Andreis Korahenko, RPU 148 CSKA Moscow (Russia) a. Alexander Karprovtsev, D158 Dynamo Moscow (Russia) a. Area Moscow (Russia) a. Ar							
3. Anzieri Kovalenko, RW 148 CSKÁ Moscow (Plussia) 3. Anzieri Kovalenko, RW 148 CSKÁ Moscow (Plussia) 4. Alexander Karpovieva, D158 Dymano Moscow (Russia) 5. Part Mazzoli, G 169 Humboldt Tier II, Jr. A. Dan Smith, D 150 Spokane (WHL) 5. Serbi Landros, C 121 Johent (Finland) 5. Serbi Landros, C 121 Johent (Finland) 5. Serbi Landros, C 122 Alaska-Fairbanks (CCHA) 5. Part Corbst, LW 224 Durimonorbille (MM.HL) 5. Brit Lindros, C 124 Durimonorbille (MM.HL) 6. Richard Seriman, D 46 Forris State (CD4A) 6. Partick Labraceque, G 90 Series State (CD4A) 6. Bill Lindsay, LW 130 Tir-City (WHL) 6. Bill Lindsay, LW 131 Tir-City (WHL) 6. Bill Lindsay, LW 131 Tir-City (WHL) 6. Bill Lindsay, LW 132 Boston University (H.E.) 7. Azorn Aspo, C 157 Forris State (CCHA) 7. Brent Brekke, D 188 Western Michigan (CCHA) 7. Brent Brekke, D 188 Western Michigan (CHA) 7. Paul Koch, D 200 Omaha (USHL) 7. Paul Koch, D 200 Omaha (USHL) 7. Paul Rousseau, RW 28 Hull (RM.HL) 7. Paul Rousseau, RW 29 Hull (RM.HL) 7. Paul Rousseau, RW 29 Hull (RM.HL) 7. Paul Rousseau, RW 29 Hull (RM.HL) 7. Paul Rousseau, RW 200 Comban (USHL) 7. Paul Rousse							
3. Alexander Karprovlsey, D 158 b. Jynamo Moscov (Russia) Part Mazzoli, G 169 b. Dark March (G 169) D. Part Mazzoli, G 169 b. Univ. of Manitoba (GAL) J. Part Mazzoli, G 169 b. Univ. of Manitoba (GAL) J. A. Britter Microscopic (GAL) J. Wade (Rippenstein, LW 232 b. Alaska-Fairbanks (CCHA) Seri Eric Lindros, C 1 c. Shawa (OH1) J. Breter Ratchuk, D 2. Vuri Baberiko, G 151 c. Richard Greinan, D 46 labor Academy (GSHS) J. Breter Ratchuk, D 2. Vuri Baberiko, G 151 c. Richard Greinan, D 46 labor Academy (GSHS) J. Breter Ratchuk, D 2. Vuri Baberiko, G 151 c. Richard Greinan, D 46 labor Academy (GSHS) J. Breter Ratchuk, D 2. Vuri Baberiko, G 151 c. Richard Greinan, D 46 labor Academy (GSHS) J. Breter Ratchuk, D 2. Vuri Baberiko, G 151 c. Richard Greinan, D 46 labor Academy (GSHS) J. Breter Ratchuk, D 2. Vuri Baberiko, G 151 c. Richard Greinan, D 2.	3. Andrei Kovalenko, RW			6 .1	Iohn Ciriak RW		Snokane (WHI)
2. Part Mazzoli, G							Univ. of British Columbia (CIA)
10. Scott Davis, D							
1. Mika Stromberg, D 211 Alskent Firinland Alskent Fairbanks (CCHA)	10. Scott Davis, D		Univ. of Manitoba (CIAU)				
Peter Batchuk, D Destance (John Mell)	11. Mika Stromberg, D	211			•		(-1.2)
1991		232					
Serious Child Ch	1001						
2. Rene Corbet, LW 24			0-1 (0111)				
3. Richard Brennan, D 46 Tabor Kazademy (USHS) 4. Bandy Petruk, G 107 Kamloops (WHL) 6. Patrick Labrecque, G 90 St-Jean (OMJHL) 5. Luke Curtin, LW 134 Kelowna (WHL) 6. Bradick Labrecque, G 90 Thi-City (WHL) 6. Bradick Labrecque, G 90 Description (Description) 90 Thi-City (WHL) 6. Bradick Miles, RW 4. Brad Willsie, RW 14. Geueph (OHL) 6. Brad Willsie, RW 14. Geueph (OHL) 6. Brad Willsie, RW 14. Geueph (OHL) 6. Brad Willsie, RW 14. Geueph (OHL) 7. Dann Hinote, RW 7. Dann Hinote, RW 1. All College (Germany) (MDL) 7. Dann Hinote, RW 1. All College (Germany) (MDL) 7. Dann Hinote, RW 1. All College (Germany) (MDL) 8. Matthew Socrosune, D 2. Dann Hinote, RW 1. All State (MDL) 1. Will (MDL							
1. Dave Karpa, D. 68 Ferris State (CCHA) 5. Ellike Curtin, I.W 134 Kelowra, William Pictors, Order 103 Tri-City (WHL) 1							
S. Patrick Labrecque, 6 90 StJean (OM.HL) 5. Bill Lindsay, W. 103 5. Bill Lindsay, W. 103 5. Alanne Laukkanen, D. 156 6. Brians Willsie, R.W. 146 6. Brian Willsie, R.W. 148 6. Brian Willsie,				4. F	diluy Petruk, G		Kalliloops (WHL)
5. Bill Lindsay, LW 103 Tir-City (WHL) 4 (Mael Johansson, C 136 Durgardens (Sweden) 3. Janne Laukkanen, D 156 Reipas (Finland) 7. Perris State (CCHA) 7. Dan Hinote, RW 6. Kal Fischer, G 167 Amry (ND) Amy (ND)				D. L			
7. Mikael Johansson, C 134 Djurgardens (Sweden) 7. Dan Hinote, RW 167 Army (ND.) 189 3. Aaron Asp, C 157 Ferris State (CCHA) 7. Samuel Pahlsson, C 176 Moo Gweden) 176 Moo Gweden) 200 188 Livinov (Czech) 176 Moo Gweden) 200 188 Livinov (Czech) 176 Moo Gweden) 200 188 Livinov (Czech) 189 188 Livinov (Czech) 188 Livinov (Czech) 199 1897 188 Livinov (Czech) 1997 1897 188 Livinov (Czech) 1997 188 Livinov (Czech) 19 1897 188 Livinov (Czech) 19 1897 1897 240 1997 1897 1897 240 1997 1897 25 1897 25 <td></td> <td></td> <td></td> <td></td> <td></td> <td></td> <td></td>							
3. Janne Laukkanen, D 156 Reipas (Finland) 7. Samuel Pahlsson, C 157 7. Roman Pylner, C 188 Livinov (Czech) 178 1892 1902 1800 178 1800			Diurgardone (Sweden)	0. ř	Nai i ioUIIEI, U Nan Hinoto DM		
3. Aaron Asp, C 9. Adam Bartell, D 7. Roman Pylner, C 8. Matthew Scorsune, D 7. Roman Pylner, C 8. Matthew Scorsune, D 8							
3. Adam Barfell, D 178 Niagara, Jr. Å Niagara Falis (OHL) Narochar, CECA) Steve Moore, C Sale Marte, C Sa							
D. Paul Koch, D. 200 Omaha (USHL)							
10. Paul Koch, D 200			Western Michigan (CCHA)				
1. Doug Friedman, LW 224 Drummondville (QMJHL) 225 26 226 226 227 227 227 228				<i>9</i> . 0	iusuii Giaik, Hw	240	OHV. OF WHEH. (GGHA)
12 Eric Meloche, RW 244 Drummondville (QMJHL) 1				1997	7		
1. Todd Warriner, LW				1. k	Kevin Grimes, D	26	Kingston (OHL)
Todd Warriner, LW	Z. LIIO WIOIOOIIO, TTVV	2-1-1	Diaminonaviilo (givionit)	2. 0	Graham Belak, D	53	Edmonton (WHL)
2. Paul Brousseau, RW 28 Hull (OM.JHL) 4. Brad Larsen, LW 87 Swift Current (WHL) 23. Emmanuel Fernandez, G52 Larval (OM.JHL) 5. Aaron Miskovich, RW 133 Green Bay (USHL) 3. Ian Michtyre, C 76 Beauport (OM.JHL) 5. Aaron Miskovich, RW 133 Green Bay (USHL) 5. Charlie Wasley, D 100 St. Paul, Jr. A Spokane (WHL) 217 Waterloo (USHL) 6. David Aebischer, G 161 Fibiourg (Switzerland) 7. Martin Lepage, D 148 Hull (OM.JHL) 5. Spokane (WHL) 245 Belleville (OHL) 8. Milke Jicking, C 172 Spokane (WHL) 17 Spokane (WHL) 18 Boug Achiester, G 26 Wexford, Jr. A 18 Doug Schmidt, D 245 Belleville (OHL) 1993 Steve Passmore, G 196 Culver Military Acad. (USHS) 1998 1. Alex Tanguay, C 12 Halifax (OM.JHL) 1993 Jocelyn Thibault, G 10 Sherbrooke (QM.JHL) 2. Ranzi Abid, LW 28 Halifax (OM.JHL) 2. Ranzi Abid, LW 28 Halifax (OM.JHL)	1992			3. F	Rick Berry, D	55	Seattle (WHL)
2. Tuomas Gromman, D. 29 Tacoma (WHL) 5. Aaron Miskovich, RW 133 Green Bay (USHL) 4 Waterloo (USHL) 4 Martin Lepage, D. 10 St. Paul, Jr. A Spokane (WHL) 4 Spokane (WHL) 9. Kyle Kidney, LW 243 Salisbury (USHS) Salisbury (U		4	Windsor (OHL)	3. V	/ille Nieminen, RW	78	Tappara Tampere (Finland)
8. Emmanuel Fernandez, G52 Laval (GMJHL) 6. David Aebischer, G 161 Fribourg (świtzerfand) 9. Exton Schulte, LW 124 Spokane (WHL) 5. Charlie Wasley, D 100 St. Paul, Jr. A 9. Kyle Kidney, LW 243 Salisbury (USHS) 8. Mike Jickling, C 172 Spokane (WHL) 172 Spokane (WHL) 172 Spokane (WHL) 18. Mull (MIL) 18. Mull (MIL) 18. Mull (MIL) 18. Mull (MIL) 19. Mextord, Jr. A			Hull (QMJHL)	4. E	Brad Larsen, LW		Swift Current (WHL)
Ian McIntyre, C			Tacoma (WHL)			133	Green Bay (USHL)
St. Charlie Wasley, D			Laval (QMJHL)		David Aebischer, G		Fribourg (Switzerland)
3. Paxton Schulfe, LW 124 Spokane (WHL) 148 Hull (QMJHL) 5 Spokane (WHL) 172 Spokane (WHL) 173 Spokane (WHL) 183 Milke Jickling, C 172 Spokane (WHL) 183 Milke Jickling, C 174 Spokane (WHL) 184 Milke Jickling, C 175 Martin Skoula, D 17 Barrie (OHL)					Doug Schmidt, D		
7. Martin Lepage, D. 148 Hull (OMJ-HL) 9. Mike Jicking, C. 172 Spokane (WHL) 10. Arson Carter, C. 220 Wexford, Jr. A 10. Arson Carter, C. 220 Wexford, Jr. A 11. Aaron Ellis, G. 244 Culver Military Acad. (USHS) 1993 Jocelyn Thibault, G. 10 Sherbrooke (QMJHL) 1. Jocelyn Thibault, G. 10 Sherbrooke (QMJHL) 22. Ramzi Abid, LW. 28 Rimouski (GMJHL) 2. Ashley Buckberger, RW. 49 Swift Current (WHL) 25. Evyen Moore, C. 38 Rimouski (GMJHL) 2. Ashley Buckberger, RW. 49 Swift Current (WHL) 25. Evyen Lozarev, LW. 79 Harvard (ECAC) 2. Anders Myrvold, D. 127 Farjestad Karlstad (Sweden) 16. Rearpiestad Karlstad (Sweden) 3. Nicholas Checco, C. 137 Bloom. Jefferson (USHS) 16. Rearpiestad Karlstad (Sweden) 4. D. Anders Myrvold, D. 127 Farjestad Karlstad (Sweden) 1999 3. Petr Franek, G. 205 Litivinov (Czect) 25 Saskatoon, URL) 4. Wide Belak, D. 12 Saskatoon (WHL) 25 Saskatoon, WHL) 5. Jeffer Kealty, D. 22 Catholic Memorial (USHS) 6. Riku Hahl, C. 28 Sepas Marha, C. 25 Sepas Marha, C. <td></td> <td></td> <td></td> <td></td> <td></td> <td></td> <td></td>							
1988 1998				9. 8	Stephen Lafleur, D	245	Belleville (OHL)
1. Steve Passmore, G 10. Anson Carter, C 10. Culver Military Acad. (USHS) 10. Anson Carter, C 10. Culver Military Acad. (USHS) 10. Jocelyn Thibault, G 10. Sherbrooke (OMJHL) 11. Adam Deadmarsh, C 12. Ashiley Buckberger, RW 12. Swift Current (WHL) 13. William Pierce, C 13. William Pierce, C 13. Supar Tocher, D 10. Anders Myrvold, D 12.				4000			
1. Aaron Ellis, G						10	H-Bf (OM HH)
1. Aaron Ellis, G							
1. Scott Parker, RW 20 Kelowna (MHL)				1. [VIARUR SKOUIA, D		Barrie (UHL)
1983	11. Aaron Ellis, G	244	Culver Military Acad. (USHS)				
I. Jocelyn Thibault, G 10 Sherbrooke (OMJHL) Adam Deadmarsh, C 14 Portland (WHL) Adam Deadmarsh, C 14 Portland (WHL) William Pierce, C 75 Lawrence Academy (USHS) William Pierce, C 75 Lawrence Academy (USHS) Nilagara Falls (OHL) Anders Myrvold, D 127 Farjestad Karlstad (Sweden) Bloom. Jefferson (USHS) Christian Matte, RW 153 Granby (OMJHL) David Ling, RW 179 Litvinov (Czech) Litvinov (Czech) Litvinov (Czech) John Hillman, C 283 St. Paul, Jr. A St. Paul, Jr. A St. Saskatoon (WHL) Jeffrey Kealty, D 25 Josef Marha, C 35 Sebastien Bety, D 61 Drummondville (MMHL) Si. Chris Drun, C 75 Limbinov (Czech) Michala Matte, RW 179 Litvinov (Czech) Jeffrey Kealty, D 22 Catholic Memorial (USHS) Sebastien Bety, D 61 Drummondville (MMHL) Si. Nicholas Windsor, D 139 Cornwall, Tier II Spokane (WHL) Si. Nicholas Windsor, D 139 Spokane (WHL) Si. Nicholas Windsor, D 139 Spokane (WHL) Si. Nicholas Windsor, D 140 Si. Sebastien Bety, D 75 Litvinov (Czech) Si. Sebastien Bety, D 75 Litvinov (WHL) Si. Nicholas Windsor, D 139 Cornwall, Tier II Spokane (WHL) Si. Nicholas Windsor, D 139 Spokane (WHL) Si. Nicholas Windsor, D 139 Litvinov (WHL) Si. Nicholas Windsor, D 140 Litvinov (WHL) Si. Nicholas Windsor	1002						
1. Adam Deadmarsh, C 14 Portland (WHL) Swift Current (WHL) 2. Ashley Buckberger, RW 49 Swift Current (WHL) 2. Advander Ryazantsev, LW 79 K.C. Timmons, LW 141 Tir City (WHL) 17 Tir City (WHL) 18 Christian Matter, RW 153 Granby (MMJHL) 18 Granby (MMJHL) 19 Kingston (ISHS) 1999 Short (Ishener Jr. R (Ishener Jr.		10	Charbrooks (OM IIII)				
2. Ashley Buckberger, RW 49 Swift Current (MHL) 3. William Pierce, C 75 4. Ryan Tocher, D 101 Niagara Falls (OHL) 5. Anders Myrvold, D 127 6. Nicholas Checo, C 101 Singara Falls (OHL) 6. Nicholas Checo, C 101 Singara Falls (OHL) 7. David Ling, RW 179 7. David Ling							Horward (ECAC)
3. William Pierce, C 75 Lawrence Academy (USHS) Nayan Focher, D 101 Niagara Falls (OHL) Fairestad Karlstad (Sweden) Shicholas Checco, C 137 Biloom. Jefferson (USHS) Christian Matte, RW 153 Granby (USHS) Gra							
Pyan Tocher, D		49 75					
5. Afders Myrvold, D. 127 Farjestad Karlstad (Sweden) 5. Nicholas Checco, C. 137 Bloom. Jefferson (USHS) 6. Nicholas Matte, RW 153 Bloom. Jefferson (USHS) 7. David Ling, RW 179 Kingston (OHL) 8. Petr Franck, G. 205 Litvinov (Czech) 9. Vincent Auger, C. 231 Hawkesbury, Jr. A. 1. John Hillman, C. 283 St. Paul, Jr. A. 1. Wade Belak, D. 12 Saskatoon (WHL). 1. Jeffrey Kealty, D. 22 Catholic Memorial (USHS). 2. Josef Marha, C. 35 Dukla Jihlava (Czech). 3. Schastien Bety, D. 61 Drummmondville (OMHL). 4. Milan Hejiduk, RW. 87 Pardubice (Czech). 5. Nicholas Windsor, D. 139 Cornwall, Tier II. 6. Nicholas Windsor, D. 139 Powell River, Tier II. 7. Jay Bertsch, RW. 191 Spokane (WHL). 8. Jay Bertsch, RW. 191 Spokane (WHL). 9. Tim Thomas, G. 217 Univ. of Vermont (ECAC). 10. Chris Pittman, LW. 245							
1999				0. F	Alexanuer nyazanisev,	0 107	victoriaville (Qivionic)
6. Christian Mathe, RW 153 Granby (GMJHL) 1. Mikhali Kuleshov, LW 25 Cherepovets (Russia) Aughtin Greiner, D 45 Aughtin Greiner, D 45 Barako Radivojevic, RW 33 Branko Radivojevic, RW 12 Sakatoon (WHL) 2. Miliam Magnuson, D 142 Kosice (Slovalkia) Lake Superior (CCHA) 5. Jordan Krestanovich, LW 152 Calgary Lake Superior (CCHA) Lake Superior (CCHA) 5. Jordan Krestanovich, LW 183 Hameenlinna (Finland) Hameenlinna (Finland) Hameenlinna (Finland) Hameenlinna (Finland) 14 Lake Superior (CCHA) Radimi Vrbata, RW 212 Josef Finger, D 240 Green Bay (USHL) 3. Chris Drury, C 72 72 Fairfield Prep (USHS) 13 Michalan Hejduk, RW 87 Paradubice (Czech) 14 2. Jared				1999)		
2. David Ling, RW 179 Kingston (OHL) 2. Martin Grenier, D 4. Sany Lindstrom, D 112 Huddinge (Sweden) 4. Sanny Lindstrom, D 112 Huddinge (Sweden) 4. Kirstlan Kovac, RW 122 Kosice (Slovakia) 1. John Hillman, C 283 St. Paul, Jr. A 5. Jordan Krestanovich, LW 5. Jordan Krestanovich, LW 6. Anders Lovdahl, C 158 Keuperior (CCHA) 152 Catholic Memorial (USHS) 2. Joffery Kealty, D 22 Catholic Memorial (USHS) 2. Jordan Krestanovich, LW 1. Joeffery Kealty, D 22 Catholic Memorial (USHS) 2. Jordan Krestanovich, LW 1. Joeffery Kealty, D 2. Jordan Krestanovich, LW 2. Jordan Krestanovich, LW 1. Joeffery Kealty, D 1. Joeffery Kea				1. 1	Aikhail Kuleshov, I W	25	Cherepovets (Russia)
3. Petr Franek, G 205						45	
1. Vincent Auger, C 231						V 93	
1. John Hillman, C					Sanny Lindstrom, D	112	
1. John Hillman, C						122	
994				5. V	Villiam Magnuson, D	142	Lake Superior (CCHA)
1994 1		200	ot. r ddi, oi. 7t	5. J	lordan Krestanovich, L	W	
I. Jeffrey Kealty, D 2. Josef Marha, C 3. Josef Marha, C 3. Sebastien Bety, D 3. Chris Drury, C 4. Milan Heljduk, RW 5. Tony Tuzzolino, RW 5. Tony Tuzzolino, RW 6. Nicholas Windsor, D 7. Radim Vrbata, RW 8. Jeff Finger, D 7. Radim Vrbata, RW 8. Jeff Finger, D 7. Radim Vrbata, RW 8. Jeff Finger, D 8. Jeff	994			6. A	Anders Lovdahl, C	158	HV 71 (Sweden)
2. Josef Marha, C 3. Sebastien Bety, D 3. Sebastien Bety, D 4. Milan Hejiduk, RW 87 Pardubice (Czech) 4. Milan Hejiduk, RW 88 Pardubice (Czech) 4. Milan Hejiduk, RW 89 Pardubice (Czech) 4. Michigan State (CCHA) 5. Nicholas Windsor, D 6. Nicholas Windsor, D 7. Calvin Elfring, D 8. Jeff Finger, D 7. Vaclav Nedorost, C 7. Jared Aulin, C 7. Sergel Solin,	. Wade Belak, D		Saskatoon (WHL)	6. F	Riku Hahl, C	183	Hameenlinna (Finland)
2. Josef Marha, C 3. Sebastien Bety, D 3. Sebastien Bety, D 3. Sebastien Bety, D 4. Milan Hejduk, RW 4. Pardubice (Czech) 4. Michigan State (CCHA) 5. Nicholas Windsor, D 6. Nicholas Windsor, D 7. Calvin Elfring, D 7. Aaron Molnar, G 7. Aaron Molnar, G 8. Jeff Finger, D 7. Vaclav Nedorost, C 7. Jared Aulin, C 7. Jared Aulin, C 7. Sergel Solin, C 7. Sergel Klyazmin, LW 7. Sergel Aulin, C 7. Sergel Solin, C 7. Sergel S	. Jeffrey Kealty, D	22	Catholic Memorial (USHS)	7. F	Radim Vrbata, RW	212	Hull (QMJHL)
Sebastien Bety, D Chris Drury, C Chr	 Josef Marha, C 	35	Dukla Jihlava (Czech)	8. J	leff Finger, D	240	Green Bay (USHL)
Vaclav Nedorost, C 14 Budejovice (Czech)							
Sample S						4.4	Dudaiouina (Ct-)
S. Nicholas Windsor, D. 139 Corriwall, Tier II 2. Sergei Soin, C. 50 Krylja Sovetov (Russia) T. Calvin Efring, D. 165 Powell River, Tier II 3. Kurf Sauer, D. 88 Spokane (WHL) Tim Thomas, G. 217 Univ. of Vermont (ECAC) 10. Chris Pittman, LW 243 Kitchener (OHL) 1. Steven Low, D. 285 Sherbrooke (QMJHL) 6. Chris Bahen, D. 189 Michigan State (CCHA) 6. Chris Bahen, D. 189 Michigan State (CCHA) 6. Chris Bahen, D. 189 Michigan State (CCHA) 6. Chris Bahen, D. 189 Clarkson (ECAC) 7. Aaron Molnar, G. 221 London (OHL) 8. Darryl Bootland, RW 252 Toronto St. Michael's (C. Sean Kotary, C. 266 Northwood Prep (USHS)			Pardubice (Czech)				
7. Calvin Elfring, D 16. Jay Bertsch, RW 191 Spokane (WHL) 2 Tim Thomas, G 17. Chris Pittman, LW 243 Kitchener (OHL) 285 Sherbrooke (QMJHL) 286 Sherbrooke (QMJHL) 287 Sherbrooke (QMJHL) 288 Spokane (WHL) 289 Kitchener (OHL) 280 Kitchener (OHL) 280 Kitchener (OHL) 281 Kitchener (OHL) 282 Kitchener (OHL) 283 Kurt Sauer, D 38 Spokane (WHL) 384 Spokane (WHL) 385 Spokane (WHL) 486 Brian Fahey, D 487 Spokane (WHL) 587 John-Michael Liles, D 588 Michigan State (CCHA) 686 Chris Bahen, D 587 Aaron Molnar, G 587 Aaron Molnar, G 588 Saviels, D 588 Spokane (WHL) 597 Michigan State (CCHA) 698 Chrys Bahen, D 598 Michigan State (CCHA) 699 Sean Kotary, C 599 Sean Kotary, C 590 Northwood Prep (USHS) 590 Northwood Prep (USHS)							
3. Jay Bertsch, RW 191 Spokane (WHL) 3. Kurl Sauer, D 88 Spokane (WHL) 3. Chris Pittman, LW 245 Kitchener (OHL) 4. Brian Fahey, D 119 Wisconsin (WCHA) 1. Steven Low, D 285 Sherbrooke (QMJHL) 5. John-Michael Liles, D 159 Wisconsin (WCHA) 6. Chris Bahen, D 189 Clarkson (ECAC) 7. Aaron Molnar, G 221 London (OHL) 8. Darryl Bootland, RW 252 Torrorto St. Michael's (C	Nicholas Windsor, D	139	Cornwall, Tier II				
3. Jay Bertsch, FW 191 Spokane (WHL) 3. Kurt Sauer, D 88 Spokane (WHL) 0. Tim Thomas, G 217 Univ. of Vermont (ECAC) 3. Sergei Klyazmin, LW 91 Wisconsin (WCHA) 1. Steven Low, D 245 Kltchener (OHL) 5. John-Michael Liles, D 159 Michigan State (CCHA) 6. Chris Bahen, D 189 Clarkson (ECAC) 7. Aaron Molnar, G 221 London (OHL) 8. Darryl Bootland, RW 252 Toronto St. Michael's (C 9. Sean Kotary, C 266 Northwood Prep (USHS)							Owen Sound (OHL)
0. Tim Thomas, G 217 Univ. of Vermont (ECAC) 3. Sergei (Kyazmini, LW 92 Tver (Russia) 4. Brian Fahey, D 19. Wisconsin (WCHA) 1. Steven Low, D 285 Sherbrooke (QMJHL) 5. John-Michael Liles, D 159 Michigan State (CCHA) 6. Chris Bahen, D 189 Clarkson (ECAC) 7. Aaron Molnar, G 221 London (OHL) 8. Darryl Bootland, RW 252 Toronto St. Michael's (C 9. Sean Kotary, C 266 Northwood Prep (USHS)		191					Spokane (WHL)
10. Chris Pittman, LW 243 Kitchener (OHL) 4. Biran Fahey, D 119 Wisconsin (WCHA) 1. Steven Low, D 285 Sherbrooke (QMJHL) 5. John-Michael Liles, D 159 Michigan State (CCHA) 6. Chris Bahen, D 189 Clarkson (ECAC) 7. Aaron Molnar, G 221 London (OHL) 8. Darryl Bootland, RW 252 Toronto St. Michael's (C 9. Sean Kotary, C 266 Northwood Prep (USHS)		217					
1.1 Steven Low, D 285 Sherbrooke (QMJHL) 5. John-Michael Liles, D 159 Michigan State (CCHA) 6. Chris Bahen, D 189 Clarkson (ECAC) 7. Aaron Molnar, G 221 London (OHL) 8. Darryl Bootland, RW 252 Toronto St. Michael's (C 9. Sean Kotary, C 266 Northwood Prep (USHS) 252 Control St. Michael's (C 266 Northwood Prep (USHS) 252 253 254 254 255	O. Chris Pittman, LW						
6. Chris Bahen, D 189 Clarkson (ECAC) 7. Aaron Molnar, G 221 London (OHL) 8. Darryl Bootland, RW 252 Toronto St. Michael's (C 9. Sean Kotary, C 266 Northwood Prep (USHS)							Michigan State (CCHA)
8. Darryl Bootland, RW 252 Toronto Št. Michael's (C 9. Sean Kotary, C 266 Northwood Prep (USHS)	,		/				Clarkson (ECAC)
9. Sean Kotary, C 266 Northwood Prep (USHS)							London (OHL)
9. Sean Kotary, C 266 Northwood Prep (USHS)							Toronto St. Michael's (OHL)
O Diales March C ODE Tot Oth AMILIA				9. 8	Sean Kotary, C	266	
9. Blake ward, G 285 ITI-City (WHL)				9. E	Blake Ward, G	285	Tri-City (WHL)

RD	PLAYER	CHOICE	TEAM	RD	PLAYER	CHOICE	TEAM
20	11			202	0		
	Peter Budaj, G	63	Toronto St. Michael's (OHL)	200	Sameron Gaunce, D	50	Miss. St. Michael's (OHL)
	Danny Bois, RW	97	London (OHL)		Peter Delmas, G	61	Lewiston (QMJHL)
4.	Colt King, LW	130	Guelph (OHL)		Kelsey Tessier, C	110	Quebec (QMJHL)
	Frantisek Skladany, LW		Boston Univ. (H-East)		Mark Olver, C	140	Northern Mich. U. (CCHA)
5.	Cody McCormick, C/W		Belleville (OHL)		Joel Chouinard, D	167	Victoriaville (QMJHL)
5.	Mikko Viitanen, D	149	Ahmat (Fin. D.1)		Jonas Holos, D	170	Sarpsborg (Norway)
5.	Pierre-Luc Emond, C	165	Drummondville (QMJHL)		Nathan Condon, C	200	Wausau (Wisc.) H.S.
3.	Scott Horvath, RW	184	Mass-Amherst (H-East)				
3.	Charlie Stevens, C/RW	196	Guelph (OHL)	200			
7.	Marek Svatos, RW	227	Kootenay (WHL)		Matt Duchene, C	3	Brampton (OHL)
	••				Ryan O'Reilly, C	33	Erie (OHL)
20		00	IB (74 (0d)		Stefan Elliott, D	49	Saskatoon (WHL)
	Jonas Johansson, W	28	HV71 (Sweden)		Tyson Barrie, D	64	Kelowna (WHL)
2.	Johnny Boychuk, D	61	Calgary (WHL)		Kieran Millan, G	124	Boston Univ. (Hockey East
3.	Eric Lundberg, D	94 107	Providence College (H-East)		Brandon Maxwell, G	154	U.S. Nat'l U-18 (USA)
4.	Mikko Kalteva, D Tom Gilbert, D	129	Jokerit Jr. (Finland)	7.	Gus Young, D	184	Nobles (Mass.) H.S.
+. 5.	Tyler Weiman, G	164	Chicago (USHL)	201	n		
ა. მ.	Taylor Christie, D	195	Tri-City (WHL) Bowling Green (CCHA)		Joey Hishon, C	17	Owen Sound (OHL)
7.	Ryan Steeves, C/W	227	Yale University (ECAC)		Calvin Pickard, G	49	Seattle (WHL)
7. 8.	Sergei Shemetov, W	258	Yaroslavl (Russia)		Michael Bournival, LW	71	Shawinigan (QMJHL)
э. Э.	Sean Collins, LW	289	Univ. of New Hamp (H-East)		Stephen Silas, D	95	Belleville (OHL)
٥.	OGAIT COIIII13, EVV	200	Only. Of New Harrip (11 East)	4.	Sami Aittokallio, G	107	Ilves Jr. (Finland Jr.)
20	03			5.	Troy Rutkowski, D	137	Portland (WHL)
2.	David Liffiton, D	63	Plymouth (OHL)	5.	_uke Walker, RW	139	Portland (WHL)
4.	David Svagrovsky, RW	131	Seattle (WHL)	7.	_uke Moffatt, C	197	U.S. Nat'l U-18 (USA NTD
5.	Mark McCutcheon, C	146	New England (EJHL)	004			
5.	Brad Richardson, C	163	Owen Sound (OHL)	201		0	(/t-b (OUII)
7.	Linus Videll, LW	204	Sodertalje Jr. (SWEDEN)		Gabriel Landeskog, LW	2 11	Kitchener (OHL)
	Brett Hemingway, LW	225	Coquitlam (BCHL)		Duncan Siemens, D		Saskatoon (WHL)
3.	Darryl Yacboski, D	257	Regina (WHL)		Joachim Nermark, C	93 123	Linkoping Jr. (Sweden)
9.	David Jones, RW	288	Coquitlam (BCHL)		Garrett Meurs, C Gabriel Beaupre, D	153	Plymouth (OHL)
20	14					183	Val-d'Or (QMJHL)
1.	Wojtek Wolski, LW	21	Brampton (OHL)	7.	Dillon Donnelly, D	100	Shawinigan (QMJHL)
2.	Victor Oreskovich, RW	55	Green Bay (USHL)	201	2		
3.	Denis Parshin, RW	72	CSKA 2 (Russia)		Mitchell Heard, C	41	Plymouth (OHL)
5.	R. Demen-Willaume, D		Frolunda Jr. (Sweden)	3.	Troy Bourke, LW	72	Prince George (WHL)
6.	Derek Peltier, D	184	Cedar Rapids (USHL)		Michael Clarke, C	132	Windsor (OHL)
7.	lan Keserich, G	215	Cleveland (NAHL)	6.	Joseph Blandisi, C/RW	162	Owen Sound (OHL)
	Brandon Yip, RW	239	Coquitlam (BCHL)	7.	Colin Smith, C	192	Kamloops (WHL)
8.	J.D. Corbin, LW	249	Univ. of Denver (WCHA)				
	Stephen McClellan, D	281	Catholic Memorial (USHS)	201			
					Nathan MacKinnon, C	1	Halifax (QMJHL)
20					Chris Bigras, D	32	Owen Sound (OHL)
	Ryan Stoa, C	34	U.S. Nat'l U-18 (USA)	3.	Spencer Martin, G	63	Mississauga (OHL)
2.	Paul Stastny, C	44	Univ. of Denver (WCHA)		Mason Geertsen, D	93	Vancouver (WHL)
2.	Tom Fritsche, LW	47	Ohio State Univ. (CCHA)		Will Butcher, D	123	U.S. Nat'l U-18 (USA NTD
2.	Chris Durand, C	52	Seattle (WHL)		Ben Storm, D	153	Muskegon (USHL)
3.	T.J. Hensick, C	88	Univ. of Michigan (CCHA)	7.	Wilhelm Westlund, D	183	Farjestad (Sweden)
4.	Ray Macias, D	124	Kamloops (WHL)	201	1		
3.	Jason Lynch, D	166	Spokane (WHL)		Conner Bleackley, C	23	Red Deer (WHL)
6.	Justin Mercier, C/W	168	U.S. Nat'l U-18 (USA)		Kyle Wood, D	84	North Bay (OHL)
١.	Kyle Cumiskey, D	222	Kelowna (WHL)		Nicholas Magyar, RW	93	Kitchener (OHL)
20	06				Alexis Pepin, LW	114	Gatineau (QMJHL)
	Chris Stewart, RW	18	Kingston (OHL)		Anton Lindholm, D	144	Skelleftea (Sweden)
	Nigel Williams, D	51	U.S. Nat'l U-18 (USA)		Maximilian Pajpach, G	174	Slovakia U18 (Slovakia)
2.	Codey Burki, C	59	Brandon (WHL)		Julien Nantel, LW/C	204	Rouyn-Noranda (QMJHL)
3.	Michael Carman, C	81	U.S. Nat'l U-18 (USA)				. , (=.110112)
4.	Kevin Montgomery, D	110	U.S. Nat'l U-18 (USA)	201			
	Billy Sauer, G	201	Univ. of Michigan (CCHA)		Vikko Rantanen, RW	10	TPS (Finland)
	•		S (/		A.J. Greer, LW	39	Boston Univ. (Hockey East
20			110 11 11111 40 2121	2.	Vicolas Meloche, D	40	Baie-Comeau (QMJHL)
1.	Kevin Shattenkirk, D	14	U.S. Nat'l U-18 (USA)		J.C. Beaudin, C	71	Rouyn-Noranda (QMJHL)
2.	Colby Cohen, D	45	Lincoln (USHL)		Andrei Mironov, D	101	Dynamo Moscow (Russia)
2.	Trevor Cann, G	49	Peterborough (OHL)		Sergei Boikov, D	161	Drummondville (QMJHL)
2.	T.J. Galiardi, LW	55	Dartmouth (ECAC)	7.	Gustav Olhaver, C	191	Rogle Jr. (Sweden)
	Brad Malone, C	105	Sioux Falls (USHL)	201	8		
	Kent Patterson, G	113	Cedar Rapids (USHL)		Tyson Jost, C	10	Penticton (BCHL)
	Paul Carey, C	135	Salisbury CT High (USHS)		ryson Jost, C Cameron Morrison, LW		Youngstown (USHL)
6.	Jens Hellgren, D	155	Frolunda Jr. (Sweden)		Josh Anderson, D	71	Prince George (WHL)
7.	Johan Alcen, W	195	Brynas (Sweden)		Adam Werner, G	131	Farjestad Jr. (Sweden)
					waiti woitibl, U	101	i aijostau oi. (OWEUEII)
					Nathan Clurman, D	161	Culver Academy (USHS)

RD PLAYER	CHOIC	E TEAM	RD	PLAYER	CHOICE	TEAM
2017			20	19		
 Cale Makar, D 	4	Brooks (AJHL)	1.	Bowen Byram, D	4	Vancouver (WHL)
Conor Timmins, D	32	Sault Ste. Marie (OHL)	1.	Alex Newhook, C	16	Victoria (BCHL)
Nick Henry, RW	94	Regina (WHL)	2.	Drew Helleson, D	47	U.S. Nat'l U-18 (USA NTDP)
Petr Kvaca, G	114	Ceske Budejovice (Czech)	3.	Matthew Stienburg, C	63	St. Andrew's College (CISAA)
Igor Shvyrev, C	125	Magnitogorsk (Russia)	3.	Alex Beaucage, RW	78	Rouyn-Noranda (QMJHL)
Denis Smirnov, LW	156	Penn State (Big Ten)	5.	Sasha Mutala, RW	140	Tri-City Americans (WHL)
Nick Leivermann, D	187	Eden Prairie (USHS)	6.	Luka Burzan, C	171	Brandon (WHL)
		* *	7.	Trent Miner, G	202	Vancouver (WHL)
2018						,
 Martin Kaut, RW 	16	Pardubice (Czech)				
Justus Annunen, G	64	Karpat Jr. (Finland)				
Sampo Ranta, LW	78	Sioux City (USHL)				
Tyler Weiss, LW/C	109	U.S. Nat'l U-18 (USA NTDP)				
Brandon Saigeon, C	140	Hamilton (OHL)				
Danila Zhuravlyov, D	146	Irbis Kazan (Rússia Jr.)				
Nikolai Kovalenko, RW	171	Yaroslavl 2 (Russia Jr.)				
7. Shamil Shmakov, G	202	Novosibirsk 2 (Russia Jr.)				



Bowen Byram was the first defenseman selected in the 2019 NHL Draft at fourth overall by the Avalanche

1979-80 QUEBEC NORDIQUES

25-44-11, 61 points, 5th Adams Div.



PLAYER		GP	G	Α	PTS	PIM	T	PLAYER		GP	G	Α	PTS	PIM
Real Cloutier		67	42	47	89	12		Jacques Richard		14	3	12	15	4
Marc Tardif		58	33	35	68	30		Wally Weir		73	3	12	15	133
Michel Goulet		77	22	32	54	48		Blair Stewart		30	8	6	14	15
Robbie Ftorek		52	18	33	51	28		Curt Brackenbury		63	6	8	14	55
Richard Leduc		75	21	27	48	49		John Smrke		30	3	5	8	2
Ron Chipperfield	(QUE)	12	4	4	8	8		Roland Cloutier		14	2	3	5	2
	(EDM)	67	18	19	37	24		Barry Legge		31	0	3	3	8
	(NHL)	79	22	23	45	32		Ron Low		15	0	2	2	_0
Dale Hoganson		77	4	36	40	31		Paul Stewart		20	2	Ü	2	74
Jamie Hislop		80	19	20	39	6		Louis Sleigher		2	0	- !	- !	0
Bob Fitchner		70 76	11 9	20 21	31 30	59 45		Greg Tebbutt		2	U	1	1	25
Pierre Lacroix Gerry Hart		70	3	23	26	45 59		Gilles Bilodeau John C. Stewart		9	0	0	1	25
Serge Bernier		32	8	14	22	31		Terry Johnson		2	0	0	0	2
Garry Lariviere		75	2	19	21	56		Terry Martin		3	0	0	0	<u>د</u>
Paul Baxter		61	7	13	20	145		Francois Lacombe		3	n	ñ	0	2
Pierre Plante		69	4	14	18	68		David Farrish		4	ñ	ñ	0	ñ
Alain Cote		41	5	11	16	13		Bernie Saunders		4	Õ	ñ	Ő	Õ
Reggie Thomas		39	9	7	16	6		Richard David		10	Ō	Ō	Ö	2
004115	OD.	1410	0.4	00	044	W. I. T		204115	OD		0.4	00	044	W . T
GOALIE	GP	MNS	GA	S0	GAA	W-L-T		GOALIE	GP	MNS	GA	S0	GAA	W-L-T
Michel Dion Bon Low	50 15	2773 828	171 51	2	3.70	15-25-6 5-7-2		Goran Hogosta	21	1199	83	1	4.15	5-12-3

1980-81 QUEBEC NORDIQUES

30-32-18, 78 points, 4th Adams Div.



PLAYER		GP	G	Α	PTS	PIM	Ī	PLAYER		GP	G	Α	PTS	PIM
Peter Stastny		77	39	70	109	37		Andre Dupont		63	5	8	13	93
Jacques Richard		78	52	51	103	39		Richard Leduc		29	3	7	10	6
Anton Stastny		80	39	46	85	12		Normand Rochefo	rt	56	3	7	10	51
Robbie Ftorek		78	24	49	73	105		Serae Bernier		46	2	8	10	18
Michel Goulet		76	32	39	71	45		John Wensink		53	6	3	9	124
Dale Hunter		80	19	44	63	226		John Paddock		32	2	5	7	25
Marc Tardif		63	23	31	54	35		Kim Clackson		61	0	5	5	204
Jamie Hislop		50	19	22	41	15		Daniel Bouchard	(QUE)	29	ō	Ö	ō	4
Pierre Lacroix		61	5	34	39	54			(CGY)	14	0	4	4	6
Real Cloutier		34	15	16	31	18			(NHL)	43	0	4	4	10
Alain Cote		51	8	18	26	64		Lee Norwood	, ,	11	1	1	2	9
Mario Marois	(QUE)	11	0	7	7	20		Bob Fitchner		8	1	0	1	0
	(VAN)	50	4	12	16	112		Gaston Therrien		14	0	7	7	6
	(NYR)	8	1	2	3	46		Ron Chipperfield		4	0	1	1	2
	(NHL)	69	5	21	26	183		Bernie Saunders		6	0	1	1	8
David Pichette	' '	46	4	16	20	62		Terry Johnson		13	0	1	1	46
Dale Hoganson		61	3	14	17	32		Michel Plasse		33	0	1	1	0
Garry Lariviere		52	3	13	16	50		Pierre Aubry		1	0	0	0	0
Wally Weir		54	6	8	14	77		Gerry Hart		6	0	0	0	10
GOALIF	GP	MNS	GA	SO.	GAA	W-L-T	1	GOALIF	GP	MNS	GA	SO.	GAA	W-L-T
Michel Plasse	33	1933	118	0	3.66	10-14-9		Daniel Bouchard	29	1740	92	2	3.17	19-5-5
Michel Dion	12	688	61	ñ	5.32	0.8.3		Pon Grahamo	8	430	40	0	5.47	1.5.1

1981-82 QUEBEC NORDIQUES

33-31-16, 82 points, 4th Adams Div.



00 01 10, 02 poi	1110, 411	Muuin	o Div.									
PLAYER	GP	G	Α	PTS	PIM	PLAYER		GP	G	Α	PTS	PIM
Peter Stastny	80	46	93	139	91	Andre Dupont		60	4	12	16	100
Real Cloutier	67	37	60	97	34	Jere Gillis	(QUE)	12	2	1	3	0
Marian Stastny	74	35	54	89	27		(NYR)	26	3	9	12	16
Michel Goulet	80	42	42	84	48		(NHL)	38	5	10	15	16
Anton Stastny	68	26	46	72	16	Robbie Ftorek		19	1	8	9	4
Dale Hunter	80	22	50	72	272	Wally Weir		62	3	5	8	173
Wilfrid Paiement (QUE)	8	7	6	13	18	Basil McRae		20	4	3	7	69
(TOR)	69	18	40	58	203	Jean Hamel		40	1	6	/	32
(NHL) Marc Tardif	77 75	25 39	46 31	71 70	221 55	Gaston Therrien		14 30	0	6	6	6 16
Mario Marois	75 71	11	32	43	161	Dale Hoganson Daniel Bouchard		60	0	3	0	36
Jacques Richard	59	15	26	43	77	Richard David		5	1	1	2	4
Miroslav Frycer	49	20	17	37	47	Terry Johnson		6	h	1	1	5
David Pichette	67	7	30	37	152	Michel Plasse		8	ñ	- 1	- 1	ñ
Alain Cote	79	15	16	31	82	John Garrett	(QUE)	12	ñ	'n	'n	0
Pat Hickey	7	0	1	1	4	John Garott	(HFD)	16	ŏ	ĭ	ĭ	2
(TOR)	1	0	0	0	0		(NHL)	28	0	1	1	2
(NYR)	53	15	14	29	32	Lee Norwood	. ,	2	0	0	0	2
(NHL)	61	15	15	30	36	Christian Tanguay		2	0	0	0	0
Pierre Lacroix	68	4	23	27	74	Michel Bolduc		3	0	0	0	0
Pierre Aubry	62	10	13	23	27	Louis Sleigher		8	0	0	0	0
Normand Rochefort	72	4	14	18	115	l						
GOALIE GP	MNS	GA	SO.	GAA	W-L-T	I GOALIE	GP	MNS	GA	SO.	GAA	W-L-T
Daniel Bouchard 60	3572	230	1	3.86	27-22-11	John Garrett	12	720	62	0	5.16	4-5-3
Michal Placea 8	388	25	0	5.41	2-2-1	Clint Malarchuk	2	120	1/	n	7.00	0-1-1

W-L-T 10-9-2 1-1-0

GAA W-L-T 3.44 12-14-4

YEAR-BY-YEAR PLAYER STATISTICS

1982-83 QUEBEC NORDIQUES

34-34-12, 80 points, 4th Adams Div.



PLAYER Peter Stastny Michel Goulet Anton Stastny Marian Stastny Real Cloutier Wilfrid Palement Dale Hunter Marc Tardif Alain Cote Louis Sleigher David Pichette Jacques Richard Normand Rochefor Pierre Aubry Wally Weir Andre Dupont Pat Price Mario Marois Randy Moller Michel Bolduc	(QUE) (PIT) (NHL)	GP 75 80 76 60 68 80 76 75 51 53 35 62 75 58 46 14 38 52 36 75 7	G 47 57 32 36 28 27 21 11 12 14 3 9 6 7 5 3 1 1 2 2 2 2 0	A 77 48 600 43 39 38 46 31 12 2 11 13 12 2 0	PTS 124 105 92 79 67 64 63 52 40 24 24 23 16 15 3 12 15 14	PIM 78 78 51 25 32 30 170 206 34 45 49 49 49 60 48 135 69 28 8 104 132 132 166	PLAYER Blake Wesley Rick Lapointe Jean Hamel Tim Tookey Richard David Anders Eldebrink Piere Lacrok Daniel Bouchard Basil McRae Paul Gillis Dennis Sobchuk John Garrett Jean-Marc Gaulin Mike Eagles David Shaw Terry Johnson Gaston Therrien	(QUE) (HFD) (NHL) (QUE) (VAN) (NHL)	GP 52 22 74 43 51 12 16 12 5 7 7 2 17 1 2 2 3 3 5	G 4 0 4 2 2 1 3 1 1 2 0 0 0 1 0 0 0 0 0 0 0 0 0 0 0 0 0	A 8 1 9 9 7 6 3 2 1 3 5 4 1 2 1 0 0 0 0 0 0	PTS 12 1 13 11 9 7 6 3 2 5 5 4 2 2 1 1 0 0 0 0	PIM 84 46 1300 559 38 8 4 4 4 4 8 8 6 6 8 8 559 2 2 2 2 2 4 4
GOALIE Daniel Bouchard Clint Malarchuk	GP 50 15	MNS 2947 900	GA 197 71	\$0 1 0	GAA 4.01 4.73	W-L-T 20-21-8 8-5-2	GOALIE John Garrett	GP 17	MNS 953	GA 64	S0 0	GAA 4.03	W-L-T 6-8-2

1983-84 QUEBEC NORDIQUES

42-28-10, 94 points, 3rd Adams Div.



PLAYER Michel Goulet Peter Stastny Dale Hunter Wilfrid Paiement Anton Stastny Marian Stastny Tony McKegney Mario Marois Andro Savard Alain Cote Bo Berglund Louis Sleigher Andre Dore (OUE) (STL) Pat Price Jean-Francois Sauve Normand Rochefort	GP 75 80 77 80 69 68 75 80 60 77 75 44 25 55 80 72 39 75	G 566 446 224 339 225 220 219 16 15 1 3 4 4 3 110 2	A 66 73 55 37 37 32 27 36 24 24 27 19 16 12 28 25 17 22	PTS 122 119 79 76 62 52 51 49 44 43 34 17 15 32 28 27 24	PIM 76 73 232 121 14 26 23 151 38 41 20 32 25 58 83 188 2 47	Ra Pa Rii Bk Da Jo Gc Jii Da Pic Cl Jii	AYER andy Moller auth Gillis k Lapiointe ake Wesley avid Pichette shn Van Boxmeer ally Weir ord Donnelly mmy Mann aniel Bouchard erre Aubry int Malarchuk m Dobson avid Shaw ario Gosselin an-Marc Gaulin	(QUE) (WPG) (NHL)	GP 74 57 22 46 23 18 25 16 38 57 21 23 1 3 3 2	G 4 8 2 2 2 5 2 0 1 0 1 0 0 0 0 0	A 14 9 9 8 7 3 3 5 1 1 2 3 1 1 0 0 0 0 0	PTS 18 17 11 10 9 8 5 5 2 1 1 3 3 2 2 1 0 0 0 0 0
GOALIE GP	MNS	GA	S0	GAA	W-L-T	Cli	NALIE	GP	MNS	GA	S0	GAA
Daniel Bouchard 57	3313	178	1	3.22	29-18-8		nt Malarchuk	22	1215	80	0	3.95
Mario Gosselin 3	148	3	1	1.21	2-0-0		an Ford	3	125	13	0	6.34

1984-85 QUEBEC NORDIQUES 41-30-9 91 points 2nd Adams Div



41-00-0, 3	i poli	113, 211	u Auaii	IS DIV.		
PLAYER		GP	G	Α	PTS	PIN
Peter Stastny		75	32	68	100	95
Michel Goulet		69	55	40	95	55
Anton Stastny		79	38	42	80	30
Dale Hunter		80	20	52	72	209
Brent Ashton	(QUE)	49	27	24	51	38
	(MIN)	29	4	7	11	15
	(NHL)	78	31	31	62	53
Wilfrid Paiement		68	23	28	51	167
Mario Marois		76	6	37	43	91
Paul Gillis		77	14	28	42	171
Jean-Francois Sau		64	13	29	42	21
Brad Maxwell	(QUE)	50	7	24	31	119
	(MIN)	18	3	7	10	53
	(NHL)	68	10	31	41	172
Bruce Bell		75	6	31	37	44
Alain Cote		80	13	22	35	31
Randy Moller		79	7	22	29	120
Alain Lemieux	(QUE)	30	11	11	22	12
	(STL)	19	4	2	6	

Pat Price	(NHL)	49 68	15 1	13 26	28 27	12 118	Gord Donnelly
GOALIE Mario Gosselin Richard Sevigny	GP 35 20	MNS 1960 1104	GA 109 62	S0 1 1	GAA 3.34 3.37	W-L-T 19-9-3 10-6-2	GOALIE Daniel Bouchard

PLAYER	GP	G	Α	PTS	PIM
Normand Rochefort Tony McKegney Marian Stastny Andre Savard Mark Kumpel Jean-Marc Gaulin Luc Dufour Bo Berglund Jimmy Mann Louis Sleigher Peter Lob Blake Wesley Daniel Bouchard Wayne Groulx Claude Julien	GP 73 30 50 36 42 22 30 12 25 6 8 21 29	12 7 9 8 3 3 4 0 0 0 0 0	A 21 9 144 100 7 3 3 1 4 2 2 2 2 2 0 0 0 0	PTS 24 21 21 19 15 6 6 5 4 3 3 2 2 2 0 0 0 0	PIM 74 12 4 8 86 8 27 6 54 0 0 0 28 20
Ed Lee Roger Hagglund	2	0	0	0	5
Yvon Vautour David Shaw Gord Donnelly	5 14 22	0 0 0	0 0 0	0 0 0	2 11 33

MNS

103

1985-86 QUEBEC NORDIQUES

43-31-6, 92 points, 1st Adams Div.



PLAYER		GP	G	Α	PTS	PIM		PLAYER		GP	G	Α	PTS	PIM
Peter Stastny		76	41	81	122	60		Mark Kumpel		47	10	12	22	17
Michel Goulet		75	53	51	104	64		Greg Malone	(QUE)	27	3	5	8	18
Anton Stastny		74	31	43	74	19			(HFD)	22	6	7	13	24
Dale Hunter		80	28	42	70	265			(NHL)	49	9	12	21	42
Brent Ashton		77	26	32	58	66		Gilbert Delorme	' '	64	2	18	20	51
Jean-Francois Sau	ive	75	16	40	56	20		Wilfrid Paiement		44	7	12	19	145
John Anderson		65	21	28	49	26		Pat Price		54	3	13	16	82
Paul Gillis		80	19	24	43	203		Mario Marois		20	1	12	13	42
Robert Picard	(QUE)	48	7	27	34	36		Wayne Babych	(QUE)	15	6	5	11	18
	(WPG)	20	2	5	7	17		., , .	(PIT)	2	0	0	0	0
	(NHL)	68	9	32	41	53			(NHL)	17	6	5	11	18
Risto Siltanen	(QUE)	13	2	5	7	6		Normand Rochefort	` ′	26	5	4	9	30
	(HFD)	52	8	22	30	30		Daniel Poudrier		13	1	5	6	10
	(NHL)	65	10	27	37	36		Jeff Brown		8	3	2	5	6
Alain Cote	. ,	78	13	21	34	29		Gord Donnelly		36	2	2	4	85
Peter Andersson	(QUE)	12	1	8	9	4		Mario Gosselin		31	0	3	3	2
	(WSH)	61	6	16	22	36		Jimmy Mann		35	0	3	3	148
	(NHL)	73	7	24	31	40		Clint Malarchuk		46	0	2	2	21
David Shaw		73	7	19	26	78		Jean-Marc Gaulin		1	1	0	1	0
Steve Patrick	(QUE)	27	4	13	17	17		Trevor Steinburg		2	1	0	1	0
	(NYR)	28	4	3	7	37		Claude Julien		13	0	1	1	25 28
	(NHL)	55	8	16	24	54		Steven Finn		17	0	1	1	
Mike Eagles		73	11	12	23	49		Dave Latta		1	0	0	0	0
Randy Moller		69	5	18	23	141	l	Alain Lemieux		7	0	0	0	8
GOALIE	GP	MNS	GA	S0	GAA	W-L-T	ı	GOALIE	GP	MNS	GA	S0	GAA	W-L-T
Clint Malarchuk	46	2657	142	4	3.21	26-12-4		Richard Sevigny	11	468	33	0	4.23	3-5-1

1986-87 QUEBEC NORDIQUES

31-39-10, 72 points, 4th Adams Div.



PLAYER		GP	G	Α	PTS	PIM	PLAYER	GP	G	Α	PTS	PIM
Michel Goulet		75	49	47	96	61	Lane Lambert (QUE)	15	5	5	10	18
Peter Stastny		64	24	53	77	43	(NYR)	18	2	2	4	33
John Ogrodnick	(QUE)	32	11	16	27	4	(NHL)	33	7	8	15	51
	(DET)	39	12	28	40	6	Normand Rochefort	70	6	9	15	46
	(NHL)	71	23	44	67	10	Mike Hough	56	6	8	14	79
Anton Stastny		77	27	35	62	8	Randy Moller	71	5	9	14	144
Brent Ashton		46	25	19	44	17	Ken Quinney	25	2	7	9	16
Paul Gillis		76	13	26	39	267	Mark Kumpel	40	1	8	9	16
Dale Hunter		46	10	29	39	135	Steven Finn	36	2	5	7	40
Risto Siltanen		66	10	29	39	32	Pat Price	47	0	6	6	81
Alain Cote		80	12	24	36	38	Jean Francois Sauve	14	2	3	5	4
Mike Eagles		73	13	19	32	55	Max Middendorf	6	1	4	5	4
Jeff Brown		44	7	22	29	16	Mario Gosselin	30	0	3	3	20
Jason Lafreniere		56	13	15	28	_8	Gilbert Delorme	19	2	0	2	14
Robert Picard		78	8	20	28	71	Richard Zemlak	21	0	2	2	47
Doug Shedden	(QUE)	16	0	2	.2	8	Gord Donnelly	38	0	2	2	143
	(DET)	33	6	12	18	6	Clint Malarchuk	54	Ü	2	2	37
	(NHL)	49	6	14	20	14	Trevor Steinburg	6	1	0	1	12
David Shaw	(0115)	75	0	19	19	69	Greg Malone	6	0	1	1	0
Basil McRae	(QUE)	33	9	5	14	149	Yves Heroux	1	0	0	0	0 7
	(DET)	36	11	2	4	193	Scott Shaunessy	3	0	0	0	
Dill Davlana	(NHL)	69			18 8	342	Richard Sevigny	4 6	0	0	0	14
Bill Derlago	(QUE) (WPG)	18 30	3	5 6	9	6 12	Daniel Poudrier	ь	U	U	0	U
		48	6	11	17	18						
	(COL)	48	ь	11	17	18	I					
GOALIE	GP	MNS	GA	S0	GAA	W-L-T	I GOALIE GP	MNS	GA	S0	GAA	W-L-T
Clint Malarchuk	54	3092	175	1	3.40	18-26-9	Mario Gosselin 30	1625	86	0	3.18	13-11-1
Richard Sevigny	4	144	11	0	4.58	0-2-0						

1987-88 QUEBEC NORDIQUES

32-43-5 69 points 5th Adams Div



32-43-5, 68	poiri	is, our	Auams	DIV.	L.								
PLAYER		GP	G	Α	PTS	PIM	PLAYER		GP	G	Α	PTS	
Peter Stastny		76	46	65	111	69	Normand Rochefort		46	3	10	13	
Michel Goulet		80	48	58	106	56	Steven Finn		75	3	7	10	
Anton Stastny		69	27	45	72	14	Gord Donnelly		63	4	3	7	
Alan Haworth		72	23	34	57	112	Mike Hough		17	3	2	5	
Jeff Brown		78	16	36	52	64	Ken Quinney		15	2	2	4	
Gaetan Duchesne		80	24	23	47	83	Jean-Marc Richard		4	2	1	3	
Lane Lambert		61	13	28	41	98	Stu Kulak		14	1	1	2	
Jason Lafreniere		40	10	19	29	4	Ron Tugnutt		6	0	1	1	
Jeff Jackson		68	9	18	27	103	Trevor Steinburg		8	0	1	1	
Terry Carkner		63	3	24	27	159	Ken McRae]	Ü	0	0	
Tommy Albelin		60		23	26	47	Max Middendorf		- !	Ü	0	Ü	
Randy Moller		66	3	22	25	169	Mike Natyshak		4	Ü	0	0	
Alain Cote Mike Eagles		76 76	10	18 10	22 20	26 74	Daniel Poudrier Bobby Dollas		6	U	0	0	
Paul Gillis		80	10	10	17	164	David Latta		10	0	0	0	
Robert Picard		65	3	13	16	103	Mario Brunetta		29	0	0	0	
Marc Fortier		27	4	10	14	12	Stephane Guerard		30	0	0	0	
Marc rorder		41	4	10	14	12	J Stephane duelalu		JU	U	U	U	
GOALIE	GP	MNS	GA	S0	GAA	W-L-T	GOALIE	GP	MNS	GA	S0	GAA	٧
Mario Gosselin	54	3002	189	2	3.78	20-28-4	Mario Brunetta	29	1550	96	0	3.72	1
Ron Tuanutt	6	284	16	0	3.38	2-3-0							

1988-89 QUEBEC NORDIQUES

27-46-7, 61 points, 5th Adams Div.



PLAYER		GP	G	Α	PTS	PIM					
Peter Stastny Walf Poddubny Jeff Brown Michel Goulet Joe Sakio Jiro Janvi Paul Gillis Marc Fortier Anton Stastnyne Gaetan Duchene Randy Moller Robert Picard Mike Hough Ken McRae Mario Marois Curtis Leschyshyn David Latta	(QUE) (WPG) (NHL)	72 72 78 69 70 75 57 55 70 74 46 37 49 42 7	35 38 21 26 23 11 15 20 7 8 7 7 9 6 6 2 1 1 3 4 4	50 37 47 38 39 30 25 19 30 21 22 14 10 11 11 12 9	85 75 68 642 41 40 39 29 21 19 17 13 2 15 13	1177 107 622 677 244 400 1633 455 122 556 136 611 139 688 1011 177 1188 711					
GOALIE Mario Gosselin Bob Mason	GP 39 22	MNS 2064 1168	GA 146 92	S0 0 0	GAA 4.24 4.73	W-L-T 11-19-3 5-14-1					
1989-90 QUEBEC NORDIQUES											

PLAYER Jeff Jackson Alain Cote Trevor Steinburg Steven Finn Tommy Albelin Gord Donnelly Darin Kimble Lane Lambert Jari Gronstrand Mark Vermette Bobby Dollas Ron Tugnutt		GP 33 55 55 77 14 16 26 13 25 12 16 26	G 4 2 6 2 2 4 3 2 1 0 0 0	A 683640123433	PTS 10 10 9 8 6 4 4 4 4 4 4 3 3 3 2 2 2	PIM 28 14 125 235 27 46 149 23 14 7 16 2
Mario Gosselin Greg Smyth Bob Mason Scott Shaunessy Joel Baillargeon Jacques Mailhot		39 10 22 4 5 5	0 0 0 0 0	2 1 1 0 0	1 1 0 0	70 70 2 16 4 33
GOALIE Ron Tugnutt Mario Brunetta	GP 26 5	MNS 1367 226	GA 82 19	SO 0 0	GAA 3.60 5.04	W-L-T 10-10-3 1-3-0

12-61-7, 31 points, 5th Adams Div.



PLAYER Joe Sakic Peter Stastny Michel Goulet Michel Petit Guy Lafleur Tony McKegney Marc Fortier	(QUE) (DET) (NHL)	GP 80 62 57 63 39 48 14 62 59	G 29 24 16 12 12 16 2 18 13	A 63 38 29 24 22 11 1 12	PTS 102 62 45 36 34 27 3 30 30	PIM 27 24 42 215 4 45 8 53 28
Tony Hrkac Mike Hough Claude Loiselle Paul Gillis Jeff Jackson liro Jarvi Joe Cirella Mario Marois Lucien Deblois Jeff Brown Ken McRae Bryan Fogarty Steven Finn	(QUE) (STL) (NHL)	22 28 50 43 72 71 65 41 56 67 70 29 64 45	4 5 9 13 11 8 8 7 4 3 9 6 7 4 3 5		12 17 29 26 25 22 20 20 18 18 17 16 15	28 2 8 10 84 104 234 71 18 67 104 45 18 191 31 208
Brian Lawton Craig Wolanin		14 13	0	6 3	11 3	10 10
GOALIE Ron Tugnutt Greg Millen Scott Gordon Sergei Mylnikov	GP 35 18 10 10	MNS 1978 1080 597 568	GA 152 95 53 47	0 0 0 0	GAA 4.61 5.28 5.33 4.96	W-L-T 5-24-3 3-14-1 2-8-0 1-7-2

PLAYER		GP	G	Α	PTS	PIM
Everett Sanipass	(NJD) (NHL) (QUE) (CHI) (NHL)	37 50 9 12 21	1 1 3 2	7 10 3 2	8 11 6 4 10	47 57 8 17 25
Darin Kimble Curtis Leschyshyn Mark Vermette Mario Doyon Daniel Dore Robert Picard Greg C. Adams	(NI IL)	44 68 11 9 16 24	1 3 2 5 5 2 1 2 2 0	3255653353222110	10 86 55 54 22 22 1	185 44 8 6 59 28
Stephane Morin Jaroslav Sevcik Brent Severyn Jari Gronstrand Daniel Vincelette	(QUE) (CHI) (NHL)	6 13 35 7 11 2 13	1 0 0 0 0 0	2 2 2 1 1 0	2 2 2 1 1 0	2 2 42 2 25 4 29
Jamie Baker Kevin Kaminski Jean-Marc Richard Max Middendorf Stephane Guerard Jean-Marc Routhiel Greg Smyth		1 1 1 3 4 8 13	0 0 0 0 0 0	0 0 0 0 0 0 0	0 0 0 0 0	0 0 0 0 0 6 9 57
GOALIE Stephane Fiset Mario Brunetta John Tanner	GP 6 6	MNS 342 191 60	GA 34 13 3	0 0 0	GAA 5.96 4.08 3.00	W-L-T 0-5-1 1-2-0 0-1-0

1990-91 QUEBEC NORDIQUES

16-50-14, 46 points, 5th Adams Div.



PLAYER Joe Sakic Mats Sundin Tony Hrkac Stephane Morin Tony McKepne Mike Hough Bryan Fogarty Guy Lafleur Steven Finn Craig Wolanin Scott Pearson	(QUE) (TOR)	6P 80 80 70 48 50 63 45 59 71 80 35 12	G 48 23 16 13 17 13 9 12 6 5 11	A 61 36 32 27 16 20 22 16 13 13	PTS 109 59 48 40 33 33 31 28 19 18 15 0	PIM 24 58 16 28 44 111 24 2 228 89 84 20
Claude Loiselle Shawn Anderson Owen Nolan Alexei Gusarov Joe Cirella Randy Velischek Michel Petit Mike McNeill Paul Gillis Everett Sanipass	(QUE) (CHI) (NHL)	47 59 31 59 36 39 79 19 14 23 47 49 29	11 53 33 22 4 22 4 35	4 10 10 10 10 9 10 10 7 5 2 7 8 5	15 13 13 12 12 12 11 7 4 11 11	104 86 21 109 12 59 42 47 4 6 10 91
GOALIE Ron Tugnutt Scott Gordon Stephane Fiset	GP 56 13 3	MNS 3144 485 186	GA 212 48 12	\$0 0 0	GAA 4.05 5.94 3.87	W-L-T 12-29-10 0-8-0 0-2-1

PLAYER		GP	G	Α	PTS	PIM
Herb Raglan	(QUE) (STL) (NHL)	15 32 47	1 3 4	3 6 7	4 6 10	30 52 82
Curtis Leschyshyn Aaron Broten Kip Miller	(*******)	55 20 13	4 3 5 4 3 2 2 2 0 2 1	7 4 3	10 9 7	49 6 7
Ken Quinney		19	3	4	7	2
Mark Vermette Darin Kimble		34 35	2	4 4 5 1 2 2 4	7 7	10 114
Jeff Jackson Claude Lapointe		10 13	3	1	4	4
Lucien Deblois		14	2	2	4	13
Marc Fortier Jamie Baker		14 18	0	4 0	4	6
Wayne Van Dorp		4		0	2	30
Dan Vincelette		16	0	1	1	38
Daniel Dore Dave Latta		1	0	0	0	0
Greg Smyth		į	0	0	0	0
Dan Lambert Bruce Maior		1 4	0	0	0	0
Serge Roberge		9	0	0	0	24
Mario Doyon		12	0	0	Ö	4
Ken McRae Tony Twist		12 24	0	0	0	36 104
GOALIE	GP	MNS	GA	S0	GAA	W-L-T
Jacques Cloutier John Tanner	15 6	829 228	61 16	0	4.41 4.21	3-8-2 1-3-1

1991-92 QUEBEC NORDIQUES

20-48-12, 52 points, 5th Adams Div.



PLAYER		GP	G	Α	PTS	PIM	I	PLAYER		GP	G	Α	PTS	PIM
Joe Sakic		69	29	65	94	20		Steven Finn		65	4	7	11	194
Mats Sundin		80	33	43	76	105		Stephane Morin		30	2	8	10	14
Owen Nolan		75	42	31	73	181		Wayne Van Dorp		24	3	5	8	109
Greg Paslawski		80	28	17	45	18		Adam Foote		46	2	5	7	44
Mike Hough		61	16	22	38	77		Bill Lindsay		23	2	4	6	14
Mikhail Tatarinov		66	11	27	38	72		Randy Velischek		38	2	3	5	22
Claude Lapointe		78	13	20	33	86		Mike McNeill		26	1	4	5	. 8
Doug Smail	(OLID	46	10	18	28	47		Scott Pearson	(OLID	10]	2	3	14
Gino Cavallini	(QUE)	18 48	9	7	8 16	4 40		Martin Rucinsky	(QUE) (EDM)	4	ı	ı	2	2
	(STL)	66	10	14	24	40			(NHL)	6	1	U	0	0
Alexei Gusarov	(NHL)	68	5	18	23	22		John Kordic	(INITL)	18	0	2	2	115
Valeri Kamensky		23	7	14	21	14		Greg Smyth		29	0	2	2	138
Herb Raglan		62	6	14	20	120		Mark Vermette		10	1	ń	1	8
Jamie Baker		52	7	10	17	32		Jon Klemm		4	'n	1	1	0
Curtis Leschyshyn		42	5	12	17	42		Ken McRae		10	ñ	i	i	31
Dan Lambert		28	6	9	15	22		Tony Twist		44	ñ	i	i	164
Kip Miller		36	5	10	15	12		Don Barber		2	Õ	ò	ò	0
Bryan Fogarty		20	3	12	15	16		Stephane Charbon	neau	2	ō	ō	ō	ō
Marc Fortier		39	5	9	14	33		David Karpa		4	0	0	0	14
John Tonelli	(QUE)	19	2	4	6	14		Kevin Kaminsky		5	0	0	0	45
	(CHI)	33	1	7	8	37		Dave Marcinyshyn		5	0	0	0	26
	(NHL)	52	3	11	14	51		Andy Rymsha		6	0	0	0	23
Craig Wolanin		69	2	11	13	80	1	Jacques Cloutier		26	0	0	0	6
GOALIE	GP	MNS	GA	S0	GAA	W-L-T	ī	GOALIE	GP	MNS	GA	S0	GAA	W-L-T
Ron Tugnutt	30	1583	106	1	4.02	6-17-3		Jacques Cloutier	26	1345	88	0	3.93	6-14-3
Stephane Fiset	23	1133	71	1	3.76	7-10-2		John Tanner	14	796	46	1	3.47	1-7-4

1992-93 QUEBEC NORDIQUES

47-27-10, 104 points, 2nd Adams Div.



PLAYER		GP	G	Α	PTS	PIM	ı	PLAYER		GP	G	Α	PTS	PIM
Mats Sundin		80	47	67	114	96		Adam Foote		81	4	12	16	168
Joe Sakic		78	48	57	105	40		Scott Pearson		41	13	1	14	95
Steve Duchesne		82	20	62	82	57		Steven Finn		80	5	9	14	160
Mike Ricci		77	27	51	78	123		Bill Lindsay		44	4	9	13	16
Owen Nolan		73	36	41	77	185		Tim Hunter		48	5	3	8	94
Andrei Kovalenko		81	27	41	68	57		Mikhail Tatarinov		28	2	6	8	28
Scott Young		82	30	30	60	20		Craig Wolanin		24	1	4	5	49
Martin Rucinsky		77	18	30	48	51		Chris Simon		16	1	1	2	67
Valeri Kamensky		32	15	22	37	14		Tony Twist		34	0	2	2	64
Claude Lapointe		74	10	26	36	98		Stephane Fiset		37	0	2	2	2
Curtis Leschyshyn		82	9	23	32	61		Ron Hextall		54	0	2	2	56
Mike Hough		77	8	22	30	69		Niklas Andersson		3	0	1	- 1	2
Alexei Gusarov		79	8	22	30	57		Leonard Esau		4	0	1	1	2
Gino Cavallini		67	9	15	24	34		David Karpa		12	0	1	- 1	13
Kerry Huffman		52	4	18	22	54	ı	Jacques Cloutier		3	0	0	0	0
GOALIE	GP	MNS	GA	S0	GAA	W-L-T	ı	GOALIE	GP	MNS	GA	S0	GAA	W-L-T
Ron Hextall	54	2988	172	0	3.45	29-16-5		Stephane Fiset	37	1939	110	0	3.40	18-9-4

1993-94 QUEBEC NORDIQUES



34-42-8, 76	points	s, 5th N	ortheas	st Div.	L									
PLAYER		GP	G	Α	PTS	PIM	ı	PLAYER		GP	G	Α	PTS	PIM
Joe Sakic		84	28	64	92	18		Chris Lindberg		37	6	8	14	12
Mats Sundin		84	32	53	85	60		Tommy Sjodin	(QUE)	22	1	9	10	18
Valeri Kamensky		76	28	37	65	42			(DAL)	7	0	.2	.2	4
Mike Ricci		83 76	30 26	21	51 51	113		Martin Gelinas	(NHL)	29 31	1	11 6	12	22
Scott Young Ron Sutter	(OLID	76 37	26 9	25 13	22	14 44		Brad Werenka	(QUE)	11	6	b 7	12	8
Horr Suller	(QUE) (STL)	36	6	12	18	44		brau werenka	(EDM)	15	0	4	4	14
	(NHL)	73	15	25	40	90			(NHL)	26	0	11	11	22
lain Fraser	(IVIIIL)	60	17	20	37	23		Chris Simon	(IVIIL)	37	4	4	8	132
Andrei Kovalenko		58	16	17	33	46		Adam Foote		45	2	6	8	67
Martin Rucinsky		60	9	23	32	58		Reggie Savage		17	3	4	7	16
Bob Bassen	(QUE)	37	11	8	19	55		Kerry Huffman		28	0	6	6	28
	(STL)	46	2	7	9	44		Paul MacDermid		44	2	3	5	35
	(NHL)	83	13	15	28	99		Owen Nolan		6	2	2	4	8
Claude Lapointe		59 76	11	17	28	70		Tony Twist		49 50	0	4	4	101
Alexei Gusarov Curtis Leschyshyn		76 72	5 5	20 17	25 22	38 65		Stephane Fiset Dwayne Norris		4	1	3	3 2	8
Garth Butcher	(QUE)	34	3	9	12	67		Rene Corbet		9	1	- 1	2	0
dariii butcilei	(STL)	43	1	6	7	76		Fd Ward		7	1	'n	1	5
	(NHL)	77	4	15	19	143		Mike Hurlbut		í	Ó	ő	Ó	ő
David Karpa	(60	5	12	17	148		Aaron Miller		1	ō	Ō	Õ	Ō
Steven Finn		80	4	13	17	159		Paxton Schulte		1	0	0	0	2
Craig Wolanin		63	6	10	16	80		Alain Cote		6	0	0	0	4
Mike McKee		48	3	12	15	41	1	Jon Klemm		7	0	0	0	4
GOALIE	GP	MNS	GA	S0	GAA	W-L-T	ı	GOALIE	GP	MNS	GA	S0	GAA	W-L-T
Stephane Fiset	50	2798	158	2	3.39	20-25-4		Jocelyn Thibault	29	1504	83	0	3.31	8-13-3
Jacques Cloutier	14	475	24	0	3.03	3-2-1	-	Garth Snow	5	279	16	0	3.44	3-2-0

1994-95 QUEBEC NORDIQUES

30-13-5, 65 points, 1st Northeast Div.



PLAYER		GP	G	Α	PTS	PIM	ı	PLAYER		GP	G	Α	PTS	PIM
Joe Sakic		47	19	43	62	30		Craig Wolanin		40	3	6	9	40
Peter Forsberg		47	15	35	50	16		Adam Foote		35	0	7	7	52
Owen Nolan		46	30	19	49	46		Bill Huard	(QUE)	7	2	2	4	13
Scott Young		48	18	21	39	14			(OTT)	26	1	1	2	64
Mike Ricci		48	15	21	36	40			(NHL)	33	3	3	6	77
Wendel Clark		37	12	18	30	45		Paul MacDermid	. ,	14	3	1	4	22
Valeri Kamensky		40	10	20	30	22		Dwayne Norris		13	1	2	3	2
Bob Bassen		47	12	15	27	33		Alexei Gusarov		14	1	2	3	6
Andrei Kovalenko		45	14	10	24	31		Rene Corbet		8	0	3	3	2
Uwe Krupp		44	6	17	23	20		Aaron Miller		9	0	3	3	6
Adam Deadmarsh		48	9	8	17	56		Janne Laukkanen		11	0	3	3	4
Curtis Leschyshyn		44	2	13	15	20		Stephane Fiset		32	0	3	3	2
Sylvain Lefebvre		48	2	11	13	17		Steven Finn		40	0	3	3	64
Claude Lapointe		29	4	8	12	106		Jon Klemm		4	1	0	1	2
Chris Simon		29	3	9	12	106		David Karpa		2	0	0	0	0
Martin Rucinsky		20	3	6	9	14	1	Jocelyn Thibault		18	0	0	0	0
GOALIE	GP	MNS	GA	S0	GAA	W-L-T		GOALIE	GP	MNS	GA	S0	GAA	W-L-T
Stephane Fiset	32	1879	87	20	2.78	17-10-3		Jocelyn Thibault	18	898	35	50	2.34	W-L-1 12-2-2
Garth Snow	2	119	11	2	5.55	1-1-0		Jucelyll Thibauit	10	090	33		2.34	12-2-2

1995-96 COLORADO AVALANCHE

47-25-10, 104 points, 1st Pacific Div.



							~							
PLAYER		GP	G	Α	PTS	PIM	1	PLAYER		GP	G	Α	PTS	PIM
Joe Sakic		82	51	69	120	44		Dave Hannan	(COL)	4	1	0	1	2
Peter Forsberg		82	30 38	86 47	116	47			(BUF)	57	6	10 10	16 17	30 32
Valeri Kamensky Claude Lemieux		81 79	38	32	85 71	85 117		Adam Foote	(NHL)	61 73	5	11	16	32 88
Scott Young		81	21	39	60	50		Sylvain Lefebyre		75	5	11	16	49
Sandis Ozolinsh	(COL)	66	13	37	50	50		Martin Rucinsky		22	1	11	15	14
Caridio Czoniidii	(SJS)	7	1	3	4	4		Jon Klemm		56	3	12	15	20
	(NHL)	73	14	40	54	54		Rene Corbet		33	3	6	9	33
Adam Deadmarsh		78	21	27	48	142		Warren Rychel		52	6	2	8	147
Chris Simon		64	16	18	34	250		Owen Nolan		9	4	4	8	9
Stephane Yelle	(0.01)	71	13	14	27	30		Uwe Krupp		6	0	3	3	4
Mike Keane	(COL)	55	10	10 7	20	40		Paul Brousseau Landon Wilson		8	1	1	2	2
	(MTL) (NHL)	18 73	10	17	27	6 46		Josef Marha		/	ı	1	- 1	6
Craig Wolanin	(INITL)	75 75	7	20	27	50		Anders Myrvold		7	0	1	1	6
Mike Ricci		62	6	21	27	52		Stephane Fiset		37	n	i	i	2
Trov Murray		63	7	14	21	22		Claude Lapointe		3	ŏ	ó	ó	ō
Alexei Gusarov		65	5	15	20	56		Aaron Miller		5	0	0	0	0
Curtis Leschyshyn		77	4	15	19	73		Patrick Roy		39	0	0	0	4
GOALIE	GP	MNS	GA	S0	GAA	W-L-T		GOALIE	GP	MNS	GA	S0	GAA	W-L-T
Patrick Roy	39	2305	103	1	2.68	22-15-1		Stephane Fiset	37	1012	103	1	2.93	22-6-7
Jocelyn Thibault	10	558	28	0	3.01	3-4-2	- 1							

1996-97 COLORADO AVALANCHE

49-24-9, 107 points, 1st Pacific Div.



PLAYER		GP	G	Α	PTS	PIM	Ι	PLAYER		GP	G	Α	PTS	PIM
Peter Forsberg		65	28	58	86	73		Uwe Krupp		60	4	17	21	48
Joe Sakic		65	22	52	74	34		Adam Foote		78	2	19	21	135
Sandis Ozolinsh		80	23	45	68	88		Aaron Miller		56	5	12	17	15
Valeri Kamensky		68 78	28 33	38	66 60	38		Alexei Gusarov		58 71	2	12	14	28
Adam Deadmarsh Keith Jones	(COL)	78 67	23	27 20	43	136 105		Sylvain Lefebvre Brent Severvn		66	2	- 11	13 5	30 193
Keitii Jones	(WSH)	11	23	3	43 5	13		Curtis Leschyshyn		11	1	5	5 5	193
	(NHL)	78	25	23	48	118		Yves Sarault		28	2	1	3	6
Scott Young	(IVIIL)	72	18	19	37	14		Landon Wilson		9	1	2	3	23
Eric Lacroix		81	18	18	36	26		Christian Matte		5	i	1	2	0
Mike Ricci		63	13	19	32	59		Craig Billington		23	ò	2	2	2
Claude Lemieux		45	11	17	28	43		Josef Marha		6	ō	1	- 1	ō
Rene Corbet		76	12	15	27	67		Patrick Rov		62	0	1	1	15
Mike Keane		81	10	17	27	63		Richard Brennan		2	0	0	0	0
Stephane Yelle		79	9	17	26	38		Wade Belak		5	0	0	0	11
Jon Klemm		80	9	15	24	37	1	Eric Messier		21	0	0	0	4
GOALIE	GP	MNS	GA	S0	GAA	W-L-T	ī	GOALIE	GP	MNS	GA	S0	GAA	W-L-T
Patrick Roy	62	3698	143	7	2.32	38-15-7		Craig Billington	23	1200	53	1	2.65	11-8-2
Marc Denis	1	60	3	0	3.00	0-1-0								

1997-98 COLORADO AVALANCHE

39-26-17, 95 points, 1st Pacific Div.



PLAYER		GP	G	Α	PTS	PIM	1	PLAYER		GP	G	Α	PTS	PIM
Peter Forsberg Valeri Kamensky Joe Sakic		72 75 64	25 26 27	66 40 36	91 66 63	94 60 50		Jon Klemm Alexei Gusarov		67 72 68	6 4 5	8 10 8	14 14 13	30 42 213
Claude Lemieux		78	26	27	53	115		Jeff Odgers Warren Rychel	(COL)	8	0	0	0	213
Sandis Ozolinsh		66	13	38	51	65			(ANA)	63	5	6	11	198
Adam Deadmarsh Eric Lacroix		73 82	22 16	21 15	43 31	125 84		Keith Jones	(NHL)	71 23	3	b 7	11 10	221 22
Uwe Krupp		78	9	22	31	38		Sylvain Lefebvre		81	0	10	10	48
Rene Corbet Stephane Yelle		68 81	16 7	12 15	28 22	133 48		Josef Marha Aaron Miller		11 55	2	5	4	4 51
Jari Kurri		70	5	17	22	12		Mike Ricci		6	ō	4	4	2
Tom Fitzgerald	(COL) (FLA)	11 69	10	1 5	3 15	22 57		Francois Leroux Patrick Rov		50 65	1	2	3	140 39
	(NHL)	80	12	6	18	79		Wade Belak		8	1	1	2	27
Shean Donovan	(COL) (SJS)	47 20	5	7	12 6	48 22		Yves Sarault Pascal Trepanier		2 15	1	0	1	0 18
	(NHL)	67	8	10	18	70		Brad Larsen		1	0	Ó	Ó	0
Adam Foote Eric Messier		77 62	3	14 12	17 16	124 20		Christian Matte		5	0	0	0	6
ELIC MESSIEI		02	4	12	10	20	1							
GOALIE Patrick Roy	GP 65	MNS 3835	GA 153	S0 4	GAA 2.39	W-L-T 31-19-13		GOALIE Craig Billington	GP 23	MNS 1162	GA 45	S0 1	GAA 2.32	W-L-T 8-7-4

1998-99 COLORADO AVALANCHE

44-28-10, 98 pts, 1st Northwest Div.



							_							
PLAYER		GP	G	Α	PTS	PIM	1	PLAYER		GP	G	Α	PTS	PIM
Peter Forsberg		78	30	67	97	108		Jeff Odgers		75	2	3	5	259
Joe Sakic		73	41	55	96	29		Keith Jones		12	2	2	4	20
Theoren Fleury	(COL)	15	10	14	24	18		Greg de Vries	(COL)	67	1	3	4	60
	(CGY)	60	30	39	69	68			(NSH)	6	0	0	0	4
	(NHL)	75	40	53	93	86			(NHL)	73	1	3	4	64
Claude Lemieux		82	27	24	51	102		Jon Klemm		39	1	2	3	31
Adam Deadmarsh		66	22	27	49	99		Cam Russell	(COL)	35	1	2	3	84
Milan Hejduk		82	14	34	48	26			(CHI)	.7	0	0	0	10
Chris Drury		79	20	24	44	62			(NHL)	42	1	2	3	94
Valeri Kamensky		65	14	30	44	28		Christian Matte		.7	1	1	2	0
Sandis Ozolinsh		39	7	25	32	22		Warren Rychel		28	0	2	2	63
Rene Corbet		53	8	14	22	58		Patrick Roy		61	0	2	2	28
Adam Foote		64	5	16	21	92		Ted Crowley		7	0	1	1	2
Sylvain Lefebvre		76	2	18	20	48		Serge Aubin		1	0	0	0	0
Shean Donovan		68	7	12	19	37		Mike Gaul		1	0	0	0	0
Aaron Miller		76	5	13	18	42		Brian White		2	0	0	0	0
Stephane Yelle		72	8	7	15	40		Chris Dingman	(COL)	1	0	0	0	7
Alexei Gusarov		54	3	10	13	24			(CGY)	2	0	0	0	17
Dale Hunter	(COL)	12	2	4	6	17			(NHL)	3	0	0	0	24
	(WSH)	50	0	5	5	102		Jeff Buchanan		6	0	0	0	6
	(NHL)	62	2	9	11	119		Eric Lacroix		.7	0	0	0	2
Shjon Podein	(COL)	41	2	6	8	24		Dan Smith		12	0	0	0	9
	(PHI)	14	1	0	1	0		Wade Belak		22	0	0	0	71
	(NHL)	55	3	6	9	24		Craig Billington		21	0	0	0	2
Eric Messier		31	4	2	6	14	-	Scott Parker		27	0	0	0	71
GOALIE	GP	MNS	GA	S0	GAA	W-L-T		GOALIE	GP	MNS	GA	S0	GAA	W-L-T
Patrick Roy	61	3648	139	5	2.29	32-19-8		Craig Billington	21	1086	52	0	2.87	11-8-1
i du ion i luy	01	0040	100	0	2.23	02 13-0		orang billington	21	1000	JZ	U	2.01	11 0-1

1999-00 COLORADO AVALANCHE

42-28-11-1, 96 pts, 1st Northwest Div.



42-20-11-1	1, 30	Jio, 101	NOLLIN	VUOL L	JIV.										
PLAYER		GP	G	Α	PTS	PIM	PLAY	/ER		GP	G	Α	PTS	PIM	
Joe Sakic		60	28	53	81	28	Chris	Dingman		68	8	3	11	132	
Milan Hejduk		82	36	36	72	16	Claud	de Lemieux		13	3	6	9	4	
Chris Drury		82	20	47	67	42	Eric I	Messier		61	3	6	9	24	
	(COL)	14	8	6	14	6		de Vries		69	2	7	9	73	
	(BOS)	65	10	28	38	20		n Miller		53	1	7	8	36	
	(NHL)	79	18	34	52	26		ei Gusarov		34	2	2	4	10	
Sandis Ozolinsh		82	16	36	52	46		Hinote		27	1	3	4	10	
Alex Tanguay		76	17	34	51	22		e Aubin		15	2	1	3	6	
Peter Forsberg		49	14	37	51	52		Odgers		62	1	2	3	162	
Adam Deadmarsh		71	18	27	45	106		ck Roy		63	0	3	3	10	
	(COL)	14	.1	2	3	2		Denis		23	0	2	2	6	
	(BOS)	63	19	14	33	28		in Donovan		18	1	0	1	8	
	(NHL)	77	20	16	36	30		stian Matte		5	Ü	1	1	4	
Stephane Yelle		79	8	14	22	28		Willsie		!	U	U	0	U	
Shjon Podein		75	11 11	8	19	29		Nieminen	(001)	1	Ü	Ü	0	0	
Dave Reid Brian Rolston		65 50	8	10	18 18	28 12	HICK	Tabaracci	(COL) (ATL)	2	Ü	Ü	U	U	
		50 59	0	13	18	98				1	0	0	0	U	
Adam Foote Martin Skoula		80	3	13	16	20	Don	Smith	(NHL)	3	0	0	0	0	
Jon Klemm		73	5	7	12	34		i Helenius		33	0	0	0	46	
JUII NIEIIIIII		13	5	'	12	34	Janin	rielellius		33	U	U	U	40	
GOALIE	GP	MNS	GA	S0	GAA	W-L-T	I GOAL	IF	GP	MNS	GA	S0	GAA	W-L-T	
Patrick Rov	63	3704	141	2	2.28	32-21-8		Denis	23	1203	51	3	2.54	9-8-3	
Bick Taharacci	2	60	2	0	2.00	1-0-0									

PTS

YEAR-BY-YEAR PLAYER STATISTICS

2000-01 COLORADO AVALANCHE

52-16-10-4, 118 pts, 1st Northwest Div.



PLAYER		GP	G	Α	PTS	PIM	PLAYER		GP	G	Α	PTS	PIM
Joe Sakic		82	54	64	118	30	Adam Foote		35	3	12	15	42
Peter Forsberg		73	27	62	89	54	Stephane Yelle		50	4	10	14	20
Milan Hejduk		80	41	38	79	36	Aaron Miller		56	4	9	13	29
Alex Tanguay		82	27	50	77	37	Eric Messier		64	5	7	12	26
Chris Drury		71	24	41	65	47	Dave Reid		73	1	9	10	21
Rob Blake	(COL)	13	2	8	10	8	Scott Parker		69	2	3	5	155
	(LAK)	54	17	32	49	69	Patrick Roy		62	0	5	5	10
	(NHL)	67	19	40	59	77	Rick Berry		19	0	4	4	38
Raymond Bourque		80	7	52	59	48	Nolan Prátt		46	1	2	3	40
Steve Reinprecht	(COL)	21	3	4	7	2	Bryan Muir	(COL)	8	0	0	0	4
	(LAK)	59	12	17	29	12		(TBL)	10	0	3	3	15
	(NHL)	80	15	21	36	14		(NHL)	18	0	3	3	19
Shjon Podein		82	15	17	32	68	Chris Dingman		41	1	1	2	108
Adam Deadmarsh		39	13	13	26	59	Alexei Gusarov		9	0	1	1	6
Martin Skoula		82	8	17	25	38	David Aebischer		26	0	1	1	0
Ville Nieminen		50	14	8	22	38	Rob Shearer		2	0	0	0	0
Greg de Vries		79	5	12	17	51	Yuri Babenko		3	0	0	0	0
Dan Hinote		76	5	10	15	51	Joel Prpic		3	U	0	0	2
Jon Klemm		78	4	11	15	54	Brad Larsen		9	0	0	0	0
GOALIE	GP	MNS	GA	S0	GAA	W-L-T	GOALIE	GP	MNS	GA	S0	GAA	W-L-T
Patrick Rov	62	3585	132	4	2.21	40-13-7	David Aebischer	26	1393	52	3	2.24	12-7-3

2001-02 COLORADO AVALANCHE

45-28-8-1, 99 points, 1st Northwest Div.

PLAYER



PLAYER

PTS

Joe Sakic 82 26 53 79 18 Pascal Trepanier 74 4 9 Rob Blake 75 16 40 56 58 Shjon Podein 41 6 6 Alex Tanguay 70 13 35 48 36 Dan Hinote 58 6 6 Chris Drury 82 21 25 46 38 Brad Larsen 50 2 7 Steven Reinprecht 67 19 27 46 18 Riku Hahl 22 2 3 Milan Heljduk 62 21 23 44 24 Scott Parker 63 1 4 Martin Skoula 82 10 21 31 42 Vacaver Vacaverores 25 2 2 2 Radim Vrotat 52 18 12 30 14 Vacaver 10 4 4 4 4 Vacaver 4 63 0	
Adam Foote 55 5 22 27 55 Patrick Roy 63 0 3 Ville Nieminen 53 10 14 24 30 Kelly Fairchild 10 2 0 Greg de Vries 82 8 12 20 57 Bryan Muir 22 1 1 Mike Keane (COL) 22 2 5 7 16 Jordan Krestanovich 8 0 2 GSTU 56 4 6 10 22 Jeff Daw 1 0 1 MHL 78 6 11 17 38 Phil Sauve 0 0 0	13 59 12 39 9 47 5 154 4 2 4 25 3 26 2 2 9 2 0 1 0
Stephane Yelle	0 0 0 4 0 4
GOALIE GP MINS GA SO GAA W-L-T GOALIE GP MINS GA SO Patrick Roy 63 3773 122 9 1.94 32-23-8 David Aebischer 21 1184 37 2	GAA W-L-T 1.88 13-6-0

2002-03 COLORADO AVALANCHE

42-19-13-8, 105 points, 1st Northwest Div.



PLAYER		GP	G	Α	PTS	PIM	PLAYER		GP	G	Α	PTS	PIM
Peter Forsberg		75	29	77	106	70	Mike Keane		65	5	5	10	34
Milan Hejduk		82	50	48	98	32	Serge Aubin		66	4	6	10	64
Alex Tanguay		82	26	41	67	36	Vacíav Nedorost		42	4	5	9	20
Joe Sakič		58	26	32	58	24	Jeff Shantz		74	3	6	9	35
Steve Reinprecht		77	18	33	51	18	Riku Hahl		42	3	4	7	12
Derek Morris		75	11	37	48	68	Scott Parker		43	1	3	4	82
Rob Blake		79	17	28	45	57	Brad Larsen		6	0	3	3	2
Greg de Vries		82	6	26	32	70	Bryan Muir		32	0	2	2	19
Adam Foote		78	11	20	31	88	DJ Smith		34	1	0	1	55
Radim Vrbata		66	11	19	30	16	Brian Willsie		12	0	1	1	15
Bates Battaglia	(COL)	13	1	5	6	10	Chris McAllister	(COL)	14	0	1	1	26
	(CAR)	70	5	14	19	90		(PHI)	19	0	0	0	21
	(NHL)	83	6	19	25	100		(NHL)	33	0	1	1	47
Martin Skoula		81	.4	21	25	68	Patrick Roy		63	0	0	0	20
Dean McAmmond		41	10	.8	18	10	David Aebischer		22	0	Ü	0	4
Eric Messier	(0.01)	72	4	10	14	16	Steve Brule		2	U	U	0	0
Bryan Marchment	(COL)	14 67	0	3	3 11	33	Jeff Paul		2	Ü	Ü	Ü	/
	(SJS)	81	2	12	14	108	Charlie Stephens		2	0	0	0	0
Dec Illanda	(NHL)		2			141	Steve Moore		4	U	U	U	U
Dan Hinote		60	6	4	10	49	1						
GOALIE	GP	MNS	GA	S0	GAA	W-L-T	I GOALIE	GP	MNS	GA	S0	GAA	W-L-T
Patrick Rov	63	3769	137	5	2.18	35-15-13	David Aebischer	22	1235	50	1	2.43	7-12-0

2003-04 COLORADO AVALANCHE

40-22-13-7, 100 points, 2nd Northwest Div.



PLAYER		GP	G	Α	PTS	PIM	PLAYER		GP	G	Α	PTS	PIM
Joe Sakic Alex Tanguay Milan Hejduk		81 69 82	33 25 35	54 54 40	87 79 75	42 42 20	(A	COL) ANA) NHL)	14 55 69	0 1 1	1 4 5	1 5 6	19 32 51
Peter Forsberg		39	18	37	55	30	Darby Hendrickson (C	COL)	20	1	3	4	6
Rob Blake	(0.01)	74	13	33	46	61		MIN)	14	1	0	1	6
Matthew Barnaby	(COL) (NYR)	13 69	4 12	5 20	9 32	37 120	Cody McCormick (N	NHL)	34 44	2	3	5 5	12 73
	(NHL)	82	16	25	32 41	157		COL)	11	0	0	0	73
Steve Konowalchuk	(COL)	76	19	20	39	70		CAR)	43	ő	5	5	80
	(WSH)	6	0	1	1	0	A)	NHL)	54	Ō	5	5	88
	(NHL)	82	19	21	40	70	Peter Worrell	,	49	3	1	4	179
Paul Kariya		51	11	25	36	22	Brad Larsen		26	2	2	4	. 11
John-Michael Liles Teemu Selanne		79 78	10 16	24 16	34 32	28 32	Jim Cummins Marek Syatos		55	2	2	3 2	147 0
Chris Gratton	(COL)	13	2	10	32	18	Brett Clark		12	1	1	2	6
Offito Gratton	(PHX)	68	11	18	29	93	Charlie Stephens		6	ó	2	2	4
	(NHL)	81	13	19	32	111	Bates Battaglia		4	ō	1	1	4
Adam Foote		73	8	22	30	87	Riku Hahl		28	0	1	1	12
Derek Morris		69	6	22	28	47	Tommy Salo (C	COL)	5	0	0	0	0
Martin Skoula Karlis Skrastins		58 82	2	14 8	16 13	30 26		EDM) NHL)	44 49	0	1	1	2 2
Andrei Nikolishin		49	5	7	12	24	David Aebischer	VIII)	62	0	1	1	4
Steve Moore		57	5	7	12	37	Dennis Bonvie		1	0	ó	0	0
Dan Hinote		59	4	7	11	57	Mikhail Kuleshov		3	ō	ō	Õ	0
Travis Brigley		36	3	4	7	10	Jordan Krestanovich		14	0	0	0	2 2
Ossi Vaananen	(COL)	12	0	0	0	2	Phil Sauve		17	0	0	0	62 62
	(PHX)	67 79	2	4	6	87 89	Chris McAllister		34	0	0	0	62
	(NHL)	79	2	4	О	69	ļ						
GOALIE	GP	MNS	GA	S0	GAA	W-L-T	GOALIE	GP	MNS	GA	S0	GAA	W-L-T
David Aebischer	62	3703	129	4	2.09	32-19-9	Tommy Salo (COL)	5	304	12	0	2.37	1-3-1
Phil Sauve	17	986	50	0	3.04	7-7-3	(EDM)	44	2487	107	3	2.58	17-18-6

2005-06 COLORADO AVALANCHE

43-30-9, 95 points, 2nd Northwest Div.



PLAYER Joe Sakic Alex Tanguay Andrew Brunette Milian Hejduk Rob Blake Marek Syatos John-Michael Liles Plemer Tungeon Ian Laperniere Brett McLaen Padrice Brisbebois Brett McLaen Here Konowachuk Karifs Konastin Dan Hinote	GP 82 71 82 74 81 61 82 82 82 80 80 80 81 21 82 73	32 29 24 24 14 32 14 16 21 9 10 9 16 6 3 5	A 55 49 39 34 37 18 35 30 24 31 28 27 18 9	PTS 87 78 63 58 51 50 49 46 45 40 38 36 34 15 14	PIM 60 46 48 24 94 60 444 32 116 51 55 40 14 65 48	PLAYER Brad Richardson Cody McCormick Bob Boughner Brad May Worlek Wolski Kurt Sauer Ossi Wannanen Jim Dowd David Aebischer Vitaly Kolesnik Peter Budaj Jose Theodore Paul Healey	(COL) (NHL) (COL) (NHL) (COL) (NHL)	GP 41 45 41 54 9 37 53 18 78 43 50 8 34 5 43 2	G 3 4 1 3 2 1 0 2 5 0 0 0 0 0	A 10 4 6 3 4 4 4 1 13 3 1 1 1 0	PTS 13 8 7 6 6 5 4 3 18 3 3 1 1 0 0 1 0	PIM 12 29 54 82 4 4 24 566 2 2 400 166 16 2 2 14
GOALIE GI	MNS	GA	S0	GAA	W-L-T	GOALIE	GP	MNS	GA	S0	GAA	W-L-T
Peter Budaj 34 David Aebischer (COL) 43 (NHL) 50	3 2477	86 123 149	2 3 3	2.86 2.98 3.09	14-10-6 25-14-2 29-17-2	Jose Theodore Vitaly Kolesnik	(COL) 5 (NHL) 43 8	296 2410 370	15 137 20	0 0 0	3.04 3.41 3.24	1-3-1 18-18-6 3-3-0

2006-07 COLORADO AVALANCHE

44-31-7, 95 points, 4th Northwest Div.



						2	_							
PLAYER		GP	G	Α	PTS	PIM	1	PLAYER		GP	G	Α	PTS	PIM
Joe Sakic		82	36	64	100	46		Ossi Vaananen		74	2	6	8	69
Andrew Brunette Paul Stastny		82 82	27 28	56 50	83 78	36 42		Pierre Turgeon Kurt Sauer		17 48	4	6	6	10 24
Milan Heiduk		80	35	35	70	44		Jordan Leopold		15	2	3	5	14
Wojtek Wolski		76	22	28	50	14		Jeff Finger		22	1	4	5	11
Tyler Arnason		82	16	33	49	26		Antti Laaksonen		41	3	1	4	16
John-Michael Liles		71	14 10	30	44 39	24		Brad May	(COL)	10	0	3	3	8
Brett Clark Brett McLean		82 78	15	29 20	39 35	50 36		Scott Parker	(NHL) (COL)	24 10	1	4	4	21 6
Marek Svatos		66	15	15	30	46		OCOLL I GINOI	(NHL)	21	i	- i	2	28
lan Laperriere		81	8	21	29	133		Kyle Cumiskey	()	9	1	1	2	2
Brad Richardson		73	14	8	22	28		Peter Budaj		57	0	2	2	0
Ken Klee Mark Rycroft		81 66	3 6	16 6	19 12	68 31		Cody McCormick Jose Theodore		6 33	0	1	1	6
Ben Guite		39	3	8	11	16		George Parros	(COL)	2	0	'n	'n	0
Patrice Brisebois		33	1	10	- 11	22		doorgo i diroo	(NHL)	34	ĭ	Ö	ĭ	102
Karlis Skrastins		68	0	11	11	30			, ,					
GOALIE	GP	MNS	GA	S0	GAA	W-L-T	ı	GOALIE	GP	MNS	GA	S0	GAA	W-L-T
Peter Budaj	57	3199	143	3	2.68	31-16-6		Jose Theodore	33	1748	95	0	3.26	13-15-1

2007-08 COLORADO AVALANCHE

44-31-7, 95 points, 2nd Northwest Div.



PLAYER Paul Stastny Andrew Brunette Milan Hejduk Wojtek Wolski Joe Sakic Marek Svatos Ryan Smyth John-Michael Liles Tyler Arnason Jaroslav Hlinka Ben Guite Brett Clark Scott Hannan Jeff Finger Ian Laperriere Jordan Leopold T.J. Hensick		GP 666 82 77 77 744 62 555 81 70 63 79 57 82 72 70 9 43 31	G 24 19 29 18 13 26 14 6 10 8 11 5 2 8 4 4 1 5 6	A 47 40 25 30 27 11 23 26 21 20 11 16 19 11 15 13 8 5	PTS 71 59 54 48 40 37 32 31 28 22 21 19 19 14 13 11	PIM 24 14 36 14 20 32 50 16 47 33 55 40 140 8 20 2	PLAYER Cody McLeod Ruslan Salei David Jones Kurt Sauer Brad Richardson Kyle Curniskey Cody McCormick Karlis Skrastins Wyatt Smith Jose Theodore Adam Foote Peter Budaj Scott Parker Johnny Boychuk Tyler Weiman	(COL) (NHL) (COL) (COL) (NHL)	GP 49 17 82 27 54 22 38 40 43 25 53 12 75 35 25 4 1	G 4 3 6 2 1 2 0 2 1 0 0 0 0 0 0 0 0 0 0	A 5 4 24 4 5 3 5 2 3 3 2 1 15 1 0 0 0	PTS 9 7 30 6 6 5 5 4 4 3 2 2 1 16 1 0 0 0	PIM 120 23 98 8 41 8 16 50 20 8 2 12 107 2 70 0
GOALIE Jose Theodore Peter Budaj	GP 53 35	MNS 3028 1912	GA 123 82	\$0 3 0	GAA 2.44 2.57	W-L-T 28-21-3 16-10-4	GOALIE Tyler Weiman	GP 1	MNS 16	GA 0	SO 0	GAA 0.00	W-L-T 0-0-0

2008-09 COLORADO AVALANCHE

 $32\text{-}45\text{-}5,\,69$ points, 5th Northwest Div.



02-40-0, 0	o poii	ito, oui	INOLLIN	VUOL L	nv.								
PLAYER		GP	G	Α	PTS	PIM	PLAYER		GP	G	Α	PTS	PIM
Milan Hejduk		82	27	32	59	16	Scott Hannan		81	1	9	10	26
Ryan Smyth		77	26	33	59	62	Adam Foote		42	1	6	7	30
Wojtek Wolski		78	14	28	42	28	T.J. Galiardi		11	3	1	4	6
John-Michael Liles		75	12	27	39	31	Daniel Tjarnqvist		37	2	2	4	8
Paul Stastny		45	11	25	36	22	Brian Willsie		42	1	3	4	14
Marek Svatos		69	14	20	34	34	Ray Macias		6	0	1	1	0
Tyler Arnason		71	5	17	22	14	Peter Budaj		56	0	1	1	0
T.J. Hensick		61	4	17	21	14	Kyle Cumiskey		6	0	0	0	0
Ruslan Salei		70	4	17	21	72	Philippe Dupuis		8	0	0	0	4
Jordan Leopold	(COL)	64	6	14	20	18	Chris Durno		2	0	0	0	0
Cody McLeod		79	15	5	20	162	Matt Hendricks		4	0	0	0	13
lan Laperriere		74	7	12	19	163	Per Ledin		3	0	0	0	2
Chris Stewart		53	11	8	19	54	Aaron MacKenzie		5	0	0	0	0
Darcy Tucker		63	8	8	16	67	Lawrence Nycholat	(COL)	5	0	0	0	0
David Jones		40	8	5	13	8		(NHL)	19	0	1	1	6
Brett Clark		76	2	10	12	32	Wes O'Neill		3	0	0	0	4
Ben Guite		50	5	.7	12	30	Derek Peltier		11	0	0	0	2
Cody McCormick		55	1	11	12	92	Michael Vernace		12	0	0	0	8
Joe Sakic		15	2	10	12	6	Andrew Raycroft		31	0	0	0	2
GOALIE	GP	MNS	GA	S0	GAA	W-L-T	GOALIE	GP	MNS	GA	S0	GAA	W-L-T
Peter Budaj	56	3232	154	2	2.86	20-29-5	Andrew Raycroft	31	1722	90	0	3.14	12-16-

2009-10 COLORADO AVALANCHE

43-30-9, 95 points, 2nd Northwest Div.



PLAYER		GP	G	Α	PTS	PIM	PLAYER		GP	G	Α	PTS	PIM
Paul Stastny		81	20	59	79	50	Marek Svatos		54	7	4	11	35
Chris Stewart		77	28	36	64	73	Adam Foote		67	0	9	9	64
Matt Duchene		81	24	31	55	16	Chris Durno		41	4	4	8	47
Wojtek Wolski	(COL)	62	17	30	47	21	Ruslan Salei		14	1	5	6	10
Milan Hejduk		56	23	21	44	10	Kevin Porter	(COL)	16	2	1	3	0
T.J. Galiardi		70	15	24	39	28		(NHL)	20	2	1	3	0
John-Michael Liles		59	6	25	31	30	Ryan Stoa		12	2	1	3	0
Kyle Quincey		79	6	23	29	76	TJ Hensick		7	1	2	3	0
Rýan O'Reilly		81	8	18	26	18	Craig Anderson		71	0	3	3	16
Darcy Tucker		71	10	14	24	47	Justin Mercier		9	1	1	2	0
Ryan Wilson		61	3	18	21	36	David Koci		43	1	0	1	84
Peter Mueller	(COL)	15	9	11	20	8	Tom Preissing		4	0	1	1	0
	(NHL)	69	13	24	37	16	Stephane Yelle	(COL)	11	0	1	1	4
Kyle Cumiskey		61	7	13	20	20		(NHL)	70	4	4	8	32
Brett Clark		64	.3	17	20	28	Philippe Dupuis		. 4	0	1	1	2
Brandon Yip		32	11	8	19	22	Peter Budaj		15	0	1	1	0
Cody Mcleod		74	.7	11	18	138	Wes O'Neill		2	0	0	0	2
David Jones		23	10	6	16	2	Darren Haydar		1	0	Ü	Ü	0
Matt Hendricks		56	9		16	74	Brian Willsie		4	U	U	U	U
Scott Hannan		81	2	14	16	40	Derek Peltier		3	0	0	0	0
GOALIE	GP	MNS	GA	S0	GAA	W-L-T	GOALIE	GP	MNS	GA	S0	GAA	W-L-T
Crain Andorson	71	4225	196	7	2.64	28-25-7	Dotor Rudai	15	728	22	- 1	2.64	5.5.2

2010-11 COLORADO AVALANCHE

30-44-8, 68 points, 4th Northwest Div.



PLAYER		GP	G	Α	PTS	PIM		PLAYER		GP	G	Α	PTS	PIM
Matt Duchene		80	27	40	67	33		Mark Olver		18	2	7	9	18
Paul Stastny		74	22	35	57	56		Cody McLeod		71	5	3	8	189
Milan Hejduk		71	22	34	56	18		Kyle Cumiskey		18	1	7	8	10
John-Michael Liles		76	6	40	46	35		Adam Foote		47	0	8	8	33
David Jones		77	27	18	45	28		Scott Hannan	(COL)	23	0	6	6	6
Chris Stewart	(COL)	36	13	17	30	38		Jonas Holos		39	0	6	6	10
Ryan O'Reilly		74	13	13	26	16		Ryan Stoa	(0.01)	25	2	2	4	20
Daniel Winnik	(001)	80	11	15	26	35		Jay McClement	(COL)	24	1	3	4	12
Kevin Shattenkirk	(COL)	46	44	19	26	20		D 241/ D O .171	(NHL)	80	1	13	20	30
Kevin Porter		74	14	11	25	27		David Van Der Gulik		6]	2	3	2
Brandon Yip	(001)	71	12	10 13	22 21	54 8		Cameron Gaunce David Koci		35	1	Ü	- !	16 80
Tomas Fleischmann	(COL)	22 45	12	19	31	18				30	1	0	- 1	17
Dhiliana Dunuia	(NHL)	45 74	6	11	17	40		David Liffiton		21	0	U	- 1	18
Philippe Dupuis Rvan Wilson		67	3	13	16	40 68		Kyle Quincey Peter Budaj		45	0	- 1		6
TJ Galiardi		35	7	8	15	12		Craig Anderson	(COL)	33	0	- 1	- 1	4
Greg Mauldin		29	<u>'</u>	5	10	8		Colby Cohen	(COL)	3	ő	,	,	4
Erik Johnson	(COL)	22	3	7	10	19		Shawn Belle	(COL)	4	0	n	0	2
LIIK JUIIIJUII	(NHL)	77	8	21	29	56		SHAWII DEIIC	(NHL)	9	0	0	0	2
Ryan O'Byrne	(COL)	64	0	10	10	71		Peter Forsberg	(IVIIL)	2	0	0	0	Δ
riyan o byinc	(NHL)	67	ñ	10	10	75		Ray Macias		2	ñ	ñ	ő	2
Matt Hunwick	(COL)	51	ñ	10	10	16		Brian Elliott	(COL)	12	Ö	ñ	Ö	0
Water and the control of the control	(NHL)	73	ĭ	12	13	25		Ditail Lillott	(NHL)	55	Õ	ő	Õ	Õ
	(*********)	, ,				20			(*********)	00			·	
GOALIE	GP	MNS	GA	S0	GAA	W-L-T	ı	GOALIE	GP	MNS	GA	S0	GAA	W-L-T
Peter Budai	45	2439	130	1	3.20	15-21-4		Brian Elliott (COL)	12	690	44	0	3.83	2-8-1
Craig Anderson (COI		1810	99	Ó	3.28	13-15-3		(NHI)	55	2983	166	3	3.34	15-27-9

2011-12 COLORADO AVALANCHE

41-35-6, 88 points, 3rd Northwest Div.

PI AVER

GOALIE

J.S. Giguere



FLATER		ur	u	A	FIO	FIIVI	"	LATER		ur	u	A	FIO	FIIVI	
Ryan O'Reilly Paul Stastny Gabriel Landeskog		81 79 82	18 21 22	37 32 30	55 53 52	12 34 51		Stefan Elliott Steve Downie	(COL) (NHL)	39 20 75	4 2 14	9 11 27	13 13 41	8 16 137	
David Jones		72	20	17	37	32		Cody McLeod	, ,	75	6	5	11	164	
Milan Heiduk		81	14	23	37	14	I 1	∕lark Olver		24	4	3	7	15	
Matt Duchene		58	14	14	28	8	l k	Cevin Porter		35	4	3	7	17	
Erik Johnson		73	4	22	26	26		Ryan O'Byrne		74	1	6	7	57	
	(COL)	54	5	18	23	60		Natt Hunwick		33	3	3	6	8	
Ryan Wilson		59	1	20	21	33		David Van Der Gulik		25	1	5	6	2	
Shane O'Brien		76	3	17	20	105		loakim Lindstrom		16	2	3	5	0	
Jan Hejda		81	5	14	19	24		Brad Malone		9	0	2	2	0	
Daniel Winnik	(COL)	63	5	13	18	42		Semyon Varlamov		53	0	1	1	2	
Jay McClement		80	10	7	17	31		yson Barrie		10	0	0	0	0	
Peter Mueller		32	7	9	16	8		van Brophey		3	0	0	0	0	
T.J. Galiardi	(COL)	55	8	6	14	47		Nike Connolly		2	0	0	0	2	
Chuck Kobasew		58	7	7	14	51		Brandon Yip	(COL)	10	0	0	0	8	
Jamie McGinn	(COL)	17	8	.5	13	11	J	I.S. Giguere		32	0	0	0	2	
	(NHL)	78	20	17	37	37									

GOALIE

Semyon Varlamov

GP MNS

3151 136

W-L-T

26-24-3

2.59

PI AVER

2012-13 COLORADO AVALANCHE

SO GAA

2.27

16-25-7 39 points 5th Northwest Div

1820

GP MNS



W-L-T

15-11-3

16-25-7, 39) poir	its, 5th	North	vest L)IV.			
PLAYER		GP	G	Α	PTS	PIM	PLAYER GP G A	PTS PIM
P.A. Parenteau		48	18	25	43	38	Greg Zanon 44 0 6	6 28
Matt Duchene		47	17	26	43	12	Patrick Bordeleau 46 2 3	5 70
Paul Stastny		40	9	15	24	14	Stefan Elliott 18 1 3	4 2
Jamie McGinn		47	11	11	22	26	Erik Johnson 31 0 4	4 18
John Mitchell		47	10	10	20	18	Shane O'Brien 28 0 4	4 60
Ryan O'Reilly		29	6	14	20	4	Ryan O'Byrne (COL) 34 1 3	4 54
Gabriel Landeskog		36	9	8	17	22	Ryan Wilson 12 0 3	3 8
Tyson Barrie		32	2	11	13	10	Brad Malone 13 1 1	2 16
Cody McLeod		48	8	4	12	83	David Van Der Gulik 9 0 2	2 6
Milan Hejduk		29	4	/	11	0	Steve Downie 2 0 1	1 6
Jan Hejda		46	1	9	10	28	Semyon Varlamov 35 0 1	1 0
David Jones Chuck Kobasew		33 37	3	6	9	6 21	Tomas Vincour (COL) 2 0 1 (NHI) 17 2 2	1 2
Aaron Palushaj		25	5	4	9	8	(NHL) 17 2 2 Sami Aittokallio 1 0 0	4 4
Matt Hunwick		43	2	6	6	16	Jean-Sebastien Giguere 18 0 0	0 0
Mark Olver		32	4	2	6	6	Michael Squarbossa 6 0 0	0 4
Ividik Oivei		32	4	2	Ü	0	Wildrader Sydroussa 6 0 0	0 4
GOALIE	GP	MNS	GA	S0	GAA	W-L-T	GOALIE GP MNS GA SO	GAA W-L-T
J.S. Giguere	18	908	43	0	2.84	5-4-4	Sami Aittokallio 1 49 2 0	2.45 0-0-0

2013-14 COLORADO AVALANCHE

52-22-8, 112 points, 1st Central Division



PLAYER Matt Ubchene Gabriel Landeskog Ryan O'Peilly Nathan MacKinnon Paul Stastny Erik, Johnson Jamie McGinn Tyson Barrie PA Parenteau John Mitchell Andre Benott Nick Holden Maxime Talbot Jan Hejda Cody McLeod Patrick Bordeleau	(COL) (NHL)	GP 71 81 80 82 71 80 79 64 55 75 79 54 70 81 78 82	G 23 26 28 24 25 9 19 13 14 11 7 10 7 8 6	A 47 39 36 39 35 30 19 25 19 21 21 15 18 19 11 8 5	70 65 64 63 60 39 38 33 32 28 25 27 17 13	PIM 19 71 2 26 22 26 30 30 30 30 20 20 43 45 40 122 115	PLAYER Alex Tanguay Cory Sarich Nate Guenin Marc-Andre Cliche Steve Downie Pyan Wilson Brad Malone Sermyon Varlamov Stefan Eiliott Paul Carey Mart Hunwick Karf Stollery David Van Der Gulik Sami Alttokallio Reto Berra J.S. Giguere	(COL) (COL) (NHL)	GP 16 54 68 76 11 28 32 63 1 12 1 2 2 1 2 2 1 22 2 2 2 2 2 2 2 2	G 4 1 1 1 1 0 3 0 0 0 0 0 0 0 0 0 0 0 0 0 0	A 7 9 8 6 6 6 2 3 0 0 0 0 0 0 0 0 0 0 0 0 0 0 0 0 0 0	PTS 11 10 9 7 7 6 5 3 1 0 0 0 0 0 0 0	PIM 4 38 46 17 36 12 23 2 0 0 0 0 0 2 4
GOALIE Semyon Varlamov J.S. Giguere	GP 63 22	MNS 3640 1212	GA 146 53	\$0 2 2	GAA 2.41 2.62	W-L-T 41-14-6 11-6-1	GOALIE Sami Aittokallio Reto Berra (CO (NHI		MNS 40 72 1720	GA 3 7 88	0 0 0 0	GAA 4.50 5.83 3.07	W-L-T 0-1-0 0-1-1 9-18-3

2014-15 COLORADO AVALANCHE

39-31-12, 90 points, 7th Central Division



						_	_							
PLAYER		GP	G	Α	PTS	PIM	1	PLAYER		GP	G	Α	PTS	PIM
Jarome Iginla		82	29	30	59	42		Joey Hishon		13	1	1	2	0
Gabriel Landeskog		82	23	36	59	79		Borna Rendulic		11	1	1	2	6
Alex Tanguay		80	22	33	55	40		Freddie Hamilton	(COL)	17	1	0	1	0
Matt Duchene		82	21	34	55	16		D. 10	(NHL)	18	1	0	1	0
Ryan O'Reilly		82 80	17 12	38 41	55 53	12 26		Paul Carey Tomas Vincour	(COL)	10	0	- 1	- 1	U
Tyson Barrie Nathan MacKinnon		64	14	24	38	26 34		Michael Sgarbossa	(COL)	2	0	1	- 1	10
John Mitchell		68	11	15	26	32		Andrew Agozzino	(COL)	1	0	1	1	0
Erik Johnson		47	12	11	23	33		Semvon Varlamov		57	n	'n	'n	4
Zach Redmond		59	5	15	20	24		Jordan Caron	(COL)	19	ŏ	ŏ	ő	2
Max Talbot	(COL)	63	5	10	15	27			(NHL)	30	0	0	0	18
Nate Guenin		76	2	13	15	32		Stefan Elliott		5	0	0	0	2
Nick Holden		78		9	14	28		Karl Stollery	(COL)	5	0	0	0	2
Brad Stuart		65	3	10	13	16		Ben Street		3	0	0	0	0
Jan Hejda Daniel Briere		81 57	8	12 4	13 12	42 18		Ryan Wilson Patrick Bordeleau		3	0	0	U	U
Cody McLeod		82	7	5	12	191		Duncan Siemens		1	0	0	0	0
Dennis Everbera		55	3	9	12	10		Colin Smith		1	n	0	n	0
Marc-Andre Cliche		74	2	5	7	17		Beto Berra		19	Õ	ŏ	Õ	Ő
Jamie McGinn		19	4	2	6	6		Calvin Pickard		16	Ō	Ō	Ö	Ō
GOALIE	GP	MNS	GA	S0	GAA	W-L-T	ī	GOALIE	GP	MNS	GA	SO.	GAA	W-L-T
Semvon Varlamov	57	3307	141	5	2.56	28-20-8		Reto Berra	19	748	33	1	2.65	5-4-1
Calvin Pickard	16	895	35	0	2.35	6-7-3		neto berra	19	740	33		2.00	3-4-1

2015-16 COLORADO AVALANCHE

39-39-4, 82 points, 6th Central Division



PLAYER Matt Durhene Gabriel Landeskog Alsthan MacKinnon Carl Soderberg Tyson Barrie Jane Barrie Jane Barrie Jane Barrie Jane Comeau Francois Beauchemin Mikhal Grigorenko Erik Johnson Nick Holden Alex Tanguay John Mitchell Jack Skille Cody McLeod Mikkel Boedker Andreas Martinsen Shawn Matthias Zach Redmond	(COL) (COL) (NHL) (COL) (NHL)	GP 76 75 72 82 82 81 82 74 82 74 82 52 71 74 82 80 55 20 71 37	G 30 20 21 12 13 222 12 8 6 11 6 4 10 8 8 4 17 4 6 12 2 2	A 29 33 31 39 36 25 24 26 16 18 11 6 5 8 34 7 5 16 4	PTS 59 53 522 51 49 47 36 34 27 22 22 11 14 13 12 51 11 28 6	PIM 24 69 20 32 31 41 58 8 50 24 4 24 4 24 4 7 8 2 0 10	PLAYER Chris Wagner Chris Bigras Andrew Agozzino Andrew Bodnarchuk Nikita Zadorov Reto Berra Brandon Gormley Cahin Pickard Dennis Everberg Eric Gelinas Nate Guenin Mikko Rantanen Borna Rendulic Ben Street Brard Stuart Semyon Variamov Roman Will	(COL) (NHL) (COL) (NHL)	GP 26 43 31 9 21 37 22 14 26 20 15 6 40 29 9 3 7 6 57 1	G 4 4 1 1 0 0 0 0 0 0 0 0 0 0 0 0 0 0 0 0	A 0 2 2 2 2 4 2 1 1 1 0 0 5 5 0 0 0 0 0 0 0 0 0 0 0 0 0	PTS 4 6 3 2 2 4 4 2 2 1 1 1 1 0 0 0 6 6 0 0 0 0 0 0 0 0 0 0 0	PIM 9 28 16 0 0 6 14 12 2 8 8 0 0 0 16 2 2 0 0 4 4 0 6 6 0
GOALIE Semyon Varlamov Calvin Pickard	GP 57 20	MNS 3159 985	GA 148 42	\$0 2 1	GAA 2.81 2.56	W-L-T 27-25-3 7-6-1	GOALIE Reto Berra Roman Will	GP 14 1	MNS 721 18	GA 29	\$0 2 0	GAA 2.41 3.33	W-L-T 5-8-0 0-0-0

2016-17 COLORADO AVALANCHE

22-56-4, 48 points, 7th Central Division



PLAYER		GP	G	Α	PTS	PIM	Ι	PLAYER		GP	G	Α	PTS	PIM
Nathan MacKinnon		82	16	37	53	16		Joe Colborne		62	4	4	8	34
Matt Duchene		77	18	23	41	12		Andreas Martinsen	(COL)	55	3	4	7	32
Tyson Barrie		74	7	31	38	18		John Mitchell		65	3	4	7	45
Mikko Rantanen		75	20	18	38	22		J.T. Compher		21	3	2	5	4
Gabriel Landeskog		72	18	15	33	62		Cody Goloubef		33	0	5	5	25
Mikhail Grigorenko		75	10	13	23	18		Calvin Pickard		50	0	2	2	2
Blake Comeau		77	8	12	20	58		Eric Gelinas		27	0	1	1	12
Francois Beauchem	in	81	5	13	18	32		A.J. Greer		5	0	1	1	4
Rene Bourque		65	12	6	18	56		Rocco Grimaldi		4	0	1	- 1	2
Jarome Iginla	(COL)	61	8	10	18	54		Samuel Henley		1	1	0	1	2
Erik Johnson		46	2	15	17	9		Tyson Jost		6	1	0	- 1	0
Sven Andrighetto	(COL)	19	5	11	16	8		Cody McLeod	(COL)	28	1	0	1	52
	(NHL)	46	7	17	24	12		Semyon Varlamov		24	0	1	- 1	0
Carl Soderberg		80	6	8	14	22		Gabriel Bourque		6	0	0	0	0
Fedor Tyutin		69	1	12	13	38		Anton Lindholm		12	0	0	0	2
Patrick Wiercioch		57	4	8	12	23		Spencer Martin		3	0	0	0	0
Matt Nieto	(COL)	43	7	4	11	4		Duncan Siemens		3	0	0	0	2
	(NHL)	59	7	6	13	8		Ben Smith	(COL)	4	0	0	0	0
Nikita Zadorov		56	0	10	10	73		Jeremy Smith		10	0	0	0	0
Mark Barberio	(COL)	34	2	7	9	4								
	(NHL)	60	2	11	13	14								
GOALIE	GP	MNS	GA	S0	GAA	W-L-T		GOALIE	GP	MNS	GA	S0	GAA	W-L-T
Calvin Pickard	50	2820	140	2	2.98	15-31-2		Jeremy Smith	10	543	32	0	3.54	1-6-1
Semyon Varlamov	24	1348	76	1	3.38	6-17-0		Spencer Martin	3	179	13	0	4.36	0-2-1

2017-18 COLORADO AVALANCHE

43-30-9, 95 points, 4th Central Division



PLAYER		GP	G	Α	PTS	PIM		PLAYER		GP	G	Α	PTS	PIM
Nathan MacKinnon		74	39	58	97	55		Mark Barberio		46	3	10	13	31
Mikko Rantanen		81	29	55	84	34		Gabriel Bourque		58	5	6	11	12
Gabriel Landeskog		78	25	37	62	37		Matt Duchene	(COL)	14	4	6	10	4
Tyson Barrie		68	14	43	57	22		David Warsofsky		16	0	5	5	0
Alexander Kerfoot		79	19	24	43	28		Anton Lindholm		48	0	4	4	14
Carl Soderberg		77	16	21	37	26		A.J. Greer		17	0	3	3	29
Blake Comeau		79	13	21	34	50		Rocco Grimaldi		6	1	2	3	0
Matt Nieto		74	15	11	26	14		Andrei Mironov		10	1	2	3	12
Erik Johnson		62	9	16	25	58		Duncan Siemens		16	1	1	2	23
J.T. Compher		69	13	10	23	20		Dominic Toninato		37	0	2	2	12
Sven Andrighetto		50	8	14	22	10		Jonathan Bernier		37	0	1	1	0
Tyson Jost	(0.01)	65	12	10	22	26		Chris Bigras	(0.01)	15	0	1	1	2
Samuel Girard	(COL)	68	3	17	20	6		Mark Alt	(COL)	15	0	Ü	Ü	0
Nikita Zadorov	(NHL)	73 77	4	19	23 20	8		Andrew Henry	(NHL)	15	Ü	0	0	2
			/	13		103		Andrew Hammond		1	0	0	Ü	0
Colin Wilson		56	6	12 7	18	6		Vladislav Kamenev		51	Ü	0	0	2
Nail Yakupov		58 68	9	12	16 15	26 41		Semyon Varlamov		51	U	U	U	2
Patrik Nemeth		00	3	12	15	41								
GOALIE	GP	MNS	GA	S0	GAA	W-L-T	1	GOALIE	GP	MNS	GA	S0	GAA	W-L-T
Semyon Varlamov	51	2861	128	2	2.68	24-16-6		Andrew Hammond	1	58	2	0	2.07	0-1-0

2018-19 COLORADO AVALANCHE

38-30-14, 90 points, 5th Central Division



30-30-14, 30	poli	ito, otri	OGITU	II DIVI	31011									
PLAYER		GP	G	Α	PTS	PIM	1	PLAYER		GP	G	Α	PTS	PIM
Nathan MacKinnon		82	41	58	99	34		Gabriel Bourque		55	2	6	8	10
Mikko Rantanen		74	31	56	87	54		Sheldon Dries		40	3	3	6	26
Gabriel Landeskog		73	34	41	75	51		Ryan Graves		26	3	2	5	2
Tyson Barrie		78	14	45	59	36		Vladislav Kamenev		23	2	3	5	10
Carl Soderberg		82	23	26	49	26		Derick Brassard	(COL)	20	4	0	4	8
Alexander Kerfoot		78	15	27	42	38			(NHL)	70	14	9	23	39
J.T. Compher		66	16	16	32	31		Andrew Agozzino		11	1	1	2	0
Samuel Girard		82	4	23	27	6		A.J. Greer		15	1	1	2	14
Colin Wilson		65	12	15	27	8		Mark Barberio		12	1	0	1	4
Matt Calvert		82	11	15	26	58		Dominic Toninato		2	1	0	1	0
Tyson Jost		70	11	15	26	14		Mark Alt	(0.01)	2	0	0	0	0
Erik Johnson		80	/	18	25	38		Marko Dano	(COL)	8	0	0	0	/
Matt Nieto		64	4	19 10	23 17	. 8		Pavel Francouz		37	Ü	Ü	Ü	0
Sven Andrighetto		64	/			14		Philipp Grubauer		3/	0	0	0	0
lan Cole		71 70	2	13 7	15 14	115 75		Anton Lindholm		2	0	0	U	0
Nikita Zadorov Patrik Nemeth		74	1	9	10	53		Logan O'Connor Semvon Varlamov		49	0	0	0	2
Patrik Nemetri		74	1	9	10	53		Serriyon variamov		49	U	U	U	2
GOALIE	GP	MNS	GA	S0	GAA	W-L-T	ī	GOALIE	GP	MNS	GA	S0	GAA	W-L-T
Philipp Grubauer	37	2021	89	3	2.64	18-9-5		Pavel Francouz	2	61	2	0	1.97	0-2-0
Semyon Varlamov	49	2839	136	2	2.87	20-19-9	-							

1979-1980 **QUEBEC NORDIQUES**

25-44-11, 61 points, 5th Adams Div.

20.	-44-11,	o i poii	its, ou	Aua	IIIS DIV.
GM	DATE	OPP.	SCORE	W/L	REC.
	Oot 10	Atl.		L	0-1-0
1 2 3	Oct. 13	at Mtl.	3-5 1-3 5-2	1	0.2.0
3	Oct. 18	at Colo.	5-2	W	1-2-0
4 5	Oct. 19	at Edm. at Chi.	3-6 3-0	L	1-3-0
5	Oct. 21 Oct. 24	at Chi.	3-0	W	2-3-0
6 7	Oct. 27	Hart. Buff.	0-3	1	1-2-0 1-3-0 2-3-0 2-3-1 2-4-1
8		Mtl.	5-4	W	3-4-1
9	Oct. 31 Nov. 2	Winn.	2-5	Ĺ	3-5-1
10	Nov. 2	at Atl.	4-4	T.	3-5-2
11 12 13	Nov. 4	Det. Phila.	5-1	W	4-5-2
13	Nov. 10	at NYR	3-4 4-5	ŀ	4-0-2
14	Nov. 4 Nov. 7 Nov. 10 Nov. 11 Nov. 14 Nov. 16 Nov. 18	St. L	2-2 0-3 5-4 2-5 4-4 5-1 3-4 4-5 4-1 2-7 3-2 4-2	W	5-7-2
15	Nov. 14	at Minn.	2-7	L	5-8-2
15 16 17	Nov. 16	at Winn.	3-2	W	6-8-2
18	Nov. 18	Tor. Bos.	4-2	W	7-8-2
19	Nov. 22	at Bos.	4-7	ī	7-10-2
20	Nov. 24	at Hart.	4-4	Ť	7-10-3
21 22 23	Nov. 25	Wash.	2-2	Ţ	7-10-4
22	Nov. 27	at St. L at Pitt.	2-4	Ļ	7-11-4
24	Nov. 20	at Wash	2-7	ŀ	7-12-4
25	Nov. 20 Nov. 22 Nov. 24 Nov. 25 Nov. 27 Nov. 28 Dec. 1 Dec. 2 Dec. 4	Van.	3-1	W	8-13-4
26	Dec. 4	Colo.	1-3	L	8-14-4
27		St. L	3-5 4-7 4-4 2-2 2-4 2-7 3-1 1-3 5-2 3-2 5-0	W	9-14-4
28 29	Dec. 9	LA Winn.	3-2 5-0	W	11-14-4
30	Dec. 13	at Phila	4-6	ï	11-15-4
31	Dec. 15	at Phila at Det.	4-4	Ť	11-15-5
32	Dec. 16	Pitt. Colo.	4-1	W	12-15-5
33	Dec. 19	Colo. at Buff.	6-3	W	13-15-5
30 31 32 33 34 35	Dec. 23	at LA	0-3	ľ	14-15-5
36	Dec. 29	at Van	2-6	Ĺ	14-17-5
36 37 38 39	Dec. 9 Dec. 12 Dec. 13 Dec. 15 Dec. 16 Dec. 23 Dec. 27 Dec. 29 Dec. 30 Jan. 2	at Edm. NYR	2-1	W	15-17-5
38	Jan. 2	NYK at Tor	3-3	I VA/	15-17-6
40		at Tor. Edm.	4-6 4-4 4-1 6-3 3-1 0-3 2-6 2-1 3-3 7-3 3-2 2-8 1-3 3-2 6-4	WLWTLWLTWLLWLWWLLTTLLLLWLWWWLTWWWLLWTWWLLLLWWTLLLLWTLLLLLL	2-4-4 3-5-2 4-6-2 4-6-2 5-7-2 6-8-2 7-9-2 7-10-4 7-10-4 7-10-4
41		at Atl. at St. L	3-4	L	17-18-6
42 43 44	Jan. 12 Jan. 16 Jan. 19 Jan. 20 Jan. 23 Jan. 26 Jan. 27	at St. L	2-8	Ļ	17-19-6
43	Jan 10	Bos. at NYI Wash.	1-3	ŀ	17-20-0
45 46	Jan. 20	Wash.	3-2	W	18-21-6
46	Jan. 23	Minn.	6-4	W	19-21-6
47	Jan. 26	at Wash	. 1-1	Ţ	19-21-7
48 49	Jan. 27 Jan. 30 Feb. 2	Det. Atl.	1-1 6-7 1-4 2-7 5-4 3-3 0-5 1-3	Ļ	19-22-7
50	Feb. 2	at Bos	2-7	ī	19-24-7
51 52	Feb. 3 Feb. 6 Feb. 9	NYR Chi.	5-4	W	20-24-7
52	Feb. 6	Chi.	3-3	Ţ	20-24-8
53 54	Feb. 9	at NYI at NYR	0-5	Ļ	20-25-8
55	Feb. 14	at Mtl	1-5	ŀ	20-20-8
56	Feb. 17	at Winn.	5-6	Ĺ	20-28-8
57	Feb. 18	at Minn.	5-6 2-6	L	20-29-8
58 59	Feb. 10 Feb. 14 Feb. 17 Feb. 18 Feb. 19 Feb. 23	Buff.	1-3 1-2	Ļ	20-30-8
60	Feb. 24	at Pitt. Pitt.	2-0	L W	21-21-8
61	Feb. 26	Hart.	2-0 9-5 3-5	W	22-31-8
61 62	Feb. 26 Feb. 27	Hart. NYI	3-5	Ĺ	22-32-8
63	Mar. 2 Mar. 5	LA Minn.	3-4 3-3 2-3	Ē	22-33-8
64 65		Minn. at Tor.	3-3	1	22-33-9
66	Mar. 8 Mar. 9	Tor.	5-4	W	22-34-9
66 67	Mar. 12	Edm.	3-6	Ľ	23-35-9
68 69	Mar. 16	Van.	2-3	L	23-36-9
69	Mar. 9 Mar. 12 Mar. 16 Mar. 19 Mar. 20 Mar. 22 Mar. 23 Mar 26	at Chi	5-4 3-6 2-3 2-5 6-2	L	23-37-9
7U 71	Mar 22	at Colo. at LA		۱	24-37-9
72	Mar. 23	at Van.	6-2	W	25-38-9
70 71 72 73 74	Mar. 26 Mar. 27	Chi.	6-2 2-7 2-5	L	20-24-7 20-24-8 20-25-8 20-26-8 20-27-8 20-29-8 20-30-8 20-31-8 20-31-8 22-31-8 22-33-8 22-33-9 23-35-9 23-35-9 24-37-9 24-38-9 25-38-9 25-38-9 25-39-9
74	Mar. 27	at Phila.	2-5	L	25-40-9
75 76 77	Mar 30	at Det. NYI	7-9 6-9	L	25-41-9
77	Apr. 1	Phila.	3-3	Ť	25-42-10
78	Mar. 29 Mar. 30 Apr. 1 Apr. 3 Apr. 4 Apr. 6	at Buff.	7-9 6-9 3-3 3-8 2-9	W L L T L W L L L L T L L T L L T T T L L T T T L L T T T T T T T T T T T T T L L T	25-40-9 25-41-9 25-42-9 25-42-10 25-43-10 25-44-11
79 80	Apr. 4	at Hart. Mtl	2-9 4-4	Ļ	25-44-10
ΟU	Apr. 6	IVIU	4-4	1	Z3-44-11

1980-1981 **QUEBEC NORDIQUES**

1981-1982 **QUEBEC NORDIQUES**

33-31-16, 82 points, 4th Adams Div. GM DATE OPP. SCORE W/L REC. Oct. 6 Hart. 6-5 W 1-0-0 2-0-0 2-1-0 2-2-0 2-3-0 Oct. 8 at Bos. W Oct. 10 at Pitt. Oct 12 Minn 2-4 2-4 Oct. 14 at Buff. Tor. W Oct. 17 W Oct 19 Van 6-3 4-3-0 Oct. 21 at Wash. 6-3 w Oct. 22 Oct. 24 at Phila. Det. 2-3 8-3 5-4-0 W 10 6-4-0 Oct. 27 at LA Oct. 28 Oct. 31 at Colo. 3-1 at Edm. 4-1 w 7-5-0 7-6-0 5-4 1/1 Nov. 2 Mtl. W 8-6-0 St. I Nov. 4 6-2 W 9-6-0 Nov. 7 Bos. 1-10 L Nov. 9 Det. 10-7-0 18 Nov. 11 at Van. 10-8-0 10 Nov. 12 at Cgy. at Minn. 10-9-0 10-9-1 Nov. 14 20 21 22 Nov. 17 Nov. 19 Nov. 21 at Mtl 11-9-2 Hart. 12-9-2 24 25 Nov. 22 Nov. 24 at Bos. 6-1 W 13-9-2 Pitt 13-10-2 26 Nov. 25 at Hart. 13-10-3 27 28 Nov. 28 Nov. 29 W NYR 7.4 14-10-3 at NYR 14-10-4 W 29 Dec. 2 Edm. 9-8 15-10-4 30 Dec. 5 Bos. 3-5 4-7 15-11-4 Dec. 8 Cgy St. L Dec. 12 32 4-6 15-13-4 at Buff. 4-4 15-13-5 Dec. 13 34 at NYI 7-10 W Dec. 17 at Det. 3-2 16-14-5 36 Dec. 19 Buff. Dec. 22 Mtl W 18-14-5 at Mtl 3-6 18-15-5 38 Dec. 27 Dec. 29 Jan. 2 Chi. Buff. 19-15-5 39 W W 40 6-3 20-15-5 41 W 21-15-5 Jan. 5 Wash. 42 43 Bos. Hart. 6-1 W 22-15-5 23-15-5 Jan. 9 Jan. 11 44 Jan. 13 at St. L 4-2 W 24-15-5 Jan. 16 Jan. 17 L 24-16-5 25-16-5 45 at Minn. 1-4 at Winn. 7-5 47 Jan. 19 Phila. 25-16-6 at Hart. 2-4 25-17-6 48 Jan. 20 49 Jan. 22 Jan. 23 at Buff. 3-5 25-18-6 Buff. 50 25-19-6 25-20-6 Mtl. Jan. 26 T T Jan. 30 at Tor 25-20-7 4-4 25-20-8 53 Jan. 31 at Hart. 26-20-8 27-20-8 Feb. 2 Colo. 8-7 W Feb. 6 Phila 4-3 56 Feb. 7 at Wash. 5-5 27-20-9 27-20-10 57 58 Feb. 11 at LA at Colo. 4-4 Feb. 12 2-9 59 Feb. 14 at NYR 2-5 27-22-10 Feb. 16 Feb. 19 W 28-22-10 28-22-11 60 Winn 61 at Winn. 4-4 Feb. 21 at Chi. 3-5 L W T T 28-23-11 63 Feb. 23 Mtl. 4-3 29-23-11 Feb. 25 Feb. 27 at Mtl. 65 at NYI 5-5 29-23-13 29-23-14 66 Mar. 1 IΑ 67 Mar. 3 Edm. Pitt. W 20 23 14 30-24-14 68 Mar. 6 4-6 30-25-14 31-25-14 69 Mar. 9 Cgy. Chi. L W Mar. 13 Mar. 16 9-3 Hart. 31-26-14 72 73 Mar. 17 at Tor. L Mar 20 31-27-15 Van Mar. 22 at Bos. 75 76 Mar. 24 Mar. 27 at Hart. at Mtl. 3-3 2-4 31-28-16 31-29-16 Mar. 30 Buff. 4-6 31-30-16 at Bos. 78 Apr. 1 Apr. 3 8-5 4-5 W 32-30-16 Bos.

at Buff. 7-4

w

33-31-16

80 Apr. 4

1982-1983 QUEBEC NORDIQUES

34-34-12, 80 points, 4th Adams Div.

34-34-12, 80 points, 4th Adams Div.						
GM	DATE	OPP.	SCORE	W/L	REC.	
1	Oct. 6	at Buff.	6-4	W	1-0-0	
1	Oct. 6 Oct. 7	at Phila.	5-9	L	1-1-0	
3	Oct. 9	Buff.	6-4 3-4	W	2-1-0	
5	Oct. 11	Mtl. LA	3-4 4-4	L	2-2-0 2-2-1	
6	Oct. 16	Phila.	3-4		2-3-1	
7	Oct. 20	at Det.	5-3	L W	2-3-1 3-3-1 4-3-1	
8	Oct. 11 Oct. 14 Oct. 16 Oct. 20 Oct. 21	Pitt. at Mtl.	8-4 5-9	W	4-3-1 4-4-1	
10	Oct. 23 Oct. 26 Oct. 30 Nov. 2	Tor.	9.4	Ľ W	E 4 4	
11	Oct. 30	NYR	5-4 2-5	W	6-4-1 6-5-1 7-5-1	
12 13	Nov. 2	Van.	2-5 4-1	L W	6-5-1	
13	Nov. 6 Nov. 8	Minn. Edm.	5-5	T	7-5-1 7-5-2	
15	Nov. 10	at Hart.	5-7 3-2 7-2	Ĺ W	7-6-2	
16	Nov. 11	at Bos.	3-2	W	7-6-2 8-6-2	
17 18	Nov. 13	NJ Bos.	7-2 4-7	W	9-6-2 9-7-2	
19	Nov. 18	at Mtl.	4-7	ř.	9-8-2	
20	Nov. 21	at Edm	4-7 9-7	W	10.8.2	
21 22	Nov. 10 Nov. 11 Nov. 13 Nov. 16 Nov. 18 Nov. 21 Nov. 23 Nov. 25 Nov. 27	at Van. at Cgy.	2-5 3-2 1-3	W L W L W L	10-9-2 11-9-2 11-10-2	
23	Nov. 25 Nov. 27	at Ugy. Chi.	1-3	W	11-9-2	
24 25	Nov. 30	Winn.	8-6	W T W	12-10-2	
25	Dec. 2	at Bos.	3-3 3-2	T	12-10-3	
26 27	Nov. 30 Dec. 2 Dec. 4 Dec. 7 Dec. 9	Buff. Bos.	3-2 10-5	W	14-10-3	
28	Dec. 9	at Phila	1-4	W L W	14-11-3	
29	Dec. 11	at Pitt. at Chi.	1-4 7-4	W	15-11-3	
30 31	Dec. 9 Dec. 11 Dec. 12 Dec. 14 Dec. 18 Dec. 19 Dec. 21 Dec. 23	at Chi. Tor.	3-7 4-4	L T L	12-10-2 12-10-3 13-10-3 14-10-3 14-11-3 15-11-3 15-12-3 15-12-4 15-13-4	
32	Dec. 18	Buff.	4 E	i .	15-12-4	
33	Dec. 19	at Buff. NYI	1-3	Ĺ	15-14-4	
33 34 35	Dec. 21	NYI Mtl.	1-3 3-3 6-3	T	15-14-4 15-14-5 16-14-5	
36	Dec. 26	at Mtl.		L T W T	16-14-6	
37 38	Dec. 26 Dec. 28 Jan. 2	Hart.	4-1	W	17-14-6 17-15-6	
38 39	Jan. 2	Wash.	4-1 4-7 3-1 1-5	L W	17-15-6	
40	Jan. 4 Jan. 7	Mtl. at NYR	3-1 1-5	VV I	18-15-6 18-16-6	
41	Jan. 8	at NYI	1-6	Ĺ	18-17-6	
42 43	Jan. 10 Jan. 12 Jan. 13 Jan. 15 Jan. 18 Jan. 21 Jan. 22 Jan. 25 Jan. 27	at NJ at Buff.	2-6	Ļ	18-18-6 18-19-6 18-20-6	
43	Jan. 13	at Bos.	1-2 0-2 7-2	L	18-20-6	
45	Jan. 15	Cgy. St. L	7-2	W	19-20-6 20-20-6 21-20-6 22-20-6 23-20-6 23-21-6	
46	Jan. 18	St. L		W	20-20-6	
47 48	Jan. 21	at Wash at Pitt.	. 5-4 7-3	W	21-20-6	
49	Jan. 25	Winn.	5-4 7-3 6-3	W	23-20-6	
50	Jan. 27	at Hart.	2-5	1	23-21-6	
51 52	Jan. 29 Feb. 1 Feb. 3 Feb. 5	NJ Hart.	6-4 12-3	W	24-21-6	
53	Feb. 3	at Bos.	3-5	Ľ	25-22-6	
54	Feb. 5	Buff.	0-0	Ţ	25-22-7	
55 56		Wash.	4-4	† T	25-22-8	
57	Feb. 11	at Cgy at Edm. at Chi.	4-4 3-3 3-7 5-4	L	25-23-9	
58	Feb. 10 Feb. 11 Feb. 13 Feb. 15	at Chi.	5-4	W	24-21-6 25-21-6 25-22-6 25-22-7 25-22-8 25-22-9 25-23-9 26-23-9 27-23-9	
59 60	Feb. 15	NYI at Minn.	4-1	W	27-23-9	
61	Feb. 17 Feb. 19 Feb. 22	at St. L	3-6 4-4	L T	27-24-9 27-24-10 27-25-10 27-26-10	
62	Feb. 22	at St. L at Mtl.	1-6	L	27-25-10	
63 64	Feb. 24 Feb. 26	Mtl. NYR	3-6 6-3	L W	27-26-10	
65	Mar. 1	Det.	5-5	Ť	28-26-10 28-26-11 28-27-11 29-27-11 30-27-11	
66	Mar. 1 Mar. 3 Mar. 5	at Det.	5-5 3-5 10-3 7-3		28-27-11	
67 68	Mar. 5 Mar. 6	Hart. at Hart.	10-3	W	29-27-11	
69	Mor 0	Ros	5-11	ĭ	30-28-11	
70	Mar. 12	Minn. at St. L	5-11 6-3	W	30-28-11 31-28-11 31-29-11	
71 72 73	Mar. 15	at St. L at LA	3-5 3-4	L	31-29-11	
73	Mar. 18	at LA at Van.	3.7	Ĺ	31-30-11	
74	Mar. 20	at Winn.	2-3	Ĺ	31-32-11	
75	Mar. 24	LA at Tor.	2-3 7-3 1-2	W	32-32-11	
76 77	Mar. 27	at 1or. at Buff.	6-6	L W L L L L W L T	31-30-11 31-31-11 31-32-11 32-32-11 32-33-11 32-33-12	
78	Mar. 12 Mar. 15 Mar. 17 Mar. 18 Mar. 20 Mar. 24 Mar. 26 Mar. 27 Mar. 29 Apr. 2 Apr. 3	Bos.	3-4	L W	32-34-12 33-34-12 34-34-12	
79 80	Apr. 2	at Hart.	5-4 6-5	W	33-34-12	
ΟU	ημι. 3	Hart.	U-0	VV	34-34-12	

1983-1984 QUEBEC NORDIQUES

42-28-10, 94 points, 3rd Adams Div.

GM	DATE	OPP.	SCORE	W/L	REC.
1	Oct. 4	NYI	7-3	W	1-0-0
2	Oct. 6 Oct. 8	at Bos. Buff.	3-9 9-2	W L T W	1-1-0 2-1-0
4	Oct. 10	Mtl.	4-6	Ľ	0 0 0
5	Oct. 13	at Hart.	4-4 6-4	T	2-2-1
6 7	Oct. 10 Oct. 13 Oct. 14 Oct. 16	at NJ at Wash.	b-4 4-2	W	3-2-1 4-2-1
8	Oct. 18	Ros	4-2 5-3	W	5-2-1
9 10	Oct. 18 Oct. 19 Oct. 22 Oct. 25	at Tor. Minn.	11-2	W	7-2-1
11	Oct. 25	Phila. at Phila.	2-4	Ļ	7-3-1
12 13	Oct. 29	at Det.	3-4*	Ĺ	7-4-1 7-5-1
14	Nov. 1	at Det. LA at Mtl.	8-4	W	8-5-1
15 16	Oct. 27 Oct. 29 Nov. 1 Nov. 3 Nov. 5	NYK	4-4	Ť	8-6-2
17	Nov. 0	at Buff. Edm.	7-1	W	9-6-2
18 19	Nov. 12	Bos.	4-6	Ĺ	9-8-2
20	Nov. 12 Nov. 15 Nov. 17 Nov. 19 Nov. 20 Nov. 22 Nov. 24 Nov. 26	Det. at Hart.	8-1 11-2 2-4 3-4* 3-4* 8-3 4-4 7-1 4-7 4-6 4-2 4-4 5-6* 2-3 3-2	W LLLWLTWLLLWTLLWW	9-9-2
21 22 23	Nov. 19	Hart	4-4	Ť	10-9-3
24	Nov. 20 Nov. 22	at NYR at NYI at Bos.	5-6° 2-3	L	10-10-3
25	Nov. 24	at Bos.	6-3	W	11-11-3
26 27	Nov. 26 Nov. 29	Buff. Wash.	3-2 6-3	W	12-11-3
28	Dec. 1 Dec. 3	at Mtl.	6-3 6-3 3-2	W	14-11-3
29 30	Dec 6	Chi. Cgy at LA	3-2 8-1 6-4	W	16-11-3
30 31 32	Dec. 10	at LA at Van.	6-4	W W L	17-11-3
33	Dec. 14	at Cgy. at Edm.	2-0	Ĺ	17-12-3
33 34 35	Dec. 17	at Edm.	1-8	L L W	17-14-3
36	Dec. 22	Van. Mtl.	4-1	W	19-14-3
37 38	Dec. 27	Hart. at Buff.	7-3 5-8	W	20-14-3
39	Dec. 10 Dec. 13 Dec. 14 Dec. 17 Dec. 20 Dec. 22 Dec. 27 Dec. 29 Dec. 31 Jan. 3 Jan. 5	at MtI	2-6 2-4 1-8 6-4 7-3 5-8 4-2 7-1 4-1 3-3 3-4 4-4 3-1 3-1 3-1	W L L W W	2-24) 3-2-1 3-2-1 3-2-1 3-2-1 5-2-1 5-2-1 5-2-1 7-3-1 7-5-1
40 41	Jan. 3 Jan. 5	Mtl. at Bos.	9-5 8-3	W	21-16-3
42 43 44	Jan. 7 Jan. 10 Jan. 12 Jan. 14 Jan. 17 Jan. 19 Jan. 21 Jan. 24 Jan. 26	Tor. Pitt.	4-2	W	23-16-3
43	Jan. 12	at NJ	4-1	W	25-16-3
45 46	Jan. 14	Phila. Bos.	3-3	T W	25-16-4
47	Jan. 19	at Bos.	3-4	Ľ	26-17-4
48 49	Jan. 21	Chi. Winn.	4-4 3-5	T	26-17-5 26-18-5
50	Jan. 26	at NYI	5-1	W	26-17-4 26-17-5 26-18-5 27-18-5 28-18-5
51 52	Jan. 28 Jan. 29 Feb. 4 Feb. 5 Feb. 7	Hart. at Hart.	3-0 5-5	W	28-18-5\ 28-18-6
52 53 54 55	Feb. 4	NJ	3-5	Ĺ	28-18-6 28-19-6 29-19-6 29-20-6
54 55	Feb. 7	at Buff. Van.	2-1	L	29-19-6
56		at Tor. Pitt.	2-5	L	20-21-6
57 58	Feb. 15	at Chi.	2-5	L	30-21-6
59	Feb. 17	at Winn. at Minn.	5-5 3-5 2-1 2-4 2-5 6-1 2-5 6-3 7-2 3-4 3-9 6-2 4-2	W	31-22-6
61	Feb. 21	Mtl	3-2	W	33-22-6
62	Feb. 23		2-4	L	33-23-6
64	Feb. 26	St. L St. L	5-0	W	34-23-7
65 66	Feb. 28 Mar 3	Det. Buff.	6-2 4-2	W	35-23-7 36-23-7
60 61 62 63 64 65 66 67 68	Feb. 13 Feb. 15 Feb. 17 Feb. 18 Feb. 21 Feb. 23 Feb. 25 Feb. 26 Feb. 28 Mar. 3 Mar. 4	at Buff	1-1	.WWTWLTLWWTLWLLWLWWWLTWWWTW	36-23-8
68 69	Mar 0	Cgy at Pitt.	4-3 8-6	W	37-23-8 38-23-8
69 70	Mar. 9	at Wash.	3-5	Ĺ	30-21-6 30-22-6 31-22-6 32-22-6 33-22-6 33-22-6 33-23-7 34-23-7 35-23-7 36-23-7 36-23-8 37-23-8 38-24-8 38-25-8
72	Mar. 13	at Winn. Edm.	5-6*	L	38-26-8
73	Mar. 17	at St. L at Minn.	6-4	W	38-26-8 39-26-8 39-26-9
71 72 73 74 75 76	Mar. 9 Mar. 11 Mar. 13 Mar. 17 Mar. 18 Mar. 20 Mar. 24	at LA	3-1	W	40-26-9
76 77	Mar. 25	Hart. at Hart.	1-1 4-3 8-6 3-5 5-6* 5-6* 6-4 5-5 3-1 2-3* 6-6	L	40-27-9 40-27-10
77 78 79	Mar. 27	Ros	4-6	W L L W T W L T L W W	40-28-10 41-28-10
80	Mar. 27 Mar. 29 Mar. 31	at Mtl. Buff.	4-6 5-2 4-1	W	42-28-10

*Overtime Decision

1984-1985 QUEBEC NORDIQUES

41-30-9. 91 points. 2nd Adams Div.

41-	-30-9, 9	71 point	s, 2nd	Adar	ns Div.
GM	DATE	OPP.	SCORE	W/L	REC.
	Oct. 11 Oct. 13 Oct. 14 Oct. 17 Oct. 19	at Van.	5-2	W	1-0-0
1 2 3	Oct. 13	at Cgy.	5-2 2-7	i.	1-1-0
3	Oct. 14	at Edm.	2-9	L	1-2-0
4	Oct. 17	Buff.	4-1	L W L	2-2-0
5	Oct. 19	at Buff.	4-5	L	1-2-0 2-2-0 2-3-0 3-3-0 3-4-0 3-4-1 3-5-1
6 7	Oct. 20 Oct. 23 Oct. 26	at Tor.	12-3 1-3 2-2	W L T L L W L W W L L	3-3-0
/	Oct. 23	Mtl.	1-3	Ļ	3-4-0
8	Oct. 2b	Tor. NYR	2-2	1	3-4-1
10	Oct. 27 Oct. 29 Oct. 31 Nov. 1 Nov. 3	at Mtl.	2-0	ŀ	3-3-1
11	Oct. 23	at Hart.	5-3	w	4-6-1
11 12 13	Nov. 1	at Bos.	1-7	i.	4-7-1
13	Nov. 3	NYI	5-4	W	5-7-1
14		Winn.	5-3	W	6-7-1
15	Nov. 10 Nov. 13 Nov. 14 Nov. 16 Nov. 18 Nov. 20	Hart.	0-1	Ļ	3-6-1 4-6-1 4-7-1 5-7-1 6-7-1 6-8-1 6-9-1 7-9-1 7-10-1
16 17	Nov. 13	LA	4-5*	L	6-9-1
18	NOV. 14	at St. L at St. L	7-3	W L W	7-9-1
19	Nov. 10	at Chi.	5-3	I.	8-10-1
20	Nov. 10	Chi.	3-2*	W	0.10.1
21	Nov. 24 Nov. 25 Nov. 27 Dec. 1 Dec. 3	NYR	8-3	W	10-10-1
21 22	Nov. 25	at NYR	3-2*	W	11-10-1
23 24	Nov. 27	Wash.	2-9	L	11-11-1
24	Dec. 1	Hart.	8-4	W	12-11-1
25 26	Dec. 3	Bos.	3-3	Ţ	12-11-2
27	Dec. 6 Dec. 8	at Phila. NJ	7-1	I A	12-11-3
28	Dec. o	at Buff.	1-3	T	13-11-3
28 29	Dec. 11	Van	3-4	W L W T T W T L T L L	13-12-4
30 31 32	Dec. 13	at Bos. at NJ Wash.	5-5	Ť	13-12-5
31	Dec. 15	at NJ	3-8	L	13-13-5
32	Dec. 18	Wash.	1-4	L	13-14-5
33	Dec. 20	at Det.	4-5	L W	13-15-5
33 34 35	Dec. 22	Buff. at Chi.	3-1	W	14-15-5
36	Dec. 27	Mtl.	3-2	VV.	15-16-5
36 37 38	Dec. 29	Pitt.	10-2	w	16-16-5
38	Dec. 31	at Mtl.	4-4	Ť	16-16-6
39	Dec. 9 Dec. 11 Dec. 13 Dec. 15 Dec. 18 Dec. 20 Dec. 22 Dec. 23 Dec. 27 Dec. 29 Dec. 31 Jan. 2	Hart.	225437-743-04-53-25-32-32-94-3-1-74-3-5-3-1-4-3-3-3-5-2-4-3-3-3-2-94-3-3-3-1-3-4-4-3-3-3-5-2-4-3-3-3-1-3-4-4-3-3-3-5-2-4-3-3-3-1-3-4-3-3-3-1-3-3-3-1-3-3-3-3-1-3-3-3-3	W L W T	10-10-1 11-10-1 11-11-1 11-11-1 12-11-2 12-11-3 13-11-3 13-11-4 13-12-4 13-12-5 13-14-5 13-15-5 15-15-5 15-16-5 16-16-6 17-16-6
40		at Wash at Pitt.	. 5-3	W W L W	18-16-6 19-16-6 19-17-6 20-17-6 21-17-6 21-18-6 22-18-6 22-18-7 23-18-7
41 42	Jan. 5 Jan. 8	at Pitt.	8-3	W	19-16-6
43	JdII. 0	Edm. Cgy. Det.	U-4 4-0	I.	20.17-6
44	Jan. 11 Jan. 13	Det.	5-2	W L W T	21-17-6
45	Jan. 15 Jan. 19 Jan. 22	Mtl	1-2 4-3 2-2	Ĺ	21-18-6
46	Jan. 19	Bos.	4-3	W	22-18-6
47	Jan. 22	Tor.	2-2	T	22-18-7
48	Jan. 24 Jan. 25 Jan. 27 Jan. 31 Feb. 2 Feb. 3	at Mtl.	4-3 4-2	W	23-18-7 24-18-7 24-19-7 24-20-7 24-21-7 25-21-7 25-22-7 25-22-8 26-22-8
49 50	Jan. 25	Buff. at Buff.	4-2	W	24-18-7
51	JdII. 21	at Roc	2-3 5-6 3-6 5-1	ŀ	24-19-7
52	Feh 2	at Bos. at Det.	3-6	Ĭ.	24-20-7
52 53	Feb. 3	Minn.	5-1	W	25-21-7
54		Mtl.	4-5 2-2	L	25-22-7
55 56	Feb. 9 Feb. 10 Feb. 14 Feb. 16 Feb. 17	NJ	2-2	W L L L W L T W L W W W W W W	25-22-8
56	Feb. 10	at Hart. at Phila.	10-4 3-6 8-1	W	26-22-8
57 58	Feb. 14	at Phila. at Pitt.	3-6	L	20-23-8
59	Feb. 17	at Minn.	4-3	W	28-23-8
60	Feb. 19	LA	7.6	W	29-23-8
61	Feb. 22	LA at Edm.	3-6	Ĺ	29-24-8
62	Feb. 23	at Van.	7-5	W	30-24-8
60 61 62 63 64	Feb. 27	at LA	5-2	W	31-24-8
64	Feb. 19 Feb. 22 Feb. 23 Feb. 27 Mar. 2 Mar. 5	Phila. Bos.	3-6 7-5 5-2 4-2 6-4	W	32-24-8
65 66	Mar. 8	at Winn.	0-4	VV	33-24-0 33-25-0
67	Mar 9	at Cau	2-3 2-2 8-0	Ť	26-23-8 27-23-8 28-23-8 29-23-8 29-24-8 30-24-8 31-24-8 33-24-8 33-25-8 33-25-9 34-25-9
68	Mar 12	Minn.	8-0	W	34-25-9
69	Mar. 15	Winn.	2-3*	L	34-26-9
70	Mar. 15 Mar. 18 Mar. 21	at Don	8-4	W	35-26-9
70 71 72 73	Mar. 21	at NYI at Hart. Buff.	2-3* 8-4 5-1 1-2 4-3 4-2	W	34-25-9 34-26-9 35-26-9 36-26-9 36-27-9 37-27-9
72	Mar. 24 Mar. 26 Mar. 28	at Hart.	1-2	L	36-27-9
74	Mar 2º	NYI	4-3	W	38-27-9
75	Mar 30	St. L	3-1	W	39-27-9
75 76 77	Mar. 31	at Buff.	1-3	Ĺ	30-28-0
77	Mar. 30 Mar. 31 Apr. 2	Bos.	3-1 1-3 6-4 1-7 1-2 4-1	W L T W L W W L W L L L W	40-28-9 40-29-9 40-30-9 41-30-9
78	Anr. 4	at Mtl.	1-7	Ļ	40-29-9
79 80	Apr. 6 Apr. 7	at Hart. Hart.	1-2	L W	40-30-9
OU	mpi. r	i icii t.	4-1	41	71-00-9

1985-1986 QUEBEC NORDIQUES

43-31-6, 92 points, 1st Adams Div.

10	,	Z point	0, 1007	iuuii	IS DIV.
GM	DATE	OPP.	SCORE	W/L	REC.
1	Oct. 10	Chi.	6-2	W	1-0-0
2	Oct. 12 Oct. 13	at Tor.	4-0	W	2-0-0
4	Oct. 13	at Winn. Hart.	5-2 4-1	W	3-0-0 4-0-0
5	Oct. 15 Oct. 17	at Phila.	2-1	W	5-0-0
6	Oct. 19	Pitt.	4-3 3-2	W	6-0-0
7	Oct. 21 Oct. 24	at Mtl	3-2	W	7-0-0
8	Oct. 24	at NYI	5-6	L	7-1-0
9 10	Oct. 26 Oct. 29	at Pitt. Mtl.	4-4 6-4	W	/-1-1 0 1 1
11	Oct. 29	at Hart.	1 C	ľ	8-2-1
11 12 13	Oct. 30 Nov. 2 Nov. 5	Phila.	3-5 7-5 3-4	L W L	8-3-1
13	Nov. 5	Bos.	7-5	W	9-3-1
14 15		Hart.	3-4 4-5	Ļ	7-1-0 7-1-1 8-1-1 8-2-1 8-3-1 9-3-1 9-4-1 9-5-1 9-6-1
16	Nov. 13 Nov 14	at Chi. at St. L	4-5 3-5	L	9-5-1
16 17	Nov. 13 Nov. 14 Nov. 16 Nov. 19 Nov. 22 Nov. 23 Nov. 26 Nov. 28 Nov. 30	Buff.	3-5 3-1	L W	10-6-1 10-7-1 10-8-1 10-9-1 10-10-1 11-10-1 12-10-1 13-10-1
18	Nov. 19	Edm.	4-5 5-7	L	10-7-1
19 20	Nov. 22	at Buff. at Wash	5-7	Ļ	10-8-1
20	Nov. 26	Cov	0-3 1-3 3-0 2-0	L	10-9-1
21 22	Nov. 28	Cgy. at Bos.	3-0	L W	11-10-1
23	Nov. 30	Bos.	2-0	W	12-10-1
24	Dec. 4	Van.	5-4	W	13-10-1
25 26	Dec. 6	NYI at NYI	7-3 4-1	W	14-10-1
27	Dec. 10	Buff.	7-3	W	16-10-1
28	Dec. 12	at Bos.	7-3 4-1 7-3 1-1	T	16-10-2
29	Dec. 7 Dec. 10 Dec. 12 Dec. 14	NJ	9-3	W	13-10-1 14-10-1 15-10-1 16-10-1 16-10-2 17-10-2
30	Dec. 15	at Buff. at Mtl.	2-6 2-3	Ļ	17-11-2 17-12-2
30 31 32	Dec. 19	Mtl.	5-4*	w	18-12-2
33	Dec. 15 Dec. 18 Dec. 19 Dec. 22 Dec. 26 Dec. 28 Dec. 31 Jan. 2 Jan. 4	Wash.	5-7	W L L	18-12-2 18-13-2
34 35 36 37	Dec. 26	at Wash	3-4	Ļ	18-13-2 18-14-2 18-15-2 19-15-2 20-15-2 21-15-2
36	Dec. 28	Det. Hart.	4-5 5-1	L W	10-10-2
37	Jan. 2	at Hart.	5-1 3-2 7-2	W	20-15-2
38	Jan. 4	at Det.	7-2	W	21-15-2
39 40	Jan. 5 Jan. 7 Jan. 10 Jan. 11 Jan. 14 Jan. 17 Jan. 18 Jan. 20 Jan. 23	at NYR St. L	5-4 7-4	W	22-15-2 23-15-2 24-15-2 25-16-2
41	Jan. 10	Edm.	5-3	W	24-15-2
42 43	Jan. 11	at Tor	5-1	W L L	25-15-2 25-16-2
43 44	Jan. 14	Winn.	4-5 6-11	Ļ	25-16-2
44	Jan 19	at Hartf. Hart.	2.5	L	25-17-2
45 46	Jan. 20	Mtl.	2-5 3-2*	L W	25-17-2 25-18-2 26-18-2 27-18-2 28-18-2 28-18-3 28-19-3 28-19-4 28-20-4
47	Jan. 23	at NYR	4-0	W	27-18-2
48	Jan. 25 Jan. 27 Jan. 29	Buff. NYR	4-3	W	28-18-2
49 50	Jan 29	at Mtl.	6-6 3-5 2-2 3-5	W T L T	28-19-3
51 52	Feb. 1	Phila.	2-2	Ť	28-19-4
52	Feb. 1 Feb. 2	at Buff.	3-5		28-20-4
53 54	ren. 5	Mtl. Chi.	3-2	W	29-20-4
55	Feb. 8 Feb. 9	at Bos.	4-3*	W	31-20-4
56	Feb. 12	at LA	8-5 4-3* 5-2 2-8	W	28-20-4 29-20-4 30-20-4 31-20-4 32-20-4 32-21-4 33-21-4 33-22-4
57	Feb. 14	at Edm.	2-8	L	32-21-4
58 59	Feb. 18	at Cgy. LA	6-3 4-5	W	33-21-4
60	Feb. 12 Feb. 14 Feb. 16 Feb. 18 Feb. 20 Feb. 21 Feb. 23 Feb. 25 Feb. 28 Mar. 1 Mar. 4	at NJ	3-4*	Ľ L L	33-23-4 33-24-4 33-25-4
61	Feb. 21	at Minn.	2-5	L	33-24-4
62	Feb. 23	at Winn.	2-4	Ļ	33-25-4
63 64	Feb. 28	Bos. at Buff.	4-7 6-2	L W	34-26-4
65	Mar. 1	Buff.	4-8	L	34-27-4
66	Mar. 4	St. L	3-6	L W	34-28-4
67 68	Mar. 6	at Bos. at Hart.	5-4* 6-3	W	35-28-4
69	Mar. 8 Mar. 11	Van.	1-1	T	36-28-5
70 71	Mar. 11 Mar. 14 Mar. 15	Cgy.	6-2 3-2	T W	33-26-4 34-26-4 34-27-4 34-28-4 35-28-4 36-28-5 37-28-5 38-28-5
71	Mar. 15	Minn.	3-2	W	38-28-5
72	Mar. 17	at Mtl. Tor.	8-6 5-2	W	39-28-5
72 73 74	Mar. 17 Mar. 19 Mar. 22	Pitt.	8-6 5-2 4-7	L	40-29-5
75 76	Mar. 24 Mar. 26	at Minn.	1-0	W	41-29-5
76	Mar. 26	at Van. at LA	6-7 5-3	Ľ	41-30-5
77 78	Apr. 1	at LA Det.	5-3 4-0	W	42-30-5
79	Mar. 29 Apr. 1 Apr. 2 Apr. 5	at NJ	5-6	Ľ T	39-28-5 40-28-5 40-29-5 41-29-5 41-30-5 42-30-5 43-31-5 43-31-6
80	Apr. 5	Bos.	2-2	T	43-31-6

*Overtime Decision

1986-1987 QUEBEC NORDIQUES

31-39-10, 72 points, 4th Adams Div.

	DATE	OPP.	SCORE		REC.
1 2 3	Oct. 9	Det.	6-1	W T W L W L T	1-0-0
2	Oct 11	Minn.	4-4	T	1-0-1
3	Oct 13	at Van.	7-1	W	2-0-1
4 5	Oct. 15	at Edm.	2-5 4-2	L	2-1-1
	Oct. 16	at Cgy.	4-2	W	3-1-1
6 7	Oct. 18	at Edm. at Cgy. at St. L	3-4	L	3-2-1
7	Oct. 21	Wash. at Tor.	4-4	Τ.	2-0-1 2-1-1 3-1-1 3-2-1 3-2-2 4-2-2
8	Oct. 22	at Tor.	7-1	W	4-2-2
9	Oct. 25	Tor.	4-3 6-2	W	5-2-2
10 11 12 13	Oct. 15 Oct. 16 Oct. 18 Oct. 21 Oct. 22 Oct. 25 Oct. 28 Oct. 30 Nov. 1 Nov. 2	Tor. LA at Phila.	6-2	W	5-2-2 6-2-2 6-3-2 6-3-3 6-3-4
11	Uct. 30	at Phila.	3-b	Ļ	6-3-2
12	NOV. I		2-2	ļ.	6-3-3
14	Nov. 4	Hart. Winn.	3-6 2-2 3-3 3-6	1	6-4-4
15	Nov. 8	Bos.	1-5	i	6-5-4
15 16 17	Nov 9	NYR	1-5 6-5	W	6-5-4 7-5-4 7-6-4
17		of MAH	3-4	Ĺ	7-6-4
18	Nov. 14	at Wash.	4-1	W	8-6-4
19	Nov. 15	at Wash. at Pitt. NYI	2-5	L	8-7-4
20	Nov. 18	NYI	3-4*	W W L T T L L W L L W L L W W L W	8-8-4
21 22	Nov. 21	at Buff.	6-1	W	9-8-4
23	Nov. 12 Nov. 14 Nov. 15 Nov. 18 Nov. 21 Nov. 22 Nov. 25	Buff. Mtl.	4-1 2-5 3-4* 6-1 3-1 2-1 2-4	VV	11 0 4
24	Nov. 26	at NYR	2-1	ľ	11-0-4
25	Nov. 26 Nov. 29	Wash.	4-3	W	12-9-4
26	Dec. 1	Hart.	4-3 4-1	W	13-9-4
26 27	Dec. 3	at Hart.	1-2	L	13-10-4
28	Dec. 1 Dec. 3 Dec. 4	at Bos.	2-3	L	13-11-4
29	Dec. 6	Cgy.	2-3	L	13-12-4
30	Dec. 9	Cgy. St. L Buff.	1-2 2-3 2-3 1-4 7-0	L	13-13-4
30 31 32	Dec. 13 Dec. 14 Dec. 17 Dec. 18 Dec. 20	Butt. Bos.	7-0	VV	14-13-4
32	Dec. 14	at Edm.	2-6 3-5 2-6	ŀ	14-14-4
34	Dec. 17	at Cov	2-6	ŀ	14-15-4
33 34 35	Dec. 20	at Cgy. at Minn.	4-1	W	15-16-4
36	Dec. 21 Dec. 27 Dec. 30 Dec. 31 Jan. 3	at Winn.	4.4	:WLWWLLLLWLLWTTWLLLWTLLLWLLWLW	7-0-4 8-6-4 8-7-4 8-8-4 9-8-4 11-8-4 11-9-4 13-10-4 13-11-4 13-12-4 13-13-4 14-13-4 14-15-4 15-16-6 15-16-6
37 38	Dec. 27	N.I	2-2 6-3	T	15-16-6
38	Dec. 30	Mtl.	6-3	W	16-16-6
39	Dec. 31	at Mtl. NYR	1-4 2-5 2-7 3-2	Ļ	16-17-6
40 41	Jan. 3	NYK	2-5	Ļ	16-18-6
41	Jan. 4 Jan. 6	at Buff. Van.	2-1	L M	17 10 6
42 43	lan 8	at N I	4-4	T	17-19-0
44	Jan. 10 Jan. 15 Jan. 17 Jan. 18 Jan. 20 Jan. 23 Jan. 24 Jan. 27 Jan. 30 Feb. 1 Feb. 3 Feb. 4 Feb. 7	at NJ at Mtl.	2-5	i .	17-20-7
45 46	Jan. 15	Edm.	2-5 1-4 2-3 5-3	Ĺ	17-21-7
46	Jan. 17	at Det.	2-3	L	17-22-7
47	Jan. 18	at Chi.	5-3	W	18-22-7
48	Jan. 20	Bos.	3-5	L	18-23-7
49	Jan. 23	at Hart.	3-5 2-3 1-2* 4-2 1-3 3-2 4-1 3-4 5-2	Ļ	18-24-7
50	Jan. 24	NYI Hart.	1-2"	L	10.05.7
51	Jd11. 27	at Buff.	1-2	V V	10-26-7
52 53	Feh 1	LA	3-2	W	20-26-7
54	Feb. 3	Mtl.	4-1	W	21-26-7
55	Feb. 4	at Mtl.	3-4	Ĺ	21-27-7
56	Feb. 7	Buff.	5-2	W	22-27-7
57		at Bos.	2-1	W	23-27-7
58 59	Feb. 15	at Chi. Winn.	4-6 3-3	Ļ	23-28-7
29	Feb. 00	at Det.	3-3	1	23-20-0
60 61	Feb. 20 Eeb. 21	at St. L	3-0	ŀ	23-29-8
62	Feb. 15 Feb. 17 Feb. 20 Feb. 21 Feb. 24	Minn.	3-6 3-4* 5-4	W	24-30-8
63	Feb. 26	at Bos.	2-6	ï	24-31-8
63 64	Feb. 28	at Hart.	1-2	Ĺ	24-32-8
65 66 67	Feb. 26 Feb. 28 Mar. 3 Mar. 7 Mar. 8	Pitt.	1-8	L	24-33-8
66	Mar. 7	Buff.	5-5	T	24-33-9
67	Mar. 8	at Buff.	1-5	L	24-34-9
68	Mar. 10	Hart.	b-4	VV	25-34-9
68 69 70 71	Mar. 10 Mar. 12 Mar. 14 Mar. 17 Mar. 20 Mar. 21	at Pitt. at LA at Van.	3-D	W	13-11-05 (16-17-6) (16-17-6) (16-17-6) (16-17-6) (16-18-6) (16-18-6) (17-19-7) (17-17-17-17-17-17-17-17-17-17-17-17-17-1
71	Mar. 17	at Van	2-4	ľ	26-36-9
72	Mar. 20	Tor.	5-4	W	27-36-9
72 73 74	Mar. 21 Mar. 24	Phila.	2-2	T	27-36-10
74	Mar. 24		3-4	L	27-37-10
75 76	Mar. 26	at Phila.	2-3*	L	27-38-10
/6 77	Mar. 28	at Phila. Chi. Bos.	5-4	W	28-38-10
77 78	Mar. 26 Mar. 28 Mar. 31 Apr. 2	at NYI	3 - 6 2 - 1 - 8 5 - 5 6 - 4 6 - 3 6 - 3 6 - 4 2 - 3 2 - 3 3 - 4 2 - 3 3 - 4 3 - 5 3 - 4 3 - 5 3 - 4 3 - 5 3	W	20-39-10
79	Apr. 4	NJ	8-4	W	30-39-10
80	Apr. 5	at Bos.	6-4	WLWWLTLLWLLITLWLWLWTLLWLWWW	26-36-9 27-36-9 27-36-10 27-37-10 27-38-10 28-38-10 28-39-10 30-39-10 31-39-10

*Overtime Decision

1987-1988 QUEBEC NORDIQUES

32-43-5, 69 points, 5th Adams Div.

32-43-5, 69 points, 5th Adams Div.						
GM	DATE	OPP.	SCORE	W/L	REC.	
1 2 3 4	Oct. 8	at Hart.	5-1	W	1-0-0	
2	Oct. 10 Oct. 12	Bos.	6-5* 5-2 2-2	W	2-0-0	
3	Oct. 12 Oct. 16	at Mtl. at Buff.	5-2	T	3-0-0	
5	Oat 17	Buff.	3-6	i .	3-1-1	
6	Oct. 22	Minn.	3-5	Ĺ	3-2-1	
6 7	Oct. 22 Oct. 24 Oct. 27	Minn. Cgy. Edm.	5-7	L	3-3-1	
8	Oct. 27	Edm.	5-0	W	4-3-1	
9 10	Oct. 29	at Bos.	4-2	VV	5-3-1 5-4-1	
11	Oct. 31 Nov. 1 Nov. 3 Nov. 6	Pitt. Hart.	1-5	ī	5-5-1	
12 13	Nov. 3	St. L at Wash.	4-3	W	6-5-1	
13	Nov. 6	at Wash.	4-1	W	7-5-1	
14	Nov. 7	at Hart. Bos.	5-3	W	8-5-1	
15 16 17	Nov. 13	at Van.	4-6	ľ	9-6-1	
17	Nov. 9 Nov. 13 Nov. 14	at LA	7-8	Ĺ	9-7-1	
18	Nov 18	at Edm.	1-4	L	9-8-1	
19 20	Nov. 19	at Cgy. Mtl.	1-9	L	9-9-1	
21	Nov. 19 Nov. 23 Nov. 25 Nov. 28	at Pitt. Phila.	4-3	I V	10-9-1	
21 22 23	Nov. 28	Phila.	3-6	Ĺ	10-11-1	
23	Dec. 1	Vall.	1-3	L	10-12-1	
24 25	Dec. 3	at Buff.	3-6	L	10-13-1	
26	Dec. 5	NJ Hart.	3-2 4-5	VV	11-13-1	
27	Dec. 11	at Winn.	3-3	Ť	11-14-2	
28 29	Dec. 12	at Minn	5-0	W	12-14-2	
29	Dec. 16	at Mtl.	4-5	L	12-15-2	
31	Dec. 22	Det. Wash.	1-2	VV I	13-15-2	
32	Dec. 26	at Hart.	4-2	W	14-16-2	
33	Dec. 27	Hart.	5-3	W	15-16-2	
30 31 32 33 34 35	Dec. 1 Dec. 3 Dec. 5 Dec. 8 Dec. 11 Dec. 16 Dec. 20 Dec. 22 Dec. 25 Dec. 27 Dec. 27 Dec. 29 Dec. 31 Jan. 2	Buff. at NYR	5-I 1-6	VV	16-15-2	
36	Jan. 2	at Ros	1-5	Ĺ	16-18-2	
36 37 38	Jan. 3	at Buff. at Chi.	1-2	L.	16-19-2	
38	Jan o	at Uni.	b-1	VV	17-19-2	
40	Jan. 9 Jan. 13 Jan. 14	Van. at NJ	5-3	W	18-20-2	
41 42 43	Jan. 14	at NYI Chi. Edm.	5-8	L	18-21-2	
42	Jan. 16 Jan. 19 Jan. 21 Jan. 23 Jan. 24 Jan. 26 Jan. 28 Jan. 30 Feb. 2	Chi.	4-1	W	19-21-2	
44	Jan. 21	at ior.	5-4	w	20-21-3	
45	Jan. 23	St. L	3-5	L	20-22-3	
46 47	Jan. 24	Mtl. LA	3-5	L	20-23-3	
47	Jan 28	at Ros	0-3	I V	21-23-3	
48 49	Jan. 30	at Bos. at St. L	2-5	Ĺ	21-25-3	
50	Feb. 2	Buff.	1-5	L	21-26-3	
50 51 52 53	Feb. 4 Feb. 6 Feb. 7	NYR	3-2	W	22-26-3	
53	Feb. 7	Bos. Chi.	5-5	Ť	22-27-4	
54	Foh 11	at LA	3-5	L	22-28-4	
55	Feb. 13	at Minn. at Winn.	7-3	W	23-28-4	
57	Feb. 13 Feb. 14 Feb. 16	Winn.	3-7	i	23-29-4	
54 55 56 57 58	Feb. 20	at Mtl.	3-5	Ĺ	23-31-4	
59	Feb. 20 Feb. 21 Feb. 23 Feb. 26 Feb. 27 Feb. 29 Mar. 2 Mar. 4	at Buff.	6-5	W	24-31-4	
60	Feb. 23 Feb. 26	Mtl. at Det.	1-3	L	24-32-4	
61 62	Feb. 27	Det.	5-4	W	26-32-4	
63 64 65 66 67	Feb. 29	Mtl.	1-2	L	26-33-4	
64	Mar. 2	at Tor. at Wash.	4-3	W	27-33-4	
66	Mar 6	NYI	0-2	ŀ	27-35-4	
67	Mar. 6 Mar. 8	Hart.	6-4	W	28-35-4	
68	Mar. 10	at NYI	4-3	W	29-35-4	
69 70	Mar. 12 Mar. 13	Bos. at Hart.	3-4	L	29-36-4	
71	Mar. 15	Tor.	3-2	W	31-36-4	
72	Mar. 10 Mar. 12 Mar. 13 Mar. 15 Mar. 17	Tor. at NJ	4-3	W	32-36-4	
68 69 70 71 72 73 74	Mar. 19 Mar. 23	Cgy. at Mtl.	4-5*	L	32-37-4	
75	Mar. 26	at Bos	2-6	Ī	32-39-4	
75 76	Mar. 27	at Bos. Pitt.	23 3 5 7 0 2 5 5 3 1 3 4 6 8 4 9 3 6 6 6 3 6 2 5 3 0 5 2 2 2 3 1 6 5 2 1 1 6 5 2 1 1 6 5 2 5 5 4 4 5 5 5 3 5 5 2 3 5 5 5 3 3 7 5 5 5 3 2 4 2 3 6 1 3 5 4 4 2 3 6 4 3 4 1 2 3 5 4 4 6 6 3 .	Ĺ	2-9-0-0-3-3-3-1-1-3-3-3-3-3-3-3-3-3-3-3-3-3	
77 78	Mar 29	Buff.	1-3	Ļ	32-41-4	
78 79 80	Mar. 31 Apr. 2 Apr. 3	at Phila. Phila. at NYR	4-4 4-7 0-3	WTLLLWWLLWWWWLLLLWLLTWLWWWWLLLLWLWLWTWLLLLWLLLLLL	32-41-4 32-41-5 32-42-5 32-43-5	
80	Apr. 3	at NYR	0-3	L	32-43-5	

1988-1989 **QUEBEC NORDIQUES**

27-46-7, 61 points, 5th Adams Div.

27-46-7, 61 points, 5th Adams Div.					
GM	DATE	OPP.	SCORE	W/L	REC.
1	Oct. 6	at Hart.	5-2	W	1-0-0
2 3 4 5 6	Oct. 8 Oct. 9	NJ Minn.	3-5 4-1	L W	1-1-0
4	Oct. 12	at Mtl.	6-5	W	3-1-0
5	Oct. 14	Buff.	4-5	W L W	3-2-0
7	Oct. 16	at Buff. at Phila.	6-5 4-5 5-3 2-5 3-7	L	2-1-0 3-1-0 3-2-0 4-2-0 4-3-0
8	Oct. 22	at NYI	3-7	L	
9 10	Oct. 23 Oct. 25	at NYR Chi.	2-8 4-7	L	4-5-0 4-6-0
11	Oct. 27	at Bos.	2-6	L L W	4-7-0 5-7-0 5-8-0
11 12 13	Oct. 29	NYI LA	3-2*	W	5-7-0
14	Oct. 12 Oct. 14 Oct. 16 Oct. 20 Oct. 22 Oct. 23 Oct. 25 Oct. 27 Oct. 29 Nov. 1 Nov. 3	at Pitt.	2-6 3-2* 1-3 6-2	Ľ W	6-8-0
15	Nov 5	St. L Winn.	2-5	Ļ	6-9-0 6-10-0
16 17	Nov. 10	at Wash	. 1-4	Ĺ	6-11-0 6-12-0 6-12-1
18 19	Nov. 12	at St. L at Chi.	3-4	L	6-12-0
20	Nov. 8 Nov. 10 Nov. 12 Nov. 13 Nov. 15 Nov. 19 Nov. 23 Nov. 24	Bos.	4-8 . 1-4 3-4 5-5 5-5 6-5	L L T T W	6-12-2 7-12-2 7-13-2 8-13-2
21 22 23	Nov. 19	Phila. at Hart.	6-5	W	7-12-2
23	Nov. 24	Mtl.	3-4 5-3	L W	8-13-2
24	Nov. 26	Hart. Edm.	2-4	L	8-14-2
25 26	Nov. 30	at Buff.	2-6	Ĺ	8-14-2 8-15-2 8-16-2
27 28	Dec. 1	at Det.	2-4 4-7 2-6 3-7 6-4 2-3 3-8	L L W	8-17-2 9-17-2
29	Dec. 6	Det. at Cgy.	2-3	L	9-17-2
30	Dec. 7	at Edm. at Van.	3-8	L	9-19-2
30 31 32	Dec. 9 Dec. 13	at van. Wash.	4-2 1-4	L	9-18-2 9-19-2 10-19-2 10-20-2
33 34	Dec. 15	Mtl.	6-4 2-2	W	11-20-2
35	Dec. 17 Dec. 18	at Bos. Bos.	4-2	W	12-20-3
36	Dec. 21	at Mtl. at Winn.	4-6	L W L W T W L W	12-21-3
37 38 39	Dec. 28	Hart.	5-4 4-4	T	13-21-3
39 40	Nov. 26 Nov. 28 Nov. 30 Dec. 1 Dec. 3 Dec. 6 Dec. 15 Dec. 15 Dec. 15 Dec. 15 Dec. 12 Dec. 23 Dec. 23 Dec. 23 Dec. 23	Tor. at Tor.	4-2 4-6 5-4 4-4 5-6 1-6 1-5	Ĺ L L	11-20-2 11-20-3 12-20-3 12-21-3 13-21-3 13-21-4 13-22-4 13-23-4 13-24-4
41	Jan. 3	at Cgy.	1-5	Ĺ	13-23-4
42 43	Jan. 4	at Edm.	2-4 2-4	L	13-24-4 13-25-4 13-26-4 13-26-5 13-27-5 13-27-6 14-27-6 15-27-6 16-27-6
44	Jan. 8 Jan. 10 Jan. 12 Jan. 14 Jan. 17 Jan. 19 Jan. 21 Jan. 23	Bos. Wash.	2-4 4-4 2-7	L T	13-26-4
45	Jan. 12	at Phila.	2-7	Ĺ T	13-27-5
46 47	Jan. 14 Jan. 17	Buff. NJ	1-1 7-4	W	14-27-6
48	Jan. 19	at NJ	5-4	W	15-27-6
49 50	Jan. 21	Cgy. Hart.	5-4 4-3 0-5	W L	
51 52	Jan. 26 Jan. 28 Jan. 30 Feb. 2	at Minn.	3-5 3-2* 4-3 1-6	L W	16-29-6 17-29-6
52	Jan. 28 Jan. 30	at Hart. at Det.	3-2* 4-3	W	
54	Feb. 2	Mtl.	1-6	W L W	18-30-6
55 56		Minn. NYI	6-3 2-3	W	19-30-6 19-31-6
57	Feb. 9	at Pitt.	2-5	L L W	19-32-6
58 59	Feb. 5 Feb. 9 Feb. 11 Feb. 13	Pitt. at Mtl.	8-1 3-2	W	20-32-6
60	Feb. 16 Feb. 18 Feb. 21	at Van. at LA	3-2 2-3 3-11	Ë	21-33-6
61 62	Feb. 18 Feb. 21	at LA Winn.	3-11 4-3	L W	21-34-6
63	Feb. 23	at Hart.	2-4	L W L L	22-35-6
64 65	Feb. 25 Feb. 28	NYR Van.	2-7	L	22-36-6
66 67	Feb. 23 Feb. 25 Feb. 28 Mar. 2	at Bos.	2-7 2-3 2-5 6-2	L L W	22-38-6
67 68	Mar. 4 Mar. 5	Buff. at Buff.	6-2 8-2	W	23-38-6
69	Mar. 7 Mar. 9	Tor.	4-6	Ľ L	18-30-6 19-30-6 19-31-6 19-32-6 20-32-6 21-32-6 21-33-6 21-34-6 22-34-6 22-35-6 22-37-6 22-38-6 22-38-6 24-38-6 24-38-6 24-39-6
70 71	Mar. 9 Mar. 14	Mtl. LA	2-5 0-4	Ĺ	
72	Mar. 16	at Bos.	2-2	L T	24-41-7
72 73 74	Mar. 18 Mar. 22	NYR at Mtl.	8-3 0-8	W	25-41-7 25-42-7
75 76	Mar. 23	Hart.	2-2 8-3 0-8 6-3 4-1	W	26-42-7
76 77	Mar. 14 Mar. 16 Mar. 18 Mar. 22 Mar. 23 Mar. 25 Mar. 29	Buff. at Chi.	4-1 1-3	W	27-42-7
78 79	Mar. 30	at St. L	2 /*	Ë L L	27-44-7
80	Mar. 30 Apr. 1 Apr. 2	Bos. at Buff.	4-5 2-4	Ĺ	24-41-6 24-41-7 25-41-7 25-42-7 26-42-7 27-42-7 27-43-7 27-44-7 27-45-7 27-46-7

*Overtime Decision

1989-1990 **QUEBEC NORDIQUES**

12-61-7, 31 points, 5th Ada					Adam	ns Div.
	GM	DATE	OPP.	SCORE	W/L	REC.
	GM 1 2 3 3 4 5 6 6 7 8 9 101 1123 134 15 6 6 7 7 8 9 9 101 1123 134 15 16 17 18 19 12 12 12 13 13 15 15 15 15 15 15 15 15 15 15 15 15 15	DATE COCL 5 COCL	OPP. Bost Harthia at Minn. Chi. NYR Buff Harthia Buff. Buff Harthia Bu	34 + 69 + 38 + 32 + 24 + 65 + 65 + 36 + 52 + 65 + 36 + 62 + 36 + 62 + 36 + 62 + 36 + 62 + 36 + 62 + 62	W.L. U.W.L.L.T.W.W.L.L.L.L.W.W.L.L.L.T.T.L.L.T.T.L.L.T.L.L.W.L.L.W.L.L.L.L	REC. 0-1-10 C 1-0-10 C 1-1-1-10 C 1-0-10 C 1-1-10 C 1-0-10 C 1-1-10 C 1-0-10 C 1-1-10 C 1-10

*Overtime Decision

1990-1991 **QUEBEC NORDIQUES**

16-50-14, 46 points, 5th Adams Div.

	,		,		
GM	DATE	OPP.	SCORE	W/L	REC.
1	Oct. 4	at Hart.	3-3 1-7	T	0-0-1
2	Oct. 6	at Bos.	1-7	L	0-1-1
3	Oct. 7	Bos.	2-5 8-5	L W	0-2-1 1-2-1
5	Oct. 10	at Tor. at Buff.	4-2	W	2-2-1
	Oct. 12	Buff.	4-2		2-2-2
6 7	Oct. 16	Hart.	4-2 4-4 1-1	T T L	2-2-3
8	Oct. 18	at Phila.	4-5	L	2-3-3
9	Oct. 20	Det. Van.	5-3 2-3	W	3-3-3
10 11	Oct 25	vall. at Pitt	3-6	L	3-4-3
12	Oct. 27	at Pitt. NYR at NYR	1-4	Ĺ	3-6-3
12 13	Oct. 29	at NYR	1-4 0-5	1	3-7-3
14	Nov. 1	at Chi.	2-6	L	3-8-3
15 16	Nov. 3	Minn. Wash.	0-2	Ļ	3-9-3
17	Oct. 10 Oct. 12 Oct. 13 Oct. 16 Oct. 18 Oct. 20 Oct. 21 Oct. 27 Oct. 27 Oct. 29 Nov. 1 Nov. 3 Nov. 6 Nov. 8	at Minn.	0-2 1-4 2-3 2-5 4-5*	L L L	3-11-3
18	Nov. 10	Phila.	2-5		3-12-3
19	Nov. 11	at Mtl.	4-5*	L	3-13-3
20 21 22 23	Nov. 13	at St. L	2-4	Ļ	3-14-3
21	Nov. 15 Nov. 17	at Bos. Chi.	0-6	L L L	3-15-3
23	Nov. 19	Mtl.	2-7 2-5	Ĺ	3-17-3
24	Nov. 21	at Hart.	4-4	T	3-17-4
25 26	Nov. 24	Winn. LA	4-11	L T	3-18-4
26	Nov. 25	ct Hort	4-4	W	3-18-5 4 10 E
28	Dec. 1	at Hart. Buff.	4-4 4-11 4-4 4-3 4-2	W	5-18-5
29	Nov. 10 Nov. 11 Nov. 13 Nov. 15 Nov. 17 Nov. 19 Nov. 21 Nov. 24 Nov. 25 Nov. 28 Dec. 1	Cav	5-5	T	5-18-6
30	Dec. 5	at Edm.	2-3	L.	5-19-6
31 32	Dec. /	at Edm. at Cgy. at Van. at Det.	5-5 2-3 5-3 3-2*	W W L	6-19-6 7-10-6
33	Dec. 13	at Det	2-5	ĭ	7-20-6
34 35	Dec. 15	NYI Mtl.	2-7	L W	7-21-6
35	Dec. 18	Mtl.	6-4	W	8-21-6
36 37	Dec. 19	at Mtl. NJ	1-1 1-4	Ţ	8-21-7
38	Dec. 23	at Buff.	3-10	Ĺ	8-23-7
39	Dec. 26	Hart.	1-4	L W	8-24-7
40	Dec. 2 Dec. 7 Dec. 10 Dec. 13 Dec. 15 Dec. 18 Dec. 22 Dec. 29 Dec. 29 Dec. 29 Dec. 29 Dec. 23 Jan. 3 Jan. 5 Jan. 8	Wash.	3-10 1-4 4-3 3-6	W	9-24-7
41	Dec. 31	at NYI	3-6	Ĺ	9-25-7
42 43	Jan 5	at St. L at Mtl.	7-8 0-3 4-2 3-5 4-4 3-4	ŀ	9-20-7
44	Jan. 8	Bos.	4-2	L W L T L L T	10-27-7
45 46	Jan. 10	at Bos. St. L NYI	3-5	L	10-28-7
46 47	Jan. 12	St. L	4-4	1	10-28-8
48	Jan 17	at Phila	1-5	Ĭ.	10-23-0
49 50	Jan. 22	Tor. at NJ	1-5 4-4 1-6 5-6	Ť	10-30-9
50	Jan. 24	at NJ	1-6	L	10-31-9
51 52 53	Jan. 26	Pitt. Winn.	5-6 2-5	Ļ	10-32-9
53	Jan. 31	at Buff.	4-1	L W	11-33-9
54	Feb. 2	Minn.	4-6	Ĺ	11-34-9
54 55 56	Feb. 7	Mtl.	1-5	L	11-35-9
57	Feb. 9	NJ Bos.	4-6 1-5 3-1 4-7	VV	12-30-9
57 58	Feb. 12	Ruff	4-4	L W L T	12-36-10
59	Jan. 10 Jan. 12 Jan. 13 Jan. 17 Jan. 22 Jan. 24 Jan. 29 Jan. 31 Feb. 2 Feb. 7 Feb. 9 Feb. 10 Feb. 12 Feb. 14 Feb. 17 Feb. 18 Feb. 20 Feb. 20 Feb. 20 Feb. 28 Mar. 2 Mar. 2 Mar. 2 Mar. 2 Mar. 2 Mar. 2 Mar. 2 Mar. 2 Mar. 2	at Chi. at Winn. at Van.	4-4 1-2*	L	12-37-10
60	Feb. 17	at Winn.	0-6	L T	12-38-10
61 62	Feb. 18	at van. at LA	0-6 3-3 1-6	1	12-38-11
63	Feb. 23	at Cov.	Q.10	L	12-40-11
64 65	Feb. 24	at Cgy. at Edm.	3-6 1-5 3-3 3-6	Ĺ	12-41-11
65	Feb. 28	Buff. Hart.	1-5	Ļ	12-42-11
66 67	Mar. 5	nart. at Det.	3-3	T L	12-42-12
68	Mar. 7	NYR		W	13-43-12
60	Mar. 9	LA	0-3 2-1 3-4	L	1,221,222,222,223,33,33,33,33,33,33,33,33,33,
70 71	Mar. 10	at Hart.	2-1	W	14-44-12
72	Mar 14	Tor. at Wash.	3-4	L	14-40-12
72 73 74	Mar. 16	at Pitt.	3-6	Ĺ	14-47-12
74	Mar. 19	Edm.	6-7*	L	14-48-12
75 76	Mar. 21	at Bos. Hart.	3-3	T	14-48-13
77	Mar. 26	Hart. Bos.	3-5 3-6 6-7* 3-3 7-3 4-7	VV.	14-46-12 14-47-12 14-48-12 14-48-13 15-48-13 15-49-13
78	Mar. 9 Mar. 10 Mar. 12 Mar. 14 Mar. 16 Mar. 19 Mar. 21 Mar. 23 Mar. 26 Mar. 28 Mar. 30 Mar. 31	at Buff.	4-4 3-4	W L W L L L L T W L T L W	15-49-14 15-50-14 16-50-14
79 80	Mar. 30	at Mtl.	3-4	L	15-50-14
δÚ	iviar. 31	Mtl.	4-1	٧V	10-5U-14

1991-1992 QUEBEC NORDIQUES

20-48-12, 52 points, 5th Adams Div.

20	-48-12,	52 poir	nts, 5th	Ada	ms Div.
GM	DATE	OPP.	SCORE	W/L	REC.
1	Oct. 5	Hart.	4-2	W	1-0-0
1 2 3	Oot 0	at NJ	5-6	L	1-1-0
3	Oct. 10	at Minn.	2-3	Ļ	1-2-0
4 5	Oct. 12	Buff. NYI	2-3 4-5 1-1	L T	1-3-0
6	Oct. 13	at Phila.	3-5	i .	1-3-1
6 7	Oct. 10 Oct. 12 Oct. 13 Oct. 17 Oct. 19 Oct. 23	Det. at Mtl.	3-5 1-6 2-3* 0-5 3-5 7-2	L L L	1-5-1
8	Oct. 23	at Mtl.	2-3*	L	1-6-1
9	Oct. 24	Mtl.	0-5	Ļ	1-7-1
10	Oct. 26	NYR Winn.	3-5 7-2	L W	1-8-1 2-8-1
11 12 13	Oct. 23	at NYR	4-5	ľ	2-9-1
13	Nov. 2	at NYR SJ	4-5 6-3	W	3-9-1
14	Oct. 23 Oct. 24 Oct. 26 Oct. 29 Oct. 31 Nov. 2 Nov. 7	at Chi.	2-4 3-10 4-5 2-5 2-6	L	3-10-1
15	Nov. 10	Wash. at Hart.	3-10	Ļ	3-11-1
15 16 17	Nov. 10 Nov. 12 Nov. 14	at Bos.	2-5	ř.	3-12-1
18	Nov. 16	Edm	2-6	Ĺ	3-14-1
19 20	Nov. 18	Pitt. Mtl.	3-7	L.	3-15-1
20	Nov. 14 Nov. 16 Nov. 21 Nov. 23 Nov. 25 Nov. 27	Mtl.	3-7 5-2 3-5 5-2	W	4-15-1
21 22 23	Nov. 25	at Mtl. Hart.	3-3 5-2	W	4-10-1 5-16-1
23	Nov. 27	at Buff.		Ť	5-16-2
24 25	Nov. 28 Nov. 30 Dec. 3	at St. I	2-5 4-3 3-0	L	5-17-2
25 26	Nov. 30	Buff.	4-3	W	6-17-2
27	Dec. 5	Van. at Bos.	3-0	T	7-17-2
28	Dec. 7		7-5	w	8-17-3
29	Dec. 10	Bos.	5-2	W	9-17-3
30 31	Dec. 12	at Det.	1-4	Ļ	9-18-3
32	Dec. 14	St. L at Wash.	1-3	ŀ	9-19-3
33	Dec. 19	at Cgy.	5-5	Ť	9-20-4
32 33 34 35	Dec. 21	at Cgy. at SJ at Van.	1-4		9-21-4
35	Dec. 22	at van. Mtl.	b-b 1.4	ł.	9-21-5
36 37 38	Dec. 28	Hart.	4-1	Ĺ	10-22-5
38	Dec. 30	Tor.	5-2	W	11-22-5
39 40	Dec. 5 Dec. 7 Dec. 10 Dec. 12 Dec. 14 Dec. 17 Dec. 19 Dec. 21 Dec. 22 Dec. 26 Dec. 28 Dec. 30 Jan. 2	at Hart. at NYI	2-2 7-5 5-2 1-4 2-4 1-3 5-5 1-4 6-6 1-4 4-1 5-2 1-4 2-5	Ļ	11-23-5
41		at Buff		ř.	11-24-5
41 42 43	Jan. 9	at Bos.	4-5	Ĺ	11-26-5
43	Jan. 9 Jan. 11 Jan. 14 Jan. 21 Jan. 23 Jan. 25 Jan. 28 Jan. 29 Jan. 31 Feb. 2 Feb. 5	at Bos. NYR Cgy. Van.	4-5 2-7 3-5 3-5	Ļ	11-27-5
44 45	Jan. 14	Ugy. Van	3-5	L	11-28-5
46	Jan. 23	at Chi.	2-4	Ĺ	11-30-5
46 47	Jan. 25	at Chi. Winn.	2-4 2-1 2-4 2-5 4-4	W	12-30-5
48	Jan. 28	Bos.	2-4	Ļ	12-31-5
49 50	Jan 31	at Tor. at Winn.	2-5 4-4	Ļ.	12-32-5
51	Feb. 2	at Edm.	2-8	Ĺ	12-33-6
52 53	Feb. 5	at Edm. at Cgy.	3-5	Ļ	12-34-6
53	Feb. 8 Feb. 9	Phila. NJ	0-3	L	12-35-6
55	Feb. 11	Wash.	3-4	ī	12-37-6
54 55 56	Feb. 11 Feb. 13 Feb. 15 Feb. 18	at Phila.	2-3	L	12-38-6
57 58	Feb. 15	at Mtl. Minn.	4-4	T	12-38-7
59		at Pitt.	4-0	T	13-38-8
60	Feb. 22 Feb. 23 Feb. 26 Feb. 27	at Hart. at Mtl.	0-4	Ĺ	13-39-8
61 62	Feb. 23	at Mtl.	3-3	Ţ	13-39-9
62	Feb. 26	at SJ at LA	4-7	L	13-40-9
64	Mar. 3	at LA Buff.	4-4	Ť	13-41-9
64 65	Mar. 5	dt Hdi t.	10-4	W	14-41-10
66 67	Mar. 3 Mar. 5 Mar. 7 Mar. 9	Det.	4-4	Ţ	14-41-11
68	Mar 11	Hart. Mtl.	2-0 5-4	W	16-41-11
69	Mar. 14	Ros	4-5*	Ĺ	16-42-11
69 70 71	Mar. 11 Mar. 14 Mar. 15 Mar. 17	at Buff. at Tor.	4-6	Ļ	16-43-11
72	Mar. 17	at Tor. at Pitt.	3-5 0-3 1-2 3-4 4-4 4-4 0-4 3-3 4-7 2-4 4-4 4-5 4-5 4-5 3-6	L	16-44-11
72 73 74	Mar. 19 Mar. 21 Mar. 24	Minn.	4-2	W	17-45-11
74	Mar. 24	NYI	5-2	W	18-45-11
75 76	Mar. 26 Mar. 28	Chi.	4-5*	Ļ	1-1-10 1-2-0 1-3-0 1-3-1 1-4-1 1-6-1 1-8-1
77	Mar. 31	at NJ Bos.	2-5 4-5*	Ĺ	
78	Mar. 31 Apr. 12 Apr. 14 Apr. 15	at Bos.	4-2 5-2 4-5* 2-5 4-5* 1-1 7-3 4-3	**************************************	18-48-12 19-48-12 20-48-12
79 80	Apr. 14	Buff. at Buff.	7-3	W	19-48-12
ΟU	лиг. 10	al Duil.	4-3	VV	20-40-12

*Overtime Decision

1992-1993 **QUEBEC NORDIQUES**

47-	27-10,	104 po	ints, 2r	nd Ad	dams Di
	DATE	OPP.	SCORE		
GM 1 2 3 4 5 6 7 8 9 10 11 12 13 14 15 16 17 18 19 20 21 22 23 24 25 26 27 28 29 30 31 32 33 34 40 42 43 44 44 44 44 44 44 44 44 44 44 44 44			SCORE 5-4 9-5-2-3-2-6-5-5-2-2-4-6-7-3-4-4-3-1-3-2-6-1-4-6-2-6-1-2-4-5-1-2-6-5-3-3-1-3-6-5-3-3-1-3-6-1-3-6-4-3-7-3-1-3-8-3-7-2-4-5-1-2-6-1-2-4-5-1-2-4-5-1-2-6-1-2-4-5-1-2-6-1-2-4-5-1-2-4-5-1-2-6-1-2-4-5-1-2-4-5-1-2-6-1-2-4-5-1-2-2-3-2-2-3-2-2-3-2-2-3-2-2-3-2-2-3-2-2-3-2-2-3-2-2-3-2-2-3-2-2-3-2-2-3-2-2-3-2-2-2-3-2-2-2-3-2-2-2-3-2-2-2-3-2		
84	Apr. 13	Ott.	6-2	W	47-27-10

1993-1994 **QUEBEC NORDIQUES**

34-42-8, 76 points, 5th Northeast Div. GM DATE OPP. SCORE W/L REC. Oct. 6 at Ott. 5-5 Т 0-0-1 Oct. 9 at Bos. 3-7 W Oct. 10 Pitt. Oct. 13 at NYR 4-6 5-2 W 2-2-1 Oct. 16 at Mtl. Oct. 18 L W at Hart 5-2 3-3-1 Oct 20 Oct. 21 at Chi. 3-4-1 9 Oct. 23 Oct. 26 Dall. W 4-4-1 Phila. 2-4 4-5-1 Oct. 28 at Pitt. W 5-5-1 Oct. 30 Nov. 2 Det. L W 5-6-1 TB 6-6-1 at Phila. 1/1 Nov. 4 1.4 6-7-1 NYR 15 Nov. 6 Nov. 7 2-4 6-8-1 Fla. 6-9-1 Nov. 9 at Wash. 6-10-1 at TB 18 Nov. 14 6-11-1 19 Nov. 19 at Fla. Winn. 5-2 W 7-11-1 5-5 20 Nov. 20 Nov. 23 Nov. 25 21 22 NJ LA Buff. 8-6 W 8-11-3 Nov. 27 8-11-4 24 25 Nov. 30 Bos. at NYI 2-5 Ĺ 8-12-4 9-12-4 Dec 3 10-12-4 26 Dec. 4 Van. W 27 28 Dec. 7 Dec. 9 Cgy. at NJ $\Lambda_{-}\Lambda$ 10-12-5 Dec. 11 Ott. 29 W 30 Dec. 13 Dec. 16 Wash 5-3 W 13-12-5 13-13-5 at Phila. 32 Dec. 18 NJ 2-6 13-14-5 W SJ 14-14-5 Dec. 19 34 Dec. 21 at Ott. 14-15-5 Dec. 23 at Winn. 2-5 14-16-5 36 Dec. 28 TB Dec. 29 NYI L 5-3 15-17-5 at Pitt. 38 Dec. 31 16-17-5 Jan. 2 Jan. 4 17-17-5 17-18-5 39 at Dall. W 40 at LA 41 17-19-5 Jan. 5 42 43 17-20-5 17-21-5 Jan. 7 at Edm. 4-6 L Jan. 11 at Cgy 0-1 44 Jan. 12 at Van. 3-4 Jan. 15 Jan. 18 L 45 Wash. 0-4 Pitt. 47 Jan. 25 Phila. 6.4 W 19-23-5 Jan. 27 at Pitt. 19-24-5 48 0 - 349 Jan. 29 at Hart. 3-2 W 20-24-5 50 Jan. 31 at Bos. 3-4 20-25-5 20-26-5 Feb. 1 Hart. Feb. 3 at St. L NYI 4-3 W 21-26-5 21-27-5 Feb. 5 Bos. at Mtl. Feb. 8 L 55 Feb. 12 21-29-5 56 Feb. 14 NYR 21-30-5 57 58 Feb. at SJ 8-2 W 22-30-5 23-30-5 Feb. 18 at Ana. 1-0 59 Feb. 21 at Buff. 23-31-5 6-0 3-6 W 24-31-5 24-32-5 60 Feb. 24 St. L 61 Feb. 26 Ana. Feb. 27 at NYI 2-5 24-33-5 2-5 63 Mar. 2 at NYR 24-34-5 Tor. at NJ Mar. 5 4-1 W 2-2 5-2 25-34-6 65 Mar. 7 Ott. W 26-34-6 26-34-7 66 Mar. 8 67 Mar. 10 Mtl Mar. 12 at Wash. 4-3 w 27-34-7 68 5-1 4-1 69 Mar. 14 Chi. 28-34-7 29-34-7 Mar. 17 Mar. 19 Hart W at Mtl. 29-35-7 72 73 Mar. 20 Mar. 22 Edm. 3-5 5-3 W 30-36-7 Ros Mar. 26 at Tor. 75 76 Mar. 27 Mar. 30 at NJ at Ott. 2-5 4-6 30-38-7 Mar. 31 at Det. 4-2 W 31-39-7 78 Apr. 2 Apr. 4 Buff. 2-6 31-40-7 Buff. W 32-40-7 80 Apr. 5 Fla. 3-3 32-40-8 W 33-40-8 81 Apr. 7 Hart. 82 Apr. 10 at Buff. at Fla. 1-4 5-2 33-41-8 W Apr. 12 34-41-8 84 Apr. 14 at TB 34-42-8

*Overtime Decision

1994-1995 QUEBEC NORDIQUES

30-13-5, 65 points, 1st Northeast Div.

GM	DATE	OPP	SCORE	W/I	REC
6M 1 2 3 4 4 5 6 7 8 9 10 11 12 13 14 15 16 17 18 19 20 1 22 23 24 25 26 27 28 29 30 31 32 33 34 4 4 4 4 4 4 4 4 4 4 4 4 4 4 4	Jan. 21 Jan. 21 Jan. 21 Jan. 21 Jan. 21 Jan. 28 Jan. 31 Jan. 3	OPP. Ia. at Phila. Wash. MYR MYR Wash. MYR MYR Wash. MYR MYR Wash. MYR	41 5-6 6-1-1-7-5-8-2-1-3-3-4-5-4-6-2-1-4-5-5-3-2-2-5-5-4-2-1-4-5-6-2-2-2-5-5-4-1-1-4-2-4-1-1-4-1-4-1-4-1-4-1-4-1-4-1	W/L WWWWWWWWWWWLWLTTLWTWWLLWWWWLWLWLWTWWWLLLLTWLW	REC. 1-0-0 3-0-0 5-0-0 5-0-0 5-0-0 5-0-0 5-0-0 5-0-0 5-0-0 5-1-0 5
48	May 3	Hart.	4-1	VV	30-13-5

*Overtime Decision

1995-1996 COLORADO AVALANCHE

47-25-10, 104 points, 1st Pacific Div.

47-25-10, 104 points, 1st Pacific Div.					
GM DATE	OPP.	SCORE	W/L	REC.	
GM DATE 1 Oct. 6 2 3 Oct. 9 3 Oct. 9 3 Oct. 9 3 Oct. 9 5 Oct. 13 5 Oct. 13 5 Oct. 13 6 Oct. 13 6 Oct. 13 6 Oct. 13 7 Oct. 23 9 Oct. 25 15 Nov. 9 11 Oct. 30 15 Nov. 9 16 Nov. 15 15 Nov. 9 16 Nov. 11 17 Nov. 15 15 Nov. 9 16 Nov. 12 22 Nov. 25 23 Nov. 28 24 Nov. 29 25 Dec. 3 26 Dec. 3 27 Dec. 5 28 29 Dec. 23 30 Dec. 9 31 31 Dec. 11 31 Dec. 11 31 Dec. 13 31 Dec. 14 31 Dec. 15 31 Dec. 14 31 Dec. 15 31 Dec. 1	OPP. Det. at 11. At 11. At 12. Det. at 14. At 12. Det. at 14. Det. at 14. Det. at 14. Det. at 14. Det. at 15. Det. at 14. Det. at 15. D	SCORE 3-24-61-3-4-21-2-1-4-2-1-2-1-4-2-1-2-1-4-2-1-2-1-	${\sf W} \\ {\sf W} \\ {\sf L} \\ {\sf L} \\ {\sf W} \\ {\sf L} \\ {\sf L} \\ {\sf W} \\ {\sf W} \\ {\sf L} \\ {\sf L} \\ {\sf W} \\ {\sf W} \\ {\sf L} \\ {\sf L} \\ {\sf W} \\ {\sf T} \\ {\sf L} \\ {\sf W} \\ {\sf T} \\ {\sf W} \\ {\sf L} \\ {\sf W} \\ {\sf W} \\ {\sf L} \\ {\sf L} \\ {\sf W} \\ {\sf M} \\ {\sf L} \\ {\sf L} \\ {\sf W} \\ {\sf M} \\ {\sf L} \\ {\sf L} \\ {\sf W} \\ {\sf M} \\ {\sf L} \\ {\sf L} \\ {\sf W} \\ {\sf M} \\ {\sf L} \\ {\sf M} \\ {\sf W} \\ {\sf M} \\ {\sf L} \\ {\sf M} \\ {\sf M$	REC. 1-0-0 1-1-0 1-1-1-1 2-2-1 1-1-1 2-2-1 1-1-1 2-2-1 1-1-1 2-3-1 1-3-2 1-3-3-1 10-3-2 11-4-2 13-4-2 13-4-2 13-4-2 13-4-2 13-4-3 14-4-3 14-4-3 14-4-3 14-4-3 14-4-3 14-4-3 14-4-3 14-4-3 14-4-3 14-4-3 15-5-4 15-5-4 15-5-2 2-12-5 2-2-12-6 2-3-13-8	
50 Feb. 11 57 Feb. 15 58 Feb. 16 59 Feb. 19 60 Feb. 23 61 Feb. 25 62 Feb. 26 63 Feb. 29 64 Mar. 1 65 Mar. 3 66 Mar. 5 67 Mar. 8	Mtl. TB Hart. at Phila. at TB at Fla. Edm. LA Ott. Ana. at Chi. Chi. Tor. SJ	4-2 4-4 2-3* 5-3 2-4 5-4* 7-5 6-2 4-2 3-4 5-3 4-0 3-5 7-5	W T L W L W W W L L W L W W W W W W W W	29-16-10 30-16-10 30-17-10 31-17-10 32-17-10 33-17-10 34-17-10	
66 Mar. 13 70 Mar. 13 71 Mar. 19 72 Mar. 20 73 Mar. 22 74 Mar. 24 75 Mar. 27 76 Mar. 28 77 Apr. 3 78 Apr. 6 79 Apr. 7 80 Apr. 10 81 Apr. 11	at Van. at Van. at Ana. Edm. at Van. at LA at Det. at Winn. Winn. at SJ. St. L SJ at Dal. Ana. at St. L	0-4 8-1 4-3 5-2 0-7 5-2 1-3 8-3 3-6 5-1 4-1 7-3 3-2 4-5*	W W W L W L W W W W	35-18-10 36-18-10 37-18-10 37-18-10 37-20-10 38-20-10 38-21-10 40-21-10 41-21-10 41-22-10 42-22-10 43-23-10 43-24-10 44-24-10 45-24-10 47-25-10	

*Overtime Decision

1996-1997 COLORADO AVALANCHE

49-24-9, 107 points, 1st Pacific Div.

70	27 0, 1	or poil		i doi	IIC DIV.
GM	DATE	OPP.	SCORE	W/L	REC.
1	Oct. 4	at St. L	2-4	L W T	0-1-0
2	Oct. 5	at Dal.	1-4	L	0-2-0
3	Oct. 8	SJ Ana.	6-0 6-6	W	1-2-0 1-2-1
5	Oct. 11	at Chi.	2-0	w	2-2-1
6	Oct. 15	Edm.	2-0 7-2	W	3-2-1
7	Oct. 10 Oct. 11 Oct. 15 Oct. 17 Oct. 19	Fla.	1-2 9-2	W L W	2-2-1 3-2-1 3-3-1 4-3-1
8	Oct. 19	Van.	9-2	W	4-3-1
10	Oct. 22 Oct. 23 Oct. 26	at Cgy. at Van. at Edm.	4-1	W W	5-4-1
11	Oct. 26	at Edm.	4-2	W	6-4-1
12	Oct. 28	Wash. St. L Buff.	1-0	W	7-4-1
13 14	Uct. 30	St. L Ruff	6-3	W	8-4-1
15	Oct. 28 Oct. 30 Nov. 2 Nov. 3	at Ana.	1-5 4-1 4-2 1-0 6-3 0-0 1-1	W T T	8-4-3
16	NOV. b	at Ana. at SJ	4-1 4-1 5-2 6-2 4-1	W W	9-4-3
17	Nov. 8	at Phx.	4-1	W	10-4-3
18 19	Nov. 9 Nov. 11	Mtl. at NYI	6-2	W	12-4-3
20	Nov. 13	at Det.	4-1	W	13-4-3
21 22 23	Nov. 11 Nov. 13 Nov. 14 Nov. 16 Nov. 20 Nov. 22 Nov. 27 Nov. 30	at Buff.	4-5	L T W	13-5-3
22	Nov. 16	Hart.	4-4	T	13-5-4
24	Nov. 20	Phx.	3-2	W	15-5-4
25	Nov. 27	NYI NYR	2-5	Ľ	15-6-4
26	Nov. 30	NJ	2-1	W	16-6-4
27 28		Edm.	2-0	W	17-6-4
29	Dec. 7	St. L at LA	2-4	ŀ	17-7-4
30 31	Dec. 11	at Van.	6-1	W	18-8-4
31	Dec. 4 Dec. 7 Dec. 7 Dec. 11 Dec. 14 Dec. 17 Dec. 18 Dec. 21 Dec. 23 Dec. 28 Dec. 29 Dec. 31 Jan. 2 Jan. 4	at Van. at Cgy. Det.	4-5 4-4 4-4 6-0 3-2 2-5 2-1 2-0 3-4 2-4 6-1 1-4 4-3 4-4	W W W L L W L W T L	5-4-1 6-4-1 7-4-1 8-4-1 8-4-1 8-4-1 1-4-3 10-4-3 12-4-3 13-5-3 14-5-4 14
32	Dec. 1/	Det.	4-3	W	19-9-4
33 34	Dec. 21	at Edm. Tor.	2-6	Ĺ	19-10-5
35	Dec. 23	Cgy. at LA Dal. at Chi.	2-6 4-3 5-2 3-2 4-1 3-2 4-4 2-2	W	20-10-5
36 37 38	Dec. 28	at LA	5-2	W	21-10-5
38	Dec. 29	oat Chi	3-2 4-1	W	23-10-5
39	Jan. 2	Cgy. Phila.	3-2	W T T T W	24-10-5
40	Jan. 4	Phila.	4-4	Ţ	24-10-6
41	JdH. U	at NYR at NJ	2-2	T.	24-10-7
42 43	Jan. 9 Jan. 11 Jan. 15 Jan. 20 Jan. 21	at Ott.	2-0	w	25-10-8
44	Jan. 11	at Ott. at Tor.	3-2	W	26-10-8
45 46	Jan. 15	TB	4-2	W	27-10-8
47	Jan. 21	at Fla. at TB	2-3*	W L W L W W	28-11-8
48	Jan. 23	at Pitt. at Bos.	4-3*	W	29-11-8
49 50	Jan. 25	at Bos.	1-4	L	29-12-8
51	Jan 20	at Tor. LA	6-3	W	31-12-8
52 53	Feb. 1	at SJ at Ana.	1-2	Ľ	31-13-8
53	Feb. 2	at Ana.	5-2	W	32-13-8
54 55	Feb. 8	Chi. LA	2-4	L W	32-14-8
56	Feb. 13	at Phx.	3-2	W	34-14-8
57	Feb. 15	at St. L	5-2	W	35-14-8
58 59	Feb. 18	Bos. at Edm.	3-2*	W	36-14-8
60	Feb. 23	Ott	4-3	W	38-14-8
61 62	Jan. 23 Jan. 25 Jan. 27 Jan. 29 Feb. 1 Feb. 2 Feb. 13 Feb. 13 Feb. 15 Feb. 15 Feb. 21 Feb. 23 Feb. 27	Ott. at LA	1-3	L	38-15-8
62 63	Feb. 27	Dal.	2-6	W W	38-16-8
64	Mar. 1	Chi. Van.	2-1 5-1	W	39-16-8 40-16-8
65	Mar. 1 Mar. 3 Mar. 5	at Mtl.	7-3	W L T	37-14-8 38-14-8 38-15-8 38-16-8 39-16-8 40-16-8 41-17-8 41-17-9 41-18-9 42-18-9 43-18-9
66	Mar 6	at Wash.	3-6	Ē	41-17-8
67 68	Mar 12	Ana.	2-2	ł.	41-17-9
69 70	Mar. 14	Cgy. Pitt. Det.	6-3	W W	42-18-9
70	Mar. 16	Det.	4-2	W	43-18-9
71 72 73 74	Mar. 9 Mar. 12 Mar. 14 Mar. 16 Mar. 18 Mar. 21 Mar. 23 Mar. 25	Van. Ana.	11-1-2-0-2-3-4-2-2-3-3-3-2-2-3-3-3-2-2-3-2-2-2-2-2-2-2-2-2-2-2-2-2-2-2-2-2-2-2-2	W	AA_18_Q
73	Mar. 23	at Phila.	0-2	L	45-18-9 45-19-9
74	Mar. 25	at Hart.	4-0	W	46-19-9
75 76	Mar. 26	at Det.	5-6*	Ļ	46-20-9
77	Mar. 26 Mar. 29 Apr. 2	iui. at Cov	2-3 5-1	W	40-21-9 47-21-9
78	Apr. 4	Tor. at Cgy. at SJ	6-7*	Ĺ	47-22-9
79	Apr. 6	Phx. SJ	2-1	W	48-22-9
80 81	Apr. 9 Δpr. 11	SJ at Dal.	5-6* 2-3 5-1 6-7* 2-1 1-4 2-1 2-4	W L W L W L W L	46-19-9 46-20-9 46-21-9 47-21-9 47-22-9 48-22-9 48-23-9 49-23-9 49-24-9
82	Apr. 11 Apr. 13	LA	2-4	Ĺ	49-24-9

1997-1998 COLORADO AVALANCHE

39-26-17, 95 points, 1st Pacific Div.

39-20-17, 95 points, 1st Pacific Div.						
GM	DATE	OPP.	SCORE	W/L	REC.	
1	Oct. 1	Dal.	2-2	Т	0-0-1	
2	Oct 3	at Cgy.	4-1	W	1-0-1	
2 3 4	Oct. 5	at Edm.	3-0	W	2-0-1 3-0-1	
5		Bos. SJ	3-2	W	3-0-1 4-0-1	
6	Oct. 11	Phx.	3-2 3-3 6-2	T	4-0-2	
6	Oct. 15	at Edm.	6-2	w	5-0-2	
8	Oct. 9 Oct. 11 Oct. 15 Oct. 17 Oct. 19 Oct. 22	at Cgy. at Van.	5-6* 4-4	W T W L T	5-0-2 5-1-2 5-1-3	
9 10	Oct. 19	at Van.	4-4	T	5-1-3 6-1-3	
11	Oct 24	Wash.	3-3	T	6-1-4	
11 12 13	Oct. 24 Oct. 25 Oct. 28	Car. at Dal. Buff.	4-3 3-3 1-3 3-2	Ĺ	6-2-4	
13	Oct. 28	Buff.	3-2	W	7-2-4	
14	Oct. 30 Nov. 1 Nov. 5	at St. L	2-2 3-3 2-4	W T L W T	7-2-5	
15 16	Nov. 5	NYR	2-4	i .	7-3-6	
17		Cgy. NYR St. L	4-1	Ĺ W	6-1-4 6-2-4 7-2-4 7-2-5 7-2-6 7-3-6 8-3-6 9-3-6	
18	Nov. 11		2-0 2-1	W	9-3-6	
19 20	Nov. 13 Nov. 14	at N I	1-4	W	10-3-6	
21	Nov. 16	at Phila. at NJ at NYR	1-4 1-4	Ĺ	10-3-6 10-4-6 10-5-6	
22	Nov. 11 Nov. 13 Nov. 14 Nov. 16 Nov. 18 Nov. 21 Nov. 23 Nov. 26 Nov. 28 Nov. 29 Dec. 2	at Wash	3-1 1-2* 3-3 3-2 3-2 4-2	L L T W	10-5-6 10-5-7 11-5-7 11-6-8	
23	Nov. 21	Tor. LA at TB	3-1	W	11-5-7	
24 25	Nov. 26	at TB	3-3	L	11-6-8	
26	Nov. 28	at Fla. at Car.	3-2	W	12-6-8 13-6-8	
27 28	Nov. 29	at Car. Edm.	3-2	W	13-6-8 14-6-8	
29		at Chi.	2-1	W	15.6.8	
30 31	Dec. 6 Dec. 8 Dec. 10 Dec. 12 Dec. 13 Dec. 15 Dec. 17 Dec. 19	Van.	6-4 2-4 2-2 1-3 5-2 3-2 2-2 3-3	W	16-6-8 16-7-8 16-7-9 16-8-9	
31	Dec. 8	at Mtl.	2-4	L	16-7-8	
32 33	Dec. 10	at Tor. at Cgy.	1-3	ł.	16-7-9	
34	Dec. 13	at Van.	5-2	L W	17-8-9	
34 35 36	Dec. 15	Tor.	3-2	W	18-8-9	
36	Dec. 17	Det. Pitt	2-2	ļ.	18-8-10 18-8-11	
38 39	Dec. 23	Pitt. LA	5-1	w	19-8-11	
39	Dec. 27	at Edm.	5-1 5-1 1-1	W	20-8-11	
40 41	Dec. 23 Dec. 27 Dec. 29 Dec. 31 Jan. 2 Jan. 3	Mtl. NYI	1-1	W T W W T W L T T W W T L L L W	19-8-11 20-8-11 20-8-12 21-8-12 21-8-13 22-8-13 22-9-13 22-9-14 22-9-15 23-9-15 24-9-15	
42	Jan. 2	at Buff.	3-1 2-2	T	21-8-12	
42 43	Jan. 3	at Pitt.		W	22-8-13	
44 45	Jan. 6 Jan. 8	Cgy. Van.	1-3 4-4 3-3 3-1 2-0	Ļ	22-9-13	
46	Jan. 10	Ott	3-3	†	22-9-14	
47	Jan. 12	Fla.	3-1	W	23-9-15	
48	Jan. 14	at Ana.	2-0	W	24-9-15	
49 50	Jan 21	SJ at Dal.	2-2 2-3 3-4 2-3	i .	24-9-16	
51 52	Jan. 22	Ana.	3-4	Ĺ	24-10-16 24-11-16 24-12-16	
52	Jan. 24	Dal.	2-3	L	24-12-16	
53 54	Jan. 26	Edm.	2-1* 6-1	W	25-12-16	
55	Jan. 31	at SJ	2-5 2-1	Ľ W	26-13-16	
56	Feb. 2	Van. at SJ at Van.	2-1	W	27-13-16	
57 58	Feb. 7	Chi. Phila.	4-2 3-2	W	28-13-16	
59	Feb. 25	at Phx.	4-2	W	30-13-16	
60	Jan. 10 Jan. 12 Jan. 14 Jan. 21 Jan. 21 Jan. 22 Jan. 24 Jan. 28 Jan. 31 Feb. 2 Feb. 5 Feb. 7 Feb. 25 Feb. 26 Feb. 28 Mar. 2 Mar. 4	Phx.	3-0	W	25-12-16 26-12-16 26-13-16 27-13-16 28-13-16 29-13-16 30-13-16 31-13-16 31-14-16 31-15-16 32-15-16 32-16-16	
61 62 63	Mar 2	Chi. Edm.	0-4	L	31-14-16	
63	Mar. 4	at Tor.	5-3	W	32-15-16	
64	Mar. 5	at Ott.	2-4	L	32-16-16	
65 66	Mar. 7 Mar. 9	at NYI TB	4-5* 5-3 2-4 4-2 1-2 3-2 2-5	W	33-16-16 33-17-16 34-17-16	
67	Mar. 11	St. L	3-2	w	34-17-16	
68	Mor 14	at LA	2-5	L	34-18-16	
69 70	Mar. 15	at Ana.	3-5 4-3	L	34-19-16	
71	Mar. 15 Mar. 19 Mar. 21 Mar. 26 Mar. 28	at Ana. at Phx. at SJ	2-0	W	36-19-16	
71 72 73 74 75 76	Mar. 26	NJ	2-0 0-2 5-3	Ĺ	36-20-16	
73	Mar. 28	Ana. at Bos.	5-3	W	37-20-16	
75	Apr. 1	at Bos. at Det.	0-2	Ĺ	37-22-16	
76	Mar. 30 Apr. 1 Apr. 2	at Chi	1-2	Ĺ	37-23-16	
77 78	Apr. 4 Apr. 6	at St. L	1-4		37-24-16	
78 79	Apr. 6 Apr. 11	at St. L LA at LA	1-4 0-2 1-2 1-4 1-3 3-4	Ĺ	34-17-10 34-18-16 34-19-16 35-19-16 36-20-16 37-20-16 37-21-16 37-22-16 37-23-16 37-24-16 37-25-16 37-25-16	
80	Apr. 11 Apr. 13 Apr. 16 Apr. 18	at Ana.	2-2	L T W	37-26-17	
81	Apr. 16	SJ	4-1	W	38-26-17 39-26-17	
82	лрг. 18	Det.	4-3	VV	J9-20-1/	

*Overtime Decision

82 Apr. 18 Dal.

*Overtime Decision

1998-1999 COLORADO AVALANCHE

44-28-10 98 pts 1st Northwest Div

44-28-10	, 98 pts	, 1st No	orthw	est Div.
GM DATE 1 Oct. 10 2 Oct. 12 3 Oct. 14 4 Oct. 15 5 Oct. 18 6 Oct. 24	OPP. Ott. Buff. Bos. at Phx. at LA Edm. Phx.	SCORE 3-4 0-3 0-3 2-5 5-5	W/L L L L	REC. 0-1-0 0-2-0 0-3-0
8 Oct. 29 9 Oct. 31 10 Nov. 2 11 Nov. 4 12 Nov. 6 13 Nov. 8 14 Nov. 15 15 Nov. 13 16 Nov. 15 17 Nov. 17 18 Nov. 22 20 Nov. 22 21 Nov. 22	SJ at Nash. at Car. at Tor. at Edm. at Cgy. at Phx. TB at Van. NYI Van. at Mtl. at Edm. NJ Det.	1-5 4-2 2-3 3-2 5-2 1-3 1-1 5-2 0-3 2-3 4-2 2-1 2-1 2-1 2-1 2-1 2-1 2-1 2-1 2-1 2	W L W L W L W L W W W W W W W W W W W W	0-4-0 0-4-1 1-4-1 1-5-1 2-5-1 2-6-1 3-6-1 3-7-1 4-8-1 4-8-2 5-8-2 7-9-2 8-10-2 8-11-2 10-11-2 11-11-2 13-11-2
23 Dec. 4 24 Dec. 5 25 Dec. 8 26 Dec. 9 27 Dec. 11 29 Dec. 12 29 Dec. 17 30 Dec. 12 31 Dec. 22 32 Dec. 22 33 Dec. 24 34 Dec. 22 36 Dec. 23 36 Dec. 23 36 Dec. 24 37 Jan. 2 38 Jan. 4 40 Jan. 9 41 Jan. 10 42 Jan. 12 44 Jan. 19 44 Jan. 19 45 Jan. 2 46 Jan. 21 46 Jan. 27 47 Jan. 2	Fla.	3-5 0-0 1-2 1-2 4-2 0-1 2-4 2-1 4-2 3-6 4-3 2-2 2-3 3-2* 4-1 2-0 5-4 4-2 4-3		13-11-2 13-11-2 13-12-2 13-12-3 13-13-3 13-14-3 14-16-3 14-16-3 15-16-3 16-16-3 16-18-3 17-18-4 17-18-4 19-19-4 20-19-4 20-19-4 21-19-4 22-19-4
48 Jan. 30 49 Feb. 2 50 Feb. 3 51 Feb. 5 52 Feb. 7 53 Feb. 9 54 Feb. 13 55 Feb. 14 56 Feb. 22 58 Feb. 22 59 Feb. 25 60 Feb. 27 61 Mar. 1 62 Mar. 3 63 Mar. 4 64 Mar. 7 65 Mar. 9 65 Mar. 9 66 Mar. 9	at Bos. at Buff. at Det. at Cgy. Phix. Phila. at Nash. at Dal. Van. Pitt. Nash. at TB at TB at Pitt. at Wash.	6-2 5-0 3-2 5-3 3-0 1-2 1-4 4-4 4-4 4-4 2-3 3-1 7-5 3-1 3-1	W W W W W W L L T T T L W L W L W W W L W W W W	22-19-4 23-19-4 24-19-4 25-19-4 26-19-4 27-19-4 29-21-4 29-21-4 29-21-8 29-21-8 30-22-8 30-22-8 30-23-8 31-24-8 31-24-8 35-25-8 35-25-9 35-26-9 36-26-9
66 Mar. 14 67 Mar. 14 68 Mar. 18 69 Mar. 20 70 Mar. 21 71 Mar. 22 72 Mar. 23 73 Mar. 25 74 Mar. 31 76 Apr. 3 77 Apr. 5 78 Apr. 7 79 Apr. 11 80 Apr. 16 82 Apr. 18	Car. Chi. at Chi. at Chi. Wash. LA Cgy. at SJ Edm. LA Nash. at St. L at Cgy. at Edm. Dal.	3-2 5-5 3-4 5-2 3-1 7-2 3-3 3-2 5-2 4-1 4-2 1-5 1-5 2-1	W L W T L W W W T W W W W W W W W W W W	35-25-8 35-25-9 36-26-9 37-26-9 38-26-9 38-26-10 40-26-10 41-26-10 42-26-10 43-26-10 43-27-10 43-28-10 44-28-10

1999-2000 COLORADO AVALANCHE

42-28-11-1, 98 points, 1st Northwest Div.

	DATE	OPP.	SCORE		REC.
1	Oct. 5	at Nash.	3-2	W	1-0-0
2	Oct. 6	at Tor.	1-2	L	1-1-0
3	Oot 0	at Pitt.	3-3	L T	1-1-1
2 3 4	Oct. 10	at NYI	2-4	L	1-2-1
5	Oct. 11	at Bos.	3-3	T	1-2-2
5 6	Oct. 13	Bos.	3-2 1-2 3-3 2-4 3-3 2-1	L T W	2-2-2
7	Oct. 16	Ott.		W	3-2-2
7	Oct. 20	at Mtl.	2-1	W	4-2-2
9	Oct. 21	at Ott.	1-4	L	4-3-2
10	Oct. 10 Oct. 11 Oct. 13 Oct. 16 Oct. 20 Oct. 21 Oct. 23 Oct. 23	at Atl.	3-2*	W	5-3-2
11	Oct. 27	at Det.	3-5	L	5-4-2
11 12 13 14	Oct. 27 Oct. 28 Oct. 30 Nov. 3	at Phila.	4-5*	OL	5-5-2
13	Oct. 30	at Phila. Phx. St. L NYR at LA at Cgy. at Van.	3-5	L	5-6-2
14	Nov. 3	St. L	5-0	W	6-6-2
15 16	Nov. 5	NYK	4-1	W	7-6-2
17	Nov. 11 Nov. 13 Nov. 15 Nov. 17	at Carr	Z-0	L	0.70
10	Nov. 15	at Van	2.2	T	9-7-2
18 19	Nov. 17	Fla.	1.2	í .	8-8-3
20	Nov 19	ND/I	2-3	ī	8-9-3
20 21 22 23	Nov. 22	at Dal. LA	3-2*	w	9-9-3
22	Nov. 23	LA	2-6	Ë	9-10-3
23	Nov. 26		0-7	L	9-11-3
24	Nov. 27	Cgy.	7-1	W	10-11-3
24 25	Nov. 30	Cgy. at Van. at Edm. Car.	4-2	W	11-11-3
26 27	Dec. 1	at Edm.	1-3	L	11-12-3
27	Nov. 17 Nov. 19 Nov. 22 Nov. 23 Nov. 26 Nov. 27 Nov. 30 Dec. 1 Dec. 4	Car.	3-1	W	12-12-3
28	Dec. 6	Van.	5-2	W	13-12-3
29 30	Dec. 8	at SJ	2-4	L	13-13-3
31	Dec. 10	Van. at SJ at Ana. at Van.	2-1	W	15 10 0
33	Doc. 15	Ana.	2.4	i v	15-14-2
32 33 34	Dec. 17	at Det	2-5	ř.	15-15-3
34	Dec. 18	at Nash.	2-2	Ť	15-15-4
35	Dec. 20	at Nash. at Car.	4-2	W	16-15-4
36 37	Dec. 23	at Buff.	1-2	L	16-16-4
37	Dec. 27	St. L	5-1	W	17-16-4
38 39	Dec. 29	at Buff. St. L LA Edm.	4-2	W	1-1-10 1-1-1-1 1-1-2-1 1-1-2-2 2-2-2 2-2-2 2-2-2 2-2-2 2-2-2 2-3-2 2-3-2 2-3-2 2-3-2 2-3-2 2-3-2 2-3-2 3-3-2 3-3-2 3-3-2 3-3-3-2 3-3-3-3 3-3-3-3 3-3-3-3 3-3-3-3 3-3-3-3 3-3-3-3 3-3-3-3 3-3-3-3 3-3-3
40	Dec. 4 Dec. 8 Dec. 10 Dec. 12 Dec. 15 Dec. 15 Dec. 15 Dec. 20 Dec. 23 Dec. 27 Dec. 27 Dec. 29 Jan. 3 Jan. 5 Jan. 7		231-1-3-25-3-3-4-3-5-3-3-3-3-3-3-3-3-3-3-3-3-3-3-	W	10-16-5
41	lan 7	Mtl	4-0	W	20-16-5
42	Jan. 9	Mtl. at Chi.	3-5	i.	20-17-5
41 42 43		Nash.	4-2	W L W L OL L W W L L W W L W W L L T W L W W L W W L L T W L W W L	21-17-5
44 45 46 47	Jan. 13 Jan. 15 Jan. 17 Jan. 19 Jan. 21 Jan. 23 Jan. 25 Jan. 27 Jan. 29	Pitt. Chi.	4-3	WWWTTLWLLWTLWLLLTLLTLWW	22-17-5
45	Jan. 15	Chi.	3-1	W	23-17-5
46	Jan. 17	Phx. SJ	2-0	W	24-17-5
47	Jan. 19	SJ	0-0	Ţ	24-17-6
49	JdH. 21	at I A	3-3	1	24-17-7
50	Jan 25	at C I	1-3	W	25-19-7
51	Jan 27	at Chi	4-6	i v	25-10-7
50 51 52	Jan. 29	at Ana. at LA at SJ at Chi. at St. L	0-4	Ĺ	25-20-7
53 54 55 56 57 58 59 60	Feb. 1 Feb. 3 Feb. 8	Van.	2-1	W	26-20-7
54	Feb. 3	SJ	3-3	T	26-20-8
55	Feb. 8	Buff.	0-2	L	26-21-8
56	Feb. 10	Butt. Cgy. Det.	3-2	W	27-21-8
5/	Feb. 13	Det.	3-4	Ļ	27-22-8
58	Feb. 10 Feb. 13 Feb. 15 Feb. 17 Feb. 18	Det. at Wash. at NJ	1-2	Ļ	27-23-8
59	Feb. 17	at NyR	5-5	M/	27-23-9
61	Feb. 10	Dal.	1-2	VV.	28-24-0
62	Feb. 22	Atl. at St. L	3.4	ī	28-25-0
63	Feb. 25	at St. I	2-4	ĭ	28-26-9
61 62 63 64	Feb. 20 Feb. 22 Feb. 25 Feb. 27	at Dal.	1-1	Ť	28-26-10
65	Feb. 29 Mar. 2	Edm.	1-3	L	28-27-10
66	Mar. 2	NJ	5-0	W	29-27-10
65 66 67 68	Mar. 4	TB	4-1	W	30-27-10
68	Mar. 7	TB at Cgy. at Edm.	8-3	W	31-27-10
70	Mar. 10	at Eam.	4-2	W	32-27-10
69 70 71 72 73 74 75 76	Mar 1/	Phila. Ana.	4-2	W W T L W	3/1-27-10
72	Mar. 16	Nash.	2-2	Ť	34-27-11
73	Mar. 18	Det.	3-4	Ĺ	34-28-11
74	Mar. 20	Van.	2-3	L	34-29-11
75	Mar. 23	at Phx.	4-2	W	35-29-11
76	Mar. 4 Mar. 7 Mar. 10 Mar. 12 Mar. 14 Mar. 16 Mar. 18 Mar. 20 Mar. 23 Mar. 23	at Dal.	2-1*	W	16-16-5 20-16-5 20-16-5 20-16-5 20-16-5 20-16-5 20-17-
77 78	Mar. 27	Chi. Edm.	3-1	W	37-29-11
/8 70	Mar. 27 Mar. 29 Apr. 2 Apr. 5 Apr. 7	EOM. Dal	441 4352 4320 033 320 033 334 436 441 431 431 431 431 431 431 431 431 431	W	37-29-11 38-29-11 39-29-11 40-29-11
79 80	Apr. 2	Dal. at Edm.	3-2	W	40-29-11
81	Apr. 7	at Cgy.	3-1	W	41-29-11
82	Apr. 7 Apr. 9	Det.	3-2	W	41-29-11 42-29-11

2000-2001 **COLORADO AVALANCHE**

52-16-10-4, 118 pts, 1st Northwest Div.

JZ.	10 10	4, 110	рю, го	LIVOI	I II IVVGGE DIV.
GM	DATE	OPP.	SCORE	W/L	REC.
1	Oct. 4	at Dal.	2-2	Т	0-0-1-0
2	Oct. 7	at Fdm.	1-1	İ.	0-0-2-0
2	Oct. 10	at Cgy.	3-1	W	1-0-2-0
4	Oct. 12	at Van.	5-2	W	2-0-2-0
5	Oct. 14	Cbj.	3-1	W	3-0-2-0
6	Oct. 17	Cbj. at Wash at Cbj.	. 4-3* 5-1	W	3-0-2-0 4-0-2-0 5-0-2-0 6-0-2-0
8	Oct. 10	Fla.	5-1	W	6-0-2-0
9	Oct. 25	Nash.	2-1* 2-0	W	7-0-2-0
10	Oct. 26	at Chi.	2-0	W	7-0-2-0 8-0-2-0
11 12	Oct. 28	Edm.	4-2 0-4	W	9-0-2-0 9-1-2-0 9-2-2-0
12	Oct. 30	Phx.	0-4 3-4	Ë	9-1-2-0
13 14	Nov. 1	at Van.	5-4	L W	9-2-2-0
15	Nov. 7	Car. Minn.	2-0	W	11-2-2-0
16	Oct. 7 Oct. 10 Oct. 12 Oct. 12 Oct. 14 Oct. 17 Oct. 18 Oct. 20 Oct. 25 Oct. 26 Oct. 28 Oct. 30 Nov. 7 Nov. 7 Nov. 9	St. L	5-3 2-0 3-3	T	10-2-2-0 11-2-2-0 11-2-3-0
17	Nov. 11	Ana.	3-1 3-2* 3-0	W	12-2-3-0
18	Nov. 13	Pitt.	3-2*	W	13-2-3-0
19 20	NOV. 15	at Ana. at Phx.	3-0	W	14-2-3-0
20	Nov. 11 Nov. 13 Nov. 15 Nov. 16 Nov. 18 Nov. 22 Nov. 25 Nov. 29	at LA	3-6 4-6	L	14-3-3-0
21 22	Nov. 22	Chi	5-2	L W	15-4-3-0
23	Nov. 25	Cgy. Phx.	3-2*	W	16-4-3-0
24	Nov. 29	Phx.	2-1	W	17-4-3-0
25	Dec. I	Dal. at NYR	4-2 6-3	W	18-4-3-0
26 27	Dec. 5	at N.I	1-6	ľ	19-5-3-0
28	Dec. 1 Dec. 3 Dec. 5 Dec. 8	at NJ at TB	2.0	L W	12-2-3-0 13-2-3-0 14-2-3-0 14-3-3-0 14-4-3-0 15-4-3-0 17-4-3-0 18-4-3-0 19-5-3-0 20-5-3-0 21-5-3-0 21-5-5-0 21-5-5-0
29	Dec. 9	at Ha.	4-2	W	21-5-3-0
30 31	Dec. 11	TB	4-2 2-2 3-3	Ť T	21-5-4-0
32	Dec. 13	Phila. Det.	3-3	Ĺ	21-5-5-0
33	Dec. 19	Cav.	3-5 0-3 5-2 3-2*	ŀ	21-6-5-0 21-7-5-0 22-7-5-0
33 34	Dec. 21	Cgy. LA	5-2	L W	22-7-5-0
35	Dec. 23	Van.	3-2*	W	23-7-5-0 23-8-5-0
36 37	Dec. 26	at Nash.	2-5	L W	23-8-5-0 24-8-5-0
3/	Dec. 9 Dec. 11 Dec. 13 Dec. 15 Dec. 19 Dec. 21 Dec. 23 Dec. 26 Dec. 27 Dec. 29 Jan. 2	Edm. Nash.	2-5 3-2 3-1	W	24-8-3-0
38 39	Jan. 2	LA	6-2	W	25-8-5-0 26-8-5-0
40		S.I	6-2 2-2 2-2	Ť T	26-8-6-0
41	Jan. 6 Jan. 7 Jan. 10 Jan. 12 Jan. 14 Jan. 16 Jan. 20 Jan. 21 Jan. 26 Jan. 27 Feb. 1 Feb. 7	at Car. at Det. at Cbj.	2-2	T	26-8-7-0 26-8-7-1 27-8-7-1
42 43	Jan. /	at Det.	3-4* 4-2	OL W	26-8-7-1
44	Jan 12	at Minn.	5-0	W	28-8-7-1
45	Jan. 14	at Chi.	5-0 2-2 4-1	T	28-8-8-1
46	Jan. 16	NYI	4-1	W	29-8-8-1
47	Jan. 18	Van.	7-3	W	30-8-8-1
48 49	Jan. 20 Jan. 21	at SJ at Ana.	2-1 4-2	W	30-8-8-1 31-8-8-1 32-8-8-1 33-8-8-1 34-8-8-1 35-8-8-1 35-9-8-1 35-10-8-1 35-11-8-1
50	Jan. 26	Chi.	5-2	W	33-8-8-1
51	Jan. 27	at Nash.	5.1	W	34-8-8-1
52	Jan. 30	at SJ	3-1 3-5 1-3 3-5	W	35-8-8-1
53 54	Feb. 7	at Van. Wash.	3-5	L	35-9-8-1
55	Feb. 9	Cgy.	3-5	1	35-11-8-1
56	Feb. 10	St. L at Mtl.	3-4*	0L	35-11-8-2
57	Feb. 13	at Mtl.	3-4* 3-2* 1-4	W	35-11-8-2 36-11-8-2 36-12-8-2
58 59	Feb. 15	at Ott. at Tor.	1-4 5-5	L	36-12-8-2
60	Feb. 17	at Pitt.	5-1	w	37-12-9-2
61	Feb. 10 Feb. 13 Feb. 15 Feb. 17 Feb. 19 Feb. 21 Feb. 23 Feb. 25	Bos.	8-2	W	36-12-8-2 36-12-9-2 37-12-9-2 38-12-9-2 40-12-9-2
62 63	Feb. 23	Minn.	4.1	W	39-12-9-2
63	Feb. 25	Atl.	5-2 2-3*	W	40-12-9-2
64 65	Mar. 3 Mar. 4	Buff. at Phx.	5-0	OL W	40-12-9-3
66	Mar. 6	at Atl.	4-2	W	40-12-9-3 41-12-9-3 42-12-9-3
67		at Atl. at St. L	4-2 5-2	W	A3_12_Q_3
68	Mar. 10 Mar. 11 Mar. 13 Mar. 17 Mar. 18 Mar. 20	at Dal.	2-3* 3-2 3-6	OL	43-12-9-4 44-12-9-4 44-13-9-4
69 70	Mar. 11	Dal. NJ	3-2	W	44-12-9-4
71	Mar 17	Det.	5-3	W	45-13-9-4
71 72 73	Mar. 18	Minn.	5-3 4-3 4-1	W	45-13-9-4 46-13-9-4 47-13-9-4
73	Mar. 20	SJ	4-1	W	47-13-9-4
74 75	Mar. 22	at St. L	3-1	W	48-13-9-4 49-13-9-4
76	Mar 28	at Bos. at Edm.	4-2 1-4	L	49-14-9-4
77 78	Mar. 29	at Cgy.	1-0	W	50-14-9-4 50-15-9-4
78	Mar. 31	at Cgy. at LA	0-4	1	50-15-9-4
79	Mar. 22 Mar. 24 Mar. 28 Mar. 29 Mar. 31 Apr. 2	EUIII.	5-3	W	51-15-9-4
80 81	Apr. 4 Apr. 7 Apr. 8	Ana. at Det.	1-1 3-4	i .	51-15-9-4 51-15-10-4 51-16-10-4 52-16-10-4
82	Apr. 8	at Minn.	4-2	Ĺ	52-16-10-4
	p		-		

*Overtime Decision

2001-2002 **COLORADO AVALANCHE**

*Overtime Decision

2002-2003 **COLORADO AVALANCHE**

42-19-13-8, 105 points, 1st Northwest					orthwest Div
GM 1 2 3 4 5 6 7 8 9 10 11 12 13 14 15 16 7 7 18 19 20 12 22 22 24 24 26 7 28 28 30 31 32 32 33 34 34 5 6 6 7 8 9 10 11 12 13 14 15 16 6 7 7 17 27 37 27 37 27 37 37 38 39 30 30 30 30 30 30 30 30 30 30 30 30 30	DATE Oct. 9 Oct. 90 Oct. 14 Oct. 17 Oct. 20 Oct. 20 Oct. 20 Oct. 22 Oct. 23 Nov. 12 Nov. 15 Nov. 24 Nov. 6 Nov. 10 Nov. 25 Nov. 17 Nov. 25 Nov. 27 Nov. 21 Nov. 24 Nov. 18 Nov. 20 Nov. 21 Nov. 21 Nov. 21 Nov. 22 Nov. 23 Nov. 23 Nov. 23 Nov. 24 Nov. 25 Nov. 27 Nov. 27 Nov. 25 Nov. 27 Nov. 25 Nov. 27 Nov	OPP. Dal Bat LA. Bat L	SCORE 1.1.4.1.1.3.2.3.3.2.3.2.3.1.4.4.2.2.3.3.4.4.4.1.3.1.0.4.4.2.0.1.2.6.3.3.2.2.1.2.4.2.2.4.5.3.3.2.2.1.5.3.2.2.1.5.3.2.2.4.3.1.5.3.2.2.4.4.1.3.1.0.4.4.2.1.2.1.2.3.3.2.2.2.4.5.3.3.2.2.1.5.3.2.2.1.5.3.2.2.4.3.3.3.3.3.3.3.3.3.3.3.3.3.3.3.3	W.T. L. W.W. OLT. W.T. OLW. W.L. L.T. T.W.W.T. T.L. L.W.L. L.W.W. U.W.T. W.W.W.W.W.W.W.W.W.W.W.W.W.W.W.W.W.	REC. 0-0-1-0 0 -1-1-0 0 -1-1-1-0 1 -1-0 1 -1-
74 75 76 77 78 79 80 81 82	Mar. 22 Mar. 24 Mar. 25 Mar. 27 Mar. 29 Mar. 31 Apr. 2 Apr. 4 Apr. 6		8-1 3-4* 2-2 3-0 6-1 3-1 3-5 4-3* 5-2	W OL T W W W L	36-18-12-7 37-18-12-8 37-18-13-8 38-18-13-8 39-18-13-8 40-18-13-8 40-19-13-8 41-19-13-8 42-19-13-8

2003-2004 COLORADO AVALANCHE

40-22-13-7, 100 points, 2nd Northwest Div.

40-	40-22-13-7, 100 points, 2nd Northwest D					
GM	DATE	OPP.	SCORE	W/L	REC.	
1	Oct. 10 Oct. 12 Oct. 16 Oct. 18	Chi St.L	5-0	W	1-0-0-0	
2	Oct. 12	at Minn	1-2 5-2 3-6	L W	1-1-0-0 2-1-0-0	
4	Oct. 18	at Edm	3-6	L		
5	Oct. 21	Bos Edm	1-4 6-1	L W	2-3-0-0	
6 7	Oct. 21 Oct. 23 Oct. 25	at Nsh	5-3	W	2-3-0-0 3-3-0-0 4-3-0-0	
8	Oct. 26	Buff	5-3 1-3 4-2	L.		
9 10	Nov 1	Cgy at NJ	4-2 3-4	W	5-4-0-0	
11 12	Oct. 26 Oct. 28 Nov. 1 Nov. 2	at NYK	3-4 3-2* 4-4	W L W L	5-4-0-0 5-5-0-0 6-5-0-0 6-5-1-0	
12 13	Nov. 4	Minn Phx	4-4 2-1	T W	6-5-1-0	
14 15	Nov. 9	at Chi	4-3*	W	8-5-1-0	
15 16	Nov. 11	at Chi at SJ at Phx	4-3* 4-3 2-3*	W OL	9-5-1-0	
17	Nov. 9 Nov. 11 Nov. 13 Nov. 15 Nov. 18 Nov. 20	Dal	3-0	W	6-5-1-0 7-5-1-0 8-5-1-0 9-5-1-1 10-5-1-1 11-5-1-1 12-5-1-1	
18	Nov. 18	Ana	3-0 2-1* 4-3	W	11-5-1-1	
19 20	Nov. 20 Nov. 22	NYR LA	4-3 0-2	W	12-5-1-1	
21 22	Nov. 22 Nov. 24 Nov. 27	Nsh	0-2 2-3 6-5*	L W W	12-7-1-1	
22 23	Nov. 27	at Cgy at Edm	6-5* 4-1	W	13-7-1-1	
24	Nov. 28 Nov. 30 Dec. 4	N.I	1-1 2-2	T T	14-7-1-1	
25	Dec. 4	at S.I	2-2	T	14-7-3-1	
26 27	Dec. 6 Dec. 8	Cbj Wash	5-1 4-1	W W T	16-7-3-1	
28	Dec. 11	at Van	1-1 1-1	Ţ	16-7-4-1	
29 30	Dec. 13 Dec. 17	at Cgy Minn	1-1 2-3	T	12-6-1-1 12-7-1-1 13-7-1-1 14-7-1-1 14-7-2-1 14-7-3-1 15-7-3-1 16-7-3-1 16-7-4-1 16-7-5-1 16-8-5-1	
31	Dec. 8 Dec. 11 Dec. 13 Dec. 17 Dec. 19 Dec. 20 Dec. 26 Dec. 27	at Ana	2-3 0-1	L T T W		
32 33 34	Dec. 20	at LA at St. L	3-3 3-3 3-2*	T	16-9-6-1	
34	Dec. 27	Phila	3-2*	W	17-9-7-1	
35 36	Dec. 29	Van	2-3 2-1	L	17-10-7-1	
37	Dec. 29 Dec. 31 Jan. 2	at Cgy at Van	4-2	W	16-9-5-1 16-9-6-1 16-9-7-1 17-9-7-1 17-10-7-1 18-10-7-1 19-10-7-1	
38 39	Jan. 4 Jan. 6	Minn	3-1	W	20-10-7-1	
40		Cbj at Nsh	6-0 3-4*	0L	19-10-7-1 20-10-7-1 21-10-7-2 22-10-7-2 23-10-7-2 24-10-7-2 25-10-7-2 25-11-7-2 26-11-7-2 27-11-8-2 28-11-8-2	
41 42	Jan. 10 Jan. 11 Jan. 13 Jan. 15 Jan. 17 Jan. 19 Jan. 21 Jan. 22 Jan. 24	at Dal at Chi	4-2 5-4*	W	22-10-7-2	
43	Jan. 13	Ana	2.1	W	24-10-7-2	
44 45	Jan. 15	Dal	4-1 1-2 5-4*	W	25-10-7-2	
45 46	Jan. 17 Jan. 19	SJ at TB	1-2 5-4*	Ľ W	26-11-7-2	
47	Jan. 21	at Fla	6-5 1-1 5-3	W	27-11-7-2	
48 49	Jan. 22	at Atl at Pitt	1-1 5-3	T W	27-11-8-2 28-11-8-2	
50	Jan. 27 Jan. 29 Jan. 30 Feb. 3 Feb. 5	Edm	3-1 3-3 3-4* 3-1	W	29-11-8-2	
51 52	Jan. 29	at LA at Ana	3-3	W T OL	29-11-9-2	
53	Feb. 3	Car	3-1	W	30-11-9-3	
54 55	Feb. 5	Det NYI	2-3*	ÖL T	30-11-9-4	
56	Feb. 12	at St. L at Det	1-1 4-0 5-2	w	31-11-10-4	
57 58	Feb. 14	at Det Van	5-2 0-1	W	32-11-10-4	
59	Feb. 18	Edm	1-5 1-5	Ĺ	32-13-10-4	
60	Feb. 10 Feb. 12 Feb. 14 Feb. 16 Feb. 20 Feb. 22 Feb. 24 Feb. 26 Feb. 28	at Dal at Minn	1-5 3-1	W W L L W L T	29-11-9-2 29-11-9-3 30-11-9-3 30-11-9-4 30-11-10-4 31-11-10-4 32-11-10-4 32-13-10-4 32-14-10-4 33-14-10-4	
61 62	Feb. 24	Cav	0-2	L	33-14-10-4	
62	Feb. 26	Cgy St. L at Cbj	0-2 2-2 4-5*	T	33-14-10-4 33-15-10-4 33-15-11-4 33-15-11-5	
64 65	Mar. 1	TB	0-3 5-5	UL I	33-15-11-5	
66	Mar. 3	Van	5-5	OL L T W L	33-16-12-5	
67 68	Mar. 5 Mar. 7	SJ Cav	5-1 1-7	VV I	34-16-12-5	
69	Mar. 8	Cgy at Van at Edm	9-2	W	35-17-12-5	
70 71	mar. 10 Mar. 12	at Edm at Phx	9-2 3-2* 3-2	W	36-17-12-5 37-17-12-5	
71 72 73 74	Mar. 14	Phx	4-1	W	38-17-12-5	
73 74	Mar. 16 Mar. 18	at Mtl at Ott	2-4 0-2	L	38-19-12-5	
75	Mar. 1 Mar. 3 Mar. 5 Mar. 7 Mar. 8 Mar. 10 Mar. 12 Mar. 14 Mar. 16 Mar. 18 Mar. 20 Mar. 23	at Ott at Tor	2-5 2-2	Ľ L L T	33-16-11-5 33-16-12-5 34-16-12-5 34-17-12-5 35-17-12-5 36-17-12-5 38-17-12-5 38-17-12-5 38-19-12-5 38-20-12-5 38-20-13-5	
76 77	Mar. 25	Chi Det	2-2 1-3	i	38-21-13-5	
77 78	Mar. 25 Mar. 27 Mar. 29	at Det	1-3	L L W	38-21-13-5 38-22-13-5 39-22-13-5	
79 80	Mar. 31	LA at Minn	2-1 4-5*	OΙ	39-22-13-5 39-22-13-6	
81	Mar. 31 Apr. 2 Apr. 4	at Cbj	4-5* 4-2 1-2*	W	39-22-13-6 40-22-13-6 40-22-13-7	
82	Αμг. 4	Nsh [']	1-2	0L	40-22-13-/	

*Overtime Decision **Shootout Result

2005-2006 COLORADO AVALANCHE

43-30-9, 95 points, 2nd Northwest Div.

43-	30-9, 9	5 point	s, 2nd	Nort	nwest Di
GM	DATE	OPP.	SCORE	W/L	REC.
1	Oct. 5	at Edm	3-4	L	0-01-00
2	Oct. 8	at Dal	3-2	۱۸/	1-01-00
3	Oct 10	Cav	7-3	W	2-01-00
4	Oct. 10 Oct. 12	Cgy Nash.	4-5	i .	1-01-00 2-01-00 2-02-00
5	Oot 14	Chi.	3-2 7-3 4-5 2-3	0**	2-02-01
6	Oct. 19	I A	4-5	Ĭ	2-03-01
2 3 4 5 6 7	Oct. 21	at Edm	7-1	W	2-02-00 2-02-01 2-03-01 3-03-01
8	Oct. 19 Oct. 21 Oct. 22	at Van	2-4-5 7-1 4-6 4-3 4-3 5-2 5-3 5-1 2-2 3-3 2-3 5-6 2-5 6-3 6-3 6-3 6-3 6-3 6-3 6-3 6-3 6-3 6-3	W L O*** L W W W W W W W W W W W W W W W W W	3-04-01
9	Oct. 25	Edm	5-3	W	4-04-01
10	Oct. 27	Van.	6-2	W	5-04-01
11 12 13	Oct. 25 Oct. 27 Oct. 29 Nov. 3	Van. Ana.	4-3	W*	3-04-01 4-04-01 5-04-01 6-04-01 7-04-02 8-04-02 9-04-02 9-05-02
12	Nov. 3	Ana.	4-3	W	7-04-01
13	IVUV. O	Dal. SJ	2-3	0**	7-04-02
14 15 16	Nov. 8	SJ	5-2	W	8-04-02
15	Nov. 10	at Van	5-3	W	9-04-02
16	Nov. 10 Nov. 12 Nov. 14 Nov. 16 Nov. 18 Nov. 19 Nov. 21 Nov. 23 Nov. 25 Nov. 27 Nov. 29 Nov. 30 Dec. 4	at Van at Cgy	3-5	L	9-05-02
17	Nov. 14		2-5	L.	9-06-02
18 19	Nov. 16	at Phx at Ana at LA	3-1	W	10-06-02
19	NOV. 18	at Ana	3-2	VV	11-06-02
20	Nov. 19	at LA	3-4	L 0**	11-07-02
21 22	Nov. 21	Cgy at Det	2-3	U	11 00 00
22	Nov. 25	at Cbj	5-7	L I	10 00 00
23 24	Nov. 23	Van.	6-2	\V/	12-00-03
25	Nov. 20	at Edm	3-2	W/	14-08-03
26	Nov. 20	at Van	2-5	ï	14.00.03
26 27 28	Dec 4	at Edm. at Van. Buff.	4-6	ĭ	14-10-03
28	Dec. 7	Bos.	4-1	W	15-10-03
29	Der Q	at N.I	4-3 3-4 2-6	W**	16-10-03
30	Dec. 10 Dec. 12	at Pit.	3-4	Ĺ	16-11-03
31	Dec. 12	Ott.	2-6	L	16-12-03
32 33 34	Dec 17	at NYI	4-5	L	16-13-03
33	Dec. 18	at NYR	2-1	W	17-13-03
34	Dec. 18 Dec. 20 Dec. 22 Dec. 23	at NYR at Nash.	4-5 2-1 2-3 4-3 3-5 7-4	L	17-14-03
35	Dec. 22	Minn.	4-3	W	18-14-03
36 37	Dec. 23	at Minn.	3-5	L	18-15-03
37	Dec. 26	Phx LA at SJ	7-4	W	10-06-02 (19-06-02) (1
38 39	Dec. 28	LA	3-5 2-5 5-2 3-0 4-2 3-2	Ļ	19-16-03
39	Dec. 30	at SJ	2-5	L	19-17-03
40	Dec. 30 Dec. 31 Jan. 3 Jan. 5 Jan. 7	at Phx	5-2	VV	20-17-03
41 42 43	Jan. 3	Nash. at Minn.	3-0	VV	21-17-03
42	Jan 7	Cbj	4-2	VV \\/**	22-17-03
40	Jan. 9		G 1	VV \//	24 17 02
44 45 46 47	Jan 11	Mtl.	6-1 2-1 4-3 5-3 2-4 3-4 7-4 2-3 3-4 3-2 3-4	VV VA/	25-17-03
46	Jan. 11 Jan. 14	at Phil.	4-3	\//*	26-17-03
47	Jan. 14 Jan. 17 Jan. 19 Jan. 21 Jan. 24 Jan. 26 Jan. 28	Tor	5-3	W	27-17-03
48	Jan. 19	Tor. at Chi.	2-4	i .	27-18-03
49	Jan. 21	Det. Cgy Dal.	3-4	Ĺ	27-19-03
50 51 52 53 54	Jan. 24	Cav	7-4	W	28-19-03
51	Jan. 26	Dăĺ.	2-3	0**	28-19-04
52	Jan. 28 Jan. 31 Feb. 2	Van. Minn.	3-4	0**	28-19-05
53	Jan. 31	Minn.	3-2	W	29-19-05 29-19-06
54	Feb. 2	at Nash.	3-4	0*	29-19-06
55		Det.	0-3	L	29-20-06
56 57 58	Feb. 7 Feb. 9	Edm. at Minn. at Cbj	0-3 5-2 2-1	W	30-20-06
5/	Feb. 10	at Minn.	4-1	VV	31-20-06
50	Feb. 10	at Det.	2.6	VV	22 21 00
59 60	Feb. 12 Feb. 28 Mar. 2	Minn	3-6 4-2	\A/	32-21-00
61	Mar 2	Minn. Cbj	1.0	W/	34-21-06
62	Mar 4	at Dal.	1-0 3-5	ï	34-22-06
63	Mar. 5	at Minn	3-5	ĭ	34-23-06
64	Mar. 5 Mar. 7	at St. L at Chi.	3-5 2-1	W**	35-23-06
65	Mor O	at Chi.	2-1 3-0 3-4 5-6 5-0	W	36-23-06
66	Mar. 12 Mar. 13 Mar. 19	Cay	3-0	W	37-23-06
67	Mar. 13	at Cgy	3-4	L	37-24-06
68	Mar. 19	at SJ	5-6	L	37-25-06
61 62 63 64 65 66 67 68 69 70	Mar. 13 Mar. 19 Mar. 20 Mar. 22 Mar. 25 Mar. 26 Mar. 28	Cgy at Cgy at SJ at LA	5-0	W	29-19-06 30-20-06 31-20-06 32-20-06 32-21-06 33-21-06 34-21-06 34-23-06 37-23-06 37-23-06 37-23-06 37-25-06 38-25-07 39-25-07 39-25-08 40-25-08
70	Mar. 22	at Ana.	4-5	0*	38-25-07
71 72 73	Mar. 25	at St. L	3-2	W*	39-25-07
72	Mar. 26	Edm.	3-4	0**	39-25-08
/3	Mar. 28	Ana.	4-3	W	40-25-08
74	Mar. 31 Apr. 3 Apr. 5	at Cgy Chi. SJ St. L	3-6	L	40-26-08
/5 76	Apr. 3	UNI.	4-3	۷V	41-20-08
77	Apr. 5	OJ	1-2	L M	41-27-08
75 76 77 78	Apr. 8 Apr. 9	St. L Minn.	4-5 3-2 3-4 4-3 3-6 4-3 1-2 4-2 2-5	VV I	42-21-UB
79	Apr. 11	Phx		W	43-28-09
80	Anr 13	at Cov	0-2	ï	43-29-08
81	Apr. 15	at Cgy at Van.	3-4	0*	43-29-09
82	Apr. 11 Apr. 13 Apr. 15 Apr. 17	at Edm.	0-2 3-4 2-4	;;;;;;;;;;;;;;;;;;;;;;;;;;;;;;;;;;;;;;	40-26-08 41-27-08 42-27-08 42-28-08 43-28-08 43-29-08 43-29-09 43-30-09

2006-2007 COLORADO AVALANCHE

44-31-7, 95 points, 4th Northwest Div.

44-31-7, 95 points, 4th Northwest L					west Div	
	GM	DATE	OPP.	SCORE	W/L	REC.
	1	Oct. 4	Dal	2-3 2-3 3-2	0*	00-00-01
	ż	Oct. 5	at Minn	2.3	0*	00 00 01
	2	Oct. 8	Van	2.2	W	01-00-02
	1	Oct. 14	Edm	3-4	Ľ	00-00-02 01-00-02 01-01-02
	5	Oct. 14	Chi	3-5	ī	01-02-02
	6	Oct. 10	at Tor	4-1	W	02-02-02
	2 3 4 5 6 7	Oct. 14 Oct. 16 Oct. 18 Oct. 19	at Ott	4-1 2-1	w	03-02-02
	8	Oct. 21	at Mtl	5-8	i .	03-03-02
	9	Oct. 23	I A	6-1	W	04-03-02
	10	Oct. 21 Oct. 23 Oct. 25	Wash	3-5	L	04-04-02
	11		Minn	4-1	W	05-04-02
	11 12 13 14 15	Nov. 1 Nov. 2	at Cbj	5-3	LWWLWWLWLLLLW	01-02-02 01-02-02 03-03-02-02 03-03-02 04-03-02 04-04-02 05-04-02 06-04-02 07-05-02 07-06-02 07-09-02 08-09-02 09-09-02 09-10-02
	13	Nov. 2	at St. L	1-4	L	06-05-02
	14	Nov. 4 Nov. 7 Nov. 11 Nov. 13 Nov. 15 Nov. 17 Nov. 18 Nov. 20 Nov. 22	Van	3-2 5-6	W	07-05-02
	15	Nov. 7	LA	5-6	L	07-06-02
	16	Nov. 11	at Nash	0-1 1-2 3-4 3-0	L	07-07-02
	17 18	Nov. 13	Edm SJ	1-2	Ļ	07-08-02
	19	NOV. 15	at Cbj	3-4	L	07-09-02
	20	Nov. 17	at Minn	2-1	VV VA/**	00-09-02
	21	Nov. 10	at Dal	4-5	VV.	09-09-02
	21 22 23 24	Nov. 20	Ana	4-5 3-2	W**	10-10-02
	23	Nov. 25	Van	4-1	w	11_10_02
	24	Nov. 28	at Cov	2-5	i.	11-11-02
	25	Nov. 30	at Cgy at Edm	7-3	w	12-11-02
	26	Dec. 2	at Van	1-2	i .	12-12-02
	26 27	Nov. 25 Nov. 28 Nov. 30 Dec. 2 Dec. 5 Dec. 7	Cbj at SJ	2-5 7-3 1-2 0-3 5-2	Ē	12-13-02
	28	Dec. 7	at SJ	5-2	W	13-13-02
	29	Dec. 9	at I A	4-5	L	13-14-02
	30	Dec. 9 Dec. 11 Dec. 13	Car St. L	4-5 5-2	W	10-10-02 11-10-02 11-11-02 12-11-02 12-12-02 12-13-02 13-13-02 13-14-02 14-14-02 15-14-02
	31	Dec. 13	St. L	4-1	W	15-14-02
	32 33 34 35	Dec. 15 Dec. 17 Dec. 19 Dec. 23 Dec. 27	Edm	4-1 1-2	W	16-14-02
	33	Dec. 17	at Chi at Edm	1-2	L.	16-15-02
	34	Dec. 19	at Eam Chi	/-b	VV	17-15-02
	35	Dec. 23	Dal	3-2	W	18-15-02
	36 37	Dec. 20	C+ I	7-6 3-2 4-5 2-4	ŀ	16-14-02 16-15-02 17-15-02 18-15-02 18-16-02 18-17-02
	38	Dec. 29 Dec. 30 Jan. 1 Jan. 5	St. L at St. L	0-2 5-3 4-2	W W** L W** W L W W U L W W U L W W W W U L W W W W W W W W W W W W W W W W W W W	18_18_02
	38 39	.lan 1	at Nash	5-3	W	18-18-02 19-18-02
	40	Jan. 5	TB	4-2	w	20-18-02
	41 42 43	Jan 6	at Minn	2-1 3-4 3-7	W W*** L W** L W W C C W L L W W L L W W L L W W L L W W W W	20-18-02 21-18-02 21-18-03 21-19-03
	42	Jan. 6 Jan. 9	Det Cgy at Ana at SJ	3-4	0**	21-18-03
	43		Cay	3-7	Ĺ	21-19-03
	44	Jan. 13 Jan. 15 Jan. 17 Jan. 20 Jan. 26 Jan. 28 Jan. 30 Feb. 1 Feb. 3	at Ana	3-2 1-3 4-3 3-1	W**	21-19-03 22-19-03 22-20-03 23-20-03 24-20-04 24-21-04 25-21-04 25-22-04
	45 46	Jan. 15	at SJ	1-3	L	22-20-03
	46	Jan. 17	Phx	4-3	W	23-20-03
	47	Jan. 20	Det	3-1	W	24-20-03
	48	Jan. 26	Phx	4-5 1-3 4-3 3-5 2-3	0	24-20-04
	49	Jan. 28	at Det	1-3	L	24-21-04
	50 51	Jan. 30	Nash Minn	4-3	W	25-21-04
	52	Feb. 2	Edm	3-3	ŀ	25-22-04
	52 53	Eob 6	Edm Fla	5.4	\//*	25-23-04 26-23-04 26-24-04 26-25-04
	54	Feb. 6 Feb. 8	Atl	3-6	i v	26-24-04
	55	Feh 11	at Dal	5-4 3-6 5-7	ī	26-25-04
	56	Feb. 13	Ana	2-0	W	27-25-04
	57	Feb. 15	at Cov	7-5	W	28-25-04
	58	Feb. 17	at Cgy	2-5	L	28-26-04
	59	Feb. 13 Feb. 15 Feb. 17 Feb. 18 Feb. 20 Feb. 22 Feb. 24 Feb. 25 Feb. 27	at Cgy at Cgy at Van	2-0 7-5 2-5 4-5 4-3	L	26-25-04 27-25-04 28-25-04 28-26-04 28-27-04 29-27-04 29-28-04
	60 61	Feb. 20	Cgy Minn	4-3	W	29-27-04
	61	Feb. 22	Minn	3-4	L	29-28-04
	62 63	Feb. 24	at LA	5-6 3-5 3-2	0**	29-28-05
	63	Feb. 25	at Ana	3-5	L	29-29-05
	64 65	PBD. 27	Cbj at Chi	3-Z	W	30-29-03
	66	Mar. 1 Mar. 4	at Det	6-1 4-3 2-0	VV	31-29-03
	66 67	Mar. 6	at Bos	2-0	W	33_20_05
	68	Mar 7	at Buff	3-2	w	34-29-05
	68 69	Mar. 7 Mar. 11	at Minn	2-3	0*	34-29-06
	70		Cav	3-2 2-3 3-2 6-3 4-3 5-1 3-4 5-4 0-3 4-3 2-1	W 0* W W* W* W* W**	29-28-05 29-28-05 30-29-05 31-29-05 33-29-05 33-29-05 34-29-06 36-29-06 36-29-06 38-29-07 39-30-07 40-30-07 40-30-07 42-30-07
	70 71 72 73	Mar. 17	at Phx	6-3	W	36-29-06
	72	Mar. 18	SJ	4-3	W*	37-29-06
	73	Mar. 14 Mar. 17 Mar. 18 Mar. 21 Mar. 23 Mar. 25 Mar. 27 Mar. 29	at Edm	5-1	W	38-29-06
	74 75	Mar. 23	at Edm	3-4	0**	38-29-07
	75	Mar. 25	at Van	5-4	W**	39-29-07
	76	Mar. 27	Van	0-3	L	39-30-07
	77 78	Mar. 29 Mar. 31 Apr. 3	at Phx	4-3	W	40-30-07
	78 79	IVIAL 31	Minn at Cgy	2-1 4-3	W	41-30-07
	79	Apr. 5	at Von	4-3	W	42-30-07
	80 81	Apr. 5 Apr. 7 Apr. 8	at Van Nash	3-1 2-4 6-3	W L W	43-30-07 43-31-07 44-31-07
	82	Anr 8	Cgy	6-3	w	44-31-07
	JL	, pr. 0	-gy	0 0	**	. 4 01 07

2007-2008 COLORADO AVALANCHE

44-31-7, 95 points, 2nd Northwest Div.

44-31-7, 95 points, 2nd Northwest Div					
GM	DATE	OPP.	SCORE	W/L	REC.
1	Oct. 3	Dal	4-3	W	01-00-00
	Oct. 4	at Nsh	0-4	L W	01-01-00
2	Oct. 7	SJ	6-2	W	02-01-00
4	Oct. 12	at St. L	1-4	L W	02-02-00
5	Oct. 13 Oct. 16	Cav	5-1	W**	03-02-00 04-02-00
6 7	0-4 10	Cbj Cgy at Chi	3-5	L	04-02-00
8	Oct. 21 Oct. 23 Oct. 26 Oct. 28	at Min	2-3	L W	04-04-00
9	Oct. 23	at Edm	4-2	W	05-04-00
10	Oct. 26	at Cgy Min	3-2	W* W	06-04-00 07-04-00
11 12	Nov. 1	Pit	5-4 3-5 2-3 4-2 3-2 3-1 3-2	W	08-04-00
13	Nov. 3	Van	3-4	1	08-05-00
14 15	Nov. 5	Cgy Edm	4-1	W W**	09-05-00 10-05-00
16	Nov. 3 Nov. 5 Nov. 7 Nov. 9	at Van	4-3 1-2	0*	10-05-01
17	Nov. 11 Nov. 16 Nov. 18	Min	4-2	W	11-05-01 11-06-01 11-07-01
18 19	Nov. 16	at Dal at Min	1-6 1-4	L	11-06-01
20	Nov. 10	at Cov	1-4	i	11-07-01
21 22	Nov. 20 Nov. 22 Nov. 24	at Cgy at Edm	1-4 3-2 2-5 4-2 2-3 5-2 2-3 4-5	L W	11-08-01 12-08-01
22	Nov. 24	Cgy	2-5	Ľ W	12-09-01
23 24	Nov. 28 Nov. 30	Edm at SJ	2-3	VV	13-09-01 13-10-01 14-10-01
25	Dec. 1	at LA	5-2	Ľ W	14-10-01
26	Nov. 28 Nov. 30 Dec. 1 Dec. 3 Dec. 5	SJ	2-3	Ļ	14-11-01 14-12-01
27 28	Dec. 5 Dec. 7	at Cbj Phi	4-5 2-1	L W	14-12-01 15-12-01
29	Dec 9	St. L at Cbj	9-5	W	15-12-01 16-12-01 16-13-01
30	Dec. 12 Dec. 13	at Cbj	1-4	Ľ W	16-13-01
31	Dec. 13	at Nsh Nsh	2-1 3-1	W	17-13-01
32 33 34	Dec. 17	at LA	4-2 1-2	W	18-13-01 19-13-01 19-13-02
34	Dec. 15 Dec. 17 Dec. 19	at Ana	1-2	W 0*	19-13-02
35 36	Dec. 21	NYR Van	4-3	W* W	20-13-02
37	Dec. 21 Dec. 23 Dec. 27	Det	4-3 3-1 2-4	L	20-13-02 21-13-02 21-14-02
38	Dec. 29	LA	1-3		21_15_02
39 40	Dec. 29 Dec. 31 Jan. 2	at Phx Phx	3-4 2-5	0** L	21-15-03 21-16-03
41	Jan. 5	NYI	2-1	W*	22-16-03
41 42	Jan. 8	at Det	0-1	W* L L W	22-16-03 22-17-03
43	Jan. 9	at Wash	1-2	L	22-18-03
44 45	Jan. 12 Jan. 13 Jan. 15	at Car at Fla	5-4 4-3	W**	23-18-03 24-18-03
46	Jan. 15	at TR	3-0	W	25-18-03
47 48	Jan. 18 Jan. 20 Jan. 22	Chi Cbj	1-2	0** W L L W	25-18-04
49	Jan. 20	Nsh	3-1 0-4	ľ	26-18-04 26-19-04
50		Min	2-3 6-3 0-2	Ĺ	26-20-04 27-20-04
51 52	Jan. 30 Feb. 1 Feb. 2	Chi at Det	6-3	W	
53	Feb. 1	at St. L	6.4	Ľ W	27-21-04
54	reb. 4	Phx at SJ	3-4 3-1	0* W	28-21-05
55	Feb. 6	at SJ	3-1	W	29-21-05
56 57	Feb. 9 Feb. 12	at Van Ana	6-2 1-2	W L L	28-21-04 28-21-05 29-21-05 30-21-05 30-22-05
58	Feb. 14	St. L	1-4	Ē	30-23-05
59 60	Feb. 17	at Chi Det	1-2 0-4	L	30-24-05
61	Feb. 12 Feb. 14 Feb. 17 Feb. 18 Feb. 20	at Ana	2-3	0**	30-22-05 30-23-05 30-24-05 30-25-05 30-25-06
62 63	Feb. 22 Feb. 24 Feb. 26	at Phx	3-2 2-3 3-2	0** W**	31-25-06 31-26-06 32-26-06
63 64	Feb. 24	at Edm	2-3	Ľ W*	31-26-06
65	Feb. 27	at Cgy at Van	3-2	W**	33-26-06
66	Mar. 1	LA	3-2 5-2 2-1	W	33-26-06 34-26-06 35-26-06
67	Mar. 4	Van	2-1 1-0	W	35-26-06
68 69	Mar. 6 Mar. 8	Ana Dal	1-U 3-1	W	36-26-06 37-26-06
70	Mar. 9	at Dal	3-1 0-3 5-2 5-1 2-4	L	37-26-06 37-27-06 38-27-06 39-27-06
71 72 73 74	Mar. 11 Mar. 13	at Atl Edm	5-2	W	38-27-06
73	Mar 15	NJ	2-4	L	39-28-06
74	Mar. 15 Mar. 17 Mar. 20	at Min	1-3 1-2	Ľ L L	39-29-06
75 76	Mar. 20 Mar. 22	at Cgy at Edm	1-2 5-7	L	39-30-06
77	Mar. 24	Cay	2-0	W	40-31-06
77 78	Mar. 24 Mar. 26 Mar. 28	Cgy Van	6-3	W	39-27-06 39-28-06 39-29-06 39-30-06 39-31-06 40-31-06 41-31-06 42-31-06
79 80	Mar 30	Edm at Min	5-4	W**	42-31-06
81	Mar. 30 Apr. 1 Apr. 6	at Van Min	2-3 4-2 4-3	0* W	42-31-07 43-31-07 44-31-07
82	Apr. 6	Min	4-3	W**	44-31-07

*Overtime Decision **Shootout Result

2008-2009 COLORADO AVALANCHE

32-45-5, 69 points, 5th Northwest Div.						
GM DAT		SCORE		REC.		
1 Oct.	. 9 Bos	4-5	L	00-01-00		
2 Oct. 3 Oct. 4 Oct. 5 Oct. 6 Oct. 7 Oct.	. 12 at Edm	2-3		00-02-00		
3 Oct.	. 14 at Cgy	4-5	L W	00-03-00		
4 Oct.	. 16 Phil	5-2	W	01-03-00		
5 Oct.	. 18 at Dal . 20 at LA	5-4	W	02-03-00		
5 Oct. 6 Oct. 7 Oct.	. 20 at LA	4-3 4-1	W	02-03-00 03-03-00 04-03-00		
7 Oct.	. 23 Edm		W	04-03-00		
8 Oct.	. 25 Buf	2-1	W**	05-03-00		
8 Oct. 9 Oct. 10 Oct.	. 28 at Cgy . 30 Cbj	0-3 2-4	Ļ	05-03-00 05-04-00 05-05-00		
11 Nov 12 Nov 13 Nov	. 2 SJ	3-5	L	05-06-00		
12 Nov	. 3 at Chi	2-6	ř.	05-00-00		
12 Nov 13 Nov	. 6 Min	2-6 1-3	Ĺ	05-07-00 05-08-00		
14 Nov	. 8 Nsh	1-0	W	06_08_00		
15 Nov	. 12 at Van	2-1	W**	07-08-00		
16 Nov	. 15 at Edm	1-4	L W W** W** L	08-08-00		
17 Nov 18 Nov	. 18 at Cgy	0-1	ŀ	08-09-00 08-10-00		
19 Nov	. 20 Cgy . 22 at LA	4-3	W**	00_10_00		
20 Nov 21 Nov	. 24 at Ana	1-4	Ĺ	09-11-00 10-11-00		
21 Nov	26 St I	3-1	L W** L W L	10-11-00		
22 Nov	. 28 at Phx	1.0	L	10-12-00		
23 Nov 24 Dec	. 29 TB	4-3	W	11-12-00		
25 Doc	:. 1 at Min :. 4 at Nsh	4-3 6-5 2-3	W	11-12-00 12-12-00 12-13-00		
26 Dec	. 5 at Dal	1-2	0**	12-13-01		
27 Dec 28 Dec	. 7 Van	5-4	0** W**	13-13-01		
26 Dec 27 Dec 28 Dec	. 9 LA	6-1	W	12-13-01 13-13-01 14-13-01		
29 Dec	. 12 Chi	3-4	L	14-14-01		
30 Dec 31 Dec	12 Chi 15 at Det 16 at Phil 18 at TB 21 at Fla 22 Phx 23 Phx 27 Det 29 Nash 31 at Phx 29 Nash 31 at Phx 4 Cbj 4 Min	3-4 3-2 2-5	W L W L W** L W*	14-13-01 14-14-01 15-14-01 15-15-01 16-15-01		
32 Dec	. 18 at TB	2-3	W**	16-15-01		
33 Dec 34 Dec	: 21 at Fla	0-3	Ľ	16-16-01 17-16-01 18-16-01 19-16-01		
34 Dec	. 23 Phx . 27 Det	5-4	W*	17-16-01		
35 Dec	. 27 Det	4-3 5-1	W** W**	18-16-01		
36 Dec	. 29 Nash	5-1	W	19-16-01		
37 Dec 38 Jan	: 31 at Phx	1-3 1-6	L	19-17-01 19-18-01		
39 Jan	. 2 Cbj . 4 Min	0.2	ŀ	19-10-01		
40 Jan	 b at NSn 	2-1	L L W	20-10-01		
41 Jan	. 8 Chi . 10 Pit	2-1	W	21-19-01		
41 Jan 42 Jan 43 Jan	. 10 Pit	5-3 3-4	W	21-19-01 22-19-01 22-20-01		
41 Jan 42 Jan 43 Jan 44 Jan 45 Jan 46 Jan 47 Jan 48 Jan 49 Jan	. 13 at Cbj	3-4	W L L W L L L	22-20-01 22-21-01 22-22-01 23-22-01 23-23-01 23-24-01 23-25-01 23-26-01 24-26-01 25-26-01		
44 Jan 45 Jan	. 15 at St.L . 16 Edm	2-5 2-3 6-2	L	22-21-01		
46 Jan	. 18 Cgy	6-2	W	23-22-01		
47 Jan	. 21 LA	5-6	Ë	23-23-01		
48 Jan	. 27 SJ . 29 Tor	0-3 4-7	Ĺ	23-24-01		
49 Jan	. 29 Tor	4-7	L	23-25-01		
50 Jan	. 31 Ana	3-4	L W W	23-26-01		
51 Feb 52 Feb	. 2 Cgy . 5 Dal	4-3 3-2	W	25-26-01		
53 Feb	. 7 at St. L	1 /	Ľ	25-27-01		
54 Feb	. 10 at Cbj	0-3 2-3 2-4	Ĺ	25-28-01		
55 Feb	. 11 at Min	2-3	L	25-29-01		
56 Feb 57 Feb	. 13 Mon	2-4 6-5	L W**	25-30-01		
57 Feb 58 Feb	. 15 at Det . 17 Ott	3-2	W*	25-26-01 25-27-01 25-28-01 25-29-01 25-30-01 26-30-01 27-30-01		
50 Jan 51 Feb 52 Feb 53 Feb 54 Feb 55 Feb 57 Feb 57 Feb 59 Feb 60 Feb 61 Feb	20 at Was	h 4-1	W	28-30-01 28-31-01 28-32-01		
60 Feb	. 20 at Was . 22 at Car	2-5	Ë	28-31-01		
61 Feb	. 24 at Atl	3-4	L L L	28-32-01		
62 Feb 63 Feb 64 Mar	. 26 at NJ	0-4	Ļ	28-33-01		
64 Mor	. 28 at NYR . 2 at NYI	1-6	ŀ	28-34-01		
65 Mar	· A Dot	2-4 2-3	L L L	28-36-01		
66 Mar 67 Mar	: 8 at Chi		W	29-36-01		
67 Mar	: 10 Atl	0-3 2-1 3-2 2-4	W	29-37-01		
68 Mar 69 Mar	. 12 Min	2-1	W**	30-37-01		
70 Mar	: 14 at Edm	3-2	W	31-37-01		
70 Mar	: 15 at Van : 17 at Min	2-4	W* L 0**	28-33-01 28-34-01 28-35-01 28-36-01 29-36-01 29-37-01 30-37-01 31-37-01 31-38-02 31-39-02		
71 Mar 72 Mar	. 19 Edm	1-8	Ľ	31-39-02		
73 Mar 74 Mar	. 22 at SJ	1-3 2-7	L	31-40-02		
74 Mar	. 25 Ana	2-7		31-40-02 31-41-02 31-42-02 31-43-02		
75 Mar 76 Mar	: 27 Van : 29 at Ana	1-4 1-4	L	31-42-02		
70 Mar	. 29 at Ana . 1 Phx	1-4 0-3	L	31-43-02		
77 Apr. 78 Apr.	5 at Van	4-1	W	31-44-02 32-44-02 32-44-03		
79 Apr.	.5 at Van .7 at SJ	0-3 4-1 0-1	0**	32-44-03		
80 Apr.		2-3 0-1	0**	32-44-04 32-44-05		
81 Apr. 82 Apr.	. 11 Van . 12 St.L	0-1 0-1	U 0** 0** 0* L	32-44-05 32-45-05		
uz Api.	IL ULL	0-1	-	02-40-00		

*Overtime Decision **Shootout Result

2009-2010 COLORADO AVALANCHE

43-30-9, 95 points, 2nd Northwest Div.

43	-30-9, 9	95 point	s, 2nd	Nort	hwest Div.
GM	DATE	OPP.	SCORE	W/L	REC.
1		SJ	5-2	W	01-00-00
	Oct. 1 Oct. 3	Van	3-0	W	02-00-00
2		at Nsh	3-0 2-3	1	02-01-00
4	Oct. 10	at Chi	3-4	0**	02-01-01
5	Oct. 12	at Bos	4-3	W	03-01-01
6	Oct. 13	at Tor at Mtl	4-1	W	03-01-01 04-01-01
7	Oct. 15	at Mtl	3-2	W	05-01-01
8	Oct. 17	at Det	3-2 4-3 2-3	W**	06-01-01
9	Oct. 21	at Min	2-3	0**	06-01-02 07-01-02
10	Oct. 23	Car	5-4 3-1	W	07-01-02
11 12	Oct. 10 Oct. 12 Oct. 13 Oct. 15 Oct. 17 Oct. 21 Oct. 23 Oct. 24 Oct. 27 Oct. 28 Oct. 30 Nov. 1 Nov. 4	Det et Edm	3-1	W W W	08-01-02 09-01-02
13	Oct 28	at Edm	3-0 3-2 1-3 0-3	\/\/	10-01-02
14	Oct. 20	at Cgy at SJ at Van	1-3	Ļ	10-01-02
14 15	Nov 1	at Van	0-3	Ĺ	10-03-02
16	Nov. 4	Phx		W	11-03-02
17	Nov. 6	Chi Edm	4-3 3-5 2-3	W**	12-03-02 12-04-02
18		Edm	3-5	L	12-04-02
19	Nov. 11	at Chi	2-3	0**	
20	Nov. 14	Van	2-8	L W	12-05-03 13-05-03 13-06-03
21 22	Nov. 1/	at Cgy at Edm	3-2	W	13-05-03
23	Nov. 18	at Łom at Van	4-6 2-5	Ľ L	13-06-03
24	Nov. 20	Phi	E 4	L M	14-07-03
25	Nov. 25	Nsh	3-4	0*	13-07-03 14-07-03 14-07-04
26	Nov. 27	at Min	3-5		
27	Nov. 11 Nov. 14 Nov. 17 Nov. 18 Nov. 20 Nov. 23 Nov. 25 Nov. 27 Nov. 28 Nov. 30 Dec. 2 Dec. 3	Min	3-4 3-5 2-3	0**	14-08-05 15-08-05
28	Nov. 30	at TB at Fla	3-0	W	15-08-05
29	Dec. 2	at Fla	5-6	0**	15-08-06 15-09-06
30	Dec. 3	at Pit	1-4 3-2	0** L W L W**	15-09-06
31	Dec. 5 Dec. 7 Dec. 9	at Cbj at StL	3-2 4-0	VV VA/	16-09-06
32 33	Dec. 7	Min	0-1	ľ	17-09-06 17-10-06 18-10-06
34	Dec. 11	TB	2-1	W**	18-10-06
35 36	Dec. 13	Cgy Wsh	3-2	W L W	19-10-06 19-11-06 20-11-06
36	Dec. 15	Wsh	1-6	L	19-11-06
37	Dec. 19	Cbj	5-2 4-3	W	20-11-06
38 39	Dec. 21	at Min Ana	4-3 2-4	W	21-11-06
40	Dec. 22	Dal	2-4 4-1	L M	21-12-06
41	Dec. 9 Dec. 11 Dec. 13 Dec. 15 Dec. 19 Dec. 21 Dec. 22 Dec. 26 Dec. 30	at Ott	4-3	W W L W	20-11-06 21-11-06 21-12-06 22-12-06 23-12-06 23-13-06 24-13-06
42	Dec. 30 Dec. 31 Jan. 2	at Ott at Det	2-4	Ľ	23-13-06
42 43	Jan. 2	at Chi	3-2	W	24-13-06
44	Jan 6	NYI	2-3 1-2	L	
45	Jan. 8 Jan. 9	at Car	1-2	L	24-15-06
46 47	Jan. 9	at Buf	4-3 3-2 3-1	W**	25-15-06 26-15-06 27-15-06 28-15-06
47	Jan. 11 Jan. 16 Jan. 18 Jan. 22 Jan. 24 Jan. 28	at Cgy NJ	3-2		20-10-00
49	Jan. 18	Edm	6-0	W	28-15-06
50	Jan. 22	Nsh	2-1		29-15-06
51 52	Jan. 24	Dal	4-0	W	29-15-06 30-15-06 30-16-06
52	Jan. 28	Min	0-1	L	30-16-06
53	Jan. 29 Jan. 31 Feb. 2	at Dal	2-3 1-3 5-1 3-5 3-0	Ĺ	30-17-06
54 55	Jan. 31	NYR Cbj	I-3	L W	30-18-06
56	Feb. 4	at Nsh	3-5	ľ	31-10-00
57		Edm	3-0	L W	32-19-06
58	Feb. 8	StL	5-2	W	33-19-06
59	Feb. 10	Atl	4-3	W*	34-19-06
60	Feb. 12	Phx	2-1	W	35-19-06
61 62 63	Feb. 8 Feb. 10 Feb. 12 Feb. 13 Mar. 1 Mar. 3 Mar. 4	at LA Det	0-3	Ļ	35-20-06
63	Mar 3	at Ana	4-3	L W	36-21-06
64	Mar. 4	at Phx	1-3	Ľ	30-17-06 30-18-06 31-18-06 31-19-06 32-19-06 33-19-06 34-19-06 35-20-06 35-21-06 36-21-06 36-22-06
65 66	Mar. 6	StL	0-3 2-3 4-3 1-3 7-3	W	37-22-06
66	Mar. 6 Mar. 9	Van	4-6	L W	37-22-06 37-23-06 38-23-06
67	Mar. 11	Fla	3-0	W	38-23-06
68	Mar. 14	at Dal	5-3	W	39-23-06
69 70	Mar. 11 Mar. 14 Mar. 16 Mar. 17 Mar. 21 Mar. 22 Mar. 24	at StL	5-3 5-3 2-3 2-5	W L	39-23-06 40-23-06 40-24-06 40-25-06 40-25-07 41-25-07
71	Mar. 21	Cgy at Ana	2-5	1	40-25-06
71 72 73	Mar. 22	at LA	3-4	∩*	40-25-07
73	Mar. 24	LA	4-3	W**	41-25-07
74	Mar. 27	at Phx	2-6 3-4	Ļ	41-26-07
75 76	Mar. 28	at SJ Ana	3-4 2-5	L	41-27-07
77	Mar. 27 Mar. 28 Mar. 31 Apr. 2	Cov	1-2	L L L W*	41-20-07
77 78	Apr. 4	Cgy SJ	5-4	W*	42-29-07
79	Apr. 6	at Van	4-3	W**	41-25-07 41-26-07 41-27-07 41-28-07 41-29-07 42-29-07 43-29-07
80	Apr. 7 Apr. 9	at Edm	4-5	0*	43-29-08
81 82	Apr. 9	Chi	4-5 2-5 1-2	W** 0* L 0*	43-29-08 43-30-08 43-30-09
62	Apr. 11	LA	1-2	U	43-30-09

2010-2011 COLORADO AVALANCHE

30-44-8, 68 points, 4th Northwest Div.

30	30-44-8, 68 points, 4th Northwest Div					
GM	DATE	OPP.	SCORE	W/L	REC.	
1		Chi	4-3	W*	01-00-00	
2	Oct. 7 Oct. 11 Oct. 12	at Phi	2-4	1	01-00-00	
2	Oct. 12	at Det	5-4	W**	02-01-00	
4	Oct. 15	at NJ	3-2	W	03-01-00	
5	Oct. 16 Oct. 18	at NYI	2-5	L.	03-02-00	
4 5 6 7	Oct. 18 Oct. 21	at NYR SJ	3-1 2-4	W	04-02-00 04-03-00	
8	Oct 23	1.0	4-6	W L W L C*		
9	Oct. 23 Oct. 26 Oct. 28	at Van at Cgy	3-4	0*	04-04-01	
10	Oct. 28	at Cgy	6-5	w	05-04-01	
11	Oct. 30 Nov. 4	Cbj Van	3-4 6-5 5-1 1-3	W	04-04-00 04-04-01 05-04-01 06-04-01 06-05-01 07-05-01 07-06-01	
12 13	Nov. 4 Nov. 6	Dal	5-0	W	07-05-01	
14	Nov Q	Dal Cgy at Cbj at Det	2-4	Ë	07-06-01	
15	Nov. 12	at Čbj	5-1	W	08-06-01	
16 17	Nov. 13	at Det	1-3	L	08-07-01	
18	Nov. 17	StL SJ	4-3	W*	10-07-01	
19	Nov. 19	NYR	5-1	W	11-07-01	
20	Nov. 20	at Dal at Van	4-3	W**	12-07-01	
20 21 22	Nov. 12 Nov. 13 Nov. 15 Nov. 17 Nov. 19 Nov. 20 Nov. 24 Nov. 25	at Van at Edm	5-1 1-3 6-3 4-3 5-1 4-3 2-4 2-3	Ļ	07-06-01 08-06-01 08-07-01 09-07-01 10-07-01 11-07-01 12-07-01 12-08-01	
23	Nov. 23	Min		W	12-09-01	
24	Nov. 30	Atl	2-3	0*	13-09-02	
25	Nov. 27 Nov. 30 Dec. 3	at Car at TB	2-3 1-2 5-6 3-4	W L W L W W** W** L W O* O*	13-09-01 13-09-02 13-09-03 13-10-03 13-10-04	
26	Dec. 4	at TB	5-6	L O*	13-10-03	
27 28	Dec. 10	at Fla at Atl	4-2	0* W	14-10-04	
29	Dec. 11	at Wsh	3-2	W	15-10-04	
30	Dec. 4 Dec. 7 Dec. 10 Dec. 11 Dec. 13 Dec. 15 Dec. 17 Dec. 19	Chi	3-2 7-5 4-3 6-5 3-2 0-5 1-3	W	13-10-04 14-10-04 15-10-04 16-10-04 17-10-04 18-10-04 19-10-04 19-11-04 19-12-04 19-12-05 20-12-05	
31 32 33	Dec. 15	at Chi Ott	4-3	W W*	17-10-04	
33	Dec. 17	Mtl	3-2	W	19-10-04	
34	Dec. 21	Mtl LA	0-5	Ĺ	19-11-04	
35 36	Dec. 23	Min	1-3	L	19-12-04	
36	Dec. 27	Det at Edm	3-4	///**	19-12-05	
38	Dec. 31	at Cgy	2-3	ĭ	20-12-05	
38 39	Jan. 2	Van	1-2	Ē	20-14-05	
40	Dec. 23 Dec. 27 Dec. 30 Dec. 31 Jan. 2 Jan. 4	Buf Phx	3-4 4-3 2-3 1-2 4-3 0-2 3-4 5-4	W L L O*** L L W L L W L L L L L L L L L L L L	20-12-05 20-13-05 20-14-05 21-14-05 21-15-06 22-15-06 22-16-06 23-16-06	
41	Jan 0	NYI	3.4	L O*	21-15-05	
42 43	Jan. 10 Jan. 12 Jan. 14 Jan. 18 Jan. 20 Jan. 22 Jan. 24	Det	5-4	W	22-15-06	
44	Jan. 12	at Chi	0-4	L	22-16-06	
45 46	Jan. 14	at Min Van	4-1	W W*	23-16-06	
47	Jan 20	Nsh	1-5	ľ	24-10-00	
48	Jan. 22	Bos StL	4-3 1-5 2-6 4-3	Ĺ	24-16-06 24-17-06 24-18-06 25-18-06 25-19-06 25-21-06 25-21-06 25-22-06 25-23-06 25-24-06 25-25-06 25-26-06 25-26-07	
49	Jan. 24	StL	4-3	W	25-18-06	
50 51 52 53	Jan. 24 Jan. 26 Feb. 3 Feb. 5 Feb. 7 Feb. 9 Feb. 11 Feb. 12 Feb. 14	Phx Min	2-5 3-4 0-3 0-3 2-3 1-3 3-5 1-9 2-3	Ļ	25-19-06	
52	Feb. 5	Ana	0-3	Ĺ	25-21-06	
53	Feb. 7	at Phx	0-3	L	25-22-06	
54 55	Feb. 9	at Min at Cbj	2-3	Ļ	25-23-06	
56	Feb. 11	at Nsh	2-5	L	25-25-06	
57	Feb. 14	Cgy Pit	1-9	Ĺ	25-26-06	
58	Feb. 16	Pit	2-3	0*	25-26-07	
59 60	Feb. 16 Feb. 19 Feb. 22 Feb. 23	at SJ at StL	0-4 4-3	L	25-27-07	
61	Feb. 23	Edm	4-3 1-5	VV	26-27-07 26-28-07 26-29-07 26-30-07 26-30-08 26-31-08 26-32-08 26-33-08 26-34-08 26-35-08 26-36-08 27-36-08	
61 62 63	Feb. 26	at I A	1-5 3-4 2-3 1-2	Ĺ	26-29-07	
63	Feb. 26 Feb. 27	at Ana at SJ	2-3	L	26-30-07	
64	Mar. 1	at SJ	1-2	0**	26-30-08	
65 66	Mar. 5 Mar. 8	Edm at Min	1-5 2-5 2-6 2-4	Ŀ	26-31-08	
67		Ana	2-6	Ĺ	26-33-08	
68	Mar. 11 Mar. 12 Mar. 16 Mar. 17 Mar. 19 Mar. 22 Mar. 24	Ana at Nsh	2-4	L	26-34-08	
69	Mar. 16	at Van at Cgy	2-4 2-5 3-2	Ļ	26-35-08	
71	Mar 10	at Edm	2-0		27-36-08	
72	Mar. 22	Cbj	5-4	W**	28-36-08	
69 70 71 72 73 74 75 76	Mar. 24	Tor	3-4	L	27-36-08 28-36-08 28-37-08 28-38-08 28-39-08	
74	Mar. 26 Mar. 28 Mar. 31	at LA	1-4	Ļ	28-38-08	
76	Mar 31	at Ana Nsh	4-5 2-3	ŀ	28-39-08	
77 78	Apr. 1	at Phx	4-3	W**	29-40-08	
78	Apr. 1 Apr. 3 Apr. 5	Cgy at StL	5-4 3-4 1-4 4-5 2-3 4-3 1-2 1-3	Ļ	29-41-08 29-42-08	
79 80	Apr. 5	at StL at Dal	1-3	L	29-42-08	
81	Apr. 7 Apr. 8	Dal	2-4 2-3 4-3	W** L L L W** L L L L L	29-43-08 29-44-08 30-44-08	
82	Apr. 7 Apr. 8 Apr. 10	Edm	4-3	W*	30-44-08	

*Overtime Decision **Shootout Result

2011-2012 COLORADO AVALANCHE

41-35-6, 88 points, 3rd Northwest Div.

41	41-35-6, 88 points, 3rd Northwest Div					
GM	DATE	OPP.	SCORE	W/L	REC.	
1	Oct 8	Det	0-3	L	00-01-00	
	Oct. 10 Oct. 12 Oct. 13	at Bos at Cbj at Ott	1-0	W	01-01-00	
2 3 4	Oct. 12	at Cbj	1-0 3-2 7-1	W** W	02-01-00	
4	Oct. 13 Oct. 15	at Ott at Mtl	7-1	W	03-01-00	
6	Oct. 15	at Tor	3-2	W*	04-01-00 05-01-00	
5 6 7	Oct. 17 Oct. 20	Chi	6-5 3-2 1-3	W** W* L	05-02-00	
8	Oct. 22	at Chi	5-4	W**	06-02-00 06-03-00	
9 10	Oct 28	at Cgy Edm	1-3	ŀ		
11	Oct. 30	LA	2-4 1-3 3-2 1-4	W	07-04-00	
11 12 13	Oct. 26 Oct. 28 Oct. 30 Nov. 2 Nov. 4	Phx at Dal	1-4 6-7	W** L W L O* L W L W L W L W L W L W L W L W L W L	07-04-00 07-05-00 07-05-01 07-06-01 07-07-01 08-07-01	
14	Nov. 4 Nov. 6	Cov	1-2	ı	07-05-01	
15 16	Nov 8	Cgy at Det	1-2 2-5 4-3	Ĺ	07-07-01	
16 17	Nov. 10		4-3	W*	08-07-01 08-08-01	
18	Nov. 12	Cgy at Pit at Min	3-4 3-6	Ĺ	08-09-01	
19	Nov. 17	at Min	0-1	Ĺ	08-10-01 09-10-01	
20	Nov. 18	Dal	3-0 1-4	W	09-10-01	
21 22	Nov. 23	SJ Van	0-3 5-2 1-3	Ĺ	09-10-01 09-11-01 09-12-01 10-12-01 10-13-01	
23	Nov. 26	Edm	5-2	W	10-12-01	
24 25	Nov. 10 Nov. 12 Nov. 15 Nov. 17 Nov. 18 Nov. 20 Nov. 23 Nov. 26 Nov. 28 Nov. 30 Dec. 2 Dec. 4	Dal NJ	1-3 6-1	L W	10-13-01	
26	Dec. 2	StL	3-2	W**	12-13-01	
27	Dec. 4	Det	3-2 4-2	W	11-13-01 12-13-01 13-13-01 13-14-01	
28 29	Dec. 6 Dec. 8	at Van	0-6	Ļ	13-14-01	
30 31	Dec. 9	at Cgy at Edm	2-3 1-4	Ĺ	13-15-01 13-16-01 14-16-01	
31		SJ	4-3	W**	14-16-01	
32 33 34	Dec. 15 Dec. 17 Dec. 19 Dec. 21 Dec. 23	at SJ Wsh	4-5 2-1 3-2 3-2 2-1	W** W L L W** L W** W W**	14-16-01 14-17-01 15-17-01 16-17-01 17-17-01 18-17-01 19-17-01	
34	Dec. 19	Phi	3-2	W**	16-17-01	
35	Dec. 21	StL TB	3-2	W	17-17-01	
36 37	Dec. 26	at Min		W	18-17-01 19-17-01	
38	Dec. 27	Wna	1-4	Ľ	19-18-01 20-18-01	
39 40	Dec. 26 Dec. 27 Dec. 29 Dec. 31 Jan. 2 Jan. 6 Jan. 7	Phx	1-4 3-2 4-2	W W W W** W L	20-18-01	
41	Jan. 2	at Ana at LA	2-1	W**	21-18-01 22-18-01 23-18-01 23-19-01	
42 43	Jan. 6	at Chi at StL	4-0	W	23-18-01	
43 44	Jan. 7	at StL Nsh	0-4	Ļ	23-19-01	
45 46	Jan. 10 Jan. 12 Jan. 14	at Nsh	2-3		23-20-01 23-20-02 24-20-02	
46	Jan. 14	at Nsh at Dal	2-1	W	24-20-02	
47 48	Jan. 16 Jan. 18 Jan. 21 Jan. 22 Jan. 24	at Phx Fla	0-4 1-4 2-3 2-1 1-6 4-3 3-1 2-3 2-3 2-3 0-1 2-3 5-2	W L W*	24-20-02 24-21-02 25-21-02 26-21-02 26-22-02 26-23-02 26-24-02 26-25-03 27-25-03 28-25-03	
49	Jan. 21	at LA	3-1	W	26-21-02	
50 51 52 53	Jan. 22	at Ana	2-3	W L L	26-22-02	
51 52	Jan. 24 Jan. 31	Min at Edm	2-3	ŀ	26-23-02	
53	Jan. 31 Feb. 2	Min	0-1	L 0**	26-25-02	
54 55	reb. 4	Van Chi	2-3	0**	26-25-03	
56	Feb. 7 Feb. 10	Car	4-3	W*	28-25-03	
57	Feb. 10 Feb. 11 Feb. 15	Car at StL	4-3 2-3 1-3	0*	28-25-03 28-25-04 28-26-04	
58 59	Feb. 15	at Van at Edm	1-3 3-1	L W	28-26-04	
60	Feb. 19	at Wnn	1-5 4-1	W* O* L W L W	29-27-04	
61	Feb. 22	LA at Cbi	4-1	W	30-27-04	
62 63 64	Feb. 25	at Coj at Det	5-0 4-3	W	31-27-04	
64	Feb. 27	Ana	4-3 4-1	W	33-27-04	
65 66	Feb. 17 Feb. 19 Feb. 22 Feb. 24 Feb. 25 Feb. 27 Mar. 1 Mar. 3	Cbj Pit	0-2 1-5	Ļ	33-28-04	
67	Mar. 4	at Min	2-0	L W	34-29-04	
68 69	Mar. 6	Min	7-1	W	35-29-04	
69 70	Mar. 8 Mar. 10	at Nsh Edm	2-4 3-2	L W**	29-26-04 29-27-04 30-27-04 31-27-04 32-27-04 33-28-04 33-29-04 34-29-04 35-30-04 36-30-04	
71	Mar. 12	Ana	3-2	W*	37-30-04 38-30-04 38-30-05	
71 72 73	Mar. 14	at Buf at NJ	3-2 5-4 0-1	W**	38-30-04	
74	Mar. 17	at NYR	3-1	W	39-30-05	
75	Mar. 10 Mar. 12 Mar. 14 Mar. 15 Mar. 17 Mar. 20 Mar. 24	Cgy at Phx	2.1	W*	40-30-05	
76 77	Mar. 22 Mar. 24	at Phx Van	2-3	L O*	40-31-05	
75 76 77 78	Mar. 26	Van at SJ at Van	2-3 2-3 1-5	Ĺ	39-30-05 40-30-05 40-31-05 40-31-06 40-32-06 40-33-06	
79	Mar. 28	at Van	()-1	L	40-33-06	
80 81	Apr. 5	at Ugy Cbi	4-1 2-5	W L W** W** O** U L L W L L	41-33-06 41-34-06 41-35-06	
82	Mar. 24 Mar. 26 Mar. 28 Mar. 30 Apr. 5 Apr. 7	Nsh	1-6	Ĺ	41-35-06	

*Overtime Decision **Shootout Result

2012-2013 COLORADO AVALANCHE

16-25-7, 39 points, 5th Northwest Div.

2013-2014 **COLORADO AVALANCHE**

52-22-8, 112 points, 1st Central Div.

UL	22 0, 1	12 poi	110, 101	OCIT	uui Div.
GM	DATE	OPP.	SCORE	W/L	REC.
1	Oct. 2	Ana	6-1	W	01-00-00
2	Oct. 4	Nsh	3-1	W	02-00-00
3	Oct. 8	at Tor	2-1	W	03-00-00
4	Oct 10	at Bos	2-1 2-0	W	04-00-00
5	Oct. 12	at Wsh	5-1	W	05-00-00
6	Oct. 15	Dal	3-2	W	06-00-00
7	Oct. 17	Det	5-1 3-2 2-4	L	06-01-00
8	Oct. 12 Oct. 15 Oct. 17 Oct. 19 Oct. 21 Oct. 25 Oct. 27	at Buf	4-2	W	07-01-00
9	Oct. 21	at Pit	1-0 4-2	W	08-01-00
10	Oct. 25	Car	4-2	W	09-01-00
11 12	Oct. 27	Wpg at Dal	3-2 3-2	W W*	10-01-00 11-01-00
13	Nov. 1 Nov. 2	Mtl	3-2 4-1	W	12-01-00
14	Nov. 6	Nsh	4-6	Ľ	12-01-00
15	Nov 8	Cav	4-0	w	13-02-00
16	Nov. 10	Cgy Wsh	4-2 4-1	W	14-02-00
17	Nov. 12	at Car at St.L	1-2 3-7 1-4	L	1/1-02-00
18	Nov. 14	at St.L	3-7	L	14-04-00 14-05-00
19	Nov. 16	Fla	1-4	L	14-05-00
20	Nov. 19	Chi	5-1	W	15-05-00 16-05-00 17-05-00 17-06-00
21 22	Nov. 21	at Phx at LA	4-3 1-0	W*	16-05-00
22	Nov. 23	at LA	1-0	W*	17-05-00
23 24	Nov. 27	St.L at Min	1-4	L W	17-06-00
25	Nov. 20	Min	3-1 3-2	W**	18-06-00 19-06-00
26	Nov. 10 Nov. 12 Nov. 14 Nov. 16 Nov. 19 Nov. 21 Nov. 23 Nov. 27 Nov. 29 Nov. 30 Dec. 5	at Edm	2.8	1	19-07-00 20-07-00
27	Dec. 6	at Cgy	3-2	L W	20-07-00
28	Dec 8	at Van	1-3		20-08-00
29	Dec. 10	Phx at Wpg	2-8 3-2 1-3 1-3 4-3 1-2	L	20-00-00
30 31	Dec. 12	at Wpg	4-3	W**	21-09-00 21-09-01
31	Dec. 14	Min	1-2	0**	21-09-01
32	Dec. 16	Dal	6-2	W	22-09-01
32 33 34	Dec. 17	at Dal Edm	6-2 2-3 4-2	0** 0**	21-09-01 22-09-01 22-10-01 23-10-01 23-10-02 23-10-03 23-11-03 23-11-04 24-11-04
35	Dec. 19	at I A	2-3	O**	23-10-01
36	Dec. 23	at S.I	4-5	0**	23-10-02
36 37	Dec. 27	at LA at SJ at Chi	2-7	D*	23-11-03
38 39	Dec. 29	Wna	1-2 5-3	0*	23-11-04
39	Dec. 31	Cbj	5-3	W	24-11-04
40	Dec. 10 Dec. 12 Dec. 14 Dec. 16 Dec. 17 Dec. 19 Dec. 21 Dec. 23 Dec. 27 Dec. 29 Dec. 31 Jan. 2	Phi	2-1	W	
41	Jan. 4	SJ Cgy	4-3	W	26-11-04 26-12-04 27-12-04
42 43	Jan. 6	Ott	3-4 4-3	Ľ W*	26-12-04
43	Jan. 8	NYI	1-2	O*	27-12-04
45	Jan. 10 Jan. 11 Jan. 14 Jan. 16 Jan. 18 Jan. 21 Jan. 24 Jan. 25 Jan. 27 Jan. 30 Feb. 1 Feb. 3	at Min	1-2 4-2 3-2 2-1	0* W W*	27-12-05 28-12-05 29-12-05 30-12-05 31-12-05 31-13-05 32-13-05 32-14-05 33-14-05 35-14-05 36-14-05
46	Jan. 14	at Chi	3-2	W*	29-12-05
47	Jan. 16	NJ	2-1	W**	30-12-05
48	Jan. 18	at Nsh	5-4	W	31-12-05
49	Jan. 21	Tor	2-5 3-2 2-5 4-3	L	31-13-05
50	Jan. 24	at Fla	3-2	W	32-13-05
51 52	Jan. 25	at TB at Dal	2-5	L W	32-14-05
53	Jan 20	Min	5.4	W	24-14-05
54	Feh 1	Buf	5-4 7-1	W	35-14-05
55	Feb. 3	at NJ	2-1	W*	36-14-05
56	Feb. 4 Feb. 6	at NYR	1-5 1-3 5-2	L	36-15-05 36-16-05 37-16-05
57	Feb. 6	at Phi	1-3	L W	36-16-05
58	Feb. 8	at NYI	5-2	W	37-16-05
59	Feb. 26	LA	4-6	L W	37-17-05
60	Feb. 26 Feb. 28 Mar. 2	Phx	4-2 6-3	W	38-17-05
61	Mar. 4	TB at Chi	0-3	W	39-17-US
62 63	Mar. 4 Mar. 6	at Det	4-2 3-2	W*	40-17-05
64	Mar 8	St.L		i	37-16-05 37-17-05 38-17-05 39-17-05 40-17-05 41-17-05 41-18-05
65	Mar. 10	Wpg	3-2	Ľ W*	42-18-05
66	Mar. 12	Chi	3-2 3-2	W	42-18-05 43-18-05
67	Mar. 10 Mar. 12 Mar. 14	Ana	4-6	W	43-10-05
68 69	Mar. 16	at Ott	3-1 3-6	W	44-19-05
69	Mar. 16 Mar. 18 Mar. 19	at Mtl	3-6	W L O*	44-19-05 44-20-05 44-20-06
70 71	Mar 21	at Wpg Bos	4-5 0-2	U	44-20-0b
71 72 73 74	Mar. 21 Mar. 25 Mar. 27	at Nsh	0-2 5-4	W**	44-21-00 45-21-06
73	Mar. 27	Van	5-4 3-2 3-2 3-2 3-2	W*	46-21-06
74	Mar. 29 Apr. 1 Apr. 3	SJ	3-2	W	47-21-06
75 76	Apr. 1	at Cbj	3-2	1470	48-21-06
76	Apr. 3	NYR	3-2	W**	49-21-06
77 78	Apr. 5	at St.L	4-0 2-3	W 0**	44-20-06 44-21-06 45-21-06 46-21-06 47-21-06 48-21-06 49-21-06 50-21-07
78 79	Apr. 6	Pit at Edm	2-3 4-1	0**	50-21-07
80	Apr. 8	at Van	4-1 4-2	W	
81	Apr. 10 Apr. 11 Apr. 13	at Van at SJ	4-2 1-5 2-3	Ĺ	52-21-07 52-22-07 52-22-08
82	Apr. 13	at Ana	2-3	Ľ 0*	52-22-08

*Overtime Decision **Shootout Result

2014-2015 **COLORADO AVALANCHE**

1	39-	31-12,	90 poir	nts, 7th	Cen	tral Div.
3 Oct. 13 af Bos 2-1 W 01-02-00 Oct. 13 af Bos 2-1 W 01-02-01 Oct. 16 af Ott. 3-5 L 01-03-01 Oct. 20 Oct. 16 af Ott. 3-5 L 01-03-01 Oct. 20 Oct. 20 Act. 20 Ac						
55 Feb. 12 NVR 3-6 L 22:22:11 56 Feb. 14 Dal 4-1 57 Feb. 16 Ari 5-2 W 24:22:11 57 Feb. 16 Ari 5-2 W 24:22:11 59 Feb. 20 at Chi 4-1 W 25:23:11 59 Feb. 20 at Chi 4-1 W 25:23:11 61 Feb. 27 at Dal 5-4 62 Feb. 27 at Dal 5-4 63 Feb. 28 Min 1-3 L 27:25:11 65 Mar. 7 at Cbi 4-0 W 29:25:11 66 Mar. 8 at Min 3-2 6 Mar. 10 LA 2-5 7 Mar. 10 LA 2-5 7 Mar. 20 at Ara 2-3 7 Mar. 20 at Ara 2-3 7 Mar. 25 7 Mar. 25 7 Mar. 25 7 Mar. 26 7 Mar. 26 7 Mar. 27 7 Mar. 27 7 Mar. 28 7 Mar. 30 7	GM 1 2 3 4 5 6 7 8 9 10 11 12 13 14 15 16 17 18 19 20 12 22 22 24 25 27 28 29 30 31 32 33 33 34 4 4 4 4 4 4 4 4 4 4 4 4 4 4	DATE Oct. 9 Oct. 91 Oct. 11 Oct. 13 Oct. 14 Oct. 16 Oct. 17 Oct. 18 Oct. 21 Oct. 18 Oct. 21 Oct. 28 Oct. 30 Oct. 20 Oct. 28 Oct. 30 Oct. 20 Oc	OPP. at Minn the bost and the state of the s	SCORE 5.50	W/L LLW0°LL0°W0°** LLW** LW** LW** LW** LW** LW** LW**	REC. 00-01-00 00-02-00 01-02-01 01-02-01 01-02-01 01-03-01 01-03-01 01-03-01 01-03-01 01-03-01 01-03-01 01-03-01 03-03-05 03-05-05 03-05-05 04-08-05 04-08-05 04-08-05 04-08-05 06-08-05 06-08-05 06-09-05 08-10-05 09-11-05 09-11-05 09-11-05 09-11-05 09-11-05 09-11-05 09-11-05 09-11-05 09-11-05 09-11-05 09-11-05 09-11-05 09-11-05 09-11-05 09-11-05 09-11-05 09-11-06 09-12-06 09-12-06 09-12-06 10-13-08 11-3-08 11-3-08 11-3-15-08 13-14-08
	36 373 38 39 40 41 42 43 44 44 45 51 51 52 53 53 55 55 56 57 58 58 60 61 61 62 63 63 64 66 66 67 67 77 77 77 77 77 77 77 77 77	Dec. 279 Dec. 311 Dec. 327 Dec. 311 Dec. 327 Dec. 321 Jan. 4 Jan. 8 Jan. 12 Jan. 4 Jan. 8 Jan. 13 Jan. 14 Jan. 15 Jan.	at St.L. Phi Edm of the Manager of t	$\begin{smallmatrix} 2.5 \\ 6.3 \\ 3.1 \\ 4.0 \\ 2.5 \\ 2.5 \\ 4.1 \\ 2.3 \\ 2.5 \\ 2.3 \\ 2.4 \\ 2.3 \\ 2.2 \\ 3.3 \\ 2.4 \\ 0.2 \\ 3.3 \\ 3.3 \\ 3.0 \\ 0.3 \\ 3.5 \\ 6.6 \\ 1.2 \\ 4.1 \\ 4.5 \\ 2.5 \\ 4.3 \\ 1.0 \\ 2.2 \\ 2.3 \\ 2.3 \\ 2.2 \\ 3.3 \\ 3.3 \\ 3.3 \\ 3.3 \\ 3.4 \\ 1.5 \\ 1.4 \\ 1.$	L L W*** L W W W L O** O** U W W W L O** U W W W L W W W L W W W W W W W W W W W	18-14-08 13-15-08 14-15-08 14-15-08 14-15-08 15-16-08 18-17-08 18-17-08 18-17-09 19-17-09 19-17-09 19-17-09 19-17-09 19-17-09 19-17-09 19-18-10 20-18-11 22-18-11 22-29-11 22-29-11 22-29-11 22-29-11 22-29-11 22-29-11 22-29-11 23-22-11 24-23-11 24-23-11 24-23-11 25-23-11 26-23-11 26-23-11 27-24-11 27-24-11 27-25-11 30-25-11

*Overtime Decision **Shootout Result

2015-2016 **COLORADO AVALANCHE**

39-39-4, 82 points, 6th Central Div.

39-	39-39-4, 82 points, 6th Central Div.					
GM	DATE	OPP.	SCORE	W/L	REC.	
GM 1 2 3 4 5 6 7 8 9 10 11 12 13 14 15 16 17 18 19 20 12 22 32 42 56 27 28 29 30 31 32 33 34 35 6 37 8 39 44 14 24 34 45 6 47 48 49 50 51 52 53 45 56 65 66 66 66 66 66 67 17 17 17 17 17 17 17 17 17 17 17 17 17	DATE OCT. 8 OCT. 9 OCT.	OPP. Win Dalos And Carty Flat Bay And Prior St. Why of the Why of	SCOME 46-3-6-2-3-1-2-3-4-3-4-3-3-2-3-3-3-3-3-3-3-3-3-3-3-3	W/L W L W L L L W L L W L W L W L W L W	REC. 00-01-00 01-01-00 01-01-00 01-01-00 01-01-00 01-01-00 01-01-00 01-01-00 01-01-00 01-02-00 02-02-00 02-03-01 02-03-01 02-03-01 02-03-01 02-03-01 02-03-01 02-03-01 02-03-01 02-03-01 02-03-01 02-03-01 02-03-01 03-03-01 03-03-01 03-03-01 03-03-01 03-03-01 03-03-01 03-03-01 03-03-01 03-03-01 03-03-01 03-03-01 03-03-03-03-03-03-03-03-03-03-03-03-03-0	

2016-2017 COLORADO AVALANCHE

22-56-4, 48 points, 7th Central Div.

22-	22-56-4, 48 points, 7th Central Div.					
GM	DATE	OPP.	SCORE	W/L	REC.	
GM 1 2 3 4 4 5 6 6 7 8 9 10 11 12 13 14 4 15 16 17 7 18 19 20 1 22 22 22 24 25 6 27 8 29 30 31 32 33 33 4 4 4 4 4 4 4 4 4 4 4 4 4 4 4	DATE Oct. 15 Oct. 17 Oct. 18 Oct. 20 Oct. 28 Oct. 20 O	OPP. Dal et in the control of the co	SCORE 6-53 4-0-3 4-2-51 0-4-0 1-1-5 4-2-3 2-2 4-1-3 3-2-2 3-2-3 3-2-3 3-2-3 3-1-1-4-2-6 1-6-4-6-2-3 3-2-2-3-5-3 3-1-1-4-2-6-1-6-4-6-2-3-5-3-5-3-4-4-10-0-0-1-6-4-4-3-2-2-3-5-3-5-3-4-4-10-0-0-1-6-4-6-2-3-5-3-5-3-4-4-10-0-0-1-6-4-6-2-3-5-3-5-3-4-4-10-0-0-1-6-4-6-2-3-5-3-5-3-4-4-10-0-0-1-6-4-6-2-3-5-3-5-5-2-4-4-4-4-3-3-1-4-4-3-6-2-3-5-3-4-4-10-0-0-1-6-4-6-2-3-5-3-5-3-4-4-10-0-0-1-6-4-6-2-3-5-3-5-3-4-4-10-0-0-1-6-4-6-2-3-5-3-5-3-4-4-10-0-0-1-6-4-6-2-3-5-3-5-3-4-4-10-0-0-1-6-4-6-2-3-5-3-5-3-4-4-10-0-0-1-6-4-6-2-3-5-5-2-4-4-4-4-3-0-0-0-0-0-0-0-0-0-0-0-0-0-0-0	W/L		
24 25 26 27 28	Dec. 06	@ Bos @ Mtl @ Tor Phi	3-4 4-2 1-10	L W L W L	10-14-01 10-15-01 11-15-01 11-16-01	
	Dec. 18 Dec. 20 Dec. 22 Dec. 23 Dec. 27	@ Wpg @ Min Tor @ Chi Cgy	1-4 0-2	L	11-18-01 11-19-01 11-20-01 12-20-01 12-21-01	
36 37 38 39 40		NYR @ Van @ Cgy NYI Ana	2-6 2-3 1-4 2-1 1-4	L L W* L	12-23-01 12-24-01 12-25-01 13-25-01 13-26-01	
42 43 44 45 46	Jan. 17 Jan. 19 Jan. 21 Jan. 23	Chi @ Ana @ SJ SJ Van	4-6 1-2	L 0* L L	13-27-01 13-28-01 13-29-01 13-29-02 13-30-02 13-31-02	
48 49	Feb. 01 Feb. 04 Feb. 07	@ Ana @ LA Wpg Mtl	0-5 5-2 4-0		13-32-02 13-33-02 14-33-02 15-33-02 15-34-02 15-35-02	
53 54 55 56 57 58	Feb. 11 Feb. 12 Feb. 14 Feb. 16 Feb. 17 Feb. 19 Feb. 21 Feb. 23	@ NYI @ NJ @ Buf @ Car TB LA	1-5 2-3 0-2 2-1 2-3 1-2	L L W*	15-36-02 15-37-02 15-38-02 16-38-02 16-38-03 16-39-03	
59 60 61 62 63 64 65	Feb. 23 Feb. 25 Feb. 28 Mar. 02 Mar. 04 Mar. 05 Mar. 07	@ Nsh Buf @ Phi @ Ott @ Wpg StL Car	2-4 5-3 0-4 1-2 1-6 0-3 3-1	0* L L W L L L W	16-38-02 16-38-03 16-39-03 16-40-03 17-40-03 17-42-03 17-42-03 17-44-03 18-44-03	
66 67 68 69 70 71	Mar. 09 Mar. 11 Mar. 13 Mar. 15 Mar. 18	NJ Ott @ Ari Det @ Det @ Chi StL	3-2 2-4 0-1 3-1 1-5 3-6 2-4	W L L	19-44-03 19-45-03 19-46-03 20-46-03 20-47-03 20-48-03 20-49-03	
72 73 74 75 76 77 78 79	Mar. 21 Mar. 23 Mar. 25 Mar. 27 Mar. 29 Mar. 31 Apr. 02 Apr. 04	Edm @ Edm @ Cgy Wsh StL @ Min Chi	4-7 1-4 2-4 3-5 2-1 2-5 4-3	L L L L W**	20-50-03 20-51-03 20-52-03 20-53-03 21-53-03 21-54-03	
80 81 82	Apr. 06 Apr. 08 Apr. 09	Minn @ Dal @ StL	3-4 3-4 2-3	M* L O** L	22-55-03 22-55-04 22-56-04	

*Overtime Decision **Shootout Result

2017-18 COLORADO AVALANCHE

43-30-9, 95 points, 4th Central Div.

					DIV.
	DATE	OPP.			CORE
1	Oct. 5 Oct. 7	@ NYR @ NJ	W	01-00-00 01-01-00	4-2 1-4
3	Oct. 9	@ Bos	W W	02-01-00	4-0
4	Oct. 11	Bos	W	03-01-00	6-3
5	Oct. 13	Ana	W	04-01-00	3-1
6 7	Oct. 14 Oct. 17	@ Dal @ Nsh	Ļ	04-02-00 04-03-00	1-3
8	Oct. 17 Oct. 19	StL	L L W	04-03-00	4-0 6-3 3-1 1-3 1-4 3-4
9	Oct 24	Dal	W	05-04-00	5-3
10	Oct. 27 Oct. 28	@ Vak	L W	05-05-00 06-05-00	0-7
11 12 13	Oct. 28	Chi Car	W	06-05-00 07-05-00	6-3
13	Nov. 2 Nov. 4	@ Phi	W**	07-05-00	5-4
14	Nov. 5	@ NYI	Ë	08-05-00 08-06-00	4-6
15 16	Nov. 10 Nov. 11	Ott	0*	08-06-01	3-4
16 17	Nov. 11 Nov. 16	@ Ott Wsh	L	08-07-01 09-07-01	3-4
18	Nov. 10	@ Nsh	I	09-07-01	2-5
19	Nov. 18 Nov. 19	@ Det	W*	10-08-01	4-3
20	Nov. 22	Dal	W	11-08-01	3-0
21	Nov. 24	@ Min	0**	11-08-02	2-3
22	Nov. 25 Nov. 29	Cgy Wpg NJ	W*	11-09-02 12-09-02	3-2
24 25	Dec. 1	NJ	Ë	12-10-02	1-2
25	Dec. 1 Dec. 3	Dal	L	12-11-02	5-3 0-7 6-3 5-4 4-6 3-4 6-2 2-5 4-3 3-0 2-3 3-2 1-2 2-7
26	Dec. 5 Dec. 7	Buf @ TB	Ļ	12-12-02	2-4
27 28	Dec. 9	@ Fla	W/	12-13-02	7-3
29	Dec. 11	@ Pit	W	12-09-02 12-10-02 12-11-02 12-12-02 12-13-02 13-13-02 14-13-02	2-1
30		@ Wsh	W** L 0* L W* 0** L W* L L W* L L L W W L L L W W L L W W W L W W W L W W W L W W W L W W W L W W W W L W W W W L W W W W L W	14-14-02	2-5
30 31 32	Dec. 14 Dec. 16 Dec. 18	Fla TB	W	14-14-02 15-14-02 15-15-02 16-15-02	2-1
33	Dec. 18	Pit	L W	16-15-02	4-2
34 35	Dec. 21 Dec. 23 Dec. 27	@ LA	0*	16-15-03 17-15-03	1-2
35	Dec. 23	@ Ari Ari	W	17-15-03	6-2
36 37	11ec 29	Tor	W*	17-16-03 18-16-03	4-3
38	Dec. 31 Jan. 2	NYI	W	19-16-03	6-1
39 40	Jan. 2	Wpg	W*	20-16-03	3-2
41	Jan. 4 Jan. 6	Cbj Min	0* W L W* W W* W	20-16-03 21-16-03 22-16-03	2-4 2-5 7-3 2-1 2-5 2-1 5-6 4-2 1-2 6-2 1-3 3-1 3-1 5-3 3-1
42	Jan. 13 Jan. 15 Jan. 18 Jan. 20	@ Dal	W	22.16.02	4-1
42 43 44	Jan. 15	Ana	W	24-16-03 25-16-03	3-1
44 45	Jan. 18	SJ NYR	W	25-16-03	5-3
46	Jan. 22 Jan. 23 Jan. 25 Jan. 30 Feb. 1	@ Tor	\/\/	26-16-03 27-16-03 27-17-03 27-18-03 27-18-04	4-2
47	Jan. 23	@ Mtl	L L 0*	27-17-03	4-2 2-4 1-3 4-3 3-1 5-4 2-0 1-6 2-4 2-3 1-5 3-1 5-2 7-1
48 49	Jan. 25	@ StL @ Van	L	27-18-03	1-3
50	Feb. 1	@ Fdm	W*	28-18-04	4-3
51 52	Feb. 3 Feb. 6	@ Wpa	Ĺ	28-19-04 29-19-04	0-3
52 53	Feb. 6 Feb. 8	SJ	W	29-19-04	3-1
54	Feb. 10	@ StL @ Car	Ė	29-20-04	1-0
55	Feb. 11	@ Buf	W	30-21-04	5-4
56	Feb. 10 Feb. 11 Feb. 14 Feb. 16	Mtl	W* L W L W W L L W	29-20-04 29-21-04 30-21-04 31-21-04	2-0
57 58	Feb. 18	@ Wpg Edm	ŀ	31-21-04 31-22-04 31-23-04 32-23-04 32-23-05 32-24-05 33-24-05	1-b
59	Feb 20	@ Van	W*	32-23-04	5-4
60	Feb. 22	@ Edm	0*	32-23-05	2-3
61 62	Feb. 22 Feb. 24 Feb. 26	@ Cgy Van	O* L W	32-24-05	2-1
63 64	Feb. 28	Cgy	W	34-24-05	5-2
64	Mar. 2	Min	W	34-24-05 35-24-05 35-24-06 35-24-07	7-1
65 66	Mar. 4 Mar. 6	Nsh @ Chi	0* 0*	35-24-06	3-4
67	Mar. 8	@ Cbj	0*	35-24-07	4-5
68	Mar 10	Ari	W	35-24-08 36-24-08	3-4 1-2 4-5 5-2 5-1 4-1
69 70	Mar. 13 Mar. 15	@ Min @ StL	W	37-24-08 38-24-08	5-1
71	Mar. 15 Mar. 16	Nsh	VV I	38-25-08	2-4
71 72 73 74	Mar 18	Det	W W L W	39-25-08	5-1
73	Mar. 20	@ Chi	W	39-25-08 40-25-08 40-26-08	5-1
74 75	Mar. 22 Mar. 24	LA Vgk	L W**	40-26-08 41-26-09	2.1
76	Mar. 26	@ Vak	L	41-27-08	1-4
77 78	Mar 28	Phi	L	41-28-08	1-2
78 79	Mar. 30	Chi	W O*	42-28-08	5-0
79 80	Mar. 30 Apr. 1 Apr. 2	@ Ana @ LA @ SJ	W L W** L U O* L W	40-26-08 41-26-08 41-27-08 41-28-08 42-28-08 42-28-09 42-29-09 42-30-09 43-30-09	2-4 5-1 5-1 1-7 2-1 1-4 1-2 5-0 3-4 1-3 2-4 5-2
81	ADr. 5	@ SJ	Ĺ	42-30-09	2-4
82	Apr. 7	StL	W	43-30-09	5-2

*Overtime Decision **Shootout Result

2018-19 COLORADO AVALANCHE

38-30-14, 90 points, 5th Central Div.

38-	30-14,	90 poir	its, t	otn Ce	ntrai	DIV
GM	DATE	OPP.	W/L	REC.	SC	ORE
1	Oct. 4	MIN	W	01-00-	00	4-1
2	Oct. 6	PHI	W	02-00-	00	5-2 2-5
3	Oct. 9	@ CBJ @ BUF	L W	02-01-	nn .	2-5 6-1
5	Oct. 11 Oct. 13	CGY	0*	03-01- 03-01- 03-01-	01	2-3
4 5 6 7	Oct. 16	@ NYR	0**	03-01-	02	6-1 2-3 2-3 5-3 3-1
7	Oct. 18	@ NJD	W	04-01-	02	5-3
8 9	Oct. 20	@ CAR @ PHI	W	05-01- 06-01-		
10 11	Oct. 24	TDI	W L W	06-02- 07-02-	02	0-1
11	Oct. 20 Oct. 22 Oct. 24 Oct. 26 Oct. 27	OLL	W	07-02-	02	0-1 6-3 2-3
12 13 14	Nov. 1	@ MIN @ CGY	Ľ L	07-03-	02 02	2-3 5-6
14	Nov. 1 Nov. 2 Nov. 7	@ VAN	0*	07-04- 07-04- 07-05-	03	6-7 1-4
15	Nov. 7	NSH	O* L L W	07-05-	03	1-4
16 17	Nov. 9 Nov. 11	@ WPG @ EDM BOS	L W	07-06- 08-06-	03	2-5 4-1
18	Nov. 14	BOS	W	09-06- 09-06-	03	6-3
19	Nov. 16	WSH	Λ*	09-06-	04	2-3
20 21	Nov. 18	@ ANA @ LAK	W* W	10-06- 11-06-	04	4-3 7-2
22	Nov. 11 Nov. 14 Nov. 16 Nov. 18 Nov. 21 Nov. 23 Nov. 24 Nov. 27	@ ARI	W	12-06-	04	6-3 2-3 4-3 7-3 5-1 3-2 3-2 6-3 2-3 2-0
22 23	Nov. 24	DAL	W	12-06- 13-06-	04	3-2
24 25	Nov. 27	@ NSH	W	14-06- 15-06- 15-06- 16-06-	04	3-2
26	Nov. 28 Nov. 30 Dec. 2	PIT	Λ*	15-06-	05	0-3 2-3
27	Dec. 2	@ DFT	W	16-06-	05	2-0
28 29	Dec. 4 Dec. 6	@ PIT @ FLA	W L W L	16-07-	05	3-6 5-2 1-7 4-6
30	Dec. 8	@ TBL	VV I	17-07-0	JS 05	0-2 1-7
	Dec. 11	FDM	Ĺ	17-09-	05	4-6
31 32 33	Dec. 14	@ STL DAL	0*	16-06- 16-07- 17-07- 17-08- 17-09- 17-09- 18-09- 18-10- 19-10-	06	3-4
33	Dec. 15	NYI	VV	18-09-	06 16	6-4 1-4 2-1 1-2
34 35	Dec. 19	MTI	W	19-10-1	06	2-1
36 37 38	Dec. 8 Dec. 11 Dec. 14 Dec. 15 Dec. 17 Dec. 19 Dec. 21 Dec. 22 Dec. 27 Dec. 29	CHI @ ARI @ VGK	0* W L W L U* 0*	19-11-0 19-12-0 19-13-0 19-13-0)6	1-2
3/	Dec. 22 Dec. 27	@ ARI	L	19-12-0	J6	4-6 1-2
39	Dec. 29	CHI	0*	19-13-0	07	1-2 2-3 2-3 4-5
40	Dec. 31 Jan. 2	LAK SJS	0* LW LLLW LW LLL	19-13-0 19-14-0 19-14-0 20-14-0 20-15-0 20-16-0 20-17-0 21-17-0 21-18-0	80	2-3
41 42	Jan. 2 Jan. 4	NYR	W	20-14-1	กล	6-1
42 43	Jan. 8	@ WPG	Ľ	20-15-	08	4-7
44		@ CGY	Ļ	20-16-	80	4-7 3-5 0-3 6-3 2-5 7-1
45 46	Jan. 12	@ MTL @ TOR	L W	20-17-0)8 J8	0-3
47	Jan. 16	@ 0TT	Ľ	21-18-0	08	2-5
48	Jan. 9 Jan. 12 Jan. 14 Jan. 16 Jan. 19 Jan. 21 Jan. 23 Feb. 2	LAK	W	21-18-0 22-18-0 22-19-0 22-20-22-21-0 22-22-22-22-22-22-22-22-22-22-22-22-22-	80	7-1
49 50	Jan. 21	NSH MIN	L	22-19-1	US US	1-4 2-5 1-5
51	Feb. 2	VAN	Ĺ	22-21-	08	1-5
52 53 54	Feb. 5 Feb. 7	CBJ @ WSH	0* 0*	22-22-	80	3-6
53 54	Foh 0	@ WSH @ NYI	0*	22-22-	09 10	3-4
55	Feb. 10	@ ROS	0*	22-22-	11	1-2
56 57	Feb. 12	TOR @ WPG	L.	22-23-	11	2-5
57 58	Feb. 10 Feb. 12 Feb. 14 Feb. 16	@ WPG STL	VV	23-23-	11	4-I
59		VGK	0* L W L W	24-24-	11	3-6 3-4 3-4 1-2 2-5 4-1 0-3 3-0 7-1
60	Feb. 20 Feb. 22 Feb. 23	WPG	W	25-24-	11	7-1
67	Feb. 22 Feb. 23	@ CHI @ NSH	W	26-24-	11	5-3 5-0
61 62 63	Feb. 25	FLA	0* W	27-24-	12	5-3 5-0 3-4 3-2 3-4 1-2 4-3
64 65 66	Feb 27	VAN	W** L	28-24-	12	3-2
65 66	Mar. 1 Mar. 3	@ SJS @ ANA	L	28-25-	12	3-4
67	Mar. 5	DET	W*	29-26-	12	4-3
68 69	Mar. 7 Mar. 9	@ DAI	L	29-27-	12	n-4
69 70	Mar 11	BUF	L W* L W L W W W	22-23- 23-23- 23-24- 24-24- 25-24- 27-24- 27-24- 28-25- 29-26- 29-27- 30-27- 30-28- 30-29- 31-29- 33-29- 33-29- 34-29-	12	3-0 0-3 3-5 3-0 3-1 3-1
71	Mar. 11 Mar. 15 Mar. 17 Mar. 19 Mar. 21	ANA	Ĺ	30-29-	12	3-5
71 72 73 74	Mar. 17	NJD	W	31-29-	12	3-0
/3 74	Mar. 19	@ MIN @ DAL	W	32-29-	12	3-1
75		CHI	W	34-29-	12	4-2
76	Mar. 24	@ CHI VGK	0*	34-29- 35-29- 36-29-	13	4-2 1-2 4-3 3-2 2-3
76 77 78	Mar. 27	VGK ARI	W W**	35-29-	13	4-3
79	Apr. 1	@ STL	0**	36-29-	14	2-3
80	Apr. 1 Apr. 2 Apr. 4	FDM	W W** O** W W* L	36-29- 37-29- 38-29-	14	2-3 6-2 3-2 2-5
81 82	Apr. 4 Apr. 6	WPG @ SJS	W*	38-29- 38-30-	14	3-2
UΖ	ημι. υ	₩ 010	_	00-00-	14	ں-ے

ALL-TIME RECORD VS. OPPONENTS

					ALL-I IIVII	KEU	UKD	۷3.	urr	UI
ANAHEIM [DUCKS				COLUMBUS	BLUE JA	CKETS			
	GP	W	L	0		GP	W	L	0	
All-Time	91	41	33	17	All-Time	59	38	16	5	
Home	45	22	18	5	Home	30	20	9	1	
Away	46	19	15	12	Away	29	18	7	4	
Since '95	89	40	32	17	,					
Home	44	22	17	5	DALLAS ST	ARS / MI	NNES01	TA NOF	TH ST	ARS
Away	45	18	15	12		GP	w	L	0	
,					All-Time	141	69	51	21	
ARIZONA C	OYOTES /	WINNI	PEG JI	TS	Home	71	42	17	12	
	GP	W	L	0	Away	70	27	34	9	
All-Time	130	63	49	18	Since '95	96	46	33	17	
Home	65	33	23	9	Home	48	26	12	10	
Away	65	30	26	9	Away	48	20	21	7	
Since '95	85	46	29	10						
Home	42	23	13	6	DETROIT RI	ED WINGS	S			
Away	43	23	16	4		GP	w	L	0	
					All-Time	125	54	61	10	
BOSTON BI	RUINS				Home	63	28	27	8	
200.02.	GP	w	L	0	Away	62	26 26	34	2	
All-Time	146	58	72	16	Since '95	80	33	41	- 6	
		28	41			40		19	5	
Home	75 71	30	31	6 10	Home	40	16 17	22	1	
Away Since '95	34	22	10	2	Away	40	17	22	- 1	
			8	0	EDMONTON	I NII EDG				
Home	18 16	10 12	2	2	EDIVIONTON					
Away	10	12	2	2		GP	W	L	0	
BUFFALO S	ADDEC				All-Time	164	77	74	13	
DOI I ALU 3				_	Home	83	42	36	5	
	GP	W	L	0	Away	81	35	38	8	
All-Time	145	63	60	22	Since '95	120	65	44	11	
Home	73	38	23	12	Home	61	35	23	3	
Away	72	25	37	10	Away	59	30	21	8	
Since '95	33	19	10	4	EL ODIDA D					
Home	17	10	5	2	FLORIDA PA					
Away	16	9	5	2		GP	W	L	0	
					All-Time	41	24	10	7	
CAROLINA	HURRICA	NES / H	IARTF	IRD WHALI	Home	20	9	6	5	
	GP	W	L	0	Away	21	15	4	2	
All-Time	146	75	47	24	Since '95	34	20	8	6	
Home	74	46	18	10	Home	17	8	5	4	
Away	72	29	29	14	Away	17	12	3	2	
Since '95	34	20	8	6						
Home	17	12	2	3	LOS ANGEL	ES KINGS	3			
Away	17	8	6	3		GP	w	L	0	
					All-Time	134	56	63	15	
CALGARY F	LAMES				Home	66	33	28	5	
	GP	w	L	0	Away	68	23	35	10	
All-Time	164	66	75	23	Since '95	90	38	41	11	
Home	82	36	33	13	Home	44	23	19	2	
Away	82	30	42	10	Away	46	15	22	9	
Since '95	119	55	53	11	Away	70	10		J	
Home	60	29	24	7	MINNESOTA	A WILD				
Away	59	26	29	4			14/			
uy	00	20	20		All-Time	GP	W	L 41	0	
CHICAGO B	LACKHAV	VKS				102	48	41 21	13	
					Home	51	26		4	
All Time	GP	W	L 54	0 17	Away	51	22	20	9	

W All-Time Home Away Since '95 Home

	GP	W	L	0
All-Time	145	58	72	15
Home	72	39	28	5
Away	73	19	44	10
Since '95	32	19	10	3
Home	15	12	2	1
Away	17	7	8	2

MONTREAL CANADIENS

Away

ALL-TIME RECORD VS. OPPONENTS

NASHVILLE I	PRENATO	nes			SAN JOSE	SHARKS			
MAGNITICE	GP	W		0	Onit 000E	GP	w	L	0
All-Time	6P 82	33	L 37	12	All-Time	96	46	38	12
Home	02 42	აა 18	19	5	Home	96 47	46 27	აი 14	6
Away	40	15	18	7	Away	49	19	24	6
NEW JEDOE	, DE1/11 (00400	DOOL	Since '95	89	41	36	12
NEW JERSEY					Home	44	24	14	6
	GP	W	L	0	Away	45	17	22	6
All-Time	90	44	37	9	07.101110				
Home	44	25	15	4	ST. LOUIS	BLUES			
Away	46	19	22	5		GP	W	L	0
Since '95	36	18	14	4	All-Time	140	61	61	18
Home	18	11	6	1	Home	71	38	23	10
Away	18	7	8	3	Away	69	23	38	8
					Since '95	96	47	36	13
NEW YORK IS	SLANDE	RS			Home	49	28	14	7
	GP	w	L	0	Away	47	19	22	6
All-Time	85	40	38	7					
Home	44	26	13	5	TAMPA BA	Y LIGHTNI	NG		
Away	41	14	25	2		GP	W	L	0
Since '95	34	17	13	4	All-Time	45	22	18	5
Home	18	12	3	3	Home	23	14	6	3
Away	16	5	10	1	Away	22	8	12	2
Away	10	J	10		Since '95	35	17	13	5
NEW YORK F	ANCED	2			Home	18	10	5	3
NEW TORK I						17	7	8	2
	GP	W	L	0	Away	17	/	0	2
All-Time	88	41	39	8	TORONTO	MAPLE LE	A EC		
Home	44	24	17	3	IUNUNIU				
Away	44	17	22	5		GP	W	L	0
Since '95	36	21	13	2	All-Time	82	42	30	10
Home	17	10	7	0	Home	38	20	13	5
Away	19	11	6	2	Away	44	22	17	5
					Since '95	36	19	14	3
OTTAWA SEN	NATORS				Home	15	7	8	0
	GP	W	L	0	Away	21	12	6	3
All-Time	51	29	17	5					
Home	24	17	5	2	VANCOUVE	er Canuci	(S		
Away	27	12	12	3		GP	w	L	0
Since '95	33	16	14	3	All-Time	164	75	63	26
Home	16	9	5	2	Home	82	39	30	13
Away	17	7	9	1	Away	82	36	33	13
			-		Since '95	119	59	42	18
PHILADELPH	IIA FIYE	RS			Home	59	30	20	9
	GP	W	L	0	Away	60	29	22	9
All-Time	88	33	39	16					-
	45	19	13	13	VEGAS GO	LDEN KNIG	HTS		
Home	43	14	26	3	120.00	GP	w	- 1	0
Away Since '95	35	19	10	<u>5</u>	All-Time	GP	3	3	0
			4	5		3	3	0	
Home	19	10			Home				0
Away	16	9	6	1	Away	3	0	3	0
DITTODUDO	DENCH	INC			WACHING	TON CARIT	NI C		
PITTSBURGH					WASHING				
	GP	W	L	0		GP	W	L	0
All-Time	88	42	36	10	All-Time	85	32	42	11
Home	42	22	16	4	Home	43	18	19	6
Away	46	20	20	6	Away	42	14	23	5
Since '95	35	20	9	6	Since '95	33	13	16	4
Home	17	9	4	4	Home	17	8	7	2
Away	18	11	5	2	Away	16	5	9	2
-					•				
					WINNIPEG	JETS / AT	LANTA	THRAS	HERS
						GP	W	L	0
					ΔII_Time	46	22	18	6

22 18 6 14 6 3 8 12 3

46 23 23

All-Time

Home Away

AVALANCHE IN THE OLYMPICS

1998 NAGANO, JAPAN

CANADA

Joe Sakic Adam Foote Patrick Roy Marc Crawford (coach)

CZECH REPUBLIC

Milan Hejduk - gold medal

FINLAND

Jari Kurri - bronze medal

GERMANY

Uwe Krupp

RUSSIA

Alexi Gusarov - silver medal Valeri Kamensky - silver medal SWEDEN

Peter Forsberg

USA

Adam Deadmarsh

2002 SALT LAKE CITY, UTAH

CANADA

Joe Sakic Adam Foote Patrick Roy Marc Crawford (coach)

CZECH REPUBLIC

Milan Hejduk - gold medal

FINLAND

Jari Kurri - bronze medal

GERMANY

Uwe Krupp

RUSSIA

Alexi Gusarov - silver medal Valeri Kamensky - silver medal SWEDEN

Peter Forsberg

USA

Adam Deadmarsh

2006 TORINO, ITALY

CANADA

Rob Blake Joe Sakic (captain)

CZECH REPUBLIC

Milan Hejduk - bronze medal

FINLAND

Antti Laaksonen - silver medal Ossi Vaananen (injured)

KAZAKHSTAN

Vitaly Kolesnik

LATVIA

Karlis Skrastins

SLOVAKIA

Peter Budaj Marek Svatos

SWITZERLAND

David Aebischer

USA

John-Michael Liles

2010 VANCOUVER, B.C.

BELARUS

Ruslan Salei

NORWAY Jonas Holos

SLOVAKIA

Peter Budai

USA

Paul Stastny - silver medal

2014 SOCHI, RUSSIA

CANADA

Matt Duchene - gold medal

RUSSIA

Semyon Varlamov

SWEDEN

Gabriel Landeskog - silver medal

USA

Paul Stastny

1996 COLORADO AVALANCHE

NAMES APPEARING ON THE STANLEY CUP:

Charlie Lyons, Plerre Lacroix, Marc Crawford, Joel Quenneville, Jaoques Clorlier, Francois Giguere, Michel Gouder, Dave Draper, Jean Martineau, Pat Krams, Matthew Sokolowski, Rob McLean, Mike Krams, Brock Gibbins, Skip Allen, Paul Ffekt, Leo Vysokov Rene Cottes, Adam Deadmarsh, Siephane Fiset, Adam Foote, Peter Forsberg, Alexei Gusarox, Dave Harnan, Maler Kamersky, Mike Keane, Jon Dave Harnan, Maler Keanersky, Mike Keane, Jon Dave Harnan, Maler Keanersky, Mike Keane, Jon Dave Harnan, Maler Keane, Jon Josepharnan, Maler Keanersky, Mike Keane, Jon Dave Harnan, Maler Keanersky, Mike Keane, Jon Josepharnan, Maler Keanersky, Mike Keane, Jon Josepharnan, Maler Keanersky, Mike Keanersk

Rene Corbet, Adam Deadmarsh, Slephane Fiset, Adam Foote, Peter Forsberg, Alaxei Gusarov, Dave Harman, Valler Kamensky, Wike Keane, Jon Klemm, Uwe Krupp, Syhain Lefebvre, Claude Lemieux, Curtis Leschystyn, Troy Murray, Sandis Ozolinsh, Mike Ricci, Patrick Roy, Warren Rychel, Joe Sakic, Chris Simon, Craig Wolenin, Stephane Yelle, Scott Young




2001 STANLEY CUP CHAMPIONS

2001 COLORADO AVALANCHE

NAMES APPEARING ON THE STANLEY CUP:

E. Stanley Kroenke, Pierre Larorix, Bob Harfley, Jazques Chutier, Payan Trottler, Paul Fixter, Francots Giguere, Brian MacDonald, Michal Goulet, Jean Martineau, Par Kams, Matthew Sokolowski, Wayne Hemming, Mark Miller, Dave Randolph, Paul Goldberg, Gregonio Pradera, Brad Smith, Jim Hammett, Garth. Joy, Steve Lyons, Joni Lehlto, Orval Tessier, Charlotte

David Aebischer, Rob Blake, Raymond Bourque, Greg de Vries, Chris Dingman, Chris Drury, Adam Foote, Peter Forsberg, Milan Heighuk, Dan Hinnde, Jon Klemm, Eric Messier, Bryan Murit, Ville Nieminen, Sordt Parker, Shjon Podehn, Nolan Pratt, David Reid, Seven Reinprecht, Patrick Roy, Joe Sakic, Martin Skoula, Alex Tangusay, Slephane Yelle



ALL-TIME PLAYOFF RECORD

TEAM	SERIES	w	L	GP	w	L	GF	GA	LAST MTG.	ROUND	RESULT
ANAHEIM	1	0	1	4	0	4	4	16	2006	CSF	L. 0-4
BOSTON	2	1	1	11	5	6	36	37	1983	DSF	L, 1-3
BUFFALO	2	2	0	8	6	2	35	27	1985	DSF	W, 3-2
CALGARY	1	1	0	5	4	1	17	11	2019	FR	W, 4-1
CHICAGO	2	2	0	12	8	4	49	28	1997	CQF	W, 4-2
DALLAS	4	2	2	24	14	10	66	62	2006	CQF	W, 4-1
DETROIT	6	3	3	34	17	17	88	97	2008	CSF	L, 0-4
EDMONTON	2	1	1	12	7	5	35	30	1998	CQF	L, 3-4
FLORIDA	1	1	0	4	4	0	15	4	1996	F	W, 4-0
HARTFORD	2	1	1	9	4	5	34	35	1987	DSF	W, 4-2
LOS ANGELES	2	2	0	14	8	6	33	23	2002	CQF	W, 4-3
MINNESOTA	3	1	2	20	10	10	54	50	2014	FR	L, 3-4
MONTREAL	5	2	3	31	14	17	85	105	1993	DSF	L, 2-4
NASHVILLE	1	0	1	6	2	4	15	22	2018	FR	L, 2-4
NEW JERSEY	1	1	0	7	4	3	19	11	2001	F	W, 4-3
NY ISLANDERS	1	0	1	4	0	4	9	18	1982	ECF	L, 0-4
NY RANGERS	1	0	1	6	2	4	19	25	1995	CQF	L, 2-4
PHILADELPHIA	2	0	2	11	4	7	29	39	1985	ECF	L, 2-4
PHOENIX	1	1	0	5	4	1	17	10	2000	CQF	W, 4-1
ST. LOUIS	Ī	1	0	5	4	17	17	11	2001	CF	W, 4-1
SAN JOSE	5	2	3	32	15	17	80	91	2019	FR	L, 3-4
VANCOUVER	2	2	0	10	8	2	40	26	2001	CQF	W, 4-0
TOTALS	48	26	22	274	144	130	796	778			

PLAYOFF SERIES RESULTS VS. OPPONENTS

ANAHEIM

2006 - CSF - Anaheim won series 4-0, outscoring Colorado 16-4

BOSTON

1982 - DF - Quebec won series 4-3, outscoring Boston 28-26 1983 - DSF - Boston won series 3-1, outscoring Quebec 11-8

1984 - DSF - Quebec won series 3-0, outscoring Buffalo 13-5 1985 - DSF - Quebec won series 3-2, each team scoring 22 goals

2019 - R1 - Colorado won series 4-1, outscoring Calgary 17-11

1996 - CSF - Colorado won series 4-2, outscoring Chicago 21-14 1997 - CQF - Colorado won series 4-2, outscoring Chicago 28-14

1999 - WCF - Dallas won series 4-3, outscoring Colorado 23-16 2000 - WCF - Dallas won series 4-3, outscoring Colorado 14-13

2004 - COF - Colorado won series 4-1, outscoring Dallas 19-10

2006 - CQF - Colorado won series 4-1, outscoring Dallas 18-15

1996 - WCF - Colorado won series 4-2, outscoring Detroit 20-16

1997 - WCF - Detroit won series 4-2, outscoring Colorado 16-12

1999 - CSF - Colorado won series 4-2, outscoring Detroit 21-14

2000 - CSF - Colorado won series 4-1, outscoring Detroit 13-8 2002 - WCF - Detroit won series 4-3, outscoring Colorado 22-13

2008 - CSF - Detroit won series 4-0, outscoring Colorado 21-9

1997 - CSF - Colorado won series 4-1, outscoring Edmonton 19-11 1998 - CQF - Edmonton won series 4-3, outscoring Colorado 16-19

FLORIDA

1996 - F - Colorado won series 4-0, outscoring Florida 15-4

HARTFORD

1986 - DSF - Hartford won series 3-0, outscoring Quebec 16-7 1987 - DSF - Quebec won series 4-2, outscoring Hartford 27-19

LOS ANGELES

2001 - CSF - Colorado won series 4-3, outscoring Los Angeles 17-10 2002 - CQF -Colorado won series 4-3, outscoring Los Angeles 16-13

MINNESOTA WILD

2003 - CQF - Minnesota won series 4-3, outscored by Colorado 17-16 2008 - CQF - Colorado won series 4-2, outscoring Minnesota 17-12

2014 - R1 - Minnesota won series 4-3, outscoring Colorado 22-20

MONTREAL

1982 - DSF - Quebec won series 3-2, Montreal outscoring Quebec 16-11

1984 - DF - Montreal won series 4-2, outscoring Quebec 20-13 1985 - DF - Quebec won series 4-3, each team scoring 24 goals

1987 - DF - Montreal won series 4-3, outscoring Quebec 26-21

1993 - DSF - Montreal won series 4-2, outscoring Quebec 19-16

NASHVILLE

2018 - R1 - Nashville won series 4-2, outscoring Colorado 22-15

2001 - F - Colorado won series 4-3, outscoring New Jersey 19-11

NEW YORK ISLANDERS

1982 - FCF - NY Islanders won series 4-0, outscoring Quebec 18-9

NEW YORK RANGERS 1995 - CQF - NY Rangers won series 4-2, outscoring Quebec 25-19

1981 - PR - Philadelphia won series 2-3, outscoring Quebec 22-17

1985 - ECF - Philadelphia won series 4-2, outscoring Quebec 17-12

PHOFNIX

2000- CQF - Colorado won series 4-1, outscoring Phoenix 17-10

ST. LOUIS

2001 - CF - Colorado won series 4-1, outscoring St. Louis 17-11

SAN JOSE

1999 - CQF - Colorado won series 4-2, outscoring San Jose19-17 2002 - CSF - Colorado won series 4-3, outscoring San Jose 25-21

2004 - CSF - San Jose won series 4-2, outscoring Colorado 14-7

2010 - CQF - San Jose won series 4-2, outscoring Colorado 19-11

2019 - R1 - San Jose won series 4-3, outscoring Colorado 20-18

1996 - CQF - Colorado won series 4-2, outscoring Vancouver 24-17 2001 - CQF - Colorado won series 4-0, outscoring Vancouver 16-9

FR - First Round

PR - Preliminary Round

DSF - Division Semifinals DF - Division Finals

CQF - Conference Quarterfinal

CSF - Conference Semifinal

FCF - Fastern Conference Final WCF - Western Conference Final

F - Stanley Cup Final

FRANCHISE PLAYOFF RECORDS

TEAM RECORDS

STANLEY CUP CHAMPIONSHIPS

2 1996, 2001

APPEARED IN FINALS

2 1996 2001

CONFERENCE FINALS

8 '82, '85, '96, '97, '99, '00, '01, '02

APPEARED IN PLAYOFFS

24 (last: 2019)

TOTAL GAMES PLAYED

274

TOTAL GAMES WON TOTAL GAMES LOST

130

MOST WINS, PLAYOFF YEAR 16 2001

1996

FEWEST WINS, PLAYOFF YEAR

0 1986 (0-3)

FEWEST WINS, SERIES

0 2008 vs. Detroit

2006 vs. Anaheim

1986 vs Hartford

1982 vs NY Islanders

LARGEST MARGIN OF VICTORY, GAME

7 April 24, 1997 vs Chicago (7-0)

June 6, 1996 vs Florida (8-1)

I ARGEST MARGIN OF DEFEAT GAME

7 May 31, 2002 at Detroit (0-7)

MOST LOSSES, PLAYOFF YEAR 10 2002 (11-10)

FEWEST LOSSES, PLAYOFF YEAR

3 1981 (2-3), 1983 (1-3)

FEWEST LOSSES, SERIES

0 2001 vs. Vancouver

1996 vs Florida

1984 vs Buffalo

MOST GAMES PLAYED

23 2001

MOST GAMES PLAYED, SERIES

2019 vs. San Jose 2014 vs. Minnesota

2003 vs. Minnesota

2002 vs. Detroit

2002 vs. San Jose

2002 vs. Los Angeles

2001 vs. New Jersey

2001 vs. Los Angeles

2000 vs. Dallas

1999 vs. Dallas

1998 vs. Edmonton

1087 ve Montreal

1985 vs. Montreal

1082 ve Roeton

FEWEST GAMES PLAYED

3 1986

FEWEST GAMES PLAYED, SERIES

3 1986 vs Hartford

1984 vs Buffalo

TEAM RECORDS (cont.)

MOST OVERTIME GAMES

7 1996

MOST OVERTIME GAMES, SERIES

4 2014 vs. Minnesota 1996 vs. Chicago

MOST OVERTIME WINS - SERIES

3 2006 vs Dallas

1985 vs. Montreal

SHORTEST PLAYOFF OVERTIME GAME 0.22 April 13 1982 vs Montreal

LONGEST PLAYOFF OVERTIME GAME

44:33 May 8, 1996 vs Chicago

SCORING

MOST GOALS, PLAYOFF YEAR

RΛ 1996

MOST GOALS, SERIES

1997 vs Chicago (6 games) 1982 vs Boston (7 games)

MOST GOALS, GAME

8 May 4, 2002 vs. San Jose (8-2) June 6, 1996 vs Florida (8-1)

MOST GOALS, PERIOD

5 April 19, 1982 vs Boston (2nd)

MOST GOALS AGAINST, YEAR

63 1985

MOST GOALS AGAINST, SERIES

26 1987 vs Montreal (7 games) 1982 vs Boston (7 games)

MOST GOALS AGAINST, GAME

9 April 12, 1986 at Hartford (4-9)

MOST GOALS AGAINST, PERIOD

5 2x (last; April 20.1984 at Mtl)

MOST GOALS BOTH TEAMS, SERIES

54 1982 vs Boston (28-26)

MOST GOALS BOTH TEAMS, GAME

13 3x (last: April 12, 1986

at Hartford, 4-9)

MOST GOALS BOTH TEAMS, PERIOD 7 2x (last: April 20, 1985 - 3rd)

FEWEST GOALS, PLAYOFF YEAR

1983 (4 games)

FEWEST GOALS, SERIES

4 2006 vs. Anaheim

FEWEST GOALS, GAME

0 19x (last: April 11, 2019 vs. Calgary)

FEWEST GOALS AGAINST

11 1983 (4 games)

FEWEST GOALS AGAINST, SERIES 4 1996 vs Florida (4 games)

FEWEST GOALS AGAINST, GAME

0 22x (last: May 2, 2019 vs. San Jose)

MOST POWER PLAY GOALS

24 1996

SCORING (cont.)

MOST POWER-PLAY GOALS, SERIES

12 1987 vs Hartford (6 games) 1997 vs Chicago (6 games)

MOST POWER-PLAY GOALS, GAME

5 April 24, 1997 vs Chicago April 14 1987 vs Hartford

MOST POWER-PLAY GOALS AGAINST

19 1999

MOST PPG AGAINST, SERIES

8 1985 vs Montreal (7 games), 1985 vs Philadelphia (6 games)

MOST PPG AGAINST, GAME

4 April 12, 1986 at Hartford

MOST SHORT-HANDED GOALS

2 9x (last: 2019 - 12 games)

MOST SHORT-HANDED GOALS, SERIES 2 7x (last: 2019 vs. Calgary)

MOST SHORT-HANDED GOALS, GAME

2 April 28, 1993 at Montreal

MOST SHG AGAINST

4 2008 1997

MOST SHG AGAINST. SERIES

3 1982 vs Montreal (5 games)

MOST SHG AGAINST, GAME

2 2x (last: 1999 vs San Jose)

SHOTS

MOST SHOTS

665 1996

MOST SHOTS, SERIES

218 1997 CQF vs. Chicago

MOST SHOTS, GAME

57 May 8, 1996 vs Chicago

MOST SHOTS, PERIOD 21 April 15, 2019 vs. Calgary (1st)

May 21, 2000 vs. Dallas (2nd)

MOST SHOTS, AGAINST 657 1999

MOST SHOTS AGAINST, SERIES

245 2010 CQF vs. San Jose (6 games)

MOST SHOTS AGAINST, GAME

63 June 10, 1996 at Florida

MOST SHOTS AGAINST, PERIOD

22 April 21, 2014 at Minnesota (1st) April 26, 2008 at Detroit (2nd)

MOST SHOTS, BOTH TEAMS, GAME

119 June 10, 1996 at Florida (56-63)

FEWEST SHOTS

106 1983 (4 games)

FEWEST SHOTS, SERIES

73 1984 DSF vs Buffalo (3 games)

FEWEST SHOTS, GAME

12 April 24, 2014 at Minnesota June 2, 2001 at New Jersey

FRANCHISE PLAYOFF RECORDS

SHOTS (cont.)

FEWEST SHOTS, PERIOD

1 2x (last: May 24, 1999 at Dallas - 3rd)

FEWEST SHOTS AGAINST, SERIES

83 1984 DSF vs Buffalo (3 games)

FEWEST SHOTS AGAINST, GAME

15 3x (last: May 21, 2000 vs. Dallas)

FEWEST SHOTS AGAINST, PERIOD

1 April 22, 2002 at Los Angeles (3rd)

MOST SHOTS, REGULATION GAME (60 MIN)

56 April 15, 2019 vs. Calgary

PENALTY MINUTES

MOST PENALTY MINUTES

535 1985

MOST PENALTY MINUTES, SERIES

294 1987 DSF vs Hartford (6 games)

MOST PENALTY MINUTES, GAME

134 April 20, 1984 vs Montreal

MOST PIM AGAINST

561 1985

MOST PIM AGAINST, SERIES

317 1987 DSF vs Hartford (6 games)

MOST PIM AGAINST, GAME 123 2x (last; April 20, 1984 vs. Montreal)

PENALTY MINUTES (cont.)

MOST PIM BOTH TEAMS, SERIES

611 1987 (294-317, 6 games)

MOST PIM BOTH TEAMS, GAME

257 April 20, 1984 vs Montreal (134-123)

SHUTOUTS

MOST SHUTOUTS, PLAYOFF YEAR

4 2001 (23 games)

MOST SHUTOUTS, SERIES

2 2002 vs Los Angeles (7 games) 2001 vs. Los Angeles (7 games) 2001 vs. New Jersey (7 games) 1997 vs Chicago (6 games)

"PLAYOFF TRENDS

48 playoff series in franchise history, 26-22 series record 33 playoff series since moving to Denver, 20-13 series record

42 best-of-seven playoff series in franchise history, 23-19 record 33 best-of-seven playoff series since moving to Denver, 20-13 series record

When winning the first game of a playoff series	
When winning the first game of a playoff series (best-of-seven only)	
When winning the first two games of a playoff series. When losing the first two games of a playoff series. When splitting the first two games of a playoff series	3-8 (1-4 as Avalanche)
When winning the first two games of a playoff series (best-of-seven only)	3-5 (1-4 as Avalanche)
When winning the first three games of a playoff series When losing the first three games of a playoff series When winning two of the first three games of a playoff series When losing two of the first three games of a playoff series	0-5 (0-3 as Avalanche) 15-7 (12-5 as Avalanche)
When winning the first three games of a playoff series (best-of-seven only)	0-4 (0-3 as Avalanche) 13-7 (12-5 as Avalanche)
When splitting the first four games of a playoff series	
When leading a series 3-1 (best-of-seven only)	
Final Game of a Series (Game 5 or Game 7)	

PLAYOFF OVERTIME

The Avalanche/Nordiques are 40-29 all-time in playoff overtime, including a 30-20 record since moving to Denver.

INDIVIDUAL FRANCHISE PLAYOFF RECORDS

POINTS

MOST POINTS, CAREER

188 Joe Sakic

MOST POINTS, PLAYOFF YEAR

34 Jne Sakic 1996

MOST POINTS, SERIES

12 Peter Forsberg, 2002 vs SJ (7 am) Peter Stastny, 1982 vs Bos (7 gm) Joe Sakic 1997 CQF vs. Chi (6 am) Joe Sakic 1999 CQF vs. SJ (6 gm)

MOST POINTS, GAME

5 Peter Forsberg, April 24,1998 vs. Edmonton (2g/3a) Risto Siltanen, April 14,1987 at Hartford (5a)

MOST POINTS, PERIOD

13x (last: Nathan MacKinnon. April 15, 2019 vs. Calgary - 1st)

GOALS

MOST GOALS, CAREER

84 Joe Sakic

MOST GOALS, PLAYOFF YEAR

18 Joe Sakic, 1996

MOST GOALS, SERIES

J. Sakic, 1996 CQF vs. Van (6 gm) R. Cloutier, 1982 DF vs. Bos (7 gm)

MOST GOALS, GAME

9x (last: Valeri Kamensky. April 24, 1997 vs Chicago)

MOST GOALS - PERIOD

3 Peter Forsberg, June 6, 1996 vs. Fla

MOST POWER-PLAY GOALS, CAREER

27 Jne Sakic

MOST PPG. PLAYOFF YEAR

7 Michel Goulet 1985

MOST POWER-PLAY GOALS, SERIES

4 V. Kamensky, 1997 CQF vs. Chi

MOST POWER-PLAY GOALS, GAME

3 V. Kamensky, April 24, 1997 vs. Chi

MOST POWER-PLAY GOALS, PERIOD

3x (last: Nathan MacKinnon, April 15, 2019 vs. Calgary - 1st)

MOST SHG. PLAYOFF YEAR

2 Matt Nieto 2019 Andre Savard, 1984 Michel Goulet, 1982

MOST SHORTHANDED GOALS, SERIES

2 Matt Nieto, 2019 R1 vs. Calgary Andre Savard, 1984 DSF vs. Buffalo

MOST GAME-WINNING GOALS, CAREER

19 Jne Sakic

MOST GWG. PLAYOFF YEAR

6 Joe Sakic, 1996

MOST GAME-WINNING GOALS, SERIES

3 Peter Forsberg, 2002 CSF vs. SJ Peter Forsberg, 2000 CSF vs. Det

MOST OVERTIME GOALS, CAREER

8 .Ine Sakic

GOALS (cont.)

MOST OVERTIME GOALS, PLAYOFF YEAR

Joe Sakic, 2004 Peter Forsberg, 2002 Milan Hejduk, 1999 Joe Sakic, 1996 Peter Stastny, 1985

MOST OVERTIME GOALS, SERIES

Joe Sakic, 2004 vs. SJ Milan Heiduk, 1999 vs. SJ

ASSISTS

MOST ASSISTS, CAREER

104 . Ine Sakic

MOST ASSISTS, PLAYOFF YEAR

19 Peter Stastny, 1985

MOST ASSISTS, SERIES

Peter Stastny, 1985 DSF vs. Buffalo (5 games)

MOST ASSISTS, GAME

5 Risto Siltanen, April 14, 1987 at Hart.

SHOTS

MOST SHOTS-ON-GOAL, YEAR

98 Joe Sakic, 1996

MOST SHOTS-ON-GOAL, SERIES

34 Joe Sakic, 1996 CQF vs Van

MOST SHOTS-ON-GOAL, GAME

11 C. Lemieux, May 9, 1997 at Edm C. Lemieux, May 8, 1996 at Chi

PENALTY MINUTES

MOST PENALTY MINUTES, CAREER

357 Dale Hunter

MOST PENALTY MINUTES, YEAR

99 Basil McRae, 1987

MOST PENALTY MINUTES, SERIES

50 B. McRae, 1987 vs. Hart. (6 gm)

MOST PENALTY MINUTES, GAME

31 Kim Clackson, April 8, 1981 at Phi

HAT TRICKS

MOST HAT TRICKS, PLAYOFF YEAR

3 1987 (P. Stastny, M. Goulet,

J. Ogrodnick)

MOST HAT TRICKS, SERIES

3 1987 DSF vs Hartford (P. Stastny, M. Goulet, J. Ogrodnick)

MOST HAT TRICKS, GAME

 9x (last: Valeri Kamensky. April 24, 1997 vs. Chicago)

FASTEST GOALS

FASTEST GOAL FROM START OF GAME

0:29 W. Paiement, April 16, 1982 at Bos

FASTEST GOAL BY OPPPONENT. START OF GAME

0:07 Terry Murray, April 12, 1981 vs. Phi

FASTEST GOAL FROM START OF PERIOD 0:22 Dale Hunter, April 13, 1982 at Mtl

FASTEST GOAL BY OPPONENT FROM START OF PERIOD

0:07 Terry Murray, April 12, 1981 vs. Phi

FASTEST TWO GOALS. ONE PLAYER

1:12 Dale Hunter, April 10, 1982 vs Mtl

FASTEST TWO GOALS BY OPPONENT

1:04 J. Lehtinen, April 24, 2006 at Dal

FASTEST THREE GOALS, ONE PLAYER 10:54 Peter Forsberg, June 6, 1996 vs Fla

FASTEST THREE GOALS BY OPPONENT 12:37 D. Andreychuk, April 14, 1985 at Buf

SHUTOUTS

MOST SHUTOUTS, CAREER

18 Patrick Roy

MOST SHUTOUTS, PLAYOFF YEAR

4 Patrick Roy, 2001

MOST SHUTOUTS, SERIES

Patrick Roy, 2002 CSF vs. SJ (7 gm) Patrick Roy, 2001 F vs. NJ (7 gm) Patrick Roy, 2001 CSF vs. LA (7 gm) Patrick Roy, 2000 CF vs. Dal (7 cm) Patrick Roy, 1997 CQF vs Chi (6 gm)

SAVES

MOST SAVES. PLAYOFF YEAR

598 Patrick Roy, 1999 Patrick Roy, 1996

MOST SAVES, SERIES

223 Craig Anderson, 2010 CQF vs. SJS

MOST SAVES, GAME

63 Patrick Roy, June 10, 1996 at Fla

MOST SAVES, GAME (REGULATION ONLY)

44 Patrick Roy, May 11, 1999 at Det

MOST SAVES, PERIOD

22 Semvon Varlamov, April 21, 2014 at Minnesota (1st)

FRANCHISE PLAYOFF LEADERS

GAMES PLAYED							
Joe Sakic Adam Foote Peter Forsberg Stephane Yelle Milan Hejduk Jon Klemm Adam Deadmarsh Dale Hunter Alex Tanguay Sandis Ozolinsh	172 170 140 117 112 94 88 86 83 82						
GOALS							
Joe Sakic Peter Forsberg Michel Goulet Milan Hejduk Chris Drury Valeri Kamensky Claude Lemieux Peter Stastny Adam Deadmarsh Anton Stastny	84 58 34 34 26 25 24 24 22						
ASSISTS							
Joe Sakic Peter Forsberg Peter Stastny Sandis Ozolinsh Milan Hejduk Adam Foote Valeri Kamensky Adam Deadmarsh Anton Stastny Alex Tanguay	104 101 57 47 42 35 35 34 32						

POINTS	
Joe Sakic	188
Peter Forsberg	159
Peter Stastny	81
Milan Hejduk	76
Sandis Ozolinsh	65
Michel Goulet	64
Valeri Kamensky	60
Adam Deadmarsh	56
Claude Lemieux	55
Anton Stastny	52
PENALTY MIN	UTES
Dale Hunter	357
Adam Foote	298
Paul Gillis	154
Peter Forsberg	145
Randy Moller	140
Basil McRae	133
Claude Lemieux	121

Wilf Paiement

Michel Goulet

Peter Forsberg

Michel Goulet

Milan Hejduk

Peter Stastny

Valeri Kamensky Sandis Ozolinsh

Claude Lemieux

Anton Stastny

Adam Deadmarsh

Joe Sakic

POWER-PLAY GOALS

114

98

27

15

14

14

11

10

9

7 7

Joe Sakic		
Joe Sakic 19 Peter Forsberg 12 Chris Drury 11 Alex Tanguay 6 Milan Hejduk 5 Dale Hunter 5 Valeri Kamensky 5 Claude Lemieux 5 Nathan MacKinnon 5 Sandis Ozolinsh 4 Peter Stastny 4 OVERTIME GOALS Joe Sakic 8 Chris Drury 3 Peter Forsberg 3	Brent Ashton Peter Forsberg Michel Goulet Matt Nieto Andre Savard	
Peter Forsberg	GAME-WINNING	GOALS
Joe Sakic 8 Chris Drury 3 Peter Forsberg 3	Peter Forsberg Chris Drury Alex Tanguay Milan Hejduk Dale Hunter Valeri Kamensky Claude Lemieux Nathan MacKinnon Sandis Ozolinsh	12 11 6 5 5 5 5 5
Chris Drury 3 Peter Forsberg 3	OVERTIME GO	ALS
	Chris Drury Peter Forsberg Dale Hunter Peter Stastny Milan Hejduk	3

SHORT-HANDED GOALS

APPEARANCES						
Patrick Roy	133					
Dan Bouchard	30					
Mario Gosselin	29					
Jose Theodore	19					
David Aebischer	13					
Philipp Grubauer	12					
Semyon Varlamov	7					
Craig Anderson	6					
Stephane Fiset	6					
Ron Hextall	6					
Clint Malarchuk	6					
WINS						
Patrick Roy	81					
Mario Gosselin	16					
Dan Bouchard	12					
Jose Theodore	8					
Philipp Grubauer	7					
David Aebischer	6					
John Garrett	3					

Semyon Varlamov

Craig Anderson

Ron Hextall

MINUIE	•					
Patrick Roy Dan Bouchard Mario Gosselin Jose Theodore Philipp Grubauer David Aebischer Semyon Varlamov Ron Hextall Craig Anderson John Garrett Clint Malarchuk	8245 1808 1753 1087 732 697 432 372 366 323 283					
SHUTOUTS						
Patrick Roy David Aebischer Craig Anderson Dan Bouchard Philipp Grubauer	18 1 1 1 1					

MINUTES	8	GOALS-AGAINST	AVERAGE
Roy uchard losselin eodore Grubauer ebischer	8245 1808 1753 1087 732 697	Minimum 10 Gar David Aebischer Patrick Roy Philipp Grubauer Jose Theodore Mario Gosselin	2.07 2.18 2.30 3.09 3.29
Varlamov ktall nderson	432 372 366	Dan Bouchard SAVE PERCEN	3.32 TAGE
arrett alarchuk SHUTOUT	323 283	Minimum 10 Gan Philipp Grubauer Patrick Roy David Aebischer	.925 .922 .922
Roy ebischer nderson uchard Grubauer	18 1 1 1 1	Jose Theodore Mario Gosselin	.904 .881

3

2

SINGLE SEASON PLAYOFF LEADERS

	GAMES PLAYED						
23 23 23 23 23 23 23 23 23 23 23 23 23 2	Rob Blake Greg deVries Chris Drury Adam Foote Milan Hejduk Dan Hinote Eric Messier Ville Nieminen Shjon Podein Martin Skoula Alex Tanguay Stephane Yelle	2001 2001 2001 2001 2001 2001 2001 2001					
	GOALS						
18 13 13 11 11 10 10 9 9	Joe Sakic Joe Sakic Claude Lemieux Chris Drury Michel Goulet Peter Forsberg Valeri Kamensky Peter Forsberg Joe Sakic Michel Goulet John Ogrodnick	1996 2001 1997 2001 1985 1996 1996 2002 2002 1987 1987					
	ASSISTS						
19 18 17 16 16 16 15 14 14	Peter Stastny Peter Forsberg Joe Sakic Milan Hejduk Peter Forsberg Joe Sakic Alex Tanguay Valeri Kamensky Sandis Ozolinsh Marian Stastny	1985 2002 1997 2001 1999 1996 2001 1997 1996 1982					

	POINTS	
34 27 26 25 24 23 23 23 22 22	Joe Sakic Peter Forsberg Joe Sakic Joe Sakic Peter Forsberg Milan Hejduk Claude Lemieux Peter Stastny Valeri Kamensky Valeri Kamensky	1996 2002 2001 1997 1999 2001 1997 1985 1997 1996
99 97 73 65 62 58 56 55 53 52	Basil McRae Dale Hunter Paul Gillis Paul Gillis Adam Foote Wilf Palement Dale Hunter Claude Lemieux Gord Donnelly Dale Hunter	1987 1985 1985 1987 1997 1985 1987 1996 1987 1982
	POWER-PLAY GO	ALS
7 6 5 5 4 4 4 4 4 4	Michel Goulet Joe Sakic Valeri Kamensky Joe Sakic S. Konowalchuk Joe Sakic Milan Hejduk Claude Lemieux Michel Goulet Peter Stastny	1985 1996 1997 2001 2004 2002 2001 1997 1987 1982

SI	HORT-HANDED GO	ALS
2	Matt Nieto	2019
2	Andre Savard	1984
2	Michel Goulet	1982
_	AME-WINNING GO	
6	Joe Sakic	1996
4	Peter Forsberg	2002
4	Peter Forsberg	2002
4	Chris Drury	1999
4	Claude Lemieux	1999
3	(4) Players Tied	1997
3	(4) Players fled	
	OVERTIME GOALS	<u> </u>
2	Joe Sakic	2004
2 2 2 2	Peter Forsberg	2002
2	Milan Hejduk	1999
2	Joe Sakić	1996
2	Peter Stastny	1985
P0	INTS BY DEFENSE	MAN
P0		MAN 2001
19	Rob Blake Sandis Ozolinsh	2001
19 19	Rob Blake Sandis Ozolinsh	2001 1996
19 19 17	Rob Blake Sandis Ozolinsh Sandis Ozolinsh	2001 1996 1997
19 19 17 16	Rob Blake Sandis Ozolinsh Sandis Ozolinsh Uwe Krupp	2001 1996
19 19 17	Rob Blake Sandis Ozolinsh Sandis Ozolinsh	2001 1996 1997 1996 2002
19 19 17 16 13	Rob Blake Sandis Ozolinsh Sandis Ozolinsh Uwe Krupp Greg de Vries	2001 1996 1997 1996
19 19 17 16 13	Rob Blake Sandis Ozolinsh Sandis Ozolinsh Uwe Krupp Greg de Vries Rob Blake	2001 1996 1997 1996 2002 2002
19 19 17 16 13 12	Rob Blake Sandis Ozolinsh Sandis Ozolinsh Uwe Krupp Greg de Vries Rob Blake Sandis Ozolinsh Robert Picard	2001 1996 1997 1996 2002 2002 1999 1987
19 19 17 16 13 12 12	Rob Blake Sandis Ozolinsh Sandis Ozolinsh Uwe Krupp Greg de Vries Rob Blake Sandis Ozolinsh Robert Picard	2001 1996 1997 1996 2002 2002 1999 1987
19 19 17 16 13 12 12 12	Rob Blake Sandis Ozolinsh Sandis Ozolinsh Uwe Krupp Greg de Vries Rob Blake Sandis Ozolinsh Robert Picard POINTS BY ROOK!	2001 1996 1997 1996 2002 2002 1999 1987
19 19 17 16 13 12 12 12	Rob Blake Sandis Ozolinsh Sandis Ozolinsh Uwe Krupp Greg de Vries Rob Blake Sandis Ozolinsh Robert Picard POINTS BY ROOK! Marian Stastny Millan Hejduk	2001 1996 1997 1996 2002 2002 1999 1987
19 19 17 16 13 12 12 12 12	Rob Blake Sandis Ozolinsh Sandis Ozolinsh Uwe Krupp Greg de Vries Rob Blake Sandis Ozolinsh Robert Picard POINTS BY ROOK! Marian Stastny Milan Hejduk Nathan MacKinnon	2001 1996 1997 1996 2002 2002 1999 1987 IE 1982 1999 2014
19 19 17 16 13 12 12 12 12	Rob Blake Sandis Ozolinsh Sandis Ozolinsh Uwe Krupp Greg de Vries Rob Blake Sandis Ozolinsh Robert Picard POINTS BY ROOK! Marian Stastny Milan Hejduk Nathan MacKinnon Ville Nieminen	2001 1996 1997 1996 2002 2002 1999 1987 IE 1982 1999 2014 2001
19 19 17 16 13 12 12 12 12 10 10 10	Rob Blake Sandis Ozolinsh Sandis Ozolinsh Uwe Krupp Greg de Vries Rob Blake Sandis Ozolinsh Robert Picard POINTS BY ROOK! Marian Stastny Milan Hejduk Nathan MacKinnon Ville Nieminen Peter Stastny	2001 1996 1997 1996 2002 2002 1999 1987 IE 1982 1999 2014 2001 1981
19 19 17 16 13 12 12 12 12 10 10 10 8	Rob Blake Sandis Ozolinsh Uwe Krupp Greg de Vries Rob Blake Sandis Ozolinsh Robert Picard POINTS BY ROOK! Marian Stastny Milan Hejduk Nathan MacKinnon Ville Nieminen Peter Stastny Chris Drury	2001 1996 1997 1996 2002 2002 1999 1987 IE 1982 1999 2014 2001 1981
19 19 17 16 13 12 12 12 12 10 10 10 8 7	Rob Blake Sandis Ozolinsh Sandis Ozolinsh Uwe Krupp Greg de Vries Rob Blake Sandis Ozolinsh Robert Picard POINTS BY ROOK! Marian Stastny Milan Hejduk Nathan MacKinnon Ville Nieminen Peter Stastny Chris Drury Mark Kumpel	2001 1996 1997 1996 2002 2002 1999 1987 IE 1982 1999 2014 2001 1981 1999 1985
19 19 17 16 13 12 12 12 12 10 10 10 8	Rob Blake Sandis Ozolinsh Uwe Krupp Greg de Vries Rob Blake Sandis Ozolinsh Robert Picard POINTS BY ROOK! Marian Stastny Milan Hejduk Nathan MacKinnon Ville Nieminen Peter Stastny Chris Drury	2001 1996 1997 1996 2002 2002 1999 1987 IE 1982 1999 2014 2001 1981

APPEARANCES							
23	Patrick Roy	2001					
22	Patrick Roy	1996					
21	Patrick Roy	2002					
19	Patrick Roy	1999					
17	Patrick Roy	2000					
17	Patrick Roy	1997					
17	Mario Gosselin	1985					
12	Philipp Grubauer	2019					
11	David Aebischer	2004					
11	Mario Gosselin	1987					
11	Dan Bouchard	1982					
	WINS						
16	Patrick Roy	2001					
16	Patrick Roy	1996					
11	Patrick Roy	2002					
11	Patrick Roy	2000					
11	Patrick Roy	1999					
10	Patrick Roy	1997					
9	Mario Gosselin	1985					
7	Mario Gosselin Philipp Grubauer	1985 2019					
7	Philipp Grubauer Mario Gosselin	2019 1987					
7	Philipp Grubauer	2019					

1454 1451 1241 1173 1059 1039 1034 732 677 662	Patrick Roy Patrick Roy Patrick Roy Patrick Roy Mario Gosselin Patrick Roy Patrick Roy Philipp Grubauer Dan Bouchard David Aebischer	1996 2001 2002 1999 1985 2000 1997 2019 1982 2004
	SHUTOUTS	
4 3 3 3 1 1 1 1	Patrick Roy Patrick Roy Patrick Roy Patrick Roy Patrick Roy Patrick Roy Philipp Grubauer Craig Anderson David Aebischer Patrick Roy Patrick Roy Dan Bouchard	2001 2002 2000 1997 1996 2019 2010 2004 2003 1999 1981

GOALS-AGAINST AVERAGE							
1	Minimum 2 series or 10 Games						
1.70	Patrick Roy	2001					
1.79	Patrick Roy	2000					
2.08	David Aebischer	2004					
2.10	Patrick Roy	1996					
2.21	Patrick Roy	1997					
2.30	Philipp Grubauer	2019					
2.51	Patrick Roy	2002					
2.66	Patrick Roy	1999					
3.04	Jose Theodore	2006					
3.06	Mario Gosselin	1985					
	SAVE PERCENTAGE						

	SAVE PERCENTAGE							
	Minimum 2 series or 10 Games							
.934	Patrick Roy	2001						
.932	Patrick Roy	1997						
.928	Patrick Roy	2000						
.925	Philipp Grubauer	2019						
.922	David Aebischer	2004						
.921	Patrick Roy	1996						
.920	Patrick Roy	1999						
.909	Patrick Roy	2002						
.906	Jose Theodore	2008						

ALL-TIME PLAYOFF SCORING LEADERS

	PLAYER	GP	G	А	PTS	PIM	PP	SH	GW	ОТ
1	Joe Sakic	172	84	104	188	78	27	4	19	8
2	Peter Forsberg	140	58	101	159	145	15	2	12	3
3	Peter Stastny	64	24	57	81	96	11	1	4	3
4	Milan Hejduk	112	34	42	76	28	14	Ó	5	2
5	Sandis Ozolinsh	82	18	47	65	96	10	0	4	1
6	Michel Goulet	66	34	30	64	98	14	2	3	0
7	Valeri Kamensky	64	25	35	60	72	10	0	5	0
8	Adam Deadmarsh	88	22	34	56	94	7	0	2	0
9	Claude Lemieux	62	24	31	55	121	9	0	5	1
10	Anton Stastny	66	20	32	52	31	7	0	1	Ó
11	Chris Drury	80	26	24	50	22	4	0	11	3
	Alex Tanguay	83	18	32	50	28	6	0	6	1
13	Dale Hunter	86	17	29	46	357	2	2	5	3
14	Rob Blake	68	16	27	43	54	6	0	1	0
15	Adam Foote	170	7	35	42	298	2	0	i	0
16	Mike Ricci	51	9	24	33	51	3	0	2	0
17	Scott Young	51	14	18	32	26	2	1	2	1
18	Nathan MacKinnon	25	11	18	29	10	2	0	5	2
19	Alain Cote	67	9	15	24	44	0	0	ī	0
20	Wilf Paiement	45	13	10	23	114	1	0	1	1
21	Marian Stastny	29	5	17	22	7	1	0	1	0
	Stephane Yelle	117	5	17	22	56	1	1	1	1
23	Steven Reinprecht	50	10	10	20	10	0	0	2	0
24	Raymond Bourque	34	5	14	19	20	3	0	1	0
	Uwe Krupp	34	4	15	19	37	1	0	2	1
	Gabriel Landeskog	25	10	9	19	26	2	0	2	1
27	Mikko Rantanen	18	6	12	18	4	2	0	2	1
	Paul Stastny	22	8	10	18	14	2	1	2	1
	Greg de Vries	75	6	12	18	48	0	0	1	0
30	Andrew Brunette	19	8	9	17	10	4	0	1	1
	Theoren Fleury	18	5	12	17	20	2	0	0	0
	Mario Marois	45	2	15	17	68	0	0	0	0
	Jean-Francois Sauve	29	7	10	17	10	4	0	1	0
34	Paul Gillis	35	3	13	16	154	0	0	0	0
35	Dan Hinote	69	6	9	15	63	0	1	0	0
36	Tyson Barrie	21	1	13	14	6	0	0	0	0
	Alexei Gusarov	55	0	14	14	34	0	0	0	0
	Mike Keane	63	7	.7	14	50	0	0	2	1
	Robert Picard	16	2	12	14	12	1	0	0	0
44	Martin Skoula	68	1	13	14	18	0	0	0	0
41	Brent Ashton	21	8	5	13	22	1	2	1	0
43	John Ogrodnick	13 23	9 7	4 5	13 12	6 20	3 1	0	2	0
43	Real Cloutier	94	6	6	12	20 41		0	1	
	Jon Klemm Shjon Podein	59	8	4	12	34	1	0	2	0
46	John-Michael Liles	36	4	7	11	16	3	0	0	0
40	Brad Maxwell	18	2	9	11	35	1	0	0	0
	Aaron Miller	60	3	8	11	34	Ó	0	0	0
	Randy Moller	48	5	6	11	138	2	0	1	0
	Risto Siltanen	16	1	10	11	10	1	0	0	0
51	Rene Corbet	29	5	5	10	31	i	0	1	0
0.	Ville Nieminen	23	4	6	10	20	3	0	i	0
	Matt Nieto	18	4	6	10	4	Õ	2	Ó	ŏ
54	J.T. Compher	18	4	5	9	2	Ō	0	Ō	ō
	Alain Lemieux	15	4	5	9	0	4	0	0	0
	Normand Rochefort	59	5	4	9	56	0	0	2	0
	Colin Wilson	18	4	5	9	2	3	0	0	0
	Wojtek Wolski	15	3	6	9	4	1	0	1	0
59	Mark Kumpel	20	4	4	8	4	0	0	1	1
	Sylvain Lefebvre	71	0	8	8	55	0	0	0	0
	Eric Messier	72	3	5	8	22	0	0	0	0
	Dave Reid	35	1	7	8	6	0	0	0	0
63	Ryan O'Reilly	13	3	4	7	2	0	0	1	1
	Dave Pichette	19	2	5	7	36	1	0	1	0
	Jacques Richard	19	3	4	7	25	1	0	0	0
	Patrick Roy (G)	133	0	7	7	20	0	0	0	0
	Marek Svatos	14	2	5	7	4	0	0	1	1
	Marc Tardif	22	2	5	7	20	0	0	0	0
69	Bob Bassen	5	2	4	6	0	0	0	0	0
	Jeff Brown	14	3	3	6	2	2	0	0	0
	Matt Duchene	8 34	0	6	6	2 4	0	0	0	0
	Riku Hahl		2	4	6	4 17	0	0	0	0
	Keith Jones	13			6		1	0	0	0
	Jason Lafreniere Lane Lambert	12 13	1 2	5 4	6 6	2 30	1 0	0	0	0
	Claude Lapointe	13	2	4	6	16	0	0	0	0
	Curtis Leschyshyn	26	2	4	6	18	1	0	0	0
	Cale Makar	10	1	5	6	0	Ó	0	1	0
			•	•	•	·	-	-	•	•

ALL-TIME PLAYOFF SCORING LEADERS

	PLAYER	GP	G	Α	PTS	PIM	PP	SH	GW	OT
	Owen Nolan	11	3	3	6	8	0	0	0	0
	Pat Price	33	1	5	6	79	0	0	0	0
81	Dave Andreychuk	17	3	2	5	18	2	0	0	0
	Tyler Arnason	10	2	3	5	2	1	0	0	0
	lan Cole	12	0	5	5	16	0	0	0	0
	Jim Dowd Steve Duchesne	9 6	2	3 5	5 5	20 6	0	1 0	0	0
	Erik Johnson	19	3	2	5 5	6	0	0	0	0
	Tyson Jost	18	3	2	5	0	0	0	0	Ö
	Alexander Kerfoot	18	2	3	5	8	0	0	0	0
	Eric Lacroix	24	1	4	5	25	0	Ō	0	Ō
	Jamie McGinn	7	2	3	5	2	0	0	0	0
	Basil McRae	22	4	1	5	133	0	0	1	0
	Ruslan Salei	11	1	4	5	4	1	0	0	0
	Chris Simon	23	2	3	5	56	0	0	1	0
95	Ryan Smyth	8 16	2	3	5	2	1	0	1 0	0
90	Bruce Bell Bob Boughner	11	0	4	4 4	21 6	0	0	0	0
	Matt Calvert	8	0	4	4	18	0	0	0	0
	Brett Clark	10	2	2	4	2	0	1	0	0
	Chris Dingman	16	0	4	4	14	0	0	0	0
	Steven Finn	23	0	4	4	39	0	0	0	0
	Pat Hickey	15	1	3	4	21	1	0	0	0
	Nick Holden	.7	3	1	4	8	2	0	0	0
	Mike Hough	15	0	4	4	28	0	0	0	0
	Steve Konowalchuk Carl Soderberg	13 18	4	0	4	16 10	4	0	1	0
	Mats Sundin	6	3	1	4	6	1	0	0	0
	Blake Wesley	19	2	2	4	30	0	0	1	0
	Brandon Yip	6	2	2	4	6	0	0	Ö	0
109	Gabriel Bourque	18	3	0	3	2	0	0	0	0
	Wendel Clark	6	1	2	3	6	0	0	0	0
	Andre Dupont	21	0	3	3	26	0	0	0	0
	Robbie Ftorek	.5	1	2	3	17	1	0	0	0
	Dale Hoganson	11	0	3	3	12	0	0	0	0
	Darius Kasparaitis	21 19	0 1	3 2	3	18 46	0	0	0	0
	lan Laperriere Jordan Leopold	7	0	3	3	0	0	0	0	0
	Cody McLeod	23	2	1	3	53	0	1	0	0
	Derek Morris	7	0	3	3	6	0	0	0	0
	PA Parenteau	7	1	2	3	2	0	0	0	0
	Andre Savard	9	3	0	3	2	0	2	1	0
	Teemu Selanne	10	0	3	3	2	0	0	0	0
	Karlis Skrastins	20	0	3	3	12	0	0	0	0
	Chris Stewart Ryan Wilson	6 8	3	0	3	4 2	0	0	1 0	0
	Craig Wolanin	o 17	2	3 1	3	16	0	0	0	0
	Nikita Zadorov	18	1	2	3	56	Ŏ	o	Ö	o
127	Pierre Aubry	17	i	ī	2	30	0	0	1	0
	Matthew Barnaby	11	0	2	2	27	0	0	0	0
	Bates Battaglia	7	0	2	2	4	0	0	0	0
	Bo Berglund	7	2	0	2	4	0	0	1	1
	Blake Comeau	6	2	0	2	2	0	0	0	0
	Kyle Cumiskey	6 5	1	1 2	2	2 4	0	0	0	0
	Jeff Finger T.J. Galiardi	6	0	2	2	6	0	0	0	0
	Samuel Girard	12	0	2	2	0	o	o	0	o
	Mario Gosselin (G)	29	0	2	2	4	0	Ö	0	Ö
	Dave Hannan	13	0	2	2	2	0	0	0	0
	Andrei Kovalenko	10	1	1	2	4	0	0	0	0
	Antti Laaksonen	9	0	2	2	2	0	0	0	0
	Pierre Lacroix	8	0	2	2	10	0	0	0	0
	Brad Larsen	21	1	1	2	13	0	0	0	0
	Andrei Nikolishin Martin Rucinsky	11 6	0 1	2	2	4 4	0 1	0	0	0
	Warren Rychel	30	1	1	2	61	0	0	0	0
	Louis Sleigher	11	i	i	2	46	0	0	0	0
	Pierre Turgeon	5	0	2	2	6	0	0	0	0
	Brian Willsie	10	1	1	2	4	0	0	1	0

249

ALL-TIME PLAYOFF SCORING LEADERS

	PLAYER	GP	G	Α	PTS	PIM	PP	SH	GW	OT
148	Craig Anderson (G)	6	0	1	1	0	0	0	0	0
	Peter Andersson	2	0	1	1	0	0	0	0	0
	Sven Andrighetto	11	1	0	1	8	0	0	1	0
	Serge Aubin	22	0	1	1	10	0	0	0	0
	Mark Barberio	6	0	1	1	6	0	0	0	0
	Andre Benoit Daniel Bouchard (G)	7 30	0	1	1	6 38	0	0	0	0
	Derick Brassard	9	0	1	1	30 8	0	0	0	0
	Patrice Brisebois	9	0	i	i	4	0	0	0	0
	Mike Eagles	7	1	Ó	i	12	0	0	Ö	0
	Tom Fitzgerald	7	0	1	1	20	Ō	0	0	0
	Philipp Grubauer (G)	12	0	1	1	0	0	0	0	0
	Nate Guenin	7	0	1	1	4	0	0	0	0
	Ben Guite	10	1	0	1	14	0	1	0	0
	Scott Hannan	15	0	1	1	8	0	0	0	0
	Darby Hendrickson T.J. Hensick	6 2	1 0	0	1	2	0	0	0	0
	Joey Hishon	3	0	1	1	2	0	0	0	0
	David Jones	10	0	i	i	6	0	0	0	0
	Paul Kariya	1	0	1	1	0	0	0	0	0
	Janne Laukkanen	6	1	0	1	2	0	0	0	0
	Cody McCormick	4	0	1	1	7	0	0	0	0
	Brett McLean	8	0	1	1	4	0	0	0	0
	Patrik Nemeth	13	0	1	1	8	0	0	0	0
	Jeff Odgers	25	1	0	1	39	0	0	1	0
	Brad Richardson Kurt Sauer	9 22	1	0	1	6 12	0	0	0	0
	Gaston Therrien	8	0	1	1	4	0	0	0	0
	Ossi Vaananen	12	0	1	1	18	0	0	0	0
	Wally Weir	23	0	1	1	96	0	0	0	0
178	David Aebischer (G)	13	Ō	0	0	0	Ō	Ō	0	Ō
	Jonathan Bernier (G)	4	0	0	0	0	0	0	0	0
	Serge Bernier	1	0	0	0	0	0	0	0	0
	Craig Billington (G)	3	0	0	0	0	0	0	0	0
	Patrick Bordeleau	7	0	0	0	10	0	0	0	0
	Paul Carey Peter Budaj (G)	3 4	0	0	0	0	0	0	0	0
	Gino Cavallini	4	0	0	0	0	0	0	0	0
	Kim Clackson	5	0	0	0	33	0	0	0	0
	Marc-Andre Cliche	7	Ō	Ō	Ō	2	Ō	Ō	0	0
	Richard David	1	0	0	0	0	0	0	0	0
	Gilbert Delorme	2	0	0	0	5	0	0	0	0
	Gord Donnelly	14	0	0	0	53	0	0	0	0
	Shean Donovan	5 9	0	0	0	2	0	0	0	0
	Andre Dore Chris Durno	1	0	0	0	0	0	0	0	0
	Anders Eldebrink	1	0	0	0	0	0	0	0	0
	Stephane Fiset (G)	6	0	0	0	0	0	0	0	0
	Bob Fitchner	3	Ō	0	0	10	Ō	Ō	Ō	Ō
	John Garrett (G)	5	0	0	0	0	0	0	0	0
	Jean-Marc Gaulin	1	0	0	0	0	0	0	0	0
	Chris Gratton	11	0	0	0	27	0	0	0	0
	Jean Hamel	9	0	0	0	18 0	0	0	0	0
	Andrew Hammond (G) Jan Hejda	3 7	0	0	0	6	0	0	0	0
	Matt Hendricks	6	0	0	0	0	0	0	0	0
	Ron Hextall (G)	5	Ő	Ö	Ö	Ő	0	Ö	Ö	Ö
	Jaroslav Hlinka	1	0	0	0	0	0	0	0	0
	Bill Huard	1	0	0	0	0	0	0	0	0
	Kerry Huffman	3	0	0	0	0	0	0	0	0
	Terry Johnson	2	0	0	0	0	0	0	0	0
	Dave Karpa	3	0	0	0	0	0	0	0	0
	Jari Kurri	4 3	0	0	0	0	0	0	0	0
	Rick Lapointe Paul MacDermid	3	0	0	0	2	0	0	0	0
	Clint Malarchuk (G)	7	0	0	0	15	0	0	0	0
	Brad Malone	6	0	0	0	2	0	0	0	0
	Greg Malone	2	0	0	0	0	0	0	0	0
	Jimmy Mann	18	Ō	0	0	82	Ō	0	0	0
	Bryan Marchment	7	0	0	0	4	0	0	0	0
	Brad May	3	0	0	0	0	0	0	0	0
	Chris McAllister	1	0	0	0	0	0	0	0	0
	Tony McKegney	7	0	0	0	0	0	0	0	0
	Bryan Muir Troy Murray	24 8	0	0	0	2 19	0	0	0	0
	Lee Norwood	3	0	0	0	2	0	0	0	0
	John Paddock	2	0	0	0	0	0	0	0	0
	, 4440001	-				0	-			

ALL-TIME PLAYOFF SCORING LEADERS

	PLAYER	GP	G	Α	PTS	PIM	PP	SH	GW	OT
	Scott Parker	5	0	0	0	4	0	0	0	0
	Steve Patrick	3	0	0	0	6	0	0	0	0
	Scott Pearson	3	0	0	0	0	0	0	0	0
	Michel Plasse (G)	1	0	0	0	0	0	0	0	0
	Kevin Porter	4	0	0	0	0	0	0	0	0
	Kyle Quincey	6	0	0	0	8	0	0	0	0
	Yves Sarault	5	0	0	0	2	0	0	0	0
	Brent Severyn	8	0	0	0	12	0	0	0	0
	Jeff Shantz	6	0	0	0	4	0	0	0	0
	Duncan Siemens	5	0	0	0	0	0	0	0	0
	David Warsofsky	4	0	0	0	2	0	0	0	0
	Wyatt Smith	1	0	0	0	0	0	0	0	0
	Garth Snow (G)	1	0	0	0	0	0	0	0	0
	Trevor Stienburg	1	0	0	0	0	0	0	0	0
	Ryan Stoa	1	0	0	0	2	0	0	0	0
	Maxime Talbot	7	0	0	0	4	0	0	0	0
	Jose Theodore (G)	19	0	0	0	0	0	0	0	0
	Jocelyn Thibault (G)	3	0	0	0	0	0	0	0	0
	Pascal Trepanier	2	0	0	0	0	0	0	0	0
	Darcy Tucker	6	0	0	0	2	0	0	0	0
	Radim Vrbata	9	0	0	0	0	0	0	0	0
	Semyon Varlamov	7	0	0	0	0	0	0	0	0
247	John Wensink	3	0	0	0	0	0	0	0	0

HAT TRICKS, FRANCHISE PLAYOFF HISTORY (9)						
Player	Date	Opponent				
Peter Stastny	April 5, 1983	at Boston				
Michel Goulet	April 23, 1985	vs. MONTREAL				
Peter Stastny	April 11, 1987	vs. HARTFORD				
Michel Goulet	April 12, 1987	vs. HARTFORD				
John Ogrodnick	April 14, 1987	at Hartford				
Joe Sakic	May 6, 1995	vs. NY RANGERS				
Joe Sakic	April 25, 1996	vs. VANCOUVER				
Peter Forsberg	June 6, 1996	vs. FLORIDA				
Valeri Kamensky	April 24, 1997	vs. CHICAGO				

LONGEST PLAYOFF OVERTIME GAMES, FRANCHISE HISTORY							
Time	OT	Date	Opponent	Round	Goal Scorer	Result	
44:33	3 OT	May 8, 1996	at Chicago	Game 4 - WCF	Joe Sakic	W, 3-2	
44:31	3 OT	June 10, 1996	at Florida	Game 4 - F	Uwe Krupp	W, 1-0	
31:03	2 OT	April 20, 1997	at Chicago	Game 3 - CQF	Sergei Krivokrasov	L, 3-4	
30:27	2 OT	May 16, 2001	at St. Louis	Game 3 - WCF	Scott Young	L, 3-4	
25:21	2 OT	April 14, 2004	at Dallas	Game 4 - CQF	Marek Svatos	W, 3-2	
25:18	2 OT	May 13, 1996	at Chicago	Game 6 - CSF	Sandis Ozolinsh	W, 4-3	

SHORTES	T PLAYOFF	OVERTIME GAN	MES, FRANCH	ISE HISTORY	!	
Time	Date	Opponent	Round	Goal Scorer	Result	
0:22	April 13, 1982	at Montreal	Game 5 - DSF	Dale Hunter	W, 3-2	
0:24	May 21, 2001	vs. ST. LOUIS	Game 5 - WCF	Joe Sakic	W, 2-1	
0:37	April 12, 1981	vs. PHILADELPHIA	Game 4 - PR	Dale Hunter	W, 4-3	
0:51	April 18, 2010	vs. SAN JOSE	Game 3 - CQF	Ryan O'Reilly	W, 1-0	
0:51	April 25, 1996	vs. VANCOUVER	Game 5 - CQF	Joe Sakic	W, 5-4	

ALL-TIME PLAYOFF GOALTENDERS

PLAYER	GP	w	L	Sh0	SA	Sv	Sv%	GA	GAA	Min	PIM	EN
Patrick Roy	133	81	52	18	3851	3552	.922	299	2.18	8245	20	8
Mario Gosselin	29	16	13	0	821	723	.881	96	3.29	1753	4	2
Dan Bouchard	30	12	18	1	-	-	-	100	3.32	1808	24	2
Jose Theodore	19	8	11	0	582	526	.904	56	3.09	1087	0	2
Philipp Grubauer	12	7	5	1	373	345	.925	28	2.30	732	0	3
David Aebischer	13	6	5	1	309	285	.922	24	2.07	697	4	1
Semyon Varlamov	7	3	4	0	231	211	.913	20	2.77	432	0	2
John Garrett	5	3	2	0	-	-	-	21	3.90	323	0	0
Craig Anderson	6	2	4	1	239	223	.933	16	2.62	366	0	2
Ron Hextall	6	2	4	0	211	193	.915	18	2.90	372	0	0
Stephane Fiset	6	1	2	0	127	110	.866	17	4.43	233	0	0
Jonathan Bernier	4	1	3	0	120	106	.883	14	3.87	217	0	2
Andrew Hammond	3	1	1	0	90	84	.933	6	2.62	137	0	0
Jocelyn Thibault	3	1	2	0	76	68	.895	8	3.24	148	0	0
Clint Malarchuk	6	0	4	0	137	118	.861	19	4.03	283	0	0
Peter Budaj	4	0	0	0	69	62	.899	7	3.61	117	0	0
Craig Billington	3	0	0	0	19	17	.895	2	4.06	30	0	0
Michel Plasse	1	0	0	0	-	-	-	1	4.00	15	0	1
Tommy Salo	1	0	0	0	7	7	1.000	0	0.00	26	2	0
Garth Snow	1	0	0	0	3	2	.667	1	6.78	9	0	0

MOST SAVES, FRA	NCHISE PLA	YOFF HISTOR	Y	
Sv	Goaltender	Date	Opponent	Result
63	Patrick Roy	June 10, 1996	at Florida	W, 1-0 30T
56	Patrick Roy	May 16, 2001	at St. Louis	L, 3-4 20T
53	Patrick Roy	April 20, 1997	at Chicago	L, 3-4 20T
51	Craig Anderson	April 18, 2010	vs. SAN JOSE	W, 1-0 OT
50	Jose Theodore	April 30, 2006	at Dallas	W, 3-2 OT

MOST SAVES IN A 6	60-MINUTE GA	ME (NON-OT), FRANCHISE	PLAYOFF HISTOR
Sv	Goaltender	Date	Opponent	Result
44	Andrew Hammond	April 20, 2018	at Nashville	W, 2-1
44	Patrick Roy	May 11, 1999	at Detroit	W, 5-3
42	Patrick Roy	May 4, 1997	vs. EDMONTON	W, 4-1
42	Patrick Roy	April 24, 1999	at San Jose	W, 3-1
41	Patrick Roy	May 24, 1999	at Dallas	L, 2-4

VEAR-RY-VEAR PLAVOFF RECILITS

YEAK-BY-YEAK PLAYUI	+ KF20F12	
1981	WALES CONFERENCE FINALS	WESTERN CONFERENCE FINALS
PRELIMINARY ROUND 4/8 @PHILADELPHIA 4-6 L 4/9 @PHILADELPHIA 5-8 L 4/11 PHILADELPHIA 2-0 W 4/12 PHILADELPHIA 4-3* W 4/14 @PHILADELPHIA 2-5 L	5/5 PHILADELPHIA 2-1* W 5/7 PHILADELPHIA 2-4 L 5/9 @PHILADELPHIA 2-4 L 5/12 @PHILADELPHIA 5-3 W 5/14 PHILADELPHIA 1-2 L 5/16 @PHILADELPHIA 0-3 L PHILADELPHIA WON BEST-OF-SEVEN 4-2	5/19 @DETROIT 3-2* W 5/21 @DETROIT 3-0 W 5/23 DETROIT 4-6 L 5/25 DETROIT 4-2 W 5/27 @DETROIT 2-5 L 5/29 DETROIT 4-1 W COLORADO WON BEST-OF-SEVEN SERIES 4-2
PHILADELPHIA WON BEST-OF-FIVE SERIES 3-2	1986	STANLEY CUP CHAMPIONSHIP
1982	DIVISION SEMIFINALS	6/4 FLORIDA 3-1 W 6/6 FLORIDA 8-1 W
DIVISION SEMIFINALS 4/7 @MONTREAL 1-5 L 4/8 @MONTREAL 3-2 W	4/9 HARTFORD 2-3* L 4/10 HARTFORD 1-4 L 4/12 @HARTFORD 4-9 L HARTFORD WON BEST-0F-FIVE SERIES 3-0	6/8 @ FLORIDA 3-2 W 6/10 @ FLORIDA 1-0* W COLORADO WON BEST-OF-SEVEN SERIES 4-0
4/10 MONTREAL 2-1 W 4/11 MONTREAL 2-6 L		1997
4/13 @ MONTREAL 3-2* W QUEBEC WON BEST-OF-FIVE SERIES 3-2	1987	CONFERENCE QUARTERFINALS
DIVISION FINALS	DIVISION SEMIFINALS	4/16 CHICAGO 6-0 W 4/18 CHICAGO 3-1 W 4/20 @ CHICAGO 3-4* L 4/22 @ CHICAGO 3-6 L 4/24 CHICAGO 7-0 W 4/26 @ CHICAGO 6-3 W COLORADO WON BEST-OF-SEVEN SERIES 4-2 CONFERENCE SEMIFINALS
4/25 @BOSTON 2-1 W	DIVISION FINALS	5/2 EDMONTON 5-1 W
OUEBEC WON BEST-OF-SEVEN SERIES 4-3 WALES CONFERENCE FINALS 4/27 @NY ISLANDERS 1-4 L 4/29 @NY ISLANDERS 2-5 L 5/1 NY ISLANDERS 4-5 L 5/4 NY ISLANDERS 2-4 L NEW YORK WON BEST-OF-SEVEN SERIES 4-0	4/20 @MONTREAL 7-5 W 4/22 @MONTREAL 2-1 W 4/24 MONTREAL 2-7 L 4/26 MONTREAL 2-3* L 4/28 @MONTREAL 2-3 L 4/30 MONTREAL 3-2 W 5/2 @MONTREAL 3-5 L	5/4 EDMONTON 4-1 W 5/7 @EDMONTON 3-4 L 5/9 @EDMONTON 3-2* W 5/11 EDMONTON 4-3 W COLORADO WON BEST-OF-SEVEN SERIES 4-1 WESTERN CONFERENCE FINALS
1983	MONTREAL WON BEST-OF-SEVEN SERIES 4-3	5/15 DETROIT 2-1 W 5/17 DETROIT 2-4 L
	1993	5/19 @ DETROIT 1-2 L 5/22 @ DETROIT 0-6 L
DIVISION SEMIFINALS 4/5 @BOSTON 3-4* L 4/7 @BOSTON 2-4 L 4/9 BOSTON 2-1 W	DIVISION SEMIFINALS 4/18 MONTREAL 3-2* W 4/20 MONTREAL 4-1 W	5/24 DETROIT 6-0 W 5/26 @ DETROIT 1-3 L DETROIT WON BEST-OF-SEVEN SERIES 4-2
4/10 BOSTON 1-2 L BOSTON WON BEST-OF-FIVE SERIES 3-1	4/22 @ MONTREAL 1-2* L 4/24 @ MONTREAL 2-3 L	1998
1984	4/26 MONTREAL 4-5* L 4/28 @ MONTREAL 2-6 L	CONFERENCE QUARTERFINALS
DIVISION SEMIFINALS	MONTREAL WON BEST-OF-SEVEN SERIES 4-2	4/22 EDMONTON 2-3 L 4/24 EDMONTON 5-2 W
4/4 @BUFFALO 3-2 W 4/5 @BUFFALO 6-2 W 4/7 BUFFALO 4-1 W QUEBEC WON BEST-OF-FIVE SERIES 3-0	1995 CONFERENCE QUARTERFINALS 5/6 NY RANGERS 5-4 W	4/26 @EDMONTON 5-4* W 4/28 @EDMONTON 3-1 W 4/30 EDMONTON 1-3 L 5/2 @EDMONTON 0-2 L 5/4 EDMONTON 0-4 L
DIVISION FINALS	5/8 NY RANGERS 3-8 L 5/10 @NY RANGERS 3-4 L	EDMONTON WON BEST-OF-SEVEN SERIES 4-3
4/12 MONTREAL 4-2 W 4/13 MONTREAL 1-4 L 4/15 @MONTREAL 1-2 L 4/16 @MONTREAL 4-3* W	5/10 @NY RANGERS 2-3* L 5/14 NY RANGERS 4-2 W 5/16 @NY RANGERS 2-4 L 5/16 MY RANGERS 2-4 L 5/16 MY RANGERS 2-4 L 5/16 MY RANGERS 2-4 L	1999 CONFERENCE QUARTERFINALS

4/12	MONTREAL	4-2	W	
4/13	MONTREAL	1-4	L	
4/15	@MONTREAL	1-2	L	
4/16	@MONTREAL	4-3*	W	
4/18	MONTREAL	0-4	L	
4/20	@MONTREAL	3-5	L	
MONT	REAL WON BEST-	OF-SEVEN S	SERIES 4	-2

1985

DIVISION SEMIFINALS

DIVIO	TOTA SEIVIN HARE	,		
4/10	BUFFALO	5-2	W	
4/11	BUFFALO	3-2	W	
4/13	@BUFFALO	4-6	L	
4/14	@BUFFALO	4-7	L	
4/16	BUFFALO	6-5	W	
QUEB	EC WON BEST-OF	-FIVE SER	IES 3-2	
DIVIS	ION FINALS			
4/18	@ MONTREAL	2-1*	W	
4/21	@ MONTREAL	6-4	L	

DIVIS	IUN FINALS			
4/18	@MONTREAL	2-1*	W	
4/21	@MONTREAL	6-4	L	
4/23	MONTREAL	7-6*	W	
4/25	MONTREAL	1-3	L	
4/27	@MONTREAL	5-1	W	
4/30	MONTREAL	2-5	L	
5/2	@MONTREAL	3-2*	W	
QUEBE	EC WON BEST-OF	-SEVEN SE	RIES 4	-3

NEW YORK WON BEST-OF-SEVEN SERIES 4-2 1996

CONF	ERENCE QUARTE	RFINALS		_
4/16	VANCOUVER	5-2	W	
4/18	VANCOUVER	4-5	L	
4/20	@ VANCOUVER	4-0	W	
4/22	@ VANCOUVER	3-4	L	
4/25	VANCOUVER	5-4*	W	
4/27	@ VANCOUVER	3-2	W	
COLO	RADO WON BEST-0	F-SEVEN	SERIES 4-	2

CONFERENCE SEMIFINALS CHICAGO 2-3* L 5/2 5/4 CHICAGO 5-1 W 5/6 @ CHICAGO 3-4* 5/8 @ CHICAGO 3-2* W CHICAGO 4-1 5/11 W 5/13 @ CHICAGO 4-3* W COLORADO WON BEST-OF-SEVEN SERIES 4-2

5/24	DETROIT	6-0	W	
5/26	@DETROIT OIT WON BEST-OF	1-3	L	0
DETR	OII WON BEST-OF	-SEVEIN S	ERIES 4	-2
	199	8		
CONF	ERENCE QUARTE	RFINALS		
4/22	EDMONTON	2-3	L	
4/24	EDMONTON @EDMONTON	5-2	W	
4/26	@EDMONTON	5-4*	W	
	@EDMONTON			
4/30				
5/2	@EDMONTON	0-2		
	EDMONTON		L	_
EDMC	INTON WON BEST-0	IF-SEVEN S	ERIES 4	-3
	199	9		
CONF	ERENCE QUARTE	RFINALS		
4/24	@SAN JOSE	3-1	W	
4/26	@SAN JOSE	2-1*	W	
4/28	SAN JOSE	2-4		
4/30	SAN JOSE	3-7	L	
5/1	SAN JOSE	6-2	W	
	@SAN JUSE	3-2*		
COLO	RADO WON BEST-0	OF-SEVEN	SERIES	4-2
CONF	ERENCE SEMIFIN	NALS		
5/7			L	
5/9	DETROIT	0-4	L	
5/11	@ DETROIT @ DETROIT DETROIT	5-3	W	
5/13	@DETROIT	6-2	W	
5/16	DETROIT	3-0	W	
5/18	@ DETROIT	5-2	W	

COLORADO WON BEST-OF-SEVEN SERIES 4-2

DALLAS WON BEST-OF-SEVEN SERIES 4-3

2-1

2-4

0-3 3-2* 7-5

1-4 L

W

L

W

W

WESTERN CONFERENCE FINALS

5/22 @ DALLAS

5/24 @ DALLAS

5/26 DALLAS

5/30 @ DALLAS

6/3 @DALLAS

DALLAS

DALLAS

5/28

6/1

YEAR-BY-YEAR PLAYOFF RESULTS

2000	2002	2008
CONFERENCE QUARTERFINALS	CONFERENCE QUARTERFINALS	CONFERENCE QUARTERFINALS
4/13 PHOENIX 6-3 W 4/15 PHOENIX 3-1 W 4/17 @PHOENIX 4-2 W 4/19 @PHOENIX 2-3 L 4/21 PHOENIX 2-1 W COLORADO WON BEST-OF-SEVEN SERIES 4-1 CONFERENCE SEMIFINALS	4/18 LOS ANGELES 4-3 W 4/20 LOS ANGELES 5-3 W 4/22 @LOS ANGELES 1-3 L 4/23 @LOS ANGELES 1-0 W 4/25 LOS ANGELES 0-1* L 4/27 @LOS ANGELES 1-3 L 4/29 LOS ANGELES 4-0 W	4/9 @MINNESOTA 3-2* W 4/11 @MINNESOTA 2-3* L 4/14 MINNESOTA 2-3* L 4/15 MINNESOTA 5-1 W 4/17 @MINNESOTA 3-2 W 4/19 MINNESOTA 2-1 W COLORADO WON BEST-OF-SEVEN SERIES 4-2
4/27 DETROIT 2-0 W	COLORADO WON BEST-OF-SEVEN SERIES 4-3	CONFERENCE SEMIFINALS
4/29 DETROIT 3-1 W 5/1 @DETROIT 1-3 L 5/3 @DETROIT 3-2* W 5/5 DETROIT 4-2 W COLORADO WON BEST-OF-SEVEN SERIES 4-1	CONFERENCE SEMIFINALS 5/1 SAN JOSE 3-6 L 5/4 SAN JOSE 8-2 W 5/6 @SAN JOSE 4-6 L 5/8 @SAN JOSE 4-1 W 5/11 SAN JOSE 3-5 L	4/24 @DETROIT 3-4 L 4/26 @DETROIT 1-5 L 4/29 DETROIT 3-4 L 5/1 DETROIT 2-8 L DETROIT WON BEST-OF-SEVEN SERIES 4-0
WESTERN CONFERENCE FINALS 5/13 @DALLAS 2-0 W	5/13 @ SAN JOSE 2-1* W	2010
5/15 @DALLAS 2-0 W 5/15 @DALLAS 2-3 L	5/15 SAN JOSE 1-0 W COLORADO WON BEST-OF-SEVEN SERIES 4-3	CONFERENCE QUARTERFINALS
5/19 DALLAS 2-0 W 5/21 DALLAS 1-4 L 5/23 @DALLAS 2-3* L 5/25 DALLAS 2-1 W 5/27 @DALLAS 2-3 L DALLAS WON BEST-OF-SEVEN SERIES 4-3	WESTERN CONFERENCE FINALS 5/18 @DETROIT 3-5 L 5/20 @DETROIT 4-3* W 5/22 DETROIT 1-2* L 5/25 DETROIT 3-2 W 5/27 @DETROIT 3-2 1* W	4/14 @SAN JOSE 2-1 W 4/16 @SAN JOSE 5-6* L 4/18 SAN JOSE 1-0* W 4/20 SAN JOSE 1-2* L 4/22 @SAN JOSE 0-5 L 4/24 SAN JOSE 2-5 L SAN JOSE WON BEST-OF-SEVEN SERIES 4-2
2001	5/29 DETROIT 0-2 L	
CONFERENCE QUARTERFINALS	5/31 @ DETROIT 0-7 L DETROIT WON BEST-OF-SEVEN SERIES 4-3	2014
4/12 VANCOUVER 5-4 W 4/14 VANCOUVER 2-1 W 4/16 @VANCOUVER 4-3* W 4/18 @VANCOUVER 5-1 W COLORADO WON BEST-OF-SEVEN SERIES 4-0	2003 CONFERENCE QUARTERFINALS 4/10 MINNESOTA 2-4 L	FIRST ROUND 4/17 MINNESOTA 5-4* W 4/19 MINNESOTA 4-2 W 4/21 @MINNESOTA 0-1* L 4/24 @MINNESOTA 1-2 L
CONFERENCE SEMIFINALS	4/12 MINNESOTA 3-2 W	4/26 MINNESOTA 4-3* W
4/26 LOS ANGELES 3-4* L 4/28 LOS ANGELES 2-0 W 4/30 @LOS ANGELES 4-3 W 5/2 @LOS ANGELES 3-0 W 5/4 LOS ANGELES 0-1 L	4/14 @ MINNESOTA 3-0 W 4/16 @ MINNESOTA 3-1 W 4/19 MINNESOTA 2-3 L 4/21 @ MINNESOTA 2-3* L 4/22 MINNESOTA 2-3* L MINNESOTA 2-3* L MINNESOTA WON BEST-OF-SEVEN SERIES 4-3	4/28 @MINNESOTA 2-5 L 4/30 MINNESOTA 4-5* L MINNESOTA WON BEST-OF-SEVEN SERIES 4-3 2018
5/6 @LOS ANGELES 0-1* L 5/9 LOS ANGELES 5-1 W		FIRST ROUND
COLORADO WON BEST-OF-SEVEN SERIES 4-3	2004	4/12 @NASHVILLE 2-5 L
## WESTERN CONFERENCE FINALS 5/12	CONFERENCE QUARTERFINALS 4/7 DALLAS 3-1 W 4/9 DALLAS 5-2 W 4/12 @DALLAS 3-4* L 4/14 @DALLAS 3-2* W 4/17 DALLAS 5-1 W	4/14 @NASHVILLE 4-5 L 4/16 NASHVILLE 5-3 W 4/18 NASHVILLE 2-3 L 4/20 @NASHVILLE 2-1 W 4/22 NASHVILLE 0-5 L NASHVILLE WON BEST-OF-SEVEN SERIES 4-2
COLORADO WON BEST-OF-SEVEN SERIES 4-1	COLORADO WON BEST-OF-SEVEN SERIES 4-1	2019
STANLEY CUP CHAMPIONSHIP	CONFERENCE SEMIFINALS 4/22 @SAN JOSE 2-5 L 4/24 @SAN JOSE 1-4 L 4/26 SAN JOSE 0-1 L 4/28 SAN JOSE 0-1 U 5/1 @SAN JOSE 2-1* W 5/1 @SAN JOSE 1-3 L SAN JOSE 3-5 EVEN SERIES 4-2	FIRST ROUND 4/11 @ CALGARY 0-4 L 4/13 @ CALGARY 3-2* W 4/15 CALGARY 6-2 W 4/17 CALGARY 3-2* W 4/19 @ CALGARY 5-1 W COLORADO WON BEST-OF-SEVEN SERIES 4-1
6/9 NEW JERSEY 3-1 W COLORADO WON BEST-OF-SEVEN SERIES 4-3		SECOND ROUND
3. 3. 3. 3. 3. 3. 3. 3. 3. 3. 3. 3. 3. 3	2006 CONFERENCE QUARTERFINALS 4/22 @DALLAS 5-2 W 4/24 @DALLAS 5-4* W 4/26 DALLAS 4-3* W 4/28 DALLAS 1-4 L 4/30 @DALLAS 3-2* W COLORADO WON BEST-OF-SEVEN SERIES 4-1	4/26 @ SAN JOSE 2-5 L 4/28 @ SAN JOSE 4-3 W 4/30 SAN JOSE 2-4 L 5/2 SAN JOSE 3-0 W 5/4 @ SAN JOSE 1-2 L 5/6 SAN JOSE 4-3* W 5/8 @ SAN JOSE 2-3 L SAN JOSE WON BEST-OF-SEVEN SERIES 4-3

5/5 @ ANAHEIM 0-5 5/7 @ ANAHEIM 0-3

ANAHEIM

ANAHEIM ANAHEIM WON BEST-OF-SEVEN SERIES 4-0

COLORADO WON BEST-OF-SEVEN SERIES 4-1 CONFERENCE SEMIFINALS

5/7 5/9

3-4*

*OVERTIME DECISION

MEDIA INFORMATION

AVALANCHE COMMUNICATIONS

COMMUNICATIONS STAFF

Jean Martineau – Senior V.P. of Communications & Team Services, Jean.Martineau©ColoradoAvalanche.com, 303-405-6005
Brendan McNicholas – Vice President of Media Relations, Brendan.McNicholas@ColoradoAvalanche.com, 303-405-6010
Danielle Bernstein – Media Relations Coordinator. Danielle.Bernstein@ColoradoAvalanche.com, 303-405-6053

WEBSITE CONTACTS

Ron Knabenbauer — Website Manager, Ron.Knabenbauer@ColoradoAvalanche.com, 303-405-6006

Callie Parmele — Website Coordinator, Callie.Parmele@ColoradoAvalanche.com, 303-405-6030

IMPORTANT PHONE NUMBERS

Pepsi Center: 303-405-1100; PR Fax (Arena): 303-893-0614; Press Box: 303-575-1926

INTERVIEWS: Media requesting access to players or staff for interviews must contact Jean Martineau or Brendan McNicholas of the Avalanche Communications Department.

MEDIA AVAILABILITY: In accordance with the NHL media policies, Avalanche players will be available following all practices, morning skates, and games in the dressing room for a period of no longer than 30 minutes. Media availability with Head Coach Jarde Bednar will follow player availability and will be held in the media lounge at Pepsi Center and in the media room at Family Sports Center.

CREDENTIALS: Credential requests must go through Danielle Bernstein of the Avalanche Communications Department. Single-game credentials will be granted to NHL accredited media with a written request submitted no later than 24 hours prior to game time. Full-season credentials will be granted only to those representing NHL accredited media who cover the Avalanche on a regular daily basis. All credentials are issued at the sole discretion of the Colorado Avalanche Hockey Club.

PRESS SEATING: Press seating at Pepsi Center is assigned and is located on the press level (level P). The elevator is located near the press work room on the north side of the arena. Press seating is limited, and priority will be given to outlets that cover the team on a regular basis as well as visiting team staff, media and socuits. Contact Danielle Bernstein to request a seat.

INTERNATIONAL REQUESTS: All international credential requests are handled by the NHL communications department. International media members interested in covering an Avalanche game should reach out to David Keon at dkeon@NHL.com.

MEDIA ENTRANCE: The media entrance is located at the loading dock at Pepsi Center. Avalanche staff at the credential check-in table can assist with directions to the media lounge, media work room and press elevators.

MEDIA PARKING: Media parking is available on a limited basis. Contact a member of the Avalanche communications staff for more information.

PRESS ROOM/PHOTO DARK ROOM: The working media room is located at ice level near the loading dock. Access to the working media room is reserved for those members of the media filling reports for daily newspapers or news outlets. The Avalanche will rely on members to maintain a courteous, professional atmosphere in the working media room. No smoking is allowed in working media areas at any time.

PRESS SEATING: Press seating at Pepsi Center is assigned and is located on press level (level P). The elevator is located near the press room on the north side of the arena.

PRESS DINING ROOM: The media dining area is located on ice level near the Nuggets locker room. Food and beverages will be available to the working media beginning two hours prior to game time.

PHOTOGRAPHERS: Only those photographers on assignment will be allowed access to designated photography locations at rink level and in overhead positions. Spaces are reserved for local dailies, wire service photographers and visiting team photographers or photographers representing national media. Photography positions will be assigned by the Avalanche Communications Department. Photographers should check for location assignments in the press room before the game. Because of limited photography locations, it is not possible to accommodate freelance photographers. Photographers who are not assigned to ic-level positions may not shoot or stand in these areas. The photographers' work room is located across from the media lounge near the tower elevators.

DRESSING ROOMs: The dressing rooms will be open after the game to working media. The officials' dressing room is off limits to the media at all times per NHL rules.

WIRELESS INTERNET: Wireless internet is available in the press box and media work room. Network and login information will be posted in the media room and the press box.

AVALANCHE PRACTICE FACILITY: On non-game days, the Avalanche practice at the South Suburban Family Sports Center, located in southeast Denver near the intersection of Arapahoe Road and Peoria Road (6901 South Peoria Street, Englewood, CO 80112)...From Denver International Airport take I-70 West to I-225 South...+225 to I-25 South...exit Arapahoe Road and go left...travel for two miles to Peoria... make a right onto Peoria...facility is two blocks on the right...media may enter through the main entrance on the south end of the facility.

AVALANCHE BROADCAST TEAM



Seen in more than 2.5 million homes in a 10-state territory, Altitude TV is the television home of the Denver Nuggets, Colorado Avalanche, Colorado Mammoth, Colorado Rapids, Denver Outlaws, University of Denver sports (hockey, basketball, soccer, volleyball, gymnastics and lacrosse),

University of Colorado and Air Force Academy shows, CHSAA High School Football Game of the Week, as well as other local and regional sports, entertainment and public service programming. A full list of Altitude TV programming and other information can be found at www.altitudesports.com.



MARC MOSER TELEVISION PLAY-BY-PLAY ANNOUNCER



PETER McNAB TELEVISION COLOR ANALYST



CONOR McGAHEY

RADIO PLAY-BY-PLAY

ANNOUNCER



KYLE KEEFE



LAUREN JBARA SIDELINE REPORTER/HOST



MARK RYCROFT HOST



JOHN-MICHAEL LILES

<u>ALTITUDE SPORTS RADIO</u>

Altitude Sports Radio 92.5 FM is the Colorado Avalanche's flagship station in Denver. Select games will also air on AM 950. Altitude 92.5 FM is also the radio home of the Denver Nuggets and the Colorado Rapids. The station provides local sports talk weekdays 6 am -6 pm with longtime Denver personalities like Marc Moser, Vic Lombardi, Scott Hastings, Ryan Harris, Andy Lindahl and Nate Kreckman. Altitude 92.5 FM also broadcasts Avalanche games on its radio affiliates outside of the Denver metro area, including the following stations:

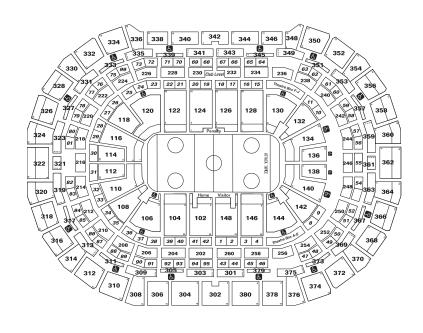
> KCSF 1300 AM Colorado Springs, CO KRSJ 100.5 FM Durango, CO KRDZ 1440 AM Wray, CO KAVP 1450 AM Montrose, CO KSTC 1230 AM Sterling, CO KSIR 1010 AM Fort Morgan, CO KTMM 1340 AM Grand Junction, CO KBFS 1450 AM Belle Fourche, SD Silt. CO KYDT 103.1 FM Sundance, WY KNAM 1490 AM KNFO 106.1 FM Mountain Towns, CO KOLT 1320 AM Scottsbluff, NE

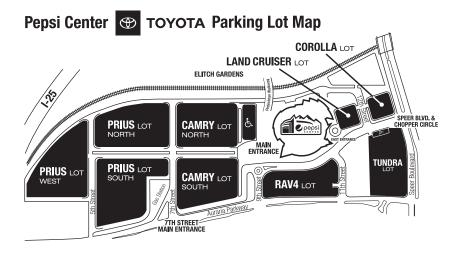
A full list of the Altitude Radio Network's 2019-20 affiliates can be found at coloradoavalanche.com

ALTITUDE EXECUTIVES

Kenny Miller	Executive Vice President & General Manager/Executive Producer
Phillip Mallios	
David Zur	
Dave Fleck	Sr. Vice President – Partnership Marketing & Media Sales
Billi Capra	
Michael Ceilley	Vice President of Strategic Partnerships & Digital Sales
Doug Menzies	
Scott Bay	
Jason Kosmicki	Executive Producer, Altitude Radio Network

PEPSI CENTER MAPS





High country golf at The Ridge.

The Ridge at Castle Pines North offers golfers an idyllic passage to a high country experience at the foot of Colorado's infamous Front Range, the former stomping grounds of Calamity Jane and Buffalo Bill. Ample fairways marked by prominent rock outcroppings, sculpted bunkers, gracefully contoured greens and the panoramic views of Pike's Peak

THE RIDGE

SE CASTLE PINES NORTH

EXPERIENCE TROON GOLF*

make The Ridge the number one daily-fee golf course in Colorado.

1414 CASTLE PINES PARKWAY, CASTLE ROCK, CO 80108 | 303.688.0100 | PLAYTHERIDGE.COM



THE RIDGE AT CASTLE PINES NORTH IS MANAGED BY TROON GOLF,
THE LEADER IN UPSCALE GOLF COURSE MANAGEMENT



OCTOBER

SUN	MON	TUE	WED	THU	FRI	SAT
		1	2	7:00 3 CGY	4	7:00 MIN
	7	8	9	7:00 BOS	11	7:00 12 ARI
	3:00 14 WSH	15	5:00 ¹⁶	17	5:00 18 FLA	5:00 19 TBL
20	6:00 21 STL	22	23	24	ALT2 25 4:00 VGK	7:00 ANA
27	28	29	8:00 30 FLA	31	1	pepsi

DECEMBER

SUN	MON	TUE	WED	THU	FRI	SAT
1	2	3	5:00 4 TOR	5:00 MTL	6	5:00 7 BOS
8	7:00 9 CGY	10	7:30 ¹¹ PHI	12	7:00 13 NJD	14
15	6:00 16 STL	17	6:00 18 CHI	7:00 19 CAR	20	7:00 21 CHI
22	8:00 23 VGK	24	25	26	6:00 27 MIN	5:00 28 DAL
29	30	ALT2 31 6:00 WPG	HOME	DIVISION RIVALRY	STADIUM Series	AWAY

FEBRUARY

SUN	MON	TUE	WED	THU	FRI	SAT	
	DOWNL Follow Ti	OAD OUR APP A HE AVALANCHE	ND y	f C	9	5:00 PHI	1
2	3	5:00 4	5	5:30 OTT	7	5:00 CBJ	8
5:30 9 MIN	10	7:00 11 OTT	12	7:00 13 WSH	14	6:00 LAK	
16	7:00 17 TBL	18	8:00 19 NYI	20	ALT2 21 8:00 ANA	8:30 LAK	22
23	24	25	6:00 ²⁶ BUF	27	5:30 28 CAR	6:00 NSH	29 •

APRII

SUN MON TUE WED THU FRI SAT 1 AT 2 3 AT 1500 WPG STL

TO PURCHASE AVALANCHE TICKETS

IN PERSON AT THE PEPSI CENTER BOX OFFICE

The Box Office opens at 12PM (noon) on most event days. For events that start at 1PM or earlier, the Box Office will open two hours prior to the event start time.



ONLINE AT ALTITUDETICKETS.COM

QUESTIONS COLORADOAVALANCHE.COM/MOBILE-TICKETS

NOVEMBER

SUN	MON	TUE	WED	THU	FRI	SAT
		ARE MOUN BJECT TO C			7:00 DAL	ALT2 2 7:00 ARI
3	4	6:30 5 DAL	6	7:00 NSH	8	7:00 CBJ
10	11	6:00 12 WPG	13	7:00 14 EDM	15	8:00 16 VAN
17	18	7:00 19 CGY	20	6:00 21 MIN	22	5:00 23 TOR
24	25	26	8:00 27 EDM		29 CHI	7:00 CHI

JANUARY

SUN	MON	TUE	WED	THU	FRI	SAT
			1	7:30 Z	3	5:00 4 NJD
5	5:00 NYI	5:30 7 NYR	8	9	7:00 10 PIT	11
12	13	7:00 14 DAL	15	7:00 SJS	17	1:00 STL
19	1:00 DET	21	22	23	NHL 24 ALL-STAR WEEKEND	NHL 25 ALL-STAR WEEKEND
NHL 26 ALL-STAR WEEKEND	27	28	29	30	31	

MARCH

SUN	MON	TUE	WED	THU	FRI	SAT
1	5:30 PET	3	7:30 4 ANA		8:00 6 VAN	7
8:00 SJS	8:30 P LAK	10	8:00 11 NYR	12	7:00 13 VAN	14
VGK	16	7:00 SJS	18	6:00 19 NSH	20	5:00 21 MTL
22	6:00 23 MIN	24	7:30 EDM	26	6:00 27 WPG	28
7:30 NSH	30	7:00 31 ARI				

HOME PRESEASON GAMES

Tuesday Sept. 17 vs. VGK 7:00pm Thursday Sept. 29 vs. DAL 7:00pm Sunday Sept. 22 vs. MIN 5:00pm



ALT - ALTITUDE SPORTS ALT2 - ALTITUDE SPORTS 2 ALTITUDESPORTS.COM



ALTITUDE 92.5 FMIS THE COLORADO AVALANCHE'S FLAGSHIP STATION IN DENVER.



SELECT GAMES WILL ALSO AIR ON **ALTITUDE AM950**.



