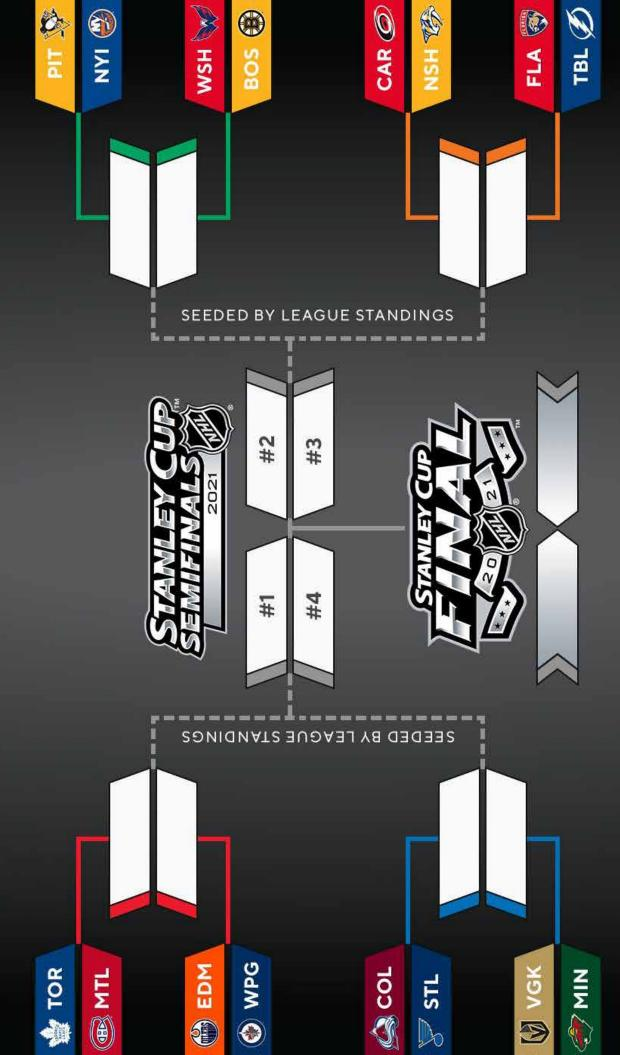




# STAMLEY CUP'PLAYOFFS

2021





# TABLE OF CONTENTS



# VEGAS GOLDEN KNIGHTS 2021 PLAYOFF GUIDE

Table of Contents	1	2020 Players	CONTINUED
		Dylan Coghlan	60-61
2021 Playoff Notes	3-5	Marc-Andre Fleury	
	BELLIALA		
2020-21 Season In Review	7-34	Nick Holden	
2020-21 Notes	8-11	Mattias Janmark	68-69
2020-21 Quick Facts	12	William Karlsson	70-71
VGK Individual Leaders	13	Keegan Kolesar	72-73
2020-21 Final Statistics	14	Robin Lehner	74-75
Home/Road Scoring	15	Jonathan Marchessault	76-77
Home/Road Goaltending	15	Alec Martinez	78-79
2020-21 Highs and Lows	16	Brayden McNabb	80-81
Vegas Timeline		Tomas Nosek	82-83
		Max Pacioretty	84-85
Stanley Cup Playoffs First Round - Minnesota Wild	27-46	Alex Pietrangelo	86-87
Round 1 Preview	28	Ryan Reaves	88-89
2020-21 Season Series	29	Nicolas Roy	90-91
Game & Event Summaries	30-45	Reilly Smith	92-93
		Chandler Stephenson	94-95
2020 Coaches	47-52	Mark Stone	96-97
Head Coach Pete DeBoer	48-49	Shea Theodore	98-99
Coaching Staff	50-51	Alex Tuch	100-101
		Zach Whitecloud	102-103
2020 Players	53-118		
2020 VGK Head Shots	55	VGK Playoff History	105-113
Patrick Brown	56-57	VGK Playoff Records	106-110
William Carrier	58-59	VGK Playoff Scoring	111







VEGAS GOLDEN KNIGHTS



# X-MARKS THE SPOT (X4)

The Vegas Golden Knights are the fourth franchise in NHL history to make the playoffs in each of its first four seasons, following the Edmonton Oilers (13; 1980–1992), New York Rangers (9; 1927–1935) & St. Louis Blues (6; 1968–1973). Each club did so under different rules & circumstances, with only Vegas & Edmonton achieving the feat after the 1967-68 expansion season.

# **FINAL FOUR APPEARANCES**

In 2020, Vegas became the third franchise in League history to earn at least one series win in two of its first three seasons and the first to reach the Conference Finals at least twice in its first three campaigns. The Golden Knights (5-3) now have as many or more series wins as five active NHL franchises.

# **ELITE COMPANY**

The Golden Knights enter their fourth postseason with a playoff win percentage of .596 (28-19 in 47 games played). They rank second in NHL history only behind the Edmonton Oilers, who have a win percentage of .597 (160-108 in 268 games played).

# **BRINGING JENNINGS VIBES INTO POSTSEASON**

Vegas Golden Knights goaltenders Marc-Andre Fleury and Robin Lehner combined for a goals-against average of 2.18, good enough for the lowest GAA in the NHL this season, earning the duo the Jennings Trophy. It was the lowest GAA for a team since the Washington Captials had 2.16 in 2016-17. The tandem comes into the 2021 Stanley Cup Playoffs with the most playoff experience in the NHL (172 GP), with Robin Lehner (26 GP) playing the bulk of games in the 2020 postseason (16 of 20 games). Lehner matched the NHL record for shutouts in a single playoff series, blanking the Vancouver Canucks three times in the 2020 Second Round.

# STANLEY CUP PEDIGREE

The Vegas roster includes four Stanley Cup champions: Marc-Andre Fleury (2009 PIT, 2016 PIT, 2017 PIT), Alec Martinez (2012 LAK, 2014 LAK), Alex Pietrangelo (2019 STL) and Chandler Stephenson (2018 WSH). Fleury is one of eight active NHL players – and the only active goaltender – with his name on the Cup at least three times; he can become the 13th netminder in NHL history to have his name engraved four or more times.

# **CONSECUTIVE PLAYOFF FLOWERS**

If Vegas goaltender Marc-Andre Fleury appears in a game during the 2021 Stanley Cup Playoffs, he can pass Tony Esposito and become the first goaltender in NHL history – and 21st player at any position – to skate in 15 consecutive postseasons. Only four goaltenders in League history have made 15 playoff appearances at any point in their careers. He also holds the longest active streak amongst any player in the four major leagues (MLB/NBA/NFL/NHL). The full list is below.

PLAYER	LEAGUE	CONSECUTIVE YEARS IN POSTSEASON
Marc-Andre Fleury	NHL	14
Kyle Korver	NBA	13
Tom Brady	NFL	12

# **2021 PLAYOFF NOTES**



# FLEURY LOOKING TO CLIMB ALL-TIME RANKINGS

Vegas goaltender Marc-Andre Fleury is the League's active leader in playoff wins (81) and games played (146). He is in position to tie Grant Fuhr (150 GP) for fourth place in history for games played among goaltenders and within reach of equaling Billy Smith and Ed Belfour – who each have 88 wins – for fourth place in career playoff victories.

# **ORIGINAL MISFITS**

Ten current Golden Knights players helped the club reach the 2018 Final: William Carrier, Marc-Andre Fleury, William Karlsson, Jonathan Marchessault, Brayden McNabb, Tomas Nosek, Ryan Reaves, Reilly Smith, Shea Theodore and Alex Tuch.

# **SMITTY SEASON**

Vegas forward Reilly Smith is one of seven players to play in all 47 postseason games in Golden Knights history and is the franchise leader in playoff assists (31) and points (42). Only 18 players in League history have skated in each of a franchise's first 50 all-time playoff games; Daniel Alfredsson (99 GP with OTT) is the only player to do so for a club that joined the NHL in the 1990s or later.

# **CORNER STONE**

Vegas will enter the playoffs with a designated captain for the first time, with Mark Stone donning the "C" after collecting 13-16—29 through 27 postseason games with the club. Stone ranks among the top 10 in the NHL for playoff points since 2019 when he joined the Golden Knights.

# MAX EFFORT WHEN IT MATTERS

Vegas forward Max Pacioretty leads all current Vegas players with 20 career postseason goals (61 GP), half of which have come across 23 playoff games with the Golden Knights (also 10 G in 38 GP w/ MTL).







**VEGAS GOLDEN KNIGHTS** 

2020 = 218180 | 318180 | 318180 | 318180 | 318180 | 318180 | 318180 | 318180 | 318180 | 318180 | 318180 | 318180 | 318180 | 318180 | 318180 | 318180 | 318180 | 318180 | 318180 | 318180 | 318180 | 318180 | 318180 | 318180 | 318180 | 318180 | 318180 | 318180 | 318180 | 318180 | 318180 | 318180 | 318180 | 318180 | 318180 | 318180 | 318180 | 318180 | 318180 | 318180 | 318180 | 318180 | 318180 | 318180 | 318180 | 318180 | 318180 | 318180 | 318180 | 318180 | 318180 | 318180 | 318180 | 318180 | 318180 | 318180 | 318180 | 318180 | 318180 | 318180 | 318180 | 318180 | 318180 | 318180 | 318180 | 318180 | 318180 | 318180 | 318180 | 318180 | 318180 | 318180 | 318180 | 318180 | 318180 | 318180 | 318180 | 318180 | 318180 | 318180 | 318180 | 318180 | 318180 | 318180 | 318180 | 318180 | 318180 | 318180 | 318180 | 318180 | 318180 | 318180 | 318180 | 318180 | 318180 | 318180 | 318180 | 318180 | 318180 | 318180 | 318180 | 318180 | 318180 | 318180 | 318180 | 318180 | 318180 | 318180 | 318180 | 318180 | 318180 | 318180 | 318180 | 318180 | 318180 | 318180 | 318180 | 318180 | 318180 | 318180 | 318180 | 318180 | 318180 | 318180 | 318180 | 318180 | 318180 | 318180 | 318180 | 318180 | 318180 | 318180 | 318180 | 318180 | 318180 | 318180 | 318180 | 318180 | 318180 | 318180 | 318180 | 318180 | 318180 | 318180 | 318180 | 318180 | 318180 | 318180 | 318180 | 318180 | 318180 | 318180 | 318180 | 318180 | 318180 | 318180 | 318180 | 318180 | 318180 | 318180 | 318180 | 318180 | 318180 | 318180 | 318180 | 318180 | 318180 | 318180 | 318180 | 318180 | 318180 | 318180 | 318180 | 318180 | 318180 | 318180 | 318180 | 318180 | 318180 | 318180 | 318180 | 318180 | 318180 | 318180 | 318180 | 318180 | 318180 | 318180 | 318180 | 318180 | 318180 | 318180 | 318180 | 318180 | 318180 | 318180 | 318180 | 318180 | 318180 | 318180 | 318180 | 318180 | 318180 | 318180 | 318180 | 318180 | 318180 | 318180 | 318180 | 318180 | 318180 | 318180 | 318180 | 318180 | 318180 | 318180 | 318180 | 318180 | 318180 | 318180 | 318180 | 318180 | 318180 | 318180 | 318180 | 318180 | 318180

# **GOING STREAKING!**

The Vegas Golden Knights rattled off 10 consecutive victories from April 9 to April 28. It was the longest winning streak in the NHL during the 2020-21 season and set a franchise record for the longets winning streak in franchise history. Vegas is the first team in NHL history to post multiple such runs of at least eight games through their first four seasons of existence. The Sabres (8-0-0 in 1972-73) and 1917 Senators (9-0-0 in 1919-20) are the only other clubs to register at least one. Vegas also won a seven straight games in Las Vegas from April 9 - May 8, which was the second longest home winning streak in franchise history.

# **VGK UNDER PETE DEBOER**

The Golden Knights collected their 20th victory under Pete DeBoer with it's last-minute 1-0 victory over the Arizona Coyotes (Jan. 24) and collected their 50th victory under DeBoer with a 5-2 victory over the Colorado Avalanche (April 28). Since becoming the bench boss in Vegas on January 15, 2020, the Golden Knights have a 55-19-4 (.731 points percentage) record under DeBoer. The points percentage during that time ranks second in the NHL behind Colorado (.738).

# **ROAD WARRIORS**

The Golden Knights finished the regular season with 19 victories away from Las Vegas. It is tied for the most road victories in the NHL this season and is ties for second most road wins in franchise history. The team won five consecutive games away from T-Mobile Arena from April 12-24, which tied for the third longest road winning streak this year in the League.

# OVERTIME IS WINNING TIME FOR VGK

The Golden Knights finished the 2020-21 regular-season with a 9-0 record in games that ended during the three-on-three overtime session. They were the only team in the NHL to not lose a game during the five minute extra session. Max Pacioretty led the league with four overtime winners and Jonathan Marchessault chipped in with two OT winners.

# **BLOCK PARTY**

The Vegas Golden Knights blocked a total of 843 shots, averaging 14.89 blocked shots per game this season, which led the NHL. The Golden Knights started the season having blocked at least 14 shots in the first eight games of the season, the second-longest such streak in team history (9 straight w/14+ blocked shots in Oct./Nov. 2017). Alec Martinez leads the team & ranks first in the NHL with 168 blocked shots this year. Including his last five games as a King before being traded to Vegas in February 2020, Martinez has blocked a shot in 68 straight games he's played, the longest active streak in the NHL & the longest streak of his career (had a 59-game streak with LA from December 2, 2018 - January 4, 2020).

# PENALTY KILLERS

As a team, the Golden Knights killed 86.8 percent of their penalties during the 2020-21, which led the League. The team allowed 19 power play goals this season, which is the fewest in the NHL. The 86.8 percentage, was the best in franchise history and the best in the NHL since Anaheim posted a 87.2 percentage during the 2015-16 season.

# **2020-21 NOTES**



# STRONGER AS THE GAME GOES ON

The Golden Knights led the NHL in goal differential this season with a +67. The team also finished with 69 goals in the third period of games and +24 in the final stanza, both League bests.

# WILD COMEBACK VICTORY

The Golden Knights trailed the Minnesota Wild, 4-2, on March 1 in the late stages of the third period before tying the game in regulation & winning in overtime. It was the first time in the franchise's regular-season history they have overcome a multi-goal deficit in the third period to win the game. The Golden Knights did it one time prior in the NHL's Round Robin, defeating Dallas, 5-3 (Aug. 3, 2020). It was the 16th time the Golden Knights have overcome a multi-goal deficit in franchise history (including regular-season & playoffs).

# WINNING THE WILLIAM M. JENNINGS TROPHY

Vegas Golden Knights tandem of Marc-Andre Fleury and Robin Lehner won the William M. Jennings Trophy as the goaltenders who played for the team allowing the fewest goals. Vegas allowed a League-low 124 goals in 56 games, four fewer than its closest competitor (NYI: 128 GA). The minimum games played requirement of 25 games was prorated to 17 appearances due to the 56-game schedule, making both Fleury (26-10-0, 1.98 GAA, .928 SV%, 6 SO) and Lehner (13-4-2, 2.29 GAA, .913 SV%, 1 SO) eligible for the award – a first for the Golden Knights. Fleury, who climbed two spots into third place on the NHL's all-time wins list in 2020-21, ranks among the League leaders in wins (3rd; 26), shutouts (3rd; 6), goals-against average (4th; 1.98) and save percentage (5th; .928). Fleury is the first goaltender in League history to claim his first individual NHL Award in his 17th season or later. Lehner, who won the award with the New York Islanders in 2018-19, is the seventh goaltender to claim the honor with multiple clubs (also Ed Belfour, Jaroslav Halak, Dominik Hasek, Manny Fernandez, Patrick Roy and Roman Turek). It is the sixth NHL Award collected by the Golden Knights, adding to the five earned in their inaugural season, 2017-18: Lady Byng Memorial Trophy (William Karlsson), Mark Messier NHL Leadership Award (Deryk Engelland), Jack Adams Award (Gerard Gallant), Jim Gregory General Manager of the Year Award (George McPhee) and the Clarence S. Campbell Bowl as Western Conference champions.

# **STONE ERA**

Vegas forward Mark Stone recorded multiple points in five consecutive games (April 12-19), which is a career-best, & tied William Karlsson for the longest multi-point streak in VGK history. Karlsson recorded multiple points in five straight games Nov. 16-25, 2017. Stone finished with 61 points (21G, 40A) in 55 games this season. His 61 points rank tied for 11th in the NHL, while his 40 assists tied for 10th in the league. He led the league with 58 takeaways & has recorded 659 total career takeaways, which is the most in the league since the beginning of the 2012 season. He also finished the season with a 21.4 shooting percentage, which ranged second in the league. Stone was named the NHL's first star of the week (March 8) after leading the NHL with eight assists & 10 points in four contests to power the Golden Knights (16-4-1, 33 points) to a perfect week, extending their winning streak to six games (Feb. 22-March 6). He collected a franchise record & career-best five assists (all primary) against Minnesota (March 1), becoming the second player over the last 25 years with five primary assists in a game, following Artemi Panarin on Dec. 8, 2017 (w/ CBJ). Only five different players in NHL history have had a higher single-game total. He was named the NHL's 'Third Star' of the week ending April 18 after ranking second in the NHL with 3-5—8 in four games to lift the Golden Knights (31-11-2, 64 points) to a perfect week.



# MAD MAX!

Vegas forward Max Pacioretty scored his 300th career goal against Los Angeles (April 12), becoming the 21st American to reach the 300 goal mark in a career. He also posted his 600th career point (an assist) against San Jose (April 21). Pacioretty scored 24 goals this year, which finished tied for 13th in the league. Four of those goals have come in overtime, which leads the NHL, and was one OT goal shy from tying the NHL record for most overtime goals in a season. Earlier this season, he posted his seventh career hat trick after potting three goals against St. Louis (Jan. 26). He leads all active U.S. born players in career hat tricks and ranks tied for ninth all-time points among American born players. His first 10 goals of the season came on home ice and he became the fourth player in as many seasons to score each of his first nine-plus tallies of a season at home, joining Nick Foligno (9 w/ CBJ in 2019-20), Jesperi Kotkaniemi (11 w/ MTL in 2018-19) & Nick Bonino (12 w/ NSH in 2017-18). Pacioretty posted three assists against Los Angeles (Feb. 5). It was just the second time in his career he finished a regular-season game with three or more assists The only other time was with Montreal in 2014. Pacioretty became the second Golden Knight to score in three straight games to open a season after helping lead Vegas to a 4-2 win over Arizona (Jan. 18), joining James Neal, who did it in the first four games of the franchise's history.

# REBLOOMING FLOWER

Vegas Golden Knights goaltender Marc-Andre Fleury moved into third place with his 490th career victory (defeating MIN 3-2, May 5). He won his 484th career game after capturing his 66th career shutout with a 1-0 win over Arizona (April 11). He captured his 100th victory as a Golden Knight against Anaheim (Feb. 27). Among goaltenders to be a franchise's first to 100 wins, Fleury required the second fewest games to reach the milestone, trailing only Tiny Thompson (158 GP with Boston). He has allowed more than two goals 11 times through his 36 appearances and boasts a record of 26-10-0 this season (1.98 GAA, .928 & 6 SO). Fleury finished second in save percentage, second in GAA, third in shutouts and third in victories (min. 30 GP). His 23 point improvement in save percentage from last season (.905 in 2019-20 to .928 in 2020-21) was the best in the NHL.

# FINISHING TOP-FIVE IN VICTORIES

Marc-Andre Fleury finished with 26 wins this season, third most in the NHL. It is the eighth season of his career ranking in the NHL's top five in wins, the most by any goaltender since Fleury entered the league in 2003-04.

Most Seasons in NHL Top 5 In Wins - Since 2003-04

Marc-Andre Fleury, PIT-VGK	8 (including 2020-21)
Miikka Kiprusoff, CGY	6
Henrik Lundqvist, NYR	5
Martin Brodeur, NJD	5

# **2020-21 NOTES**



# **ROCKIN' ROBIN**

Since joining the Vegas Golden Knights last season, goaltender Robin Lehner has a 16-4-2 record in the regular-season to go with a 2.20 goals-against average and a .917 save percentage. At T-Mobile Arena, he is 10-1-2 with a 2.11 goals-against average and a .921 save percentage. Lehner collected his second shutout as a Golden Knight against Anaheim (April 16) and it was his 16th career shutout.

# **SHEA HEY KID**

Amongst all defensemen, Shea Theodore finished tied for seventh with 42 points (8G, 34A). His 34 assists rank second on the Golden Knights and were tied for sixth among the league's blueliners. The Aldergrove, BC native leads the NHL's defensemen who have posted 40 or more points in plus/minus with +28, which also led Vegas.

# **COGHLAN'S HAT TRICK**

Golden Knights blueliner Dylan Coghlan completed his first career hat trick with 2:10 remaining in regulation against Minnesota on March 10 and nearly helped Vegas erase a 4-1 deficit in the third period. In the process, he became just the third defenseman in NHL history to score each of his first three career goals in same game. The others: Uli Hiemer (Oct. 31, 1984 w/ NJD) and Joe Hall (Jan. 21, 1918 w/ MTL). Playing in his 12th career game (all w/ VGK), Coghlan also became the 11th player in the past 30 years – and second in 2020-21 – to accomplish the feat.

# **ROOKIE THREAD COUNT**

Vegas defenseman Dylan Coghlan appeared in his fifth career NHL game against the San Jose Sharks (Feb. 13). That also marked the fifth game where he has worn a different uniform combination. In the first game of his career, he wore the traditional VGK home jersey combination. In his second game, he wore VGK's alternate gold jersey. The team debuted their retro reverse jerseys during Coghlan's third game. Most recently, the team wore gold helmets during his fourth game. Against the Sharks, the team wore their traditional white road uniforms to complete the quintuple.

# **ETCHED IN STONE**

On January 13, 2021, the Vegas Golden Knights announced that forward Mark Stone will serve as the first captain in the organization's history. Stone was acquired by the Golden Knights on February 25, 2019 from the Ottawa Senators. In his first game donning the "C," Stone finished with two points (1G, 1 A) against the Anaheim Ducks (Jan. 14), he followed that up with two assists in the second game of the season against the Ducks (Jan. 16). He helped Vegas to a 4-0-0 start by factoring on the game-winning goal in each contest (2G, 2A). He became the fourth player in NHL history to help his team to a 4-0-0 start to the season by recording a point on the winning goal in each outing. The only players to do so are Radek Bonk (4 w/ OTT in 1999-00), Pat Verbeek (4 w/ DAL in 1996-97) & Jean Beliveau (4 w/ MTL in 1970-71).



# **2020-21 QUICK FACTS**

Overall record/streak:	40 - 14 - 2 / Win 1
Home record/streak:	21 - 5 - 2 / Lost 1
Road record/streak:	19 - 9 - 0 / Win 2
Last 5 Games:	4 - 1 - 0
Last 10 Games:	7 - 3 - 0

1-Goal Games:	17 - 7 - 2
2-Goal Games	4 - 4
3-Goal Games	19 - 3

Scoring first	31 - 3 - 2
Opponent scoring first	9 - 11 - 0

Leading after 1 period	22 - 4 - 0
Trailing after 1 period	5 - 7 - 1
Tied after 1 period	13 - 3 - 1
Leading after 2 periods	27 - 2 - 0
Trailing after 2 periods	6 - 9 - 1
Tied after 2 periods	7 - 3 - 1

OT/SO Record - This Season:	10 - 2
OT/SO Record - Franchise:	38 - 24 - 0
Shootout Record - This Season:	1 - 2
Shootout Record - Franchise:	11 - 9

**Opponents:** 

Outshooting opponent:	30 - 8 - 1
Outshot by opponent:	10 - 5 - 0
Even shots:	0 - 1 - 1

vs. EASTERN CONFERENCE:	N/A
vs. Atlantic:	N/A
vs. Metropolitan:	N/A
vs. WESTERN CONFERENCE	N/A
vs. Central:	N/A
vs. Pacific:	N/A

Record By Month				
Month	W-L-OT	Points		
January	5-1-1	11		
February	7-3-0	14		
March	12-5-0	24		
April	11-3-1	23		
Totals	35-12-2	72		

	GOAI	LS BY P	ERIOD		
	1	2	3	OT	TOTAL (Avg.)
Vegas Golden Knights:	57	55	69	9	190 (3.4 avg.)
Opponents:	34	45	43	0	122 (2.2 avg.)
SHOTS BY PERIOD					
	1	2	3	OT	TOTAL (Avg.)
Vegas Golden Knights:	588	635	570	36	1829 (32.7 avg.)

516

469

21

1527 (27.3 avg.)

521

# VEGAS 2020-21 INDIVIDUAL LEADERS



GAMES PLAY	<u>ED</u>	GAME WINNING G	OALS	FACEOFFS LOST			
William Karlsson	 56	Mark Stone	 8	William Karlsson	 441		
Mark Stone	55	Max Pacioretty	6	Chandler Stephenson	369		
Jonathan Marchessault	55	Chandler Stephenson	5	Tomas Nosek	187		
Alex Tuch	55	·					
Shea Theodore	53	EVEN-STRENGTH (	<u>GOALS</u>	GOALTENDER - C	SAMES		
Alec Martinez	53	Max Pacioretty	18	Marc-Andre Fleury	36		
Reilly Smith	53	Alex Tuch	16	Robin Lehner	19		
•		Jonathan Marchessault	15	Oscar Dansk	1		
<u>POINTS</u>				Logan Thompson	1		
Mark Stone	61	EVEN-STRENGTH A	<u>SSISTS</u>				
Max Pacioretty	51	Mark Stone	29	<u>GOALTENDER –</u>	WINS		
Jonathan Marchessault	44	Jonathan Marchessault	23	Marc-Andre Fleury	26		
Shea Theodore	42	Max Pacioretty	21	Robin Lehner	13		
		Shea Theodore	19	Oscar Dansk	1		
<u>GOALS</u>							
Max Pacioretty	24	POWER-PLAY GO	<u>DALS</u>	<u>GOALS-AGAINST A</u>			
Mark Stone	21	Max Pacioretty	6	Marc-Andre Fleury	1.98		
Jonathan Marchessault	18	Mark Stone	6	Robin Lehner	2.29		
Alex Tuch	18	Reilly Smith	4	Oscar Dansk	3.91		
		Cody Glass	4				
<u>ASSISTS</u>				SAVE PERCENT			
Mark Stone	40	POWER-PLAY ASS		Marc-Andre Fleury	.928		
Shea Theodore	34	Shea Theodore	15	Robin Lehner	.913		
Max Pacioretty	27	Mark Stone	11	Oscar Dansk	.862		
Jonathan Marchessault	26	William Karlsson	7				
OHOTO		OUODTUANDED O	0410	MINUTES PLAY			
SHOTS	470	SHORTHANDED G		Marc-Andre Fleury	2147		
Jonathan Marchessault	176	Reilly Smith	2	Robin Lehner	1155		
Max Pacioretty	174	Mark Stone	1	Oscar Dansk	61		
Shea Theodore	161	Chandler Stephenson	1	Logan Thompson	8		
SHOOTING PERCE	NTAGE	SHORTHANDED AS	27212	SHUTOUTS	•		
(at least 20 gam		William Karlsson	1	Marc-Andre Fleury	<u>,</u> 6		
Mark Stone	21.4	Chandler Stephenson	1	Robin Lehner	1		
Chandler Stephenson	16.9	Alex Pietrangelo	1	Nobili Leffilei	ı		
Cody Glass	14.3	Alex Flettangelo	ı				
Cody Class	14.5	FACEOFF PERCEN	ITAGE				
PENALTY MINU	TES	(at least 100 faceoffs					
Jonathan Marchessault	39	William Karlsson	54.0				
Nicolas Hague	31	Tomas Nosek	51.7				
Keegan Kolesar	30	Chandler Stephenson	50.4				
•		·					
Alex Dietrongole		FACEOFFS WC					
Alex Pietrangelo Alec Martinez	24:26 22:34	William Karlsson	518 375				
Shea Theodore	22:34 22:33	Chandler Stephenson Tomas Nosek	200				
SHEA THEUUUHE	ZZ.JJ	IUIIIas NUSEK	200				



# 2020-21 FINAL STATISTICS

Player	Р	GP	G	Α	PTS	+/-	PIM	ATOI	PPG	PPP	GWG	SHG	SHP	S	<u>S%</u>
Mark Stone	F	55	21	40	61	26	28	19:04	6	17	8	1	1	98	21.4
Max Pacioretty	F	48	24	27	51	20	14	17:56	6	12	6	0	0	174	13.8
Jonathan Marchessault	F	55	18	26	44	19	39	17:25	3	6	4	0	0	176	10.2
Shea Theodore	D	53	8	34	42	28	14	22:33	0	15	0	0	0	161	5
William Karlsson	F	56	14	25	39	19	4	18:40	1	8	4	0	1	111	12.6
Chandler Stephenson	F	51	14	21	35	22	29	18:06	2	5	5	1	2	83	16.9
Alex Tuch	F	55	18	15	33	16	28	16:50	2	4	3	0	0	142	12.7
Alec Martinez	D	53	9	23	32	26	12	22:34	3	9	2	0	0	85	10.6
Reilly Smith	F	53	14	11	25	10	18	17:52	4	5	1	2	2	124	11.3
Alex Pietrangelo	D	41	7	16	23	20	16	24:26	0	4	2	0	1	126	5.6
Tomas Nosek	F	38	8	10	18	7	10	13:00	0	1	2	0	0	59	13.6
Nicolas Hague	D	52	5	12	17	14	31	16:00	0	0	0	0	0	78	6.4
William Carrier	F	52	6	9	15	0	16	10:25	0	0	0	0	0	65	9.2
Nicolas Roy	F	50	6	9	15	9	14	13:01	0	0	1	0	0	52	11.5
Keegan Kolesar	F	44	3	10	13	-4	30	9:33	0	0	0	0	0	46	6.5
Zach Whitecloud	D	51	2	10	12	9	24	17:49	0	0	1	0	0	54	3.7
Cody Glass	F	27	4	6	10	6	8	14:32	4	5	0	0	0	28	14.3
Brayden McNabb	D	41	2	6	8	10	16	19:18	0	0	0	0	0	39	5.1
Dylan Coghlan	D	29	3	3	6	-3	2	13:29	0	0	0	0	0	31	9.7
Ryan Reaves	F	37	1	4	5	0	27	9:56	0	0	0	0	0	26	3.9
Mattias Janmark	F	15	1	4	5	5	2	17:50	0	0	0	0	0	23	4.4
Dylan Sikura	F	6	2	0	2	0	0	10:15	0	0	0	0	0	8	25
Nick Holden	D	17	0	2	2	3	2	15:51	0	0	0	0	0	23	0
Peyton Krebs	F	4	0	1	1	1	0	11:26	0	0	0	0	0	1	0
Tomas Jurco	F	8	0	1	1	0	0	8:58	0	0	0	0	0	11	0
Patrick Brown	F	4	0	0	0	0	2	9:06	0	0	0	0	0	5	0

# **GOALTENDERS**

PLAYER	GP	W	L	OTL	GAA	TOI	SV	SV%	SHO	TGA	TSA	PIM
Marc-Andre Fleury	36	26	10	0	1.98	2146:36	918	0.928	6	71	989	2
Robin Lehner	19	13	4	2	2.29	1155:19	461	0.913	1	44	505	0
Oscar Dansk	1	1	0	0	3.91	61:25	25	0.862	0	4	29	0
Logan Thompson	1	0	0	0	0	8:15	2	1	0	0	2	0

# HOME/ROAD SCORING



	HON	1E					ROF	1D			
<u>PLAYER</u>	GP	G	Α	PTS	+/-	<u>PLAYER</u>	GP	G	Α	PTS	+/-
Mark Stone	28	11	26	37	14	Mark Stone	27	10	14	24	12
Max Pacioretty	24	14	14	28	10	Max Pacioretty	24	10	13	23	10
Jonathan Marchessault	28	11	14	25	14	Chandler Stephenson	27	7	12	19	13
Shea Theodore	26	4	21	25	15	Jonathan Marchessault	27	7	12	19	5
William Karlsson	28	7	15	22	15	Alec Martinez	26	6	13	19	14
Chandler Stephenson	24	7	9	16	9	Alex Tuch	28	11	7	18	12
Alex Tuch	27	7	8	15	4	William Karlsson	28	7	10	17	4
Nicolas Hague	25	4	10	14	13	Shea Theodore	27	4	13	17	13
Reilly Smith	26	10	3	13	12	Alex Pietrangelo	20	5	9	14	14
Alec Martinez	27	3	10	13	12	Reilly Smith	27	4	8	12	-2
Alex Pietrangelo	21	2	7	9	6	William Carrier	25	5	5	10	5
Tomas Nosek	21	4	4	8	0	Nicolas Roy	26	4	6	10	9
Cody Glass	14	3	5	8	4	Tomas Nosek	17	4	6	10	7
Zach Whitecloud	25	2	6	8	10	Keegan Kolesar	21	1	5	6	-1
Keegan Kolesar	23	2	5	7	-3	Brayden McNabb	21	1	5	6	11
Nicolas Roy	24	2	3	5	0	Dylan Coghlan	14	3	2	5	4
William Carrier	27	1	4	5	-5	Zach Whitecloud	26	0	4	4	-1
Ryan Reaves	19	1	2	3	-2	Nicolas Hague	27	1	2	3	1
Mattias Janmark	6	1	1	2	4	Mattias Janmark	9	0	3	3	1
Brayden McNabb	20	1	1	2	-1	Dylan Sikura	4	2	0	2	1
Dylan Coghlan	15	0	1	1	-7	Cody Glass	13	1	1	2	2
Nick Holden	9	0	1	1	1	Ryan Reaves	18	0	2	2	2
Dylan Sikura	2	0	0	0	-1	Peyton Krebs	2	0	1	1	1
Tomas Jurco	2	0	0	0	-1	Nick Holden	8	0	1	1	2
Peyton Krebs	2	0	0	0	0	Tomas Jurco	6	0	1	1	1
Patrick Brown	3	0	0	0	0	Patrick Brown	1	0	0	0	0

# **GOALTENDERS HOME/ROAD**

<u>HOME</u>	<u>GP</u>	<u>W</u>	_ <u>L</u> _	OTL	<u>GAA</u>	TOI	<u> </u>	<u> </u>	SHO	TGA	TSA	<u>PIM</u>
Marc-Andre Fleury	17	13	4	0	2.01	1014:57	432	0.927	2	466	34	2
Robin Lehner	11	8	1	2	2.3	676:49	266	0.911	0	292	26	0

ROAD	GP	W	L	OTL	GAA	TOI	SV	SV%	SHO	TGA	TSA	PIM
Marc-Andre Fleury	19	13	6	0	1.96	1131:39	486	0.929	4	37	523	0
Robin Lehner	8	5	3	0	2.26	478:30	195	0.915	1	18	213	0
Oscar Dansk	1	1	0	0	3.91	61:25	25	0.862	0	4	29	0
Logan Thompson	1	0	0	0	0	8:15	2	1	0	0	2	0



# **HIGHS AND LOWS**

# TEAM STREAKS

STREAK

Winning Losing Points Earned Winning, Home Losing, Home Winning, Road Losing, Road

### 2020-21 SEASON

10 (April 9-28, 2021) 3 (March 31- April 3, 2021) 10 (April 9-28, 2021) 7 (April 9 - May 8, 2021) 3 (March 31- April 3, 2021) 5 (April 12-24, 2021) 2 (2x, last March 21-25, 2021)

### FRANCHISE RECORD

10 (April 9-28, 2021) 5 (March 23-30, 2019) 13 (12-0-1, Dec. 17, 2017 - Jan. 2, 2018) 8 (Oct. 15, 2017 - Nov. 24, 2017) 5 (Jan. 21, 2019 - Feb. 14, 2019) 5 (April 12-24, 2021) 5 (Nov. 7-25, 2019)

# SINGLE-GAME RECORDS

RECORD

Most Goals For
Most Goals Allowed
Largest Win Margin
Largest Loss Margin
Most Shots For
Most Shots Allowed
Fewest Shots For
Fewest Shots Allowed
Most SH Goals For
Most SH Goals Allowed

### 2020-21 SEASON

7 (April 9, 2021 vs. ARI) 6 (May 3, 2021 at MIN) 6 (May 12 at SJS) 4 (March 25, 2021 at COL) 51 (2x, last April 16, 2021 at ANA) 39 (Feb. 20, 2021 at COL) 19 (March 25, 2021 at COL) 14 (April 11, 2021 vs ARI) 1 (4x, last May 8, 2021 vs. SJS) 1(2x, last May 7, 2021 vs STL)

### FRANCHISE RECORD

8 (Nov. 27, 2018 at CHI) 8 (2x, last March 14, 2018 vs. NJD) 7 (2x last April 26, 2018 vs SJS) 6 (2x, last April 7, 2018 at CGY) 56 (April 13, 2018 vs. LAK) 49 (Oct. 21, 2017 vs. STL) 17 (Dec. 12, 2018 at NYI) 14 (April 11, 2021 vs ARI) 2 (Oct. 4, 2019 at SJS) 1 (12x, last May 7, 2021 vs STL)

# SINGLE-PERIOD RECORDS

RECORD

Most Goals For Most Goals Allowed Most Shots For Most Shots Allowed Fewest Shots For Fewest Shots Allowed

### 2020-21 SEASON

4 (5x, last April 9 vs. ARI, First Period) 4 (2x, last March 25 at COL, Second Period) 24 (March 21 at LAK, Third Period) 20 (March 3 vs. MIN, Third Period) 4 (3x, last April 11, 2011 vs. ARI, Third Period) 3 (5x, last May 8 vs. STL, First Period)

### FRANCHISE RECORD

5 (March 9 at VAN, First Period) 5 (2x, last Nov. 19, 2018 at CGY, First Period) 26 (Jan. 15, 2019 at WPG, Second Period) 21 (Oct. 6, 2017 at DAL, Second Period) 2 (Nov. 7, 2017 at MTL, First Period) 1 (3x, last March 1 vs. LAK, Third Period)

# INDIVIDUAL STREAKS

STREAK Goals

Assists Points

### 2020-21 SEASON

4 (Tuch - March 1-6, 2021) 7 (Pacioretty - April 14-28, 2021) 10 (Stone - March 1-19, 2021)

### FRANCHISE RECORD

5 (Karlsson - Nov. 16-25, 2017; Haula Jan. 23- Feb. 4, 2018) 7 (Pacioretty - April 14-28, 2021; Stastny - Jan. 12-Feb. 2, 2019) 10 (Stone - March 1-19, 2021)

# GOALTENDING RECORDS/STREAKS

**STREAK** 

Most Saves, Game Win Streak Losing Streak

# 2020-21 SEASON

36, 2x last Marc-Andre Fleury vs. MIN (March 3, 2021) 9, Marc-Andre Fleury (April 11 - May 12, 2021) 3, Marc-Andre Fleury (March 31-April 7, 2021)

### FRANCHISE RECORD

45, Marc-Andre Fleury at DAL (Oct. 6, 2017) 9, Marc-Andre Fleury (April 11 - May 12, 2021) 6, Malcolm Subban (Oct. 10-Nov. 25, 2019)

# INDIVIDUAL HIGHS, GAME

**RECORD** 

Goals Assists Points PIMs Shots

# 2020-21 SEASON

3 (3x, last Smith - May 8, 2021 vs. STL) 5 (Stone - March 1, 2021 vs. MIN) 5 (Stone - March 1, 2021 vs. MIN) 15 (Stephenson - March 31, 2021 vs. LAK) 9 (Theodore - April 7, 2021 at STL)

# FRANCHISE RECORD

3 (8x, last Smith - May 8, 2021 vs. STL) 5 (Stone - March 1, 2021 vs. MIN) 5 (2x, last Stone - March 1, 2021 vs. MIN) 17 (2x, last Merrill- 10/28/18 vs. OTT) 11 (2x, last Marchessault - Feb. 13, 2020 vs STL)



May 1, 2014 - MGM and AEG break ground on a new hockey-ready arena in the heart of the Las Vegas Strip.

Feb, 10, 2015 - Bill Foley and staff launch a ticket drive to gauge fan interest in an NHL team.

March 23, 2015 - Over a month after the drive was launched, the "Vegas Wants Hockey" ticket drive meets its goal of 10,000 season ticket deposits.

*June 24, 2015* - Commissioner Gary Bettman announces that the NHL will accept applications for expansion.

*July 20, 2015* - The NHL receives two applications for expansion: Las Vegas and Quebec City.

Feb. 8, 2016 - Deposits on season tickets reach 14,000, theoretically filling 80 percent of T-Mobile Arena.

*April 6, 2016* - T-Mobile Arena opens with a concert featuring Las Vegas natives The Killers and Wayne Newton.

June 22, 2016 - The NHL Board of Governors unanimously vote to make Las Vegas the NHL's 31st team.

*July 13, 2016* - George McPhee is named the President of Hockey Operations & General Manager of the newest NHL team.

Oct. 3, 2016 - Kerry Bubolz is named the President and Chief Operating Officer, overseeing the business side of the team.

Oct. 5, 2016 - Ground is broken on the team's practice facility in downtown Summerlin.

*Nov.* 22, 2016 - 5,000 people fill Toshiba Plaza in front of T-Mobile Arena as the team's name was announced: Vegas Golden Knights.

March 6, 2017 - Reid Duke signed an entry-level contract, becoming the first-ever Vegas Golden Knight.

April 13, 2017 - Gerard Gallant is announced as the first-ever coach in team history.

May 23, 2017 - The Vegas Golden Knights reached a television rights agreement with AT&T SportsNet, making it the television home for the Golden Knights.

*June 21, 2017* - The Golden Knights announce their Expansion Draft selections during the NHL Awards Show in front of more than 10,000 fans at T-Mobile Arena.

June 27, 2017 - The team's inaugural development camp begins with 44 players at the Las Vegas Ice Center.

Aug. 14-19, 2017 - Golden Knights staff and players embark on a road trip through the team's television distribution area, making stops in Idaho, Montana and Utah before returning to Las Vegas.

*Aug. 28, 2017 -* Vegas Golden Knights staff members move into the recently completed City National Arena.

Sept. 7, 2017 - Rookies report for the first-ever Golden Knights Rookie Camp.

Sept. 12-13, 2017 - The Vegas Golden Knights travel to Los Angles for two rookie games. The team split their two contests against the Kings.

Sept. 14, 2017 - Veterans report for the Golden Knights Training Camp.

Sept. 17, 2017 - The Vegas Golden Knights capture first preseason victory in a 9-4 win at the Vancouver Canucks.

Sept. 26, 2017 - The Vegas Golden Knights play first preseason game at T-Mobile, but lose 3-2 in overtime to the Los Angeles Kings.

Oct. 6, 2017 - The Vegas Golden Knights capture first regular season victory in a 2-1 win at the Dallas Stars.

Oct. 10, 2017 - The Vegas Golden Knights capture their first victory at T-Mobile Arena with a 5-2 win over the Arizona Coyotes and become the first expansion franchise to start a season 3-0-0.

Oct. 17, 2017 - The Vegas Golden Knights win five of their first six games, becoming only the second team in NHL history to accomplish that feat during its inaugural season.



Oct. 27, 2017 - A day of milestones: the Vegas Golden Knights defeat the Colorado Avalanche 7-0 and post the team's first shutout in franchise history. The game marks the end of the team's first-ever homestand, where they finish with a 6-1-0 record. The Golden Knights become the first club in NHL history to win eight of its first nine games in its inaugural NHL season and the team collects its fifth straight victory, which matched the longest winning streak by a team at any point in its first season, joining the 1926-27 Rangers and 1979-80 Oilers.

*Nov. 22, 2017* - Vegas matches the NHL record for most wins by a team through the first 20 games of its inaugural season with its win over Anaheim, joining the Montreal Canadiens (1917-18) with 13 victories.

Nov. 24, 2017 - The Vegas Golden Knights defeat the San Jose Sharks 5-4 in overtime, giving Vegas its eighth consecutive victory at T-Mobile Arena, becoming the second team in NHL history to go 8-0-0 at home during any point in their inaugural season, joining the Toronto Arenas (1917-18).

Nov. 25, 2017 - The Vegas Golden Knights defeat the Arizona Coyotes and record their second five-game winning streak during the 2017-18 season. The win also gives the Golden Knights their 15th victory on the year and the team established an NHL record for fewest games to earn 15 wins by a team in its inaugural season (22 GP), besting the mark of 25 games set by the New York Rangers (1926-27).

*Dec. 3, 2017* - The Vegas Golden Knights capture their 10th victory at T-Mobile Arena with 3-2 overtime win against the Arizona Coyotes, becoming the first franchise in NHL history to win 10 of its first 12 home games in its inaugural season.

Dec. 14, 2017 - The Vegas Golden Knights capture their 20th win with a 2-1 victory over the Pittsburgh Penguins, establishing an NHL record for fewest games (31) to reach the 20-win mark by a club in its inaugural season

Dec. 27, 2017 - The Vegas Golden Knights extend their point streak to 10 games (9-0-1), including five consecutive wins, after defeating the Anaheim Ducks, establishing an NHL record for the longest point streak by a team in its inaugural season, eclipsing the mark of nine games set by the Panthers in 1993-94 (5-0-4). Also with the win, the Golden Knights establish an NHL record for fewest games (35 GP) to reach 50 points by a team in its inaugural season, besting the mark of 40 contests set by the Rangers in 1926-27 (22-12-6, 50 points).

Dec. 28, 2017 - The Vegas Golden Knight set an NHL record for fewest games (36 GP) to reach 25 wins by a team in its inaugural season after defeating the Los Angeles Kings 3-2 in overtime, establishing the longest win streak by an NHL team (six) in its inaugural season and extends their point streak to 11 games (10-0-1)

Dec. 31, 2017 - William Karlsson leads the Vegas Golden Knights by recording the first hat trick in franchise history and the team closes out calendar year with a 6-3 victory over the Toronto Maple Leafs, finishing the month of December with a an 11-1-1 record and a league-best 23 points. The 11 wins by Vegas are the most wins in a calendar month by a team in its inaugural season, besting the New York Rangers, who were 8-1-2 (18 points) in January 1927, the Hartford Whalers, who were 8-5-1 (17 points) in December 1979, and the Golden Knights previous record for wins in a month when Vegas was 8-3-0 (16 points) in October of this year.

Jan. 2, 2018 - The Golden Knights shut out the Nashville Predators 3-0 and extend their winning streak to eight games. Vegas becomes second team in the NHL to have an eight-game winning streak during the 2017-18 year, joining the LA Kings, and becomes the first major North American professional sports franchise to win eight straight games at any point in its inaugural campaign since the NBA's Denver Nuggets in 1976.

Jan. 7, 2018 - The Golden Knights capture a 2-1 win over the New York Rangers and finish the first half of the season with a 29-10-2.

Jan. 14, 2018 - 10,000 fans attend the Vegas Golden Knights first-ever "Fan Fest" on Fremont Street in Downtown Las Vegas where players signed autographs and took pictures with fans before being introduced on the 3rd Street Stage. The event was originally scheduled in October but after the mass shooting that occurred on October 1, it was rescheduled to January.

Jan. 27, 2018 - Goaltender Marc-Andre Fleury stops 14 consecutive shots to win the save streak competition during the NHL All-Star skills competition.

Jan. 28, 2018 - Vegas Golden Knights Head Coach Gerard Gallant, forward James Neal and goaltender Marc-Andre Fleury help lead the Pacific Division to victory in the NHL All-Star game.



Feb. 1, 2018 - The Vegas Golden Knights capture their 34th win of the season with a 3-2 overtime victory over the Winnipeg Jets, establishing an NHL record for most wins by a team in its inaugural season.

Feb. 21, 2018 - The Golden Knights establish an NHL record for most points by a team in its inaugural season after capturing their 84th point with a victory over the Calgary Flames. The team also improves to 23-5-2 at T-Mobile Arena and pass the 1979-80 Hartford Whalers for the most home wins by a team in its inaugural season.

March 10, 2018 - With a 2-1 shootout victory over the Buffalo Sabres, the Golden Knights improve to 20-12-3 on the road and set the record for most road wins by a team in its inaugural season in league history, passing the Mighty Ducks of Anaheim (1993-94).

March 12, 2018 - Vegas Golden Knight's goaltender Marc-Andre Fleury becomes the 13th goalie in NHL history to capture 400th career victory as Vegas defeats the Philadelphia Flyers, 3-2.

March 18, 2018 - Vegas Golden Knight's goaltender Marc-Andre Fleury captures 401st career victory and 48th career shutout while forward William Karlsson records his second career hat trick and becomes the 11th player in the NHL's expansion era (since 1967-68) to record multiple hat tricks while playing for a team in its inaugural season, and just the eighth with a natural hat trick, as Vegas defeats the Calgary Flames, 4-0.

March 22, 2018 - Vegas became the first team in NHL history to reach the 100-point mark in its inaugural season. The previous benchmark to reach the century mark took three seasons, set by the Oilers in 1981-82 and four campaigns for a team that did not merge from the WHA (a mark set by the Islanders in 1975-76).

March 26, 2018 - The Vegas Golden Knights defeated the Colorado Avalanche to become the third expansion team since 1968-69 – and first to start from scratch – to clinch a berth in the Stanley Cup Playoffs. In 1979-80, the Hartford Whalers and Edmonton Oilers each reached the postseason after joining the NHL from the World Hockey Association. In addition to the Golden Knights, Oilers and Whalers, only four other expansion clubs from any of the four North American professional sports leagues qualified for the playoffs. The four other expansion clubs to reach the playoffs – all from the NBA – are the 1966-67 Chicago Bulls, 1976-77 Denver Nuggets, 1976-77 San Antonio Spurs and 2002-03 New Orleans Hornets. The Nuggets and Spurs joined from the defunct

American Basketball Association, while the newly-formed Bulls were part of an eight-team playoff bracket in a 10-team league. The Hornets, meanwhile, relocated from Charlotte but are considered an expansion franchise by the NBA.

March 31, 2018 - Vegas defeats San Jose and becomes the first modern-era expansion team from any of the four North American professional sports leagues to start from scratch and finish first in its division (excluding mergers and all-expansion divisions).

April 7, 2018 - The Golden Knights finish their inaugural regular season with a record of 51-24-7 and 109 points.

April 11, 2018 - The Golden Knights capture their first postseason victory in franchise history. Vegas became the first team in NHL history to win its playoff debut in its inaugural season when facing a non-first-year team. The Golden Knights joined the Rangers (1927), Blues (1968) and Kings (1968) as the only teams to post a playoff shutout in their inaugural NHL season. The Rangers and Blues also achieved the feat in their postseason debut.

April 13, 2018 - The Golden Knights take a 2-0 series lead over the Los Angeles Kings. They became the third team in NHL history to win a playoff game requiring multiple overtimes in its inaugural season. Vegas also became the fifth franchise in NHL history to win each of their first two playoff games and just the second to do so in its inaugural season.

April 17, 2018 - The Golden Knights become just the third team from the NHL, NBA and MLB to complete a four-game sweep to win their first-ever playoff series — and the first to do so in their inaugural season.

April 26, 2018 - The Golden Knights capture their fifth consecutive victory of the 2018 Stanley Cup Playoffs with a 7-0 win over the San Jose Sharks, becoming the first NHL team ever to win its first five postseason games.

May 6, 2018 - The Golden Knights become just the third franchise in NHL history to win multiple series in its inaugural season after defeating the San Jose Sharks 3-0 in Game 6 of the 2018 Stanley Cup Playoffs Second Round. Vegas holds an 8-2 record through its first 10 playoff games – the best record through a franchise's first 10 postseason contests in NHL history.



May 20, 2018 - The Golden Knights become the sixth team in NHL history to reach the Stanley Cup Final in its first playoff appearance – and the third to do so in its inaugural season after defeating the Winnipeg Jets in five games.

May 28, 2018 - The Golden Knights take a 1-0 series lead over the Washington Capitals in the Stanley Cup Final following 6-4 victory at T-Mobile Arena.

*June 7, 2018* - The Golden Knights fall to the Washington Capitals in Game 5 of the Stanley Cup Final following a 4-3 loss at T-Mobile Arena.

June 13, 2018 - An estimated crowd of 7,500 stand under the canopy covering Fremont Street as the Golden Knights held a "Stick Salute to Vegas and Our Fans" event to thank fans for their support during the Golden Knights inaugural season.

June 20, 2018 - Four members of the Vegas Golden Knights – defenseman Deryk Engelland, center William Karlsson, head coach Gerard Gallant and general manager George McPhee – received awards in recognition of achieving the greatest season by an expansion team in major pro sports history, both on and off the ice.

June 26, 2018 - The team's second development camp, and first at City National Arena, begins with 42 players.

July 18, 2018 - Nate Schmidt, Ryan Reaves, Brayden McNabb and James Neal represent the Vegas Golden Knights as the team was up for "Best Moment" at the ESPYs.

Aug. 6-10, 2018 - Golden Knights staff and players embark on the second annual road trip through the team's television distribution area, making stops in Reno, Nevada; Boise, Idaho; Jackson, Wyoming; and Salt Lake City, Utah before returning to Las Vegas.

Aug. 16, 2018 - Pierre-Edouard Bellemare and William Karlsson partake in the NHL European Media Tour in Stockholm, Sweden.

Sept. 6, 2018 - Rookies report for Golden Knights Rookie Camp.

Sept. 8-11, 2018 - The Golden Knights host the 2018 Vegas Rookie Faceoff presented by NextGen at City National Arena. The Anaheim Ducks, Arizona Coyotes, Colorado Avalanche, Los Angeles Kings and San Jose Sharks all take part and Vegas was 2-1 in the three-day event, defeating the Avalanche, 7-6, on Sept.

8 and the Kings, 7-2, on Sept. 11. The team's only loss came on Sept. 9 against the Sharks, falling 5-4. Gage Quinney led the Golden Knights with seven points (3G, 4A) in three games.

Sept. 11, 2018 - The Vegas Golden Knights Inaugural Charity Golf Classic is played at Bear's Best Las Vegas.

Sept. 13, 2018 - Veterans report for the Golden Knights Training Camp.

*Sept. 30, 2018* - The Golden Knights wrap up the preseason with a 5-2 win over the San Jose Sharks and finish the exhibition schedule with a 6-1-0 record.

Oct. 1, 2018 - The Golden Knights join the community in remembrance of the 1 October tragedy one year ago by visiting command and dispatch centers, Mandalay Bay and the Las Vegas Convention and Visitors Authority.

Oct. 2, 2018 - The Nevada Department of Motor Vehicles and Golden Knights release a VGK branded "Vegas Born" license plate.

Oct. 4, 2018 - The Vegas Golden Knights drop their season opener at T-Mobile Arena, falling to the Philadelphia Flyers, 5-2.

Oct. 6, 2018 - Vegas captures its first victory of the season, a 2-1 shootout win at the Minnesota Wild.

Oct. 18, 2018 - The Golden Knights host their annual Season Ticket Member Appreciation Event at Mandalay Bay Resort & Casino.

Oct. 20, 2018 - Marc-Andre Fleury passes Glenn Hall for sole possession of 10th place on the NHL's all-time wins list with 408 career victories.

Oct. 28, 2018 - After starting the month with a 1-6-0 record, the Golden Knights win four of five games at T-Mobile Arena, including a 4-3 overtime victory against the Ottawa Senators. Jonathan Marchessault sealed the victory after scoring the 15th penalty-shot goal in overtime in league history, with Vegas becoming the 13th different franchise to have such a tally (NSH and ANA have two each).

*Nov.* 3, 2018 - Marc-Andre Fleury makes 34 saves en route to his 50th career shutout as Vegas defeats Carolina, 3-0.



*Nov.* 11, 2018 - The Golden Knights play their 100th game as a franchise, but fall at the Boston Bruins, 4-1.

*Nov.* 26, 2018 - Marc-Andre Fleury earns the NHL's Second Star of the Week after stopping 81 of the 83 shots he faced, going 3-0-0 with a 0.65 goals-against average, .976 save percentage and two shutouts to lift the Golden Knights (12-12-1, 25 points) into third place in the Pacific Division.

*Nov.* 27, 2018 - The Vegas Golden Knights post a franchise-best eight goals at the Chicago Blackhawks. Vegas spread out the goals, scoring three in the first and second periods, each, and finishing with two goals in the third.

Dec. 1, 2018 - Marc-Andre Fleury earns the NHL's Third Star of November after leading the NHL with nine wins and four shutouts in November (13 GP), compiling a record of 9-4-0 with a 2.32 goals-against average and .920 save percentage to backstop the Golden Knights (14-12-1, 29 points) to a 9-6-0 month.

*Dec. 6, 2018* - William Karlsson collects an assist and becomes the first Golden Knights player to reach the 100-point mark (112 games).

*Dec. 14, 2018 -* Jonathan Marchessault records an assist to become the fastest player in Golden Knights history to record 100 points (111 games).

*Dec. 20, 2018* - Marc-Andre Fleury passes Tony Esposito for sole possession of ninth place on the NHL's all-time wins list with 424 career victories.

Dec. 30, 2018 - The Golden Knights (23-15-4) defeat Arizona, 5-1, and become the first franchise in NHL history to accumulate 50 or more points before Jan. 1 in each of their first two seasons. Vegas posted a 26-9-2 (54 points) record by Dec. 31, 2017.

Jan. 6, 2019 - Max Pacioretty becomes the the 30th different player in 2018-19 to register consecutive game-winning goals. Only one other Golden Knights player has registered the game-winning goal in consecutive team games: James Neal, who did so in the first three games in franchise history from Oct. 6-10, 2017.

Jan. 8, 2019 - The Golden Knights win their season-high seventh straight game and record a point in 10 straight games with a 4-2 win over the Rangers. Marc-Andre Fleury has collected a point in his last 12 starts (9-0-3), the third longest point streak of his career. Vegas also extends its home point streak to 12 games (12-0-2 since Nov. 23), which is tied for the longest in franchise history.

*Jan.* 12, 2019 - Alex Tuch extends his point streak to nine games (3G, 8A - 11P), the longest such stretch in franchise history.

*Jan.* 17, 2019 - The 2019 Knight To Remember Gala is held at World Market Center Pavilions.

*Jan.* 19, 2019 - Jonathan Marchessault scores the third hat trick in team history as Vegas defeats Pittsburgh, 7-3.

Jan. 25-26, 2019 - Marc-Andre Fleury makes fourth career all-star appearance, representing the Golden Knights at the 2019 NHL All-Star Weekend in San Jose, CA.

Feb. 26, 2019 - Marc-Andre Fleury records 30th win of the season, the ninth time in his career he has had a season with 30 victories.

Feb. 28 - March 6, 2019 - Marc-Andre Fleury records a career-high shutout streak of 200:41.

March 4, 2019 - Marc-Andre Fleury is named the NHL's First Star of the Week after going 3-0-0 with a 0.33 goals-against average and a .987 save percentage.

*March 9, 2019* - Marc-Andre Fleury makes 29 saves and moves into sole possession of eighth place all-time, passing Jacques Plante, after collecting his 438th regular-season victory.

March 17, 2019 - The Golden Knights earns their 40th win of the season with a 6-3 victory over Edmonton.

March 29, 2019 - Vegas clinches a spot in the 2019 Stanley Cup Playoffs, becoming the seventh team in NHL history to make the playoffs in each of its first two seasons, joining Edmonton as the only team to do it in the post-expansion era.



March 30, 2019 - The Golden Knights fall in overtime at the San Jose Sharks, but collect their 200th point as a franchise, becoming the fastest team in league history to collect their 200th standings point.

April 4, 2019 - The Golden Knights fall to the Arizona Coyotes, 4-1, in the final home game of the 2018-19 season. Following the game the Golden Knights announce regular season award winners. For the second year in a row, Deryk Engelland receives the Vegas Strong Service Award for his outstanding work in the Las Vegas community. Ryan Reaves earns the Seventh Player Award presented by GEICO as the player who most exceeded expectations during the 2018-19 campaign after setting career-highs in goals, assists, points, game-winning goals and shots on net. Finally, Marc-Andre Fleury and Cody Eakin share the honor of the First Star Award for having the most three stars appearances on home ice this season.

*April 6, 2019* - The Golden Knights finishes their second season with an overall record of 43-32-7 (93 points) following a 5-2 loss at Los Angeles.

August 7, 2019 - The Vegas Golden Knights renewed its affiliation agreement with the ECHL's Fort Wayne Komets.

Aug. 5-9, 2019 - Golden Knights staff and players embark on the third annual road trip through the team's television distribution area, making stops in Idaho Falls, Idaho; Billings, Montana; Casper, Wyoming; and St. George, Utah before returning to Las Vegas.

*Aug. 15, 2019 -* William Karlsson partakes in the NHL European Media Tour in Stockholm, Sweden.

Sept. 4, 2019 - The Vegas Golden Knights Foundation Inaugural Charity Golf Classic is played at TPC Summerlin.

Sept. 5, 2019 - Rookies report for Golden Knights Rookie Camp.

Sept. 7-10, 2019 - The Golden Knights participate in the 2019 Anaheim Rookie Faceoff at Great Park Ice and FivePoint Arena.

Sept. 12, 2019 - Veterans report for Golden Knights Training Camp.

Sept. 15, 2019 – The Golden Knights win in their first preseason game of the 2019-20 season, Max Pacioretty scores three goals against Coyotes in 6-2 victory.

Sept. 29, 2019 - The Golden Knights wrap up the preseason with a 5-1 win over the San Jose Sharks and finish the exhibition schedule with a 5-2-0 record. Max Pacioretty finished with a league-best 10 points (4G, 6A) during the preseason after appearing in four exhibition games for Vegas.

Oct. 1, 2019 - The Golden Knights join the community in remembrance of the 1 October tragedy two years ago by hosting private practice and lunch for invited guests who were affected by the events on October 1, 2017.

Oct. 2, 2019 - The Golden Knights win in their season opener, defeating the San Jose Sharks, 4-1, at T-Mobile Arena. Cody Glass, the first draft pick in franchise history, became the fifth player in franchise history to score in his Vegas debut. At 20 years, 184 days, he became the youngest player to score a goal for the club while also becoming the first player to appear in a regular-season contest with the franchise after being drafted by them.

Oct. 4, 2019 – Marc-Andre Fleury appears in his 800th NHL game. The Golden Knights play in their ninth consecutive regular season/playoff game against San Jose, defeating the Sharks 5-1. Only three other teams in NHL history have contested nine straight regular-season/playoff games against the same opponent: Colorado against Minnesota (7 in 2014 Playoffs, 2 in 2014-15), Ottawa against Toronto (7 in 2004 Playoffs, 2 in 2005-06) and Toronto against Detroit (3 in 1942-43, 6 in 1943 Playoffs).

Oct. 6, 2019 - The Golden Knights host their annual Season Ticket Member Appreciation Event at the High Roller.

Oct. 8, 2019 – Mark Stone records three consecutive multi-point games to start the 2019-20 season. First time in his career that he recorded multiple points in three straight games to start a season and only the fourth time in his career he has had at least two points in three consecutive games.

Oct. 19, 2019 – The Golden Knights captured their 100th victory as a franchise with a 3-0 win over the Pittsburgh Penguins, giving Vegas a cumulative record of 100-59-14. It took the organization 173 regular-season games to reach the century mark as they became the fourth franchise in NHL history to achieve the feat in less than 200 games. The only team to do it quicker than the Golden Knights was the original Ottawa Senators, who reached the mark in 165 games.



Oct. 22, 2019 - Marc-Andre Fleury makes 31 saves and moves into sole possession of seventh place all-time, passing Terry Sawchuk after collecting his 446th regular-season victory.

Oct. 27, 2019 – Nicolas Roy becomes the sixth player in franchise history to score in his Vegas debut, as the Golden Knights beat the Anaheim Ducks, 5-2.

Oct. 31, 2019 – Max Pacioretty records his 500th career point (250G, 250A), an assist, in loss to Montreal.

Nov. 19, 2019 – After making an incredible diving save that would be considered the save of the regular season by many pundits, Marc-Andre Fleury becomes the seventh goaltender in NHL history to earn 450 career victories after defeating the Toronto Maple Leafs, 4-2.

Nov. 20, 2019 – The Golden Knights and BT Supplies West Inc. announce long-term partnership agreement to name the new community arena in Henderson, Nevada: "Lifeguard Arena in Henderson".

Nov. 27, 2019 – Max Pacioretty scores the latest goal in team history with 0.3 seconds remaining in regulation to send the Golden Knights to overtime in Nashville. Paul Stastny scored the overtime winner, which was the 700th point of his NHL career. Paul joined his father Peter Stastny (450-789—1,239 in 977 GP) as just the third father-son duo in NHL history to each record at least 700 career regular-season points. The others: Gordie Howe (801-1,049—1,850 in 1,767 GP) and Mark Howe (197-545—742 in 929 GP), as well as Bobby Hull (610-560—1,170 in 1,063 GP) and Brett Hull (741-650—1,391 in 1,269 GP).

Dec. 3, 2019 – Jonathan Marchessault scores three goals in the final frame against the New Jersey Devils, recording his third career hat trick and second as a Golden Knight. It was also the second natural hat trick in his career (first in one period) and the second natural hat trick in team history (William Karlsson vs. CGY - March 18, 2018). Chandler Stephenson became the seventh player in franchise history to score in his Vegas debut, as the Golden Knights beat the Devils, 4-3.

*Dec. 15, 2019* - The Golden Knights play their 200th all-time regular-season game against the Vancouver Canucks at T-Mobile Arena. Jonathan Marchessault scores his 100th career NHL goal.

Dec. 16, 2019 – Forward Max Pacioretty named NHL "First Star" of the week ending Dec. 15, after leading all skaters with eight points (5G, 3A) in four games.

Dec. 27, 2019 – Reilly Smith collects 200th NHL assist against the Anaheim Ducks.

Dec. 31, 2019 - Marc-Andre Fleury makes 26 saves and moves into sole possession of sixth place all-time, passing Curtis Joseph after collecting his 455th regular-season victory.

Jan. 3-4, 2020 – The Golden Knights host "Fortress Invitational" collegiate tournament at T-Mobile Arena featuring Cornell, Ohio St., Army and Providence.

Jan. 10, 2020 – Forward Max Pacioretty named to 2020 NHL All-Star Weekend in St. Louis, MO.

Jan. 15, 2020 – The Golden Knights make coaching changes, name Pete DeBoer the second head coach in franchise history.

*Jan.* 16, 2020 – Pete DeBoer wins in his first game as head coach of the Golden Knights, 4-2, over the Ottawa Senators.

Jan. 25, 2020 - Forward Max Pacioretty helps lead the Pacific Division to victory in the NHL All-Star game, recording one goal and two assists in his first All-Star selection.

Jan. 28, 2020 – The Golden Knights name Steve Spott as an assistant coach.

Feb. 6, 2020 – The Golden Knights purchase AHL franchise membership, apply for franchise relocation to Henderson/Las Vegas, Nevada. Marc-Andre Fleury makes 23 saves and moves into sole possession of fifth place all-time, passing Henrik Lundqvist after collecting his 460th regular-season victory.

Feb. 15, 2020 - Marc-Andre Fleury collects 60th career shutout, tied for 18th all-time.

Feb. 18, 2020 - The 2020 Knight To Remember Gala is held at XS Nightclub inside the Wynn Las Vegas.



Feb. 20, 2020 – Paul Stastny scores his 250th career NHL goal and Alec Martinez becomes the eighth player in franchise history to score in his Vegas debut, as the Golden Knights beat the Tampa Bay Lightning, 5-3.

*Feb.* 22, 2020 – Gage Quinney becomes the first Nevada-born player to appear in a regular season NHL game. The Golden Knights host the 40th anniversary celebration of the "Miracle On Ice" U.S. Olympic Ice Hockey Team that won gold during the 1980 Olympics.

Feb. 23, 2020 – William Karlsson records his third-career hat trick. Shea Theodore scores game-winning goal in overtime and collects his 42nd point of the season, passing Colin Miller's 41 points during the 2017-18 season as the most by a defenseman in franchise history. Patrick Brown becomes the ninth player in franchise history to score in his Vegas debut, as the Golden Knights beat the Anaheim Ducks, 6-5.

Feb. 26, 2020 – Marc-Andre Fleury collects 61st career shutout, tied for 17th all-time. Nick Cousins becomes the tenth player in franchise history to score in his Vegas debut, as the Golden Knights beat the Edmonton Oilers, 3-0.

Feb. 28, 2020 – AHL Board of Governors approves Vegas Golden Knights franchise membership purchase and relocation. The Golden Knights defeat the Buffalo Sabres 4-2, and extend their winning streak to eight games, tying a franchise record. Reilly Smith posts career-high 26th and 27th goals. Robin Lehner earns the win in his debut with the Golden Knights.

Feb. 29, 2020 – Over 4,000 fans showed for the third-annual "Fan Fest" held at the Downtown Las Vegas Events Center.

March 9, 2020 – Shea Theodore tallied the game-winning goal in back-to-back games, first scoring the go-ahead goal at the Calgary Flames (March 8) with 70 seconds left in regulation and then posted his third overtime goal of the season at the Edmonton Oilers. Theodore became the 11th defenseman over the last 21 years (since 1998-99) to score a game-winning goal in consecutive days.

March 12, 2020 – The NHL pauses its season from concerns over the coronavirus, having played 85 percent of the 2019-20 regular-season schedule

May 26, 2020 – The NHL announces its Return To Play plan, beginning with a 24-team playoff in August and officially concluding the regular-season. The Golden Knights finish the abridged 2019-20 season with a record of 39-24-8 and 86 points. The team captures its second division title in three years and finishes third in the Western Conference. Vegas will partake in a Round Robin to determine seeding for the first round of the Stanley Cup Playoffs in August.

May 28, 2020 - The Henderson Silver Knights are born. The Silver Knights' NHL parent club, the Vegas Golden Knights, shared the team name, logo and brand story during a one-hour live show on KSNV NBC Las Vegas that was also streamed across their social platforms on Facebook, Twitter, YouTube and Twitch. The announcement comes after Black Knight Sports and Entertainment, LLC, who also own and operate the Golden Knights, purchased an AHL membership in February 2020.

June 8, 2020 – The NHL announces the league's transition to Phase 2 of its Return To Play plan. Teams are permitted to reopen their training facilities and allow players to participate in individualized training activities in small groups on a voluntary basis.

July 10, 2020 – The NHL, NHLPA officially approve the Return To Play agreement and also extend the Collective Bargaining Agreement through at least 2025-26. The Stanley Cup Playoffs will begin with a qualifying round on August 1 in Toronto and Edmonton, which serve as the hub cities for the Eastern and Western Conferences, respectively. The Vegas Golden Knights will open the Round Robin against Dallas on August 3 at Rogers Place in Edmonton.

July 13, 2020 – Phase 3 of the NHL's Return To Play plan begins and 33 players report for the Golden Knights' playoff training camp.

July 26, 2020 - The team travels to Edmonton, Alberta for the 2020 Stanley Cup Qualifiers and 2020 Stanley Cup Playoffs.

August 8, 2020 – Vegas defeats Colorado, 4-3, in overtime to lock down the No. 1 seed in the Western Conference for the 2020 Stanley Cup Playoffs.

*August 12, 2020* - The Vegas Golden Knights renewed its affiliation agreement with the ECHL's Fort Wayne Komets.



August 13, 2020 - VGK and AT&T SportsNet host second annual Charity Knight telecast and raised over \$250,000 benefit the Vegas Golden Knights Foundation

August 18, 2020 – The Golden Knights knock off the Chicago Blackhawks, 4-3, in Game 5 of the 2020 Stanley Cup Playoffs First Round to advance to the second round for the second time in franchise history.

August 21, 2020 – The Henderson Silver Knights announce a radio partnership with Lotus Broadcasting and that all Silver Knights games will be broadcast live on 1230 The Game (KLAV).

August 31, 2020 – The Henderson Silver Knights announce hiring of Manny Viveiros, who will serve as the team's first head coach.

September 4, 2020 – The Golden Knights defeated the Vancouver Canucks, 3-0, in Game 7 of the 2020 Stanley Cup Playoffs Second Round to advance to the Western Conference Final for the second time in franchise history.

September 15, 2020 – The Golden Knights return to Las Vegas after falling to the Dallas Stars in the Western Conference Final, ending their stay in the Edmonton bubble.

October 1, 2020 - The Golden Knights join the community in remembrance of the 1 October tragedy two years ago by hosting a blood drive at T-Mobile Arena and select players visited multiple police precincts around Las Vegas.

October 2, 2020 - Vegas goes gold! The Golden Knights and adidas unveiled today an all-new gold jersey which will serve as the team's official third jersey and is added to the current rotation.

October 3, 2020 – Vegas signs goalie Robin Lehner to a five-year contract extension.

October 4-10 - Vegas takes on Montana! Members of the Golden Knights front office, broadcasting and entertainment teams travel to Rock Creek Cattle Company in Deer Lodge, Montana to prep for the 2020 NHL Entry Draft and are on location for the draft, which takes place virturally, and the opening of free agency.

October 6, 2020 - The Vegas Golden Knights select forward Brendan Brisson in the first round (29th overall) of the 2020 NHL Entry Draft.

October 7, 2020 - Vegas drafts five more players in rounds 2-7 of the 2020 NHL Entry Draft.

October 12, 2020 – The Golden Knights sign prized free agent defenseman Alex Pietrangelo to a seven-year contract. Pietrangelo was the captain of the 2019 Stanley Cup Champion St. Louis Blues.

November 9, 2020 – The Henderson Silver Knights unveil inaugural jerseys during "Jersey Knight" which was a live-streamed special that was televised on KSNV-NBC in Las Vegas and across the HSK and Vegas Golden Knights content networks.

November 10, 2020 – The Silver Knights and City of Henderson announce the opening of Lifeguard Arena, which will serve as the practice facility for the American Hockey League team.

November 16, 2020 – The Vegas Golden Knights and adidas unveil all-new reverse retro jersey. The predominantly red jersey, which is the first VGK jersey to sport the secondary logo across the crest, pays homage to the teams and players that paved the way in Vegas while breaking new ground for the Knights.

*November 23, 2020* - Head Coach Pete DeBoer and select Golden Knights players distribute Thanksgiving meals with HELP of Southern Nevada.

December 22, 2020 - Defenseman Deryk Engelland becomes the first player to retire as a Golden Knight and transitions to the Vegas Golden Knights Foundation to serve as the Special Assistant to the Owner.

December 23, 2020 - The NHL announces the Golden Knights 2020-21 regular-season schedule.

January 4, 2020 - The Vegas Golden Knights open their fourth training camp at City National Arena as 40 players take the ice.

January 11, 2021 - The NHL announces a new event for the 2020-21 regular season, the NHL Outdoors at Lake Tahoe™, with the Colorado Avalanche and the Vegas Golden Knights on Feb. 20. and the Philadelphia Flyers against the Boston Bruins on Feb. 21.

January 14, 2021 - The Vegas Golden Knights win their season opener at T-Mobile Arena, 5-2, over the Anaheim Ducks.



January 26, 2021 - General Manager Kelly McCrimmon coaches the team behind the bench with the Vegas coaching staff self-isolating due to COVID-19 protocols. Vegas earns a point in the 5-4 overtime loss to St. Louis.

February 20, 2021 - The Vegas Golden Knights appear in the franchise's first outdoor game, falling to the Colorado Avalanche 3-2 in Lake Tahoe.

March 1, 2021 - The Vegas Golden Knights welcome back fans at T-Mobile Arena for the first time since March 3, 2020 with 15% capacity. Vegas topped Minnesota, 5-4, in overtime as Mark Stone collected a franchise-best five assists, all primary, in the win.

March 10, 2021 - Dylan Coghlan becomes the first defenseman in franchise history to record a hat trick, scoring all three goals in the team's 4-3 loss in Minnesota.

March 30, 2021 – The Henderson Event Center is officially known as the Dollar Loan Center after DLC secures the naming rights of the 6,000-seat multi-purpose venue on Green Valley Parkway.

April 11, 2021 - Marc-Andre Fleury ties Ed Belfour for fourth place on all-time NHL wins list with 484 total wins after 1-0 victory over Arizona.

*April 14, 2021* - Marc-Andre Fleury passes Ed Belfour for sole possession of fourth place on all-time NHL wins list with 485 total wins after 6-2 victory in Los Angeles.

April 21, 2021 - VGK and AT&T SportsNet host third annual Charity Knight telecast and raise funds to benefit the Vegas Golden Knights Foundation.

April 28, 2021 - The Golden Knights defeat the Colorado Avalanche, 5-2, and extend their winning streak to ten games, a franchise record.

May 1, 2021 - Marc-Andre Fleury ties Roberto Luongo for third place on all-time NHL wins list with 489 total wins after 3-2 overtime victory in Arizona.

May 5, 2021 - Marc-Andre Fleury passes Roberto Luongo for sole possession of third place on all-time NHL wins list with 490 total wins after 3-2 overtime victory in Minnesota.

May 7, 2021 - The Vegas Golden Knights defeat the St. Louis Blues, 4-3, in overtime to secure a perfect 9-0 record in overtime during the regular season.


May 8, 2021 - Reilly Smith records his first-career hat trick in 4-1 win over the Blues.

May 11, 2021 - Chairman and CEO Bill Foley and the Vegas Golden Knights purchase an expansion franchise from the Indoor Football League. The team announces it will play its home games at the Dollar Loan Center beginning in the 2022 IFL season.

May 12, 2021 - The Vegas Golden Knights win their final game of the regular season, 6-0, over the San Jose Sharks, becoming the only team to reach the 40-win total during 2020-21 season. Marc-Andre Fleury and Robin Lehner are recognized by the NHL as winners of the William M. Jennings Trophy after allowing a League-low 124 goals against.

May 13, 2021 - The NHL announces the full schedule for the First Round of the 2021 Stanley Cup Playoffs, with the Vegas Golden Knights matching up against the Minnesota Wild.





**VEGAS GOLDEN KNIGHTS** 



# **ROUND 1 - MINNESOTA**



# By The Numbers: Golden Knights vs. Wild Preview By Gordon Weigers VegasGoldenKnights.com

The Vegas Golden Knights return to the Stanley Cup Playoffs for the fourth time in four seasons as they gear up to face the Minnesota Wild in the opening round.

Vegas and Minnesota collided eight times during the regular season and the head-to-head served as foreshadowing for what should be a tight, intense series. The Golden Knights will have the home crowd behind them as the series kicks off Sunday at 12 p.m. at T-Mobile Arena.

Before the puck drops, it's time to brush up on the stats the came out of the back-and-forth regular-season series between two of the top teams in the Honda West Division:

- 3- Vegas picked up three wins against the Wild during the regular season. That was the lowest win total for the Golden Knights in head-to-head series in 2020-21.
- 5- Mark Stone registered five assists on March 1 against the Wild at T-Mobile Arena.
- 6- Three different players posted six points for Vegas against Minnesota this year in Alex Tuch (3G, 3A), William Karlsson (2G, 4A) and Chandler Stephenson (2G, 4A).

- 6- Six of the eight games between Vegas and Minnesota during the regular season were decided by just one goal.
- 8- Kirill Kaprizov had a team-high eight points (6G, 2A) against the Golden Knights in eight regular season contests.
- 10- Stone led the Golden Knights in scoring against Minnesota with 10 points (2G, 8A) during the season series.
- 17.6- Minnesota's power play had a 17.6 percent efficiency rate through 56 games.
- 17.8- Vegas' power play operated at 17.8 percent in the regular season.
- 21- The Wild had a +21-goal differential this year.
- 28.3- Minnesota averaged 28.3 shots on goal per game during the regular season.
- 67- The Golden Knights had the NHL's best goal differential with a +67 rating.
- 80.8- The Wild penalty kill clicked at 80.8 percent this season.
- 86.8- The Golden Knights posted a league-best 86.8 percent clip on the penalty kill in the regular season.

# 2020-21 SEASON SERIES



# at VEGAS GOLDEN KNIGHTS

Date	Score	Winning Goal
March 1, 2021	VGK 5, MIN 4 (OT)	Pacioretty
March 3, 2021	VGK 5, MIN 1	Marchessault
April 1, 2021	MIN 3, VGK 2 (SC	)) Fiala
April 3, 2021	MIN 2, VGK 1	Eriksson Ek

# at MINNESOTA WILD

Date	Score	<b>Winning Goal</b>
March 8, 2021	MIN 2, VGK 0	Fiala
March 10, 2021	MIN 4, VGK 3	Soucy
May 3, 2021	MIN 6, VGK 5	Brodin
May 5, 2021	VGK 3, MIN 2 (OT	) Pietrangelo

# **INDIVIDUAL SCORING**

GOL	.DEI	٧K	NIG	HTS	3					V	VILI	D		
Player	GP		Α	Р	+/-	PIM	S	S%	Player	GP	G	Α	Р	
Mark Stone	7	2	8	10	4	0	9	22.2	Kirill Kaprizov	8	6	2	8	
Chandler Stephenson	6	2	4	6	3	0	10	20	Marcus Foligno	6	3	4	7	4
William Karlsson	8	2	4	6	-1	0	14	14.3	Joel Eriksson Ek	8	4	2	6	;
Alex Tuch	8	3	3	6	6	0	19	15.8	Jonas Brodin	8	2	4	6	
Alec Martinez	8	1	4	5	0	0	13	7.7	Jordan Greenway	8	1	4	5	2
Shea Theodore	8	1	3	4	-1	2	23	4.4	Kevin Fiala	7	2	3	5	
Max Pacioretty	6	2	2	4	1	0	24	8.3	Nick Bonino	8	3	1	4	
Nicolas Hague	7	1	2	3	0	15	12	8.3	Jared Spurgeon	8	1	2	3	
Dylan Coghlan	6	3	0	3	0	0	6	50	Victor Rask	8	0	2	2	
Nicolas Roy	6	0	3	3	2	2	7	0	Carson Soucy	8	1	1	2	(
Jonathan Marchessault	8	2	1	3	-2	2	30	6.7	Ryan Hartman	5	0	2	2	
Cody Glass	5	1	1	2	0	4	7	14.3	Mats Zuccarello	7	0	2	2	
Tomas Nosek	6	1	1	2	-3	2	6	16.7	Nico Sturm	7	0	2	2	
Brayden McNabb	5	1	1	2	0	4	7	14.3	Ryan Suter	8	0	1	1	2
Reilly Smith	8	1	1	2	-2	10	13	7.7	Nick Bjugstad	8	0	1	1	
Zach Whitecloud	6	0	1	1	-1	6	3	0	Matt Dumba	8	0	1	1	
Peyton Krebs	2	0	1	1	1	0	0		Kyle Rau	5	0	1	1	
William Carrier	7	0	1	1	1	0	11	0	Zach Parise	5	0	1	1	(
Alex Pietrangelo	6	1	0	1	2	4	19	5.3	lan Cole	8	0	1	1	(
Mattias Janmark	2	0	1	1	-1	0	3	0	Marcus Johansson	3	0	0	0	
Patrick Brown	1	0	0	0	0	0	1	0	Gerald Mayhew	1	0	0	0	(
Keegan Kolesar	8	0	0	0	-5	2	9	0	Luke Johnson	2	0	0	0	
Nick Holden	2	0	0	0	0	0	3	0						
Ryan Reaves	4	0	0	0	-3	2	2	0						
-														

# **GOALTENDING**

•		DEN	KNIGH'	TS				WILD							
Goalie	GP	MIN	W-L-OT	GA	SA	GAA	S%	Goalie	GP	MIN	W-L-OT	GA	SA	GAA	S%
Marc-Andre Fleury	6	348	3-3-0	14	172	2.41	.919	Cam Talbot	6	368	3-1-2	20	197	3.26	.898
Robin Lehner	2	124	0-1-1	8	69	3.87	.884	Kaapo Kahkonen	2	119	2-0-0	3	53	1.51	.943
Logan Thompson	1	Ω	$\cap \cap \cap$	Λ	2	$\cap$ $\cap$	1 00								

32 18.8 37.5

21 19.1

12 16.7

12 8.3

9.5

5.6

-2 0

-1 2

-3 0

-2 0

-2 2

0 4

-2 0



# MAR. 1 - GAME SUMMARY

VISITOR HOME



4



# **Game Summary**

Monday, March 1, 2021 Attendance 2,605 at T-Mobile Arena Start 7:08 PST; End 9:35 PST Game 0351 Final



5



MINNESOTA WILD Game 19 Away Game 11

VEGAS GOLDEN KNIGHTS Game 18 Home Game 12

	SCORING SUMMARY											
G Per	Time Str 1	Team Goal Scorer	Assist	Assist	MIN on Ice	VGK on Ice						
1 2	7:09 PP	VGK 9 C.GLASS(3)	61 M.STONE(14)	27 S.THEODORE(11)	18, 24, 25, 33, 38	9, 20, 27, 29, 61, 67						
2 2	8:51 EV	MIN 18 J.GREENWAY(3)	unassisted		14, 18, 21, 22, 28, 33	2, 7, 29, 75, 81, 92						
3 2	9:57 EV	MIN 17 M.FOLIGNO(5)	25 J.BRODIN(6)		7, 17, 24, 25, 33, 38	14, 28, 29, 52, 75, 92						
4 2	13:41 PP '	VGK 67 M.PACIORETTY(9)	61 M.STONE(15)	20 C.STEPHENSON(5)	7, 13, 21, 28, 33	9, 20, 27, 29, 61, 67						
5 2	17:53 EV	MIN 13 N.BONINO(2)	7 N.STURM(1)	17 M.FOLIGNO(5)	7, 13, 17, 24, 25, 33	14, 29, 52, 55, 81, 92						
6 2	18:12 EV	MIN 17 M.FOLIGNO(6)	11 Z.PARISE(6)	25 J.BRODIN(7)	11, 17, 24, 25, 33, 38	7, 27, 29, 55, 71, 81						
7 3	12:40 EV	VGK 14 N.HAGUE(2)	61 M.STONE(16)	2 Z.WHITECLOUD(4)	14, 18, 21, 22, 28, 33	2, 14, 20, 29, 61, 67						
8 3	19:18 EV	VGK 89 A.TUCH(8)	61 M.STONE(17)	67 M.PACIORETTY(6)	11, 13, 18, 20, 33, 46	7, 14, 20, 61, 67, 89						
9 OT	2:00 EV	VGK 67 M.PACIORETTY(10)	61 M.STONE(18)		18, 33, 46, 97	23, 29, 61, 67						

# **MINNESOTA WILD**

# **VEGAS GOLDEN KNIGHTS**

### **PENALTY SUMMARY**

#1	Per	Time	Play	yer	PIN	l Penalty					
1	1	14:24	24	M.DUMBA	2	Holding the stick					
2	2 6:02 36 M.ZUCCARELLO 2 Hooking										
3	3 2 12:59 TEAM 2 Too many men/ice - bench										
	TOT (PN-PIM) 3-6										
	Power Plays (Goals-Opp./PPTime) 0-0/00:00										

#	Per	Time	Player	PIM	Penalty
			TOT (PN	I-PIM)	
	Power P	lays (Go	als-Opp./PP	Time) 2-3/03:	49

### **BY PERIOD**

Per	Goals	Shots	PN	PIM
1	0	11	1	2
2	4	16	2	4
3	0	3	0	0
OT	0	0	0	0
TOT	4	30	3	6

Per	Goals	Shots	PN	PIM
1	0	12	0	0
2	2	15	0	0
3	2	11	0	0
OT	1	1	0	0
TOT	5	39	0	0

# POWER PLAYS (Goals-Occurrences / Time)

Γ	5v4	5v3	4v3	5v4	5v3	4v3	
				2-3/03:49			

### **EVEN STRENGTH (Goals-Occurrences / Time)**

5v5	4v4	3v3	TOT	5v5	4v4	3v3	TOT
4-4/56:11		0-1/02:00	4-5/58:11	2-4/56:11		1-1/02:00	3-5/58:11

### **GOALTENDER SUMMARY**

	COALILI	ADEIX OOK	IIVIAINI								
MINNESOTA WILD		TO	OI .		GOALS-SHOTS AGAINST						
WINNESUTA WILD	ΕV	PP	SH	TOT	1	2	3	ОТ	TOT		
33 G TALBOT, CAM (OT)	58:11	00:00	03:49	62:00	0-12	2-15	2-11	1-1	5-39		
34 G KAHKONEN, KAAPO											
TEAM TOTALS	58:11	00.00	03.49	62:00	0-12	2-15	2-11	1.1	5-39		

VEGAS GOLDEN KNIGHTS		T	OI			GOALS-S	HOTS A	GAINS	
VEGAS GOLDEN KNIGHTS	EV	PP	SH	TOT	1	2	3	ОТ	TOT
29 G FLEURY, MARC-ANDRE (W)	57:09	03:49	00:00	60:58	0-11	4-16	0-3		4-30
35 G DANSK, OSCAR									
EMPTY NET	01:02	00:00	00:00	01:02					
TEAM TOTALS	58:11	03:49	00:00	62:00	0-11	4-16	0-3		4-30

OFFICI	ALS			3 STARS By:AT&TSportsnet
Referee #14 Trevor Hanson #38 Peter MacDougall Standby	Linesman #71 Brad Kovachik #85 Beau Halkidis Standby	1. 2. 3.	VGK VGK VGK	R 61 M.STONE L 67 M.PACIORETTY R 89 A.TUCH

<sup>©</sup> Copyright 2021, National Hockey League 2021-03-02-7.22.17

# MAR. 1 - EVENT SUMMARY



VISITOR HOME

Event Summary



4



Monday, March 1, 2021 Attendance 2,605 at T-Mobile Arena Start 7:08 PST; End 9:35 PST Game 0351



5



MINNESOTA WILD Game 19 Away Game 11

VEGAS GOLDEN KNIGHTS Game 18 Home Game 12

### SHOTS SUMMARY (Goals-Shots On Goal)

E	:V		PP		SH		TO	Т	E	V		PP		SH		TO	Т
4-2	29				0-1		4-3	0	3-3	30		2-9				5-3	9
5v5	5v4	5v3	4v5	4v4	4v3	3v5	3v4	3v3	5v5	5v4	5v3	4v5	4v4	4v3	3v5	3v4	3v3
4-29			0-1						2-29	2-9							1-1

### FACE-OFF SUMMARY (Face-offs Won-Face-offs Total / Percentage)

EV	PP	SH	TOT	EV	PP	SH	TOT
19-49/39%		4-9/44%	23-58/40%	30-49/61%	5-9/56%		35-58/60%

**TEAM SUMMARY** 

MINNESOTA WILD									_	•												
	G	Α	Р	+/-	ΡN	PIM	тот	0115		OI PP	011	EV	s	A/B	MS	нт	G۷	ΤK	BS	FW	FL	F%
7 CSTURM, NICO	-	1	1	+2			11:52	<u>энг</u> 15	00:47		<b>SH</b> 01:33		2	4			1			0	2	0
7 CSTORM, NICO 11 L PARISE, ZACH	-	1	1	+2			13:44	17		00:00			1	- 1		1	- 1		1	0	2	0
13 CBONINO, NICK	1	_	1				13:28	19	00:48				1					1	2	5	7	42
14 CERIKSSON EK, JOEL	- 1	+	-				16:49	22		00:00			-	2	1	2		1	1	8	9	47
17 L FOLIGNO, MARCUS	2	1	3	+3			14:40	17					2			1	1		_	0	9	47
	1	-	_							00:00							-	0			-	
18 L GREENWAY, JORDAN	- 1	-	1	_			16:48	23					4	_		3		2	_			
20 D SUTER, RYAN		-		-1			21:02	22	00:57		01:09		1	2		_	_		2			
21 D SOUCY, CARSON		-					15:03	19		00:00			2	1	_	1	1	_	2			
22 L FIALA, KEVIN		<u> </u>			-	_	16:34	22		00:00			2	1	1	1		1	_			
24 D DUMBA, MATT	_	_	_	+3	1	2	23:50	24					4	1					2			
25 D BRODIN, JONAS		2	2	+3			24:27	25	00:58			22:45	2	1					1	_	_	_
27 C BJUGSTAD, NICK		<u> </u>					09:16	12	00:46	00:00			1							3	1	7
28 D COLE, IAN		<u> </u>			L.		16:38	20	00:49		01:53		3			1		1	2			
36 C ZUCCARELLO, MATS		<u> </u>			1	2	18:02	18	01:00	00:00				1					1	0	1	0
38 R HARTMAN, RYAN		<u> </u>		+2			11:00	15	00:44		01:06		1		1	1		1	1	2	7	22
16 D SPURGEON, JARED				-2			21:07	22	00:57	00:00			1	1	1	1	1		2			
19 C RASK, VICTOR							14:32	17	00:51		00:00				1					5	6	4
97 L KAPRIZOV, KIRILL				-1			23:19	22	01:03	00:00	00:00	23:19	3		1			2	1	0	1	0
33 G TALBOT, CAM																						
34 G KAHKONEN, KAAPO																						
TEAM PENALTY					1	2																
			•		•	6							30	11	6	12	4	0	40	22	25	40
TEAM TOTAL	_S 4	5	9	+/	3	0							JU		0	12	4	0	10	23	งจ	40
TEAM TOTAL	_S 4	5	9	+/	3	0				<u> </u>			30	11	0	12	4	0	10	23	33	40
VEGAS GOLDEN KNIGHTS			9 P	1		PIM	<b>TOT</b>	0115		OI	011	<b>-</b> ,		A/B							1	
VEGAS GOLDEN KNIGHTS		Α	Р	1					AVG	PP	SH	EV	s		MS						1	
VEGAS GOLDEN KNIGHTS 2  D WHITECLOUD, ZACH			I	+/-			21:32	23	<b>AVG</b> 00:56	<b>PP</b> 00:00	00:00	21:32	<b>S</b>	A/B	<b>MS</b>	нт			BS		1	
VEGAS GOLDEN KNIGHTS  2 DWHITECLOUD, ZACH 7 DPIETRANGELO, ALEX	G	<b>A</b>	<b>P</b>	1			21:32 23:44	23 27	<b>AVG</b> 00:56 00:52	<b>PP</b> 00:00 01:41	00:00	21:32 22:03	<b>S</b>	<b>A/B</b>	<b>MS</b> 2 2	<b>HT</b>			<b>BS</b>	FW	FL	F%
VEGAS GOLDEN KNIGHTS  2 D WHITECLOUD, ZACH  7 D PIETRANGELO, ALEX  9 C GLASS, CODY	<b>G</b>	<b>A</b>	<b>P</b> 1	+/-			21:32 23:44 15:04	23 27 19	<b>AVG</b> 00:56 00:52 00:47	<b>PP</b> 00:00 01:41 01:59	00:00 00:00 00:00	21:32 22:03 13:05	<b>s</b> 1 2	<b>A/B</b> 1 1	<b>MS</b>	HT 1		TK	BS		1	
VEGAS GOLDEN KNIGHTS  2 D WHITECLOUD, ZACH  7 D PIETRANGELO, ALEX  9 C GLASS, CODY  14 D HAGUE, NICOLAS	G	<b>A</b>	<b>P</b>	+/-			21:32 23:44 15:04 13:19	23 27 19 17	AVG 00:56 00:52 00:47 00:47	PP 00:00 01:41 01:59 00:00	00:00 00:00 00:00 00:00	21:32 22:03 13:05 13:19	<b>s</b> 1 2 3 1	<b>A/B</b> 1 1 2	<b>MS</b> 2 2	HT 1 1 3			<b>BS</b>	FW	FL	F%
VEGAS GOLDEN KNIGHTS  2 DWHITECLOUD, ZACH  7 D PIETRANGELO, ALEX  9 CGLASS, CODY  14 D HAGUE, NICOLAS  19 R SMITH, REILLY	<b>G</b>	<b>A</b>	P 1 1 1 1	<b>+/-</b> -1			21:32 23:44 15:04 13:19 21:07	23 27 19 17 22	AVG 00:56 00:52 00:47 00:47 00:57	PP 00:00 01:41 01:59 00:00 01:41	00:00 00:00 00:00 00:00 00:00	21:32 22:03 13:05 13:19 19:26	<b>S</b> 1 2 3 1 2	A/B 1 1 2	<b>MS</b> 2 2	HT 1 1 3 1		<b>TK</b>	1 1	<b>FW</b>	<b>FL</b> 2	<b>F</b> %
VEGAS GOLDEN KNIGHTS  2 DWHITECLOUD, ZACH 7 D PIETRANGELO, ALEX 9 C GLASS, CODY 14 D HAGUE, NICOLAS 19 R SMITH, REILLY 20 C STEPHENSON, CHANDLER	<b>G</b>	<b>A</b>	<b>P</b> 1	<b>+/-</b> -1 +2			21:32 23:44 15:04 13:19 21:07 19:48	23 27 19 17 22 21	AVG 00:56 00:52 00:47 00:47 00:57 00:56	PP 00:00 01:41 01:59 00:00 01:41 02:08	00:00 00:00 00:00 00:00 00:00	21:32 22:03 13:05 13:19 19:26 17:40	<b>s</b> 1 2 3 1	<b>A/B</b> 1 1 2	<b>MS</b> 2 2 1	HT 1 1 3		TK	1 1 2	FW	FL	F%
VEGAS GOLDEN KNIGHTS  2 DWHITECLOUD, ZACH  7 DPIETRANGELO, ALEX  9 CGLASS, CODY  14 DHAGUE, NICOLAS  19 R SMITH, REILLY  10 C STEPHENSON, CHANDLER  13 DMARTINEZ, ALEC	<b>G</b>	<b>A</b> 1	P 1 1 1 1 1 1	+/-			21:32 23:44 15:04 13:19 21:07 19:48 25:01	23 27 19 17 22 21 27	AVG 00:56 00:52 00:47 00:47 00:57 00:56 00:55	PP 00:00 01:41 01:59 00:00 01:41 02:08 00:09	00:00 00:00 00:00 00:00 00:00 00:00	21:32 22:03 13:05 13:19 19:26 17:40 24:52	\$ 1 2 3 1 2	1 1 2 2	<b>MS</b> 2 2 1	1 1 3 1 4		<b>TK</b>	1 1 2 4	<b>FW</b>	<b>FL</b> 2	F%
VEGAS GOLDEN KNIGHTS  2 D WHITECLOUD, ZACH  7 D PIETRANGELO, ALEX  9 C GLASS, CODY  14 D HAGUE, NICOLAS  19 R SMITH, REILLY  20 C STEPHENSON, CHANDLER  23 D MARTINEZ, ALEC  27 D THEODORE, SHEA	<b>G</b>	<b>A</b>	P 1 1 1 1	+/- -1 +2 +1 -1			21:32 23:44 15:04 13:19 21:07 19:48 25:01 26:40	23 27 19 17 22 21 27 32	AVG 00:56 00:52 00:47 00:47 00:57 00:56 00:55	PP 00:00 01:41 01:59 00:00 01:41 02:08 00:09 02:08	00:00 00:00 00:00 00:00 00:00 00:00 00:00	21:32 22:03 13:05 13:19 19:26 17:40 24:52 24:32	\$ 1 2 3 1 2 1	A/B 1 1 2	<b>MS</b> 2 2 1	1 1 3 1 4		<b>TK</b>	1 1 2	<b>FW</b>	<b>FL</b> 2	F9
VEGAS GOLDEN KNIGHTS  2 D WHITECLOUD, ZACH  7 D PIETRANGELO, ALEX  9 C GLASS, CODY  14 D HAGUE, NICOLAS  19 R SMITH, REILLY  20 C STEPHENSON, CHANDLER  23 D MARTINEZ, ALEC  27 D THEODORE, SHEA  28 L CARRIER, WILLIAM	<b>G</b>	<b>A</b> 1	P 1 1 1 1 1 1	+/- -1 +2 +1 -1			21:32 23:44 15:04 13:19 21:07 19:48 25:01 26:40 07:39	23 27 19 17 22 21 27 32 12	AVG 00:56 00:52 00:47 00:47 00:57 00:56 00:55 00:50 00:38	PP 00:00 01:41 01:59 00:00 01:41 02:08 00:09 02:08	00:00 00:00 00:00 00:00 00:00 00:00 00:00 00:00	21:32 22:03 13:05 13:19 19:26 17:40 24:52 24:32 07:39	\$ 1 2 3 1 2	1 1 2 2 1	<b>MS</b> 2 2 1	1 1 3 1 4		<b>TK</b>	1 1 2 4 1	<b>FW</b>	<b>FL</b> 2	F9
VEGAS GOLDEN KNIGHTS  2 D WHITECLOUD, ZACH  7 D PIETRANGELO, ALEX  9 C GLASS, CODY  14 D HAGUE, NICOLAS  19 R SMITH, REILLY  20 C STEPHENSON, CHANDLER  23 D MARTINEZ, ALEC  27 D THEODORE, SHEA  28 L CARRIER, WILLIAM  52 D COGHLAN, DYLAN	<b>G</b>	<b>A</b> 1	P 1 1 1 1 1 1	+/- -1 +2 +1 -1 -1 -2			21:32 23:44 15:04 13:19 21:07 19:48 25:01 26:40 07:39 08:04	23 27 19 17 22 21 27 32 12	AVG 00:56 00:52 00:47 00:47 00:57 00:56 00:55 00:50 00:38	PP 00:00 01:41 01:59 00:00 01:41 02:08 00:09 02:08 00:00 00:00 00:00	00:00 00:00 00:00 00:00 00:00 00:00 00:00 00:00	21:32 22:03 13:05 13:19 19:26 17:40 24:52 24:32 07:39 08:04	\$ 1 2 3 1 2 1 4 1	1 1 2 2	2 2 1 1	1 1 3 1 4	GV	<b>TK</b>	1 1 2 4	<b>FW</b> 8	<b>FL</b> 2 8	F%
VEGAS GOLDEN KNIGHTS  2 D WHITECLOUD, ZACH  7 D PIETRANGELO, ALEX  9 C GLASS, CODY  14 D HAGUE, NICOLAS  19 R SMITH, REILLY  20 C STEPHENSON, CHANDLER  23 D MARTINEZ, ALEC  27 D THEODORE, SHEA  28 L CARRIER, WILLIAM  52 D COGHLAN, DYLAN	<b>G</b>	1	P 1 1 1 1 1 1	+/- -1 +2 +1 -1 -1 -2 -2	PN		21:32 23:44 15:04 13:19 21:07 19:48 25:01 26:40 07:39	23 27 19 17 22 21 27 32 12 11	AVG 00:56 00:52 00:47 00:47 00:57 00:56 00:55 00:50 00:38	PP 00:00 01:41 01:59 00:00 01:41 02:08 00:09 02:08 00:00 00:00 00:00	00:00 00:00 00:00 00:00 00:00 00:00 00:00 00:00	21:32 22:03 13:05 13:19 19:26 17:40 24:52 24:32 07:39 08:04	\$ 1 2 3 1 2 1 1 4 1 1	1 1 2 2 1	MS 2 2 1 1 1 1 1 1 1 1	1 1 3 1 4		<b>TK</b>	1 1 2 4 1	<b>FW</b>	<b>FL</b> 2	F9 80
VEGAS GOLDEN KNIGHTS  2 D WHITECLOUD, ZACH  7 D PIETRANGELO, ALEX  9 C GLASS, CODY  14 D HAGUE, NICOLAS  19 R SMITH, REILLY  20 C STEPHENSON, CHANDLER  23 D MARTINEZ, ALEC  27 D THEODORE, SHEA  28 L CARRIER, WILLIAM  50 D KOLESAR, KEEGAN  51 R STONE, MARK	1 1 1	1 1 1	P 1 1 1 1 1 5	+/- -1 +2 +1 -1 -1 -2 -2 +3	PN		21:32 23:44 15:04 13:19 21:07 19:48 25:01 26:40 07:39 08:04 11:13 20:35	23 27 19 17 22 21 27 32 12 11 16	AVG 00:56 00:52 00:47 00:47 00:57 00:56 00:55 00:38 00:44 00:42 00:56	PP 00:00 01:41 01:59 00:00 01:41 02:08 00:09 02:08 00:00 00:00 00:00 00:00 00:00 02:08	00:00 00:00 00:00 00:00 00:00 00:00 00:00 00:00 00:00 00:00	21:32 22:03 13:05 13:19 19:26 17:40 24:52 24:32 07:39 08:04 11:13 18:27	\$ 1 2 3 1 2 1 1 1 1 1 1 1	1 1 2 2 1	1 1 3	1 1 3 1 4 1 1 1 2	GV	<b>TK</b>	1 1 2 4 1	<b>FW</b> 8	<b>FL</b> 2 8	<b>F</b> <sup>9</sup> 80
VEGAS GOLDEN KNIGHTS  2 D WHITECLOUD, ZACH  7 D PIETRANGELO, ALEX  9 C GLASS, CODY  14 D HAGUE, NICOLAS  19 R SMITH, REILLY  20 C STEPHENSON, CHANDLER  23 D MARTINEZ, ALEC  27 D THEODORE, SHEA  28 L CARRIER, WILLIAM  20 D COGHLAN, DYLAN  55 R KOLESAR, KEEGAN  51 R STONE, MARK  57 L PACIORETTY, MAX	1 1 1	1	P 1 1 1 1 1 5	+/- -1 +2 +1 -1 -1 -2 -2 +3 +3	PN		21:32 23:44 15:04 13:19 21:07 19:48 25:01 26:40 07:39 08:04 11:13	23 27 19 17 22 21 27 32 12 11	AVG 00:56 00:52 00:47 00:47 00:57 00:56 00:55 00:50 00:38 00:44 00:42 00:56 00:53	PP 00:00 01:41 01:59 00:00 01:41 02:08 00:09 02:08 00:00 00:00 00:00 00:00 02:08 02:08	00:00 00:00 00:00 00:00 00:00 00:00 00:00 00:00 00:00 00:00 00:00	21:32 22:03 13:05 13:19 19:26 17:40 24:52 24:32 07:39 08:04 11:13 18:27 17:23	\$ 1 2 3 1 2 1 1 1 1 8	1 1 2 2 1	MS 2 2 1 1 1 1 1 3 1 1	1 1 3 1 4 1 1 1 2	GV	<b>TK</b>	1 1 2 4 1	8 8	<b>FL</b> 2 8	50 10
VEGAS GOLDEN KNIGHTS  2 D WHITECLOUD, ZACH  7 D PIETRANGELO, ALEX  9 C GLASS, CODY  14 D HAGUE, NICOLAS  19 R SMITH, REILLY  20 C STEPHENSON, CHANDLER  23 D MARTINEZ, ALEC  27 D THEODORE, SHEA  28 L CARRIER, WILLIAM  29 D COGHLAN, DYLAN  30 R KOLESAR, KEEGAN  31 R STONE, MARK  37 L PACIORETTY, MAX  71 C KARLSSON, WILLIAM	1 1 1	1 1 1	P 1 1 1 1 1 5	+/- -1 +2 +1 -1 -1 -2 -2 +3 +3	PN		21:32 23:44 15:04 13:19 21:07 19:48 25:01 26:40 07:39 08:04 11:13 20:35	23 27 19 17 22 21 27 32 12 11 16	AVG 00:56 00:52 00:47 00:47 00:57 00:56 00:55 00:50 00:38 00:44 00:42 00:56 00:53 00:54	PP 00:00 01:41 01:59 00:00 01:41 02:08 00:00 00:00 00:00 00:00 00:00 00:00 00:00 00:00 00:00 00:08 00:08 00:08 00:08 00:08	00:00 00:00 00:00 00:00 00:00 00:00 00:00 00:00 00:00 00:00 00:00 00:00	21:32 22:03 13:05 13:19 19:26 17:40 24:52 24:32 07:39 08:04 11:13 18:27 17:23 17:15	\$ 1 2 3 1 2 1 1 1 1 8	1 1 2 2 1	1 1 3	1 1 3 1 4 1 1 1 2 1 4	GV	<b>TK</b>	1 1 2 4 1	8 8	<b>FL</b> 2 8	50 10 10
VEGAS GOLDEN KNIGHTS  2 D WHITECLOUD, ZACH  7 D PIETRANGELO, ALEX  9 C GLASS, CODY  14 D HAGUE, NICOLAS  19 R SMITH, REILLY  20 C STEPHENSON, CHANDLER  23 D MARTINEZ, ALEC  27 D THEODORE, SHEA  28 L CARRIER, WILLIAM  29 D COGHLAN, DYLAN  30 R KOLESAR, KEEGAN  31 R STONE, MARK  37 L PACIORETTY, MAX  71 C KARLSSON, WILLIAM	1 1 1	1 1 1	P 1 1 1 1 1 5	+/- -1 +2 +1 -1 -1 -2 -2 +3 -1 -2	PN		21:32 23:44 15:04 13:19 21:07 19:48 25:01 26:40 07:39 08:04 11:13 20:35 19:31	23 27 19 17 22 21 27 32 12 11 16 22 22	AVG 00:56 00:52 00:47 00:47 00:57 00:56 00:55 00:50 00:38 00:44 00:42 00:56 00:53 00:54 00:46	PP 00:00 01:41 01:59 00:00 01:41 02:08 00:00 00:	00:00 00:00 00:00 00:00 00:00 00:00 00:00 00:00 00:00 00:00 00:00 00:00 00:00 00:00	21:32 22:03 13:05 13:19 19:26 17:40 24:52 24:32 07:39 08:04 11:13 18:27 17:23 17:15	\$ 1 2 3 1 2 1 1 1 8 3 3	A/B  1 1 2 2 1 4 1	MS 2 2 1 1 1 1 1 3 1 1	1 1 3 1 4 1 1 1 2	GV	1 1	1 1 2 4 1	8 8 1	8 8 0 0	50 10 10
VEGAS GOLDEN KNIGHTS  2 D WHITECLOUD, ZACH  7 D PIETRANGELO, ALEX  9 C GLASS, CODY  14 D HAGUE, NICOLAS  19 R SMITH, REILLY  20 C STEPHENSON, CHANDLER  23 D MARTINEZ, ALEC  27 D THEODORE, SHEA  28 L CARRIER, WILLIAM  20 D COGHLAN, DYLAN  35 R KOLESAR, KEEGAN  36 R STONE, MARK  37 L PACIORETTY, MAX  27 C KARLSSON, WILLIAM  27 R REAVES, RYAN	1 1 1	1 1 1	P 1 1 1 1 1 5	+/- -1 +2 +1 -1 -1 -2 -2 +3 +3	PN		21:32 23:44 15:04 13:19 21:07 19:48 25:01 26:40 07:39 08:04 11:13 20:35 19:31 18:56	23 27 19 17 22 21 27 32 12 11 16 22 22 21	AVG 00:56 00:52 00:47 00:47 00:57 00:56 00:55 00:50 00:38 00:44 00:42 00:56 00:53 00:54	PP 00:00 01:41 01:59 00:00 01:41 02:08 00:00 00:	00:00 00:00 00:00 00:00 00:00 00:00 00:00 00:00 00:00 00:00 00:00 00:00 00:00 00:00	21:32 22:03 13:05 13:19 19:26 17:40 24:52 24:32 07:39 08:04 11:13 18:27 17:23 17:15	\$ 1 2 3 1 2 1 1 1 8 3 3	A/B  1 1 2 2 1 4 1	MS 2 2 1 1 1 1 1 3 1 1	1 1 3 1 4 1 1 1 2 1 4	GV	1 1	1 1 2 4 1	8 8 1	8 8 0 0	50 10 10 4
VEGAS GOLDEN KNIGHTS  2 D WHITECLOUD, ZACH  7 D PIETRANGELO, ALEX  9 C GLASS, CODY  14 D HAGUE, NICOLAS  19 R SMITH, REILLY  20 C STEPHENSON, CHANDLER  23 D MARTINEZ, ALEC  27 D THEODORE, SHEA  28 L CARRIER, WILLIAM  22 D COGHLAN, DYLAN  35 R KOLESAR, KEEGAN  36 R STONE, MARK  37 L PACIORETTY, MAX  27 C KARLSSON, WILLIAM  25 R REAVES, RYAN  31 C MARCHESSAULT, JONATHAN	1 1 1	1 1 5 1	P 1 1 1 1 1 5	+/- -1 +2 +1 -1 -1 -2 -2 +3 -1 -2	PN		21:32 23:44 15:04 13:19 21:07 19:48 25:01 26:40 07:39 08:04 11:13 20:35 19:31 18:56 09:13	23 27 19 17 22 21 27 32 12 11 16 22 22 21 12	AVG 00:56 00:52 00:47 00:47 00:57 00:56 00:55 00:50 00:38 00:44 00:42 00:56 00:53 00:54 00:46	PP 00:00 01:41 01:59 00:00 01:41 02:08 00:09 02:08 00:00 00:00 00:00 02:08 02:08 00:00 00:00 02:08 02:08 01:41 00:00 01:41	00:00 00:00 00:00 00:00 00:00 00:00 00:00 00:00 00:00 00:00 00:00 00:00 00:00 00:00	21:32 22:03 13:05 13:19 19:26 17:40 24:52 24:32 07:39 08:04 11:13 18:27 17:23 17:15 09:13	\$ 1 2 3 1 2 1 1 1 8 3 6	1 1 2 2 1 4 1 1	1 1 1 3 1	1 1 3 1 4 1 1 1 2 1 4	GV	1 1	1 1 2 4 1	8 8 1 1	8 8 0 0	50 10 10 4
VEGAS GOLDEN KNIGHTS  2 D WHITECLOUD, ZACH  7 D PIETRANGELO, ALEX  9 C GLASS, CODY  14 D HAGUE, NICOLAS  19 R SMITH, REILLY  20 C STEPHENSON, CHANDLER  23 D MARTINEZ, ALEC  27 D THEODORE, SHEA  28 L CARRIER, WILLIAM  25 D COGHLAN, DYLAN  25 R KOLESAR, KEEGAN  31 R STONE, MARK  37 L PACIORETTY, MAX  11 C KARLSSON, WILLIAM  25 R REAVES, RYAN  31 C MARCHESSAULT, JONATHAN  39 R TUCH, ALEX	1 1 1 2 2	1 1 5 1	P 1 1 1 1 5 3	+/- -1 -1 -1 -1 -2 -2 +3 -1 -2 -3	PN		21:32 23:44 15:04 13:19 21:07 19:48 25:01 26:40 07:39 08:04 11:13 20:35 19:31 18:56 09:13 18:37	23 27 19 17 22 21 27 32 12 11 16 22 22 21 12	AVG 00:56 00:52 00:47 00:47 00:57 00:55 00:50 00:38 00:44 00:42 00:56 00:53 00:54 00:55 00:55	PP 00:00 01:41 01:59 00:00 01:41 02:08 00:09 02:08 00:00 00:00 00:00 02:08 02:08 00:00 00:00 02:08 02:08 01:41 00:00 01:41	00:00 00:00 00:00 00:00 00:00 00:00 00:00 00:00 00:00 00:00 00:00 00:00 00:00 00:00 00:00	21:32 22:03 13:05 13:19 19:26 17:40 24:52 24:32 07:39 08:04 11:13 18:27 17:25 09:13 16:56 16:34	\$\begin{array}{cccccccccccccccccccccccccccccccccccc	1 1 2 2 1 4 1 1	MS 2 2 1 1 1 1 3 1 1 1 2	1 1 3 1 4 1 1 1 2 1 4	GV	1 1	2 4 1	8 8 1 1 7	8 8 0 0 10 1 2	50 10 10 4 50 33
VEGAS GOLDEN KNIGHTS  2 D WHITECLOUD, ZACH  7 D PIETRANGELO, ALEX  9 C GLASS, CODY  14 D HAGUE, NICOLAS  19 R SMITH, REILLY  20 C STEPHENSON, CHANDLER  23 D MARTINEZ, ALEC  27 D THEODORE, SHEA  26 L CARRIER, WILLIAM  26 D COGHLAN, DYLAN  27 IR STONE, MARK  28 L CARRIER, WILLIAM  29 COGHLAN, DYLAN  20 COGHLAN, DYLAN  20 COGHLAN, DYLAN  20 COGHLAN, DYLAN  21 R STONE, MARK  22 D COGHLAN, BARK  23 L PACIORETTY, MAX  24 C MARCHESSAULT, JONATHAN  26 R REAVES, RYAN  26 R RACHESSAULT, JONATHAN  27 R REAVES, RYAN  28 R TUCH, ALEX  29 L NOSEK, TOMAS	1 1 1 2 2	1 1 5 1	P 1 1 1 1 5 3	+/- -1 +2 +1 -1 -1 -2 -2 +3 -1 -2 -3 +1	PN		21:32 23:44 15:04 13:19 21:07 19:48 25:01 26:40 07:39 08:04 11:13 20:35 19:31 18:56 09:13 18:37	23 27 19 17 22 21 27 32 12 11 16 22 22 21 12 20 18	AVG 00:56 00:52 00:47 00:47 00:57 00:55 00:50 00:38 00:44 00:42 00:56 00:53 00:54 00:55 00:55	PP 00:00 01:41 01:59 00:00 01:41 02:08 00:09 02:08 00:00 00:00 02:08 02:08 01:41 00:00 01:41 01:41 01:41	00:00 00:00 00:00 00:00 00:00 00:00 00:00 00:00 00:00 00:00 00:00 00:00 00:00 00:00 00:00	21:32 22:03 13:05 13:19 19:26 17:40 24:52 24:32 07:39 08:04 11:13 18:27 17:25 09:13 16:56 16:34	\$\begin{array}{cccccccccccccccccccccccccccccccccccc	A/B  1 1 2 2 1 4 1 1 1 3	1 1 1 3 1 1 2	1 1 3 1 4 1 1 1 2 1 4	GV	1 1	2 4 1	8 8 1 1 7	8 8 0 0 10 1 2	50 10 10 4 50 33
VEGAS GOLDEN KNIGHTS  2 D WHITECLOUD, ZACH  7 D PIETRANGELO, ALEX  9 C GLASS, CODY  14 D HAGUE, NICOLAS  19 R SMITH, REILLY  20 C STEPHENSON, CHANDLER  23 D MARTINEZ, ALEC  27 D THEODORE, SHEA  28 L CARRIER, WILLIAM  50 D KOLESAR, KEEGAN  51 R STONE, MARK	1 1 1 2 2	1 1 5 1	P 1 1 1 1 5 3	+/- -1 +2 +1 -1 -1 -2 -2 +3 -1 -2 -3 +1	PN		21:32 23:44 15:04 13:19 21:07 19:48 25:01 26:40 07:39 08:04 11:13 20:35 19:31 18:56 09:13 18:37	23 27 19 17 22 21 27 32 12 11 16 22 22 21 12 20 18	AVG 00:56 00:52 00:47 00:47 00:57 00:55 00:50 00:38 00:44 00:42 00:56 00:53 00:54 00:55 00:55	PP 00:00 01:41 01:59 00:00 01:41 02:08 00:09 02:08 00:00 00:00 02:08 02:08 01:41 00:00 01:41 01:41 01:41	00:00 00:00 00:00 00:00 00:00 00:00 00:00 00:00 00:00 00:00 00:00 00:00 00:00 00:00 00:00	21:32 22:03 13:05 13:19 19:26 17:40 24:52 24:32 07:39 08:04 11:13 18:27 17:25 09:13 16:56 16:34	\$\begin{array}{cccccccccccccccccccccccccccccccccccc	A/B  1 1 2 2 1 4 1 1 1 3	1 1 1 3 1 1 2	1 1 3 1 4 1 1 1 2 1 4	GV	1 1	2 4 1	8 8 1 1 7	8 8 0 0 10 1 2	50 10 10

G=Goals A=Assists P=Points +/.=Plus/Minus PN=Number of Penalties PIM=Penalty Minutes TOI=Time On Ice SHF=# of Shifts AVG=Average Time/Shift S=Shots on Goal A/B=Attempts Blocked MS=Missed Shots HT=Hits Given GV=Giveaways TK=Takeaways BS=Blocked Shots FW=Faceoffs Won FL=Faceoffs Lost F%=Faceoff Win Percentage PP=Power Play SH=Short Handed EV=Even Strength OT=Overtime TOT=Total



# MAR. 3 - GAME SUMMARY

VISITOR HOME



1



# **Game Summary**

Wednesday, March 3, 2021 Attendance 2,610 at T-Mobile Arena Start 7:07 PST; End 9:33 PST Game 0361 Final



5



MINNESOTA WILD Game 20 Away Game 12

VEGAS GOLDEN KNIGHTS Game 19 Home Game 13

	SCORING SUMMARY														
9	3Per	Time	Str	Team Goal Scorer	Assist	Assist	MIN on Ice	VGK on Ice							
	1 1	2:03	ΕV	VGK 89 A.TUCH(9)	9 C.GLASS(6)	14 N.HAGUE(5)	13, 17, 24, 25, 26, 33	9, 14, 29, 52, 55, 89							
-  :	2 2	5:03	EV	VGK 81 J.MARCHESSAULT(7)	89 A.TUCH(7)	71 W.KARLSŚÓN(10)	13, 20, 28, 33, 37, 46	7, 19, 29, 71, 81, 89							
-  ;	32	9:58	EV	MIN 17 M.FOLIGNO(7)	28 I.COLE(2)	21 C.SOUCY(5)	13, 17, 21, 26, 28, 33	9, 14, 29, 52, 55, 89							
- 1	4 3	11:08	EV	VGK 61 M.STONE(5)	20 C.STEPHENSON(6)		7, 13, 17, 21, 28, 33	2, 20, 23, 29, 61, 67							
	5 3	16:38	EV	VGK 20 C.STEPHENSON(6)	61 M.STONE(19)	67 M.PACIORETTY(7)	18, 20, 22, 33, 46, 49	7, 20, 27, 29, 61, 67							
Ŀ	3	17:41	EV-EN	VGK 71 W.KARLSSON(6)	14 N.HAGUE(6)		17, 24, 25, 36, 49, 97	7, 14, 19, 29, 71, 81							

# **MINNESOTA WILD**

# **VEGAS GOLDEN KNIGHTS**

### **PENALTY SUMMARY**

#	Per	Time	Player	PIM	Penalty	#	Per	Time	Player	PIM	l Penalty
1	2	2:57	28 I.COLE	2	Hooking	1	1	12:37	75 R.REAVES	2	Interference
2	2	18:46	18 J.GREENWAY	2	Interference	2	1	16:27	27 S.THEODORE	2	Tripping
3	3	9:59	22 K.FIALA	2	Roughing	3	3	8:00	14 N.HAGUE	2	Tripping
						4	3	9:59	7 A.PIETRANGELO	2	Roughing
TOT (PN-PIM) 3-6									TOT (PN-PIM) 4	-8	
	Power Plays (Goals-Opp./PPTime) 0-3/06:00						P	ower P	lays (Goals-Opp./PPTime) 0-	-2/04:00	

### **BY PERIOD**

Per	Goals	Shots	PN	PIM	Per	Goals	Shots	PN	PIM
1	0	10	0	0	1	1	12	2	4
2	1	7	2	4	2	1	8	0	0
3	0	20	1	2	3	3	8	2	4
TOT	1	37	3	6	TOT	5	28	4	8

### POWER PLAYS (Goals-Occurrences / Time)

5v4	5v3	4v3	5v4	5v3	4v3	
0-3/06:00		•	0-2/04:00	•	•	

# **EVEN STRENGTH (Goals-Occurrences / Time)**

5v5	4v4	3v3	TOT	5v5	4v4	3v3	TOT
1-6/50:00			1-6/50:00	5-6/50:00			5-6/50:00

### GOALTENDER SUMMARY

	COTTE	IDEIL CO.						
MINNESOTA WILD		T	OI .		GC	ALS-SH	OTS AGAIN	ST
WINNESO IA WILD	EV	PP	SH	TOT	1	2	3	TOT
33 G TALBOT, CAM (L)	49:12	06:00	04:00	59:12	1-12	1-8	2-7	4-27
34 G KAHKONEN, KAAPO								
EMPTY NET	00:48	00:00	00:00	00:48			1-1	1-1
TEAM TOTALS	50:00	06:00	04:00	60:00	1-12	1-8	3-8	5-28

VEGAS GOLDEN KNIGHTS		T(	OI		GC	ALS-SH	OTS AGAIN	ST
VEGAS GOLDEN KNIGHTS	EV	PP	SH	TOT	1	2	3	TOT
29 G FLEURY, MARC-ANDRE (W)	50:00	04:00	06:00	60:00	0-10	1-7	0-20	1-37
35 G DANSK, OSCAR								
TEAM TOTALS	50:00	04:00	06:00	60:00	0-10	1-7	0-20	1-37

	OFFICIALS			3 STARS By:AT&T SPORTSNET
Referee #14 Trevor Hanson #38 Peter MacDougall Standby	Linesman #64 Brandon Gawryletz #71 Brad Kovachik Standby	1. 2. 3.	VGK VGK VGK	R 89 A.TUCH G 29 M.FLEURY C 20 C.STEPHENSON

<sup>©</sup> Copyright 2021, National Hockey League 2021-03-04-6.24.41

# MAR. 3 - EVENT SUMMARY



VISITOR HOME



1



# **Event Summary**

Wednesday, March 3, 2021 Attendance 2,610 at T-Mobile Arena Start 7:07 PST; End 9:33 PST Game 0361 Final



5



MINNESOTA WILD Game 20 Away Game 12

VEGAS GOLDEN KNIGHTS Game 19 Home Game 13

### SHOTS SUMMARY (Goals-Shots On Goal)

E	:V		PP		SH		TO	Т	E.	V		PP		SH		TO	Т
1-	29		0-7		0-1		1-3	7	5-2	24		0-3		0-1		5-2	8
5v5	5v4	5v3	4v5	4v4	4v3	3v5	3v4	3v3	5v5	5v4	5v3	4v5	4v4	4v3	3v5	3v4	3v3
1-29	0-7		0-1						5-24	0-3		0-1					

### FACE-OFF SUMMARY (Face-offs Won-Face-offs Total / Percentage)

EV	PP	SH	TOT	EV	PP	SH	тот
23-48/48%	3-6/50%	1-5/20%	27-59/46%	25-48/52%	4-5/80%	3-6/50%	32-59/54%

**TEAM SUMMARY** 

			-		_		EAIVI 3	O IVIIVI					_	_						т —		-
MINNESOTA WILD	G	A	Р	+/-	ΡN	PIM	TOT	SHE	AVG	OI PP	SH	EV	s	A/B	MS	нт	G۷	ΤK	BS	FW	FL	F%
7 ICISTURM, NICO	+		+	-1			11:47	17	00:41		00:57		1		1	1		1		2	1	67
13 CBONINO, NICK	+	+		-2			15:05	21			02:29			1	Ė	Ė		•		6	5	55
14 CERIKSSON EK. JOEL	+	+					19:56	21			01:02			i i	1	1			4	9	12	
17 L FOLIGNO, MARCUS	1	+	1	-2			15:12				01:57					3			1	0	1	0
18 L GREENWAY, JORDAN	Ħ	+	÷	-1	1	2	16:58	21			00:29			1		1	1	2		1		100
20 DSUTER. RYAN	$\dagger \dagger$	+	_	-2	Ė	_	19:10	24	00:47		01:33		Ė	1		1	Ė	_	1	Ė	Ť	
21 DSOUCY, CARSON	$\dagger \dagger$	1	1				16:08	20			00:39			Ė		2			Ė			
22 L FIALA. KEVIN	+	Ť	Ť	-1	1	2	17:10	19			00:29		3	3	1	_		4	1			
24 D DUMBA, MATT	+	1	7	-2			23:16	25			01:39			_		1	1	Ė	2			
25 DBRODIN, JONAS	+	1	7	-2			22:09	25	00:53		01:48			1		Ė			2			
26 C MAYHEW. GERALD	+		$\neg$	_			09:28				00:00			2		2			1			
27 C BJUGSTAD, NICK	+	1	7				11:59	13			00:00		1	1		1		1	Ė	3	4	43
28 DICOLE, IAN	+	1	1	-1	1	2	18:37	22			01:05		4			Ė	1		2			
36 CZUCCARELLO, MATS	+	Ť	Ì	-1			19:35	20			00:00					1			2			
37 CRAU, KYLE	+	1	7	-1			08:03	11			00:37				1	3		1	1			
46 DISPURGEON, JARED	+	1	7	-2			17:16	22			01:16			2	1	2						
49 CRASK, VICTOR	T	1		-2			13:51				00:00		Ť			2				6	9	40
97 L KAPRIZOV, KIRILL	Ħ			-1			21:08	20			00:00		5	4	1	2				Ť		
33 G TALBOT, CAM	Ħ												_				1					
34 GKAHKONEN, KAAPO	Ħ																					
TEAM TOTALS	3 1	2 :	3	-21	3	6							37	16	6	23	4	9	17	27	32	46
									-	~					l							
VEGAS GOLDEN KNIGHTS	G	Δ١	РΙ	+/-	ΡN	ым				OI			S	A/R	MS	нт	GV	ΤK	RS	FW	FI	F%
VEGAS GOLDEN KNIGHTS	G	A I	Р		PN	PIM	_	_	AVG	PP	SH	EV	S	A/B	MS		G۷		_	FW	FL	F%
2 DWHITECLOUD, ZACH	G	A I	Р	+1			16:46	21	<b>AVG</b> 00:47	<b>PP</b> 00:00	03:35	13:11		<b>A/B</b> 1	MS	<b>HT</b>	GV	1	<b>BS</b>	FW	FL	F%
2 DWHITECLOUD, ZACH 7 DPIETRANGELO, ALEX					<b>PN</b>	<b>PIM</b> 2	16:46 25:22	21 27	<b>AVG</b> 00:47 00:56	<b>PP</b> 00:00 01:28	03:35 02:50	13:11 21:04		<b>A/B</b>	MS	2	GV		2			
2 DWHITECLOUD, ZACH 7 DPIETRANGELO, ALEX 9 CGLASS, CODY		1	1	+1	1	2	16:46 25:22 14:57	21 27 19	<b>AVG</b> 00:47 00:56 00:47	<b>PP</b> 00:00 01:28 02:42	03:35 02:50 00:00	13:11 21:04 12:15	2	<b>A/B</b>	MS	2		1	2	<b>FW</b> 7	<b>FL</b> 7	<b>F%</b> 50
2 DWHITECLOUD, ZACH 7 DPIETRANGELO, ALEX 9 CGLASS, CODY 14 DHAGUE, NICOLAS		1		+1 +3 +1			16:46 25:22 14:57 16:02	21 27 19 19	00:47 00:56 00:47 00:50	PP 00:00 01:28 02:42 00:00	03:35 02:50 00:00 01:57	13:11 21:04 12:15 14:05	2	1		2 2 2	1	1	2			
2 DWHITECLOUD, ZACH 7 DPIETRANGELO, ALEX 9 C GLASS, CODY 14 DHAGUE, NICOLAS 19 R SMITH, REILLY		1 2 2	1 2	+1 +3 +1 +2	1	2	16:46 25:22 14:57 16:02 18:07	21 27 19 19 21	00:47 00:56 00:47 00:50 00:51	PP 00:00 01:28 02:42 00:00 01:37	03:35 02:50 00:00 01:57 01:52	13:11 21:04 12:15 14:05 14:38	2	1 1	MS	2 2 1	1 3	1	2	7	7	50
2 DWHITECLOUD, ZACH 7 DPIETRANGELO, ALEX 9 CGLASS, CODY 14 DHAGUE, NICOLAS 19 R SMITH, REILLY 20 C STEPHENSON, CHANDLER		1 2 2	1	+1 +3 +1 +2 +2	1	2	16:46 25:22 14:57 16:02 18:07 16:02	21 27 19 19 21 23	AVG 00:47 00:56 00:47 00:50 00:51 00:41	PP 00:00 01:28 02:42 00:00 01:37 02:23	03:35 02:50 00:00 01:57 01:52 01:40	13:11 21:04 12:15 14:05 14:38 11:59	2 1 1 3	1	1	2 2 2	1 3 1	1	1 1			
2 DWHITECLOUD, ZACH 7 DPIETRANGELO, ALEX 9 CGLASS, CODY 14 DHAGUE, NICOLAS 19 R SMITH, REILLY 20 C STEPHENSON, CHANDLER 23 DMARTINEZ, ALEC		1 2 2	1 2	+1 +3 +1 +2 +2 +1	1	2	16:46 25:22 14:57 16:02 18:07 16:02 19:22	21 27 19 19 21 23	00:47 00:56 00:47 00:50 00:51 00:41 00:50	PP 00:00 01:28 02:42 00:00 01:37 02:23 00:00	03:35 02:50 00:00 01:57 01:52 01:40 03:36	13:11 21:04 12:15 14:05 14:38 11:59 15:46	2 1 1 3 3	1 1 2	1	2 2 1 3	1 3 1 1	1 1 1	1 1 4	7	7	50
2 DWHITECLOUD, ZACH 7 DPIETRANGELO, ALEX 9 C GLASS, CODY 14 DHAGUE, NICOLAS 19 R SMITH, REILLY 20 C STEPHENSON, CHANDLER 23 DMARTINEZ, ALEC 27 DTHEODORE, SHEA		1 2 2	1 2	+1 +3 +1 +2 +2	1	2	16:46 25:22 14:57 16:02 18:07 16:02 19:22 25:45	21 27 19 19 21 23 23	AVG 00:47 00:56 00:47 00:50 00:51 00:41 00:50 00:57	PP 00:00 01:28 02:42 00:00 01:37 02:23 00:00 02:32	03:35 02:50 00:00 01:57 01:52 01:40 03:36 00:01	13:11 21:04 12:15 14:05 14:38 11:59 15:46 23:12	2 1 1 3 3	1 2 7	1 1 2	2 2 1 3 2	1 3 1	1 1 2	1 1	7	7	50
2 DWHITECLOUD, ZACH 7 DPIETRANGELO, ALEX 9 CGLASS, CODY 14 DHAGUE, NICOLAS 19 R SMITH, REILLY 20 C STEPHENSON, CHANDLER 23 DMARTINEZ, ALEC 27 DTHEODORE, SHEA 28 L CARRIER, WILLIAM		1 2 2	1 2	+1 +3 +1 +2 +2 +1	1	2	16:46 25:22 14:57 16:02 18:07 16:02 19:22 25:45 09:41	21 27 19 19 21 23 23 27 14	AVG 00:47 00:56 00:47 00:50 00:51 00:41 00:50 00:57	PP 00:00 01:28 02:42 00:00 01:37 02:23 00:00 02:32 00:00	03:35 02:50 00:00 01:57 01:52 01:40 03:36 00:01 00:00	13:11 21:04 12:15 14:05 14:38 11:59 15:46 23:12 09:41	2 1 1 3 3	1 1 2	1	2 2 1 3 2	1 3 1 1	1 1 1	1 1 4 1	7	7	50
2 DWHITECLOUD, ZACH 7 DPIETRANGELO, ALEX 9 CGLASS, CODY 14 DHAGUE, NICOLAS 19 R SMITH, REILLY 20 CSTEPHENSON, CHANDLER 23 DMARTINEZ, ALEC 27 DTHEODORE, SHEA 28 L CARRIER, WILLIAM 52 DCOGHLAN, DYLAN		1 2 2	1 2	+1 +3 +1 +2 +2 +1	1	2	16:46 25:22 14:57 16:02 18:07 16:02 19:22 25:45 09:41 12:33	21 27 19 19 21 23 23 27 14	AVG 00:47 00:56 00:47 00:50 00:51 00:41 00:50 00:57 00:41	PP 00:00 01:28 02:42 00:00 01:37 02:23 00:00 02:32 00:00 00:00 00:00	03:35 02:50 00:00 01:57 01:52 01:40 03:36 00:01 00:00	13:11 21:04 12:15 14:05 14:38 11:59 15:46 23:12 09:41 12:33	2 1 1 3 3	1 2 7	1 1 2 1	2 2 2 1 3 2 1 2	1 3 1 1 1	1 1 2	1 1 4	7	7	50
2 DWHITECLOUD, ZACH 7 DPIETRANGELO, ALEX 9 CGLASS, CODY 14 DHAGUE, NICOLAS 19 R SMITH, REILLY 20 C STEPHENSON, CHANDLER 23 D MARTINEZ, ALEC 27 DTHEODORE, SHEA 28 L CARRIER, WILLIAM 52 DCOGHLAN, DYLAN 55 R KOLESAR, KEEGAN	1	1 2 2	1 2 2	+1 +3 +1 +2 +2 +1 +1	1	2	16:46 25:22 14:57 16:02 18:07 16:02 19:22 25:45 09:41 12:33 12:13	21 27 19 19 21 23 23 27 14 17	AVG 00:47 00:56 00:47 00:50 00:51 00:41 00:50 00:57 00:41 00:44	PP 00:00 01:28 02:42 00:00 01:37 02:23 00:00 02:32 00:00 00:00 00:00 00:00 00:00	03:35 02:50 00:00 01:57 01:52 01:40 03:36 00:01 00:00 00:00	13:11 21:04 12:15 14:05 14:38 11:59 15:46 23:12 09:41 12:33 12:13	1 1 3 3 1	1 2 7	1 1 2	2 2 1 3 2	1 3 1 1	1 1 2 1	1 1 4 1	7	7	50
2 DWHITECLOUD, ZACH 7 DPIETRANGELO, ALEX 9 CGLASS, CODY 14 DHAGUE, NICOLAS 19 R SMITH, REILLY 20 C STEPHENSON, CHANDLER 23 DMARTINEZ, ALEC 27 DTHEODORE, SHEA 28 L CARRIER, WILLIAM 52 DCOGHLAN, DYLAN 55 R KOLESAR, KEEGAN 61 R STONE, MARK	1	1 2 3	1 2 2 2 2	+1 +2 +2 +1 +1	1	2	16:46 25:22 14:57 16:02 18:07 16:02 19:22 25:45 09:41 12:33 12:13 15:53	21 27 19 19 21 23 23 27 14 17 15 21	00:47 00:56 00:47 00:50 00:51 00:41 00:50 00:57 00:41 00:44 00:48	PP 00:00 01:28 02:42 00:00 01:37 02:23 00:00 02:32 00:00 00:00 00:00 00:00 00:32	03:35 02:50 00:00 01:57 01:52 01:40 03:36 00:01 00:00 00:00 00:00 01:46	13:11 21:04 12:15 14:05 14:38 11:59 15:46 23:12 09:41 12:33 12:13 11:35	2 1 1 3 3 1	1 2 7	1 1 2 1 1	2 2 1 3 2 1 2 3	1 3 1 1 1 1	1 1 2	1 1 1 1	7	7	50
2 DWHITECLOUD, ZACH 7 DPIETRANGELO, ALEX 9 C GLASS, CODY 14 DHAGUE, NICOLAS 19 R SMITH, REILLY 20 C STEPHENSON, CHANDLER 23 DMARTINEZ, ALEC 27 D THEODORE, SHEA 28 L CARRIER, WILLIAM 52 DCOGHLAN, DYLAN 55 R KOLESAR, KEEGAN 61 R STONE, MARK 67 L PACIORETTY, MAX	1	1 2 2 1 1 1 1 1 1 1 1 1 1	2 2 1	+1 +3 +1 +2 +2 +1 +1 +1	1	2	16:46 25:22 14:57 16:02 18:07 16:02 19:22 25:45 09:41 12:33 12:13 15:53 15:03	21 27 19 19 21 23 23 27 14 17 15 21	00:47 00:56 00:47 00:50 00:51 00:51 00:50 00:57 00:41 00:44 00:48 00:45	PP 00:00 01:28 02:42 00:00 01:37 02:23 00:00 02:32 00:00 00:00 00:00 02:32 02:39	03:35 02:50 00:00 01:57 01:52 01:40 03:36 00:01 00:00 00:00 01:46 00:00	13:11 21:04 12:15 14:05 14:38 11:59 15:46 23:12 09:41 12:33 12:13 11:35 12:24	1 1 3 3 1 1 6	1 2 7 1	1 1 2 1 1 3	2 2 1 3 2 1 2 3	1 3 1 1 1	1 1 2 1 2	1 1 1 1	6	7 7 3	50 46 0
2 DWHITECLOUD, ZACH 7 D PIETRANGELO, ALEX 9 C GLASS, CODY 14 DHAGUE, NICOLAS 19 R SMITH, REILLY 20 C STEPHENSON, CHANDLER 23 D MARTINEZ, ALEC 27 D THEODORE, SHEA 28 L CARRIER, WILLIAM 52 D COGHLAN, DYLAN 55 R KOLESAR, KEEGAN 61 R STONE, MARK 67 L PACIORETTY, MAX 71 C KARLSSON, WILLIAM	1	1 2 2 1 1 1 1 1 1 1 1 1 1	1 2 2 2 2	+1 +2 +2 +1 +1	1 1 1	2 2 2	16:46 25:22 14:57 16:02 18:07 16:02 19:22 25:45 09:41 12:33 12:13 15:53 15:03 18:30	21 27 19 19 21 23 23 27 14 17 15 21 19	AVG 00:47 00:56 00:47 00:50 00:51 00:41 00:50 00:41 00:44 00:48 00:45 00:47 00:50	PP 00:00 01:28 02:42 00:00 01:37 02:23 00:00 00:00 00:00 00:00 00:00 00:32 02:32 02:39 01:21	03:35 02:50 00:00 01:57 01:52 01:40 03:36 00:01 00:00 00:00 01:46 00:00 02:26	13:11 21:04 12:15 14:05 14:38 11:59 15:46 23:12 09:41 12:33 12:13 11:35 12:24 14:43	1 1 3 3 1 1 6 2	1 2 7 1	1 1 2 1 1	2 2 1 3 2 1 2 3	1 3 1 1 1 1 1	1 1 2 1	1 1 1 1	7 6 0	7 7 3 4	50 46 0 78
2 DWHITECLOUD, ZACH 7 D PIETRANGELO, ALEX 9 CGLASS, CODY 14 DHAGUE, NICOLAS 19 R SMITH, REILLY 20 C STEPHENSON, CHANDLER 23 DMARTINEZ, ALEC 27 DTHEODORE, SHEA 28 L CARRIER, WILLIAM 52 D COGHLAN, DYLAN 55 R KOLESAR, KEEGAN 61 R STONE, MARK 67 L PACIORETTY, MAX 71 C KARLSSON, WILLIAM 75 R REAVES, RYAN	1 1 1 1 1	1 2 3	1 2 2 2 1 2	+1 +3 +1 +2 +2 +1 +1 +1 +2 +2 +2 +2 +2	1	2	16:46 25:22 14:57 16:02 18:07 16:02 19:22 25:45 09:41 12:33 12:13 15:53 15:03 18:30 10:44	21 27 19 19 21 23 23 27 14 17 15 21 19 22	AVG 00:47 00:56 00:47 00:50 00:51 00:41 00:50 00:41 00:44 00:48 00:45 00:47 00:50 00:42	PP 00:00 01:28 02:42 00:00 01:37 02:23 00:00 00:00 00:00 00:00 00:00 00:32 02:39 01:21 00:00	03:35 02:50 00:00 01:57 01:52 01:40 03:36 00:01 00:00 00:00 01:46 00:00 02:26 00:00	13:11 21:04 12:15 14:05 14:38 11:59 15:46 23:12 09:41 12:33 12:13 11:35 12:24 14:43 10:44	1 1 3 3 1 1 6 2	1 2 7 1 1 1 1 1	1 1 2 1 1 3	2 2 1 3 2 1 2 3 1 2 3	1 3 1 1 1 1	1 1 2 1 2	1 1 1 1 1 1	6	7 7 3 4	50 46 0
2 DWHITECLOUD, ZACH 7 DPIETRANGELO, ALEX 9 CGLASS, CODY 14 DHAGUE, NICOLAS 19 R SMITH, REILLY 20 CSTEPHENSON, CHANDLER 23 DMARTINEZ, ALEC 27 DTHEODORE, SHEA 28 L CARRIER, WILLIAM 52 D COGHLAN, DYLAN 55 R KOLESAR, KEEGAN 61 R STONE, MARK 67 L PACIORETTY, MAX 71 CKARLSSON, WILLIAM 75 R REAVES, RYAN 81 C MARCHESSAULT, JONATHAN	1 1 1 1 1 1 1 1	1 2 3	1 2 2 2 1 2	+1 +3 +1 +2 +2 +1 +1 +1 +2 +2 +2 +2 +2	1 1 1	2 2 2	16:46 25:22 14:57 16:02 18:07 16:02 19:22 25:45 09:41 12:33 12:13 15:53 15:03 18:30 10:44 16:09	21 27 19 19 21 23 23 27 14 17 15 21 19 22 15	AVG 00:47 00:56 00:47 00:50 00:51 00:41 00:50 00:41 00:44 00:44 00:45 00:45 00:47 00:50 00:42 00:51	PP 00:00 01:28 02:42 00:00 01:37 02:23 00:00 00:32 00:00 00:00 00:32 02:39 01:21 00:00 01:18	03:35 02:50 00:00 01:57 01:52 01:40 03:36 00:01 00:00 00:00 00:00 00:00 00:00 00:226 00:00 00:01	13:11 21:04 12:15 14:05 14:38 11:59 15:46 23:12 09:41 12:33 12:13 11:35 12:24 14:43 10:44 14:50	1 1 3 3 1 1 6 2 1 5	1 2 7 1	1 2 1 1 3 1 1	2 2 1 3 2 1 2 3	1 3 1 1 1 1 1	1 1 2 1 2 2	1 1 1 1 1 1	7 6 0	7 7 3 4	50 46 0 78
2 DWHITECLOUD, ZACH 7 DPIETRANGELO, ALEX 9 CGLASS, CODY 14 DHAGUE, NICOLAS 19 R SMITH, REILLY 20 CSTEPHENSON, CHANDLER 23 D MARTINEZ, ALEC 27 DTHEODORE, SHEA 28 L CARRIER, WILLIAM 52 D COGHLAN, DYLAN 55 R KOLESAR, KEEGAN 61 R STONE, MARK 67 L PACIORETTY, MAX 71 C KARLSSON, WILLIAM 75 R REAVES, RYAN 81 C MARCHESSAULT, JONATHAN 89 R TUCH, ALEX	1 1 1 1 1	1 2 3	1 2 2 2 1 2	+1 +3 +1 +2 +2 +1 +1 +1 +2 +2 +2 +2 +2	1 1 1	2 2 2	16:46 25:22 14:57 16:02 18:07 16:02 19:22 25:45 09:41 12:33 12:13 15:53 18:30 10:44 16:09 17:06	21 27 19 19 21 23 23 27 14 17 15 21 19 22 15 19	AVG 00:47 00:56 00:47 00:50 00:51 00:41 00:50 00:41 00:44 00:45 00:45 00:45 00:51	PP 00:00 01:28 02:42 00:00 01:37 02:23 00:00 00:00 00:00 02:32 02:39 01:21 00:00 01:18 01:28	03:35 02:50 00:00 01:57 01:52 01:40 03:36 00:01 00:00 00:00 01:46 00:00 02:26 00:00 00:01 01:48	13:11 21:04 12:15 14:05 14:38 11:59 15:46 23:12 09:41 12:33 12:13 11:35 12:24 14:43 10:44 14:50 13:50	1 1 3 3 1 1 6 2 1 5	1 2 7 1 1 1 2 2	1 1 2 1 1 3	2 2 1 3 2 1 2 3 1 1 2 1	1 3 1 1 1 1 1	1 1 2 1 2 2 1	1 1 1 1 1 1 1 2	7 6 0	7 7 3 4 0	50 46 0 78 100
2 DWHITECLOUD, ZACH 7 DPIETRANGELO, ALEX 9 C GLASS, CODY 14 DHAGUE, NICOLAS 19 R SMITH, REILLY 20 C STEPHENSON, CHANDLER 23 DMARTINEZ, ALEC 27 D THEODORE, SHEA 28 L CARRIER, WILLIAM 52 DCOGHLAN, DYLAN 55 R KOLESAR, KEEGAN 61 R STONE, MARK 67 L PACIORETTY, MAX 71 C KARLSSON, WILLIAM 75 R REAVES, RYAN 81 C MARCHESSAULT, JONATHAN 89 R TUCH, ALEX 92 L NOSEK, TOMAS	1 1 1 1 1 1 1 1	1 2 3	1 2 2 2 1 2	+1 +3 +1 +2 +2 +1 +1 +1 +2 +2 +2 +2 +2	1 1 1	2 2 2	16:46 25:22 14:57 16:02 18:07 16:02 19:22 25:45 09:41 12:33 12:13 15:53 15:03 18:30 10:44 16:09	21 27 19 19 21 23 23 27 14 17 15 21 19 22 15	AVG 00:47 00:56 00:47 00:50 00:51 00:41 00:50 00:41 00:44 00:45 00:45 00:45 00:51	PP 00:00 01:28 02:42 00:00 01:37 02:23 00:00 00:00 00:00 02:32 02:39 01:21 00:00 01:18 01:28	03:35 02:50 00:00 01:57 01:52 01:40 03:36 00:01 00:00 00:00 00:00 00:00 00:00 00:226 00:00 00:01	13:11 21:04 12:15 14:05 14:38 11:59 15:46 23:12 09:41 12:33 12:13 11:35 12:24 14:43 10:44 14:50 13:50	1 1 3 3 1 1 6 2 1 5	1 2 7 1 1 1 1 1	1 2 1 1 3 1 1	2 2 1 3 2 1 2 3 1 2 3	1 3 1 1 1 1 1	1 1 2 1 2 2	1 1 1 1 1 1	7 6 0	7 7 3 4	50 46 0 78 100
2 DWHITECLOUD, ZACH 7 DPIETRANGELO, ALEX 9 C GLASS, CODY 14 DHAGUE, NICOLAS 19 R SMITH, REILLY 20 C STEPHENSON, CHANDLER 23 DMARTINEZ, ALEC 27 DTHEODORE, SHEA 28 L CARRIER, WILLIAM 52 DCOGHLAN, DYLAN 55 R KOLESAR, KEEGAN 61 R STONE, MARK 67 L PACIORETTY, MAX 71 C KARLSSON, WILLIAM 75 R REAVES, RYAN 81 C MARCHESSAULT, JONATHAN 89 R TUCH, ALEX 92 L NOSEK, TOMAS 29 G FLEURY, MARC-ANDRE	1 1 1 1 1 1 1 1	1 2 3	1 2 2 2 1 2	+1 +3 +1 +2 +2 +1 +1 +1 +2 +2 +2 +2 +2	1 1 1	2 2 2	16:46 25:22 14:57 16:02 18:07 16:02 19:22 25:45 09:41 12:33 12:13 15:53 18:30 10:44 16:09 17:06	21 27 19 19 21 23 23 27 14 17 15 21 19 22 15 19	AVG 00:47 00:56 00:47 00:50 00:51 00:41 00:50 00:41 00:44 00:45 00:45 00:45 00:51	PP 00:00 01:28 02:42 00:00 01:37 02:23 00:00 00:00 00:00 02:32 02:39 01:21 00:00 01:18 01:28	03:35 02:50 00:00 01:57 01:52 01:40 03:36 00:01 00:00 00:00 01:46 00:00 02:26 00:00 00:01 01:48	13:11 21:04 12:15 14:05 14:38 11:59 15:46 23:12 09:41 12:33 12:13 11:35 12:24 14:43 10:44 14:50 13:50	1 1 3 3 1 1 6 2 1 5	1 2 7 1 1 1 2 2	1 2 1 1 3 1 1	2 2 1 3 2 1 2 3 1 1 2 1	1 3 1 1 1 1 1	1 1 2 1 2 2 1	1 1 1 1 1 1 1 2	7 6 0	7 7 3 4 0	50 46 0 78 100
2 DWHITECLOUD, ZACH 7 DPIETRANGELO, ALEX 9 CGLASS, CODY 14 DHAGUE, NICOLAS 19 R SMITH, REILLY 20 C STEPHENSON, CHANDLER 23 DMARTINEZ, ALEC 27 DTHEODORE, SHEA 28 L CARRIER, WILLIAM 52 D COGHLAN, DYLAN 55 R KOLESAR, KEEGAN 61 R STONE, MARK 67 L PACIORETTY, MAX 71 C KARLSSON, WILLIAM 75 R REAVES, RYAN 81 C MARCHESSAULT, JONATHAN 89 R TUCH, ALEX 92 L NOSEK, TOMAS 29 G FLEURY, MARC-ANDRE 35 G DANSK, OSCAR	1 1 1 1 1 1 1 1 1 1 1 1 1 1 1 1 1 1 1 1	1 : 1 : 1 : 1 : 1	2 1 2 1 2	+1 +3 +1 +2 +2 +1 +1 +1 +2 +2 +2 +2 +2	1 1 1 1	2 2 2 2	16:46 25:22 14:57 16:02 18:07 16:02 19:22 25:45 09:41 12:33 12:13 15:53 18:30 10:44 16:09 17:06	21 27 19 19 21 23 23 27 14 17 15 21 19 22 15 19	AVG 00:47 00:56 00:47 00:50 00:51 00:41 00:50 00:41 00:44 00:45 00:45 00:45 00:51	PP 00:00 01:28 02:42 00:00 01:37 02:23 00:00 00:00 00:00 02:32 02:39 01:21 00:00 01:18 01:28	03:35 02:50 00:00 01:57 01:52 01:40 03:36 00:01 00:00 00:00 01:46 00:00 02:26 00:00 00:01 01:48	13:11 21:04 12:15 14:05 14:38 11:59 15:46 23:12 09:41 12:33 12:13 11:35 12:24 14:43 10:44 14:50 13:50	1 1 3 3 1 1 6 2 1 5 2	1 2 7 1 1 1 1 2 1 1	1 1 2 1 1 1 1 1 1 1	2 2 1 3 2 1 2 3 1 2 1 2 1 2	1 3 1 1 1 1 1 1 1	1 1 2 1 2 2 1 1 1	1 1 1 1 1 1 2 1	7 6 0 14 1	7 7 3 4 0 6	50 46 0 78 100
2 DWHITECLOUD, ZACH 7 D PIETRANGELO, ALEX 9 C GLASS, CODY 14 DHAGUE, NICOLAS 19 R SMITH, REILLY 20 C STEPHENSON, CHANDLER 23 D MARTINEZ, ALEC 27 D THEODORE, SHEA 28 L CARRIER, WILLIAM 52 D COGHLAN, DYLAN 55 R KOLESAR, KEEGAN 61 R STONE, MARK 67 L PACIORETTY, MAX 71 C KARLSSON, WILLIAM 75 R REAVES, RYAN 81 C MARCHESSAULT, JONATHAN 89 R TUCH, ALEX 92 L NOSEK, TOMAS 29 G FLEURY, MARC-ANDRE	1 1 1 1 1 1 1 1 1 1 1 1 1 1 1 1 1 1 1 1	1 : 1 : 1 : 1 : 1	2 1 2 1 2	+1 +3 +1 +2 +2 +1 +1 +1 +2 +2 +2 +2 +2	1 1 1 1	2 2 2	16:46 25:22 14:57 16:02 18:07 16:02 19:22 25:45 09:41 12:33 12:13 15:53 18:30 10:44 16:09 17:06	21 27 19 19 21 23 23 27 14 17 15 21 19 22 15 19	AVG 00:47 00:56 00:47 00:50 00:51 00:41 00:50 00:41 00:44 00:45 00:45 00:45 00:51	PP 00:00 01:28 02:42 00:00 01:37 02:23 00:00 00:00 00:00 02:32 02:39 01:21 00:00 01:18 01:28	03:35 02:50 00:00 01:57 01:52 01:40 03:36 00:01 00:00 00:00 01:46 00:00 02:26 00:00 00:01 01:48	13:11 21:04 12:15 14:05 14:38 11:59 15:46 23:12 09:41 12:33 12:13 11:35 12:24 14:43 10:44 14:50 13:50	1 1 3 3 1 1 6 2 1 5	1 2 7 1 1 1 1 2 1 1	1 1 2 1 1 1 1 1 1 1 1	2 2 1 3 2 1 2 3 1 2 1 2 1 2	1 3 1 1 1 1 1 1 1	1 1 2 1 2 2 1 1 1	1 1 1 1 1 1 2 1	7 6 0	7 7 3 4 0 6	50 46 0 78 100

G=Goals A=Assists P=Points +/.=Plus/Minus PN=Number of Penalties PIM=Penalty Minutes TOI=Time On Ice SHF=# of Shifts AVG=Average Time/Shift S=Shots on Goal A/B=Attempts Blocked MS=Missed Shots HT=Hits Given GV=Giveaways TK=Takeaways BS=Blocked Shots FW=Faceoffs Won FL=Faceoffs Lost F%=Faceoff Win Percentage PP=Power Play SH=Short Handed EV=Even Strength OT=Overtime TOT=Total



# MAR. 8 - GAME SUMMARY

VISITOR HOME



0



# **Game Summary**

Monday, March 8, 2021 Attendance at Xcel Energy Center Start 7:08 CST; End 9:30 CST Game 0398 Final



2



VEGAS GOLDEN KNIGHTS Game 22 Away Game 9

MINNESOTA WILD Game 23 Home Game 9

					SCORING	SUMMARY		
G	Per	Time	Str	Team Goal Scorer	Assist	Assist	VGK on Ice	MIN on Ice
1	1	10:51	EV	MIN 22 K.FIALA(8)	49 V.RASK(5)		9, 22, 29, 52, 55, 67	11, 22, 24, 25, 34, 49
2	3	19:54	EV-EN	MIN 25 J.BRODIN(4)	14 J.ERIKSSON EK(5)	17 M.FOLIGNO(8)	19, 27, 67, 71, 81, 89	14, 17, 18, 25, 28, 34

# **VEGAS GOLDEN KNIGHTS**

# **MINNESOTA WILD**

### PENALTY SUMMARY

#	Per	Time	Player	PIM	Penalty	# F	Per	Time I	Play	yer	PIN	/i Penalty
1	2	9:21	9 C.GLASS	2	Hooking	1	1	6:44		TEAM	2	Too many men/ice - bench
2	3	5:37	81 J.MARCHESSAULT	2	Tripping	2	1	19:50	14	J.ERIKSSON EK	2	Tripping
						3	2	5:33	20	R.SUTER	2	Tripping
			TOT (PN-PIM) 2-4							TOT (PN	I-PII	/l) 3-6
	Power Plays (Goals-Opp./PPTime) 0-3/06:00 Power Plays (Goals-Opp./PPTime) 0-2/04:00											

### **BY PERIOD**

Per	Goals	Shots	PN	PIM	Per	Goals	Shots	PN	PIM
1	0	5	0	0	1	1	10	2	4
2	0	14	1	2	2	0	5	1	2
3	0	7	1	2	3	1	6	0	0
TOT	0	26	2	4	TOT	2	21	3	6

# POWER PLAYS (Goals-Occurrences / Time)

5v4	5v3	4v3	5v4	5v3	4v3	
0-3/06:00			0-2/04:00			

# **EVEN STRENGTH (Goals-Occurrences / Time)**

5v5	4v4	3v3	TOT	5v5	4v4	3v3	TOT
0-6/50:00			0-6/50:00	2-6/50:00			2-6/50:00

### **GOALTENDER SUMMARY**

VEGAS GOLDEN KNIGHTS		TOI				GOALS-SHOTS AGAINST			
		PP	SH	TOT	1	2	3	TOT	
29 G FLEURY, MARC-ANDRE (L)	48:19	06:00	04:00	58:19	1-10	0-5	0-6	1-21	
35 G DANSK, OSCAR									
EMPTY NET	01:41	00:00	00:00	01:41			1-0	1-0	
TEAM TOTALS	50:00	06:00	04:00	60:00	1-10	0-5	1-6	2-21	

MINNESOTA WILD		TOI				GOALS-SHOTS AGAINST			
MINNESO IA WILD	EV	PP	SH	TOT	1	2	3	TOT	
33 G TALBOT, CAM									
34 G KAHKONEN, KAAPO (W)	49:48	04:00	06:00	59:48	0-5	0-14	0-7	0-26	
EMPTY NET	00:12	00:00	00:00	00:12					
TEAM TOTALS	50:00	04:00	06:00	60:00	0-5	0-14	0-7	0-26	

OFFICIALS			3 STARS By:WildM Media			
Referee #6 Francis Charron #29 Ian Walsh Standby	Linesman #71 Brad Kovachik #55 Kyle Flemington Standby	1. 2. 3.	MIN MIN VGK	G 34 K.KAHKONEN L 22 K.FIALA G 29 M.FLEURY		

<sup>©</sup> Copyright 2021, National Hockey League 2021-03-09-6.51.38

## MAR. 8 - EVENT SUMMARY



VISITOR HOME



0



### **Event Summary**

Monday, March 8, 2021 Attendance at Xcel Energy Center Start 7:08 CST; End 9:30 CST Game 0398 Final



2



VEGAS GOLDEN KNIGHTS Game 22 Away Game 9

MINNESOTA WILD Game 23 Home Game 9

### SHOTS SUMMARY (Goals-Shots On Goal)

E	V		PP		SH		TO	Т	E,	V		PP		SH		TO	Т
0-2	22		0-4				0-2	6	2-2	20				0-1		2-2	:1
5v5	5v4	5v3	4v5	4v4	4v3	3v5	3v4	3v3	5v5	5v4	5v3	4v5	4v4	4v3	3v5	3v4	3v3
0-22	0-4								2-20			0-1					

### FACE-OFF SUMMARY (Face-offs Won-Face-offs Total / Percentage)

EV	PP	SH	TOT	EV	PP	SH	TOT
29-50/58%	3-7/43%	3-4/75%	35-61/57%	21-50/42%	1-4/25%	4-7/57%	26-61/43%

					-	TEAM S	SUMM	IARY													
VEGAS GOLDEN KNIGHTS	G	ΑP	+/-	PN	ЫМ				OI			s	A/B	MS	нт	G۷	тк	BS	FW	FL	F%
	ľ	Α.		ļ		TOT	SHF	AVG	PP	SH	EV	Ŭ				٠.	•••				. 70
2 DWHITECLOUD, ZACH	_	<u> </u>	_	_	_	21:48				03:50		_	1	1	1			3	_	_	0.5
9 CGLASS, CODY	_	<u> </u>	-1	1	2	15:00				00:12		2	_	1		_		_	2	6	25
10 C ROY, NICOLAS	1					14:27	18			00:58		_	2		_	1		2	0	1	0
14 D HAGUE, NICOLAS	1					21:38				00:45			1		4						
19 R SMITH, REILLY	1		-1			17:09				01:23		3			1						
20 C STEPHENSON, CHANDLER	1		<u> </u>			18:33				01:44				1	2			1	6	6	50
22 D HOLDEN, NICK	_	Ш	-1			10:12	14			00:00		2			1		1	1			
23 D MARTINEZ, ALEC	_	Ш				24:37	28			03:15			1		1			1			
27 D THEODORE, SHEA	_		-1			26:13				00:00				1			1	1			
28 L CARRIER, WILLIAM						09:36	13			00:00		2	1		1						
52 D COGHLAN, DYLAN			-1			11:43	17			00:10			1					1			
55 R KOLESAR, KEEGAN			-1			09:47	13			00:00					1	1					
67 L PACIORETTY, MAX			-2			18:28	20			00:12		5	3				1		2	1	67
71 C KARLSSON, WILLIAM			-1			17:59	22			01:06			1		1		1		15	7	68
75 R REAVES, RYAN						11:10	13	00:51	00:00	00:00	11:10	1	1		3			1			
81 C MARCHESSAULT, JONATHAN			-1	1	2	16:39	22	00:45	02:38	00:00	14:01	1	2	1			1	1	1	1	50
89 R TUCH, ALEX			-1			21:02	22	00:57	03:16	01:27	16:19	1		1				1			
92 L NOSEK, TOMAS	T					12:04	15	00:48	00:00	00:58	11:06				1	1			9	4	69
29 G FLEURY, MARC-ANDRE																					
35 G DANSK, OSCAR																					
TEAM TOTALS	3 0	0 0	-11	2	4							26	14	6	17	3	5	13	35	26	57
								т	OI												
MINNESOTA WILD	G	ΑP	+/-	PN	PIM							S	A/B	MS	HT	G۷	ΤK	BS	FW	FL	IF%
	G	A P	+/-	PN	PIM		SHF	AVG	PP	SH	EV	S	A/B	MS		G۷	TK	BS	FW	FL	F%
7 CSTURM, NICO	G	AP		PN	PIM	09:20	16	<b>AVG</b> 00:35	<b>PP</b> 00:00	00:55	08:25			MS	<b>HT</b> 1	GV		BS			
7 CSTURM, NICO 11 L PARISE, ZACH	G	AP	+/-	PN	PIM	09:20 15:48	16 18	<b>AVG</b> 00:35 00:52	<b>PP</b> 00:00 01:10	00:55 01:47	08:25 12:51		<b>A/B</b> 1	MS	1	GV	<b>TK</b>		2	0	100
7 CSTURM, NICO 11 L PARISE, ZACH 13 CBONINO, NICK	G		+1			09:20 15:48 11:41	16 18 16	<b>AVG</b> 00:35 00:52 00:43	PP 00:00 01:10 00:00	00:55 01:47 01:58	08:25 12:51 09:43			MS	1	GV		<b>BS</b>	2	0	100 45
7 CSTURM, NICO 11 L PARISE, ZACH 13 C BONINO, NICK 14 C ERIKSSON EK, JOEL	G	1 1	+1	<b>PN</b>	2	09:20 15:48 11:41 18:56	16 18 16 23	AVG 00:35 00:52 00:43 00:49	PP 00:00 01:10 00:00 02:50	00:55 01:47 01:58 01:02	08:25 12:51 09:43 15:04	3	1	MS	1 1 1	GV		1	2 5 6	0 6 12	100 45 33
7 CSTURM, NICO 11 L PARISE, ZACH 13 CBONINO, NICK 14 C ERIKSSON EK, JOEL 17 L FOLIGNO, MARCUS	G		+1 +1 +1			09:20 15:48 11:41 18:56 16:28	16 18 16 23 21	<b>AVG</b> 00:35 00:52 00:43 00:49 00:47	PP 00:00 01:10 00:00 02:50 00:00	00:55 01:47 01:58 01:02 02:15	08:25 12:51 09:43 15:04 14:13	3	1	MS	1 1 1 3	GV			2 5 6	0 6 12 1	100 45 33 0
7 CSTURM, NICO 11 L PARISE, ZACH 13 C BONINO, NICK 14 C ERIKSSON EK, JOEL 17 L FOLIGNO, MARCUS 18 L GREENWAY, JORDAN	G	1 1	+1	1	2	09:20 15:48 11:41 18:56 16:28 17:39	16 18 16 23 21 23	00:35 00:52 00:43 00:49 00:47 00:46	PP 00:00 01:10 00:00 02:50 00:00 00:48	00:55 01:47 01:58 01:02 02:15 01:55	08:25 12:51 09:43 15:04 14:13 14:56	3	1 1 1	MS	1 1 1 3 4	GV		1	2 5 6	0 6 12	100 45 33
7 CSTURM, NICO 11 L PARISE, ZACH 13 C BONINO, NICK 14 C ERIKSSON EK, JOEL 17 L FOLIGNO, MARCUS 18 L GREENWAY, JORDAN 20 D SUTER, RYAN	G	1 1	+1 +1 +1			09:20 15:48 11:41 18:56 16:28 17:39 19:23	16 18 16 23 21 23 21	AVG 00:35 00:52 00:43 00:49 00:47 00:46 00:55	PP 00:00 01:10 00:00 02:50 00:00 00:48 02:03	00:55 01:47 01:58 01:02 02:15 01:55 01:32	08:25 12:51 09:43 15:04 14:13 14:56 15:48	3	1	MS	1 1 1 3	GV		1	2 5 6	0 6 12 1	100 45 33 0
7 CSTURM, NICO 11 L PARISE, ZACH 13 C BONINO, NICK 14 C ERIKSSON EK, JOEL 17 L FOLIGNO, MARCUS 18 L GREENWAY, JORDAN 20 DSUTER, RYAN 21 D SOUCY, CARSON		1 1 1	+1 +1 +1 +1	1	2	09:20 15:48 11:41 18:56 16:28 17:39 19:23 14:11	16 18 16 23 21 23 21 21	AVG 00:35 00:52 00:43 00:49 00:47 00:46 00:55 00:40	PP 00:00 01:10 00:00 02:50 00:00 00:48 02:03 00:00	00:55 01:47 01:58 01:02 02:15 01:55 01:32 00:00	08:25 12:51 09:43 15:04 14:13 14:56 15:48 14:11	1	1 1 1 1		1 1 3 4 2		2	1	2 5 6	0 6 12 1	100 45 33 0
7 CSTURM, NICO 11 L PARISE, ZACH 13 C BONINO, NICK 14 C ERIKSSON EK, JOEL 17 L FOLIGNO, MARCUS 18 L GREENWAY, JORDAN 20 D SUTER, RYAN 21 D SOUCY, CARSON 22 L FIALA, KEVIN	G	1 1 1	+1 +1 +1 +1 +1	1	2	09:20 15:48 11:41 18:56 16:28 17:39 19:23 14:11 15:01	16 18 16 23 21 23 21 21 21 15	AVG 00:35 00:52 00:43 00:49 00:47 00:46 00:55 00:40 01:00	PP 00:00 01:10 00:00 02:50 00:048 02:03 00:00 03:12	00:55 01:47 01:58 01:02 02:15 01:55 01:32 00:00 00:32	08:25 12:51 09:43 15:04 14:13 14:56 15:48 14:11 11:17	1	1 1 1	2	1 1 1 3 4 2	<b>GV</b>	2	1 1	2 5 6	0 6 12 1	100 45 33 0
7 CSTURM, NICO 11 L PARISE, ZACH 13 C BONINO, NICK 14 C ERIKSSON EK, JOEL 17 L FOLIGNO, MARCUS 18 L GREENWAY, JORDAN 20 D SUTER, RYAN 21 D SOUCY, CARSON 22 L FIALA, KEVIN 24 D DUMBA, MATT	1	1 1 1 1 1 1 1 1 1 1 1 1 1 1 1 1 1 1 1 1	+1 +1 +1 +1 +1 +1	1	2	09:20 15:48 11:41 18:56 16:28 17:39 19:23 14:11 15:01 23:31	16 18 16 23 21 23 21 21 21 15 25	00:35 00:52 00:43 00:49 00:46 00:55 00:40 01:00 00:56	PP 00:00 01:10 00:00 02:50 00:48 02:03 00:00 03:12 00:46	00:55 01:47 01:58 01:02 02:15 01:55 01:32 00:00 00:32 03:42	08:25 12:51 09:43 15:04 14:13 14:56 15:48 14:11 11:17 19:03	1 1 5	1 1 1 1		1 1 3 4 2		2	1 1 2	2 5 6	0 6 12 1	100 45 33 0
7 CSTURM, NICO 11 L PARISE, ZACH 13 C BONINO, NICK 14 C ERIKSSON EK, JOEL 17 L FOLIGNO, MARCUS 18 L GREENWAY, JORDAN 20 D SUTER, RYAN 21 D SOUCY, CARSON 22 L FIALA, KEVIN		1 1 1 1 1 1 1 1 1 1 1 1 1 1 1 1 1 1 1 1	+1 +1 +1 +1 +1 +1	1	2	09:20 15:48 11:41 18:56 16:28 17:39 19:23 14:11 15:01	16 18 16 23 21 23 21 21 21 15	00:35 00:52 00:43 00:49 00:46 00:55 00:40 01:00 00:56	PP 00:00 01:10 00:00 02:50 00:48 02:03 00:00 03:12 00:46	00:55 01:47 01:58 01:02 02:15 01:55 01:32 00:00 00:32	08:25 12:51 09:43 15:04 14:13 14:56 15:48 14:11 11:17 19:03	1 1 5	1 1 1 1		1 1 1 3 4 2		2	1 1	2 5 6	0 6 12 1	100 45 33 0
7 CSTURM, NICO 11 L PARISE, ZACH 13 C BONINO, NICK 14 C ERIKSSON EK, JOEL 17 L FOLIGNO, MARCUS 18 L GREENWAY, JORDAN 20 D SUTER, RYAN 21 D SOUCY, CARSON 22 L FIALA, KEVIN 24 D DUMBA, MATT	1	1 1 1 1 1 1 1 1 1 1 1 1 1 1 1 1 1 1 1 1	+1 +1 +1 +1 +1 +1	1	2	09:20 15:48 11:41 18:56 16:28 17:39 19:23 14:11 15:01 23:31	16 18 16 23 21 23 21 21 21 15 25	00:35 00:52 00:43 00:49 00:47 00:46 00:55 00:40 01:00 00:56	PP 00:00 01:10 00:00 02:50 00:00 00:48 02:03 00:00 03:12 00:46 01:11	00:55 01:47 01:58 01:02 02:15 01:55 01:32 00:00 00:32 03:42	08:25 12:51 09:43 15:04 14:13 14:56 15:48 14:11 11:17 19:03 18:42	1 5 2	1 1 1 1		1 1 1 3 4 2		2	1 1 2	2 5 6	0 6 12 1	100 45 33 0 50
7 CSTURM, NICO 11 L PARISE, ZACH 13 C BONINO, NICK 14 C ERIKSSON EK, JOEL 17 L FOLIGNO, MARCUS 18 L GREENWAY, JORDAN 20 D SUTER, RYAN 21 D SOUCY, CARSON 22 L FIALA, KEVIN 24 D DUMBA, MATT 25 D BRODIN, JONAS	1	1 1 1 1 1 1 1 1 1 1 1 1 1 1 1 1 1 1 1 1	+1 +1 +1 +1 +1 +1	1	2	09:20 15:48 11:41 18:56 16:28 17:39 19:23 14:11 15:01 23:31 23:35	16 18 16 23 21 23 21 21 21 15 25 26	00:35 00:52 00:43 00:49 00:47 00:46 00:55 00:40 01:00 00:56 00:54	PP 00:00 01:10 00:00 02:50 00:08 02:03 00:00 03:12 00:46 01:11 00:00	00:55 01:47 01:58 01:02 02:15 01:55 01:32 00:00 00:32 03:42 03:42	08:25 12:51 09:43 15:04 14:13 14:56 15:48 14:11 11:17 19:03 18:42 12:52	1 5 2	1 1 1 1 2	2	1 1 3 4 2 1 2		2	1 1 2 6	2 5 6 0 1	0 6 12 1 1	100 45 33 0 50
7 CSTURM, NICO 11 L PARISE, ZACH 13 CBONINO, NICK 14 C ERIKSSON EK, JOEL 17 L FOLIGNO, MARCUS 18 L GREENWAY, JORDAN 20 DSUTER, RYAN 21 D SOUCY, CARSON 22 L FIALA, KEVIN 24 D DUMBA, MATT 25 D BRODIN, JONAS 27 C BJUGSTAD, NICK	1	1 1 1 1 1 1 1 1 1 1 1 1 1 1 1 1 1 1 1 1	+1 +1 +1 +1 +1 +1 +2	1	2	09:20 15:48 11:41 18:56 16:28 17:39 19:23 14:11 15:01 23:31 23:35 12:52	16 18 16 23 21 23 21 21 15 25 26 17	AVG 00:35 00:52 00:43 00:49 00:47 00:46 00:55 00:40 01:00 00:56 00:54 00:45 00:43	PP 00:00 01:10 00:00 02:50 00:00 00:48 02:03 00:00 03:12 00:46 01:11 00:00 00:00	00:55 01:47 01:58 01:02 02:15 01:55 01:32 00:00 00:32 03:42 00:00	08:25 12:51 09:43 15:04 14:13 14:56 15:48 14:11 11:17 19:03 18:42 12:52 15:12	3 1 1 2 2	1 1 1 1 2	2	1 1 3 4 2 1 2		2 1	1 1 2 6 1	2 5 6 0 1	0 6 12 1 1	100 45 33 0 50
7 CSTURM, NICO 11 L PARISE, ZACH 13 C BONINO, NICK 14 C ERIKSSON EK, JOEL 17 L FOLIGNO, MARCUS 18 L GREENWAY, JORDAN 20 D SUTER, RYAN 21 D SOUCY, CARSON 22 L FIALA, KEVIN 24 D DUMBA, MATT 25 D BRODIN, JONAS 27 C BJUGSTAD, NICK 28 D COLE, IAN	1	1 1 1 1 1 1 1 1 1 1 1 1 1 1 1 1 1 1 1 1	+1 +1 +1 +1 +1 +1 +2	1	2	09:20 15:48 11:41 18:56 16:28 17:39 19:23 14:11 15:01 23:31 23:35 12:52 15:58	16 18 16 23 21 23 21 21 15 25 26 17	AVG 00:35 00:52 00:43 00:49 00:47 00:46 00:55 00:40 01:00 00:56 00:54 00:45 00:43 00:59	PP 00:00 01:10 00:00 02:50 00:00 03:12 00:46 01:11 00:00 00:00 00:50	00:55 01:47 01:58 01:02 02:15 01:55 01:32 00:00 00:32 03:42 00:00 00:46	08:25 12:51 09:43 15:04 14:13 14:56 15:48 14:11 11:17 19:03 18:42 12:52 15:12 14:58	3 1 1 5 2 2	1 1 1 1 2	2	1 1 3 4 2 1 2		2 2 1	1 1 2 6 1	2 5 6 0 1	0 6 12 1 1	100 45 33 0 50
7 C STURM, NICO 11 L PARISE, ZACH 13 C BONINO, NICK 14 C ERIKSSON EK, JOEL 17 L FOLIGNO, MARCUS 18 L GREENWAY, JORDAN 20 D SUTER, RYAN 21 D SOUCY, CARSON 22 L FIALA, KEVIN 24 D DUMBA, MATT 25 D BRODIN, JONAS 27 C BJUGSTAD, NICK 28 D COLE, IAN 36 C ZUCCARELLO, MATS	1	1 1 1 1 1 1 1 1 1 1 1 1 1 1 1 1 1 1 1 1	+1 +1 +1 +1 +1 +1 +2	1	2	09:20 15:48 11:41 18:56 16:28 17:39 19:23 14:11 15:01 23:31 23:35 12:52 15:58 17:48	16 18 16 23 21 23 21 21 15 25 26 17 22 18	AVG 00:35 00:52 00:43 00:49 00:46 00:55 00:40 01:00 00:56 00:54 00:45 00:43 00:59 00:44	PP 00:00 01:10 00:00 02:50 00:00 03:12 00:46 01:11 00:00 00:00 02:50 00:00 02:50 00:00	00:55 01:47 01:58 01:02 02:15 01:55 01:32 00:00 00:32 03:42 00:00 00:46 00:00	08:25 12:51 09:43 15:04 14:13 14:56 15:48 14:11 11:17 19:03 18:42 12:52 15:12 14:58 09:35	3 1 1 5 2 2 2	1 1 1 2 1 1	2	1 1 3 4 2 1 2 3		2 2 1	1 1 2 6 1	2 5 6 0 1	0 6 12 1 1	100 45 33 0 50
7 C STURM, NICO 11 L PARISE, ZACH 13 C BONINO, NICK 14 C ERIKSSON EK, JOEL 17 L FOLIGNO, MARCUS 18 L GREENWAY, JORDAN 20 D SUTER, RYAN 21 D SOUCY, CARSON 22 L FIALA, KEVIN 24 D DUMBA, MATT 25 D BRODIN, JONAS 27 C BJUGSTAD, NICK 28 D COLE, IAN 36 C ZUCCARELLO, MATS 37 C RAU, KYLE	1	1 1 1 1 1 1 1 1 1 1 1 1 1 1 1 1 1 1 1 1	+1 +1 +1 +1 +1 +1 +2 +1	1	2	09:20 15:48 11:41 18:56 16:28 17:39 19:23 14:11 15:01 23:31 23:35 12:52 15:58 17:48	16 18 16 23 21 23 21 25 25 26 17 22 18 15 23	AVG 00:35 00:52 00:43 00:49 00:46 00:55 00:40 01:00 00:56 00:56 00:54 00:43 00:59 00:44 00:53	PP 00:00 01:10 00:00 02:50 00:00 03:12 00:06 00:00 00:50 00:00 00:50 00:00 00:50 00:00 01:10	00:55 01:47 01:58 01:02 02:15 01:55 01:32 00:00 00:32 03:42 00:00 00:46 00:00 01:36	08:25 12:51 09:43 15:04 14:13 14:56 15:48 14:11 11:17 19:03 18:42 12:52 15:12 14:58 09:35 17:07	3 1 1 5 2 2 2	1 1 1 2 1 1 1 1	2	1 1 3 4 2 1 2 3		2 2 1	1 1 2 6 1 1	2 5 6 0 1	0 6 12 1 1	100 45 33 0 50
7 CSTURM, NICO 11 L PARISE, ZACH 13 C BONINO, NICK 14 C ERIKSSON EK, JOEL 17 L FOLIGNO, MARCUS 18 L GREENWAY, JORDAN 20 D SUTER, RYAN 21 D SOUCY, CARSON 22 L FIALA, KEVIN 24 D DUMBA, MATT 25 D BRODIN, JONAS 27 C BJUGSTAD, NICK 28 D COLE, IAN 36 C ZUCCARELLO, MATS 37 C RAU, KYLE 46 D SPURGEON, JARED	1	1 1 1 1 1 1 1 1 1 1 1 1 1 1 1 1 1 1 1 1	+1 +1 +1 +1 +1 +1 +2 +1	1	2	09:20 15:48 11:41 18:56 16:28 17:39 19:23 14:11 15:01 23:31 23:35 12:52 15:58 17:48 11:11 20:35	16 18 16 23 21 23 21 25 25 26 17 22 18 15 23	AVG 00:35 00:52 00:43 00:49 00:46 00:55 00:40 01:00 00:56 00:54 00:43 00:43 00:44 00:53 00:46	PP 00:00 01:10 00:00 02:50 00:00 03:12 00:46 01:11 00:00 00:50 00:00 00:50 00:00 01:10 01:10	00:55 01:47 01:58 01:02 02:15 01:55 01:32 00:00 00:32 03:42 00:00 00:46 00:00 01:36 02:18	08:25 12:51 09:43 15:04 14:13 14:56 15:48 14:11 11:17 19:03 18:42 12:52 14:58 09:35 17:07 12:04	3 1 5 2 2 3 1 1	1 1 1 2 1 1 1 1	2	1 1 3 4 2 1 2 3		2 2 1	1 1 2 6 1 1	2 5 6 0 1	0 6 12 1 1 1 8 8 1	100 45 33 0 50 43
7 CSTURM, NICO 11 L PARISE, ZACH 13 C BONINO, NICK 14 C ERIKSSON EK, JOEL 17 L FOLIGNO, MARCUS 18 L GREENWAY, JORDAN 20 D SUTER, RYAN 21 D SOUCY, CARSON 22 L FIALA, KEVIN 24 D DUMBA, MATT 25 D BRODIN, JONAS 27 C BJUGSTAD, NICK 28 D COLE, IAN 36 C ZUCCARELLO, MATS 37 C RAU, KYLE 46 D SPURGEON, JARED 49 C RASK, VICTOR	1	1 1 1 1 1 1 1 1 1 1 1 1 1 1 1 1 1 1 1 1	+1 +1 +1 +1 +1 +1 +2 +1	1	2	09:20 15:48 11:41 18:56 16:28 17:39 19:23 14:11 15:01 23:31 23:35 12:52 15:58 17:48 11:11 20:35	16 18 16 23 21 23 21 21 15 25 26 17 22 18 15 23	AVG 00:35 00:52 00:43 00:49 00:46 00:55 00:40 01:00 00:56 00:54 00:43 00:43 00:44 00:53 00:46	PP 00:00 01:10 00:00 02:50 00:00 03:12 00:46 01:11 00:00 00:50 00:00 00:50 00:00 01:10 01:10	00:55 01:47 01:58 01:02 02:15 01:55 01:32 00:00 00:32 03:42 03:42 00:00 00:46 00:00 01:36 02:18	08:25 12:51 09:43 15:04 14:13 14:56 15:48 14:11 11:17 19:03 18:42 12:52 14:58 09:35 17:07 12:04	3 1 5 2 2 3 1 1	1 1 1 1 1 1 1 1 1 3	2	1 1 3 4 2 1 2 3		2 1 1 1 1	1 1 2 6 1 1	2 5 6 0 1 6 0	0 6 12 1 1 8 8	100 45 33 0 50 43 0
7 C STURM, NICO 11 L PARISE, ZACH 13 C BONINO, NICK 14 C ERIKSSON EK, JOEL 17 L FOLIGNO, MARCUS 18 L GREENWAY, JORDAN 20 D SUTER, RYAN 21 D SOUCY, CARSON 22 L FIALA, KEVIN 24 D DUMBA, MATT 25 D BRODIN, JONAS 27 C BJUGSTAD, NICK 28 D COLE, IAN 36 C ZUCCARELLO, MATS 37 C RAU, KYLE 46 D SPURGEON, JARED 49 C RASK, VICTOR 97 L KAPRIZOV, KIRILL	1	1 1 1 1 1 1 1 1 1 1 1 1 1 1 1 1 1 1 1 1	+1 +1 +1 +1 +1 +1 +2 +1	1	2	09:20 15:48 11:41 18:56 16:28 17:39 19:23 14:11 15:01 23:31 23:35 12:52 15:58 17:48 11:11 20:35	16 18 16 23 21 23 21 21 15 25 26 17 22 18 15 23	AVG 00:35 00:52 00:43 00:49 00:46 00:55 00:40 01:00 00:56 00:54 00:43 00:43 00:44 00:53 00:46	PP 00:00 01:10 00:00 02:50 00:00 03:12 00:46 01:11 00:00 00:50 00:00 00:50 00:00 01:10 01:10	00:55 01:47 01:58 01:02 02:15 01:55 01:32 00:00 00:32 03:42 03:42 00:00 00:46 00:00 01:36 02:18	08:25 12:51 09:43 15:04 14:13 14:56 15:48 14:11 11:17 19:03 18:42 12:52 14:58 09:35 17:07 12:04	3 1 5 2 2 3 1 1	1 1 1 1 1 1 1 1 1 3	2	1 1 3 4 2 1 2 3		2 1 1 1 1	1 1 2 6 1 1	2 5 6 0 1 6 0	0 6 12 1 1 8 8	100 45 33 0 50 43 0
7 C STURM, NICO 11 L PARISE, ZACH 13 C BONINO, NICK 14 C ERIKSSON EK, JOEL 17 L FOLIGNO, MARCUS 18 L GREENWAY, JORDAN 20 D SUTER, RYAN 21 D SOUCY, CARSON 22 L FIALA, KEVIN 24 D DUMBA, MATT 25 D BRODIN, JONAS 27 C BJUGSTAD, NICK 28 D COLE, IAN 36 C ZUCCARELLO, MATS 37 C RAU, KYLE 46 D SPURGEON, JARED 49 C RASK, VICTOR 97 L KAPRIZOV, KIRILL 33 G TALBOT, CAM	1	1 1 1 1 1 1 1 1 1 1 1 1 1 1 1 1 1 1 1 1	+1 +1 +1 +1 +1 +1 +2 +1	1	2	09:20 15:48 11:41 18:56 16:28 17:39 19:23 14:11 15:01 23:31 23:35 12:52 15:58 17:48 11:11 20:35	16 18 16 23 21 23 21 21 15 25 26 17 22 18 15 23	AVG 00:35 00:52 00:43 00:49 00:46 00:55 00:40 01:00 00:56 00:54 00:43 00:43 00:44 00:53 00:46	PP 00:00 01:10 00:00 02:50 00:00 03:12 00:46 01:11 00:00 00:50 00:00 00:50 00:00 01:10 01:10	00:55 01:47 01:58 01:02 02:15 01:55 01:32 00:00 00:32 03:42 03:42 00:00 00:46 00:00 01:36 02:18	08:25 12:51 09:43 15:04 14:13 14:56 15:48 14:11 11:17 19:03 18:42 12:52 14:58 09:35 17:07 12:04	3 1 5 2 2 3 1 1	1 1 1 1 1 1 1 1 1 3	2	1 1 3 4 2 1 2 3		2 1 1 1 1	1 1 2 6 1 1	2 5 6 0 1 6 0	0 6 12 1 1 8 8	100 45 33 0 50 43 0
7 C STURM, NICO 11 L PARISE, ZACH 13 C BONINO, NICK 14 C ERIKSSON EK, JOEL 17 L FOLIGNO, MARCUS 18 L GREENWAY, JORDAN 20 D SUTER, RYAN 21 D SOUCY, CARSON 22 L FIALA, KEVIN 24 D DUMBA, MATT 25 D BRODIN, JONAS 27 C BJUGSTAD, NICK 28 D COLE, IAN 36 C ZUCCARELLO, MATS 37 C RAU, KYLE 46 D SPURGEON, JARED 49 C RASK, VICTOR 97 L KAPRIZOV, KIRILL 33 GTALBOT, CAM 34 G KAHKONEN, KAAPO	1 1	1 1 1 1 1 1 1 1 1 1 1 1 1 1 1 1 1 1 1 1	+1 +1 +1 +1 +1 +1 +2 +1	1	2	09:20 15:48 11:41 18:56 16:28 17:39 19:23 14:11 15:01 23:31 23:35 12:52 15:58 17:48 11:11 20:35	16 18 16 23 21 23 21 21 15 25 26 17 22 18 15 23	AVG 00:35 00:52 00:43 00:49 00:46 00:55 00:40 01:00 00:56 00:54 00:43 00:43 00:44 00:53 00:46	PP 00:00 01:10 00:00 02:50 00:00 03:12 00:46 01:11 00:00 00:50 00:00 00:50 00:00 01:10 01:10	00:55 01:47 01:58 01:02 02:15 01:55 01:32 00:00 00:32 03:42 03:42 00:00 00:46 00:00 01:36 02:18	08:25 12:51 09:43 15:04 14:13 14:56 15:48 14:11 11:17 19:03 18:42 12:52 14:58 09:35 17:07 12:04	3 1 2 2 2 2 2	1 1 1 1 1 1 1 1 1 3	2	1 1 3 4 2 1 2 3	1	2 1 1 1 2	1 1 2 6 1 1 1 1	2 5 6 0 1 6 0	0 6 12 1 1 8 8	100 45 33 0 50 43 0

G=Goals A=Assists P=Points +/.=Plus/Minus PN=Number of Penalties PIM=Penalty Minutes TOI=Time On Ice SHF=# of Shifts AVG=Average Time/Shift S=Shots on Goal A/B=Attempts Blocked MS=Missed Shots HT=Hits Given GV=Giveaways TK=Takeaways BS=Blocked Shots FW=Faceoffs Won FL=Faceoffs Lost F%=Faceoff Win Percentage PP=Power Play SH=Short Handed EV=Even Strength OT=Overtime TOT=Total



# MAR. 10 - GAME SUMMARY

VISITOR HOME



3



### **Game Summary**

Wednesday, March 10, 2021 Attendance at Xcel Energy Center Start 6:10 CST; End 8:36 CST Game 0412 Final



4



VEGAS GOLDEN KNIGHTS Game 23 Away Game 10

MINNESOTA WILD Game 24 Home Game 10

			SCORING	SUMMARY		
GP	Per	r Time Str Team Goal Scorer	Assist	Assist	VGK on Ice	MIN on Ice
1	1	0:19 EV MIN 14 J.ERIKSSON EK(9)	unassisted		20, 23, 27, 29, 61, 67	14, 17, 18, 20, 34, 46
2	1	1:42 EV VGK 52 D.COGHLAN(1)	10 N.ROY(2)		3, 9, 10, 29, 52, 89	11, 22, 24, 25, 34, 49
3	3	1:18 PP MIN 97 K.KAPRIZOV(7)	36 M.ZUCCARELLO(10)	27 N.BJUGSTAD(5)	2, 23, 29, 89, 92	24, 25, 27, 34, 36, 97
4	3	5:54 EV MIN 14 J.ERIKSSON EK(10)	18 J.GREENWAY(14)	17 M.FOLIGNO(9)	20, 23, 27, 29, 61, 67	14, 17, 18, 20, 34, 46
5	3	7:41 EV MIN 21 C.SOUCY(1)	7 N.STURM(2)	37 K.RAU(1)	2, 14, 29, 55, 75, 92	7, 13, 21, 28, 34, 37
6	3	14:00 EV VGK 52 D.COGHLAN(2)	23 A.MARTINEZ(10)	20 C.STEPHENSON(8)	20, 23, 36, 52, 89	22, 24, 25, 34, 49
7	3	17:50 EV VGK 52 D.COGHLAN(3)	27 S.THEODORE(12)	61 M.STONE(22)	19, 27, 52, 61, 71, 81	7, 13, 20, 34, 37, 46

### **VEGAS GOLDEN KNIGHTS**

### MINNESOTA WILD

#### **PENALTY SUMMARY**

# Per	Time Player	PIM Penalty	# Per	Time Player	PIM Penalty
1 1	15:59 10 N.ROY	2 Slashing	1 2	2:18	2 Holding
2 3	0:53 14 N.HAGUE	2 Holding	2 3	8:40 97 K.KAPRIZOV	2 Slashing
3 3	13:43 55 K.KOLESAR	<ol><li>Unsportsmanlike conduct</li></ol>	3 3	13:43 21 C.SOUCY	<ol><li>Unsportsmanlike conduct</li></ol>
	тот (	PN-PIM) 3-6		тот (	PN-PIM) 3-6
	Power Plays (Goals-Opp./	PPTime) 0-2/04:00		Power Plays (Goals-Opp./	PPTime) 1-2/02:25

### **BY PERIOD**

Per	Goals	Shots	PN	PIM	Per	Goals	Shots	PN	PIM
1	1	6	1	2	1	1	9	0	0
2	0	9	0	0	2	0	8	1	2
3	2	12	2	4	3	3	14	2	4
TOT	3	27	3	6	TOT	4	31	3	6

### POWER PLAYS (Goals-Occurrences / Time)

5v4	5v3	4v3		5v4	5v3	4v3	
0-2/04:00			11	1-2/02:25			

### **EVEN STRENGTH (Goals-Occurrences / Time)**

5v5	4v4	3v3	TOT	5v5	4v4	3v3	TOT
2-6/51:35	1-1/02:00		3-7/53:35	3-6/51:35	0-1/02:00		3-7/53:35

VEGAS GOLDEN KNIGHTS		T	OI		GOALS-SHOTS AGAINST					
VEGAS GOLDEN KNIGHTS	EV	PP	SH	TOT	1	2	3	TOT		
29 G FLEURY, MARC-ANDRE (L)	43:56	02:00	02:25	48:21	1-9	0-8	3-12	4-29		
36 G THOMPSON, LOGAN	06:15	02:00	00:00	08:15			0-2	0-2		
EMPTY NET	03:24	00:00	00:00	03:24						
TEAM TOTALS	53:35	04:00	02:25	60:00	1-9	0-8	3-14	4-31		

MINNESOTA WILD		T	OI			GOALS-S	SHOTS AGAII	NST
WINNESO IA WILD	EV	PP	SH	TOT	1	2	3	TOT
33 G TALBOT, CAM								
34 G KAHKONEN, KAAPO (W)	53:01	02:25	04:00	59:26	1-6	0-9	2-12	3-27
EMPTY NET	00:34	00:00	00:00	00:34				
TEAM TOTALS	53:35	02:25	04:00	60:00	1-6	0-9	2-12	3-27

-	OFFI	CIALS			3	STARS By:Wild Media	
	<b>Referee</b> #29 Ian Walsh #6 Francis Charron <b>Standby</b>	Linesman #82 Ryan Galloway #55 Kyle Flemington Standby	1. 2. 3.	MIN MIN MIN		ERIKSSON EK KAPRIZOV SOUCY	

<sup>©</sup> Copyright 2021, National Hockey League 2021-03-10-20.54.56

## MAR. 10 - EVENT SUMMARY



VISITOR HOME



3



### **Event Summary**

Wednesday, March 10, 2021 Attendance at Xcel Energy Center Start 6:10 CST; End 8:36 CST Game 0412 Final



4



VEGAS GOLDEN KNIGHTS Game 23 Away Game 10

MINNESOTA WILD Game 24 Home Game 10

### SHOTS SUMMARY (Goals-Shots On Goal)

E	V		PP		SH		то	Т	Е	V		PP		SH		то	T
3-	25		0-2				3-2	27	3-	24		1-7				4-3	31
5v5	5v4	5v3	4v5	4v4	4v3	3v5	3v4	3v3	5v5	5v4	5v3	4v5	4v4	4v3	3v5	3v4	3v3
2-24	0-2			1-1					3-24	1-7							

### FACE-OFF SUMMARY (Face-offs Won-Face-offs Total / Percentage)

	EV	PP	SH	TOT	EV	PP	SH	TOT
Ī	27-52/52%	2-2/100%	0-5/0%	29-59/49%	25-52/48%	5-5/100%	0-2/0%	30-59/51%

**TEAM SUMMARY** 

MINNESOTA WILD   G A   P   +/-   PN   PIM   TOT   SHF   AVG   PP   SH   EV   S   A/B   MS   HT   GV   TK   BS   FW   FL   F%   F%   F%   F%   F%   F%   F%		$\overline{}$		_		_			UIVIIV					_		_		_		_	_	_	
2 D MHTECLOUD, ZACH	VEGAS GOLDEN KNIGHTS	G	Α	Р	+/-	ΡN	PIM	TOT	CHE			CLI	F\/	s	A/B	MS	нт	G۷	ΤK	BS	FW	FL	F%
3 DMCNABB, BRAYDEN 9 GLASS, CODY 9 GLASS, CODY 1 +1	2 IDWHITECLOUD 7ACH	+	-		1									1			2	1		1			
9   CGLASS, CODY		+	+												1			_					
10   CRY NICOLAS		+	╁															1	1	-	2	5	20
14 D   HAGUE, NICOLAS		+	1	1	_	1	2									2		_					
19   R SMITH, REILLY		+	Ľ	_	_												2	1	_	1		J	25
20 C   STEPHENSON, CHANDLER		+	1		<u> </u>	'								•			_						
23 DMARTINEZ, ALEC		+	-	_											3	2	_	1	4	_	•	•	
27   DTHEODORE, SHEA		+												•	•		1		1		8	ð	50
SED   DICOGHLAN, DYLAN   3   3 + 3   18:23   19   00:58   00:08   01:01   17:14   5   1   1   1   1   1   2   33   35   18:55   RKOLESAR, KEEGAN   1   1 - 1   1   2   09:34   14   00:41   00:05   00:00   09:29   1   3   1   1   1   2   33   3   3   3   3   3   3   3	,	+	_	·												_		4		1			
55 R KOLESAR, KEEGAN  1 1 1 1 2 09:34 14 00:41 00:05 00:00 09:29			_												2	3	_	_		-			
81 R STONE, MARK  81 L PACIORETTY, MAX  92 L 1 1 1 1 1 1 1 1 1 1 1 1 1 1 1 1 1 1		3	<u> </u>	3	_	_	_							5		_		1			_	_	00
67 L PACIORETTY, MAX 67 L PACIORETTY, MAX 68 C L PACIORETTY, MAX 69 C L PACIORETTY, MAX 69 C L PACIORETTY, MAX 60 C L PACIORETTY, MAX 60 C L PACIORETTY, MAX 60 C L PACIORETTY, MAX 61 C RARLSSON, WILLIAM 61 C L PACIORETTY, MAX 61 C RARLSSON, WILLIAM 62 C L PACIORETTY, MAX 63 C L PACIORETTY, MAX 64 C L PACIORETTY, MAX 65 C L PACIORETTY, MAX 66 C L PACIORETTY, MAX 67 C L PACIORETTY, MAX 67 C L PACIORETTY, MAX 67 C L PACIORETTY, MAX 68 C L PACIORETTY, MAX 68 C L PACIORETTY, MAX 69 C L PACIORETTY, MAX 61 C L PACIORETTY, MAX 62 C L PACIORETTY, MAX 62 C L PACIORETTY, MAX 63 C L PACIORETTY, MAX 64 C L PACIORETTY, MAX 64 C L PACIORETTY, MAX 65 C L PACIORETTY, MAX 67 C L PACIORETTY, MAX 67		4	١.	_	_	1	2									1	3			1	1	2	33
77   CARLISSON, WILLIAM		4	1	1																			
1		4													3				1			_	
81 CMARCHESSAULT, JONATHAN		╄												1		1	_	1			9	7	56
89 RTUCH, ALEX 99 L NOSEK, TOMAS 98 L NOSEK, TOMAS 99 L NOSEK, TOMAS 98 L NOSEK, TOMAS 99 L NOSEK, TOMAS 99 L NOSEK, TOMAS 99 L NOSEK, TOMAS 90 L NOSEK, TOMAS 91 L NOSEK, TOM		╄	<u> </u>														1						
92 L NOSEK, TOMAS 92 G FLEURY, MARC-ANDRE 93 G FLEURY, MARC-ANDRE 94 FLEURY, MARC-ANDRE 95 FLEURY, MARC-ANDRE 96 G THOMPSON, LOGAN 97 TEAM TOTALS 3 5 8 0 3 6 9 1 1 1 1 1 1 2 1 1 2 1 1 1 1 1 1 1 1 1		┸			_									_									
## MINNESOTA WILD    Fig.   Fi		┸			_									2	1	2					,		
TEAM TOTALS 3   5   8   0   3   6					-1			09:14	15	00:36	00:00	00:30	08:44					1			5	3	63
TEAM TOTALS   3   5   8   0   3   6	29 G FLEURY, MARC-ANDRE	L																					
MINNESOTA WILD   G   A   P   +/-   PN   PIM   TOT   SHF   AVG   PP   SH   EV   S   A/B   MS   HT   GV   TK   BS   FW   FL   F%   F%   FW   FW   FW   FW   FW   FW	36 G THOMPSON, LOGAN	Ш.																					
MINNESOTA WILD   GA   P   F   PN   PIM   TOT   SHF   AVG   PP   SH   EV   S   A/B   MS   H1   GV   IR   BS   FW   FL   F%   F%   FW   TOT   SHF   AVG   PP   SH   EV   S   A/B   MS   H1   GV   IR   BS   FW   FL   F%   F%   TOT   SHF   AVG   PP   SH   EV   S   A/B   MS   H1   GV   IR   BS   FW   FL   F%   F%   TOT   SHF   AVG   PP   SH   EV   S   A/B   MS   H1   GV   IR   BS   FW   FL   F%   F%   FW   FL   F%   FW   FL   F%   FW   FL   F%   FW   FW   FL   F%   FW   FW   FW   FW   FW   FW   FW	TEAM TOTALS	3	5	8	0	3	6							27	19	14	17	8	5	9	29	30	49
MINNESOTA WILD   GA   P   F   PN   PIM   TOT   SHF   AVG   PP   SH   EV   S   A/B   MS   H   GV   IX   BS   FW   FL   F   F   F   F   F   F   F   F		_																					
7 CSTURM, NICO	MINNESOTA WILD	G	Α	Р	+/-	ΡN	PIM		0115					s	A/B	MS	нт	G۷	ΤK	BS	FW	FL	F%
11 L PARISE, ZACH 11 L PARISE, ZACH 13 C BONINO, NICK 14 C ERIKSSON EK, JOEL 2 2 +2 16:54 22 00:48 00:00 01:29 11:21 3 1	7 IOOTUDAA NUOO	+	╁	_	<u> </u>				_					_			_						
13 C BONINO, NICK 14 C ERIKSSON EK, JOEL 2 2 +2 16:54 22 00:48 00:00 01:29 11:21 3 1		+	1	7	١.,	_	_										7	_		-	_	_	400
14 C ERIKSSON EK, JOEL 2 2 +2 16:54 22 00:46 00:00 01:08 15:46 4 1	111 I PARISE ZACH		<b>├</b>		-1	1	2	13:52	18	00:46	01.08					1		7					
17 L FOLIGNO, MARCUS 1 1 1 +2 17:36 22 00:48 00:00 01:15 16:21 1 1 1 1 2 0 1 0 18 L GREENWAY, JORDAN 1 1 1 +2 17:52 24 00:44 00:00 01:17 16:35 1 2 3 1 1 1 2 33 20 D SUTER, RYAN 1 1 1 2 13:52 18 00:46 00:00 00:40 13:12 1 1 1 3 1 1 2 33 21 D SOUCY, CARSON 1 1 1 +1 1 2 13:52 18 00:46 00:00 00:40 13:12 1 2 1 1 3 3 2 1 1 1 1 2 1 1 2 1 1 1 1		+						40 =0		~~~~							_						:3()
18 L GREENWAY, JORDAN 1 1 1 +2 17:52 24 00:44 00:00 01:17 16:35 1 2 3 1 1 1 2 33 20 D SUTER, RYAN 1 1 1 1 2 31:52 18 00:46 00:00 00:40 13:12 1 1 1 3 1 1 2 1 1 2 2 1 1 1 1 2 2 2 1 1 1 1	13 C BONINO, NICK	ţ	+	_	_						00:00			_					1	_			
20 D SUTER, RYAN 21 D SOUCY, CARSON 1	13 C BONINO, NICK 14 C ERIKSSON EK, JOEL	2	_		_			16:54	22	00:46	00:00	01:08	15:46	4					1	_	8	5	62
21 D SOUCY, CARSON 1 1 1 +1 1 2 13:52 18 00:46 00:00 00:40 13:12 1 2 1 1 2 1 1 2 1 1 2 1 1 2 1 1 1 2 1 1 1 2 1 1 1 2 1 1 1 1 2 1 1 1 1 2 1 1 1 1 1 2 1	13 CBONINO, NICK 14 CERIKSSON EK, JOEL 17 L FOLIGNO, MARCUS	2	1	1	+2			16:54 17:36	22 22	00:46 00:48	00:00 00:00 00:00	01:08 01:15	15:46 16:21	4	1			_	1	_	8	5 1	62 0
22 L FIALA, KEVIN	13 C BONINO, NICK 14 C ERIKSSON EK, JOEL 17 L FOLIGNO, MARCUS 18 L GREENWAY, JORDAN	2	1	1	+2 +2			16:54 17:36 17:52	22 22 24	00:46 00:48 00:44	00:00 00:00 00:00 00:00	01:08 01:15 01:17	15:46 16:21 16:35	4 1 1	1		3	1	1	2	8	5 1	62 0
24 D DUMBA, MATT	13 C BONINO, NICK 14 C ERIKSSON EK, JOEL 17 L FOLIGNO, MARCUS 18 L GREENWAY, JORDAN 20 D SUTER, RYAN		1	1	+2 +2 +1			16:54 17:36 17:52 23:14	22 22 24 29	00:46 00:48 00:44 00:48	00:00 00:00 00:00 00:00 01:08	01:08 01:15 01:17 01:51	15:46 16:21 16:35 20:15	4 1 1	1	1	3	1	1	1	8	5 1	62 0
25 D BRODIN, JONAS	13 C BONINO, NICK 14 C ERIKSSON EK, JOEL 17 L FOLIGNO, MARCUS 18 L GREENWAY, JORDAN 20 D SUTER, RYAN 21 D SOUCY, CARSON		1	1	+2 +2 +1 +1	1	2	16:54 17:36 17:52 23:14 13:52	22 22 24 29 18	00:46 00:48 00:44 00:48 00:46	00:00 00:00 00:00 00:00 01:08 00:00	01:08 01:15 01:17 01:51 00:40	15:46 16:21 16:35 20:15 13:12	4 1 1	1		3	3		1 1	8	5 1	62 0
27 CBJUGSTAD, NICK 1 1 1 1 13:23 20 00:40 01:17 00:00 12:06 2 1 1 1 1 1 2 8 9 47 28 D COLE, IAN 12:52 17 00:45 00:00 00:40 12:12 1 1 1 1 2 8 9 47 36 C ZUCCARELLO, MATS 1 1 1 1 1 1 1 1 1 1 1 1 1 1 1 1 1 1 1	13 C BONINO, NICK 14 C ERIKSSON EK, JOEL 17 L FOLIGNO, MARCUS 18 L GREENWAY, JORDAN 20 D SUTER, RYAN 21 D SOUCY, CARSON 22 L FIALA, KEVIN		1	1	+2 +2 +1 +1	1	2	16:54 17:36 17:52 23:14 13:52 14:01	22 22 24 29 18 20	00:46 00:48 00:44 00:48 00:46 00:42	00:00 00:00 00:00 00:00 01:08 00:00 00:59	01:08 01:15 01:17 01:51 00:40 00:24	15:46 16:21 16:35 20:15 13:12 12:38	4 1 1 1	1		3 1 2	3		1 1 2	8	5 1	62 0
28 D COLE, IAN	13 C BONINO, NICK 14 C ERIKSSON EK, JOEL 17 L FOLIGNO, MARCUS 18 L GREENWAY, JORDAN 20 D SUTER, RYAN 21 D SOUCY, CARSON 22 L FIALA, KEVIN 24 D DUMBA, MATT		1	1	+2 +2 +1 +1 -2 -2	1	2	16:54 17:36 17:52 23:14 13:52 14:01 23:17	22 22 24 29 18 20 24	00:46 00:48 00:44 00:48 00:46 00:42 00:58	00:00 00:00 00:00 00:00 01:08 00:00 00:59 01:11	01:08 01:15 01:17 01:51 00:40 00:24 01:29	15:46 16:21 16:35 20:15 13:12 12:38 20:37	4 1 1 1	1	1	3 1 2	3		1 1 2 2	8	5 1	62 0
36 C ZUCCARELLO, MATS 1 1 1 1 14:38 21 00:41 01:30 00:00 13:08 2 1 1 1 1 1 3 0 1 0 0 0 0 0 0 0 0 0 0 0 0	13 C BONINO, NICK 14 C ERIKSSON EK, JOEL 17 L FOLIGNO, MARCUS 18 L GREENWAY, JORDAN 20 D SUTER, RYAN 21 D SOUCY, CARSON 22 L FIALA, KEVIN 24 D DUMBA, MATT 25 D BRODIN, JONAS		1	1 1	+2 +2 +1 +1 -2 -2	1	2	16:54 17:36 17:52 23:14 13:52 14:01 23:17 22:58	22 22 24 29 18 20 24 24	00:46 00:48 00:44 00:48 00:46 00:42 00:58 00:57	00:00 00:00 00:00 01:08 00:00 00:59 01:11 01:17	01:08 01:15 01:17 01:51 00:40 00:24 01:29 01:29	15:46 16:21 16:35 20:15 13:12 12:38 20:37 20:12	4 1 1 1 1	2	1	3 1 2	3	3	1 1 2 2	8 0 1	5 1 2	62 0 33
37 C RAU, KYLE 1 1 1 07:57 12 00:39 00:00 00:24 07:33 5 1 1 3 46 D SPURGEON, JARED 1 1 1 24:14 28 00:51 01:14 01:51 21:09 2 2 2 2 1 3 3 49 C RASK, VICTOR 1 2 15:27 18 00:51 00:59 00:24 14:04 1 1 1 1 8 3 73 73 74 L KAPRIZOV, KIRILL 1 1 1 1 2 17:23 22 00:47 01:22 00:00 16:01 4 2 1 1 1 1 1 1 50 33 G TALBOT, CAM 1 1 1 1 1 1 1 1 1 1 1 1 1 1 1 1 1 1 1	13 C BONINO, NICK 14 C ERIKSSON EK, JOEL 17 L FOLIGNO, MARCUS 18 L GREENWAY, JORDAN 20 D SUTER, RYAN 21 D SOUCY, CARSON 22 L FIALA, KEVIN 24 D DUMBA, MATT 25 D BRODIN, JONAS 27 C BJUGSTAD, NICK		1	1 1	+2 +2 +1 +1 -2 -2	1	2	16:54 17:36 17:52 23:14 13:52 14:01 23:17 22:58 13:23	22 22 24 29 18 20 24 24 20	00:46 00:48 00:44 00:48 00:46 00:42 00:58 00:57 00:40	00:00 00:00 00:00 01:08 00:00 00:59 01:11 01:17	01:08 01:15 01:17 01:51 00:40 00:24 01:29 01:29 00:00	15:46 16:21 16:35 20:15 13:12 12:38 20:37 20:12 12:06	4 1 1 1 1	2	1	3 1 2 1	3	3	1 1 2 2	8 0 1	5 1 2	62 0 33
46 D SPURGEON, JARED	13 C BONINO, NICK 14 C ERIKSSON EK, JOEL 17 L FOLIGNO, MARCUS 18 L GREENWAY, JORDAN 20 D SUTER, RYAN 21 D SOUCY, CARSON 22 L FIALA, KEVIN 24 D DUMBA, MATT 25 D BRODIN, JONAS 27 C BJUGSTAD, NICK 28 D COLE, IAN		1 1 1	1 1 1	+2 +2 +1 +1 -2 -2 -2	1	2	16:54 17:36 17:52 23:14 13:52 14:01 23:17 22:58 13:23 12:52	22 22 24 29 18 20 24 24 20 17	00:46 00:48 00:44 00:48 00:46 00:42 00:58 00:57 00:40 00:45	00:00 00:00 00:00 00:00 01:08 00:00 00:59 01:11 01:17 01:17	01:08 01:15 01:17 01:51 00:40 00:24 01:29 01:29 00:00 00:40	15:46 16:21 16:35 20:15 13:12 12:38 20:37 20:12 12:06 12:12	4 1 1 1 1 2	1 2	1 1 1	3 1 2 1 1	3	3	1 1 2 2 2	8 0 1	5 1 2 9	62 0 33 47
49 C RASK, VICTOR	13 C BONINO, NICK 14 C ERIKSSON EK, JOEL 17 L FOLIGNO, MARCUS 18 L GREENWAY, JORDAN 20 D SUTER, RYAN 21 D SOUCY, CARSON 22 L FIALA, KEVIN 24 D DUMBA, MATT 25 D BRODIN, JONAS 27 C BJUGSTAD, NICK 28 D COLE, IAN 36 C ZUCCARELLO, MATS		1 1	1 1 1 1	+2 +2 +1 +1 -2 -2 -2	1	2	16:54 17:36 17:52 23:14 13:52 14:01 23:17 22:58 13:23 12:52 14:38	22 22 24 29 18 20 24 24 20 17	00:46 00:48 00:44 00:48 00:46 00:42 00:58 00:57 00:40 00:45 00:41	00:00 00:00 00:00 00:00 01:08 00:00 00:59 01:11 01:17 01:17 00:00 01:30	01:08 01:15 01:17 01:51 00:40 00:24 01:29 01:29 00:00 00:40 00:00	15:46 16:21 16:35 20:15 13:12 12:38 20:37 20:12 12:06 12:12 13:08	4 1 1 1 1 2 1 2	1 2	1 1 1	3 1 2 1 1	3	3	1 1 2 2 2	8 0 1	5 1 2 9	62 0 33 47
97 L KAPRIZOV, KIRILL 1 1 1 1 2 17:23 22 00:47 01:22 00:00 16:01 4 2 1 1 1 1 1 50 33 GTALBOT, CAM 34 GKAHKONEN, KAAPO	13 C BONINO, NICK 14 C ERIKSSON EK, JOEL 17 L FOLIGNO, MARCUS 18 L GREENWAY, JORDAN 20 D SUTER, RYAN 21 D SOUCY, CARSON 22 L FIALA, KEVIN 24 D DUMBA, MATT 25 D BRODIN, JONAS 27 C BJUGSTAD, NICK 28 D COLE, IAN 36 C ZUCCARELLO, MATS 37 C RAU, KYLE		1 1	1 1 1 1	+2 +2 +1 +1 -2 -2 -2	1	2	16:54 17:36 17:52 23:14 13:52 14:01 23:17 22:58 13:23 12:52 14:38	22 22 24 29 18 20 24 24 20 17	00:46 00:48 00:44 00:46 00:42 00:58 00:57 00:40 00:45 00:39	00:00 00:00 00:00 00:00 01:08 00:00 00:59 01:11 01:17 01:17 00:00 01:30 00:00	01:08 01:15 01:17 01:51 00:40 00:24 01:29 01:29 00:00 00:40 00:00 00:24	15:46 16:21 16:35 20:15 13:12 12:38 20:37 20:12 12:06 12:12 13:08 07:33	1 1 1 1 2 1 2 5	1 1 1	1 1 1	1 1 1	3 1 1	3	1 1 2 2 2 2	8 0 1	5 1 2 9	62 0 33 47
33 GTALBOT, CAM 34 GKAHKONEN, KAAPO TEAM TOTALS 4 6 10 +1 3 6 31 9 9 14 14 9 19 30 29 51	13 C BONINO, NICK 14 C ERIKSSON EK, JOEL 17 L FOLIGNO, MARCUS 18 L GREENWAY, JORDAN 20 D SUTER, RYAN 21 D SOUCY, CARSON 22 L FIALA, KEVIN 24 D DUMBA, MATT 25 D BRODIN, JONAS 27 C BJUGSTAD, NICK 28 D COLE, IAN 36 C ZUCCARELLO, MATS 37 C RAU, KYLE 46 D SPURGEON, JARED		1 1	1 1 1 1	+2 +2 +1 +1 -2 -2 -2 +1	1	2	16:54 17:36 17:52 23:14 13:52 14:01 23:17 22:58 13:23 12:52 14:38 07:57	22 22 24 29 18 20 24 24 20 17 21	00:46 00:48 00:44 00:46 00:42 00:58 00:57 00:40 00:45 00:39	00:00 00:00 00:00 00:00 01:08 00:00 00:59 01:11 01:17 01:17 00:00 01:30 00:00	01:08 01:15 01:17 01:51 00:40 00:24 01:29 01:29 00:00 00:40 00:00 00:24	15:46 16:21 16:35 20:15 13:12 12:38 20:37 20:12 12:06 12:12 13:08 07:33	1 1 1 1 2 1 2 5	1 1 1	1 1 1	1 1 1	3 1 1	3	1 1 2 2 2 2	8 0 1	5 1 2 9	62 0 33 47
34 G KAHKONEN, KAAPO	13 C BONINO, NICK 14 C ERIKSSON EK, JOEL 17 L FOLIGNO, MARCUS 18 L GREENWAY, JORDAN 20 D SUTER, RYAN 21 D SOUCY, CARSON 22 L FIALA, KEVIN 24 D DUMBA, MATT 25 D BRODIN, JONAS 27 C BJUGSTAD, NICK 28 D COLE, IAN 36 C ZUCCARELLO, MATS 36 C ZUCCARELLO, MATS 46 D SPURGEON, JARED 49 C RASK, VICTOR	11	1 1 1 1 1	1 1 1 1	+2 +2 +1 +1 -2 -2 -2 +1	1	2	16:54 17:36 17:52 23:14 13:52 14:01 23:17 22:58 13:23 12:52 14:38 07:57 24:14	22 22 24 29 18 20 24 24 20 17 21 12	00:46 00:48 00:44 00:46 00:42 00:58 00:57 00:40 00:45 00:41 00:39 00:51	00:00 00:00 00:00 01:08 00:00 00:59 01:11 01:17 00:00 01:30 00:00 01:14	01:08 01:15 01:17 01:51 00:40 00:24 01:29 00:00 00:40 00:00 00:24 01:51	15:46 16:21 16:35 20:15 13:12 12:38 20:37 20:12 12:06 12:12 13:08 07:33 21:09	1 1 1 1 2 1 2 5	1 1 2	1 1 1	1 1 1	3 1 1	3	1 1 2 2 2 2	8 0 1	9	62 0 33 47 0
TEAM TOTALS 4 6 10 +1 3 6 31 9 9 14 14 9 19 30 29 51	13 C BONINO, NICK 14 C ERIKSSON EK, JOEL 17 L FOLIGNO, MARCUS 18 L GREENWAY, JORDAN 20 D SUTER, RYAN 21 D SOUCY, CARSON 22 L FIALA, KEVIN 24 D DUMBA, MATT 25 D BRODIN, JONAS 27 C BJUGSTAD, NICK 28 D COLE, IAN 36 C ZUCCARELLO, MATS 36 C ZUCCARELLO, MATS 46 D SPURGEON, JARED 49 C RASK, VICTOR	11	1 1 1 1 1	1 1 1 1 1	+2 +2 +1 +1 -2 -2 -2 +1			16:54 17:36 17:52 23:14 13:52 14:01 23:17 22:58 13:23 12:52 14:38 07:57 24:14	22 24 29 18 20 24 24 20 17 21 12 28 18	00:46 00:48 00:44 00:46 00:42 00:58 00:57 00:40 00:45 00:41 00:39 00:51	00:00 00:00 00:00 01:08 00:00 00:59 01:11 01:17 01:17 00:00 01:30 00:00 01:14 00:59	01:08 01:15 01:17 01:51 00:40 00:24 01:29 00:00 00:40 00:00 00:24 01:51 00:24	15:46 16:21 16:35 20:15 13:12 12:38 20:37 20:12 12:06 12:12 13:08 07:33 21:09 14:04	1 1 2 5 2	1 1 2	1 1 1 1	1 1 1	1 3 3 1 1	3 2 1 1	1 1 2 2 2 3	8 0 1 8	9 1	62 0 33 47 0
	13 C BONINO, NICK 14 C ERIKSSON EK, JOEL 17 L FOLIGNO, MARCUS 18 L GREENWAY, JORDAN 20 D SUTER, RYAN 21 D SOUCY, CARSON 22 L FIALA, KEVIN 24 D DUMBA, MATT 25 D BRODIN, JONAS 27 C BJUGSTAD, NICK 28 D COLE, IAN 36 C ZUCCARELLO, MATS 37 C RAU, KYLE 49 D SPURGEON, JARED 49 C RASK, VICTOR	11	1 1 1 1 1	1 1 1 1 1	+2 +2 +1 +1 -2 -2 -2 +1			16:54 17:36 17:52 23:14 13:52 14:01 23:17 22:58 13:23 12:52 14:38 07:57 24:14	22 24 29 18 20 24 24 20 17 21 12 28 18	00:46 00:48 00:44 00:46 00:42 00:58 00:57 00:40 00:45 00:41 00:39 00:51	00:00 00:00 00:00 01:08 00:00 00:59 01:11 01:17 01:17 00:00 01:30 00:00 01:14 00:59	01:08 01:15 01:17 01:51 00:40 00:24 01:29 00:00 00:40 00:00 00:24 01:51 00:24	15:46 16:21 16:35 20:15 13:12 12:38 20:37 20:12 12:06 12:12 13:08 07:33 21:09 14:04	1 1 2 5 2	1 1 2	1 1 1 1	1 1 1	1 3 3 1 1	3 2 1 1	1 1 2 2 2 3	8 0 1 8	9 1	62 0 33 47 0
P-Cools A-Assists D-Deiets // -Divs/Missa DN-Number of Deseltion DIM-Deselts Missates TOL-Time On les OUE-#-5 Oct. AVC-Assists	13 C BONINO, NICK 14 C ERIKSSON EK, JOEL 17 L FOLIGNO, MARCUS 18 L GREENWAY, JORDAN 20 D SUTER, RYAN 21 D SOUCY, CARSON 22 L FIALA, KEVIN 24 D DUMBA, MATT 25 D BRODIN, JONAS 27 C BJUGSTAD, NICK 28 D COLE, IAN 36 C ZUCCARELLO, MATS	11	1 1 1 1 1	1 1 1 1 1	+2 +2 +1 +1 -2 -2 -2 +1			16:54 17:36 17:52 23:14 13:52 14:01 23:17 22:58 13:23 12:52 14:38 07:57 24:14	22 24 29 18 20 24 24 20 17 21 12 28 18	00:46 00:48 00:44 00:46 00:42 00:58 00:57 00:40 00:45 00:41 00:39 00:51	00:00 00:00 00:00 01:08 00:00 00:59 01:11 01:17 01:17 00:00 01:30 00:00 01:14 00:59	01:08 01:15 01:17 01:51 00:40 00:24 01:29 00:00 00:40 00:00 00:24 01:51 00:24	15:46 16:21 16:35 20:15 13:12 12:38 20:37 20:12 12:06 12:12 13:08 07:33 21:09 14:04	1 1 2 5 2	1 1 2	1 1 1 1	1 1 1	1 3 3 1 1 1	3 2 1 1	1 1 2 2 2 3	8 0 1 8	9	62 0 33 47 0
	13 C BONINO, NICK 14 C ERIKSSON EK, JOEL 17 L FOLIGNO, MARCUS 18 L GREENWAY, JORDAN 20 D SUTER, RYAN 21 D SOUCY, CARSON 22 L FIALA, KEVIN 24 D DUMBA, MATT 25 D BRODIN, JONAS 27 C BJUGSTAD, NICK 28 D COLE, IAN 36 C ZUCCARELLO, MATS 37 C RAU, KYLE 46 D SPURGEON, JARED 49 C RASK, VICTOR 97 L KAPRIZOV, KIRILL 33 G TALBOT, CAM 34 G KAHKONEN, KAAPO	1	1 1 1 1 1	1 1 1 1 1	+2 +2 +1 +1 -2 -2 -2 +1 +1 -2	1	2	16:54 17:36 17:52 23:14 13:52 14:01 23:17 22:58 13:23 12:52 14:38 07:57 24:14	22 24 29 18 20 24 24 20 17 21 12 28 18	00:46 00:48 00:44 00:46 00:42 00:58 00:57 00:40 00:45 00:41 00:39 00:51	00:00 00:00 00:00 01:08 00:00 00:59 01:11 01:17 01:17 00:00 01:30 00:00 01:14 00:59	01:08 01:15 01:17 01:51 00:40 00:24 01:29 00:00 00:40 00:00 00:24 01:51 00:24	15:46 16:21 16:35 20:15 13:12 12:38 20:37 20:12 12:06 12:12 13:08 07:33 21:09 14:04	4 1 1 1 1 2 1 2 5 2	1 1 2 1	1 1 1 2	1 1 1 2	1 3 3 1 1 1	3 1 1 1 1	1 1 2 2 2 2 3 3	8 0 1 8 0	9 1	62 0 33 47 0 73 50

G=Goals A=Assists P=Points +/-=Plus/Minus PN=Number of Penalties PIM=Penalty Minutes TOI=Time On Ice SHF=# of Shifts AVG=Average Time/Shift S=Shots on Goal A/B=Attempts Blocked MS=Missed Shots HT=Hits Given GV=Giveaways TK=Takeaways BS=Blocked Shots FW=Faceoffs Won FL=Faceoffs Lost F%=Faceoff Win Percentage PP=Power Play SH=Short Handed EV=Even Strength OT=Overtime TOT=Total



## APR. 1 - GAME SUMMARY

VISITOR HOME



3



### **Game Summary**

Thursday, April 1, 2021 Attendance 3,950 at T-Mobile Arena Start 7:40 PDT; End 10:14 PDT Game 0579 Final



2



MINNESOTA WILD Game 35 Away Game 19

VEGAS GOLDEN KNIGHTS Game 35 Home Game 19

	SCORING SUMMARY											
G Per Time Str Tea	am Goal Scorer	Assist	Assist	MIN on Ice	VGK on Ice							
1 1 3:29 EV VG	GK 71 W.KARLSSON(10)	27 S.THEODORE(23)	23 A.MARTINEZ(15)	20, 27, 33, 37, 41, 46	23, 27, 71, 81, 89, 90							
2 1 7:57 EV MI	IN 97 K.KAPRIZOV(13)	18 J.GREENWAY(17)	25 J.BRODIN(11)	14, 18, 20, 33, 46, 97	3, 19, 23, 71, 81, 90							
3 3 1:39 EV VG	GK 3 B.MCNABB(1)	28 W.CARRIER(4)	92 T.NOSEK(7)	13, 21, 22, 28, 33, 49	3, 7, 28, 89, 90, 92							
4 3 5:31 PP MI	IN 46 J.SPURGEON(4)	22 K.FIALA(9)	97 K.KAPRIZOV(17)	13, 22, 33, 46, 97	3, 23, 90, 92							
5 SO MI	IN 22 K.FIALA											

### **MINNESOTA WILD**

### **VEGAS GOLDEN KNIGHTS**

### **PENALTY SUMMARY**

#Per	Time Player	PIMPenalty	#	Per	Time	Player	PIM	Penalty
1 1	15:47 24 M.DUMBA	2 Hooking	1	1	4:53	14 N.HAGUE	2	Hi-sticking
2 2	11:43 13 N.BONINO	2 Slashing	2	2	7:36	19 R.SMITH	2	Holding
3 3	3:34 37 K.RAU	2 Roughing	3	3	3:34	14 N.HAGUE	2	Roughing
4 3	9:34 14 J.ERIKSSON EK	2 Hooking	4	3	4:31	19 R.SMITH	2	Tripping
5 OT	0:33 14 J.ERIKSSON EK	2 Interference on goalkeeper						
	TOT (PI				TOT (PN-PI	M) 4-8		
	Power Plays (Goals-Opp./PF	PTime) 1-3/05:00		Pov	ver Play	s (Goals-Opp./PPTim	ne) 0-4/08:0	0

### **BY PERIOD**

Per	Goals	Shots	PN	PIM	Per	Goals	Shots	PN	PIM
1	1	10	1	2	1	1	9	1	2
2	0	16	1	2	2	0	15	1	2
3	1	8	2	4	3	1	8	2	4
OT	0	3	1	2	OT	0	5	0	0
TOT	2	37	5	10	TOT	2	37	4	8

### POWER PLAYS (Goals-Occurrences / Time)

5v4	5v3	4v3	5v4	5v3	4v3	
0-2/04:00		1-1/01:00	0-3/06:00		0-1/02:00	

### **EVEN STRENGTH (Goals-Occurrences / Time)**

5v5	4v4	3v3	TOT	5v5	4v4	3v3	TOT
1-7/48:00	0-3/02:03	0-2/01:57	1-12/52:00	2-7/48:00	0-3/02:03	0-2/01:57	2-12/52:00

			••							
MINNESOTA WILD		T	OI		GOALS-SHOTS AGAINST					
WIINNESOTA WILD	EV	PP	SH	TOT	1	2	3	ОТ	TOT	
33 G TALBOT, CAM (W)	51:56	05:00	08:00	64:56	1-9	0-15	1-8	0-5	2-37	
34 G KAHKONEN, KAAPO										
EMPTY NET	00:04	00:00	00:00	00:04						
TEAM TOTALS	52:00	05:00	08:00	65:00	1-9	0-15	1-8	0-5	2-37	

VEGAS GOLDEN KNIGHTS		T	GOALS-SHOTS AGAINST						
VEGAS GOLDEN KNIGHTS	EV	PP	SH	TOT	1	2	3	ОТ	TOT
29 G FLEURY, MARC-ANDRE									
90 G LEHNER, ROBIN (OT)	52:00	08:00	05:00	65:00	1-10	0-16	1-8	0-3	2-37
TEAM TOTALS	52:00	08:00	05:00	65:00	1-10	0-16	1-8	0-3	2-37

OFFICI	ALS			3 STARS By:ATT Sportsnet	
Referee #18 Tom Chmielewski #26 Jake Brenk Standby	Linesman #56 Julien Fournier #65 Pierre Racicot Standby	1. 2. 3.	MIN MIN VGK	G 33 C.TALBOT L 22 K.FIALA D 3 B.MCNABB	

<sup>©</sup> Copyright 2021, National Hockey League 2021-04-28-9.59.09

## **APR. 1 - EVENT SUMMARY**



VISITOR HOME



3



### **Event Summary**

Thursday, April 1, 2021 Attendance 3,950 at T-Mobile Arena Start 7:40 PDT; End 10:14 PDT Game 0579 Final



2



MINNESOTA WILD Game 35 Away Game 19

VEGAS GOLDEN KNIGHTS Game 35 Home Game 19

### SHOTS SUMMARY (Goals-Shots On Goal)

E	V		PP		SH		TO	T	E	V		PP		SH		TO	Т
1-	27		1-8		0-2		2-3	7	2-3	30		0-6		0-1		2-3	37
5v5	5v4	5v3	4v5	4v4	4v3	3v5	3v4	3v3	5v5	5v4	5v3	4v5	4v4	4v3	3v5	3v4	3v3
1-24	0-5		0-1	0-1	1-3		0-1	0-2	2-28	0-3		0-1		0-3			0-2

### FACE-OFF SUMMARY (Face-offs Won-Face-offs Total / Percentage)

EV	PP	SH	TOT	EV	PP	SH	TOT
21-42/50%	3-5/60%	3-8/38%	27-55/49%	21-42/50%	5-8/63%	2-5/40%	28-55/51%

		_	_				TEAM	SUM														
MINNESOTA WILD	G	Α	Р	+/-	ΡN	РІМ				OI			s	A/B	MS	нт	G۷	ΤK	BS	FW	FL	F%
	¥	Ľ	Ľ					SHF	AVG		SH	EV	_									
13 C BONINO, NICK	4	╄	Ш	-1	1	2	18:36	23		03:51	02:45			_1_	1	_			2	6	6	50
14 C ERIKSSON EK, JOEL	4	Ļ	Ļ	+1	2	4	21:16			00:00			4	1	1	1		1	3	9		50
18 L GREENWAY, JORDAN	4	1	1	+1			19:33	23		00:00			2	2		2			2	1	1	50
20 D SUTER, RYAN	4	<u>Ļ</u>	ш	ļ.,			24:26	26		01:09			1	1	1							
21 D SOUCY, CARSON	4	Ļ	H	-1			11:44	14		00:00		10:44	2			2			1			
22 L FIALA, KEVIN	丰	1	1	-1			18:39	19			00:37		4	1	2	1						
24 D DUMBA, MATT	丰	<u> </u>	Ш		1	2	23:33	30		01:04			2	2	4	1		1				
25 D BRODIN, JONAS	丰	1	1				24:30	31			03:55			1	1	1			3			
27 C BJUGSTAD, NICK	┸	L	Ш	-1			06:19	10		00:00			2		1	1						
28 D COLE, IAN	⊥	L	L	-1			14:48	17		00:00					1	1			4			
36 C ZUCCARELLO, MATS	╙	Ш.	Ш				12:24	16		01:09			1	1	1			1				
37 C RAU, KYLE	╙	Ш.	Ш	-1	1	2	08:47	13		00:00			2	1					2			
38 R HARTMAN, RYAN	╙	Ш.	Ш				15:53	19		01:09			2				1	1		2	3	40
41 C JOHNSON, LUKE				-1			06:43	9	00:44	00:00	00:00				3	3		1		4	5	44
46 D SPURGEON, JARED	1		1				25:33	27			04:06	17:36	5	3					2			
49 C RASK, VICTOR				-1			15:03	17	00:53	02:51	00:00	12:12	3	1	1					4	2	67
90 L JOHANSSON, MARCUS							16:11	22	00:44	01:09	03:12	11:50	1	2	2			2		1	2	33
97 L KAPRIZOV, KIRILL	1	1	2	+1			24:09	25	00:57	03:51	00:00	20:18	6		1							
33 G TALBOT, CAM	Т		П																			
34 GKAHKONEN, KAAPO	Т		П																			
TEAM TOTALS	3 2	4	6	-5	5	10							37	17	20	13	1	7	19	27	28	49
	_		_																			
VEGAS GOLDEN KNIGHTS	G	Α	Р	+/-	ΡN	PIM	<b>TOT</b>	SHF		OI	011	EV	s	A/B	MS	нт	G۷	ΤK	BS	FW	FL	F%
O DIMONADO DO AVOCAL	1	₩	1						AVG	<b>PP</b> 00:00	SH		0	3		4			_			
3 DMCNABB, BRAYDEN	╀	₩	ш				23:27	29 29					2		2	4			2			-
7 DPIETRANGELO, ALEX	+	₩	Н	+1														4	4			ı
10 C ROY, NICOLAS							29:45			05:53			3	5	2	1	1	1	4	_	_	
	+	+	Н		_		17:31	23	00:45	02:00	00:52	14:39	3	5	2			1	4	5	5	50
14 D HAGUE, NICOLAS	t				2	4	17:31 09:10	23 16	00:45 00:34	02:00 00:00	00:52 00:43	14:39 08:27	3	5		1	2			5	5	50
19 R SMITH, REILLY	Ė	Ė		-1	2	4 4	17:31 09:10 21:12	23 16 26	00:45 00:34 00:48	02:00 00:00 04:07	00:52 00:43 00:32	14:39 08:27 16:33	3 1 1		2	1 1 2			2	5	5	50
19 R SMITH, REILLY 23 D MARTINEZ, ALEC	F		1				17:31 09:10 21:12 23:42	23 16 26 31	00:45 00:34 00:48 00:45	02:00 00:00 04:07 02:15	00:52 00:43 00:32 03:58	14:39 08:27 16:33 17:29	3 1 1	1		1 2 1		1		5	5	50
19 R SMITH, REILLY 23 D MARTINEZ, ALEC 27 D THEODORE, SHEA	E	1	1	+1			17:31 09:10 21:12 23:42 24:39	23 16 26 31 29	00:45 00:34 00:48 00:45 00:51	02:00 00:00 04:07 02:15 02:07	00:52 00:43 00:32 03:58 00:23	14:39 08:27 16:33 17:29 22:09	3 1 1 1 6	1 1	2	1 1 2 1 3			2			
19 R SMITH, REILLY 23 D MARTINEZ, ALEC 27 D THEODORE, SHEA 28 L CARRIER, WILLIAM	‡ ‡	1	1				17:31 09:10 21:12 23:42 24:39 11:56	23 16 26 31 29 19	00:45 00:34 00:48 00:45 00:51 00:37	02:00 00:00 04:07 02:15 02:07 00:00	00:52 00:43 00:32 03:58 00:23 00:00	14:39 08:27 16:33 17:29 22:09 11:56	3 1 1	1 1 1	2	1 1 2 1 3 2		1	2	5	5	50
19 R SMITH, REILLY 23 D MARTINEZ, ALEC 27 D THEODORE, SHEA 28 L CARRIER, WILLIAM 52 D COGHLAN, DYLAN		1	1	+1			17:31 09:10 21:12 23:42 24:39 11:56 10:49	23 16 26 31 29 19	00:45 00:34 00:48 00:45 00:51 00:37 00:40	02:00 00:00 04:07 02:15 02:07 00:00	00:52 00:43 00:32 03:58 00:23 00:00 00:03	14:39 08:27 16:33 17:29 22:09 11:56 10:46	3 1 1 1 6 1	1 1	2	1 1 2 1 3		1	2 5	1	1	50
19 R SMITH, REILLY 23 D MARTINEZ, ALEC 27 D THEODORE, SHEA 28 L CARRIER, WILLIAM 52 D COGHLAN, DYLAN 55 R KOLESAR, KEEGAN		1	1	+1			17:31 09:10 21:12 23:42 24:39 11:56 10:49 07:21	23 16 26 31 29 19 16 9	00:45 00:34 00:48 00:45 00:51 00:37 00:40 00:49	02:00 00:00 04:07 02:15 02:07 00:00 00:00	00:52 00:43 00:32 03:58 00:23 00:00 00:03 00:02	14:39 08:27 16:33 17:29 22:09 11:56 10:46 07:19	3 1 1 1 6 1	1 1 1	2	1 1 2 1 3 2	2	1	2			
19 R SMITH, REILLY 23 D MARTINEZ, ALEC 27 D THEODORE, SHEA 28 L CARRIER, WILLIAM 52 D COGHLAN, DYLAN 55 R KOLESAR, KEEGAN 61 R STONE, MARK	+ + + + + + + + + + + + + + + + + + +	1	1	+1			17:31 09:10 21:12 23:42 24:39 11:56 10:49 07:21 25:04	23 16 26 31 29 19 16 9	00:45 00:34 00:48 00:45 00:51 00:37 00:40 00:49 01:00	02:00 00:00 04:07 02:15 02:07 00:00 00:00 00:00 05:47	00:52 00:43 00:32 03:58 00:23 00:00 00:03 00:02 01:40	14:39 08:27 16:33 17:29 22:09 11:56 10:46 07:19 17:37	3 1 1 6 1 3 3	1 1 1 2	2 1	1 1 2 1 3 2		1	5	1	1	50
19 R SMITH, REILLY 23 D MARTINEZ, ALEC 27 D THEODORE, SHEA 28 L CARRIER, WILLIAM 55 D COGHLAN, DYLAN 55 R KOLESAR, KEEGAN 61 R STONE, MARK 67 L PACIORETTY, MAX		1	1	+1			17:31 09:10 21:12 23:42 24:39 11:56 10:49 07:21 25:04 23:09	23 16 26 31 29 19 16 9 25 26	00:45 00:34 00:48 00:45 00:51 00:37 00:40 00:49 01:00 00:53	02:00 00:00 04:07 02:15 02:07 00:00 00:00 00:00 05:47 04:47	00:52 00:43 00:32 03:58 00:23 00:00 00:03 00:02 01:40 00:00	14:39 08:27 16:33 17:29 22:09 11:56 10:46 07:19 17:37 18:22	3 1 1 6 1 3 3	1 1 1 2	1 2	1 1 2 1 3 2	2	1 1 5	5 1	1	1	50
19 R SMITH, REILLY 23 D MARTINEZ, ALEC 27 DTHEODORE, SHEA 28 L CARRIER, WILLIAM 52 D COGHLAN, DYLAN 55 R KOLESAR, KEEGAN 61 R STONE, MARK 67 L PACIORETTY, MAX 71 C KARLSSON, WILLIAM	1	1	1	+1			17:31 09:10 21:12 23:42 24:39 11:56 10:49 07:21 25:04 23:09 24:01	23 16 26 31 29 19 16 9 25 26 28	00:45 00:34 00:48 00:45 00:51 00:37 00:40 00:49 01:00 00:53 00:51	02:00 00:00 04:07 02:15 02:07 00:00 00:00 00:00 05:47 04:47 05:33	00:52 00:43 00:32 03:58 00:23 00:00 00:03 00:02 01:40 00:00 01:17	14:39 08:27 16:33 17:29 22:09 11:56 10:46 07:19 17:37 18:22 17:11	3 1 1 6 1 3 3 1	1 1 2 2 1 1	2 1	1 1 2 1 3 2	1	1	1 1 1	1 13	1 1 11	50
19 R SMITH, REILLY 23 D MARTINEZ, ALEC 27 D THEODORE, SHEA 28 L CARRIER, WILLIAM 52 D COGHLAN, DYLAN 55 R KOLESAR, KEEGAN 61 R STONE, MARK 67 L PACIORETTY, MAX 71 C KARLSSON, WILLIAM 81 C MARCHESSAULT, JONATHAN	1	1	1	+1			17:31 09:10 21:12 23:42 24:39 11:56 10:49 07:21 25:04 23:09	23 16 26 31 29 19 16 9 25 26 28 25	00:45 00:34 00:48 00:45 00:51 00:37 00:40 00:49 01:00 00:53 00:51	02:00 00:00 04:07 02:15 02:07 00:00 00:00 05:47 04:47 05:33 03:39	00:52 00:43 00:32 03:58 00:23 00:00 00:03 00:02 01:40 00:00 01:17 00:00	14:39 08:27 16:33 17:29 22:09 11:56 10:46 07:19 17:37 18:22 17:11 19:29	3 1 1 6 1 3 3 1 3	1 1 2 1 1 3	2 1 1 2 3 1	1 1 2 1 3 2	2	1 5 1	5 1	1	1	50
19 R SMITH, REILLY 23 D MARTINEZ, ALEC 27 D THEODORE, SHEA 28 L CARRIER, WILLIAM 52 D COGHLAN, DYLAN 55 R KOLESAR, KEEGAN 61 R STONE, MARK 67 L PACIORETTY, MAX 71 C KARLSSON, WILLIAM 81 C MARCHESSAULT, JONATHAN 89 R TUCH, ALEX		1	1	+1 +1 +1 +2			17:31 09:10 21:12 23:42 24:39 11:56 10:49 07:21 25:04 23:09 24:01	23 16 26 31 29 19 16 9 25 26 28	00:45 00:34 00:48 00:45 00:51 00:37 00:40 00:49 01:00 00:53 00:51 00:55 00:45	02:00 00:00 04:07 02:15 02:07 00:00 00:00 05:47 04:47 05:33 03:39 01:47	00:52 00:43 00:32 03:58 00:23 00:00 00:03 00:02 01:40 00:00 01:17 00:00 01:49	14:39 08:27 16:33 17:29 22:09 11:56 10:46 07:19 17:37 18:22 17:11 19:29 14:45	3 1 1 6 1 3 3 1 3 4 2	1 1 2 2 1 1	2 1 1 2 2 3	1 1 2 1 3 2 1	1	1 1 5	1 1 1	1 13	1 1 11	500 550 554 333
19 R SMITH, REILLY 23 D MARTINEZ, ALEC 27 D THEODORE, SHEA 28 L CARRIER, WILLIAM 52 D COGHLAN, DYLAN 55 R KOLESAR, KEEGAN 61 R STONE, MARK 67 L PACIORETTY, MAX 71 C KARLSSON, WILLIAM 81 C MARCHESSAULT, JONATHAN 89 R TUCH, ALEX 92 L NOSEK, TOMAS	1	1	1	+1			17:31 09:10 21:12 23:42 24:39 11:56 10:49 07:21 25:04 23:09 24:01 23:08	23 16 26 31 29 19 16 9 25 26 28 25	00:45 00:34 00:48 00:45 00:51 00:37 00:40 00:49 01:00 00:53 00:51 00:55 00:45	02:00 00:00 04:07 02:15 02:07 00:00 00:00 05:47 04:47 05:33 03:39	00:52 00:43 00:32 03:58 00:23 00:00 00:03 00:02 01:40 00:00 01:17 00:00 01:49	14:39 08:27 16:33 17:29 22:09 11:56 10:46 07:19 17:37 18:22 17:11 19:29 14:45	3 1 1 6 1 3 3 1 3	1 1 2 1 1 3	2 1 1 2 3 1	1 1 2 1 3 2	1	1 5 1	1 1 1	1 13	1 1 11	50
19 R SMITH, REILLY 23 D MARTINEZ, ALEC 27 D THEODORE, SHEA 28 L CARRIER, WILLIAM 52 D COGHLAN, DYLAN 55 R KOLESAR, KEEGAN 61 R STONE, MARK 67 L PACIORETTY, MAX 71 C KARLSSON, WILLIAM 81 C MARCHESSAULT, JONATHAN 89 R TUCH, ALEX	1	1	1	+1 +1 +1 +2			17:31 09:10 21:12 23:42 24:39 11:56 10:49 07:21 25:04 23:09 24:01 23:08 18:21	23 16 26 31 29 19 16 9 25 26 28 25 24	00:45 00:34 00:48 00:45 00:51 00:37 00:40 00:49 01:00 00:53 00:51 00:55 00:45	02:00 00:00 04:07 02:15 02:07 00:00 00:00 05:47 04:47 05:33 03:39 01:47	00:52 00:43 00:32 03:58 00:23 00:00 00:03 00:02 01:40 00:00 01:17 00:00 01:49	14:39 08:27 16:33 17:29 22:09 11:56 10:46 07:19 17:37 18:22 17:11 19:29 14:45	3 1 1 6 1 3 3 1 3 4 2	1 1 2 1 1 3	2 1 1 2 3 1 3	1 1 2 1 3 2 1	1	1 5 1 2	1 1 1	1 1 13 1	1 1 11 2	500 550 554 333
19 R SMITH, REILLY 23 D MARTINEZ, ALEC 27 D THEODORE, SHEA 28 L CARRIER, WILLIAM 52 D COGHLAN, DYLAN 55 R KOLESAR, KEEGAN 61 R STONE, MARK 67 L PACIORETTY, MAX 71 C KARLSSON, WILLIAM 81 C MARCHESSAULT, JONATHAN 89 R TUCH, ALEX 92 L NOSEK, TOMAS	1	1	1	+1 +1 +1 +2			17:31 09:10 21:12 23:42 24:39 11:56 10:49 07:21 25:04 23:09 24:01 23:08 18:21	23 16 26 31 29 19 16 9 25 26 28 25 24	00:45 00:34 00:48 00:45 00:51 00:37 00:40 00:49 01:00 00:53 00:51 00:55 00:45	02:00 00:00 04:07 02:15 02:07 00:00 00:00 05:47 04:47 05:33 03:39 01:47	00:52 00:43 00:32 03:58 00:23 00:00 00:03 00:02 01:40 00:00 01:17 00:00 01:49	14:39 08:27 16:33 17:29 22:09 11:56 10:46 07:19 17:37 18:22 17:11 19:29 14:45	3 1 1 6 1 3 3 1 3 4 2	1 1 2 1 1 3	2 1 1 2 3 1 3	1 1 2 1 3 2 1	1	1 5 1 2	1 1 1	1 1 13 1	1 1 11 2	500 550 554 333
19 R SMITH, REILLY 23 D MARTINEZ, ALEC 27 D THEODORE, SHEA 28 L CARRIER, WILLIAM 52 D COGHLAN, DYLAN 55 R KOLESAR, KEEGAN 61 R STONE, MARK 67 L PACIORETTY, MAX 71 C KARLSSON, WILLIAM 81 C MARCHESSAULT, JONATHAN 89 R TUCH, ALEX 92 L NOSEK, TOMAS 29 G FLEURY, MARC-ANDRE		1 1 1	1 1 1	+1 +1 +1 +2 +1	2		17:31 09:10 21:12 23:42 24:39 11:56 10:49 07:21 25:04 23:09 24:01 23:08 18:21	23 16 26 31 29 19 16 9 25 26 28 25 24	00:45 00:34 00:48 00:45 00:51 00:37 00:40 00:49 01:00 00:53 00:51 00:55 00:45	02:00 00:00 04:07 02:15 02:07 00:00 00:00 05:47 04:47 05:33 03:39 01:47	00:52 00:43 00:32 03:58 00:23 00:00 00:03 00:02 01:40 00:00 01:17 00:00 01:49	14:39 08:27 16:33 17:29 22:09 11:56 10:46 07:19 17:37 18:22 17:11 19:29 14:45 14:55	3 1 1 6 1 3 3 1 3 4 2	1 1 1 2 1 1 3 1	2 1 1 2 3 1 3	1 1 2 1 3 2 1 1	1 1 1	1 5 1 2 1	1 1 1 1	1 1 13 1	1 1 2 7	50 50 54 33

G=Goals A=Assists P=Points +/-=Plus/Minus PN=Number of Penalties PIM=Penalty Minutes TOI=Time On Ice SHF=# of Shifts AVG=Average Time/Shift S=Shots on Goal A/B=Attempts Blocked MS=Missed Shots HT=Hits Given GV=Giveaways TK=Takeaways BS=Blocked Shots FW=Faceoffs Won FL=Faceoffs Lost F%=Faceoff Win Percentage PP=Power Play SH=Short Handed EV=Even Strength OT=Overtime TOT=Total

<sup>©</sup> Copyright 2021, National Hockey League 2021-04-28-9.59.11



## APR. 3 - GAME SUMMARY

VISITOR HOME



2



### **Game Summary**

Saturday, April 3, 2021 Attendance 3,950 at T-Mobile Arena Start 6:08 PDT; End 8:30 PDT Game 0595 Final



1



MINNESOTA WILD Game 36 Away Game 20

VEGAS GOLDEN KNIGHTS Game 36 Home Game 20

				SCORING SU	JMMARY		
G P	er	Time Str	Team Goal Scorer	Assist	Assist	MIN on Ice	VGK on Ice
1	1	5:33 EV	VGK 92 T.NOSEK(5)	10 N.ROY(4)	89 A.TUCH(10)	20, 27, 33, 38, 46, 90	10, 22, 27, 29, 89, 92
2	3	6:13 PP	MIN 97 K.KAPRIZOV(14)	14 J.ERIKŚŚON EK(7)	22 K.FIALA(10)	14, 20, 22, 33, 49, 97	23, 27, 29, 61, 92
3	3	7:08 EV	MIN 14 J.ERIKSSON EK(12)	18 J.GREENWAY(18)	20 R.SUTER(12)	14, 18, 20, 33, 46, 97	3, 7, 10, 29, 89, 92

### MINNESOTA WILD

### **VEGAS GOLDEN KNIGHTS**

### PENALTY SUMMARY

#	Per	Time	Player	PIM	Penalty	#	Per	Time	Player	PIM	Penalty
1	2	5:07	21 C.SOUCY	2	Interference	1	2	15:24	19 R.SMITH	2	Slashing
2	2	15:29	97 K.KAPRIZOV	2	Interference	2	3	4:57	9 C.GLASS	2	Tripping
3	3	11:15	18 J.GREENWAY	2	Slashing	3	3	15:44	92 T.NOSEK	2	Hi-sticking
			TOT (PN-PIM) 3-6						TOT (PN-PIM)	3-6	
	Po	wer Pla	ays (Goals-Opp./PPTime) 1-3/	′03:2′			Pov	ver Plays	(Goals-Opp./PPTime)	0-3/04:0	5

### **BY PERIOD**

Per	Goals	Shots	PN	PIM	Per	Goals	Shots	PN	PIM
1	0	12	0	0	1	1	10	0	0
2	0	7	2	4	2	0	7	1	2
3	2	8	1	2	3	0	11	2	4
TOT	2	27	3	6	TOT	1	28	3	6

### POWER PLAYS (Goals-Occurrences / Time)

5v4	5v3	4v3	5v4	5v3	4v3	
1-3/03:21			0-3/04:05			

### **EVEN STRENGTH (Goals-Occurrences / Time)**

5v5	4v4	3v3	TOT	5v5	4v4	3v3	TOT
1-6/50:39	0-1/01:55		1-7/52:34	1-6/50:39	0-1/01:55		1-7/52:34

	COALIL	HDEN 30	IAIIAIWIZI					
MINNESOTA WILD		T	OI		GC	ALS-SH	OTS AGAIN	ST
MINNESO IA WILD	EV	PP	SH	TOT	1	2	3	TOT
33 G TALBOT, CAM (W)	52:34	03:21	04:05	60:00	1-10	0-7	0-11	1-28
34 G KAHKONEN, KAAPO								
TEAM TOTALS	52:34	03:21	04:05	60:00	1-10	0-7	0-11	1-28

VEGAS GOLDEN KNIGHTS		T(	OI		GC	ALS-SH	OTS AGAIN	ST
VEGAS GOLDEN KNIGHTS	EV	PP	SH	TOT	1	2	3	TOT
29 G FLEURY, MARC-ANDRE (L)	51:07	04:05	03:21	58:33	0-12	0-7	2-8	2-27
90 G LEHNER, ROBIN								
EMPTY NET	01:27	00:00	00:00	01:27				
TEAM TOTALS	52:34	04:05	03:21	60:00	0-12	0-7	2-8	2-27

OFFICI	ALS			3 STARS By:ATT Sportsnet	
Referee #18 Tom Chmielewski #26 Jake Brenk Standby	Linesman #56 Julien Fournier #82 Ryan Galloway Standby	1. 2. 3.	MIN MIN VGK	C 14 J.ERIKSSON EK L 97 K.KAPRIZOV L 92 T.NOSEK	

<sup>©</sup> Copyright 2021, National Hockey League 2021-04-04-6.34.25

## **APR. 3 - EVENT SUMMARY**



VISITOR HOME



2



### Event Summary

Saturday, April 3, 2021 Attendance 3,950 at T-Mobile Arena Start 6:08 PDT; End 8:30 PDT Game 0595 Final



1



MINNESOTA WILD Game 36 Away Game 20

VEGAS GOLDEN KNIGHTS Game 36 Home Game 20

### SHOTS SUMMARY (Goals-Shots On Goal)

E	:V		PP		SH		TO	T	E.	V		PP		SH		TO	T
1-	24		1-3				2-2	7	1-2	24		0-4				1-2	8
5v5	5v4	5v3	4v5	4v4	4v3	3v5	3v4	3v3	5v5	5v4	5v3	4v5	4v4	4v3	3v5	3v4	3v3
1-24	1-3								1-24	0-4							

### FACE-OFF SUMMARY (Face-offs Won-Face-offs Total / Percentage)

EV	PP	SH	TOT	EV	PP	SH	TOT
23-46/50%	% 2-4/50%	1-2/50%	26-52/50%	23-46/50%	1-2/50%	2-4/50%	26-52/50%

						TEAM	SUM	MARY													
MINNESOTA WILD	G	Α	P +/	- PI	NPIM				OI			s	A/B	MS	нт	G۷	тк	BS	FW	FL	F%
	Ľ			ļ.,			SHF		PP	SH	EV	Ľ									
7 CSTURM, NICO	1			1		08:01	14		00:00						2			3	1	0	100
13 C BONINO, NICK	1	Ш	_	_		15:34	21		02:12			3		3				3	7	11	39
14 C ERIKSSON EK, JOEL	1		2 +			16:41	22		01:06			3			6	1			5	5	50
18 L GREENWAY, JORDAN			1 +	1 1	2	16:25	21		00:00			1		3	1			2	3	0	100
20 D SUTER, RYAN		1	1			20:29	25		01:09			1	3					1			
21 D SOUCY, CARSON		Ш		1	2	14:40	19		00:00						1			3			
22 L FIALA, KEVIN		1	1			18:11	19		02:39			4	1		1	1					
24 D DUMBA, MATT						22:11	25		01:02			2	1	3				3			
25 D BRODIN, JONAS						23:03	25	00:55	00:00	02:15	20:48	2	1		2			1			
27 C BJUGSTAD, NICK			-1			11:57	15	00:47	00:00	00:00	11:57	3	1		1				1	1	50
28 D COLE, IAN						15:41	20	00:47	00:00	00:12	15:29				1		1	1			
37 CRAU, KYLE						09:39	16	00:36	00:00	01:06	08:33				2			3			
38 R HARTMAN, RYAN						18:08	19	00:57	01:02	01:41	15:25		1		2			1	2	1	67
41 CJOHNSON, LUKE						11:34	16	00:43	00:03	00:00	11:31	1			3				4	5	44
46 D SPURGEON, JARED	T	Ħ				21:48	24	00:54	02:12	01:38	17:58				1			3			
49 CRASK, VICTOR	T					15:02	18		02:19				2					1	0	2	0
90 L JOHANSSON, MARCUS	T			ī		16:16	21		00:42			3							3	1	75
97 L KAPRIZOV. KIRILL	1	Ħ	1+	_	2	18:40	22		02:19			4	1	1			1	1		Ė	. 0
33 GTALBOT, CAM	Ť		+	Ή:	_	10.10		00.00	02.10	00.00	10.21	Ė	·	Ė			Ė	Ė			
34 GKAHKONEN, KAAPO	t	H		1																	
TEAM TOTALS	1 2	4	6 0	3	6							27	11	10	23	2	2	26	26	26	50
TEAM TOTAL	-1-	1-1	<u> </u>						ļ	ļ		<u></u>	···								-
1																					
VEGAG GOLDEN KNIGHTO			Π.					7	OI			_	A /D			٥,,	<b>T</b> 1/		-14/		=0/
VEGAS GOLDEN KNIGHTS	G	A	P +	- PI	PIM	тот	SHF		OI	SH	EV	s	A/B	MS	нт	GV	ΤK	вѕ	FW	FL	F%
VEGAS GOLDEN KNIGHTS 3 DMCNABB, BRAYDEN	G	Α	P +/		PIM	<b>TOT</b> 19:12	<b>SHF</b> 23	AVG				<b>S</b>	<b>A/B</b>	<b>MS</b>	<b>HT</b>	<b>GV</b>	ΤK	<b>BS</b>	FW	FL	F%
	G	Α			PIM			<b>AVG</b> 00:50	PP	02:24	16:48						TK		FW	FL	F%
3 DMCNABB, BRAYDEN 7 DPIETRANGELO, ALEX	G	A				19:12	23	<b>AVG</b> 00:50 01:02	<b>PP</b> 00:00	02:24 02:11	16:48 22:18	1	2	1			TK	2	<b>FW</b>	<b>FL</b> 6	<b>F%</b>
3 DMCNABB, BRAYDEN 7 DPIETRANGELO, ALEX 9 CGLASS, CODY	G	<b>A</b>	-* -*			19:12 27:15	23 26 19	<b>AVG</b> 00:50 01:02 00:47	PP 00:00 02:46 01:54	02:24 02:11 00:00	16:48 22:18 13:16	1	2	1 1 1	3	1	<b>TK</b>	2			
3 DMCNABB, BRAYDEN 7 DPIETRANGELO, ALEX 9 CGLASS, CODY 10 CROY, NICOLAS	G		-* -*	1	2	19:12 27:15 15:10 11:29	23 26 19 16	AVG 00:50 01:02 00:47 00:43	PP 00:00 02:46 01:54 00:00	02:24 02:11 00:00 00:00	16:48 22:18 13:16 11:29	1 3	2 4 1	1 1 1	3	1		2	5	6	45
3 DMCNABB, BRAYDEN 7 DPIETRANGELO, ALEX 9 CGLASS, CODY 10 CROY, NICOLAS 19 R SMITH, REILLY	G			1	2	19:12 27:15 15:10 11:29 19:22	23 26 19 16 23	00:50 01:02 00:47 00:43 00:50	PP 00:00 02:46 01:54 00:00 01:54	02:24 02:11 00:00 00:00 01:55	16:48 22:18 13:16 11:29 15:33	1 3 1 1	2 4 1 2	1 1 1	3	1		2	5	6	45
3 DMCNABB, BRAYDEN 7 DPIETRANGELO, ALEX 9 CGLASS, CODY 10 CROY, NICOLAS 19 R SMITH, REILLY 22 D HOLDEN, NICK	G		-* -*	1	2	19:12 27:15 15:10 11:29 19:22 15:55	23 26 19 16 23 20	00:50 01:02 00:47 00:43 00:50 00:47	PP 00:00 02:46 01:54 00:00 01:54 00:00	02:24 02:11 00:00 00:00 01:55 01:00	16:48 22:18 13:16 11:29 15:33 14:55	1 3 1 1 1	2 4 1 2 3	1 1 1	3	1		1	5	6	45
3 DMCNABB, BRAYDEN 7 DPIETRANGELO, ALEX 9 CGLASS, CODY 10 CROY, NICOLAS 19 RSMITH, REILLY 22 D HOLDEN, NICK 23 D MARTINEZ, ALEC	G		1 +	1	2	19:12 27:15 15:10 11:29 19:22 15:55 20:10	23 26 19 16 23 20 24	AVG 00:50 01:02 00:47 00:43 00:50 00:47	PP 00:00 02:46 01:54 00:00 01:54 00:00 01:49	02:24 02:11 00:00 00:00 01:55 01:00 00:54	16:48 22:18 13:16 11:29 15:33 14:55 17:27	1 3 1 1 1 2	2 4 1 2 3 1	1 1 1 1 1	1 4	1	1	2	5	6	45
3 DMCNABB, BRAYDEN 7 DPIETRANGELO, ALEX 9 CGLASS, CODY 10 CROY, NICOLAS 19 RSMITH, REILLY 22 D HOLDEN, NICK 23 DMARTINEZ, ALEC 27 D THEODORE, SHEA	G			1	2	19:12 27:15 15:10 11:29 19:22 15:55 20:10 22:15	23 26 19 16 23 20 24 24	AVG 00:50 01:02 00:47 00:43 00:50 00:47 00:50	PP 00:00 02:46 01:54 00:00 01:54 00:00 01:49 01:19	02:24 02:11 00:00 00:00 01:55 01:00 00:54 00:13	16:48 22:18 13:16 11:29 15:33 14:55 17:27 20:43	1 3 1 1 1 2 1	2 4 1 2 3	1 1 1	3 1 4	1		2 1 3	5 4	6 0	45 100
3 DIMCNABB, BRAYDEN 7 DPIETRANGELO, ALEX 9 C GLASS, CODY 10 C ROY, NICOLAS 19 R SMITH, REILLY 22 D HOLDEN, NICK 23 D MARTINEZ, ALEC 27 DTHEODORE, SHEA 28 L CARRIER, WILLIAM	G		1 +	1	2	19:12 27:15 15:10 11:29 19:22 15:55 20:10 22:15 10:26	23 26 19 16 23 20 24 24	AVG 00:50 01:02 00:47 00:43 00:50 00:47 00:50 00:55 00:48	PP 00:00 02:46 01:54 00:00 01:49 01:19 00:00	02:24 02:11 00:00 00:00 01:55 01:00 00:54 00:13 00:00	16:48 22:18 13:16 11:29 15:33 14:55 17:27 20:43 10:26	1 3 1 1 1 2 1 3	2 4 1 2 3 1	1 1 1 1 1	1 4	1	1	1	5 4	6 0	45 100 0
3 DIMCNABB, BRAYDEN 7 DPIETRANGELO, ALEX 9 CGLASS, CODY 10 C ROY, NICOLAS 19 R SMITH, REILLY 22 D HOLDEN, NICK 23 D MARTINEZ, ALEC 27 D THEODORE, SHEA 28 L CARRIER, WILLIAM 38 C BROWN, PATRICK	G		1 +	1	2	19:12 27:15 15:10 11:29 19:22 15:55 20:10 22:15 10:26 05:14	23 26 19 16 23 20 24 24 13	00:50 01:02 00:47 00:43 00:50 00:47 00:50 00:55 00:48 00:44	PP 00:00 02:46 01:54 00:00 01:54 00:00 01:49 01:19 00:00 00:00 00:00	02:24 02:11 00:00 00:00 01:55 01:00 00:54 00:13 00:00 00:00	16:48 22:18 13:16 11:29 15:33 14:55 17:27 20:43 10:26 05:14	1 3 1 1 1 2 1 3	2 4 1 2 3 1 5	1 1 1 1 1	3 1 4	1	1	3	5 4	6 0	45 100
3 DMCNABB, BRAYDEN 7 DPIETRANGELO, ALEX 9 CGLASS, CODY 10 CROY, NICOLAS 19 RSMITH, REILLY 22 DHOLDEN, NICK 23 DMARTINEZ, ALEC 27 DTHEODORE, SHEA 8 L CARRIER, WILLIAM 38 CBROWN, PATRICK 52 D COGHLAN, DYLAN	G		1 +	1	2	19:12 27:15 15:10 11:29 19:22 15:55 20:10 22:15 10:26 05:14 13:02	23 26 19 16 23 20 24 24 13 7	AVG 00:50 01:02 00:47 00:43 00:50 00:47 00:50 00:55 00:48 00:44 00:43	PP 00:00 02:46 01:54 00:00 01:54 00:00 01:49 00:00 00:00 00:00 00:00 00:05	02:24 02:11 00:00 00:00 01:55 01:00 00:54 00:13 00:00 00:00	16:48 22:18 13:16 11:29 15:33 14:55 17:27 20:43 10:26 05:14 12:57	1 3 1 1 1 2 1 3 1	2 4 1 2 3 1	1 1 1 1 1 1	3 1 4 1 3	1	1	2 1 3	5 4 0 1	6 0	45 100 0 20
3 DMCNABB, BRAYDEN 7 DPIETRANGELO, ALEX 9 CGLASS, CODY 10 CROY, NICOLAS 19 RSMITH, REILLY 22 DHOLDEN, NICK 23 DMARTINEZ, ALEC 27 DTHEODORE, SHEA 28 L CARRIER, WILLIAM 38 CBROWN, PATRICK 52 DCOGHLAN, DYLAN 55 RKOLESAR, KEEGAN	G		1 +	1	2	19:12 27:15 15:10 11:29 19:22 15:55 20:10 22:15 10:26 05:14 13:02 08:22	23 26 19 16 23 20 24 24 13 7 18	00:50 01:02 00:47 00:43 00:50 00:47 00:50 00:55 00:48 00:44 00:43 00:50	PP 00:00 02:46 01:54 00:00 01:54 00:00 01:49 00:00 00:00 00:00 00:05 00:00 00:00	02:24 02:11 00:00 00:00 01:55 01:00 00:54 00:13 00:00 00:00 00:00	16:48 22:18 13:16 11:29 15:33 14:55 17:27 20:43 10:26 05:14 12:57 08:22	1 3 1 1 1 2 1 3 1 1	2 4 1 2 3 1 5	1 1 1 1 1 1 1 1 1 1 1 1	3 1 4 1 3	1 1 1	1	3	5 4	6 0	45 100 0
3 DMCNABB, BRAYDEN 7 DPIETRANGELO, ALEX 9 C GLASS, CODY 10 C ROY, NICOLAS 19 R SMITH, REILLY 22 D HOLDEN, NICK 23 DMARTINEZ, ALEC 27 D THEODORE, SHEA 28 L CARRIER, WILLIAM 38 C BROWN, PATRICK 52 D COGHLAN, DYLAN 55 R KOLESAR, KEEGAN 61 R STONE, MARK	G		1 +	1	2	19:12 27:15 15:10 11:29 19:22 15:55 20:10 22:15 10:26 05:14 13:02 08:22 19:35	23 26 19 16 23 20 24 24 13 7 18 10 20	AVG 00:50 01:02 00:47 00:43 00:50 00:47 00:50 00:55 00:48 00:44 00:43 00:50 00:58	PP 00:00 02:46 01:54 00:00 01:54 00:00 01:49 00:00 00:00 00:00 00:05 00:00 02:11	02:24 02:11 00:00 00:00 01:55 01:00 00:54 00:13 00:00 00:00 00:00 00:00 01:21	16:48 22:18 13:16 11:29 15:33 14:55 17:27 20:43 10:26 05:14 12:57 08:22 16:03	1 1 1 1 2 1 3 1 1 1 1	2 4 1 2 3 1 5	1 1 1 1 1 1 1 2	3 1 4 1 3	1	1	3	5 4 0 1	6 0	45 100 0 20
3 DMCNABB, BRAYDEN 7 DPIETRANGELO, ALEX 9 CGLASS, CODY 10 CROY, NICOLAS 19 RSMITH, REILLY 22 D HOLDEN, NICK 23 DMARTINEZ, ALEC 27 DTHEODORE, SHEA 28 L CARRIER, WILLIAM 38 CBROWN, PATRICK 52 D COGHLAN, DYLAN 55 R KOLESAR, KEEGAN 61 R STONE, MARK 67 L PACIORETTY, MAX	G		1 +	1	2	19:12 27:15 15:10 11:29 19:22 15:55 20:10 22:15 10:26 05:14 13:02 08:22 19:35	23 26 19 16 23 20 24 24 13 7 18 10 20	AVG 00:50 01:02 00:47 00:43 00:50 00:47 00:50 00:55 00:48 00:44 00:43 00:50 00:58 01:00	PP 00:00 02:46 01:54 00:00 01:49 01:19 00:00 00:05 00:05 00:00 02:11 02:11	02:24 02:11 00:00 00:00 01:55 01:00 00:54 00:13 00:00 00:00 00:00 00:00 01:21 00:05	16:48 22:18 13:16 11:29 15:33 14:55 17:27 20:43 10:26 05:14 12:57 08:22 16:03 16:58	1 3 1 1 2 1 3 1 1 1 1	2 4 1 2 3 1 5	1 1 1 1 1 2 1	3 1 4 1 3	1 1 1	1	3 1 1 1	5 4 0 1	6 0 1 4 1 2	45 100 0 20 0
3 DMCNABB, BRAYDEN 7 DPIETRANGELO, ALEX 9 CGLASS, CODY 10 C ROY, NICOLAS 19 RSMITH, REILLY 22 D HOLDEN, NICK 23 D MARTINEZ, ALEC 27 DTHEODORE, SHEA 28 L CARRIER, WILLIAM 38 CBROWN, PATRICK 52 D COGHLAN, DYLAN 55 R KOLESAR, KEEGAN 61 R STONE, MARK 67 L PACIORETTY, MAX 71 C KARLSSON, WILLIAM	G		1 +	1	2	19:12 27:15 15:10 11:29 19:22 15:55 20:10 22:15 10:26 05:14 13:02 08:22 19:35 19:14	23 26 19 16 23 20 24 24 13 7 18 10 20 19 23	AVG 00:50 01:02 00:47 00:43 00:50 00:50 00:55 00:48 00:44 00:43 00:50 00:55 00:55	PP 00:00 02:46 01:54 00:00 01:54 00:00 01:49 00:00 00:00 00:00 00:05 00:00 02:11 02:11 02:11	02:24 02:11 00:00 00:00 01:55 01:00 00:54 00:03 00:00 00:00 00:00 01:21 00:05 01:30	16:48 22:18 13:16 11:29 15:33 14:55 17:27 20:43 10:26 05:14 12:57 08:22 16:03 16:58 18:08	1 3 1 1 1 2 1 3 1 1 1 1 1 1 1 3	2 4 1 2 3 1 5	1 1 1 1 2 1 1	3 1 4 1 3	1 1 1 1	1	3	5 4 0 1 0 0 13	6 0 1 4 1 2 5	45 100 0 20 0 72
3 DMCNABB, BRAYDEN 7 DPIETRANGELO, ALEX 9 CGLASS, CODY 10 C ROY, NICOLAS 19 R SMITH, REILLY 22 D HOLDEN, NICK 23 D MARTINEZ, ALEC 27 DTHEODORE, SHEA 28 L CARRIER, WILLIAM 38 C BROWN, PATRICK 52 D COGHLAN, DYLAN 55 R KOLESAR, KEEGAN 61 R STONE, MARK 67 L PACIORETTY, MAX 71 C KARLSSON, WILLIAM 81 C MARCHESSAULT, JONATHAN	G	1	1 + +	1	2	19:12 27:15 15:10 11:29 19:22 15:55 20:10 22:15 10:26 05:14 13:02 08:22 19:35 19:14 21:49	23 26 19 16 23 20 24 24 13 7 18 10 20 19 23 21	AVG 00:50 01:02 00:47 00:43 00:50 00:50 00:55 00:48 00:44 00:43 00:50 00:55 00:55 00:55	PP 00:00 02:46 01:54 00:00 01:54 00:00 01:49 00:00 00:00 00:00 00:05 00:00 02:11 02:11 02:11 02:11	02:24 02:11 00:00 00:00 01:55 01:00 00:54 00:13 00:00 00:00 00:00 00:00 01:21 00:05 01:30	16:48 22:18 13:16 11:29 15:33 14:55 17:27 20:43 10:26 05:14 12:57 08:22 16:03 16:58 18:08	1 3 1 1 1 2 1 3 1 1 1 1 1 1 1 3 4	2 4 1 2 3 1 5	1 1 1 1 1 1 2 1 1 6	3 1 4 1 3	1 1 1 1 1 1	1 1 1 1 1 1	3 1 1 1	5 4 0 1	6 0 1 4 1 2	45 100 0 20 0 72
3 DMCNABB, BRAYDEN 7 DPIETRANGELO, ALEX 9 CGLASS, CODY 10 CROY, NICOLAS 19 R SMITH, REILLY 22 DHOLDEN, NICK 23 D MARTINEZ, ALEC 27 D THEODORE, SHEA 28 L CARRIER, WILLIAM 38 C BROWN, PATRICK 52 D COGHLAN, DYLAN 55 RKOLESAR, KEEGAN 61 R STONE, MARK 67 L PACIORETTY, MAX 71 C KARLSSON, WILLIAM 81 C MARCHESSAULT, JONATHAN 89 R TUCH, ALEX		1	1 +	1 1 1 1 1 1 1 1 1 1 1 1 1 1 1 1 1 1 1 1	2 2	19:12 27:15 15:10 11:29 19:22 15:55 20:10 22:15 10:26 05:14 13:02 08:22 19:35 19:14 21:49 18:37	23 26 19 16 23 20 24 24 13 7 18 10 20 19 23 21 20	AVG 00:50 01:02 00:47 00:43 00:50 00:50 00:55 00:48 00:44 00:43 00:50 00:58 01:00 00:55 00:58 01:00 00:53 00:48	PP 00:00 02:46 01:54 00:00 01:54 00:00 01:49 00:00 00:05 00:00 02:11 02:11 02:11 01:54	02:24 02:11 00:00 00:00 01:55 01:00 00:54 00:13 00:00 00:00 00:00 00:00 01:21 00:05 01:30 00:00 01:05	16:48 22:18 13:16 11:29 15:33 14:55 17:27 20:43 10:26 05:14 12:57 08:22 16:03 16:58 18:08 16:26 13:02	1 3 1 1 1 2 1 3 1 1 1 1 1 1 3 4 2	2 4 1 2 3 1 5	1 1 1 1 1 1 1 2 1 1 6	3 1 4 1 3	1 1 1 1	1	3 1 1 1	5 4 0 1 0 0 13 1	6 0 1 4 1 2 5 0	0 20 0 72 100
3 DMCNABB, BRAYDEN 7 DPIETRANGELO, ALEX 9 C GLASS, CODY 10 C ROY, NICOLAS 19 R SMITH, REILLY 22 D HOLDEN, NICK 23 DMARTINEZ, ALEC 27 D THEODORE, SHEA 28 L CARRIER, WILLIAM 38 C BROWN, PATRICK 52 D COGHLAN, DYLAN 55 R KOLESAR, KEEGAN 61 R STONE, MARK 67 L PACIORETTY, MAX 71 C KARLSSON, WILLIAM 31 C MARCHESSAULT, JONATHAN 89 R TUCH, ALEX 92 L NOSEK, TOMAS	G	1	1 + +	1	2 2	19:12 27:15 15:10 11:29 19:22 15:55 20:10 22:15 10:26 05:14 13:02 08:22 19:35 19:14 21:49	23 26 19 16 23 20 24 24 13 7 18 10 20 19 23 21	AVG 00:50 01:02 00:47 00:43 00:50 00:50 00:55 00:48 00:44 00:43 00:50 00:58 01:00 00:55 00:58 01:00 00:53 00:48	PP 00:00 02:46 01:54 00:00 01:54 00:00 01:49 00:00 00:00 00:00 00:05 00:00 02:11 02:11 02:11 02:11	02:24 02:11 00:00 00:00 01:55 01:00 00:54 00:13 00:00 00:00 00:00 00:00 01:21 00:05 01:30 00:00 01:05	16:48 22:18 13:16 11:29 15:33 14:55 17:27 20:43 10:26 05:14 12:57 08:22 16:03 16:58 18:08	1 3 1 1 1 2 1 3 1 1 1 1 1 1 1 3 4	2 4 1 2 3 1 5	1 1 1 1 1 1 2 1 1 6	3 1 4 1 3	1 1 1 1 1 1	1 1 1 1 1 1	3 1 1 1	5 4 0 1 0 0 13	6 0 1 4 1 2 5	45 100 0 20 0 72
3 DMCNABB, BRAYDEN 7 DPIETRANGELO, ALEX 9 CGLASS, CODY 10 CROY, NICOLAS 19 RSMITH, REILLY 22 D HOLDEN, NICK 23 DMARTINEZ, ALEC 27 DTHEODORE, SHEA 28 L CARRIER, WILLIAM 38 CBROWN, PATRICK 52 D COGHLAN, DYLAN 55 R KOLESAR, KEEGAN 61 R STONE, MARK 67 L PACIORETTY, MAX 71 C KARLSSON, WILLIAM 89 R TUCH, ALEX 99 L NOSEK, TOMAS 29 G FLEURY, MARC-ANDRE		1	1 +	1 1 1 1 1 1 1 1 1 1 1 1 1 1 1 1 1 1 1 1	2 2	19:12 27:15 15:10 11:29 19:22 15:55 20:10 22:15 10:26 05:14 13:02 08:22 19:35 19:14 21:49 18:37	23 26 19 16 23 20 24 24 13 7 18 10 20 19 23 21 20	AVG 00:50 01:02 00:47 00:43 00:50 00:50 00:55 00:48 00:44 00:43 00:50 00:58 01:00 00:55 00:58 01:00 00:53 00:48	PP 00:00 02:46 01:54 00:00 01:54 00:00 01:49 00:00 00:05 00:00 02:11 02:11 02:11 01:54	02:24 02:11 00:00 00:00 01:55 01:00 00:54 00:13 00:00 00:00 00:00 00:00 01:21 00:05 01:30 00:00 01:05	16:48 22:18 13:16 11:29 15:33 14:55 17:27 20:43 10:26 05:14 12:57 08:22 16:03 16:58 18:08 16:26 13:02	1 3 1 1 1 2 1 3 1 1 1 1 1 1 3 4 2	2 4 1 2 3 1 5	1 1 1 1 1 1 1 2 1 1 6	3 1 4 1 3	1 1 1 1 1 1	1 1 1 1 1 1	3 1 1 1	5 4 0 1 0 0 13 1	6 0 1 4 1 2 5 0	0 20 0 72 100
3 D MCNABB, BRAYDEN 7 D PIETRANGELO, ALEX 9 C GLASS, CODY 10 C ROY, NICOLAS 19 R SMITH, REILLY 22 D HOLDEN, NICK 23 D MARTINEZ, ALEC 27 D THEODORE, SHEA 28 L CARRIER, WILLIAM 38 C BROWN, PATRICK 52 D COGHLAN, DYLAN 55 R KOLESAR, KEEGAN 61 R STONE, MARK 67 L PACIORETTY, MAX 71 C KARLSSON, WILLIAM 89 R TUCH, ALEX 90 L NOSEK, TOMAS 90 G LEURY, MARC-ANDRE 90 G LEHNER, ROBIN	1	1	1 + + 1 1 1 1 1	111111111111111111111111111111111111111	2 2 2	19:12 27:15 15:10 11:29 19:22 15:55 20:10 22:15 10:26 05:14 13:02 08:22 19:35 19:14 21:49 18:37	23 26 19 16 23 20 24 24 13 7 18 10 20 19 23 21 20	AVG 00:50 01:02 00:47 00:43 00:50 00:50 00:55 00:48 00:44 00:43 00:50 00:58 01:00 00:55 00:58 01:00 00:53 00:48	PP 00:00 02:46 01:54 00:00 01:54 00:00 01:49 00:00 00:05 00:00 02:11 02:11 02:11 01:54	02:24 02:11 00:00 00:00 01:55 01:00 00:54 00:13 00:00 00:00 00:00 00:00 01:21 00:05 01:30 00:00 01:05	16:48 22:18 13:16 11:29 15:33 14:55 17:27 20:43 10:26 05:14 12:57 08:22 16:03 16:58 18:08 16:26 13:02	1 3 1 1 1 2 1 3 1 1 1 1 1 1 3 4 2 1	2 4 1 2 3 1 5 2 2 1 2 1 2	1 1 1 1 1 1 2 1 1 6 1 1 1	3 1 4 1 3 2 1 1	1 1 1 1 1 1 1	1 1 1 1 1 1	3 1 1 2	5 4 0 1 0 0 13 1	6 0 1 4 1 2 5 0	45 100 0 20 0 72 100
3 DMCNABB, BRAYDEN 7 DPIETRANGELO, ALEX 9 CGLASS, CODY 10 CROY, NICOLAS 19 R SMITH, REILLY 22 D HOLDEN, NICK 23 DMARTINEZ, ALEC 27 DTHEODORE, SHEA 28 L CARRIER, WILLIAM 38 CBROWN, PATRICK 52 D COGHLAN, DYLAN 55 R KOLESAR, KEEGAN 61 R STONE, MARK 67 L PACIORETTY, MAX 71 C KARLSSON, WILLIAM 81 C MARCHESSAULT, JONATHAN 89 R TUCH, ALEX 92 L NOSEK, TOMAS 29 G FLEURY, MARC-ANDRE	1	1	1 + + 1 1 1 1 1	111111111111111111111111111111111111111	2 2 2	19:12 27:15 15:10 11:29 19:22 15:55 20:10 22:15 10:26 05:14 13:02 08:22 19:35 19:14 21:49 18:37	23 26 19 16 23 20 24 24 13 7 18 10 20 19 23 21 20	AVG 00:50 01:02 00:47 00:43 00:50 00:50 00:55 00:48 00:44 00:43 00:50 00:58 01:00 00:55 00:58 01:00 00:53 00:48	PP 00:00 02:46 01:54 00:00 01:54 00:00 01:49 00:00 00:05 00:00 02:11 02:11 02:11 01:54	02:24 02:11 00:00 00:00 01:55 01:00 00:54 00:13 00:00 00:00 00:00 00:00 01:21 00:05 01:30 00:00 01:05	16:48 22:18 13:16 11:29 15:33 14:55 17:27 20:43 10:26 05:14 12:57 08:22 16:03 16:58 18:08 16:26 13:02	1 3 1 1 1 2 1 3 1 1 1 1 1 1 3 4 2 1	2 4 1 2 3 1 5	1 1 1 1 1 1 2 1 1 6 1 1 1	3 1 4 1 3 2 1 1	1 1 1 1 1 1 1	1 1 1 1 1 1	3 1 1 2	5 4 0 1 0 0 13 1	6 0 1 4 1 2 5 0	45 100 0 20 0 72 100

G=Goals A=Assists P=Points +/-=Plus/Minus PN=Number of Penalties PIM=Penalty Minutes TOI=Time On Ice SHF=# of Shifts AVG=Average Time/Shift S=Shots on Goal A/B=Attempts Blocked MS=Missed Shots HT=Hits Given GV=Giveaways TK=Takeaways BS=Blocked Shots FW=Faceoffs Won FL=Faceoffs Lost F%=Faceoff Win Percentage PP=Power Play SH=Short Handed EV=Even Strength OT=Overtime TOT=Total



# MAY 3 - GAME SUMMARY

VISITOR HOME



5



### **Game Summary**

Monday, May 3, 2021 Attendance 3,000 at Xcel Energy Center Start 7:10 CDT; End 9:47 CDT Game 0821 Final



6



VEGAS GOLDEN KNIGHTS Game 51 Away Game 26

MINNESOTA WILD Game 51 Home Game 25

			SCORING SU	MMARY		
G P	Per	Time StrTeam Goal Scorer	Assist	Assist	VGK on Ice	MIN on Ice
1	1	3:36 EV MIN 14 J.ERIKSSON EK(18)	46 J.SPURGEON(16)		23, 26, 27, 55, 61, 90	14, 17, 18, 20, 33, 46
2	1	4:29 EV VGK 27 S.THEODORE(8)	61 M.STONE(38)	3 B.MCNABB(5)	3, 18, 26, 27, 61, 90	14, 17, 18, 24, 25, 33
3	1	6:05 PP VGK 23 A.MARTINEZ(8)	19 R.SMITH(9)	71 W.KARLSSON(21)	7, 19, 23, 71, 89, 90	7, 13, 24, 25, 33
4	1	7:48 EV MIN 13 N.BONINO(8)	24 M.DUMBA(14)	25 J.BRODIN(14)	3, 20, 26, 27, 61, 90	13, 22, 24, 25, 33, 49
5	1	12:20 EV VGK 89 A.TUCH(18)	18 P.KREBS(1)	10 N.ROY(8)	7, 10, 18, 23, 89, 90	14, 17, 18, 24, 25, 33
			20 C.STEPHENSON(20)		3, 20, 23, 28, 61, 90	13, 20, 22, 33, 46, 49
7	2	8:44 PP MIN 13 N.BONINO(9)	46 J.SPURGEON(17)	97 K.KAPRIZOV(21)	2, 23, 71, 90	13, 22, 33, 46, 49, 97
8	2	16:04 EV VGK 81 J.MARCHESSAULT(16)	23 A.MARTINEZ(21)	71 W.KARLSSON(22)	7, 10, 23, 71, 81, 90	24, 25, 33, 36, 38, 97
9	3	10:49 EV MIN 22 K.FIALA(20)	13 N.BONINO(14)	49 V.RASK(13)	7, 10, 18, 23, 89, 90	13, 20, 22, 33, 46, 49
10	3	18:28 EV MIN 97 K.KAPRIZOV(24)	22 K.FIALA(19)		2, 3, 19, 71, 81, 90	20, 22, 33, 46, 49, 97
11	3	18:54 EV MIN 25 J.BRODIN(9)	17 M.FOLIGNO(13)	18 J.GREENWAY(25)	7, 20, 23, 26, 61, 90	14, 17, 18, 24, 25, 33

### **VEGAS GOLDEN KNIGHTS**

### **MINNESOTA WILD**

### PENALTY SUMMARY

#	Per	Time Player	PIM Penalty	#Per Time Player PIM Penalty
1	2	7:44 3 B.MCNABB	<ol><li>Cross checking</li></ol>	1 1 4:29 TEAM 2 Delay Game - Unsucc chig
2	2	8:21 7 A.PIETRANGELO	2 Hi-sticking	2 2 12:08 24 M.DUMBA 2 Roughing
3	2	12:08 19 R.SMITH	2 Roughing	3 2 12:08 38 R.HARTMAN 2 Cross checking
4	2	12:08 19 R.SMITH	2 Slashing	4 2 17:16 17 M.FOLIGNO 2 Roughing
			-	5 3 14:29 28 I.COLE 2 Delay Game - Puck over glass
		TOT (PN-PIM	) 4-8	TOT (PN-PIM) 5-10
	Р	ower Plays (Goals-Opp./PPTime	) 1-3/05:36	Power Plays (Goals-Opp./PPTime) 1-2/02:37

### **BY PERIOD**

Per	Goals	Shots	PN	PIM	Per	Goals	Shots	PN	PIM
1	3	10	0	0	1	2	12	1	2
2	2	11	4	8	2	1	11	3	6
3	0	11	0	0	3	3	9	1	2
TOT	5	32	4	8	TOT	6	32	5	10

### POWER PLAYS (Goals-Occurrences / Time)

5v4	5v3	4v3	5v4	5v3	4v3	
1-3/05:36			0-2/02:14	1-1/00:23		

### **EVEN STRENGTH (Goals-Occurrences / Time)**

5v5	4v4	3v3	TOT	5v5	4v4	3v3	TOT
4-5/51:47			4-5/51:47	5-5/51:47		·	5-5/51:47

	00,		001111111111111111111111111111111111111								
VEGAS GOLDEN KNIGHTS		Т	OI		GOALS-SHOTS AGAINST						
VEGAS GOLDEN KNIGHTS	EV	PP	SH	TOT	1	2	3	TOT			
29 G FLEURY, MARC-ANDRE											
90 G LEHNER, ROBIN (L)	50:48	05:36	02:37	59:01	2-12	1-11	3-9	6-32			
EMPTY NET	00:59	00:00	00:00	00:59							
TEAM TOTALS	51.47	05.36	02:37	60.00	2.12	1_11	2.0	6.32			

MINNESOTA WILD		Т	OI		GOALS-SHOTS AGAINST						
WINNESOTA WILD	EV	PP	SH	TOT	1	2	3	TOT			
33 G TALBOT, CAM (W)	51:28	02:37	05:36	59:41	3-10	2-11	0-11	5-32			
34 G KAHKONEN, KAAPO											
EMPTY NET	00:19	00:00	00:00	00:19							
TEAM TOTAL	S 51:47	02:37	05:36	60:00	3-10	2-11	0-11	5-32			

OFFI	CIALS		3 STARS By:WILD MEDIA							
Referee #42 Corey Syvret #11 Kelly Sutherland Standby	Linesman #74 Trent Knorr #67 Travis Gawryletz Standby	1. 2. 3.	MIN MIN MIN	L	25 J.BRODIN 97 K.KAPRIZOV 13 N.BONINO					

## MAY 3 - EVENT SUMMARY



VISITOR HOME



5



### **Event Summary**

Monday, May 3, 2021 Attendance 3,000 at Xcel Energy Center Start 7:10 CDT; End 9:47 CDT Game 0821 Final



6



VEGAS GOLDEN KNIGHTS Game 51 Away Game 26

MINNESOTA WILD Game 51 Home Game 25

### SHOTS SUMMARY (Goals-Shots On Goal)

EV			PP SI				TO	Т	E	V		PP		SH		TO	ОТ	
4-2	28		1-4				5-3	2	5-3	31		1-1				6-3	2	
5v5	5v4	5v3	4v5	4v4	4v3	3v5	3v4	3v3	5v5	5v4	5v3	4v5	4v4	4v3	3v5	3v4	3v3	
4-28	1-4								5-31		1-1							

### FACE-OFF SUMMARY (Face-offs Won-Face-offs Total / Percentage)

EV	PP	SH	TOT	EV	PP	SH	тот
35-58/60%	3-6/50%	0-3/0%	38-67/57%	23-58/40%	3-3/100%	3-6/50%	29-67/43%

TEAM SUMMARY																						
VEGAS GOLDEN KNIGHTS	G	А	Р	+/-	PN	РІМ				OI			s	A/B	MS	нт	GV	Τĸ	BS	FW	FI	F%
	Ŭ	^							AVG		SH	ΕV	٠									
2 DWHITECLOUD, ZACH	_		<u> </u>	-1			15:10			00:00				1		2	1		1			
3 D MCNABB, BRAYDEN		1	1		1	2	20:53			00:00				1		4						
7 D PIETRANGELO, ALEX					1	2	20:30			02:14				3	1			1	1			
10 C ROY, NICOLAS		1	1	+1			12:11	19		00:04			1		3	1				3	2	60
14 D HAGUE, NICOLAS							14:47			00:00			2		1	1		1				
18 C KREBS, PEYTON		1	1	+1			09:05	15		00:00								1		4	1	80
19 R SMITH, REILLY		1	1	-1	2	4	16:16	21		02:53				1	2				1			
20 C STEPHENSON, CHANDLER		1	1	-1			20:42	24		02:29					1		1	3	1	16	11	59
23 D MARTINEZ, ALEC	1	1	2				23:09	24	00:57	04:05	02:00	17:04	3		2		1		1			
26 CJANMARK, MATTIAS				-2			20:40	24		02:39						1				1	1	50
27 D THEODORE, SHEA	1		1	-1			22:56	25	00:55	02:24	00:00	20:32	4	1	2	1	1	1				
28 L CARRIER, WILLIAM				+1			11:20	15	00:45	00:04	00:00	11:16	2			3						
55 R KOLESAR, KEEGAN				-1			12:00	15	00:48	00:04	00:00	11:56	1			1				5	5	50
61 R STONE, MARK	1	1	2	-1			23:34	27	00:52	03:03	00:44	19:47	1		1	1			2			
71 CKARLSSON, WILLIAM		2	2				18:02	21	00:51	02:29	01:23	14:10	2	2	1	2	1			7	8	47
81 C MARCHESSAULT, JONATHAN	1		1				18:09	19	00:57	03:03	00:00	15:06	1	1	1		1	1	1	2	1	67
89 R TUCH, ALEX	1		1				18:35	25	00:44	02:29	00:23	15:43	5					1				
29 G FLEURY, MARC-ANDRE	Ť		Ė				.0.00		00	02.20	00.20	.00	Ŭ					Ė				
90 GLEHNER, ROBIN	1																2					
TEAM TOTAL	S 5	9	14	-5	4	8							32	10	15	17	_	9	8	38	29	57
		Ť		·									<u>-</u>					Ť	Ť			Ţ.
MINNESOTA WILD	G	Α	Р	+/-	DN	РІМ				OI			n	A/B	мс	нт	СV	ΤK	BS	ΕW	E	F%
																						1 /0
	)		Ŀ						AVG	PP	SH	EV			1010		•	•••	В			
7 CSTURM, NICO		-					<b>TOT</b> 11:25	17	00:40	00:00	02:10	09:15	2		W	2	•			2	2	50
7 C STURM, NICO 11 L PARISE, ZACH								17	00:40 00:51	00:00	02:10 00:00	09:15 08:33	2				-			2	2	
7 C STURM, NICO 11 L PARISE, ZACH	2		3	+1			11:25	17	00:40 00:51	00:00	02:10 00:00	09:15 08:33	2			2		1	3			
7 CSTURM, NICO 11 LPARISE, ZACH 13 CBONINO, NICK							11:25 08:33	17 10 19	00:40 00:51 00:52	00:00	02:10 00:00 02:26	09:15 08:33 13:18	2 3 2			2				2	2	60
	2		3		1	2	11:25 08:33 16:44	17 10 19	00:40 00:51 00:52 00:51	00:00 00:00 01:00	02:10 00:00 02:26 01:22	09:15 08:33 13:18 13:46	2 3 2 3		1	2 1 1		1		2	2	
7 CSTURM, NICO 11 L PARISE, ZACH 13 CBONINO, NICK 14 CERIKSSON EK, JOEL	2	1	3				11:25 08:33 16:44 16:18	17 10 19 19 19	00:40 00:51 00:52 00:51 00:51	00:00 00:00 01:00 01:10	02:10 00:00 02:26 01:22 01:02	09:15 08:33 13:18 13:46 15:02	2 3 2 3			2 1 1 2		1	3	2 12 8	2 8 13	60
7 CSTURM, NICO 11 L PARISE, ZACH 13 CBONINO, NICK 14 CERIKSSON EK, JOEL 17 L FOLIGNO, MARCUS	2	1	3 1 1		1		11:25 08:33 16:44 16:18 16:13	17 10 19 19 19	00:40 00:51 00:52 00:51 00:51 00:50	00:00 00:00 01:00 01:10 00:09	02:10 00:00 02:26 01:22 01:02 00:26	09:15 08:33 13:18 13:46 15:02 14:19	2 3 2 3			2 1 1 2 1		1	3	2 12 8	2 8 13	60
7 CSTURM, NICO 11 L PARISE, ZACH 13 C BONINO, NICK 14 C ERIKSSON EK, JOEL 17 L FOLIGNO, MARCUS 18 L GREENWAY, JORDAN	2	1	3 1 1	+1	1		11:25 08:33 16:44 16:18 16:13 15:12	17 10 19 19 19 18	00:40 00:51 00:52 00:51 00:51 00:50 00:49	00:00 00:00 01:00 01:10 00:09 00:27	02:10 00:00 02:26 01:22 01:02 00:26 03:29	09:15 08:33 13:18 13:46 15:02 14:19 17:30	2 3 2 3		1	2 1 1 2 1 3		1	3	2 12 8	2 8 13	60
7 C STURM, NICO 11 L PARISE, ZACH 13 C BONINO, NICK 14 C ERIKSSON EK, JOEL 17 L FOLIGNO, MARCUS 18 L GREENWAY, JORDAN 20 D SUTER, RYAN 21 D SOUCY, CARSON	2	1	3 1 1	+1	1		11:25 08:33 16:44 16:18 16:13 15:12 22:27	17 10 19 19 19 18 27	00:40 00:51 00:52 00:51 00:51 00:50 00:49	00:00 00:00 01:00 01:10 00:09 00:27 01:28	02:10 00:00 02:26 01:22 01:02 00:26 03:29 00:26	09:15 08:33 13:18 13:46 15:02 14:19 17:30 13:48	2 3 2 3 2 2		1	2 1 1 2 1 3 1		1	3	2 12 8	2 8 13	60
7 C STURM, NICO 11 L PARISE, ZACH 13 C BONINO, NICK 14 C ERIKSSON EK, JOEL 17 L FOLIGNO, MARCUS 18 L GREENWAY, JORDAN 20 D SUTER, RYAN 21 D SOUCY, CARSON 22 L FIALA, KEVIN	2	1 1 1	3 1 1 1 1	+1	1		11:25 08:33 16:44 16:18 16:13 15:12 22:27 14:14	17 10 19 19 19 18 27 18	00:40 00:51 00:52 00:51 00:51 00:50 00:49 00:47 00:53	00:00 00:00 01:00 01:10 00:09 00:27 01:28 00:00	02:10 00:00 02:26 01:22 01:02 00:26 03:29 00:26 01:33	09:15 08:33 13:18 13:46 15:02 14:19 17:30 13:48 14:04	2 3 2 3 2 2	2	1	2 1 1 2 1 3 1		1 1	3	2 12 8	2 8 13	60
7 C STURM, NICO 11 L PARISE, ZACH 13 C BONINO, NICK 14 C ERIKSSON EK, JOEL 17 L FOLIGNO, MARCUS 18 L GREENWAY, JORDAN 20 D SUTER, RYAN 21 D SOUCY, CARSON	2	1 1 1 1 1 1	3 1 1 1 1 2 1	+1 +2 +2	1	2	11:25 08:33 16:44 16:18 16:13 15:12 22:27 14:14 16:53	17 10 19 19 19 18 27 18	00:40 00:51 00:52 00:51 00:51 00:50 00:49 00:47 00:53 01:00	00:00 00:00 01:00 01:10 00:09 00:27 01:28 00:00 01:16	02:10 00:00 02:26 01:22 01:02 00:26 03:29 00:26 01:33 01:41	09:15 08:33 13:18 13:46 15:02 14:19 17:30 13:48 14:04 18:51	2 3 2 3 2 2 1		1	2 1 1 2 1 3 1 3		1 1	3 1 1	2 12 8	2 8 13	60
7 C STURM, NICO 11 L PARISE, ZACH 13 C BONINO, NICK 14 C ERIKSSON EK, JOEL 17 L FOLIGNO, MARCUS 18 L GREENWAY, JORDAN 20 D SUTER, RYAN 21 D SOUCY, CARSON 22 L FIALA, KEVIN 24 D DUMBA, MATT 25 D BRODIN, JONAS	2 1	1 1 1 1 1 1	3 1 1 1 2	+1 +2 +2 -1	1	2	11:25 08:33 16:44 16:18 16:13 15:12 22:27 14:14 16:53 22:00	17 10 19 19 19 18 27 18 19 22	00:40 00:51 00:52 00:51 00:50 00:49 00:47 00:53 01:00 01:01	00:00 00:00 01:00 01:10 00:09 00:27 01:28 00:00 01:16 01:28	02:10 00:00 02:26 01:22 01:02 00:26 03:29 00:26 01:33 01:41 01:41	09:15 08:33 13:18 13:46 15:02 14:19 17:30 13:48 14:04 18:51 21:48	2 3 2 2 2 2 3 1 2	2	1 1 3	2 1 1 2 1 3 1 3		1 1 2	3 1 1 1	2 12 8	8 13 1	60 38 0
7 C STURM, NICO 11 L PARISE, ZACH 13 C BONINO, NICK 14 C ERIKSSON EK, JOEL 17 L FOLIGNO, MARCUS 18 L GREENWAY, JORDAN 20 D SUTER, RYAN 21 D SOUCY, CARSON 22 L FIALA, KEVIN 24 D DUMBA, MATT 25 D BRODIN, JONAS 27 C BJUGSTAD, NICK	2 1	1 1 1 1 1 1	3 1 1 1 1 2 1	+1 +2 +2 -1	1	2	11:25 08:33 16:44 16:18 16:13 15:12 22:27 14:14 16:53 22:00 23:29 08:44	17 10 19 19 19 18 27 18 19 22 23	00:40 00:51 00:52 00:51 00:51 00:50 00:49 00:47 00:53 01:00 01:01 00:52	00:00 00:00 01:00 01:10 00:09 00:27 01:28 00:00 01:16 01:28 00:00 00:00	02:10 00:00 02:26 01:22 01:02 00:26 03:29 00:26 01:33 01:41 01:41	09:15 08:33 13:18 13:46 15:02 14:19 17:30 13:48 14:04 18:51 21:48 08:44	2 3 2 2 2 2 3 1 2	2	1 1 3	2 1 1 2 1 3 1 3 3 2		1 1 2 2 1	3 1 1 1	2 12 8 0	8 13 1	60
7 C STURM, NICO 11 L PARISE, ZACH 13 C BONINO, NICK 14 C ERIKSSON EK, JOEL 17 L FOLIGNO, MARCUS 18 L GREENWAY, JORDAN 20 D SUTER, RYAN 21 D SOUCY, CARSON 22 L FIALA, KEVIN 24 D DUMBA, MATT 25 D BRODIN, JONAS 27 C BJUGSTAD, NICK 28 D COLE, IAN	2 1	1 1 1 1 1 1	3 1 1 1 1 2 1	+1 +2 +2 -1 -1	1	2	11:25 08:33 16:44 16:18 16:13 15:12 22:27 14:14 16:53 22:00 23:29 08:44 13:48	17 10 19 19 19 18 27 18 19 22 23 10	00:40 00:51 00:52 00:51 00:50 00:49 00:47 00:53 01:00 01:01 00:52	00:00 00:00 01:00 01:10 00:09 00:27 01:28 00:00 01:16 01:28 00:00 00:00	02:10 00:00 02:26 01:22 01:02 00:26 03:29 00:26 01:33 01:41 00:00 00:26	09:15 08:33 13:18 13:46 15:02 14:19 17:30 13:48 14:04 18:51 21:48 08:44 13:22	2 3 2 3 2 2 2 1 1	2 2	1 1 3	2 1 1 2 1 3 1 3 3 2	1	2	3 1 1 1 2	2 12 8 0	8 13 1	60 38 0
7 C STURM, NICO 11 L PARISE, ZACH 13 C BONINO, NICK 14 C ERIKSSON EK, JOEL 17 L FOLIGNO, MARCUS 18 L GREENWAY, JORDAN 20 D SUTER, RYAN 21 D SOUCY, CARSON 22 L FIALA, KEVIN 24 D DUMBA, MATT 25 D BRODIN, JONAS 27 C BJUGSTAD, NICK 28 D COLE, IAN 36 C ZUCCARELLO, MATS	2 1	1 1 1 1 1 1	3 1 1 1 1 2 1	+1 +2 +2 -1 -1	1 1 1 1	2 2 2	11:25 08:33 16:44 16:18 16:13 15:12 22:27 14:14 16:53 22:00 23:29 08:44 13:48 16:20	17 10 19 19 19 18 27 18 19 22 23 10 19	00:40 00:51 00:52 00:51 00:50 00:49 00:47 00:53 01:00 01:01 00:52 00:43	00:00 01:00 01:10 00:09 00:27 01:28 00:00 01:16 01:28 00:00 00:00 00:00 01:25	02:10 00:00 02:26 01:22 01:02 00:26 03:29 00:26 01:33 01:41 00:00 00:26 00:00	09:15 08:33 13:18 13:46 15:02 14:19 17:30 13:48 14:04 18:51 21:48 08:44 13:22 14:55	2 3 2 3 2 2 2 1	2	1 3 1	2 1 1 2 1 3 1 3 2 1		1 1 2 2 1	3 1 1 1	2 8 0	8 13 1 0	60 38 0
7 C STURM, NICO 11 L PARISE, ZACH 13 C BONINO, NICK 14 C ERIKSSON EK, JOEL 17 L FOLIGNO, MARCUS 18 L GREENWAY, JORDAN 20 D SUTER, RYAN 21 D SOUCY, CARSON 22 L FIALA, KEVIN 24 D DUMBA, MATT 25 D BRODIN, JONAS 27 C BJUGSTAD, NICK 28 D COLE, IAN 36 C ZUCCARELLO, MATS 38 R HARTMAN, RYAN	2 1	1 1 1 1 1 1 1 1	3 1 1 1 1 2 1 2 2	+1 +2 +2 -1 -1 -1	1	2	11:25 08:33 16:44 16:18 16:13 15:12 22:27 14:14 16:53 22:00 23:29 08:44 13:48 16:20 16:30	17 10 19 19 19 18 27 18 19 22 23 10 19 17	00:40 00:51 00:52 00:51 00:50 00:49 00:47 00:53 01:00 01:01 00:52 00:43 00:57	00:00 00:00 01:00 01:10 00:09 00:27 01:28 00:00 01:16 01:28 00:00 00:00 00:00 01:25 01:21	02:10 00:00 02:26 01:22 01:02 00:26 03:29 00:26 01:33 01:41 01:41 00:00 00:26 00:00 01:26	09:15 08:33 13:18 13:46 15:02 14:19 17:30 13:48 14:04 18:51 21:48 08:44 13:22 14:55 13:43	2 3 2 3 2 2 2 1 1 2	2 2	1 1 1 1 2	2 1 1 2 1 3 1 3 2 1 1	1	2	3 1 1 1 2	2 12 8 0	8 13 1 0	60 38 0
7 CSTURM, NICO 11 L PARISE, ZACH 13 C BONINO, NICK 14 C ERIKSSON EK, JOEL 17 L FOLIGNO, MARCUS 18 L GREENWAY, JORDAN 20 D SUTER, RYAN 21 D SOUCY, CARSON 22 L FIALA, KEVIN 24 D DUMBA, MATT 25 D BRODIN, JONAS 27 C BJUGSTAD, NICK 28 D COLE, IAN 36 C ZUCCARELLO, MATS 38 R HARTMAN, RYAN 46 D SPURGEON, JARED	2 1	1 1 1 1 1 1 1 2 2	3 1 1 1 1 2 2 1 2 2 2	+1 +2 +2 -1 -1 -1 +2	1 1 1 1	2 2 2	11:25 08:33 16:44 16:18 16:13 15:12 22:27 14:14 16:53 22:00 23:29 08:44 13:48 16:20 16:30 22:51	17 10 19 19 18 27 18 19 22 23 10 19 17 19 27	00:40 00:51 00:52 00:51 00:51 00:50 00:49 00:47 00:53 01:00 01:01 00:52 00:43 00:57 00:52	00:00 00:00 01:00 01:10 00:09 00:27 01:28 00:00 01:16 01:28 00:00 00:00 00:00 01:25 01:21	02:10 00:00 02:26 01:22 01:02 00:26 03:29 00:26 01:33 01:41 01:41 00:00 00:26 00:00 01:26 03:29	09:15 08:33 13:18 13:46 15:02 14:19 17:30 13:48 14:04 18:51 21:48 08:44 13:22 14:55 13:43 18:13	2 3 2 3 2 2 2 1 1 2 1 2 3	2 2	1 1 1 2 1	2 1 1 2 1 3 1 3 2 1	1	1 1 1 1 1	3 1 1 2	12 8 0	8 13 1 0 2 10	60 38 0
7 C STURM, NICO 11 L PARISE, ZACH 13 C BONINO, NICK 14 C ERIKSSON EK, JOEL 17 L FOLIGNO, MARCUS 18 L GREENWAY, JORDAN 20 D SUTER, RYAN 21 D SOUCY, CARSON 22 L FIALA, KEVIN 24 D DUMBA, MATT 25 D BRODIN, JONAS 27 C BJUGSTAD, NICK 28 D COLE, IAN 36 C ZUCCARELLO, MATS 38 R HARTMAN, RYAN 46 D SPURGEON, JARED 49 C RASK, VICTOR	1	1 1 1 1 1 1 1 2 1 1	3 1 1 1 2 1 2 2 1	+1 +2 +2 -1 -1 -1	1 1 1 1	2 2 2	11:25 08:33 16:44 16:18 16:13 15:12 22:27 14:14 16:53 22:00 23:29 08:44 16:20 16:30 22:51 14:40	17 10 19 19 19 18 27 18 19 22 23 10 19 17 19 27	00:40 00:51 00:52 00:51 00:50 00:49 00:47 00:53 01:00 01:01 00:52 00:53 00:57 00:52 00:50 00:46	00:00 00:00 01:00 01:10 00:09 00:27 01:28 00:00 01:16 01:28 00:00 00:00 00:00 00:00 01:25 01:21 01:09	02:10 00:00 02:26 01:22 01:02 00:26 03:29 00:26 01:33 01:41 00:00 00:26 00:26 00:25 00:25	09:15 08:33 13:18 13:46 15:02 14:19 17:30 13:48 14:04 18:51 21:48 08:44 13:22 14:55 13:43 18:13 13:18	2 3 2 3 2 2 2 1 1 2 1 2 3	2 2 2	1 1 2 1 1 1	2 1 1 2 1 3 1 3 2 1 1	1 1	1 1 1 1 1 1	3 1 1 1 2	2 8 0	8 13 1 0	60 38 0
7 C STURM, NICO 11 L PARISE, ZACH 13 C BONINO, NICK 14 C ERIKSSON EK, JOEL 17 L FOLIGNO, MARCUS 18 L GREENWAY, JORDAN 20 D SUTER, RYAN 21 D SOUCY, CARSON 22 L FIALA, KEVIN 24 D DUMBA, MATT 25 D BRODIN, JONAS 27 C BJUGSTAD, NICK 28 D COLE, IAN 36 C ZUCCARELLO, MATS 38 R HARTMAN, RYAN 49 C RASK, VICTOR 97 L KAPRIZOV, KIRILL	2 1	1 1 1 1 1 1 1 2 2	3 1 1 1 1 2 2 1 2 2 2	+1 +2 +2 -1 -1 -1 +2	1 1 1 1	2 2 2	11:25 08:33 16:44 16:18 16:13 15:12 22:27 14:14 16:53 22:00 23:29 08:44 13:48 16:20 16:30 22:51	17 10 19 19 18 27 18 19 22 23 10 19 17 19 27	00:40 00:51 00:52 00:51 00:50 00:49 00:47 00:53 01:00 01:01 00:52 00:57 00:52 00:46	00:00 00:00 01:00 01:10 00:09 00:27 01:28 00:00 01:16 01:28 00:00 00:00 00:00 01:25 01:21	02:10 00:00 02:26 01:22 01:02 00:26 03:29 00:26 01:33 01:41 00:00 00:26 00:26 00:25 00:25	09:15 08:33 13:18 13:46 15:02 14:19 17:30 13:48 14:04 18:51 21:48 08:44 13:22 14:55 13:43 18:13 13:18	2 3 2 3 2 2 2 1 1 2 1 2 3	2 2	1 1 1 2 1	2 1 1 2 1 3 1 3 2 1 1	1 1 1 1	1 1 1 1 1	3 1 1 2	12 8 0	8 13 1 0 2 10	60 38 0
7 C STURM, NICO 11 L PARISE, ZACH 13 C BONINO, NICK 14 C ERIKSSON EK, JOEL 17 L FOLIGNO, MARCUS 18 L GREENWAY, JORDAN 20 D SUTER, RYAN 21 D SOUCY, CARSON 22 L FIALA, KEVIN 24 D DUMBA, MATT 25 D BRODIN, JONAS 27 C BJUGSTAD, NICK 28 D COLE, IAN 36 C ZUCCARELLO, MATS 38 R HARTMAN, RYAN 46 D SPURGEON, JARED 49 C RASK, VICTOR 97 L KAPRIZOV, KIRILL 33 G TALBOT, CAM	1	1 1 1 1 1 1 1 2 1 1	3 1 1 1 2 1 2 2 1	+1 +2 +2 -1 -1 -1 +2	1 1 1 1	2 2 2	11:25 08:33 16:44 16:18 16:13 15:12 22:27 14:14 16:53 22:00 23:29 08:44 16:20 16:30 22:51 14:40	17 10 19 19 19 18 27 18 19 22 23 10 19 17 19 27	00:40 00:51 00:52 00:51 00:50 00:49 00:47 00:53 01:00 01:01 00:52 00:57 00:52 00:46	00:00 00:00 01:00 01:10 00:09 00:27 01:28 00:00 01:16 01:28 00:00 00:00 00:00 00:00 01:25 01:21 01:09	02:10 00:00 02:26 01:22 01:02 00:26 03:29 00:26 01:33 01:41 00:00 00:26 00:26 00:25 00:25	09:15 08:33 13:18 13:46 15:02 14:19 17:30 13:48 14:04 18:51 21:48 08:44 13:22 14:55 13:43 18:13 13:18	2 3 2 3 2 2 2 1 1 2 1 2 3	2 2 2	1 1 2 1 1 1	2 1 1 2 1 3 1 3 2 1 1	1 1	1 1 1 1 1 1	3 1 1 2	12 8 0	8 13 1 0 2 10	60 38 0
7 C STURM, NICO 11 L PARISE, ZACH 13 C BONINO, NICK 14 C ERIKSSON EK, JOEL 17 L FOLIGNO, MARCUS 18 L GREENWAY, JORDAN 20 D SUTER, RYAN 21 D SOUCY, CARSON 22 L FIALA, KEVIN 24 D DUMBA, MATT 25 D BRODIN, JONAS 27 C BJUGSTAD, NICK 28 D COLE, IAN 36 C ZUCCARELLO, MATS 38 R HARTMAN, RYAN 46 D SPURGEON, JARED 49 C RASK, VICTOR 97 L KAPRIZOV, KIRILL 33 G TALBOT, CAM 34 G KAHKONEN, KAAPO	1	1 1 1 1 1 1 1 2 1 1	3 1 1 1 2 1 2 2 1	+1 +2 +2 -1 -1 -1 +2	1 1 1 1	2 2 2 2	11:25 08:33 16:44 16:18 16:13 15:12 22:27 14:14 16:53 22:00 23:29 08:44 16:20 16:30 22:51 14:40	17 10 19 19 19 18 27 18 19 22 23 10 19 17 19 27	00:40 00:51 00:52 00:51 00:50 00:49 00:47 00:53 01:00 01:01 00:52 00:57 00:52 00:46	00:00 00:00 01:00 01:10 00:09 00:27 01:28 00:00 01:16 01:28 00:00 00:00 00:00 00:00 01:25 01:21 01:09	02:10 00:00 02:26 01:22 01:02 00:26 03:29 00:26 01:33 01:41 00:00 00:26 00:26 00:25 00:25	09:15 08:33 13:18 13:46 15:02 14:19 17:30 13:48 14:04 18:51 21:48 08:44 13:22 14:55 13:43 18:13 13:18	2 3 2 3 2 2 2 1 1 2 1 2 3	2 2 2	1 1 2 1 1 1	2 1 1 2 1 3 1 3 2 1 1	1 1 1 1	1 1 1 1 1 1	3 1 1 2	12 8 0	8 13 1 0 2 10	60 38 0
7 C STURM, NICO 11 L PARISE, ZACH 13 C BONINO, NICK 14 C ERIKSSON EK, JOEL 17 L FOLIGNO, MARCUS 18 L GREENWAY, JORDAN 20 D SUTER, RYAN 21 D SOUCY, CARSON 22 L FIALA, KEVIN 24 D DUMBA, MATT 25 D BRODIN, JONAS 27 C BJUGSTAD, NICK 28 D COLE, IAN 36 C ZUCCARELLO, MATS 38 R HARTMAN, RYAN 46 D SPURGEON, JARED 49 C RASK, VICTOR 97 L KAPRIZOV, KIRILL 33 G TALBOT, CAM	1 1 1	1 1 1 1 1 1 1 1 1 1 1 1 1 1 1 1 1 1 1 1	3 1 1 1 2 1 2 1 2	+1 +2 +2 -1 -1 -1 +2 +2	1 1 1 1 1 1 1 1 1 1 1 1 1 1 1 1 1 1 1 1	2 2 2	11:25 08:33 16:44 16:18 16:13 15:12 22:27 14:14 16:53 22:00 23:29 08:44 16:20 16:30 22:51 14:40	17 10 19 19 19 18 27 18 19 22 23 10 19 17 19 27	00:40 00:51 00:52 00:51 00:50 00:49 00:47 00:53 01:00 01:01 00:52 00:57 00:52 00:46	00:00 00:00 01:00 01:10 00:09 00:27 01:28 00:00 01:16 01:28 00:00 00:00 00:00 00:00 01:25 01:21 01:09	02:10 00:00 02:26 01:22 01:02 00:26 03:29 00:26 01:33 01:41 00:00 00:26 00:26 00:25 00:25	09:15 08:33 13:18 13:46 15:02 14:19 17:30 13:48 14:04 18:51 21:48 08:44 13:22 14:55 13:43 18:13 13:18	2 3 2 3 2 2 2 1 1 2 1 2 3	2 2 2	1 1 2 1 1 1 1	2 1 1 2 1 3 1 3 2 1 1	1 1 1 1 1 1	1 1 1 1 1 1 1	1 1 1 1	12 8 0	8 13 1 0 2 10 2	100 333 23 333

G=Goals A=Assists P=Points +/-=Plus/Minus PN=Number of Penalties PIM=Penalty Minutes TOI=Time On Ice SHF=# Of Shifts AVG=Average Time/Shift S=Shots on Goal A/B=Attempts Blocked MS=Missed Shots HT=Hits Given GV=Giveaways TK=Takeaways BS=Blocked Shots FW=Faceoffs Won FL=Faceoffs Lost F%=Faceoff Win Percentage PP=Power Play SH=Short Handed EV=Even Strength OT=Overtime TOT=Total



## MAY 5 - GAME SUMMARY

VISITOR HOME



3



### **Game Summary**

Wednesday, May 5, 2021 Attendance 3,000 at Xcel Energy Center Start 7:08 CDT; End 9:46 CDT Game 0835 Final



2



VEGAS GOLDEN KNIGHTS Game 52 Away Game 27

MINNESOTA WILD Game 52 Home Game 26

SCORING SUMMARY													
GPer Time Str Team Goal Scorer	Assist	Assist	VGK on Ice	MIN on Ice									
1 2 8:30 EV VGK 20 C.STEPHENSON(13)	26 M.JANMARK(12)		2, 14, 20, 26, 29, 61	24, 25, 33, 36, 38, 97									
2 3 11:13 EV MIN 97 K.KAPRIZOV(25)	36 M.ZUCCARELLO(21)	38 R.HARTMAN(14)	2, 14, 19, 29, 71, 81	20, 33, 36, 38, 46, 97									
3 3 13:23 EV MIN 97 K.KAPRIZOV(26)	38 R.HARTMAN(15)		7, 19, 23, 29, 71, 81	20, 33, 36, 38, 46, 97									
4 3 15:44 PP VGK 19 R.SMITH(10)	71 W.KARLSSON(23)	23 A.MARTINEZ(22)	7, 19, 23, 29, 71, 89	17, 24, 25, 33, 38									
5 OT 1:53 EV VGK 7 A.PIETRANGELO(5)	89 A.TUCH(13)	81 J.MARCHESSAULT(25)	7, 29, 81, 89	25, 33, 49, 90									

### **VEGAS GOLDEN KNIGHTS**

### MINNESOTA WILD

### **PENALTY SUMMARY**

#	Per	Time	Player	PIM	Penalty	#	Per	Time	Player	PIN	/ Penalty
1	1	6:23	2 Z.WHITECLOUD	2	Interference	1	1	1:44	21 C.SOUCY	2	Hi-sticking
2	1	9:44	14 N.HAGUE	2	Boarding	2	1	9:44	17 M.FOLIGNO	2	Roughing
3	1	9:44	2 Z.WHITECLOUD	2	Roughing	3	1	9:44	97 K.KAPRIZOV	2	Roughing
4	1	9:44	2 Z.WHITECLOUD	2	Roughing	4	1	16:55	17 M.FOLIGNO	5	Fighting (maj)
5	1	16:55	14 N.HAGUE	5	Fighting (maj)	5	1	19:23	38 R.HARTMAN	2	Roughing
6	1	17:27	TEAM	2	Bench	6	2	14:35	17 M.FOLIGNO	2	Holding
7	1	19:23	3 B.MCNABB	2	Roughing	7	3	13:45	36 M.ZUCCARELLO	2	Hooking
			TOT (PN-PIM) 7	<b>7-17</b>					TOT (PN-PI	VI) 7-17	
	Power Plays (Goals-Opp./PPTime) 1-3/05:59							ower P	lays (Goals-Opp./PPTim	e) 0-3/06:	00

### **BY PERIOD**

Per	Goals	Shots	PN	PIM	Per	Goals	Shots	PN	PIM
1	0	8	7	17	1	0	10	5	13
2	1	12	0	0	2	0	8	1	2
3	1	12	0	0	3	2	9	1	2
OT	1	2	0	0	OT	0	1	0	0
TOT	3	34	7	17	TOT	2	28	7	17

### POWER PLAYS (Goals-Occurrences / Time)

5v4	5v3	4v3	5v4	5v3	4v3	
1-3/05:59			0-3/06:00			

### **EVEN STRENGTH (Goals-Occurrences / Time)**

5v5	4v4	3v3	TOT	5v5	4v4	3v3	TOT
1-7/48:01		1-1/01:53	2-8/49:54	2-7/48:01		0-1/01:53	2-8/49:54

VEGAS GOLDEN KNIGHTS		T	OI		GOALS-SHOTS AGAINST							
VEGAS GOLDEN KNIGHTS	EV	PP	SH	TOT	1	2	3	ОТ	TOT			
29 G FLEURY, MARC-ANDRE (W)	49:50	05:59	06:00	61:49	0-10	0-8	2-9	0-1	2-28			
90 G LEHNER, ROBIN												
EMPTY NET	00:04	00:00	00:00	00:04								
TEAM TOTALS	49:54	05:59	06:00	61:53	0-10	0-8	2-9	0-1	2-28			

MINNESOTA WILD		T	OI			GOALS-S	HOTS A	GAINS	Γ
WINNESO IA WILD	EV	PP	SH	TOT	1	2	3	OT	TOT
33 G TALBOT, CAM (OT)	49:54	06:00	05:59	61:53	0-8	1-12	1-12	1-2	3-34
34 G KAHKONEN, KAAPO									
TEAM TOTALS	49:54	06:00	05:59	61:53	0-8	1-12	1-12	1-2	3-34

Ī	OFFI	CIALS			3 STARS By:WILD MEDIA
	Referee #42 Corey Syvret #11 Kelly Sutherland Standby	Linesman #74 Trent Knorr #67 Travis Gawryletz Standby	1. 2. 3.	VGK MIN VGK	D 7 A.PIETRANGELO L 97 K.KAPRIZOV G 29 M.FLEURY

<sup>©</sup> Copyright 2021, National Hockey League 2021-05-05-21.56.09

## MAY 5 - EVENT SUMMARY



VISITOR HOME



3



### **Event Summary**

Wednesday, May 5, 2021 Attendance 3,000 at Xcel Energy Center Start 7:08 CDT; End 9:46 CDT Game 0835 Final



2



VEGAS GOLDEN KNIGHTS Game 52 Away Game 27

MINNESOTA WILD Game 52 Home Game 26

### SHOTS SUMMARY (Goals-Shots On Goal)

E	V		PP		SH		TO	T	E	V		PP		SH		TO	T
2-	28		1-5		0-1		3-3	4	2-2	24		0-4				2-2	:8
5v5	5v4	5v3	4v5	4v4	4v3	3v5	3v4	3v3	5v5	5v4	5v3	4v5	4v4	4v3	3v5	3v4	3v3
1-26	1-5		0-1					1-2	2-23	0-4							0-1

### FACE-OFF SUMMARY (Face-offs Won-Face-offs Total / Percentage)

EV	PP	SH	TOT	EV	PP	SH	тот
20-38/53%	2-4/50%	4-6/67%	26-48/54%	18-38/47%	2-6/33%	2-4/50%	22-48/46%

							TEAM	SUMI														
VEGAS GOLDEN KNIGHTS	G	Α	Р	+/-	PN	ΡΙΜ				OI	<b></b>	,	s	A/B	MS	нт	G۷	тк	BS	FW	FL	F%
	Ţ	-	Ĺ	-				SHF		PP	SH	EV									_	
2 DWHITECLOUD, ZACH	4	1	Н		3	6	14:04	18		00:00			1	1	_	_						
3 DMCNABB, BRAYDEN	٠.	1	H		1	2	19:48	25		00:00			1	_	2	3		1	L.			
7 D PIETRANGELO, ALEX	1	┡	1	_			25:44	29					5	2	2	1		1	4			
10 C ROY, NICOLAS	_	₩	Щ				14:32	19		00:08			1			2		1		1	4	20
14 D HAGUE, NICOLAS	_	<u> </u>	Ш		2	7	11:24	16		00:00			2					1				
18 C KREBS, PEYTON	_		Ш	_			13:57	17		01:45				1		1	1			2	0	100
19 R SMITH, REILLY	1			-2			18:38	24		02:59			2	1	1							
20 C STEPHENSON, CHANDLER	1		1 -	-			20:52	25		02:52			3			1				10	8	56
23 D MARTINEZ, ALEC			1 -				24:27	28		03:07			1	2		1	1		4			
26 C JANMARK, MATTIAS		1	1 -	+1			18:18	22		01:07			2	3	1			1				
27 D THEODORE, SHEA							23:30	27		03:02			3	6	1		1		1			
28 L CARRIER, WILLIAM							07:37	12		80:00			2			1						
55 R KOLESAR, KEEGAN							08:42	13		00:00			2			2				3	1	75
61 R STONE, MARK			-	+1			21:13	25	00:50	02:52	02:21	16:00	1		1	1	1		1			
71 C KARLSSON, WILLIAM		1	1 -	-2			18:34	24	00:46	03:07	02:47	12:40								10	8	56
81 C MARCHESSAULT, JONATHAN		1	1 -	-1			18:07	22	00:49	02:52	00:00	15:15	6	5		2	1	2		0	1	0
89 R TUCH, ALEX		1	1 -	+1			20:03	27	00:44	02:59	00:52	16:12	2	1	1	2		1	1			
29 GFLEURY, MARC-ANDRE																						
90 GLEHNER, ROBIN			П																			
TEAM PENALTY			Ħ		1	2																
TEAM TOTAL	S 3	5	8 .	-2	7	17							34	22	9	17	5	8	11	26	22	54
		-		_,						!												
MINNESOTA WILD	c		ь.	<b>-</b> /_	DNI	ым				OI			٩	Λ/R	ме	μт	GV	TK	BS	ΕW	FI	E%
MINNESOTA WILD	G	Α	P	+/-	PN	PIM	тот	SHF	AVG	PP	SH	EV	s	A/B	MS	нт	GV	ΤK	BS	FW	FL	F%
7 CSTURM, NICO	G	Α	P	+/-	PN	PIM	<b>TOT</b> 08:32	<b>SHF</b> 12	<b>AVG</b> 00:42	<b>PP</b> 00:13	02:17	06:02	s	A/B	MS	<b>HT</b>	GV	<b>TK</b>	<b>BS</b>	<b>FW</b> 0	FL 1	<b>F</b> %
7 C STURM, NICO 11 L PARISE, ZACH	G	A	P	+/-	PN	PIM			<b>AVG</b> 00:42	PP	02:17	06:02	<b>S</b>	A/B	MS		<b>GV</b>					
7 CSTURM, NICO 11 L PARISE, ZACH	G	A	P	<b>+</b> /-	PN	PIM	08:32	12	<b>AVG</b> 00:42 00:48	<b>PP</b> 00:13	02:17 00:29	06:02		A/B	MS							0
	G	A	P	<b>+</b> /-	PN	PIM	08:32 07:14	12 9	<b>AVG</b> 00:42 00:48 00:56	<b>PP</b> 00:13 00:13	02:17 00:29	06:02 06:32 09:25	1	A/B	MS					0	1	0
7 C STURM, NICO 11 L PARISE, ZACH 13 C BONINO, NICK 14 C ERIKSSON EK, JOEL	G	A	P	<b>+</b> /-	<b>PN</b> 3	<b>PIM</b> 9	08:32 07:14 14:58	12 9 16	AVG 00:42 00:48 00:56 00:49	PP 00:13 00:13 03:16	02:17 00:29 02:17 00:58	06:02 06:32 09:25 16:27	1 2	<b>A/B</b>	<b>MS</b>	2			2	7	1 8	0
7 CSTURM, NICO 11 L PARISE, ZACH 13 C BONINO, NICK 14 C ERIKSSON EK, JOEL 17 L FOLIGNO, MARCUS	G	A	P	<b>+</b> /-			08:32 07:14 14:58 19:52	12 9 16 24	00:42 00:48 00:56 00:49 00:46	PP 00:13 00:13 03:16 02:27	02:17 00:29 02:17 00:58 00:43	06:02 06:32 09:25 16:27 13:20	1 2 2			3	1	2	2	7	1 8	0
7 CSTURM, NICO 11 L PARISE, ZACH 13 C BONINO, NICK 14 C ERIKSSON EK, JOEL 17 L FOLIGNO, MARCUS 18 L GREENWAY, JORDAN	G	A		+/-			08:32 07:14 14:58 19:52 14:03	12 9 16 24 18	00:42 00:48 00:56 00:49 00:46 00:53	PP 00:13 00:13 03:16 02:27 00:00	02:17 00:29 02:17 00:58 00:43 00:25	06:02 06:32 09:25 16:27 13:20 15:36	1 2 2 1			3 1	1	2	1	7	1 8	0
7 C STURM, NICO 11 L PARISE, ZACH 13 C BONINO, NICK	G	A					08:32 07:14 14:58 19:52 14:03 16:50	12 9 16 24 18	AVG 00:42 00:48 00:56 00:49 00:46 00:53 00:57	PP 00:13 00:13 03:16 02:27 00:00 00:49	02:17 00:29 02:17 00:58 00:43 00:25 03:25	06:02 06:32 09:25 16:27 13:20 15:36 19:00	1 2 2 1	1		3 1 2	1	2	1 2	7	1 8	0
7 C STURM, NICO 11 L PARISE, ZACH 13 C BONINO, NICK 14 C ERIKSSON EK, JOEL 17 L FOLIGNO, MARCUS 18 L GREENWAY, JORDAN 20 D SUTER, RYAN 21 D SOUCY, CARSON	G	A			3	9	08:32 07:14 14:58 19:52 14:03 16:50 25:02	12 9 16 24 18 19 26	AVG 00:42 00:48 00:56 00:49 00:46 00:53 00:57 00:43	PP 00:13 00:13 03:16 02:27 00:00 00:49 02:37	02:17 00:29 02:17 00:58 00:43 00:25 03:25 00:00	06:02 06:32 09:25 16:27 13:20 15:36 19:00 12:42	1 2 2 1	1		3 1 2 1	1	2	1 2 3	7	1 8	0
7 C STURM, NICO 11 L PARISE, ZACH 13 C BONINO, NICK 14 C ERIKSSON EK, JOEL 17 L FOLIGNO, MARCUS 18 L GREENWAY, JORDAN 20 D SUTER, RYAN	G	A		+2	3	9	08:32 07:14 14:58 19:52 14:03 16:50 25:02 12:55	12 9 16 24 18 19 26	AVG 00:42 00:48 00:56 00:49 00:46 00:53 00:57 00:43 01:02	PP 00:13 00:13 03:16 02:27 00:00 00:49 02:37 00:13	02:17 00:29 02:17 00:58 00:43 00:25 03:25 00:00 01:43	06:02 06:32 09:25 16:27 13:20 15:36 19:00 12:42 17:37	1 2 2 1 1	1		3 1 2 1	2	2	1 2 3 1	7	1 8	0
7 C STURM, NICO 11 L PARISE, ZACH 13 C BONINO, NICK 14 C ERIKSSON EK, JOEL 17 L FOLIGNO, MARCUS 18 L GREENWAY, JORDAN 20 D SUTER, RYAN 21 D SOUCY, CARSON 24 D DUMBA, MATT 25 D BRODIN, JONAS	G	A		+2	3	9	08:32 07:14 14:58 19:52 14:03 16:50 25:02 12:55 21:51 20:59	12 9 16 24 18 19 26 18 21	AVG 00:42 00:48 00:56 00:49 00:46 00:53 00:57 00:43 01:02	PP 00:13 00:13 03:16 02:27 00:00 00:49 02:37 00:13 02:31 00:04	02:17 00:29 02:17 00:58 00:43 00:25 03:25 00:00 01:43 02:34	06:02 06:32 09:25 16:27 13:20 15:36 19:00 12:42 17:37 18:21	1 2 2 1 1 1 3 2	1		3 1 2 1	2	2	1 2 3 1 4	7	8 4	0
7 C STURM, NICO 11 L PARISE, ZACH 13 C BONINO, NICK 14 C ERIKSSON EK, JOEL 17 L FOLIGNO, MARCUS 18 L GREENWAY, JORDAN 20 D SUTER, RYAN 21 D SOUCY, CARSON 24 D DUMBA, MATT 25 D BRODIN, JONAS 27 C BJUGSTAD, NICK	G	A		+2	3	9	08:32 07:14 14:58 19:52 14:03 16:50 25:02 12:55 21:51 20:59 07:26	12 9 16 24 18 19 26 18 21 21	AVG 00:42 00:48 00:56 00:49 00:46 00:53 00:57 00:43 01:02 00:59 00:49	PP 00:13 00:13 03:16 02:27 00:00 00:49 02:37 00:13 02:31 00:04 00:13	02:17 00:29 02:17 00:58 00:43 00:25 03:25 00:00 01:43 02:34 00:29	06:02 06:32 09:25 16:27 13:20 15:36 19:00 12:42 17:37 18:21 06:44	1 2 2 1 1 1 3 2 3	1		3 1 2 1 1	2	2	1 2 3 1 4	7 9	1 8	0 47 69
7 C STURM, NICO 11 L PARISE, ZACH 13 C BONINO, NICK 14 C ERIKSSON EK, JOEL 15 L FOLIGNO, MARCUS 18 L GREENWAY, JORDAN 20 D SUTER, RYAN 21 D SOUCY, CARSON 24 D DUMBA, MATT 25 D BRODIN, JONAS 27 C BJUGSTAD, NICK 28 D COLE, IAN	G		-	+2	3	9	08:32 07:14 14:58 19:52 14:03 16:50 25:02 12:55 21:51 20:59 07:26 12:41	12 9 16 24 18 19 26 18 21 21 9 18	AVG 00:42 00:48 00:56 00:49 00:46 00:53 00:57 00:43 01:02 00:59 00:49	PP 00:13 00:13 03:16 02:27 00:00 00:49 02:37 00:13 02:31 00:04 00:13 00:03	02:17 00:29 02:17 00:58 00:43 00:25 03:25 00:00 01:43 02:34 00:29	06:02 06:32 09:25 16:27 13:20 15:36 19:00 12:42 17:37 18:21 06:44 11:47	1 2 2 1 1 1 1 3 2 3 1	1 1 3		3 1 2 1 1	2	2	2 1 2 3 1 4 2	0 7 9	8 4	0 477 69
7 C STURM, NICO 11 L PARISE, ZACH 13 C BONINO, NICK 14 C ERIKSSON EK, JOEL 17 L FOLIGNO, MARCUS 18 L GREENWAY, JORDAN 20 D SUTER, RYAN 21 D SOUCY, CARSON 24 D DUMBA, MATT 25 D BRODIN, JONAS 27 C BJUGSTAD, NICK 28 D COLE, IAN 36 C ZUCCARELLO, MATS	G	1		+2 -1 -2 +1	3 1	9 2	08:32 07:14 14:58 19:52 14:03 16:50 25:02 12:55 21:51 20:59 07:26 12:41 18:36	12 9 16 24 18 19 26 18 21 21 9 18 21	AVG 00:42 00:48 00:56 00:49 00:46 00:53 00:57 00:43 01:02 00:59 00:49 00:42 00:53	PP 00:13 00:13 00:13 00:04 00:49 00:13 00:04 00:13 00:03 00:03 00:40 00:13 00:03 00:40	02:17 00:29 02:17 00:58 00:43 00:25 03:25 00:00 01:43 02:34 00:29 00:51	06:02 06:32 09:25 16:27 13:20 15:36 19:00 12:42 17:37 18:21 06:44 11:47 15:56	1 2 2 1 1 1 3 2 3 1 1	1 1 3		3 1 2 1 1 1 1 1	1 1 1	2 2 1 2 2	2 1 2 3 1 4 2	0 7 9 0	1 8 4 3	0 477 69
7 C STURM, NICO 11 L PARISE, ZACH 13 C BONINO, NICK 14 C ERIKSSON EK, JOEL 17 L FOLIGNO, MARCUS 18 L GREENWAY, JORDAN 20 D SUTER, RYAN 21 D SOUCY, CARSON 24 D DUMBA, MATT 25 D BRODIN, JONAS 27 C BJUGSTAD, NICK 28 D COLE, IAN 36 C ZUCCARELLO, MATS 38 R HARTMAN, RYAN	G		11-2-	+2 -1 -2 +1	3	9	08:32 07:14 14:58 19:52 14:03 16:50 25:02 12:55 21:51 20:59 07:26 12:41 18:36 17:58	12 9 16 24 18 19 26 18 21 21 21 9 18 21 20	AVG 00:42 00:48 00:56 00:49 00:46 00:53 00:57 00:43 01:02 00:59 00:49 00:42 00:53 00:53	PP 00:13 00:13 00:13 00:04 00:49 00:13 00:04 00:13 00:03 00:04 00:13 00:03 00:40 00:227	02:17 00:29 02:17 00:58 00:43 00:25 03:25 00:00 01:43 02:34 00:29 00:51 00:00 02:15	06:02 06:32 09:25 16:27 13:20 15:36 19:00 12:42 17:37 18:21 06:44 11:47 15:56 13:16	1 2 2 1 1 1 1 3 2 3 1	1 1 3	1	3 1 2 1 1 1 1 3	2	2 2 1 2 1	2 1 2 3 1 4 2 1	0 7 9	8 4	0 477 69
7 C STURM, NICO 11 L PARISE, ZACH 13 C BONINO, NICK 14 C ERIKSSON EK, JOEL 17 L FOLIGNO, MARCUS 18 L GREENWAY, JORDAN 20 D SUTER, RYAN 21 D SOUCY, CARSON 24 D DUMBA, MATT 25 D BRODIN, JONAS 27 C BJUGSTAD, NICK 28 D COLE, IAN 36 C ZUCCARELLO, MATS 38 R HARTMAN, RYAN 46 D SPURGEON, JARED	G	1	1 - 2 -	+2 -1 -2 +1 +1 +2	3 1	9 2	08:32 07:14 14:58 19:52 14:03 16:50 25:02 12:55 21:51 20:59 07:26 12:41 18:36 17:58 25:16	12 9 16 24 18 19 26 18 21 21 9 18 21 20 26	AVG 00:42 00:48 00:56 00:49 00:63 00:57 00:43 01:02 00:59 00:49 00:43 01:02 00:59 00:45 00:53 00:53	PP 00:13 00:13 00:13 00:16 02:27 00:00 00:49 02:37 00:13 02:31 00:04 00:13 00:03 00:40 00:227 03:16	02:17 00:29 02:17 00:58 00:43 00:25 03:25 00:00 01:43 00:29 00:51 00:00 02:15 03:25	06:02 06:32 09:25 16:27 13:20 15:36 19:00 12:42 17:37 18:21 06:44 11:47 15:56 13:16	1 2 2 1 1 1 1 3 2 3 1 1 1	1 3 1 1 1 1 1	1	3 1 2 1 1 1 1 1	1 1 1 2	2 2 1 2 1 2	2 1 2 3 1 4 2	0 7 9 0 1 5	3 1 8	0 47 69 0 0 50 38
7 C STURM, NICO 11 L PARISE, ZACH 13 C BONINO, NICK 14 C ERIKSSON EK, JOEL 17 L FOLIGNO, MARCUS 18 L GREENWAY, JORDAN 20 D SUTER, RYAN 21 D SOUCY, CARSON 24 D DUMBA, MATT 25 D BRODIN, JONAS 27 C BJUGSTAD, NICK 28 D COLE, IAN 36 C ZUCCARELLO, MATS 38 R HARTMAN, RYAN 46 D SPURGEON, JARED 49 C RASK, VICTOR	G	1	1 - 2 -	+2 -1 -2 +1 +1 +2 -1	3 1	9 2	08:32 07:14 14:58 19:52 14:03 16:50 25:02 12:55 20:59 07:26 12:41 18:36 17:58 25:16	12 9 16 24 18 19 26 18 21 21 9 18 21 20 26	AVG 00:42 00:48 00:56 00:49 00:63 00:57 00:43 01:02 00:59 00:49 00:42 00:53 00:53 00:53 00:53	PP 00:13 00:13 00:13 00:16 02:27 00:00 00:49 02:37 00:03 00:00 00:	02:17 00:29 02:17 00:58 00:43 00:25 00:00 01:43 00:29 00:91 00:91 00:91 00:00 02:15 00:00	06:02 06:32 09:25 16:27 13:20 15:36 19:00 12:42 17:37 18:21 06:44 11:47 15:56 13:16 18:35	1 2 2 1 1 1 3 2 3 1 1 1	1 1 1 1 1 1 1	1	3 1 2 1 1 1 1 3	1 1 1 2 1 1	2 2 1 2 1	1 2 3 1 4 2 1 1 1	0 7 9 0	1 8 4 3	0 477 69
7 C STURM, NICO 11 L PARISE, ZACH 13 C BONINO, NICK 14 C ERIKSSON EK, JOEL 17 L FOLIGNO, MARCUS 18 L GREENWAY, JORDAN 20 D SUTER, RYAN 21 D SOUCY, CARSON 24 D DUMBA, MATT 25 D BRODIN, JONAS 27 C BJJGSTAD, NICK 28 D COLE, IAN 36 C ZUCCARELLO, MATS 38 R HARTMAN, RYAN 46 D SPURGEON, JARED 49 C RASK, VICTOR 20 L JOHANSSON, MARCUS		1 2	1 + 2 +	+2 -1 -2 +1 +1 +2 -1	3 1 1 1 1 1	9 2 2 2 2	08:32 07:14 14:58 19:52 14:03 16:50 25:02 12:55 20:59 07:26 12:41 18:36 17:58 25:16 17:47	12 9 16 24 18 19 26 18 21 21 9 18 21 20 26 17 16	AVG 00:42 00:48 00:56 00:49 00:60 00:53 00:57 00:43 01:02 00:59 00:49 00:42 00:53 00:53 00:53 00:53 00:53	PP 00:13 00:13 00:13 00:16 02:27 00:00 00:49 02:31 00:04 00:13 00:03 02:40 00:13 00:03 02:40 00:15 00:20 03:16	02:17 00:29 02:17 00:58 00:43 00:25 00:00 01:43 00:29 00:51 00:00 02:15 00:00 02:05	06:02 06:32 09:25 16:27 13:20 15:36 19:00 12:42 17:37 18:21 06:44 11:47 15:56 13:16 18:35 14:27	1 2 2 1 1 1 3 2 3 1 1 1 1	1 3 1 1 1 1 1	1 2 3	3 1 2 1 1 1 3 3	1 1 1 2 2 1 1 1	2 1 2 1 2 1	2 1 2 3 1 4 2 1	0 7 9 0 1 5	3 1 8	0 47 69 0 0 50 38
7 C STURM, NICO 11 L PARISE, ZACH 13 C BONINO, NICK 14 C ERIKSSON EK, JOEL 17 L FOLIGNO, MARCUS 18 L GREENWAY, JORDAN 20 D SUTER, RYAN 21 D SOUCY, CARSON 24 D DUMBA, MATT 25 D BRODIN, JONAS 27 C BJUGSTAD, NICK 28 D COLE, IAN 36 C ZUCCARELLO, MATS 38 R HARTMAN, RYAN 46 D SPURGEON, JARED 49 C RASK, VICTOR 39 O L JOHANSSON, MARCUS 37 L KAPRIZOV, KIRILL	2	1 2	1 + 2 +	+2 -1 -2 +1 +1 +2 -1	3 1	9 2	08:32 07:14 14:58 19:52 14:03 16:50 25:02 12:55 20:59 07:26 12:41 18:36 17:58 25:16	12 9 16 24 18 19 26 18 21 21 9 18 21 20 26	AVG 00:42 00:48 00:56 00:49 00:60 00:53 00:57 00:43 01:02 00:59 00:49 00:42 00:53 00:53 00:53 00:53 00:53	PP 00:13 00:13 00:13 00:16 02:27 00:00 00:49 02:37 00:03 00:00 00:	02:17 00:29 02:17 00:58 00:43 00:25 00:00 01:43 00:29 00:51 00:00 02:15 00:00 02:05	06:02 06:32 09:25 16:27 13:20 15:36 19:00 12:42 17:37 18:21 06:44 11:47 15:56 13:16 18:35 14:27	1 2 2 1 1 1 3 2 3 1 1 1	1 1 1 1 1 1 1	1	3 1 2 1 1 1 1 3	1 1 1 2 1 1	2 2 1 2 1 2	1 2 3 1 4 2 1 1 1	0 7 9 0 1 5	3 1 8	0 47 69 0 0 50 38
7 C STURM, NICO 11 L PARISE, ZACH 13 C BONINO, NICK 14 C ERIKSSON EK, JOEL 17 L FOLIGNO, MARCUS 18 L GREENWAY, JORDAN 20 D SUTER, RYAN 21 D SOUCY, CARSON 24 D DUMBA, MATT 25 D BRODIN, JONAS 27 C BJUGSTAD, NICK 28 D COLE, IAN 36 C ZUCCARELLO, MATS 38 R HARTMAN, RYAN 46 D SPURGEON, JARED 49 C RASK, VICTOR 99 L JOHANSSON, MARCUS 97 L KAPRIZOV, KIRILL 33 G TALBOT, CAM		1 2	1 + 2 +	+2 -1 -2 +1 +1 +2 -1	3 1 1 1 1 1	9 2 2 2 2	08:32 07:14 14:58 19:52 14:03 16:50 25:02 12:55 20:59 07:26 12:41 18:36 17:58 25:16 17:47	12 9 16 24 18 19 26 18 21 21 9 18 21 20 26 17 16	AVG 00:42 00:48 00:56 00:49 00:60 00:53 00:57 00:43 01:02 00:59 00:49 00:42 00:53 00:53 00:53 00:53 00:53	PP 00:13 00:13 00:13 00:16 02:27 00:00 00:49 02:31 00:04 00:13 00:03 02:40 00:13 00:03 02:40 00:15 00:20 03:16	02:17 00:29 02:17 00:58 00:43 00:25 00:00 01:43 00:29 00:51 00:00 02:15 00:00 02:05	06:02 06:32 09:25 16:27 13:20 15:36 19:00 12:42 17:37 18:21 06:44 11:47 15:56 13:16 18:35 14:27	1 2 2 1 1 1 3 2 3 1 1 1 1	1 1 1 1 1 1 1	1 2 3	3 1 2 1 1 1 3 3	1 1 1 2 2 1 1 1	2 1 2 1 2 1	1 2 3 1 4 2 1 1 1	0 7 9 0 1 5	3 1 8	0 47 69 0 0 50 38
7 C STURM, NICO 11 L PARISE, ZACH 13 C BONINO, NICK 14 C ERIKSSON EK, JOEL 17 L FOLIGNO, MARCUS 18 L GREENWAY, JORDAN 20 D SUTER, RYAN 21 D SOUCY, CARSON 24 D DUMBA, MATT 25 D BRODIN, JONAS 27 C BJUGSTAD, NICK 28 D COLE, IAN 36 C ZUCCARELLO, MATS 38 R HARTMAN, RYAN 46 D SPURGEON, JARED 49 C RASK, VICTOR 90 L JOHANSSON, MARCUS 97 L KAPRIZOV, KIRILL	2	1 2	1 + 2 +	+2 -1 -2 +1 +1 +2 -1 -1 +1	1 1 1	9 2 2 2 2	08:32 07:14 14:58 19:52 14:03 16:50 25:02 12:55 20:59 07:26 12:41 18:36 17:58 25:16 17:47	12 9 16 24 18 19 26 18 21 21 9 18 21 20 26 17 16	AVG 00:42 00:48 00:56 00:49 00:60 00:53 00:57 00:43 01:02 00:59 00:49 00:42 00:53 00:53 00:53 00:53 00:53	PP 00:13 00:13 00:13 00:16 02:27 00:00 00:49 02:31 00:04 00:13 00:03 02:40 00:13 00:03 02:40 00:15 00:20 03:16	02:17 00:29 02:17 00:58 00:43 00:25 00:00 01:43 00:29 00:51 00:00 02:15 00:00 02:05	06:02 06:32 09:25 16:27 13:20 15:36 19:00 12:42 17:37 18:21 06:44 11:47 15:56 13:16 18:35 14:27	1 2 2 1 1 1 1 3 2 3 1 1 1 1 1 4 4	1 1 1 1 1 1 1	2 3 2	3 1 2 1 1 1 1 3 3	1 1 1 2 2 1 1 1 1	2 1 2 1 2 1 2	1 2 3 1 4 2 1 1 1	0 7 9 0 1 5	3 1 8	0 47 69 0 500 388 0

G=Goals A=Assists P=Points +/-=Plus/Minus PN=Number of Penalties PIM=Penalty Minutes TOI=Time On Ice SHF=# of Shifts AVG=Average Time/Shift S=Shots on Goal A/B=Attempts Blocked MS=Missed Shots HT=Hits Given GV=Giveaways TK=Takeaways BS=Blocked Shots FW=Faceoffs Won FL=Faceoffs Lost F%=Faceoff Win Percentage PP=Power Play SH=Short Handed EV=Even Strength OT=Overtime TOT=Total







**VEGAS GOLDEN KNIGHTS** 

212 61/16



### **COACHING STAFF**



## PETE DeBOER Head Coach

**Pete DeBoer** was named the second head coach of the Vegas Golden Knights on January 15, 2020 and led the Golden Knights to a Pacific Division championship once the season ended on March 12 due to COVID-19. In 78 regular-season games as the bench boss for the Golden Knights, he has compiled a 55-19-4 record. During his first postseason run with Vegas, DeBoer helped lead the team to a Western Conference Final appearance, where the team faced the Dallas Stars.

During his first season with the Golden Knights, DeBoer led the team to a 4-2 victory at the Ottawa Senators in his first game behind the Vegas bench on January 16. He helped lead the team to a 15-5-2 record and 32 points, which ranked tied for fourth in the NHL after joining the team.

During the 2020-21 shortened season, DeBoer led the team to a 40-14-2 record and a XXXXX place finish in the NHL. Vegas was the only team in the league to collect 40 wins in the shortened season and finished with the highest points percentage (.732). In addition to leading the league in

those categories, under DeBoer, the Golden Knights also led the league in goal differential (+67) penalty kill percentage (86.8), goals-against per game (2.18), blocked shots per game (14.89) and ranked third in goals for per game (3.39).

DeBoer owns a career NHL coaching record of 470-348-115 as well as 58 playoff victories following stints with Vegas, San Jose, New Jersey and Florida. He was named the eighth coach in San Jose Sharks franchise history on May 28, 2015. With San Jose, DeBoer guided the Sharks to a 198-129-34 record over five seasons, including a trip to the first Stanley Cup appearance in team history in 2016.

Prior to joining San Jose, DeBoer coached the New Jersey Devils for three and a half seasons, posting a 114-93-41 record and leading the Devils to the 2012 Stanley Cup Final. DeBoer finished his coaching tenure with the Devils as the second-winningest coach in New Jersey franchise history behind Jacques Lemaire (276).

DeBoer spent three seasons prior to his stint with the Devils as head coach of the Florida Panthers, compiling a 103-107-36 mark behind the Panthers' bench.


Before coaching in the NHL, DeBoer was one of the most distinguished coaches in the Ontario Hockey League's history. He spent 13 seasons coaching with Detroit, Plymouth and Kitchener in the OHL, including winning a Memorial Cup Championship in 2003 and the OHL Championship in 2003 and 2008 with Kitchener.

A two-time winner of the OHL Coach of the Year Award in 1999 and 2000 with Plymouth, he was also named the Canadian Hockey League's Coach of the Year in 2000. During his time in the OHL, he led his team to the league's best overall record four times (1998-99, 1999-2000, 2002-03, 2007- 08) and is one of only eight coaches in OHL history to reach the 500+ win mark. He ranks eighth on the OHL all-time coaches win list (539) and 12th in games coached (878).

Internationally, DeBoer has frequently been selected to represent his native Canada, including serving as an assistant coach for the Canadian World Championship squad in 2015 (gold medal), 2014 and 2010. Additionally, he was a member of the coaching staff for Canada's World Junior Championship team in 2005 (gold medal) and 1998. He also served on the Team Canada coaching staff for the 2007 Canada-Russia Super Series.

A center in his playing career, DeBoer was selected by the Toronto Maple Leafs in the 12th round (237th overall) of the 1988 NHL Entry Draft and played professionally for two seasons with the International Hockey League's Milwaukee Admirals.

Born June 13, 1968 in Dunnville, Ontario, he holds a law degree from the University of Windsor and University of Detroit. He and his wife, Susan, have one daughter, Abigail, and two sons, Jack and Matthew.



					KEG	ULAK	SEP	120N			PI	LATU	-1-2	
a Solution	Season	Team	League	G	W	L	Т	OTL	PTS	PCT	G	W	L	PCT
loczon (	1995-96	Detroit	OHL	66	40	22	4	0	-	.636	17	9	8	.529
	1996-97	Detroit	OHL	66	26	34	6	0		.439	5	1	4	.200
	1997-98	Plymouth	OHL	66	37	19	7	3	4	.636	15	8	7	.533
	1998-99	Plymouth	OHL	68	51	11	4	2	-\	.794	11	7	4	.636
	1999-00	Plymouth	OHL	68	45	18	4	1	-\	.699	23	15	8	.652
CAN	2000-01	Plymouth	OHL	68	43	15	5	5	- \	.706	19	14	5	.737
UNI	2001-02	Kitchener	OHL	68	35	22	10	1	-	.596	4	0	4	.000
	2002-03	Kitchener	OHL	68	46	14	5	3	-	.735	21	16	5	.762
N	2003-04	Kitchener	OHL	68	34	26	6	2	-	.559	5	1	4	.200
	2004-05	Kitchener	OHL	68	35	20	9	4	-	.610	15	9	6	.600
	2005-06	Kitchener	OHL	68	47	19	0	2	- //	.706	5	1	4	.200
	2006-07	Kitchener	OHL	68	47	17	0	4	- //	.721	9	5	4	.556
-	2007-08	Kitchener	OHL	68	53	11	0	4	-// 1	.809	20	16	4	.800
20	2008-09	Florida	NHL	82	41	30	-	11	93	.567	-	-	-	-
20	2009-10	Florida	NHL	82	32	37	-	13	77	.470	-	-	- \	-
	2010-11	Florida	NHL	82	30	40	-	12	72	.439	-	-	-	-
	2011-12	New Jersey	NHL	82	48	28	J- V	6	102	.622	24	14	10	.583
3	2012-13	New Jersey	NHL	48	19	19	1-4	10	48	.500	-	-	-	130
1	2013-14	New Jersey	NHL	82	35	29	1-	18	88	.537	- 1	-	-	-
6	2014-15	New Jersey	NHL	36	12	17	-//	7	31	.431	-1	- /	-	-
	2015-16	San Jose	NHL	82	46	30	-	6	98	.598	24	14	10	.583
A	2016-17	San Jose	NHL	82	46	29	-	7	99	.604	6	2	4	.333
XX	2017-18	San Jose	NHL	82	45	27	-	10	100	.610	10	6	4	.600
	2018-19	San Jose	NHL	82	46	27	-	9	101	.616	20	10	10	.500
X	2019-20	San Jose	NHL	33	15	16	-	2	32	.485	-1	-	1	-
1X	2019-20	Vegas	NHL	22	15	5	-	2	32	.727	20	12	8	.600
X	2020-21	Vegas	NHL	56	40	14	-	2	82	.732	0	0	0	0
1	NHL TOTA	ALS		933	470	348	-	115	1,055	.565	104	58	46	.558



### **COACHING STAFF**



### STEVE SPOTT

### **Assistant Coach**

**Steve Spott** joined the Golden Knights on January 28, 2020 after most recently serving under Peter DeBoer with the San Jose Sharks organization from 2015-19. In that time, Spott helped guide the Sharks to a record of 198-129-34 and an appearance in the 2016 Stanley Cup Final.

Prior to working with the Sharks, Spott spent the 2014-15 season as an assistant coach of the Toronto Maple Leafs. As a native of Toronto, he spent the previous two seasons with the Maple Leafs' American Hockey League (AHL) team, the Toronto Marlies. As head coach of the Marlies during the 2013-14 season, Spott led the team to a record of 45-25-2-4 and a Northern Division title.

Before his time in Toronto, Spott coached in the Ontario Hockey League (OHL) with both the Kitchener Rangers and the Plymouth Whalers. He spent four total seasons under DeBoer with the Whalers before they joined Kitchener in 2001. Spott spent his first seven seasons in Kitchener as an assistant under DeBoer.

Following DeBoer's departure to the NHL in 2008, Spott was hired as both Kitchener's head coach and general manager. In five seasons as head coach, Spott helped the Rangers to a record of 187-121-32, including two appearances in the Western Conference Final.

Internationally, Spott helped Team Canada win the gold medal as an assistant coach at the under-18 Ivan Hlinka Memorial tournament in the summer of 2008. He also won a silver medal as an assistant with Team Canada at the World Junior Hockey Championships in 2010. In 2011, he led Canada to a gold medal as head coach of the under-18 team at the Ivan Hlinka Memorial Tournament in the Czech Republic. Spott was also head coach of Team Canada during the 2013 World Junior Hockey Championships in Russia.

Spott played hockey at Colgate University in New York from 1986-90. During his time at Colgate, he recorded 75 goals and 73 assists, for 148 points total.

He and his wife, Lisa, have two children; Tyler and Emma.



## RYAN McGILL Assistant Coach

**Ryan McGill** is in his fourth season with the Golden Knights and joined the team after most recently serving as the head coach of the Ontario Hockey League's Owen Sound Attack. He led the Attack to an overall record of 49-15-4 for a franchise-best 102 points during the 2016-17 season, which was good for the second-most points in the league. Over his two years with the club, McGill compiled a record of 81-42-10-5 and helped guide the team to its first conference final berth since the Attack won the J. Ross Robertson Cup in 2010-11 and was named both the OHL and Canadian Hockey League's Coach of the Year in 2016-17.

Prior to coaching the Attack, McGill spent time as the head coach of the Western Hockey League's Kootenay Ice. It was his second stint with the Ice, as he was team's head coach from 1998-2002 and Ied them to a Memorial Cup title in 2002. In 2009, McGill was named an assistant coach for the Calgary Flames after four years as the head coach of the Flames' American Hockey League primary affiliate team in Quad City and Omaha. He was also the head coach of the AHL's Hartford Wolf Pack from 2003-05.

The Sherwood Park, Alberta native played in 151 NHL games between 1991-95 before his career was cut short by injury. McGill scored four goals and recorded 15 assists for 19 points and 391 penalty minutes in those 151 games. He suited up for the Chicago Blackhawks (1991-92), Philadelphia Flyers (1992-95) and the Edmonton Oilers (1994-95).

He was selected by Chicago in the second round (29th overall) of the 1987 NHL Draft. McGill made his NHL debut for the Blackhawks during the 1991-92 season.

### **COACHING STAFF**





### RYAN CRAIG Assistant Coach

Ryan Craig is in his fourth year as an assistant coach for the Vegas Golden Knights. The Abbotsford, BC native joined the Golden Knights after most recently playing for the Cleveland Monsters of the American Hockey League, an affiliate of the NHL's Columbus Blue Jackets. In the 2016-17 season Craig served as captain of the team and skated in 71 games, combining goals (11) and assists (11) for a total of 22 points. He also had a total of 25 penalty minutes this during the 2016-17 season. In the 2015-16 season Craig played for the Lake Erie Monsters, where he skated in 60 games, registering 20 points with 9 goals and 11 assists and totaling 38 penalty minutes. In addition, in the 2015-16 season the Monsters were the AHL Calder Cup champions.

Craig spent a total of 11 seasons in the AHL and was the captain of his team for nine of those years. He skated in 711 AHL games and tallied a total of 360 points on 172 goals and 188 assists and recorded 554 penalty minutes. From 2010-2012 Craig captained the AHL's Wilkes-Barre/Scranton Penguins until signing a one-year AHL contract with the Springfield Falcons, where he was also named captain in his first season with the club.

The British Columbia native also spent time playing with various teams in the NHL. Craig was selected by the Tampa Bay Lightning in the 8th round (255th overall) in the 2002 NHL Entry Draft. Craig debuted in his first NHL game with Tampa Bay in the 2005-06 season. Craig played with Tampa Bay four more seasons, from 2006-2010, before signing with the Pittsburgh Penguins for the 2010-2011 season. In 2013-14 Craig signed with Columbus where he played in 2 regular season games. Over Craig's entire NHL, career he registered 63 total points, combining 32 goals with 31 assists as well as 148 penalty minutes in 198 games.

Craig has earned several awards throughout his years in professional hockey including: the CHL and WHL Humanitarian of the Year in 2002-03, the ECHL Player of the Week in 2003-04 and AHL Calder Cup champion in 2015-16.

He and his wife, Jaydee, have a son, Carson, and two daughters, Kylie and Camryn.



# MIKE ROSATI Goaltending Coach

**Mike Rosati** is in his fourth season with the Vegas Golden Knights, and is in his second season serving as the Goaltending Coach for the team. He previously served as the Goaltending Development Coach/scout for the Golden Knights. Rosati joins the team after serving as the goaltending coach of the Barrie Colts in the Ontario Hockey League (OHL).

He was drafted by the New York Rangers in the 1988 NHL Entry Draft, won two Italian Hockey Championships with Bolzano HC, won three Deutsche Eishockey League (DEL) championships with the Mannheim Eagles and played on the Italian national team during the 1994 and 1998 Winter Olympics.

Rosati was the number-one goalie for most of Italy's greatest decade on the ice. He made his debut at the 1994 Olympics in Lillehammer and a few months later at the World Championship in Italy. In eight World Championships during this time, Rosati played in 32 of the team's 50 games and claimed 12 of the team's 16 victories during these years. He had two shutouts and posted a respectable 3.42 goals-against average playing every night against the best of the best. Rosati was named to the All-Time Italy Team in 2020 by the International Ice Hockey Federation.

He appeared in one NHL game and recorded 12 saves in a perfect outing for the Washington Capitals in 1998.



## DAVE ROGOWSKI Video Coach

**Dave Rogowski** is in his first season as the video coach for the Vegas Golden Knights. He most recently served as the statistical analyst for the Chicago Wolves, who were at the time the American Hockey League affiliate for the Golden Knights. He managed all of the team's video needs and was part of the staff that helped lead the Wolves to a Calder Cup appearance and a Western Conference championship during the 2019 postseason.

Prior to his time in Chicago, Rogowski served as the Director of Hockey Operations for the United States Hockey League's Chicago Steel during the 2017-18 season. He managed all video needs for the team as well as coordinating all team travel logistics, player appearances and organized the hockey operation's budget and expenses.

From 2014-17, he served as a volunteer student assistant at the University of Denver and was part of the staff that captured the 2017 National Championship.








VEGAS GOLDEN KNIGHTS
2021 GOLDEN KNIGHTS



# **2020-21 VGK HEAD SHOTS**












Brayden McNabb 3




Alex Pietrangelo 5




















Mattias Janmark 26






Dylan Coghlan **52** 



Keegan Kolesar 55



Max Pacioretty 67



William

Karlsson


71



Ryan Reaves **75** 




Jonathan Marchessault 81



Alex Tuch 89



Robin Lehner 90



Tomas Nosek 92



### **CAREER NOTES**

- Made Golden Knights debut at Anaheim (Feb. 23, 2020) and scored first goal of the season, becoming the ninth player in franchise history to score a goal in Vegas debut
- Has appeared in 33 games in the NHL and has recorded three points (2 G, 1 A)
- Made NHL debut with Carolina Hurricanes against the New York Islanders on October 10, 2014
- Finished with 35 points (19 G, 16 A) to go with 32 penalty minutes in 70 games with the Charlotte Checkers during the 2018-19 regular season
- Won 2019 Calder Cup with the Checkers after posting 10 points (5 G, 5 A) in 11 playoff games during the 2019 Calder Cup Playoffs
- Spent parts of five seasons playing with Checkers, served as team's captain in 2016-17, 2017-18 and 2018-19

### 2020-21 HIGHLIGHTS

- Last five games: (0 G, 0 A, 0 PTS, 2 PIM)
- Named Captain of the Henderson Silver Knights
- Had eight points (3 G, 5 A) in nine games with the Henderson Silver Knights
- Competed in four games with the Vegas Golden Knights and registered five shots on goal

### CAREER POSTSEASON

- Appeared in a career high eight playoff games in the 2018-19 season
- Recorded 31 hits in 10 playoff games
- Scored first playoff career goal August 15, 2020 against the Chicago Blackhawks

### **TRANSACTIONS**

- Signed by the Vegas Golden Knights as a free agent on July 1, 2019
- Signed an entry-level contract with the Carolina Hurricanes on May 26, 2014

### **BORN**

May 29, 1992 in Bloomfield Hills, Michigan





### Forward | 6-2 | 212 lbs. | Shoots: Left Birthplace: LaSalle, Quebec

### **CAREER NOTES**

- Made NHL debut for Buffalo on November 5, 2016 vs Ottawa Senators
- Scored first career goal vs Pittsburgh Penguins (Nov. 19, 2016)
- Has appeared in 214 games for the Golden Knights while recording 46 points (22G, 24A) to go with 103 PIM
- Through five NHL seasons, has recorded 846 hits, averaging 3.3 hits per game

### 2020-21 HIGHLIGHTS

- Last five games: (1 G, 2 A, 3 PTS, 2 PIM)
- Recorded a season-high nine hits (May 10 vs COL)
- Ranks 30th in the league with 131 hits this season
- Played in 200th career game on March 3

### **CAREER POSTSEASON**

- Scored first playoff career goal August 3, 2020 against the Dallas Stars
- Has scored three points (2 G, 1A) in the Stanley Cup Playoffs
- Recorded highs in games played (19) and hits (87) during the 2020 Stanley Cup Playoffs
- Recorded 56 hits during first playoff appearance in 2018

### **TRANSACTIONS**

- -Signed a four-year contract extension with Vegas on February 27, 2020
- -Selected by the Vegas Golden Knights in the 2017 NHL Expansion Draft
- -Acquired by Buffalo from St. Louis with a first-round pick in the 2015 NHL Draft and a third-round pick in the 2016 NHL Draft in exchange for Ryan Miller and Steve Ott, February 28, 2014.
- -Selected by St. Louis in the second round (57th overall) of the 2013 NHL Draft

### **BORN**

December 20, 1994 in LaSalle, Quebec.





### Defenseman | 6-2 | 206 lbs. | Shoots: Right Birthplace: Nanaimo, British Columbia

### **CAREER NOTES**

- Made NHL debut Feb. 5, 2021 against the Los Angeles Kings
- Became the third defenseman in NHL history to score his first three career goals in the same game

### **2020-21 HIGHLIGHTS**

- Last five games: (0 G, 1 A, 1 PTS, 2 PIM)
- In the same game Coghlan notched his first three career goals
- Has registered 31 shots on goal in 29 games

### **CAREER POSTSEASON**

- -Has never appeared in an NHL Playoff game
- -Appeared in seven games during the 2019 Calder Cup playoffs for the AHL's Chicago Wolves recording two points (0 G, 2 A)

### **TRANSACTIONS**

-Signed by the Vegas Golden Knights on September 20, 2017 to a three-year, entry-level contract

### **BORN**

February 19, 1999 in Nanaimo, British Columbia





### **MARC-ANDRE FLEURY**

**NHL PLAYOFF SINGLE-GAME HIGHS** 

NHL SINGLE GAME HIGHS

**NHL SINGLE-SEASON HIGHS** 

SHOTS AGAINST......58 (JUNE 2, 2008)

SAVES......55 (JUNE 2, 2008)

SHOTS AGAINST.......51 (JAN. 28, 2006 AT NYR) SAVES.......47 (OCT. 11, 2008 VS. NJD)

GAMES......67 (3X, 2006-07, 2009-10, 2011-12)

WINS...... 42 (2011-12)

SAVES.......1,770 (2006-07)

GAA......1.98 (2020-21)

SHUTOUTS ......10 (2014-15)



### Goaltender | 6-2 | 180 lbs. | Catches: Left Birthplace: Sorel, Quebec

#### CAREER

- Sits alone in third place on the NHL all-time wins list among goaltenders with 492 in 883 games
- Ranks third in most career shootout all-time wins with 58
- Won three Stanley Cups with the Pittsburgh Penguins (2009, 2016, 2017)
- Won a Gold Medal with Team Canada at the 2010 Winter Olympics in Vancouver
- Has appeared in 192 games with the Golden Knights and owns a record of 117-60-14 to go with a 2.41 GAA and a .917 save percentage
- Has made 14 consecutive postseason appearances and is tied with Tony Esposito for the longest consecutive run by a goaltender making a playoff appearance and also holds the longest active streak amongst any player in the four major leagues (MLB/NBA/NFL/NHL)
- Collected 400th career victory with a 3-2 win at Philadelphia on March 12, 2018
- Holds 15 career postseason shutouts, tied for fourth on the NHL's all-time playoff list
- Has 81 career playoff victories, which ranks seventh on the NHL all-time list
- Leads active goaltenders in postseason with 146 games played, 81 wins and 15 shutouts
- Recorded first career shutout in a 1-0 victory against Chicago on Oct. 30, 2003
- Recorded first career victory, 4-3, on October 18, 2003 vs Detroit
- Made NHL Debut on October 10, 2003 vs Los Angeles

### 2020-21 SEASON HIGHLIGHTS

- Last five games: (5-0, 7 GAA, 119 saves, .946 save percentage)
- Jumped to third in all-time wins list with 492
- Won the William M. Jennings Trophy for the first time in his career along with Robin Lehner as the goaltenders on the club allowing the fewest goals in the NHL during the regular season
- Finished third in the NHL in Goals-Against-Average (1.98)
- Finished third in the NHL in Save Percentage (.928)
- Passed 50,000 career minute milestone (March 12 vs. STL), becoming 12th goaltender in NHL history to pass 50k minutes
- Won 100th game as a Golden Knight after defeating Anaheim (3-2 OT, Feb. 27) becoming the second quickest goaltender to reach 100 wins with a team in 168 games, behind Boston's Tiny Thompson who did it in 158
- Named the NHL's "Second Star" of the week (ending in Feb. 14) after stopping 100 of 106 shots faced, compiling a 3-1-0 record, 1.51 GAA. .943 save % & one shutout
- Named the NHL's "Third Star" of the week (ending in May 9) after stopping 46 of 49 shots faced, compiling a 2-0-0 record, 1.48 GAA & .939 save %
- Earned sixth shutout of the season vs. San Jose (May 12)
- Closed the regular season winning nine-straight games (April 11 May 12)

### **CAREER POSTSEASON**

- -Won the Stanley Cup three times (2009, 2016, 2017)
- -Leads all active goaltenders in postseason with 143 games played, 79 wins and 15 shutouts
- -Has 81 career playoff victories, which ranks seventh on the NHL all-time list
- -Holds 15 career postseason shutouts, tied for fourth in the NHL's all-time playoff list

### **TRANSACTIONS**

- -Signed a three-year contract extension with the Golden Knights on July 13, 2018 through the 2021-22 season
- -Selected by the Vegas Golden Knights in the 2017 Expansion Draft
- -Selected by the Pittsburgh Penguins in the first round (first overall) of the 2003 NHL Entry Draft.

#### **BORN**

-November 28, 1984 in Sorel, Quebec.

62





### **Defenseman | 6-6 | 230 lbs. | Shoots: Left Birthplace: Kitchener, Ontario**

### **CAREER**

- Made NHL debut with the Golden Knights on October 4, 2019 at San Jose Sharks
- Scored first career NHL goal on January 21, 2020 against the Boston Bruins
- Recorded a career high 32 points (13G, 19A) with the Chicago Wolves in the 2018-19 season

### 2020-21 HIGHLIGHTS

- Last five games (0 G, 3 A, 3 P, 7 PIM)
- Competed in 52 games and tallied 17 points (5 G, 12 A), all career-highs
- Scored first goal of the season and finished with a career-high three points (1 G, 2 A) against Los Angeles (Feb. 5)
- Appeared in first NHL fight against Marcus Foligno of Minnesota (May 5)

### **CAREER POSTSEASON**

- -Has never appeared in an NHL Playoff game
- -Made a 2019 Calder Cup Finals appearance with the Chicago Wolves and collected 11 points (4 G, 7 A) in 22 games during the 2019 Calder Cup Playoffs

### **TRANSACTIONS**

- -Signed by the Vegas Golden Knights on September 29, 2017 to a three-year, entry-level contract
- -Selected by the Golden Knights in the second round (34th overall) of the 2017 NHL Entry Draft.

### **BORN**

December 5, 1998 in Kitchener, Ontario





### Defenseman | 6-4 | 214 lbs. | Shoots: Left Birthplace: St. Albert, Alberta

#### **CAREER**

- Has appeared in 139 games for the Golden Knights with 31 points (9 G, 22 A) to go with 29 PIM
- Made NHL debut for the Columbus Blue Jackets on October 20, 2010 vs the Anaheim Ducks

### 2020-21 HIGHLIGHTS

- Last five games (0 G, 1 A, 1 PTS, 2 PIM)
- Recorded two points (0 G, 2 A) in 17 games played

### **CAREER POSTSEASON**

- Recorded highs in games played (18) during the 2020 Stanley Cup Playoffs
- Recorded 56 hits during first playoff appearance in 2018
- Was second in the NHL Stanley Cup Playoffs for hits per game at 5.6 in 2018

### **TRANSACTIONS**

- -Signed a two-year contract extension through the 2021-22 season on February 24, 2020
- -Signed a two-year contract on July 1, 2018 with the Golden Knights
- -Acquired by the Boston Bruins from the New York Rangers on Feb. 20, 2018
- -Acquired by New York from Colorado on June 26, 2016
- -Signed a three-year extension with Colorado on July 1, 2014
- -Signed a two-year contract with Colorado on July 5, 2013
- -Signed a one-year contract with the Columbus Blue Jackets on June 30, 2012
- -Signed a one-year contract with Columbus on June 21, 2011
- -Signed to a three-year contract by Columbus on March 28, 2008.

### **BORN**

May 15, 1987 in St. Albert, Alberta

NHL PLAYOFF SINGLE-	GAME HIGHS
GOALS	1 (5X, LAST MAY 6, 2017)
ASSISTS	1 (5X, LAST AUG. 6, 2020)
POINTS	1 (10X, LAST AUG. 6, 2020)
NHL SINGLE-GAME HIG	ihs
GOALS	2 (2X, LAST DEC. 27, 2016)
ASSISTS	2 (7X, LAST MARCH 21, 2019)
POINTS	3 (JAN. 18, 2014)
NHL SINGLE-SEASON H	HIGHS
GAMES	82 (2015-16)
GOALS	11 (2016-17)
ASSISTS	23 (2016-17)
POINTS	34 (2016-17)





### Forward | 6-1 | 195 lbs. | Shoots: Left Birthplace: Danderyd, Sweden

### **CAREER NOTES**

- Posted five points (1 G, 4 A) to go with two penalty minutes in 15 games with Vegas
- Acquired by the Golden Knights on April 12, 2021 from the Chicago Blackhawks
- Appeared in 338 NHL games for the Blackhawks and Dallas Stars, collecting 128 points (56 G, 72 A) in parts of five seasons
- Helped Dallas to the 2020 Stanley Cup Final, posting eight points (1 G, 7 A) in 26 games before falling short to the Tampa Bay Lightning

### 2020-21 HIGHLIGHTS

- Last five games (0 G, 2 A, 2 PTS, 0 PIM)
- Scored first goal of the season for Chicago in win over Detroit (Jan. 22)
- Posted 19 points (10 G, 9 A) in 41 games before being acquired by Vegas
- Made debut with Golden Knights on April 14 and recorded an assist in 6-2 win over Kings
- Scored first goal as a Golden Knight in 5-2 win over San Jose (April 21)

### **CAREER POSTSEASON**

- Has appeared in 45 games and has notched (4G, 12 A)
- Played for the Western Conference Champion Dallas Stars in 2020 playoffs

### **TRANSACTIONS**

- Acquired by the Golden Knights from the Blackhawks on April 12, 2021
- Traded by Detroit with Mattias Backman and a second-round pick in the 2015 NHL Draft in exchange for Erik Cole and a third-round pick in the 2015 NHL Draft on March 1, 2015
- Signed as a free agent by Chicago on Oct. 12, 2020

### **BORN**

- December 8, 1992 in Danderyd, Sweden

NHL PLAYOFF SINGLE-GAME HIGHS		
GOALS	1 (4X, LAST SEPT. 21, 2020)	
ASSISTS	2 (APRIL 24, 2016)	
POINTS	2 (APRIL 24, 2016)	
NHL SINGLE-GAME HIGHS		
GOALS	2 (3X, LAST JAN. 20, 2018)	
ASSISTS	2 (2X, LAST JAN. 31, 2021)	
POINTS	2 (7X, APRIL 21, 2021)	
NHL SINGLE-SEASON HIGHS		
GAMES	81 (2017-18 & 2018-19)	
GOALS	19 (2017-18)	
	19 (2018-19)	
POINTS	34 (2017-18)	





### Forward | 6-0 | 190 lbs. | Shoots: Left Birthplace: Marsta, Sweden

#### **CAREER**

- Has recorded 219 points (96 G, 123 A) to go with 71 PIM in 283 games with Vegas
- Awarded the Lady Byng Trophy at the 2018 NHL Awards
- Awarded the Guldpucken, which is given to the top Swedish player during the 2017-18 season
- Became the eighth player in League history to record at least 40 goals while playing for a team in its inaugural season

### 2020-21 HIGHLIGHTS

- Last 5 games: (0 G, 3 A, 3 PTS, 2 PIM)
- Posted 200th point as a Golden Knight, a goal, at Los Angeles (March 19)
- Scored second career, regular-season overtime goal at Anaheim (Feb. 27)
- Posted 100th assist as a Golden Knight vs. Los Angeles (Feb. 5)
- Appeared in 56 games for the Golden Knights and has recorded 39 points (14 G, 25 A) to go with 4 PIM

NHL PLAYOFF SINGLE-GAME HIGHS		
GOALS	2 (APRIL 28, 2018)	
ASSISTS	3 (APRIL 26, 2018)	
POINTS		
	,0,,	
NHL SINGLE-GAME HIGHS		
GOALS	.3 (3X, LAST FEB. 23, 2020)	
ASSISTS		
	4 (DEC. 31, 2017)	
NHL SINGLE-SEASON HIGHS		
GAMES	82 (2017-18 & 2018-19)	
GOALS	43 (2017-18)	
ASSISTS	35 (2017-18)	
POINTS	70 (0017 10)	
	•	

### **CAREER POSTSEASON**

- Has appeared in every postseason game played by the Golden Knights
- Collected 30 points (13 G, 17 A) in 47 games played during the playoffs with VGK, to go with 4 penalty minutes.
- Played in five playoff games for the Columbus Blue Jackets (2 G, 1 A) in the 2016-17 season

### **TRANSACTIONS**

- -Signed an eight-year contract extension with the Golden Knights on June 24, 2019
- -Signed a one-year contract with the Golden Knights on August 4, 2018
- -Selected by the Vegas Golden Knights in the 2017 NHL Expansion Draft
- -Acquired by Columbus with Rene Bourque and a second round pick (Kevin Stenlund) in the 2015 NHL Draft from Anaheim in exchange for James Wisniewski and a third round pick in the 2015 NHL Draft on March 2, 2015
- -Selected by Anaheim in the second round (53rd overall) in the 2011 NHL Entry Draft.

### **BORN**

January 8, 1993 in Marsta, Sweden.





## Forward | 6-2 | 217 lbs. | Shoots: Right Birthplace: Winnipeg, Manitoba

#### **CAREER**

- Has recorded 13 points (3 G, 10 A) to go with 30 penalty minutes in 45 NHL games
- Posted first-career point against Arizona on January 20, 2021
- Made NHL debut with the Golden Knights on January 11, 2020 against the Columbus Blue Jackets

#### 2020-21 HIGHLIGHTS

- Last five games: (1 G, 2 A, 3 PTS, 0 PIM)
- Collected 13 points (3 G, 10 A) in 44 games to go with 30 PIM for the Golden Knights
- Scored first-career goal in 5-1 win over the St. Louis Blues (March 22)
- Recorded first multi-point game with two assists in 6-1 win at St. Louis (April 5)

#### CAREER POSTSEASON

- -Has not appeared in an NHL postseason game
- -Appeared in 21 games for the Chicago Wolves during their run to the 2019 Calder Cup Final, collecting 11 points (6 G, 5 A) to go with 48 penalty minutes

#### **TRANSACTIONS**

- -Acquired by the Vegas Golden Knights during the 2017 NHL Entry Draft from the Columbus Blue Jackets in exchange for the 45th overall selection
- -Signed to a three-year, entry-level contract by Columbus on December 20, 2015
- -Selected by the Columbus Blue Jackets in the third round (69th overall) of the 2015 NHL Entry Draft

#### **BORN**

April 8, 1997 in Winnipeg, Manitoba

NULL DI AVOEE GINGLE O	ARE IIIOIIO
NHL PLAYOFF SINGLE-G	AME HIGHS
GOALS	N/A
ASSISTS	N/A
POINTS	N/A
NHL SINGLE-GAME HIGHS	
GOALS	1 (3X, MAY 12, 2021)
ASSISTS	, , ,
POINTS	
1 01111 3	2 (2A, LAST WAT 12, 2021)
NHL SINGLE-SEASON H	ICHC
GAMES	44 (2020-21)
GOALS	
ASSISTS	10 (2020-21)
POINTS	13 (2020-21)
	, ,







## Goaltender | 6-4 | 240 lbs. | Catches: Left Birthplace: Gothenburg, Sweden

#### CAREER

- Has started in 22 regular season games for the Golden Knights collecting a record of 16-4-2
- Awarded the 2019 Bill Masterton Memorial Trophy, given annually to the National Hockey League player who best exemplifies the qualities of perseverance, sportsmanship, and dedication ice hockey
- Won the 2019 William Jennings Trophy as the goaltender on the club allowing the fewest goals in the NHL during the regular season
- His .930 Save Percentage during the 2018-19 campaign was an Islanders single-season record
- Named the NHL's second star of the month for January in the 2018-19 regular season
- Became the first goaltender in Ottawa history to face more than 50 shots in a game and earn the victory on Feb. 4, 2014 at St. Louis
- Stopped all 32 shots at BOS on Feb. 28, 2012 for his first career NHL shutout
- Picked up his first career NHL win on Jan. 13, 2011 at NYI

#### 2020-21 HIGHLIGHTS

- Last 5 games: (2-3-0, 14 GA, 133 saves, .898 save percentage)
- Started 19 games with a record of 13-4-2, a 2.29 GAA, and a .913 save percentage
- Recorded first shutout of the season at Anaheim (April 16)
- Won the William M. Jennings Trophy along with Robin Lehner as the goaltenders on the club allowing the fewest goals in the NHL during the regular season

#### **CAREER POSTSEASON**

- Started 16 games in the 2019-20 playoffs, posting a 9-5-2 record with a 2.01 GAA and .924 save percentage
- Recorded four shutouts in the 2019-20 playoffs
- Posted a 4-4 mark with a 2.00 GAA and .936 save percentage in eight postseason games in the 2018-19 playoffs
- Won four straight starts against Pittsburgh in the Eastern Conference First Round, allowing just three goals in the final three games of the series in the 2018-19 playoffs
- Appeared in two games during the Eastern Conference First Round against PIT in 2012-13

#### **TRANSACTIONS**

- Signed five-year contract with the Vegas Golden Knights on October 3, 2020 through the 2024-25 season
- -Signed as a free agent by Chicago on July 1, 2019
- -Signed as a free agent by the New York Islanders on July 3, 2018
- -Traded by Ottawa to Buffalo with David Legwand in exchange for a first-round pick in the 2015 NHL Draft on June 26, 2015

#### **BORN**

July 24, 1991 in Gothenburg, Sweden.

NHL PLAYOFF SINGLE-GAME HIGHS	
SHOTS AGAINST	44 (APRIL 10, 2019)
SAVES	41 (APRIL 10, 2019)
NHL SINGLE GAME HIGHS	
SHOTS AGAINST	57 (NOV. 1, 2013 VS. NYI)
SAVES	53 (NOV. 1, 2013 VS. NYI)
NHL SINGLE-SEASON	HIGHS
GAMES	59 (2016-17)
WINS	25 (2018-19)
SAVES	1,910 (2016-17)
GAA	2.13 (2018-19)
SAVE PERCENTAGE	
SHUTOUTS	6 (2018-19)







## Forward | 5-9 | 183 lbs. | Shoots: Right Birthplace: Cap-Rouge, QC, Canada

#### **CAREER**

- Made NHL debut for Columbus on January 31, 2012 vs St. Louis
- Scored first NHL goal vs. Boston (April 11, 2015)
- Became fastest player in team history to reach 100 points with Vegas, requiring 111 games to do so
- Has appeared in 280 games for the Golden Knights with 225 points (92 G, 133 A) to go with 159 PIM

#### 2020-21 HIGHLIGHTS

- Last 5 games: (2 G, 2 A, 4 PTS, 0 PIM)
- Posted 200th point in a VGK uniform at St. Louis (March 13), becoming the first player in franchise history to reach that plateau
- Recorded four points (2 G, 2 A) in 5-2 win over San Jose, matching a career-high (April 21)
- Appeared in 400th career game on May 3, 2021
- Recorded a point in seven-straight games, tying a career-high (April 21 May 7)

NHL PLAYOFF SINGLE-GAME HIGHS
GOALS2 (3X, LAST AUG. 8, 2020)
ASSISTS2 (5X, LAST AUG. 13, 2020)
POINTS3 (2X, LAST APRIL 30, 2018)
NHL SINGLE-GAME HIGHS
GOALS3 (3X, LAST DEC. 3, 2019)
ASSISTS3 (FEB 17, 2018)
POINTS4 (2X, APRIL 21, 2021)
NHL SINGLE-SEASON HIGHS
GAMES81 (2017-18)
GOALS30 (2016-17)
ASSISTS48 (2017-18)
POINTS75 (2017-18)

#### **CAREER POSTSEASON**

- Has appeared in the postseason five times, recording 38 points (15G, 23A) to go with 38 PIM in 54 games
- Scored a goal in career-high four consecutive playoff games against the San Jose Sharks during the 2019 postseason
- Recorded a team-high eight goals during the 2018 Stanley Cup Playoffs
- Finished second on the team in points with 21 and 13 assists during the 2018 Stanley Cup Playoffs
- Became first player in NHL history to score a goal in both the first and last minute of the same playoff game

#### **TRANSACTIONS**

- -Signed a six-year contract extension with the Vegas Golden Knights through the 2023-24 season on Jan. 3, 2018
- -Selected by Vegas in the 2017 NHL Expansion Draft
- -Signed as a free agent by Florida in 2016 to a two-year contract
- -Traded to Tampa Bay in 2014 in a four-player deal
- -Signed as a free agent by Columbus in 2012 to a three-year contract

#### **BORN**

December 27, 1990 in Cap-Rouge, Quebec





### Defenseman | 6-1 | 209 lbs. | Shoots: Left Birthplace: Rochester Hills, Michigan

#### CAREER

- Appeared in 597 NHL games and tallied 198 points (62 G, 136 A) to go with 185 penalty minutes in parts of 11 seasons with the Los Angeles Kings
- Became the eighth player in Golden Knights history to score in debut & the fourth player in team history to record multiple points in debut with the team
- Played in his 600th NHL game on February 23, 2020 vs. the Anaheim Ducks

#### 2020-21 HIGHLIGHTS

- Last 5 games: (2 G, 3 A, 5 PTS, 0 PIM)
- Scored first goal of the season against Colorado (Feb. 20) in the team's outdoor game at Lake Tahoe
- Recorded first multi-goal game with Vegas, scoring twice in 6-1 win at St Louis (April 5)
- Blocked nine shots against St. Louis, a career-high (May 8)
- Led the NHL with 168 blocked shots
- Awarded the Vegas Golden Knights Seventh Player Award as the player on the team to most exceed expectations during the regular season

#### **CAREER POSTSEASON**

- Has made seven postseason appearances collecting 24 points (8G, 16A) to go with 34 PIM in 84 games played
- Two-time Stanley Cup Champion (2012, 2014)
- Scored the game-winning goal for the Kings in overtime against the Rangers to capture the 2014 Stanley Cup

#### **TRANSACTIONS**

- -Acquired by the Golden Knights from Los Angeles on February 19, 2020
- -Signed a six-year contract extension through the 2020-21 season with the Kings on December 4, 2014
- -Selected by Los Angeles in the fourth round (95th overall) in the 2007 NHL Entry Draft

#### **BORN**

July 26, 1987 in Rochester Hills, Michigan

<b>NHL PLAYOFF SI</b>	NGLE-GAME HIGHS
GOALS	1 (8X, LAST SEPT. 12, 2020)
ASSISTS	1 (16X, LAST AUG. 30, 2020)
POINTS	1 (24X, LAST SEPT. 12, 2020)
NHL SINGLE-GAI	ME HIGHS
GOALS	2 (2X, LAST APRIL 5, 2020)
ASSISTS	
POINTS	3 (2X, LAST JAN. 3, 2015)
NHL SINGLE-SEA	ASON HIGHS
GAMES	82 (2016-17)
GOALS	11 (2013-14)
ASSISTS	30 (2016-17)
POINTS	39 (2016-17)
	,







### Defenseman | 6-4 | 216 lbs. | Shoots: Left Birthplace: Davidson, Saskatchewan

#### **CAREER**

- Has appeared in 269 games for the Golden Knights with 48 points (13 G, 35 A) to go with 160 PIM
- Has turned in 724 hits and 524 blocked shots in four years with Vegas

#### 2020-21 HIGHLIGHTS

- Last five: (0 G, 1 A, 1 PTS, 2 PIM)
- Scored first goal of the season against Minnesota (April 1)
- Appeared in 500th career game (April 30, 2021)

#### **CAREER POSTSEASON**

- Scored first career postseason goal during the 2017-18 playoffs, which was series clinching goal at Los Angeles in Game 4 (April 17)
- Appeared in 52 games collecting 9 points (2 G, 7 A) with 44 PIM

NHL PLAYOFF SINGLE-GAME HIGHS	
GOALS	1 (2X, LAST MAY 12, 2018)
ASSISTS	2 (MAY 16, 2018)
POINTS	2 (MAY 16, 2018)
NHL SINGLE-GAN	NE HIGHS
GOALS	1 (20X, LAST APRIL 16, 2021)
ASSISTS	2 (14X, LAST FEB. 4, 2020)
POINTS	2 (18X, LAST APRIL 5, 2021)
<b>NHL SINGLE-SEA</b>	SON HIGHS
GAMES	81 (2015-16)
GOALS	5 (2017-18)
ASSISTS	22 (2014-15)
POINTS	24 (2014-15)

#### **TRANSACTIONS**

- -Signed a four-year contract extension through the 2021-22 season on Nov. 29, 2017 worth an annual average value of \$2.5 million
- -Selected by the Vegas Golden Knights in the 2017 Expansion Draft
- -Signed a two-year contract with the Kings on July 15, 2014
- -Traded to the Kings on March 5, 2014 from Buffalo with Jonathan Parker, a second-round selection in the 2014 NHL Entry Draft and a second-round selection in the 2015 NHL Entry Draft for Hudson Fasching and Nicolas Deslauriers
- -Selected by Buffalo in the third round (66th overall) in the 2009 NHL Entry Draft

#### **BORN**

January 21, 1991 in Davidson, Saskatchewan





### Forward | 6-3 | 204 lbs. | Shoots: Left Birthplace: Pardubice, Czech Republic

#### CAREER

- -Has recorded 65 points (31G, 34 A) to go with 62 penalty minutes in 240 games for the Golden Knights
- -Recorded first career multi-point game (1G, 1A) at Chicago (Oct. 24, 2017)
- -Scored the franchise's first goal at T-Mobile Arena in 5-2 win over Arizona on October 10, 2017
- -Made NHL debut for Detroit at Nashville Predators (Dec. 26, 2015)

#### 2020-21 HIGHLIGHTS

- -Registered a career-best 18 points (8 G, 10 A) to go with 10 penalty minutes in 38 games
- -Matched career-high in goals and set a career-high with 10 assists despite missing 18 games

#### **CAREER POSTSEASON**

- -Has appeared in 32 total playoff games over four postseason appearances and has recorded 9 points (6 G, 3 A) to go with 24 PIM  $\,$
- -Made first postseason appearance in 2018, finishing with 6 points (4 G, 2 A) in 17 games
- -Had two goals in Game 1 of the Stanley Cup Final, including the game-winning goal, against the Washington Capitals (May 28, 2018)
- -Ranked second on the team for faceoff win percentage at 56.3% during the 2018 playoffs

#### **TRANSACTIONS**

- -Signed a one-year contract extension on July 1, 2019
- -Signed a one-year contract extension on July 17, 2018
- -Selected by the Vegas Golden Knights in the 2017 NHL Expansion Draft
- -Signed a two-year contract extension with the Red Wings on May 27, 2016
- -Signed by Detroit to an entry-level contract on June 14, 2014

#### **BORN**

September 1, 1992 in Pardubice, Czech Republic.

NHL PLAYOFF SING	GLE-GAME HIGHS
GOALS	2 (MAY 28, 2018)
	1 (3X, LAST AUG. 6, 2020)
POINTS	2 (MAY 28, 2018)
NHL SINGLE-GAME	HIGHS
GOALS	2 (OCT. 4, 2019)
	2 (3X, LAST APR. 14, 2021)
POINTS	3 (2X, LAST APR. 14, 2021)
NHL SINGLE-SEAS	ON HIGHS
GAMES	68 (2018-19)
GOALS	8 (3X, LAST 2020-21)
ASSISTS	10 (2020-21)
POINTS	18 (2020-21)





## Forward | 6-2 | 215 lbs. | Shoots: Left Birthplace: New Canaan, Connecticut

#### CAREER

- Has scored 30 or more goals in six different seasons
- Served as the Captain for the Montreal Canadiens from 2015 until being acquired by the Golden Knights ahead of the 2018 season
- Awarded the Bill Masterton Memorial Trophy following the 2012 season, which is annually given to the player who best exemplifies the qualities of perseverance, sportsmanship, and dedication

#### 2020-21 HIGHLIGHTS

- Last five: (2 G, 1 A, 3 PTS, 4 PIM)
- Recorded 600th point with an assist vs San Jose, becoming the 10th active American bom player to collect 600 career points (April 21)
- Scored 300th goal during 4-2 win in Los Ángeles, becoming the 21st American born player to reach the mark (April 12)
- Appeared in 800th game (April 9)
- Lead NHL with four overtime goals
- Posted seventh-career hat trick against St. Louis (Jan. 26), leading all active American born skaters

NHL PLAYOFF SIN	IGLE-GAME HIGHS
GOALS	2 (2X, LAST AUG. 30, 2020)
ASSISTS	2 (3X, LAST APRIL 16 2019)
POINTS	4 (APRIL 16, 2019)
NHL SINGLE-GAM	IE HIGHS
GOALS	4 (DEC. 10, 2016)
ASSISTS	3 (2X, FEB. 5, 2021)
POINTS	5 (2X, LAST DEC. 10, 2016)
NHL SINGLE-SEAS	SON HIGHS
GAMES	82 (2015-16)
GOALS	39 (2013-14)
ASSISTS	34 (2015-16 & 2019-20)
POINTS	67 (2014-15 & 2016-17)

#### **CAREER POSTSEASON**

- Appeared in 23 postseason games for the Golden Knights collecting 19 points (10 G, 9 A) along with 16 PIM
- Made four playoff appearances with the Montreal Canadiens and recorded 19 points (10 G, 9 A) to go with 35 penalty minutes through 38 postseason games with Montreal
- Recorded first two-point (1 G, 1 A) playoff game vs Boston (May 12, 2014)
- Scored two game-winning goals in the 2014 Stanley Cup Plavoffs
- Posted postseason career-high in points with 11 during the 2014 postseason
- Recorded 116 hits during his six postseason appearances

#### **TRANSACTIONS**

- -Signed a four-year contract extension with the Golden Knights on September 10, 2018
- -Acquired by the Vegas Golden Knights from the Montreal Canadiens on September 9, 2018
- -Signed a six-year contract extension with the Canadiens on August 16, 2011
- -Signed a two-year contract extension with the Canadiens on June 20, 2011
- -Selected by the Montreal Canadiens in the first round (22nd overall) of the 2007 NHL Entry Draft.

#### **CONTRACT STATUS**

Is in year one of a four-year contract with an NHL cap figure of \$7,000,000

#### BORN

November 20, 1988 in New Canaan, Connecticut





### **Defenseman | 6-3 | 210 lbs. | Shoots: Right Birthplace: King City, Ontario**

#### **CAREER**

- Has compiled 466 points (113 G, 353 A) to go with 249 penalty minutes in 790 career NHL games
- Spent previous 12 seasons playing with the St. Louis Blues, winning a Stanley Cup in 2019 after leading all NHL defensemen with 19 points (3 G, 16 A) in 26 playoff games
- Had served as the team captain for the Blues since 2016
- Has appeared in two NHL All-Star games (2018, 2020)
- Captured a gold medal with Team Canada at the 2014 Winter Olympics

#### 2020-21 HIGHLIGHTS

- Last five games: (3 G, 2 A, 5 PTS, 6 PIM)
- Posted 23 points (7 G, 16 A) in 41 games with Vegas
- Scored first goal as a Golden Knight vs. Arizona (Jan. 20)
- Recorded an assist in first game back in St. Louis during 6-1 win over Blues (April 5)
- Scored OT game winner in Minnesota (May 5)

#### **CAREER POSTSEASON**

- Won 2019 Stanley Cup with St. Louis Blues
- Notched the game-winning goal in Game 7 of the Stanley Cup Final at Boston in 2019
- Led all defensemen with 19 points (3 G, 16 A) in 26 playoff games during 2019 postseason
- Has appeared in a total of 92 playoff games, collecting 51 points (8 G, 43 A) all with the Blues

#### **CONTRACT STATUS**

Is in year two of a two-year, entry-level contract

#### **BORN**

July 29, 1995 in Las Vegas, Nevada

NHL PLAYOFF SING	LE-GAME HIGHS
GOALS	1 (8X, LAST AUG. 17, 2020)
	3 (APRIL 21, 2016)
	3 (APRIL 21, 2016)
NHL SINGLE-GAME	HIGHS
GOALS	2 (7X, LAST MAR. 11, 2020)
ASSISTS	3 (5X, LAST APRIL 4, 2019)
POINTS	4 (MARCH 18, 2018)
NHL SINGLE-SEASO	N HIGHS
GAMES	
GOALS	16 (2019-20)
ASSISTS	39 (2017-18)
POINTS	55 (2017-18)





## Forward | 6-2 | 225 lbs. | Shoots: Right Birthplace: Winnipeg, Manitoba

#### **CAREER**

- Has recorded 42 points (18 G, 24 A) to go with 158 PIM and 837 hits in 209 games for the Golden Knights
- Was voted the toughest player in a poll conducted by the NHL Players Association receiving 44.7% of the votes in 2018
- Earned the Golden Knights Seventh Player Award presented by GEICO as the player who most exceeded expectations during the 2018-19 campaign after setting career-highs in goals, assists, points, game-winning goals and shots on net
- Recorded career-bests in goals (9), assists (11) and points (20) to go with 74 PIMs in 80 games during 2018-19 campaign
- Played in 500th career game against Minnesota (Oct. 6, 2018)
- Made NHL debut for St. Louis vs the Anaheim Ducks (October 11, 2010)

#### **2020-21 HIGHLIGHTS**

- Last five games: (0 G, 2 A, 2 PTS, 9PIM)
- Finished the season with 141 hits in 37 games
- Recorded a season-high eight hits against St. Louis (March 22)
- Scored first goal of the season vs. San Jose (March 17)
- Appeared in first fight of the season against Anaheim's Nicolas Deslauriers (Feb. 9)

#### CAREER POSTSEASON

- Has made nine postseason appearances collecting seven points (3 G, 4 A) to go with 72 PIM and 293 hits, averaging 4.06 hits per game, in 72 games played
- Has gathered 168 hits in 36 playoff games with Vegas
- Recorded highs in games played (18), assists (4) and points (4) during the 2020 Stanley Cup Playoffs
- Registered first game-winning goal, which was the series clinching goal, in the 2018 Western Conference Finals vs. the Winnipeg Jets (May 20)

#### **TRANSACTIONS**

- -Signed a two-year contract extension through the 2021-22 season on June 15, 2020
- -Signed a two-year contract extension through the 2019-20 season on June 30, 2018
- -Acquired by the Vegas Golden Knights in a three-team, six-player trade on February 24, 2018
- -Traded to the Pittsburgh Penguins on June 23, 2017
- -Selected by St. Louis in the fifth round (156th overall) of the 2005 NHL Entry Draft.

#### **BORN**

January 20, 1987 in Winnipeg, MB, Canada.

NHL PLAYOFF SINGLE-GAME HIGHS	
GOALS	1 (3X, LAST MAY 28, 2018)
	1 (4X, LAST AUG. 16, 2020)
POINTS	1 (7X, LAST AUG. 16, 2020)
NHL SINGLE-GAME	HIGHS
GOALS	2 (APRIL 25, 2013)
ASSISTS	1 (52X, LAST APRIL 9, 2021)
POINTS	2 (2X, LAST JAN. 2, 2018)
<b>NHL SINGLE-SEASO</b>	N HIGHS
GAMES	81 (2014-15)
GOALS	9 (2018-19)
ASSISTS	11(2018-19)
POINTS	20 (2018-19)





## Forward | 6-4 | 205 lbs. | Shoots: Right Birthplace: Amos, Quebec

#### **CAREER**

- Has played in 85 games total in the NHL, collecting 25 points (11 G, 14 A)
- Made NHL debut with Carolina against Tampa Bay on April 7, 2018
- Appeared in seven games with Carolina over the course of two seasons (2017-19)

#### 2020-21 HIGHLIGHTS

- Last five games: (1 G, 1 A, 2 PTS, 0 PIM)
- Scored first goal of the season against Anaheim (Feb. 9)
- Recorded first-career multi-point game with goal and assist in Anaheim (April 18)
- Posted career-highs in games played (50), goals (6), assists (9) and points (15)

#### **CAREER POSTSEASON**

- Has appeared in 20 postseason contests, all with Vegas, posting eight points (1 G, 7 A)
- Made postseason debut on August 3, 2020 against the Dallas Stars
- Recorded a point in his first four playoff games of career (Aug. 3-11, 2020)

#### **TRANSACTIONS**

- -Signed a two-year contract extension with the Golden Knights on April 22, 2020 through the 2021-22 season
- -Acquired by the Golden Knights from Carolina with Carolina's 5th round pick in 2021 NHL Draft for Erik Haula
- -Selected by Carolina Hurricanes in the fourth round (96th overall) of the 2015 NHL Entry Draft

#### **BORN**

February 5, 1997 in Amos, Quebec

NHL PLAYOFF SING	ILE-GAME HIGHS
GOALS	1 (AUG. 8, 2020)
ASSISTS	1 (7X, LAST SEPT. 8, 2020)
POINTS	
	, , , , , , , , , , , , , , , , , , , ,
NHL SINGLE-GAME	HIGHS
GOALS	1 (11X, LAST MAY 7, 2021)
	2 (APRIL 18, 2021)
NHL SINGLE-SEASO	ON HIGHS
GAMES	50 (2020-21)
	6 (2020-21)
ASSISTS	0 (0000 01)
	15 (2020-21)
1 011110	





## Forward | 6-0 | 182 lbs. | Shoots: Left Birthplace: Toronto, ON, Canada

#### CAREER

- Has recorded 192 points (82 G, 110A) to go with 76 PIM in 265 games for the Golden Knights
- Recorded a career-high four points (1 G, 3 A) and matched a career-high three assists against San Jose (March 18, 2019)
- Tied for first on the team in assists at 34 during the 2018-19 season
- Recorded a career-high 67 takeaways during the 2018-19 campaign
- Scored 100th career goal at Pittsburgh (Oct. 11, 2018)
- Posted a career-high point streak at seven games from Feb. 4-Feb. 17, 2018
- Made NHL debut for Dallas at Edmonton Oilers (March 28, 2011)

#### 2020-21 HIGHLIGHTS

- Last five games: (5 G, 2 A, 7 PTS, 2 PIM)
- Appeared in 600th career game at Minnesota (March 10)
- Scored first two goals of the season against Arizona (Jan. 18)
- Recorded first-career hat trick against St. Louis (May 8)
- Earned five-game point streak (May 1-8)

LE-GAME HIGHS	
2 (2X, LAST AUG. 11, 2020)	
3 (APRIL 26, 2018)	
3 (4X, LAST AUG. , 2020)	
NHL SINGLE-GAME HIGHS	
3 (MAY 8, 2021)	
3 (2X, LAST MARCH 18, 2019)	
4 (MARCH 18, 2019)	
NHL SINGLE-SEASON HIGHS	
82 (2015-16)	
27 (2019-20)	
38 (2017-18)	
60 (2017-18)	

#### **CAREER POSTSEASON**

- Holds the record for most points and assists by a player on a franchise in its first-ever postseason at 22 points and 17 assists
- Has made five different postseason appearances, recording 55 points (19 G, 36 A) and 20 PIMs in 65 games
- Recorded an assist in six straight games from April 13, 2018 April 30, 2018

#### **TRANSACTIONS**

- -Acquired by the Vegas Golden Knights during the 2017 NHL Expansion Draft in exchange for a 2018 fourth-round pick
- -Signed a five-year contract with the Florida Panthers on July 3, 2016
- -Traded to the Florida Panthers on July 1, 2015, along with Marc Savard's contract, in exchange for Jimmy Hayes
- -Traded to the Boston Bruins in July 2013, along with Loui Eriksson, Joe Morrow and Matt Fraser, in exchange for Tyler Seguin, Rich Peverley and Ryan Button
- -Selected by the Dallas Stars in the third round (69th overall) of the 2009 NHL Entry Draft.

#### **BORN**

April 1, 1991 in Toronto, Ontario.







## Forward | 6-0 | 200 lbs. | Shoots: Left Birthplace: Saskatoon, Saskatchewan

#### CAREER

- Has appeared in 92 games for Vegas and recorded 57 points (22 G, 35 A) to go with 55 penalty minutes after being acquired by the Golden Knights on Dec. 2
- Played in 168 games throughout parts of five seasons with the Washington Capitals, collecting 33 points (14 G, 19 A) to go with 16 penalty minutes
- Appeared in 180 career games in the AHL, gathering 87 points (30G, 57A) with the Hershey Bears
- Spent four seasons playing with the Western Hockey League's Regina Pats & led the team in scoring with 89 points (30 G, 59 A) during the 2013-14 season

#### 2020-21 HIGHLIGHTS

- Last five games: (2 G, 1 A, 3 PTS, 2 PIM)
- Scored two goals and posted fifth game-winning goal as a Golden Knight against Los Angeles (Feb. 7)
- Scored first goal of the season and posted a multi-point game (1 G, 1 A) against Arizona (Jan. 18)
- Posted first three-point game with goal and two assists at Anaheim (April 24)
- Posted career-highs in goals (14), assists (21) and points (35)

#### **CAREER POSTSEASON**

- Has appeared in a total of 50 games during the Stanley Cup Playoffs, collecting 12 points (5 G, 7 A)
- Recorded seven points (2 G, 5 A) in 24 games with Washington during the 2018 Stanley Cup Playoffs en route to winning the Stanley Cup
- Recorded the first playoff shorthanded goal to be scored by a rookie in Washington's franchise history during the 2018 Stanley Cup Playoffs

#### **TRANSACTIONS**

- -Acquired by the Golden Knights from Washington on December 2, 2019
- -Signed one-year contract extension with the Washington Capitals on July 26, 2019
- -Selected by Washington in the third round (77th overall) of the 2012 NHL Entry Draft

#### **BORN**

April 22, 1994 in Saskatoon, Saskatchewan

NHL PLAYOFF SINGL	E-GAME HIGHS
	1 (5X, LAST SEPT. 14, 2020)
ASSISTS	2 (APRIL 21, 2018)
POINTS	2 (2X, LAST APRIL 23, 2018)
NHL SINGLE-GAME	HIGHS
GOALS	2 (2X, LAST APRIL 24, 2021)
ASSISTS	2 (3X LAST, APRIL 31, 2021)
POINTS	3 (APRIL 24, 2021)
NHL SINGLE-SEASO	N HIGHS
GAMES	67 (2017-18)
GOALS	14 (2020-21)
ASSISTS	21 (2020-21)
POINTS	35 (2020-21)





## Forward | 6-3 | 205 lbs. | Shoots Right Birthplace: Winnipeg, Manitoba

#### CAREER

- Named the first captain in VGK history on January 14, 2021
- Has recorded 135 points (47 G, 88 A) to go with 60 penalty minutes in 138 games with Vegas
- Collected 400th career point vs. Anaheim (Feb. 9, 2021)
- Has scored 20 or more goals in seven seasons
- Finished with a career-high in goals (33) and points (73) during the 2018-19 season
- Led NHL with 122 takeaways during the 2018-19 season & was only player in the NHL to have at least 30 goals (33), 70 blocked shots (71) & 70 takeaways (122)
- Made Vegas debut vs. Dallas (Feb. 26, 2019)

#### 2020-21 HIGHLIGHTS

- Last five games: (0 G, 2 A, 2 PTS, 2 PIM)
- Led Vegas in points (61) and assists (40)
- Named the NHL's "First Star" after leading NHL with eight assists & 10 points in four contests (March 8) -Recorded a career-high and franchise record five assists (all primary) vs. Minnesota (March 1)
- Appeared in 100th game as a Golden Knight at Anaheim (Feb. 27)
- Recorded multiple points in five consecutive games, a career-best (April 12-19)

#### CAREER POSTSEASON

- Has made six postseason appearances, collecting 42 points (18 G, 24 A) to go with 30 PIM in 54 games
- Finished first in NHL in shooting percentage (37.5), goals per game (.86) and points per game (1.71) during the 2019 Stanley Cup Playoffs
- Led Vegas in goals (6) and points (12) during 2019 Stanley Cup Playoffs
- Helped lead the Ottawa Senators to the Eastern Conference Final during the 2017 Stanley Cup Playoffs collecting eight points (5 G, 3 A) in 19 games

#### **TRANSACTIONS**

- -Signed an eight-year extension with the Golden Knights on March 8, 2019 through the 2026-27 season
- -Acquired by Vegas with Tobias Lindberg in exchange for Oscar Lindberg, Erik Brannstrom and 2020 second round draft pick
- -Selected by Ottawa in the sixth round (178th overall) of the 2010 NHL Entry Draft

#### **BORN**

May 13, 1992 in Winnipeg, Manitoba

NULL DI AVOLE CINICI	
NHL PLAYOFF SINGLI	E-GAME HIGHS
GOALS	3 (APRIL 14, 2019)
ASSISTS	
DOINTO	
POINTS	5 (APRIL 14, 2019)
NHL SINGLE-GAME H	IGHS
GOALS	3 (APRIL 14, 2019)
ASSISTS	
POINTS	5 (5X, LAST MARCH 1, 2021)
NULL OLINOLE OF AGOL	
NHL SINGLE-SEASON	I HIGHS
GAMES	80 (2014-15)
GOALS	33 (2018-19)
ASSISTS	42 (2X, LAST 2019-20)
DOINTO	70 (0010 10)
POIN15	73 (2010-19)





## **Defenseman | 6-2 | 192 lbs. | Shoots: Left Birthplace: Langley, British Columbia**

#### CAREER

- Has recorded 154 points (39 G, 115 A) to go with 73 PIMs in 264 games with the Golden Knights
- Posted 100th career assist against Anaheim (Feb. 9, 2021)
- Recorded career-highs in blocked shots (91) and takeaways (82) during the 2018-19 season
- Recorded a career-high four points (1 G, 3 A) and scored game-winning goal with 2.3 seconds remaining against Tampa Bay on Dec. 19, 2017
- Made NHL debut for Anaheim vs the Calgary Flames (Dec. 29, 2015)

#### 2020-21 HIGHLIGHTS

- Last five games: (0 G, 0 A, 0 PTS, 0 PIM)
- Scored first two goals of the season against Arizona (Jan. 20)
- Appeared in 300th NHL game on April 9 against Arizona
- Finished season tied for seventh among all NHL defensemen with 42 points (8 G, 34 A)

NHL PLAYOFF SINGLE-GAME HIGHS
GOALS2 (2X, AUG. 6, 2020)
ASSISTS3 (APRIL 14, 2019)
POINTS3 (APRIL 14, 2019)
NHL SINGLE-GAME HIGHS
GOALS2 (3X, LAST JAN. 20, 2021)
ASSISTS3 (DEC. 19, 2017)
POINTS4 (DEC. 19, 2017)
NHL SINGLE-SEASON HIGHS
GAMES79 (2018-19)
GOALS13 (2019-20)
ASSISTS33 (2019-20)
POINTS46 (2019-20)

#### **CAREER POSTSEASON**

- Has made five different postseason appearances, recording 45 points (13 G, 32 A) and 26 PIMs in 67 games
- Led Golden Knights in assists (12) and points (19) during 2020 Stanley Cup Playoffs
- Led Vegas with seven assists during 2019 Stanley Cup Playoffs
- Scored the first postseason goal in Golden Knight history against the Kings in Game 1 (April 11, 2018), which was the game-winning goal
- Scored only power-play goal of his postseason career in Game 2 of the 2018 Stanley Cup Final vs Washington (May 30, 2018)

#### **TRANSACTIONS**

- -Signed a seven-year contract extension through the 2024-25 season
- -Acquired by the Vegas Golden Knights on June 21, 2017 during the Expansion Draft
- -Selected by the Anaheim Ducks in the first round (26th overall) of the 2013 NHL Entry Draft.

#### **BORN**

August 3, 1995 in Langley, British Columbia.





## Forward | 6-4 | 222 lbs. | Shoots: Right Birthplace: Syracuse, New York

#### CAREER

- Has tallied 139 points (61 G, 78 A) to go with 71 PIM in 249 games for the Golden Knights
- Recorded a franchise-best and career-high point streak of nine games from Dec. 27, 2018 Jan. 12, 2019
- Finished season with career-high six game-winning goals, which was tied for the team-high during the 2018-19 season
- Scored first career overtime game-winning goal at the New York Rangers (Dec. 16, 2018)
- Made NHL debut for Minnesota at the Vancouver Canucks (Feb. 4, 2017)

#### 2020-21 HIGHLIGHTS

- Last five games: (0 G, 3 A, 3 PTS, 2 PIM)
- Scored a goal in four-consecutive games (March 1-6)
- Matched career-high with two goals in a game against Colorado (Feb. 22)
- Notched the shootout winner over San Jose (April 19)

<b>NHL PLAYOFF SIN</b>	GLE-GAME HIGHS
GOALS	2 (2X, LAST AUG. 6, 2020)
	1 (9X, LAST SEPT. 14, 2020)
POINTS	2 (4X, LAST SEPT. 6, 2020)
<b>NHL SINGLE-GAM</b>	E HIGHS
GOALS	2 (5X, LAST MARCH 6, 2021)
ASSISTS	3 (DEC. 3, 2019)
POINTS	3 (3X, LAST JAN. 20, 2021)
NHL SINGLE-SEAS	SON HIGHS
GAMES	78 (2017-18)
GOALS	20 (2018-19)
ASSISTS	32 (2018-19)
POINTS	52 (2018-19)

#### **CAREER POSTSEASON**

- Has made three postseason appearances, recording 24 points (15 G, 9 A) and 28 PIMs in 47 games
- Led Vegas with eight goals during the 2020 Stanley Cup Playoffs
- Scored a goal in four straight games during the 2020 Stanley Cup Playoffs (Aug. 18 29, 2020)
- Tied for third on the team with six goals during the 2018 Stanley Cup Playoffs
- Scored three power-play goals, tied for most on the team during the 2018 Stanley Cup Playoffs
- Posted first postseason goal vs. Los Angeles (April 13, 2018)

#### **TRANSACTIONS**

- -Signed a seven-year contract extension with the Golden Knights on October 19, 2018 through the 2025-26 season
- -Acquired by the Vegas Golden Knights at the 2017 NHL Expansion Draft in exchange for a conditional third-round draft pick
- -Selected by the Minnesota Wild in the first round (18th overall) of the 2014 NHL Entry Draft

#### **BORN**

May 10, 1996 in Syracuse, New York







## Forward | 6-2 | 211 lbs. | Shoots: Right Birthplace: Brandon, Manitoba

#### **CAREER**

- Has appeared in 68 games for the Golden Knights and has recorded 13 points (2 G, 13 A) to go with 28 penalty minutes during the regular season
- Made professional debut against the Edmonton Oilers on April 5, 2018 and finished with a plus-3
- Product of Bemidji State University, finishing with 36 points (7 G, 29 A) in 77 career games with the Beavers

#### 2020-21 HIGHLIGHTS

- Last five games: (0 G, 2 A, 2 PTS, 2 PIM)
- Posted first career game-winning goal against Anaheim (Feb. 9)
- Scored first career regular-season goal against Los Angeles (Feb. 7)
- Appeared in a career-high 50 regular season NHL games

#### **CAREER POSTSEASON**

- Finished with three points (2 G, 1 A) in 20 postseason games during the 2020 Stanley Cup Playoffs
- Scored first career playoff goal against the St. Louis Blues (Aug. 6, 2020)

#### **TRANSACTIONS**

- -Signed a two-year contract extension with the Golden Knights on March 22, 2020 through the 2021-22 season
- -Signed three-year entry-level contract with the Golden Knights on March 8, 2018 as an undrafted free agent

#### **BORN**

November 28, 1996 in Brandon, Manitoba

NHL PLAYOFF SING	GLE-GAME HIGHS
GOALS	1 (2X, LAST AUG. 29, 2020)
ASSISTS	1 (AUG. 3, 2020)
POINTS	1 (3X, LAST AUG. 29, 2020)
NHL SINGLE-GAME	HIGHS
GOALS	1 (2X, LAST FEB. 9, 2021)
ASSISTS	1 (10X, LAST MAY 12, 2021)
POINTS	1 (12X, LAST MAY 12, 2021)
<b>NHL SINGLE-SEAS</b>	ON HIGHS
GAMES	42 (2020-21)
GOALS	2 (2020-21)
ASSISTS	8 (2020-21)
POINTS	10 (2020-21)









**VEGAS GOLDEN KNIGHTS** 



## PLAYOFF GAME-BY-GAME RESULTS

2018	Stanley Cup Playoffs Round 1 vs. Los Angeles Kings (VGK won series 4-0)	2020	Stanley Cup Round Robin (VGK finishes with 3-0 record, #1 in Western Conference)
	Apr. 11 LAK 0 at VGK 1		Aug. 3 DAL 3 at VGK 5
	Apr. 13 LAK 1 at VGK 2 (2 OT)		Aug. 6 VGK 6 at STL 4
	Apr. 15 VGK 3 at LAK 2		Aug. 8 VGK 4 at COL 3 (OT)
	Apr. 17 VGK 1 at LAK 0		Aug. 0 VOIX 4 at OOL 0 (01)
	Api. 17 VOIC 1 at LAIC 0	2020	Stanley Cup Playoffs Round 1 vs. Chicago Blackhawks
2018	Stanley Cup Playoffs Round 2 vs. San Jose Sharks	2020	(VGK won series 4-1)
2010			
	(VGK won series 4-2)		Aug. 11 CHI 1 at VGK 4
	Apr. 26 SJS 0 at VGK 7		Aug. 13 CHI 3 at VGK 4 (OT)
	Apr. 28 SJS 4 at VGK 3 (2 OT)		Aug. 15 VGK 2 at CHI 1
	Apr. 30 VGK 4 at SJS 3 (OT)		Aug. 16 VGK 1 at CHI 3
	May 2 VGK 0 at SJS 4		Aug. 18 CHI 3 at VGK 4
	May 4 SJS 3 at VGK 5		
	May 6 VGK 3 at SJS 0	2020	Stanley Cup Playoffs Round 2 vs. Vancouver Canucks
	·		(VGK won series 4-3)
2018	Western Conference Final vs. Winnipeg Jets		Aug. 23 VAN 0 at VGK 5
	(VGK won series 4-1)		Aug. 25 VAN 5 at VGK 2
	May 12 VGK 2 at WPG 4		Aug. 29 VGK 3 at VAN 0
	May 14 VGK 3 at WPG 1		Aug. 30 VGK 5 at VAN 3
			· ·
	•		
	May 18 WPG 2 at VGK 3		Sept. 3 VGK 0 at VAN 4
	May 20 VGK 2 at WPG 1		Sept. 4 VAN 0 at VGK 3
2018	Stanley Cup Finals vs. Washington Capitals	2020	Western Conference Final vs. Dallas Stars
	(WSH won series 4-1)		(DAL won series 4-1)
	May 28 WSH 4 at VGK 6		Sept. 6 DAL 1 at VGK 0
	May 30 WSH 3 at VGK 2		Sept. 8 DAL 0 at VGK 3
	June. 2 VGK 1 at WSH 3		Sept. 10 VGK 2 at DAL 3
	June. 4 VGK 2 at WSH 6		Sept. 12 VGK 1 at DAL 2
	June. 7 WSH 4 at VGK 3		Sept. 12 DAL 3 at VGK 2
	Julie. 7 Worl 4 at VON 3		Sept. 12 DAL 3 at VGN 2
2019	Stanley Cup Playoffs Round 1 vs. San Jose Sharks	2021	Stanley Cup Playoffs Round 1 vs. Minnesota Wild
	(SJS won series 4-3)		(TBD)
	Apr. 10 VGK 2 at SJS 5		May 16 MIN at VGK
	Apr. 12 VGK 5 at SJS 3		May 18 MIN at VGK
	Apr. 14 SJS 3 at VGK 6		May 20 VGK at MIN
	Apr. 16 SJS 0 at VGK 5		May 22 VGK at MIN
	Apr. 18 VGK 2 at SJS 5		*May 24 MIN at VGK
	Apr. 21 SJS 2 at VGK 1 (2 OT)		*May 26 VGK at MIN
	Apr. 23 VGK 4 at SJS 5 (OT)		*May 28 MIN at VGK
	Api. 20 VOIX 4 at 000 0 (O1)		iviay 20 iviii v at vort

## **AII-TIME AGAINST OPPONENTS**

OPPONENT	SERIES	W	L	GP	W	L	GF	GA	LAST	SERIES
Chicago Blackhawks	1	1	0	5	4	1	15	11	2020	R1 - Won, 4-1
Colorado Avalanche	RR	-	-	1	1	0	4	3	2020	Round Robin
Dallas Stars	1	0	1	6	2	4	13	12	2020	WCF - Lost, 1-4
Los Angeles Kings	1	1	0	4	4	0	7	3	2018	R1 - Won, 4-0
San Jose Sharks	2	1	1	13	7	6	47	37	2019	R1 - Lost, 3-4
St. Louis Blues	RR	-	-	1	1	0	6	4	2020	Round Robin
Vancouver Canucks	1	1	0	7	4	3	19	14	2020	R2 - Won, 4-3
Winnipeg Jets	1	1	0	5	4	1	14	10	2018	WCF - Won, 4-1
Washington Capitals	1	0	1	5	1	4	14	20	2018	SCF - Lost, 1-4
TOTALS	8	5	3	47	28	19	139	114		



### COACHES' PLAYOFF RECORDS

COACH	SERIES	W	L	GP	W	L
Pete DeBoer	3	2	1	20	12	8
Gerard Gallant	5	3	2	27	16	11
TOTALS	8	5	3	47	28	19

### **PLAYOFF SITUATIONS**

	OVERALL	STARTING AT HOME	STARTING ON ROAD
Lead 1-0	4-1	4-1	N/A
Lead 2-0	2-0	2-0	N/A
Lead 3-0	1-1	1-1	N/A
Trail 1-0	1-2	0-1	1-1
Trail 2-0	N/A	N/A	N/A
Trail 3-0	N/A	N/A	N/A
Tied 1-1	3-3	2-2	1-1
Tied 2-2	2-1	1-1	1-0
Tied 3-3	0-1	N/A	0-1
Lead 2-1	2-1	1-0	1-1
Lead 3-1	3-1	2-0	1-1
Trail 2-1	0-2	0-2	N/A
Trail 3-1	0-2	0-2	N/A
Lead 3-2	2-1	2-0	0-1
Trail 3-2	N/A	N/A	N/A

### **FACING ELIMINATION**

DATE	GAME	SERIES	VS.	RESULT	GOALTENDER	GWG		
9/14/20	5	WCF	DAL	2-3, OTL	Lehner			
9/4/20	7	R2	VAN	3-0, W	Lehner	Theodore		
4/23/19	7	R1	SJS	4-5, OTL	Fleury			
6/7/18	5	SCF	WSH	3-4, L	Fleury			
Home Games in <b>Bold</b>								
Italicized	Italicized Games Played at Rogers Place in Edmonton, Alberta							

## **GAME-BY-GAME RECORD**

	OVERALL	HOME	ROAD
Game 1	5-2	5-0	0-2
Game 2	4-3	2-3	2-0
Game 3	6-1	2-0	4-1
Game 4	4-3	2-0	2-3
Game 5	3-3	2-2	1-1
Game 6	1-2	0-1	1-1
Game 7	1-1	1-0	0-1
Round Robin	3-0	1-0	2-0
TOTALS	27-15	15-6	12-9

### RECORDS BY SERIES

	PLAYED	W-L
Record in Stanley Cup Finals	1	0-1
Record in Conference Finals	2	1-1
Record in Stanley Cup Playoffs - Round 2	2	2-0
Record in Stanley Cup Playoffs - Round 1	4	3-1
Record in Round Robin	1	3-0

### WITH A CHANCE TO CLINCH

DATE	GAME	SERIES	VS.	RESULT	GOALTENDER	GWG
9/4/20	7	R2	VAN	3-0, W	Lehner	Theodore
9/3/20	6	R2	VAN	0-4, L	Lehner	
9/1/20	5	R2	VAN	1-2, L	Lehner	
8/18/20	5	R1	CHI	4-3, W	Lehner	Tuch
8/16/20	4	R1	CHI	1-3, L	Lehner	
4/23/19	7	R1	SJS	4-5, OTL	Fleury	
4/21/19	6	R1	SJS	1-2, 2OTL	Fleury	
4/18/19	5	R1	SJS	2-5, L	Fleury	
5/20/18	5	WCF	WPG	2-1, W	Fleury	Reaves
5/6/18	6	R2	SJS	3-0, W	Fleury	Marchessault
4/17/18	4	R1	LAK	1-0, W	Fleury	McNabb
Home Ga	ames in <b>B</b>	old				

Italicized Games Played at Rogers Place in Edmonton, Alberta

### **OVERTIME GAMES**

DATE	GOAL SCORER	TIME	OPPONENT	SERIES	GAME#	RESULT	SCORE
4/13/18	Erik Haula	15:23 (2OT)	LAK	R1	Game 2	W	2-1
4/28/18	Logan Couture	5:13 (2OT)	SJS	R2	Game 2	L	3-4
4/30/18	William Karlsson	8:17 (OT)	SJS	R2	Game 3	W	4-3
4/21/19	Tomas Hertl	11:17 (2ÓT)	SJS	R1	Game 6	L	1-2
4/23/19	Barclay Goodrow	18:19 (OT)	SJS	R1	Game 7	L	4-5
8/8/20	Alex Tuch	4:44 (ÒT)	COL	RR	Game 3	W	4-3
8/13/20	Reilly Smith	7:13 (OŤ)	CHI	R1	Game 2	W	4-3
9/10/20	Alexander Radulov	0:31 (OT)	DAL	WCF	Game 3	L	2-3
9/14/20	Denis Gurianov	3:36 (OT)	DAL	WCF	Game 5	L	2-3

Home Games in **Bold** 



## AII-TIME PLAYOFF RECORDS

GAMES PLAYE	<u>:D</u>	EVEN-STRENGTH GOALS ASSISTS (DEFENSE					
Seven Tied	47	Jonathan Marchessault	11	Shea Theodore	26		
		Alex Tuch	11	Nate Schmidt	15		
<u>POINTS</u>		Mark Stone	10	Brayden McNabb	7		
Reilly Smith	42	William Karlsson	8	Alec Martinez	6		
Jonathan Marchessault	37	Reilly Smith	8	Colin Miller	6		
Shea Theodore	37				·		
William Karlsson	30	EVEN-STRENGTH AS	<u>SSISTS</u>	SHOTS			
Mark Stone	29	Reilly Smith	19	Jonathan Marchessault	169		
Mark Storie	20	Jonathan Marchessault	16	Shea Theodore	129		
GOALS		Shea Theodore	15	William Karlsson	120		
Jonathan Marchessault	15	Two Tied	11	Reilly Smith	119		
Alex Tuch	15			Alex Tuch	115		
Mark Stone	13	POWER-PLAY GO	ALS .	Alex Tuch	113		
		Jonathan Marchessault	4	COALTENDED C	AMEC		
William Karlsson	11	Alex Tuch	4	GOALTENDER – G			
		Max Pacioretty	4	Marc-Andre Fleury	31		
		Shea Theodore	4	Robin Lehner	16		
<u>ASSISTS</u>							
Reilly Smith	31	POWER-PLAY ASS		<u>GOALTENDERS</u> –			
Shea Theodore	26	Reilly Smith	11	Marc-Andre Fleury	19		
Jonathan Marchessault	22	Shea Theodore	11	Robin Lehner	9		
William Karlsson	17	William Karlsson	6				
		Jonathan Marchessault	6	GOALS-AGAINST AVERAGE			
PENALTY MINUT				Robin Lehner	1.99		
Ryan Reaves	49	SHORTHANDED G	OALS	Marc-Andre Fleury	2.35		
Brayden McNabb	42	William Karlsson	2				
Deryk Engelland	34	Colin Miller	1	SAVE PERCENTA			
Jonathan Marchessault	32	Comit Willien	•	Marc-Andre Fleury	.921		
		POINTS (DEFENSE	MENI	Robin Lehner	.917		
<u>AVERAGE ICE T</u>	<u>IME</u>	Shea Theodore	37				
Nate Schmidt	23:34	Nate Schmidt	20	MINUTES PLAY	<u>ED</u>		
Shea Theodore	22:14	Colin Miller	10	Marc-Andre Fleury	1963:09		
Deryk Engelland	22:05			Robin Lehner	965:52		
Alec Martinez	22:05	Brayden McNabb	9				
Brayden McNabb	21:02	00410/0555405	14EAU	SHUTOUTS			
•		GOALS (DEFENSE	•	Marc-Andre Fleury	5		
<b>GAME WINNING G</b>	OALS_	Shea Theodore	11	Robin Lehner	4		
Alex Tuch	 5	Nate Schmidt	5	<del>-</del>	•		
Jonathan Marchessault	3	Colin Miller	4				
Seven Tied	2	Three Tied	2				

## AII-TIME GOALTENDER PLAYOFF RECORDS

PLAYER	GP	GS	W	L	GAA	TOI	SV	SV%	SHO	TGA	TSA	PIM
Marc-Andre Fleury	31	31	19	12	2.35	1963:09	894	.921	5	77	971	6
Robin Lehner	16	16	9	7	1.99	965:52	354	.917	4	32	354	0



## **PLAYER RECORDS**

	VGK	CAREE	R	YEAR						
Games Play	ved .	47	Multiple	Games F	layed	20	2020	Multiple		
Goals		15	Jonathan Marchessault		•		2018	Multiple		
			Alex Tuch	Goals		8	2020	Alex Tuch		
Assists		31	Reilly Smith				2018	Jonathan Marchessault		
Points		42	Reilly Smith	<b>Assists</b>		17	2018	Reilly Smith		
Penalty Mini	utes	49	Ryan Reaves	Points		22	2018	Reilly Smith		
Power Play		4	Multiple	Penalty N	/linutes	27	2018	Erik Haula		
Shorthande		2	William Karlsson	Power Pl		3	2020	Shea Theodore		
Shots		169	Jonathan Marchessault		•		2018	Alex Tuch		
Goals, Defe	nsemen	11	Shea Theodore				2018	Colin Miller		
		26	Shea Theodore	Shorthan	Shorthanded Goals		2020	William Karlsson		
Points, Defensemen 37		37	Shea Theodore				2019	Colin Miller		
		19	Marc-Andre Fleury					William Karlsson		
Goals-Again	nst Average	1.99	Robin Lehner				2020	William Karlsson		
J	-			Shots		86	2018	Jonathan Marchessault		
	G	AME		Goals, D	efensemen	7	2020	Shea Theodore		
Goals	3 vs. SJS	4/14/19	Mark Stone	Assists, I	Defensemen	12	2020	Shea Theodore		
Assists	3, 4x last vs.SJS	4/14/19	Paul Stastny/ Shea Theodore	Points, D	efensemen	19	2020	Shea Theodore		
Points	5, 2x last vs. SJS	4/14/19	Mark Stone (3G, 2A)	Wins		13	2018	Marc-Andre Fleury		
			Paul Stastny (2G, 3A)	Goals-Ag	ainst Average	1.99	2020	Robin Lehner		
PIMs	17 vs. WSH	5/30/18	Erik Haula		•					
Saves	43, 2x last at SJS	4/23/19	Marc-Andre Fleury			PERI	OD			
			•	Goals	2, 5x last vs. CH	I 8/11/20	Third F	Period Reilly Smith		
				<b>Assists</b>	2, 10x last vs. VA	N 8/30/20	Third F	Period Mark Stone		
				Points	2, 22x last vs. DA	L9/10/20	Third F	Period Mark Stone		
				PIMs	15, 2x, last vs. SJ	S 4/23/19	Third F	Period Cody Eakin		
				Saves	18, vs. SJS	4/16/19	First P			

## **FASTEST GOALS**

				INGILO											
	ALS TO STA ILE ARENA	ART A PLA	YOFF GAM	IE .	VGK GOALS TO START A PLAYOFF GAME ON ROAD										
4/14/19	vs. SJS		0:16	Mark Stone	4/12/19	at SJS		0:58	Cody Eakin						
5/16/18	vs. WPG		0:35	Jonathan Marchessault	8/3/20	vs. DAL		1:04	Chandler Stephenson						
4/16/19	vs. SJS		1:11	Max Pacioretty	5/20/18	at WPG		5:11	Alex Tuch						
7/10/13	vs. 000		1.11	wax i acioretty	3/20/10	at WI G		5.11	Alex Tuch						
BY OPPONENT						NENT									
5/28/18	vs. WSH		14:41	Brett Connolly	5/12/18	at WPG		1:05	Dustin Byfuglien						
	ALS TO STA	ART A PLA	YOFF PER	IOD			ART A PLA	T A PLAYOFF PERIOD							
AT T-MOBILE ARENA				ON ROAD											
9/14/20	vs. DAL	0:15	3rd Period	Reilly Smith	4/12/19	at SJS	1:31	3rd Period	Mark Stone						
4/14/19	vs. SJS	0:21	2nd Period	Paul Stastny	8/8/20	vs. COL	1:34	2nd Period	Jonathan Marchessault						
4/28/18	vs. SJS	0:26	2nd Period	William Karlsson	8/6/20	vs. STL	2:01	3rd Period	Zach Whitecloud						
4/14/19	vs. SJS	0:36	3rd Period	Mark Stone	0. 0. 20			0.4. 004							
		0.00	0.0.00		BY OPPO	NENT									
BY OPPO	NENT				9/10/20	vs. DAL	0:31	Overtime	Alexander Radulov						
5/16/18	vs. WPG	0:18	3rd Period	Mark Scheifele											
8/25/20	vs. VAN	0:18	3rd Period	Bo Horvat											
VGK GO	als by on			PLAYER	VGK GO	ALS OVER	ALL								
2 Goals	4/28/18	vs. SJS	2:27	William Karlsson	2 Goals	4/15/18	vs. LAK	0:21 Jam	es Neal/William Karlsson						
						4/26/18	vs. SJS	0:26	Cody Eakin/Erik Haula						
					3 Goals	4/26/18	vs. SJS		akin/Haula/Marchessault						
									109						



## **TEAM RECORDS**

### **SERIES**

Most Goals, Both Teams	48	2019	Vegas 25 - San Jose 23	Fewest Goals, Both Teams	10	2018	Vegas 7 - Los Angeles 3
Most Goals, Vegas	25	2019	vs. San Jose	Fewest Goals, Vegas	7	2018	vs Los Angeles
Most Goals, Opponent	23	2019	vs. San Jose	Fewest Goals, Opponent	3	2018	vs Los Angeles
Most PP Goals, Both Teams	16	2019	Vegas 8 - San Jose 8	Fewest PIM, Both Teams	44	2020	Vegas 24 - Chicago 20
Most PP Goals, Vegas	8	2019	vs. San Jose	Fewest PIM, Vegas	24	2020	vs Chicago
Most PP Goals, Opponent	8	2019	vs. San Jose	Fewest PIM, Opponent	20	2020	vs Chicago
Most PIM, Both Teams	219	2019	Vegas 112 - San Jose 107				_
Most PIM, Vegas	112	2019	vs. San Jose				
Most PIM, Opponent	107	2019	vs. San Jose				

### **GAME**

	Largest Margin	of Victory		Mos	t Shots			
Home	7 7	4/26/18 - VGK 7, SJS 0	Vegas, Regulation	49	8/16/20 - CHI 3, VGK 1			
Road	3	5/6/18 - VGK 3, SJS 0	Vegas, Overtime	59	4/21/19 - SJS 2, VGK 1 (2OT)			
			Opponent, Regulation	39	4/15/18 - VGK 3, LAK 2			
	Largest Margir		Opponent, Overtime	48	4/23/19 - SJS 5, VGK 4 (OT)			
Home	3	8/25/20 - VAN 5, VGK 2						
Road	4	3x, last 9/3/20 - VAN 4, VGK 0	Vanas Danulation		Saves			
	Maat C	-ala	Vegas, Regulation	37	4/15/18 - VGK 3, LAK 2			
Doth Tooms Usms	<b>Most G</b> o 10		Vegas, Overtime	43 48	2x, last 4/23/19 - SJS 5, VGK 4 (OT)			
Both Teams, Home	10	5/28/18 - VGK 6, WSH 4	Opponent, Regulation	40 58	2x, last 9/3/20 - VAN 4, VGK 0			
Both Teams, Road Vegas, Home	7	8/6/20 - VGK 6, STL 4 4/26/18 - VGK 7, SJS 0	Opponent, Overtime	50	4/21/19 - SJS 2, VGK 1 (2OT)			
Vegas, Home Vegas, Road		8/6/20 - VGK 7, 333 0		Fower	st Shots			
Opponent, Home	6 5	8/25/20 - VAN 5, VGK 2	Vegas	21	2x, last 5/12/18 - WPG 4, VGK 2			
Opponent, Road	6	6/4/18 - WSH 6, VGK 2	Opponent	14	9/4/20 - VGK 3, VAN 0			
Opponont, Roda	v	0/1/10 1/01/10, 1/01/2	Орронон		0/ 1/20 V SIX 0, V/ II V 0			
	Most Power P	lay Goals	Fewest Saves					
For	3	4/26/18 - VGK 7, SJS 0	Vegas	13	8/6/20 - VGK 6, STL 4			
Against	4	4/23/19 - SJS 5, VGK 4 (OT)	Opponent	18	4/12/19 - VGK 5, SJS 3			
Both Teams	4	4/23/19 - SJS 5, VGK 4 (OT)						
_					alty Minutes			
	Most Power Play	Opportunities	Both Teams, Home	46	4/16/19 - VGK 5, SJS 0			
For	10	4/26/18 - VGK 7, SJS 0	Both Teams, Road	56	4/10/19 - SJS 5, VGK 2			
Against	9	4/23/19 - SJS 5, VGK 4 (OT)	Vegas	34	4/10/19 - SJS 5, VGK 2			
Both Teams	15	4/26/18 - VGK 7, SJS 0	Opponent	38	4/16/19 - VGK 5, SJS 0			
	Most Shorthan	ded Goals						
For	2	4/12/19 - VGK 5, SJS 3						
Against	1	2x, last 8/11/20- VGK 4, CHI 1						

### **PERIOD**

			Most Goals			Most Shots
Both Teams, Hor	me	5	2x, last 6/7/18 vs Washington - 2nd Period	Vegas, Home	20	4/14/19 vs San Jose - 1st Period
Both Teams, Roa	ad	6	3x, last 8/6/20 at St. Louis - 2nd Period	Vegas, Road	22	9/3/20 at Vancouver - 3rd Period
Vegas, Home		4	2x last 8/3/20 - vs Dallas - 3rd Period	Opponent, Home	18	4/16/19 vs San Jose - 1st Period
Vegas, Road		3	4x, last 8/6/20 at St. Louis - 2nd Period	Opponent, Road	16	2x, last 4/30/18 at San Jose - 2nd Period
Opponent, Home	е	3	4x, last 9/3/20 at Vancouver - 3rd Period	••		
Opponent, Road	i	4	4/23/19 at San Jose - 3rd Period		Mos	t Penalty Minutes
				Both Teams, Home	32	4/16/19 vs San Jose - 3rd Period
			Most Saves	Both Teams, Road	42	2x, last 4/10/19 at San Jose - 3rd Period
Vegas	18		19 vs San Jose - 1st Period - Marc-Andre Fleury	Vegas	28	6/4/18 at Washington - 3rd Period
Opponent 2	22	9/3/2	0 at Vancouver - 3rd Period - Thatcher Demko	Opponent	32	4/16/19 vs San Jose - 3rd Period

# **VGK PLAYOFF SCORING**



PLAYER	Р	GP	G	Α	PTS	+/-	PIM	ATOI	PPG	PPP	SHG	SHP	SOG	SPCT
Reilly Smith	F	47	11	31	42	8	18	19:02	3	14	0	1	119	9.2
Jonathan Marchessault	F	47	15	22	37	10	32	18:02	4	10	0	0	169	8.9
Shea Theodore	D	47	11	26	37	10	22	22:14	4	15	0	0	129	8.5
William Karlsson	F	47	13	17	30	11	4	20:26	3	9	2	2	120	10.8
Mark Stone	F	27	13	16	29	1	8	19:20	3	8	0	1	57	22.8
Alex Tuch	F	47	15	9	24	5	28	15:57	4	8	0	0	115	13
Nate Schmidt	D	47	5	15	20	9	10	23:34	0	3	0	1	113	4.4
Max Pacioretty	F	23	10	9	19	-1	16	17:30	4	5	0	0	89	11.2
Paul Stastny	F	25	5	12	17	3	10	17:36	1	6	0	0	60	8.3
James Neal	F	20	6	5	11	0	12	17:05	1	2	0	0	64	9.4
Colin Miller	D	26	4	6	10	6	20	19:01	3	5	1	1	45	8.9
Tomas Nosek	F	32	6	3	9	2	24	11:51	0	0	0	0	32	18.8
Erik Haula	F	20	3	6	9	-3	27	16:39	0	2	0	0	35	8.6
Brayden McNabb	D	47	2	7	9	5	42	21:02	0	0	0	0	45	4.4
David Perron	F	15	1	8	9	1	10	16:33	0	2	0	0	16	6.3
Alec Martinez	D	20	2	6	8	11	4	22:05	2	3	0	0	40	5
Nicolas Roy	F	20	1	7	8	4	6	14:26	0	0	0	0	21	4.8
Cody Eakin	F	27	5	1	6	4	21	15:08	0	0	0	0	32	15.6
Ryan Reaves	F	36	2	4	6	5	49	8:49	0	0	0	0	23	8.7
Chandler Stephenson	F	20	3	2	5	2	4	15:55	0	0	0	0	18	16.7
Nick Cousins	F	17	0	5	5	0	22	13:17	0	1	0	0	24	0
Ryan Carpenter	F	17	0	5	5	5	6	14:01	0	0	0	0	26	0
Luca Sbisa	D	12	0	4	4	5	8	16:07	0	0	0	0	9	0
William Carrier	F	37	2	1	3	1	24	8:36	0	0	0	0	44	4.6
Zach Whitecloud	D	20	2	1	3	1	6	16:58	0	0	0	0	20	10
Deryk Engelland	D	27	0	3	3	4	34	22:05	0	0	0	0	37	0
Pierre-Edouard Bellemare	F	26	0	3	3	6	16	11:46	0	0	0	0	35	0
Tomas Tatar	F	8	1	1	2	1	2	12:25	0	0	0	0	7	14.3
Patrick Brown	F	2	1	0	1	1	0	8:01	0	0	0	0	3	33.3
Jon Merrill	D	16	0	1	1	2	10	16:48	0	0	0	0	7	0
Nick Holden	D	20	0	1	1	0	6	13:21	0	0	0	0	33	0
Oscar Lindberg	F	3	0	1	1	1	2	11:17	0	0	0	0	5	0
Brandon Pirri	F	1	0	0	0	0	0	17:15	0	0	0	0	5	0











