

2021 CHICAGO SKY **MEDIA GUIDE**









May

 Sat. 15
 @ Washington
 12:00 PM

 Wed. 19
 @ Atlanta
 6:00 PM

 Sun. 23
 New York
 12:00 PM

 Tue. 25
 Atlanta
 7:00 PM

Fri. 28 Los Angeles 7:00 PM Sun.30 Los Angeles 5:00 PM

June

Tue.1 **Phoenix** 7:00 PM Thu. 3 **Phoenix** 9:00 PM Sat. 5 (a) Los Angeles 2:00 PM Wed. 9 Indiana 7:00 PM Sat. 12 12:00 PM Indiana Tue. 15 8:00 PM (a) Minnesota Thu. 17 7:00 PM Connecticut Sat. 19 Connecticut 1:00 PM Tue. 22 **New York** 6:00 PM (a) Thu. 24 (a) **New York** 6:00 PM Sun. 27 Connecticut (a) 1:00 PM Wed. 30 **Dallas** 7:00 PM

Times listed in CDT.
All game dates and times are subject to change.

July

Sat. 10

Fri. 2 @ Dallas 7:00 PM

Washington

7:00 PM

* * * * * * * * * * * * * * * * *

Tokyo 2020

JULY 23, 2021 - AUGUST 8, 2021

* * * * * * * * * * * * * * * *

Aug.

Sun. 15 12:00 PM Seattle Tue. 17 **Dallas** 7:00 PM Sat. 21 7:00 PM Minnesota Tue. 24 (a) **Atlanta** 6:00 PM Fri. 27 9:00 PM (a) Seattle Sun. 29 Seattle 6:00 PM (a) Tue. 31 9:00 PM **Phoenix**

Sept.

 Thu. 2
 @ Las Vegas
 9:00 PM

 Sun. 5
 Las Vegas
 12:00 PM

 Sun. 12
 Washington
 2:00 PM

 Fri. 17
 Las Vegas
 7:00 PM

 Sun. 19
 Indiana
 5:00 PM

866.SKY.WNBA











WINTRUST ARENA

(200 E Cermak Rd, Chicago, IL 60616)

The information contained in this publication was compiled by the Chicago Sky and is provided as a courtesy to our fans and the press and may be used only for personal or editorial purposes. Any commercial use of this information is prohibited without the prior written consent of the Houston Rockets. All WNBA and team insignia depicted in this publication are the property of WNBA Properties, Inc. and therespective teams of the WNBA and may not be reproduced for commercial purposes without the prior writtenconsent of WNBA Properties, Inc. Photography NBAE via Getty Images.

TABLE OF CONTENT

GENERAL INFORMATION

01. COVER

02. 2021 SCHEDULE

O3. CONTACT

04. TABLE OF CONTENTS

05. STAFF DIRECTORY

06-07. 2021 MEDIA OVERVIEW

09-10. MICHAEL ALTER

BASKETBALL OPERATIONS

14. GM AND HEAD COACH - JAMES WADE

15. BASKETBALL OPERATIONS

PLAYERS

19. HOW THE 2021 CHICAGO SKY WAS BUILT

20. KAHLEAH COPPER

22. DIAMOND DESHIELDS

24. STEFANIE DOLSON

27. SHYLA HEAL

28. RUTHY HEBARD

30. ASTOU NDOUR-FALL

32. ALLIE QUIGLEY

36. CANDACE PARKER

41. AZURÁ STEVENS

43. COURTNEY VANDERSLOOT

48. STEPHANIE WATTS

50. SKY CARES - THE MISSION

51. SKY CARES - BY THE NUMBERS

52. ENTERTAINMENT

53. WINTRUST ARENA

SKY TEAM HISTORY: KEY DATES

54 - 69

SKY TEAM HISTORY: BY THE NUMBERS

70 - 85

2020 SEASON IN REVIEW

86-107

PLAYOFFS

108. ALL-TIME PLAYOFF RESULTS

109-110. ALL-TIME PLAYOFF HIGHS/LOWS

RECORDS

111-132

SKY ALL-TIME ALL-STARS

133

SKY ALL-TIME TRANSACTIONS

134-139

SKY ALL-TIME DRAFT HISTORY

140-142

SKY ALL-TIME ROSTER

143-148

SKY ALL-TIME JERSEY/COLLEGE ROSTERS

149-150

WNBA

151-155

OPPONENTS

157. ATLANTA DREAM

158 CONNECTICUT SUN

159. DALLAS WINGS

160. INDIANA FEVER

161. LAS VEGAS ACES

162. LOS ANGELES SPARKS

163. MINNESOTA LYNX

164. NEW YORK LIBERTY

165. PHOENIX MERCURY

166. SEATTLE STORM

167. WASHINGTON MYSTICS

2021 WNBA SEASON MEDIA INFORMATION

168-169

SKY DIRECTORY

SKY OWNERSHIP

Principal Owner - Michael Alter

Owner - Harvey Alter

Owner – John Rogers

Chairman/Minority Owner - Margaret Stender

BASKETBALL OPERATIONS

General Manager / Head Coach - James Wade

Assistant Coach - Bridget Pettis

Assistant Coach - Olaf Lange

Assistant Coach - Emre Vatansever

Strength and Conditioning Coach / Basketball Operations Director — Ann Crosby

EXECUTIVE

President/Chief Executive Officer – Adam Fox Chief Financial Officer – Stephanie Hedrick

TICKET SALES

Vice President, Ticket Sales - Anthony Whaley

Director, Ticket Operations and Database Management – James Thompson

Director, Ticket Sales and Programs – Jordan Mendelson

Manager of Ticket Sales – Brandon Blouch

Manager of Ticket Sales – Andrew Cigallio

Account Executive - Michael Cannon

Account Executive - Brandon Chaisson

Account Executive – Brittany Ramsey

SPONSORSHIP

Senior Vice President, Marketing Partnerships – Watchen Nyanue

Senior Director, Sponsorship – Alex Teodosi

Director, Sponsorship Operations – Samantha Salzeider

Manager, Sponsorship Activation - Brittanie Fourté

Business Solutions Coordinator - Brielle Bunch

SKY CARES FOUNDATION

President, Chicago Sky Cares Foundation – Nicole Childers

Grant Coordinator – Sean Quirk

Business Development Associate – Kendall Herbert

MARKETING AND COMMUNICATIONS

Vice President, Integrated Marketing – Jada L. Peterson

Director of Public Relations and Communications - Kelly Kane

Digital and Creative Services Manager – Junior Ruckdeschell

Video Producer – Amber Del Rio

Senior Graphic Designer – Bradley Burton

GAME OPERATIONS

Director of Game Operations - Mark Iralson

Mascot Coordinator - Andres Baines

GENERAL INFORMATION

GREETINGS,

Welcome to the 2021 Chicago Sky Media Guide. The Chicago Sky appreciates your continued support and coverage to help promote women's professional basketball. Please pay close attention to this section. The Chicago Sky thanks you in advance for your cooperation.

Chicago Sky Public Relations Staff

Kelly Kane, Director of Public Relations, kkane@chicagosky.net, (312) 994-5984 Jake Meister, Public Relations Coordinator, media@chicagosky.net, (847) 772-0261

PLEASE NOTE: Any of the above information is subject to change. Please reach out to a member of the Chicago Sky's Public Relations department with any questions. The following information is courtesy of the WNBA.

There will be no in-person media interviews at WNBA games or practices. We will continue to evaluate this policy during the season and adjust as the circumstances around the national health situation dictate.

Zoom is the mandatory platform for virtual media availabilities as it enables us to share most efficiently to the NBA content network. Teams will coordinate all virtual media availabilities, including developing the link, sharing the link with media and moderating the sessions at both practices and games.

In order to facilitate league-wide media coverage, Team PR will send zoom media availability information no later than 4 PM ET daily to Sam Tager, stager@nba.com. Combined team media availability information will be sent out to media the night prior.

GENERAL MEDIA AVAILABILITIES

Practice Days Media Availability (Training Camp, Preseason, Regular Season)

Teams must allow their team content person and team photographer access to 10 minutes of practice to acquire "b-roll" and photos that will be shared as soon as possible on the NBA Content Network for use by NBA Entertainment as well as national and local media.

Teams must make their head coach and two pre-selected players, including at least one projected starter, available on a rotational basis during any practice day.

When on the road, teams are permitted to do these media availabilities at the team hotel if resources are not available at the practice site.

Teams should make best efforts to accommodate the player requests made by the media attending the virtual media availability.

Practice is defined as any time a majority of players take the court for a non-game day workout with the head coach present.

If a team is not routinely practicing, the NBA Communications department will work with the team to determine on which off-days the team must have availability, even if they do not practice.

GENERAL INFORMATION

Game Day Shootaround/Arena Walkthrough

For shootaround/arena walkthrough, teams must make two players available, including at least one projected starter, available on a rotational basis to media prior/after the team's shoot-around. When on the road, teams are permitted to do these media availabilities at the team hotel if resources are not available at shootaround site. Teams should make best efforts to accommodate the player requests made by the media attending the virtual media availability. Shootaround/Walkthrough is defined as any time a majority of players take the court on gameday with the head coach present.

Pregame Media Availability

The head coach for both teams must be available via a virtual press conference before the game. The home coach will be available 75 minutes prior to the game and the visiting coach 60 minutes prior. *Subject to change

Postgame Media Availability

After a 10-minute cooling off period, both head coaches – first one, then the other – will make themselves available to the media via virtual press conference.

Following the head coaches, teams will additionally provide a minimum of three (3) players, including two (2) starters, individually to media through the pre-scheduled Zoom call.

Post-game player media availabilities will run concurrently and be moderated by Team PR, zoom links will be issued to media following the calls.

Specific requests can be made directly to the Team PR Director and teams should make best efforts to accommodate those requests.

Both home and visiting teams will have one virtual interview room available to their team at the arena.

ONE-ON-ONE INTERVIEWS

As mentioned above and until communicated otherwise, there will be no in-person interviews between the media and WNBA team or league personnel. All interviews may only be done virtually or by phone.

Teams are encouraged to facilitate virtual one-on-one interviews that are typically coordinated at practices and games (ie., beat reporters, national columnists and writers, national and local broadcast partners, etc.)

Team content staff will be permitted to conduct in-person interviews at practices and games, subject to all existing Health & Safety protocols, as long as general media is provided opportunities with similar level players for one on ones virtually or by telephone.

In-game and walk-off interviews will be permitted for local and national broadcast partners. These interviews should either be touch-less or with headsets per the WNBA's Cleaning and Sanitizing Guidelines. For local broadcasts, please work with your individual RSNs on processes. For national broadcasts, WNBA Broadcasting will help facilitate the exact process from site.

NETWORK TALENT/SHOOTAROUNDS

Until further notice, teams are not required to open game day shootarounds to network television talent, provided that the team makes its head coach and as many as two key players (as requested by the talent) available via zoom interviews specifically with the talent.

If you have any questions, please contact Dina Skokos, dskokos@nba.com, Ron Howard, rhoward@nba.com, Sam Tager, stager@nba.com, Tish Carmona, tcarmona@nba.com.



MICHAEL ALTER



PRINCIPAL OWNER

As President Michael Alter is responsible for all planning and operations of The Alter Group, named NAIOP's 2010 Developer of the Year. The Alter Group is a group of five vertically integrated companies including Entrust Realty Advisors, which creates real time custom solutions to facilitate the disposition of national portfolio properties to third-party private and institutional investors; Alter+Care, a healthcare real estate development firm; Alter Construction Management, which provides construction-management services; Alter Asset Management, a property-management firm; Alter Asset Recovery, which provides expedited recovery solutions for distressed commercial real estate; and Alter 360, which provides turnkey brokerage services to entrepreneurial businesses and small property owners. A Chicago native, Michael was previously was a clerk for William J. Bauer, former Chief Judge of the Seventh Circuit U.S. Court of Appeals and a practicing attorney with Mayer Brown & Platt.

In addition to his career in real estate, Michael is committed a number of social and nonprofit endeavors. Michael founded and is a Board Member of City Year Chicago. This unique national service organization unites young people from diverse backgrounds, ages 17 – 24, for a demanding year of full-time community service and leadership development. He is also a Board member of Be The Change Inc., a non-profit dedicated to organizing campaigns to create opportunity, empower veterans and promote national service; a Trustee of Robert Morris University of Chicago; and the Board Chair of LEAP Innovations, the new leading non-profit connecting innovation and education.

Most recently, Michael has been committed to the advancement of opportunities for women in professional athletics. In 2005, he brought the WNBA to Chicago as the Principal Owner of the Chicago Sky. The Sky clinched their first playoff berth in team history on August 23, 2013 and their first WNBA Finals appearance on September 3, 2014.

Michael holds a Bachelor of Arts in Government from Harvard University; a Doctor of Jurisprudence from the University of Chicago; and an Honorary Degree from Knox College.

JOHN ROGERS JR.



OWNER

John W. Rogers, Jr. is Founder, Chairman, Chief Executive Officer and Chief Investment Officer of Ariel Investments. Headquartered in Chicago, the firm offers six no-load mutual funds for individual investors and defined contribution plans as well as separately managed accounts for institutions and high net worth individuals.

After working for 2 years as a stockbroker at William Blair & Company, LLC, John founded Ariel Investments in 1983 to focus on undervalued small and medium-sized companies. Patience served as the cornerstone of a disciplined approach that still drives the firm today.

John's passion for investing started when he was 12 years old when his father bought him stocks, instead of toys, for every birthday and Christmas. His interest grew while majoring in Economics at Princeton University. In addition to following stocks as a college student, John also played basketball under Hall of Fame coach Pete Carril. He was captain of Princeton's Varsity Basketball Team his senior year. There, Carril's courtside lessons on teamwork profoundly shaped his views of entrepreneurship and investing.

Early in his career, John's investment expertise brought him to the forefront of media attention, including being selected as Co-Mutual Fund Manager of the Year by Sylvia Porter's Personal Finance magazine as well as an All-Star Mutual Fund Manager by USA TODAY. Furthermore, he has been highlighted alongside legendary investors Warren Buffett, Sir John Templeton and Ben Graham in the distinguished book: The World's 99 Greatest Investors by Magnus Angenfelt. A sought after market commentator and speaker, John is regularly featured and quoted in a wide variety of financial broadcast and print publications.

Beyond Ariel, John is a board member of Exelon, McDonald's, The New York Times Company and serves as trustee to the University of Chicago. Additionally, he is a trustee of Rush University Medical Center and a life trustee of the Chicago Symphony Orchestra. Nationally, John is a member of the American Academy of Arts and Sciences, and a director of the Robert F. Kennedy Center for Justice and Human Rights.

In 2008, John was awarded Princeton University's highest honor, the Woodrow Wilson Award, presented each year to the alumni whose career embodies a commitment to national service. Following the election of President Barack Obama, he served as co-chair for the Presidential Inaugural Committee 2009, and more recently, he joined the Barack Obama Foundation's Board of Directors.



JAMES WADE

GENERAL MANAGER / HEAD COACH

James Wade is in his third season as the General Manager and Head Coach of the Chicago Sky. He was hired as the team's sixth head coach in November of 2018.

Throughout his first three years in Chicago, Wade has turned the franchise into a major destination among the WNBA player landscape, most recently by recruiting future WNBA Hall of Famer Candace Parker to the Sky in the offseason.

Wade has the most wins by any Chicago Sky coach throughout his or her first two seasons (32) and is the only coach in franchise history to have a winning percentage above .500 through two years (.571). He led the Sky to a historic offensive season in 2020, breaking the all-time record for highest field goal percentage in a single season.

During his first season in Chicago, Wade helped the Sky reemerge as a contender in the WNBA. The team earned its first 20-win season in three years and Wade was named as the league's Coach of the Year. The Memphis, Tennessee native is the first coach of the Sky to win the coveted award.

Wade spent two seasons as an assistant under Head Coach Cheryl Reeve of the Minnesota Lynx before joining the Sky. He was a part of the staff that brought home a fourth WNBA championship to Minneapolis in 2017. Prior to his time with the Lynx, Wade worked with current Seattle Storm coach Dan Hughes' staff with the San Antonio Stars from 2012–16.

Prior to becoming a coach, Wade played across Europe for 13 seasons with stops in the United Kingdom, France, Russia, Spain, the Czech Republic and Belgium. He is a dual citizen of the United States and France. Wade played collegiately at Middle Tennessee State, Chattanooga State and Kennesaw State University, where he graduated in 1998. Wade is married to former San Antonio Stars guard Edwige Lawson–Wade. They have one son, James III.



WNBA Coaching Record

Season	Team	Record	Pct.	Playoffs	Pct.	Playoff Results
2019	Chicago	20-14	.588	1-1	.500	Second Round
2020	Chicago	12-10	.545	0-1	.000	First Round



Olaf Lange Assistant Coach



Emre Vatansever Assistant Coach



Ann Crosby
Strength and Conditioning
Coach/Basketball
Operations

OLAF LANGE

Assistant Coach

Olaf Lange begins his second season in the Chicago Sky organization after joining the team in December 2019.

The Berlin, Germany native brings more than 25 years of experience to the coaching staff in Chicago. His coaching career began in 1995 where he worked as an assistant for BTV 1846 Wuppertal in Germany. The club won the FIBA EuroLeague Championship in 1996. As a result of his efforts, Lange was promoted to Head Coach in the following season.

Lange most recently worked as an Assistant Coach with the Australian Women's National Basketball team, where the Opals qualified for the Tokyo 2020 Olympic Games.

Before his tenure in Australia, Lange served as the Head Coach of UMMC Ekaterinburg for six years (2012–18). During his final season with the team, he worked alongside current Sky Head Coach and General Manager James Wade. Over the course of his time in Russia, the club won five consecutive league championships and two FIBA EuroLeague titles.

Lange has been affiliated with the WNBA since 2007, with his first stint coming with the now-relocated San Antonio Stars as an Assistant Coach. While Lange was on that staff, the Stars earned their first and only trip to the WNBA Finals in 2008.

Following his time in San Antonio, Lange has since worked as a consultant for multiple WNBA franchises, including the Phoenix Mercury and Los Angeles Sparks.



EMRE VATANSEVER

Assistant Coach

Emre Vatansever joined the Chicago Sky in May of 2018 and was named as a Player Development Coach.

Vatansever has been around professional basketball for more than a decade. He served as the Senior Team Assistant Coach for Turkish powerhouse Galatasaray SK women's team for six seasons (2008–14). During his tenure in Istanbul, the club won the Turkish Women's Basketball League once, the Turkish Cup four times and the Turkish Super Cup on two occasions.

He moved to the Seattle Storm as an advanced scout in 2015, and also works currently as an assistant for Yakin Dogu University's (located in Northern Cyprus) Women's Basketball Team.

Vatansever graduated with a bachelor's degree in Sports Science and Basketball Coaching from Marmara University in Istanbul.



ANN CROSBY

Strength and Conditioning Coach/Basketball Operations Director

Ann Crosby has worked in the Chicago Sky organization since the team's founding in 2006. She is the team's longest tenured employee and is in her 16th season.

Crosby joined the Sky with nearly two decades of experience as an independent strength and conditioning consultant for professional athletes. Prior to working with the Sky, Crosby was the head strength and conditioning coach for all 18 University of Illinois at Chicago athletic teams for three years. She has a multitude of experience working at other major collegiate programs such as Georgia Tech and Northwestern University as well.





HOW THE 2021 CHICAGO SKY WAS BUILT

From the Draft

Diamond DeShields 2018, First Round, #3 Overall Ruthy Hebard 2020, First Round, #8 Overall Shyla Heal 2021, First Round, #8 Overall Courtney Vandersloot 2011, First Round, #3 Overall

Signed as a Free Agent

Astou Ndour Signed a contract on March 8, 2021 Candance Parker Signed a contract on February 1, 2021 Allie Quigley Signed a contract on March 6, 2013

Obtained Via Trade

Kahleah Copper
From Washington for Elena Delle Donne
Stefanie Dolson
From Washington for Elena Delle Donne
Azurá Stevens
From Dallas for Katie Lou Samuelson and a 2021 First Round pick
Stephanie Watts
From Los Angeles for Gabby Williams



HAHLEAH COPPER

155_{lbs}

8/28/94

RUTGERS



BLK: 4 (CON 8/8/20)

MIN: 37 (LAS 9/6/20)

QUICK FACTS

- Native of Philadelphia, Penn.
- Is one of four players to be in her fifth season or more with the Chicago Sky
- Named as an assistant coach at Purdue University Northwest in November of 2020

WNBA REGULAR SEASON STATISTICS

Season	Team	G	GS	MIN	FGM-	3PM-	FTM-	OREB	DREB	REB	AST	STL	BLK	TO	PF	PTS
					ΙA	A	A									
2016	WAS	30	3	487	65-156	14-30	43-63	13	79	92	23	15	2	33	54	187
2017	CHI	34	10	485	87-187	10-34	44-53	11	55	66	13	11	2	28	55	228
2018	CHI	33	2	524	81-204	24-64	49-56	17	56	73	20	10	6	32	45	235
2019	CHI	34	0	502	79-204	15-49	54-70	12	52	64	30	14	3	43	51	227
2020	CHI	22	22	688	132-266	21-61	41-56	21	99	120	47	21	5	54	52	326
Career			37	2866	444-1017	84-238	231-	74	341	415	133	71	18	190	257	1203
							298									

WNBA PLAYOFF STATISTICS

Season	Team	G	GS	MIN	FGM-	3PM-	FTM-	OREB	DREB	REB	AST	STL	BLK	TO	PF	PTS
					А	А	Α									
2019	CHI	2	0	32	6-11	3-4	3-3	2	2	2	2	3	0	1	2	18
2020	CHI	1	1	35	7-14	2-4	1-4	0	0	0	4	2	0	2	2	17
Career		3	1	67	13-25	5-8	4-7	2	2	4	6	5	0	3	4	35

CAREER REGULAR SEASON HIGHS

KAHLEAH COPPER HIGHS (CAREER)

PTS: 26 (IND 8/22/20) **FGM: 10 (3 Times)**

BLK: 2 (MIN 7/10/19)

MIN: 37 (LAS 9/6/20)

KAHLEAH COPPER HIGHS (2020)

PTS: 26 (IND 8/22/20)

FGM: 10 (2 Times)

FGA: 19 (IND 8/22/20) 3FGM: 3 (ATL 8/16/20) 3FGA: 5 (LVA 7/26/20)

OR: 3 (2 Times) DR: 9 (WAS 9/4/20)

TR: 10 (WAS 9/4/20) STL: 4 (CON 8/8/20)

AST: 6 (CON 8/14/20)

FGA: 19 (IND 8/22/20) 3FGM: 3 (2 Times) 3FGA: 5 (3 Times) OR: 3 (2 Times)

DR: 9 (WAS 9/4/20) TR: 10 (WAS 9/4/20) STL: 4 (CON 8/8/20)

AST: 6 (CON 8/14/20)

HAHLEAH COPPER

WNBA CAREER NOTES

Originally drafted by the Washington Mystics with the seventh overall pick in the 2016 WNBA Draft.

Appeared in 153 career games, making 37 starts over the course of her first five seasons...22 of those 37 starts came in the 2020 WNBA season...Averaging 7.9 PPG (.437 FG%, .353 3P%, .775 FT%), 2.7 RPG, 1.0 SPG.

2020 (Chicago)

Appeared in each game of the 2020 season, making 22 starts

Was one of three Sky players to start in every game (Vandersloot, Quigley)

Averaged career-highs in PPG (14.8), RPG (5.5), SPG (1.0) and APG (2.1)

Shot a career-best 49.6% from the field

Scored 20+ points on three separate occasions, the most in a single season in her career

Scored in double figures in 20 of 22 games

Averaged 31.3 MPG, a career-high and second on the Chicago Sky

Recorded a career-high four steals against Connecticut (8/8)

Produced a career-best six assists vs. Connecticut (8/14) Posted a career-high 26 points against Indiana (8/22) Played a career-high in minutes (37) against Los Angeles (9/6)

2019 (Chicago)

Played all 34 games for the Sky off the bench in 2019 Averaged 6.7 points, 1.9 rebounds and 14.8 minutes per game

Scored in double-figures on seven different occasions In playoff play, she averaged nine points per game and 75 percent shooting, including 16 points in the Sky's second-round competition against the Las Vegas Aces on Sept 15

2018 (Chicago)

Started in 2 out of 31 games played

Ranked third on the team in three-point percentage (37.5 percent)

Scored a career high 23 points in July 20 win against Dallas

2017 (Chicago)

Acquired by the Sky in a February 2017 trade with the Washington Mystics

Started in 10 out of 34 games played Ranked sixth on team in scoring with 6.7 point per game In games started, Copper averaged 10.5 points, 2.4 rebounds, 50 percent shooting, and 20.5 minutes per game

2016 (Washington)

Drafted No. 7 overall by the Washington Mystics in the 2016 WNBA Draft

Started in 3 out of 30 games played

Ranked ninth on team in scoring with 6.2 points per game Ranked fourth on team in rebounds with 3.1 per game Finished the season first overall in three-point field goal percentage (.467) and sixth overall in field goal percentage (.471)

INTERNATIONAL

2020-21: Elitzur Ramla I Israel

2019–20: InvestinTheWest Enea Gorzow Wielkopolski | Poland

Earned FIBA's Top Performer honors and was voted MVP when she dropped 33 points, 11 rebounds, two assists and grabbed four steals to kick start her team's EuroCup campaign

2018–19: OGM Orman Genclik Ankara | Turkey 2016–17: Castor Braine | Belgium

COLLEGE (Rutgers University)

Ranked No. 3 on Rutgers' career points chart behind only future WNBA stars Cappie Pondexter and Sue Wicks Fourth Scarlet Knight woman to top 1,800 career points 2015 (Senior)

All-Big Ten First Team pick (coaches and media)
One of 20 named to the Drysdale Award Watch List as nation's top player.

Scored in double figures in 30 games.

2014 (Junior)

Second Team All-Big Ten (coaches and media) after being Rutgers' leading scorer for second straight season Was 7th in Big Ten in scoring. reached double-figure scoring in all but four contests; led Scarlet Knights in scoring in 15 games.

2013 (Sophomore)

Named WNIT's Most Valuable Player and First Team All-American Athletic Conf. Excelled twice against eventual NCAA champ UConn, putting up 20 and 22-pt. efforts vs. Huskies.

2012 (Freshman)

Named to BIG EAST All-Freshman Team.

PERSONAL:

Kahleah Copper (born August 28, 1994) is a guard/forward for the Chicago Sky. She played college basketball at Rutgers. A McDonald's All-American prep player at Philadelphia's Prep Charter, she chose Rutgers in order to be closer to mom, Leticia, who was undergoing treatment for breast cancer.

DIAMOND DESHIELDS

6' 1"

172_{lbs}

3/5/95

TENNESSEE



BLK: 1 (LVA 7/26/20) MIN: 25 (LAS 7/28/20)

QUICK FACTS

- » Daughter of former Tennessee Track & Field All-American Tisha DeShields and MLB second baseman Delino DeShields
- » One of two former Tennesee Lady Volunteers to play for the Chicago Sky (Candace Parker)

WNBA REGULAR SEASON STATISTICS

Season	Team	G	GS	MIN	FGM-	3PM-	FTM-	OREB	DREB	REB	AST	STL	BLK	TO	PF	PTS
					А	А	А									
2018	CHI	34	33	967	166-391	40-122	117- 140	37	130	167	74	37	10	70	74	489
2019	CHI	34	34	1027	192-481	50-158	117- 140	29	158	187	82	43	14	74	92	551
2020	CHI	13	0	224	36-83	3-18	14-18	3	20	23	20	12	1	30	27	89
Career		81	67	2218	394-955	93-298	248- 298	69	308	377	176	92	25	174	193	1129

WNBA PLAYOFF STATISTICS

Season	Team	G	GS	MIN	FGM-	3PM-	FTM-	OREB	DREB	REB	AST	STL	BLK	TO	PF	PTS
					А	А	А									
2019	CHI	2	2	66	17-39	4-12	10-12	1	9	10	4	1	2	1	2	48
Career		2	2	66	17-39	4-12	10-12	1	9	10	4	1	2	1	2	48

CAREER REGULAR SEASON HIGHS

MIN: 38 (WSH 7/13/18)

DIAMOND DESHIELDS HIGHS (CAREER)

PTS: 30 (CON 9/6/19) BLK: 2 (3 Times)

FGM: 11 (4 Times)

FGA: 24 (ATL 6/27/18) 3FGM: 5 (4 Times)

3FGA: 10 (LVA 8/18/19) Or: 4 (WSH 6/5/19) Dr: 12 (ATL 8/3/19) <u>Tr: 12 (</u>ATL 8/3/19)

STL: 5 (MIN 8/7/18) <u>AST:</u> 8 (DAL 7/20/18) DIAMOND DESHIELDS HIGHS (2020)

PTS: 14 (CON 8/8/20) FGM: 6 (CON 8/8/20)

FGA: 9 (4 Times)
3FGM: 1 (3 Times)
3FGA: 4 (2 Times)
OR: 1 (3 Times)

DR: 3 (3 Times) TR: 3 (5 Times) STL: 3 (MIN 7/30/20)

STL: 3 (MIN 7/30/20) AST: 5 (2 Times)

DIAMOND DESHIELDS

WNBA CAREER HIGHLIGHTS

Appeared in 81 games with 67 starts over the course of her first three seasons, all with the Chicago Sky...Averaging 13.9 PPG (.413 FG%, .832 FT%, .312 3P%), 4.7 RPG, 2.2 APG, 1.1 SPG WNBA All-Star in 2019, WNBA All-Star Skills Challenge Competition Champion in 2019, All-WNBA Second Team in 2019, WNBA All-Rookie Team in 2018

WNBA All-Star (2019) WNBA All-Star Skills Challenge Champion (2019) All-WNBA Second Team (2019) WNBA All-Rookie Team (2018)

2020 (Chicago)

Made 13 appearances over the course of the 22-game season Scored 14 points on 6-8 shooting against Connecticut (8/8)

2019 (Chicago)

Sky's leading scorer, recording career-highs in PPG (16.2), RPG (5.5) and APG (2.4)

Surpassed the 20-point mark a total of 11 times; nine times in regular season play and in both of the Sky's playoff appearances

Started in all 34 regular season competitions for the Skv.

Celebrated her 1,000th WNBA career point in her sophomore season when she poured in a career-high 30 points on Sept. 6 against the Connecticut Sun at Mohegan Sun Arena Led the WNBA in fast-break points per game with 3.8

Finished 8th in scoring in the WNBA Scored in double-figures in 30 of 34 games, including last 24 consecutive games of the season Beat Connecticut's Jonquel Jones to win Skills Competition at the 2019 WNBA All-Star Game

2018 (Chicago)

Drafted No. 3 overall by the Chicago Sky in the 2018 WNBA draft Started 33 out of 34 games played Ranked second on the team in points per game (14.4) and rebounds per game (4.9)
Recorded double-digit scoring on 23 occasions
Made history when she poured in a career-high
28 points, the highest-scoring regulation
performance by a rookie in franchise history
Earned first career double-double (23 points, 11 rebounds) on June 27 vs. Atlanta

INTERNATIONAL

2019-20: Family Wuber Schio (Italy) 2018-19: Shanxi Flame (China) 2017-18: Cukurova (Turkey)

COLLEGE

2017-18 - Opted to forgo her senior year of NCAA eligibility, leaving Tennessee to play professionally in Turkey, where she became Cukurova's leading scorer 2016–17 | Junior (University of Tennessee) Named to the 2017 Coaches All-SEC First team and AP All-SEC Second Team Led Tennessee and ranked No. 5 in the SEC in scoring (14.4 PPG) Scored 1,000th point as a Lady Vol in first-round win over Dayton in NCAA Tournament 2015–16 | Sophomore (University of Tennessee) Named to NCAA Sioux Falls Regional All-Tournament Team after helping Tennessee advance to the Sweet 16 and Elite Eight All-SEC Team Led team in scoring (14.3 PPG), steals (1.6), and three-pointers made (36) Scored in double-digits 28 times 2014–15 | Freshman (University of North Carolina) All-ACC First Team All-Freshman Team

PERSONAL

Diamond DeShields (born March 5, 1995) is a guard for the Chicago Sky. She played college basketball at Tennessee. She is the daughter of Tisha and Delino DeShields. She has two brothers, Delino Jr. and D'Angelo, and two sisters, Denim and Delaney. Her mother was an All-American track & field athlete (heptathlon, 1991) at Tennessee. Her father played 13 years of Major League Baseball with stints in Montreal, LA (Dodgers), St. Louis, Baltimore and Chicago (Cubs). Her brother, Delino, Jr., was selected by the Houston Astros with the No. 8 overall pick in the 2010 MLB draft.

STEFANIE DOLSON

6' 5"

235_{lbs}

1/8/92

UCONN



QUICK FACTS

- » Originally drafted by the Washington Mystics with the sixth overall pick in the 2014 WNBA Draft
- » Is one of four players to be in her fifth season or more with the Chicago Sky
- » Two-time WNBA All-Star (2015, 2017)

WNBA REGULAR SEASON STATISTICS

Season	Team	G	GS	MIN	FGM-	ЗРМ-	FTM-	OREB	DREB	REB	AST	STL	BLK	TO	PF	PTS
					А	А	Α									
2014	WAS	34	1	627	87-177	0-3	30-37	31	118	149	42	12	37	58	91	204
2015	WAS	34	33	841	148-299	10-21	54-62	49	143	192	53	16	36	63	98	360
2016	WAS	34	31	765	119-247	9-30	70-83	48	111	159	38	13	32	39	88	317
2017	CHI	33	33	968	194-346	31-71	60-69	42	151	193	85	18	43	81	120	479
2018	CHI	27	25	745	107-229	18-52	30-32	20	104	124	81	15	24	48	81	262
2019	CHI	34	34	850	121-233	30-83	44-49	41	148	189	75	21	34	66	125	316
2020	CHI	15	8	273	35-71	12-32	14-19	11	41	52	25	6	13	15	48	96
Career		211		5069	811- 1602	110- 292	302- 351	242	816	1058	399	101	219	370	651	2034

WNBA PLAYOFF STATISTICS

Season	Team	G	GS	MIN	FGM-	ЗРМ-	FTM-	OREB	DREB	REB	AST	STL	BLK	TO	PF	PTS
					Α	А	А									
2014	WAS	2	0	38	3-10	0-0	4-4	1	2	3	1	0	2	5	7	10
2015	WAS	3	3	66	12-25	0-2	3-4	3	13	16	3	1	4	1	7	27
2019	CHI	2	2	56	12-20	4-7	1-1	4	10	14	6	1	2	2	8	29
2020	CHI	1	0	16	1-4	0-2	0-0	0	2	2	3	0	1	0	2	2
Career		8	5	176	28-59	4-11	8-9	8	27	35	13	2	9	8	24	68

STEFANIE DOLSON

CAREER REGULAR SEASON HIGHS

STEFANIE DOLSON HIGHS (CAREER)

PTS: 29 (PHO 7/28/17)

BLK: 5 (2 Times)
MIN: 44 (2 Times)

FGM: 13 (PHO 7/28/17) FGA: 21 (PHO 7/28/17) 3FGM: 6 (PHO 6/1/17) 3FGA: 7 (2 Times)

OR: 7 (WSH 5/24/17) DR: 12 (NY 7/9/15) TR: 13 (NY 7/9/15)

STL: 3 (2 Times) AST: 9 (DAL 8/30/17) STEFANIE DOLSON HIGHS (2020)

PTS: 11 (LVA 8/18/20) FGM: 5 (PHX 8/12/20)

FGA: 11 (LVA 8/18/20) 3FGM: 3 (LVA 8/18/20) 3FGA: 7 (LVA 8/18/20)

OR: 2 (3 Times)
DR: 7 (PHX 8/12/20)
TR: 9 (PHX 8/12/20)
STL: 2 (2 Times)
AST: 5 (ATL 8/16/20)

BLK: 4 (NY 8/20/20) MIN: 28 (LVA 8/18/20)

CAREER HIGHLIGHTS

Originally drafted by the Washington Mystics with the sixth overall pick in the 2014 WNBA Draft

Is one of four players to be in her fifth season or more with the Chicago Sky

Appeared in 211 games with 165 starts over the course of her first seven seasons, 100 of which have come with the Chicago Sky...Averaging 9.6 PPG (.506 FG%, .860 FT%, .377 3P%), 5.0 RPG, 1.9 APG, 1.0 BPG

2x WNBA All-Star (2017, 2015)

2020 (Chicago)

Started in eight of 15 games in which she appeared Shot at least 49.0% from the floor for the third time in her last four seasons Recorded a perfect 5–5 shooting night against Phoenix (8/12), producing 10 points Scored 11 points vs. Las Vegas (8/18)...Played a season-high 28 minutes against the Aces

2019 (Chicago)

Started in all 34 games for the Sky Averaged 9.3 points, 2.2 assists, 5.6 rebounds and 25 minutes per game Ranked 4th in WNBA in FG% (51.9) Dolson's 30 three-point field goals were second-most of her career

2018 (Chicago)

Started 25 of 27 games played Ranked No. 15 in the WNBA and second on the team in blocks per game Third on the team for assists per game averaging 3.0 Shot 93.8 percent from the free throw line Averaged 9.7 points and 4.6 rebounds per game

2017 (Chicago)

Ranked No. 3 in the WNBA in 3-point percentage (43.7%)
Started all 33 games played
Averaged 14.5 points, 2.6 assists and 5.8
rebounds per game
Finished the season with a 56.1 field goal percentage

2016 (Washington)

Started in 31 out of 34 games Ranked third on the team in scoring with 9.3 points per

game

Ranked second on the team in rebounds with 4.7 per game

Finished the season fifth in minutes played per game (22.5), fourth in field goal percentage (.495) and ranked first in blocks (1.06) amongst all sophomores

2015 (Washington)

Started in 33 out of 34 games played Ranked third on team in scoring with 10.6 points per game

Ranked third on the team and first amongst sophomores in rebounds per game, pulling down 5.6 per contest

Finished fifth in minutes (24.7), tied for first in field goal percentage (.495) and ranked first in blocks (1.06) amongst all sophomores

2014 (Washington)

Played in all 34 games, starting in one Averaged 18.4 minutes per game and 6.0 points per game Shot .811 from the free throw line, led team with 1.09

blocks per game

STEFANIE DOLSON

INTERNATIONAL

2020–21: Familia Basket Schio (Italy) 2019–20: Hebei Win Power (China) 2018–19: Henan Yichuan (China)

2017–18: Napoli (Italy) 2016–17: Sichuan (China) 2015–16: Edirne (Turkey) 2014–15: Moscow (Russia)

COLLEGE

A 2012–13 WBCA/State Farm All-America Team selection, Dolson also earned a spot on USBWA All-America Team and the AP All-America Third Team

Named to the 2012-13 All-BIG EAST First Team and entered the 2013-14 season with three All-BIG EAST Tournament selections

Member of the 2010-11 All-BIG EAST Freshman Team, Dolson had twice been named to the NCAA

Tournament All-Regional Team
Selected to the 2012 All-Kingston Re

Selected to the 2012 All-Kingston Regional team and to the 2013 All-Bridgeport Regional squad Entered the 2013-14 season seventh on UConn's all-time blocked shots list with 161 career rejections

Dolson's 58 blocks in 2012–13 marked the fifthmost of any junior in UConn history
Ranked fourth on UConn's all-time field goal
percentage list at .598 after shooting .593 percent
from the field in 2012–13, which marked the
second-highest field goal percentage in the
country Became the 36th member of UConn's
1,000-point list in 2012–13

PERSONAL

Stefanie Dolson (born January 8, 1992) is a center for the Chicago Sky. She played college basketball at the University of Connecticut and majored in communication sciences. She is the daughter of Krystal and Steve Dolson.


SHYLA HEAL

5' 6"

TBD

9/19/01

Australia



QUICK FACTS

- » Originally drafted by the Chicago Sky with the eighth overall pick in the 2021 WNBA Draft
- » Father Shane played profesionally in Australia, U.S.A (NBA), Greece
- » Youngest player ever to make the official Chicago Sky roster (19) 2020 (Townsville Fire)
- Averaged 16.7 PPG, which put her among the top five in the Australian league in scoring...ranked ahead of current WNBA players Leilani Mitchell (Washington Mystics) and Ezi Magbegor (Seattle Storm)
- Earned Australian Women's Basketball League Youth Player of the Year honors
- · Member of the 2020 All-WNBL Second Team
- Scored 30 points against Southside Flyers (WNBL Champion for 2020) in the WNBL semi-finals.

RUTHY HEBARD

6' 4"

190_{lbs}

4/28/98

Oregon



QUICK FACTS

- » Led Chicago Sky in field goal percentage as a rookie
- » Born in Chicago and moved to Fairbanks, Alaska as a child
- » Winner of gold medal in the 2019 & 2018 USA Basketball Women's three-on-three National Championship

WNBA REGULAR SEASON STATISTICS

Season	Team	G	GS	MIN	FGM-	ЗРМ-	FTM-	OREB	DREB	REB	AST	STL	BLK	TO	PF	PTS
					А	А	А									
2020	CHI	22	6	320	58-85	0-0	9-12	18	68	86	7	10	8	15	35	125
Career		22	6	320	58-85	0-0	9-12	18	68	86	7	10	8	15	35	125

WNBA PLAYOFF STATISTICS

Season	Team	G	GS	MIN	FGM- A	3PM- A	FTM- A	OREB	DREB	REB	AST	STL	BLK	TO	PF	PTS
2020	CHI	1	1	18	2-4	0-0	0-0	0	2	2	0	0	1	2	2	4
Career		1	1	18	2-4	0-0	0-0	0	2	2	0	0	1	2	2	4

CAREER REGULAR SEASON HIGHS

RUTHY HEBARD HIGHS (CAREER)

PTS: 22 (DAL 9/11/20)

FGM: 9 (DAL 9/11/20)

FGA: 12 (DAL 9/11/20)

3FGM: N/A

3FGA: N/A

OR: 3 (SEA 8/10/20) DR: 11 (IND 8/31/20) TR: 11 (IND 8/31/20) STL: 3 (SEA 8/29/20)

AST: 2 (DAL 9/11/20)

BLK: 2 (2 Times)

MIN: 32 (DAL 9/11/20)

RUTHY HEBARD HIGHS (2020)

PTS: 22 (DAL 9/11/20) FGM: 9 (DAL 9/11/20)

FOINI. 3 (DAL 3/ 1 1/20)

FGA: 12 (DAL 9/11/20)

3FGM: N/A 3FGA: N/A

OR: 3 (SEA 8/10/20) DR: 11 (IND 8/31/20) TR: 11 (IND 8/31/20) STL: 3 (SEA 8/29/20) AST: 2 (DAL 9/11/20) BLK: 2 (2 Times)

MIN: 32 (DAL 9/11/20)

RUTHY HEBARD

2020 (Chicago)

Made six starts during her rookie campaign, appearing in all 22 games for Chicago Shot a team-best 68.2% from the field Recorded a shooting percentage of 50% or better in 18 games

Averaged 5.7 PPG, 3.9 RPG and shot 75.0% from the free throw line

Became first Sky rookie to record a doubledouble in a game since Diamond DeShields did so in 2018

Posted 12 points and 11 rebounds against Indiana (8/31)...One of only nine players in Chicago Sky history to produce a double-double as a rookie Scored a career-high 22 points with eight rebounds in regular season finale against Dallas (9/11)

INTERNATIONAL

2020-21: Nesibe Aydin (Turkey)

COLLEGE

- » Oregon and Pac-12 all-time leader in career field-goal percentage (65.1).
- » Oregon all-time leader in career field goals made (987).
- » NCAA record-holder for consecutive field goals made (33).
- » No. 2 in Oregon history in points (2,368), double-figure scoring games (123) and games played (144).
- » No. 3 in Oregon history in rebounds (1,299) and No. 5 in double-doubles (55).
- » One of only five UO players ever to surpass
- 2,000 career points and 1,000 career rebounds.
- » 51 career games of 20 points or more, five with 30 points or more.
- » 60 career double-figure rebounding games.

PERSONAL

Ruthy Hebard (born April 28, 1998) is a forward for the Chicago Sky. She played college basketball at Oregon. Hebard was selected by the Sky with the eighth overall pick in the 2020 WNBA Draft. Born in Chicago, Hebard was adopted and moved to Fairbanks, Alaska as a child. She is a two-time USA Today Alaska Player of the Year (2015, 2016).

ASTOU NOOUR-FALL

6' 5"

162_{lbs}

8/22/94

Gran Canaria/ Spain



BLK: 2 (LVA 8/2/20)

MIN: 23 (CHI 9/11/20)

QUICK FACTS

- » Born in Dakar, Senegal and moved to Las Palmas, Canary Islands at the age of 14
- » Member of the Chicago Sky from 2018-19
- » Winner of silver medal while competing for Spain at the 2016 Rio de Janeiro Olympics

WNBA REGULAR SEASON STATISTICS

						/ 										
Season	Team	G	GS	MIN	FGM	3PM-	FTM-A	OREB	DREB	REB	AST	STL	BLK	TO	PF	PTS
					-A	А										
2014	SAN	8	0	35	8-19	1-3	0-0	4	5	9	0	0	2	3	4	17
2016	SAN	30	9	446	65-164	21-61	29-35	25	70	95	12	13	26	16	48	180
2018	CHI	22	9	255	37-78	7-22	20-26	23	31	54	7	5	10	11	32	101
2019	CHI	21	11	368	58-118	14-33	13-18	30	58	88	14	1	0	14	36	143
2020	DAL	13	7	151	20-57	6-25	0-0	13	25	38	6	3	6	6	29	46
Career		94	36	1255	188-	49-	62-79	95	189	284	39	31	58	50	149	487
					436	144										

WNBA PLAYOFF STATISTICS

Season	Team	G	GS	MIN	FGM-A	ЗРМ-	FTM-	OREB	DREB	REB	AST	STL	BLK	TO	PF	PTS
						Α	А									
2014	SAN	1	0	0	0-0	0-0	0-0	0	0	0	0	0	0	0	0	0
2019	CHI	2	2	51	14-21	3-6	2-3	6	11	17	2	3	2	3	8	33
Career		3	2	51	14-21	3-6	2-3	6	11	17	2	3	2	3	8	33

CAREER REGULAR SEASON HIGHS

BLK: 5 (NY 6/11/16)

MIN: 35 (CON 9/6/19)

ASTOU NDOUR HIGHS (CAREER)

PTS: 20 (ATL 9/13/16)

FGM: 7 (5 Times) FGA: 14 (2 Times)

3FGM: 3 (2 Times)

3FGA: 5 (3 Times) OR: 6 (2 Times)

DR: 8 (ATL 8/20/19)

TR: 10 (3 Times)

STL: 3 (3 Times)

AST: 3 (WAS 8/23/19)

ASTOU NDOUR HIGHS (2020)- WITH DALLAS

PTS: 9 (LVA 8/2/20)

FGM: 4 (2 Times)

FGA: 10 (2 Times)

3FGM: 2 (NY 7/29/20)

3FGA: 5 (2 Times)

OR: 3 (2 Times)

DR: 6 (SEA 8/14/20) TR: 8 (SEA 8/14/20)

STL: 2 (CHI 9/11/20)

AST: 2 (2 Times)

ASTOU NOOUR-FALL

2020 (Dallas)

Averaged 3.5 points and 2.9 rebounds per game in 13 games played.

2019 (Chicago)

Career-highs in nearly every category including PPG, RPG, FG% and MPG
Missed 13 games early in the season while competing for Spain in the EuroBasket
Championship, where she was named MVP and Spain won the championship.
Became a starter after Lavender went down to an injury for the season
As a starter, averaged 10.7 PPG on 50% FG shooting and 42.3% shooting from three, and 7.1 RPG while playing 26.2 minutes
Averaged 16.5 PPG on 66.7% shooting in the playoffs

2018 (Chicago)

In 2018, Ndour competed in three leagues across two countries

Selected to Eurobasket.com's All-World Cup First Team, All-Italian A1 Second Team, and the All-Bosmans Team. She was also the recipient of Eurobasket.com Honorable Mention for the second year in a row

Tied career high seven defensive rebounds on June 17

Recorded a career high six offensive rebounds on June 27

Started nine games of 22 games played Averaged 4.6 points and 2.5 rebounds per game

2016 (San Antonio)

Recorded a career-high five blocks vs. New York (6/11)

Started 9 games of 30 games played Scored a career high 20 points vs. Atlanta (9/13) Played a career high 34 minutes vs. Minnesota (9/11)

2014 (San Antonio)

Drafted No. 16 overall in the 2014 WNBA draft by the San Antonio Stars Recorded the first three-point field goal of her career vs. Minnesota (8/15) Recorded her first career block vs. Indiana (7/26)

INTERNATIONAL

2019-20: Dynamo Kursk (Russia)

2018–19: Cukurova Basketbol Mersin (KBSL – Turkey)

2017-18: Passalacqua Spedizioni Ragusa (Italy)

Played 34 games

Averaged 14.9 points, 6.9 rebounds, and 1.0

blocks per game

All Italian A1 2nd Team

2016–17: Passalacqua Spedizioni Ragusa (Italy)

Played 25 games

Averaged 14.3 points, 8.2 rebounds, and 1.1

blocks per game

All Italian A1 2nd Team

2015-16: Perfumerias Avenida (Spain)

Started all 31 games for the team

Ranked third on her team in scoring with 10

points per game

Led team in rebounds with 6.8 per game Led team in blocks with one per game

2015–16: Perfumerias Avenida (EuroCup)

Ranked second on her team with 11.3 points per game

Led team in total rebounds with 8.1 per game Led team in blocks, averaging just shy of one per game (0.9)

2014-15: Fenerbahce (Turkey)

Ranked fifth on her team in scoring with 8.6 points per game

Tied for fourth on the team in total rebounds per game (4.7)

Had the third best shooting average from the field on the team (54.3 percent)

Averaged 0.5 steals per game

2014-15: Fenerbahce (EuroLeague)

Played in 14 games

Led team in three-point shooting, hitting 44.4 percent of her shots from behind the arc Ranked fifth on her team in field goal shooting percentage (48.4 percent) and fifth in points per

game (9.6)

2013-14: Gran Canaria (Spain)

Finished second on her team in points with 17.3 per game, only trailing Brittany Chambers Ranked second on team in minutes played (36.2)

Second on team in field goal percentage, shooting 52 percent

Led team in rebounds and blocks with 13.1 and 1.6 per game, respectively

2012-13: Gran Canaria (Spain)

Averaged 14.5 points per game, good for second on the team

Made 52.4 percent of her shots from the field Averaged 7.6 rebounds per game and 0.7 steals per game

5' 10" 142_{tbs}

6/20/86

DEPAUL



QUICK FACTS

- One of three players born in the Chicagoland area that plays for the Sky (Candace Parker, Ruthy Hebard)
- Married to Chicago Sky guard Courtney Vandersloot
- Chicago Sky's all-time leading scorer (achieved in 2020)

WNBA REGULAR SEASON STATISTICS

Season	Team	G	GS	MIN	FGM -A	3PM- A	FTM-A	OREB	DREB	REB	AST	STL	BLK	TO	PF	PTS
2008	PHX	14	0	100	13-39	2-11	1-2	6	5	11	4	6	1	6	9	29
2009	PHX	6	0	32	3-8	2-4	2-2	1	4	5	1	0	0	5	6	10
2010	TOT	7	0	43	6-12	2-4	6-8	0	2	2	1	2	1	3	4	20
2011	SEA	7	0	14	1-5	0-1	2-2	1	3	4	1	2	1	1	1	4
2013	CHI	34	0	318	48-152	17-54	16-18	7	17	24	24	12	4	20	23	129
2014	CHI	34	1	843	144- 324	41- 106	51-58	14	60	74	74	23	7	62	57	380
2015	CHI	32	7	720	140- 325	36- 106	38-46	10	46	56	56	13	17	45	41	354
2016	CHI	34	0	604	129- 274	30-82	34-38	4	25	29	29	17	5	37	35	322
2017	CHI	31	31	1000	191- 378	77- 179	50-56	9	92	101	101	24	17	73	62	509
2018	CHI	32	32	951	183- 393	73- 174	54-63	10	67	77	77	22	10	66	58	493
2019	CHI	34	34	972	171- 347	80- 181	47-54	13	88	101	101	27	7	46	61	469
2020	CHI	22	22	631	129- 288	46- 133	34-37	6	57	63	63	14	6	28	31	338
Career		287	127	6228	1158- 2545	406- 1035	335- 384	81	466	547	534	161	76	392	388	3057

WNBA PLAYOFF STATISTICS

Season	Team	G	GS	MIN	FGM-A	3PM-	FTM-	OREB	DREB	REB	AST	STL	BLK	TO	PF	PTS
						А	А									
2011	SEA	1	0	4	0-1	0-1	0-0	0	0	0	0	0	0	0	1	0
2013	CHI	2	0	25	2-8	1-2	0-0	0	0	0	3	0	0	1	2	5
2014	CHI	9	0	231	40-97	13-38	35-39	5	19	24	19	3	5	23	16	128
2015	CHI	3	0	81	23-39	7-16	1-1	2	5	7	8	0	0	4	5	54
2016	CHI	5	0	66	10-24	3-10	5-5	1	4	5	7	1	0	3	2	28
2019	CHI	2	2	57	9-21	1-8	2-2	0	9	9	10	2	1	3	6	21
2020	CHI	1	1	28	7-9	1-3	4-4	0	0	0	0	0	0	1	1	19
Career		23	3	492	91-199	26-78	47-51	8	37	45	47	6	6	35	23	255

CAREER REGULAR SEASON HIGHS

BLK: 3 (3 Times)

MIN: 46 (DAL 7/16/17)

ALLIE QUIGLEY HIGHS (CAREER)

PTS: 29 (2 Times) FGM: 12 (ATL 7/13/14)

FGA: 23 (LAS 9/6/20) 3FGM: 6 (3 Times) 3FGA: 13 (2 Times)

OR: 2 (14 Times) DR: 7 (NY 7/30/17)

TR: 7 (4 Times) STL: 4 (2 Times) AST: 9 (SAN 8/10/17) ALLIE QUIGLEY HIGHS (2020)

PTS: 29 (NY 8/25/20) FGM: 9 (2 Times)

FGA: 23 (LAS 9/6/20) 3FGM: 5 (LAS 9/6/20) 3FGA: 13 (LAS 9/6/20)

OR: 2 (PHX 8/6/20) DR: 5 (NY 8/20/20) TR: 5 (NY 8/20/20) STL: 2 (CON 8/8/20)

AST: 5 (2 Times)

BLK: 2 (2 Times)

MIN: 38 (LAS 9/6/20)

WNBA CAREER HIGHLIGHTS

3x WNBA All-Star (2017, 2018, 2019)

2x WNBA Sixth Woman of the Year (2014, 2015) 2x WNBA All-Star 3-Point Contest champion (2017, 2018)

Set a record for most shots made in an All-Star three-point competition across both the NBA and WNBA (29 points), sinking 20 of 25

2020 (Chicago)

Became Sky's all-time leading scorer during the game against Minnesota (9/2), surpassing Sylvia Fowles

Appeared and started in all 22 games for Chicago...2020 marked the fourth straight year where Quigley started in every game in which she appeared in

Averaged at least 15.0 PPG for the third time in her last four seasons...Also led Chicago in scoring for the third time in the last four years

Shot a career-high 91.9% from the free throw line... Made 26 consecutive free throws between game vs. Phoenix (8/12) and against Los Angeles (9/6) Finished fourth in WNBA in free throw percentage and tied for fourth in three-pointers made (46) Scored in double figures in 20 of 22 games, joining teammate Kahleah Copper as the only other Sky player to do so

Tied her career-high of 29 points against New York (8/25)

Scored 20+ points on five different occasions

2019 (Chicago)

Led the WNBA with 70 three-point field goals, the first Sky player to lead the league in this category and the first player not named Taurasi, Latta or Moore to lead the league since 2002 Led the league in fast-break points per game with 3.8

Finished 2nd on team in scoring (13.8 PPG) and shooting (49.3%)

Second best shooting percentage of her career (behind 50.5% in 2017)

Best three-point shooting percentage of her career (44.2% – 2ndbest in the WNBA behind Alysha Clark of Seattle – 48.1%)

2018 (Chicago)

Led the team in points per game with 15.4 Led the team in 3-point percentage and ranked No. 7 in the WNBA (42.0%)

Started in all 32 games played

Fourth on the team for assists per game with 2.5 Scored in double-digits 24 times this season and in 10 of those games she recorded over 20 points

2015 (Chicago)

Started seven of 32 games in which she appeared for the Sky

Averaged 11.1 points per game (fourth on the team) Had a season high 23 points in 7/21 win over Atlanta

18 double-digit scoring games

Won her second straight Sixth Woman of the Year Award on 9/17.

Appeared in all three Sky playoff games Second on the team with 18.0 points per game during the playoffs

Led the team with 22 points in game one playoff win over Indiana.

2014 (Chicago)

Was named the 2014 WNBA Sixth Woman of the Year

Made her first career start against the Seattle Storm on 6/10

Set career highs for points (27), rebounds (5), field goals made (12) and field goals attempted (22) at Atlanta on 7/13

Earned WNBA Eastern Conference Player of the Week honors for Week 12 (8/4-8/10) after scoring 17+points off the bench in three straight games Reached new career high in three pointers made with three five times in 2014... Scored 10+ points a team-high 21 times during the 2014 season Led the Sky in scoring a team-high 9 times. Appeared in all nine Sky playoff games Third on the team with 14.2 points per game during

Third on the team with 14.2 points per game during the playoffs

Second on the team with 2.1 assists per game during the playoffs

Had 24 points in Sky's conference finals clinching win over Indiana.

2013 (Chicago)

Played in 34 games in her first season with the Sky Scored a then-career high with 14 points and three rebounds on 6/7

Averaged 3.8 points on the year. Appeared in both Sky playoff games and averaged 2.5 points in 12.5 minutes per game.

2011 (Seattle)

Signed by the Storm to a seven-day contract on 8/1 Saw action in seven games

Appeared in one playoff game for Seattle and saw four minutes of action

2010 (Indiana, San Antonio)

Played four games with the Indiana Fever Played three with the San Antonio Silver Stars

2009 (Phoenix)

Made a total of six appearances for the Phoenix Mercury, including a season-high nine-minute stint at Sacramento on June 12 Waived by the Mercury on July 14

2008 (Phoenix)

Originally drafted by Seattle with the 22nd pick of the second round Waived on May 8 by the Storm, signed by Phoenix three days later Made her professional debut in a 94–83 loss at Minnesota on May 31 Scored first points of her career against Connecticut on June 18 Recorded then-career highs of 11 points and five rebounds vs. Atlanta in her best game of the s eason on July 19

INTERNATIONAL

2020-21: UMMC Ekaterinburg (Russia)
2019-20: UMMC Ekaterinburg (Russia)
2018-19: Famila Wuber Schio (Italy)
2017-18: Galatasaray (Turkey)
2017: Fenerbahce SK (Turkey)
2015-16: Fenerbahce SK (Turkey)
Team won Turkish Cup
Quigley won Turkish Cup MVP
Team also won bronze medal in Euroleague play

2014–15: Wisla Krakow (Poland) Team won PLKK and made it to Euroleague group stage

2012–13: Pecs 2010 (Hungary)
Obtained Hungarian citizenship
Led team to a third–place finish in the league
Played for Hungarian national team in their
qualifying rounds for the 2013 EuroBasket
Championships

2010–11: Pecs 2010 (Hungary) Hungarian championship and Hungarian Cup.

2009-10: Pecs 2010 (Hungary)

2008-09: Mersin Buyuksehir Belediyesi SK (Turkey)

COLLEGE

One of just four players in DePaul Blue Demons' history to score over 2,000 points in her career Averaged a team-leading 19.4 points per game as a senior and is third on the all-time career list with 2,078 points

Named to the 2008 All-Big East second team Big East Academic All-Star

DePaul in 2009–10. Her brother Ryan was a pitcher on the baseball team at Saint Xavier University. In December 2018, Quigley married Courtney Vandersloot, who also plays in the WNBA for the Chicago Sky.

CANDACE PARKER

6' 4"

184_{lbs}

4/20/86

TENNESSEE



QUICK FACTS

- » One of two former Tenneseee Lady Volunteers to play for the Chicago Sky (Diamond DeShields)
- » Was the first player in WNBA history to win Rookie of the Year and WNBA MVP in the same season

WNBA REGULAR SEASON STATISTICS

Season	Team	G	GS	MIN	FGM -A	3PM- A	FTM-A	OREB	DREB	REB	AST	STL	BLK	TO	PF	PTS
2008	LAS	33	33	1109	231- 442	11-26	137- 197	84	229	313	113	42	75	93	91	610
2009	LAS	25	24	815	131- 270	5-24	61-80	60	184	244	64	15	53	55	53	328
2010	LAS	10	10	335	81-162	3-12	41-56	19	82	101	22	10	22	32	18	206
2011	LAS	17	16	555	116- 227	18-43	64-87	21	125	146	47	21	27	33	34	314
2012	LAS	33	33	1014	228- 474	19-59	98-138	83	237	320	110	51	76	98	58	573
2013	LAS	31	31	889	208- 422	9-35	131- 172	44	225	269	117	40	57	71	42	556
2014	LAS	30	29	995	216- 461	19-62	132- 156	29	185	214	128	54	41	78	51	583
2015	LAS	16	16	551	116- 237	12-43	66-81	18	143	161	100	31	29	40	39	310
2016	LAS	34	34	1046	190- 430	42- 110	99-140	33	217	250	166	47	33	98	74	521
2017	LAS	33	33	1007	208- 435	45- 127	96-127	40	237	277	141	48	55	89	77	557
2018	LAS	31	30	949	198- 420	41- 119	118- 146	51	202	253	146	38	33	92	65	555
2019	LAS	22	22	571	89-211	16-60	53-67	24	116	140	76	23	17	54	39	247
2020	LAS	22	22	660	124- 243	19-48	57-78	37	177	214	101	26	27	64	51	324
Career		337	333	10,496	2136- 4434	259- 768	1153- 1515	543	2359	2902	1331	446	545	897	692	5684

WNBA PLAYOFF STATISTICS

Season	Team	G	GS	MIN	FGM-A	3PM- A	FTM- A	OREB	DREB	REB	AST	STL	BLK	TO	PF	PTS
2008	LAS	6	6	219	34-74	0-7	22-29	20	39	59	23	9	13	17	16	90
2009	LAS	6	6	211	38-71	1-4	31-44	21	43	64	10	5	11	10	23	108
2012	LAS	4	4	144	43-75	8-16	21-24	12	32	44	17	4	7	8	6	115
2013	LAS	3	3	112	32-59	0-9	13-19	9	17	26	4	3	3	6	5	77
2014	LAS	2	2	73	19-35	1-4	4-9	1	11	12	7	3	5	9	6	43
2015	LAS	3	3	115	23-55	7-18	16-19	6	26	32	14	7	4	11	6	69
2016	LAS	9	9	297	61-130	10-32	42-54	18	60	78	29	15	17	24	19	174
2017	LAS	8	8	272	46-108	9-37	34-38	9	64	73	41	20	16	26	32	135
2018	LAS	2	2	61	8-22	1-4	1-1	4	10	14	6	5	0	5	4	18
2019	LAS	4	4	94	18-33	4-12	2-6	3	21	24	14	4	8	7	7	42
2020	LAS	1	1	40	6-13	1-2	9-10	1	13	14	5	1	2	1	2	22
Career		48	48	1638	328-675	42-145	195- 253	104	336	440	170	76	86	124	126	893

CAREER REGULAR SEASON HIGHS

CANDACE PARKER HIGHS (CAREER)

PTS: 40 (HOU 7/9/08) FGM: 15 (HOU 7/9/08)

FGA: 28 (WAS 6/1/14) 3FGM: 5 (3 Times) 3FGA: 8 (3 Times) OR: 8 (PHX 9/13/09) DR: 17 (2 Times) TR: 20 (SAN 6/1/13) STL: 8 (IND 8/18/15)

AST: 11 (2 Times)

BLK: 9 (TUL 6/20/12)

MIN: 48 (2 Times)

CANDACE PARKER HIGHS (2020)- WITH LOS ANGELES PTS: 25 (SEA 9/4/20) BLK: 3 (3 Times)

FGM: 10 (CHI 9/6/20) FGA: 18 (LVA 8/7/20) 3FGM: 5 (SEA 9/4/20) **3FGA:** 6 (2 Times) **OR: 4 (2 Times)** DR: 13 (2 Times) TR: 17 (WSH 9/10/20) STL: 3 (CHI 7/28/20)

AST: 9 (MIN 8/9/20)

MIN: 38 (CON 8/28/20)

WNBA CAREER NOTES

Appeared in 337 games with 333 starts in 13 seasons, all of which had been with the Los Angeles Sparks...Averaging 16.9 PPG (.482 FG%, .761 FT%, .337 3P%), 8.6 RPG, 3.9 APG, 1.6 BPG, 1.3 SPG. Two-time Olympic Gold Medalist (2008, 2012) WNBA Most Valuable Player in 2008 & 2013 WNBA Champion with the Los Angeles Sparks in 2016...Named WNBA Finals MVP WNBA Defensive Player of the Year in 2020 ESPY for Best WNBA Player in 2017 Five-time WNBA All-Star (2011, 2013, 2014, 2017, 2018)...WNBA All-Star MVP (2013) Six-time All-WNBA First Team (2008, 2012, 2013, 2014, 2017, 2020)

Three-time All-WNBA Second Team (2009, 2015, 2018)

Two-time WNBA All-Defensive Second Team (2009, 2012)

WNBA Rookie of the Year (2008)

WNBA All-Rookie Team (2008)

Reached 1,300 total career assists and is the 14th all-time (2020).

Moved to 14th all-time in scoring and passed DeLisha Milton-Jones (2020).

Parker passed DeLisha Milton-Jones for 12th all-time in field goals made (2020).

2020 (Los Angeles):

Averaged 14.7 points, 9.7 rebounds, 4.6 assists, 1.2 steals, and 1.2 blocks per game.

Had 10 double-doubles in 22 games.

Parker had season highs of 25 points, 17 rebounds, 9 assists, 3 steals, and 3 blocks.

Was first in defensive rebounds and total rebounds league-wide.

Finished 5th league-wide in blocks with 27 total. Was first league-wide in rebounds per game. At 4.6 assists per game, Parker finished 7th league-wide in assists.

Finished 9th in blocks per game.

Parker was 6th in player efficiency rating leaguewide.

Was 4th in defensive rating and 3rd in defensive win shares.

Voted to the All-WNBA First Team for the 6th time in her career.

Was voted Player of the Week in Week 4 of the season.

2019 (Los Angeles):

Named WNBA player of the week twice, for the weeks of Aug. 4 and Sept. 3, making her second

All-Time in WNBA Player of the Week honors (26) behind Tina Charles (30)

Reached double-figures 13 times this season and posted four double-doubles

On Aug. 25, dished out five assists to put her at 1,209 career assists, becoming 15th all-time in the WNBA

Passed Taj McWilliams-Franklin for 15th all-time in field goals made in WNBA history on Aug. 29 Passed Swin Cash to earn 17th in All-Time Scoring with 5,123 career points on June 23

Started in all 22 appearances, missed 12 games due to injury

Averaged 42.2% from the field, 11.2 points, 6.4 rebounds, 3.5 assists and one steal per game Recorded her 18th career playoff double-double in Game 1 of the WNBA semifinals

Earned second all-time in playoff blocks (84), fifth all-time in playoff rebounds (426), tied for 13th all-time in playoff assists (165), seventh all-time in points (871) and 3rd in WNBA history for playoff steals (75)

2018 (Los Angeles):

Earned her fifth WNBA All-Star selection and was named one of two All-Star game captains Made the All-WNBA Second Team after appearing in 31 games and starting 30

Averaged of 17.9 points, 8.2 rebounds and 4.7 assists per game

Notched a season-high 34 points in a victory over the Las Vegas on July 15, a game in which she tied her career-high with five 3-pointers Scored her 5,000th career points in 2018 Averaged 9.0 points and 7.0 rebounds per game during the playoffs when the Sparks reached the second round

2017 (Los Angeles):

Played and started in 33 games, averaging 16.9 points, 7.4 rebounds and 4.3 assists per game Recorded the league's sixth triple-double against San Antonio on July 28

Earned her 1,000th career assist against Atlanta on Sept. 1

Finished fifth in the league in blocks, averaging 1.7 blocks per game

Registered double-figure performances in 31 of 33 games

Had 11 double-doubles on the season Awarded 2017 ESPY for Best WNBA Player Averaged 16.9 points, 9.1 rebounds and 5.1 assists during the playoffs, helping the Sparks reach backto-back WNBA Finals

2016 (Los Angeles):

Appeared and started in all 34 games, averaging 15.3 points, 7.4 rebounds, 4.9 assists and 1.3 steals per game Ranked ninth in the WNBA in points, third in assists, seventh in steals, seventh in total rebounds, and 10th in points per game

Turned in double-digit scoring games in 25 games, scored 20 or more in 10 games and 30 or more twice Recorded eight games of 10 or more rebounds, which led to six double-doubles on the year

Scored the 4,000th point of he career in the final game of the season against San Antonio on Sept. 16 Grabbed the 2,000th rebound of her career against Seattle on Sept. 11

Recorded the 300th steal of her career against Phoenix on Aug, 28

Blocked the 400th shot of her career against New York on July 3

Averaged 19.3 points and 8.7 rebounds per game to help the Sparks win the WNBA title

Poured in 28 points and 12 rebounds in the Game 5 win 76-75 against Minnesota on Sept. 28
Named the WNBA Finals Most Valuable Player

2015 (Los Angeles):

Averaged 19.4 points, 10.1 rebounds and 6.3 assists per game in 16 regular season games played First player in WNBA history to average at least 10.0 rebounds and 6.0 assists in a season Only WNBA player this season to average a double-

Recorded 12 double-doubles, which tied with forward/center Jantel Lavender for most in the WNBA this season

Only WNBA player this season to record at least 20 points and 10 assists in a game against Chicago on Aug.

Stole the ball eight times against Indiana on Aug. 18, which set a franchise record for most steals Scored a season-high 33 points against Tulsa on Sept. 6 Missed the first 16 games of the regular season due to rest

Averaged 23.0 points, 10.7 rebounds, 4.7 assists, 2.3 steals and 1.3 blocks during the playoffs
Tallied a double-double of 25 points and 10 rebounds for her ninth career playoff double-double on Sept. 20 in Game 2 of the Western Conference Semifinals against Minnesota

Recorded a double-double of 28 points and 13 rebounds for her 10th career playoff double-double on Sept. 22 in Game 3 of the Western Conference Semifinals against Minnesota

2014 (Los Angeles):

Started 29 of 30 games played and averaged 19.4 points, 4.3 assists, 1.8 steals, 1.4 blocks

Finished third in league in scoring average, fifth in assists per game, sixth in steals per game and fifth in blocks per game

Poured in a season-high 34 points by scoring 24 in the second half against Indiana on July 15

Scored a then season-high 32 points, grabbed 12 rebounds, added six assists and career-high six steals against Washington on June 1

Averaged 21.5 points and 6.0 rebounds in two playoff games against Phoenix

2013 (Los Angeles):

Named the WNBA Most Valuable Player

Started all 31 games played and averaged 17.9 points, 8.7 rebounds and 3.8 assists

Finished sixth in the WNBA in scoring, seventh in rebounding, fourth in blocks, twelfth in assists, and 13th in steals

Notched the 13th 20–20 game in league history with 27 points and a career-high 20 rebounds against San Antonio on June 1

Scored the game-winning basket with 5.7 seconds in a double overtime win over Tulsa on Aug. 25 and was one assist shy of the WNBA's fifth triple-double with 26 points. 11 rebounds and nine assists

Was named All-Star Game MVP after scoring a record 23 points with 11 rebounds

Averaged 25.7 points and 8.7 rebounds in three playoff games

Recorded a double-double with 31 points and 11 rebounds in Game 2 of the Western Conference S emifinals against Phoenix

2012 (Los Angeles):

Started all 33 games played and averaged 17.4 points, 9.7 rebounds and 3.3 assists

Led the league in blocks and defensive rebounds per game

Finished third in the league in rebounding and seventh in scoring

Notched 18 double-doubles on the season, which tied for first in the league for double-doubles

Scored her 1,500th career point against Minnesota with 23 points on May 24

Had a career-high nine blocks and tied a season-high in points with 33 against Tulsa on June 20

Averaged new postseason career-highs 28.8 points, 11.0 rebounds and 4.3 assists through four games Averaged a double-double with 29.0 points and 13.0 rebounds in the Western Conference Finals against Minnesota

Set playoff career-highs in points (33), field goals made (14), attempted (22) and three-point field goal attempts (6) in the Sparks 79–80 loss to Minnesota in the Western Conference Finals

2011 (Los Angeles):

Averaged 18.5 points, 8.6 rebounds and 2.6 assists in 17 games played

Ranked fourth in the league in points and rebounds per game

Suffered right knee injury against New York on June 26, sidelining her 15 contests

Registered a season-high 32 points against Phoenix on Sept. 3

Selected as the Western Conference starting center for the 2011 WNBA All-Star Game, but missed the contest against San Antonio

2010 (Los Angeles):

Played in 10 games before dislocating her left shoulder against against Minnesota

Averaging a then career-high 20.6 points and 10.1 boards per game and led the team in rebounding in the 10 games

2009 (Los Angeles):

Missed the first nine games of the 2009 season following the birth of her first child, Lailaa Named second team All-WNBA

Ranked second on team in scoring with 13.1 points per game

Led the league in rebounds per game at 9.8 and blocks per game at 2.1

Averaged 18.0 points and 10.7 rebounds per game in six playoff games

2008 (Los Angeles):

Became the first player to earn WNBA MVP and Rookie of the Year in the same season

Posted 34 points, 12 rebounds and eight assists in her WNBA debut

Named to the All-WNBA First Team and All-Rookie Team

Averaged 18.5 points, 9.5 rebounds, 3.4 assists and 2.2 blocks per game on the season

Led the league in double-doubles with 17 on the season Became the second player to dunk during the regular season against Indiana on June 22

She went on to dunk two nights later against Seattle on June 24

Averaged 15 points per game, 9.8 rebounds per game, 3.8 assists and 2.1 blocks per game in six playoff games

Overseas/International:

UMMC Ekaterinburg (2010-2015)

Guangdong Dolphins (2016)

Fenerbahçe Istanbul (2017)

Xinjiang Tianshan Deers (2017-2018)

Averaged 16.6 points per game as a member of the USA Women's U18 team which won gold at the FIBA Americas Championship in 2004

Earned gold at the USA World University Games Team in 2005

Played on Team USA in the 2008 Beijing Olympics and won her first gold medal

Played on Team USA in the 2012 London Olympics, leading the team in rebounds and blocks en route to another gold medal

College:

Led Tennessee to back-to-back NCAA Championships in 2007 and 2008

Earned the Final Four Most Valuable Player back-to-back years

Named the National Player of the Year in both of those seasons by every major award committee

Averaged 19.4 points, 8.8 rebounds, 2.6 assists and 2.4 blocks per game during her four-year campaign Redshirted her freshman year due to an ankle injury Became the youngest woman ever to earn the State Farm Wade Trophy Player of the Year during the 2016-2017 season

Became the fastest Tennessee player to reach 1,000 career points

Was the first female to dunk in an NCAA Tournament game against Army and was the first woman to dunk twice in any game

Personal:

Full name: Candace Nicole Parker

Born on April 19, 1986, in St. Louis, Missouri, hails from Naperville, Illinois

Gave birth to Lailaa, on May 13, 2009

Daughter of Sara and Larry Parker, has two older

brothers, Anthony and Marcus

Lists ABC's Robin Roberts and media mogul Oprah

Winfrey as celebrities she admires

Attended Naperville Central High School (Ill.), where she was the Naismith, Gatorade and USA Today National Prep Player of the Year (2003 and 2004), a three-time Gatorade Illinois State Player of the Year (2002, 2003 and 2004)

Graduated from Tennessee in May 2008 with a major in sport management and a minor in psychology

AZURÁ STEVENS

6' 6"

180_{lbs}

2/1/96

UCONN



BLK: 5 (LVA 8/18/20)

MIN: 36 (NY 8/20/20)

QUICK FACTS

- » Originally selected by the Dallas Wings with the sixth overall pick in the 2018 WNBA Draft
- » Was a part of the trade that sent current teammate Astou Ndour to Dallas in 2020
- » Played collegiately at Duke with teammate Lexie Brown in 2016 prior to transferring

WNBA REGULAR SEASON STATISTICS

			·													
Season	Team	G	GS	MIN	FGM	ЗРМ-	FTM-A	OREB	DREB	REB	AST	STL	BLK	TO	PF	PTS
					-A	А										
2018	DAL	34	9	700	111-	28-88	52-66	59	96	155	44	31	39	51	70	302
					258											
2019	DAL	9	1	144	19-53	1-9	4-5	15	17	32	5	5	10	9	12	43
2020	CHI	13	13	355	59-118	15-39	17-20	18	59	77	20	12	24	20	39	150
Career		56	23	1199	189-	44-	73-91	92	172	264	69	48	73	80	121	495
					429	136										1

WNBA PLAYOFF STATISTICS

Season	Team	G	GS	MIN	FGM-A	3PM-	FTM-	OREB	DREB	REB	AST	STL	BLK	TO	PF	PTS
						А	А									
2018	DAL	1	0	13	3-3	1-1	0-0	1	1	2	0	0	0	0	2	7
Career		1	0	13	3-3	1-1	0-0	1	1	2	0	0	0	0	2	7

CAREER REGULAR SEASON HIGHS

BLK: 5 (2 Times)

MIN: 36 (NY 8/20/20)

AZURA STEVENS HIGHS (CAREER)

PTS: 26 (IND 7/5/18) FGM: 10 (NY 8/20/20)

FGA: 18 (NY 8/20/20)

3FGM: 4 (LAS 7/28/20)

3FGA: 7 (LAS 7/28/20)

OR: 6 (2 Times)

DR: 9 (MIN 7/30/20) TR: 11 (MIN 7/30/20)

STL: 3 (3 Times) AST: 4 (2 Times) **AZURA STEVENS HIGHS (2020)**

PTS: 25 (NY 8/25/20)

FGM: 10 (NY 8/20/20)

FGA: 18 (NY 8/20/20)

3FGM: 4 (LAS 7/28/20)

3FGA: 7 (LAS 7/28/20)

OR: 3 (2 Times)

DR: 9 (MIN 7/30/20)

TR: 11 (MIN 7/30/20)

STL: 3 (PHX 8/6/20)

AST: 4 (LAS 7/28/20)

AZURÁ STEVENS

WNBA CAREER NOTES

Appeared in 56 games with 23 starts in three seasons...One with the Chicago Sky...Averaging 8.8 PPG (.441 FG%, .802 FT%, .324 3P%), 4.7 RPG, 1.3 BPG. WNBA All-Rookie team in 2018.

2020 (Chicago)

Averaged career-highs in PPG (11.5), RPG (5.9), BPG (1.9), FT% (85.0), 3P% (38.5), FG% (50.0) and MPG (27.3)Finished third in WNBA in BPG Started in each of the 13 games she appeared in Produced a double-digit scoring total in eight of the 13 times she saw game action Scored 25 points and grabbed seven rebounds in victory over New York (8/20)Played at least 20 minutes in all but one game..Ended season early with a knee injury

2019 (Dallas)

Played in nine games before missing season due to foot injury

Set a new career mark for offensive rebounds against Minnesota on 6/1

Collected her first steal of the season at IND on 6/7... Swiped a season-high two steals vs. ATL on 6/15

2018 (Dallas)

Named to the 2018 WNBA All Rookie Team Scored a career high of 26 points against Indiana on 7/5

Went 50 percent from the field (8-for-16) Also played a career high in minutes (33:02) against the Mercury

Tied her season/career high in total rebounds for the fourth time this season, grabbing six...Broke a career high in steals with nine against Chicago on 7/20...Fifth among rookies with 3.8 rebounds per game.

PERSONAL

Azurá Stevens (born February 1, 1996) is a forward for the Chicago Sky. She played college basketball at Connecticut.

5'8"

137_{lbs}

2/8/89

GONZAGA



QUICK FACTS

- » Longest tenured player on the Chicago Sky
- » Married to Chicago Sky guard Allie Quigley
- » Chicago Sky's second all-time leading scorer (achieved in 2020)

WNBA REGULAR SEASON STATISTICS

Season	Team	G	GS	MIN	FGM -A	3PM- A	FTM-A	OREB	DREB	REB	AST	STL	BLK	TO	PF	PTS
	<u> </u>						-								<u> </u>	
2011	CHI	34	26	777	84-215	16-59	36-47	5	62	67	127	24	13	92	86	220
2012	CHI	34	27	906	118- 291	28-84	37-57	6	65	71	157	44	7	111	89	301
2013	CHI	33	33	985	106- 298	17-56	60-72	10	96	106	184	46	28	82	86	289
2014	CHI	18	16	450	47-117	9-24	20-24	8	31	39	102	21	9	47	43	123
2015	CHI	34	34	1015	146- 315	32-90	64-71	22	93	115	198	45	18	71	93	388
2016	CHI	30	21	728	96-229	26-74	66-73	13	67	80	141	41	4	48	60	284
2017	CHI	27	22	817	127- 246	26-68	31-36	16	85	101	218	33	6	80	60	311
2018	CHI	30	30	955	136- 278	45- 113	57-69	15	97	112	258	40	17	104	62	374
2019	CHI	33	33	991	135- 299	31- 107	68-80	20	123	143	300	45	15	96	50	369
2020	CHI	22	22	693	107- 218	30-76	56-63	11	66	77	219	26	8	54	46	300
Career		295	264	8317	1102- 2476	260- 751	495- 592	126	785	911	1904	365	125	785	675	2959

WNBA PLAYOFF STATISTICS

Season	Team	G	GS	MIN	FGM-A	3PM-	FTM-	OREB	DREB	REB	AST	STL	BLK	TO	PF	PTS
						А	А									
2013	CHI	2	2	59	6-20	0-1	2-2	0	4	4	9	2	1	6	8	14
2014	CHI	9	9	268	23-60	2-15	17-20	6	15	21	58	12	2	19	26	65
2015	CHI	3	3	95	17-34	2-4	5-5	2	12	14	25	1	3	8	10	41
2016	CHI	5	5	148	22-51	6-18	16-16	1	11	12	31	10	1	13	14	66
2019	CHI	2	2	61	7-19	2-6	0-0	0	6	6	23	2	2	6	4	16
2020	CHI	1	1	36	5-10	2-4	0-0	1	3	4	6	2	0	2	4	12
Career		22	22	667	80-194	14-48	40-43	10	51	61	152	29	9	54	66	214

CAREER REGULAR SEASON HIGHS

COURTNEY VANDERSLOOT HIGHS (CAREER)

PTS: 26 (2 Times) BLK: 3 (4 Times) FGM: 11 (MIN 7/8/17) MIN: 44 (2 Times)

FGA: 18 (2 Times)
3FGM: 5 (2 Times)
3FGA: 7 (7 Times)
OR: 4 (2 Times)
DR: 8 (3 Times)
TR: 10 (DAL 7/20/18)
STL: 5 (2 Times)
AST: 18 (IND 8/31/20)

COURTNEY VANDERSLOOT HIGHS (2020)

PTS: 23 (IND 8/22/20) BLK: 2 (ATL 8/16/20) FGM: 9 (NY 8/20/20) MIN: 36 (2 Times)

FGA: 14 (4 Times)
3FGM: 3 (5 Times)
3FGA: 7 (2 Times)
OR: 3 (NY 8/25/20)
DR: 7 (ATL 9/9/20)
TR: 7 (ATL 9/9/20)
STL: 4 (NY 8/20/20)
AST: 18 (IND 8/31/20)

WNBA CAREER HIGHLIGHTS:

All-WNBA First Team (2020, 2019) All-WNBA Second Team (2018, 2015) 2x WNBA All-Star (2019, 2011) 5x WNBA Peak Performer Award recipient (2020, 2019, 2018, 2017, 2015)

2020 (Chicago)

Became the first player in WNBA history to average double-digit assists in a season...Led WNBA with 10.0 APG

Named to All-WNBA First Team for the second consecutive season...Only player in the WNBA to be named to the All-WNBA First Team in 2019 & 2020 Won fourth consecutive WNBA Peak Performer Award for assists and fifth overall

Set WNBA single-game record for most assists in a game (18) against Indiana (8/31)

Started and appeared in every game over the course of the season...Marked the third straight year where started in every game in which she appeared Averaged a career-high 13.6 PPG and a career-high 10.0 APG

Went 11 straight games with at least nine assists and posted a double-double in nine of 22 games...Ended the regular season by recording a double-double in five of six games

Passed Sylvia Fowles for second all-time on the Chicago Sky's scoring list against Atlanta (9/9)

2019 (Chicago)

Selected to All-WNBA First Team for first time in nine-year professional career

Returned to the WNBA All-Star game for the first time since her rookie season in 2011

Became first player in WNBA history to reach 300 assists in a single season (breaking her previous record of 258 from 2018)

Made WNBA history when she broke her own record of 8.6 APG, which she set last year

Became first WNBA player to average over 9 APG, clocking 9.1 APG this season

Won her third WNBA Peak Performer Award for leading the league in assists

Recorded 12 double-figure assist games

Moved into first place on WNBA's all-time list when her six double-doubles with assists this season totaled 29 for her career, ahead of Sue Bird's previously held record of 28

Averaged a career-best of 4.3 rebounds per game Ranked second in WNBA in assist/turnover ratio (3.13), behind Emma Meesseman of Washington (3.32). It was the best season in assist/turnover ratio in her career.

Led WNBA in assist percentage at 47% (percentage of teammate field goals assisted on while she was on the floor). This is the highest single-season percentage in WNBA history 2018 (Chicago)

Led the WNBA in assists per game with 8.6 Recorded the first triple-double in Chicago Sky history with 13 points, 15 assists, 10 rebounds vs. Dallas on 7/20, she's the seventh player in WNBA history to do so

Moved into the No. 9 spot on the WNBA All-Time Assist leaderboard (1385)

Dished a career high 15 assists twice this season Became first WNBA player to score 20 points and 15 assists in a game vs. Connecticut on Aug. 10 Started all 30 games played

No. 3 on the team in points per game with 12.5 Had nine games with 10 or more assists No. 2 on the team averaging 38.9 percent from

Earned eight double-doubles

Scored in double-digits 23 times with three being 20 points or more

No. 2 on the team averaging 1.3 steals per game Ranked third on the team in field goal percentage (48.9%)

2017 (Chicago)

behind the arc

Led the league in assists averaging 8.1 assists per game

Led the team with 1.2 steals per game Second on the team and No. 8 in the WNBA in field goal percentage (51.6%)

Started 22 of 27 games played

Made a career-high 11 field goals vs. Minnesota on 7/8

Had a total of 218 assists on the season Ranked third on the team averaging 11.5 points per game

2016 (Chicago)

Courtney started in 21 games out of 30 played Ranked No. 4 in the WNBA and led the team with 4.7 assists per game

Ranked seventh in the league and led the team with 141 assists in total

Led the team and No.10 in the WNBA in steals with 1.37 steals per game

Played then season high of 36 minutes vs.

Connecticut Sun

Scored a season high of 18 points vs. Minnesota Lynx

Had 7 rebounds (2 times)

Contributed a season high of 11 assists vs. Minnesota

Had a season high of 5 steals vs. New York Liberty

2015 (Chicago)

Averaged 11.4 points, 5.8 assists and 2.4 rebounds per

Started all 34 games

All-WNBA Second Team

Received WNBA Peak Performer Award for leading league in assists

Named Eastern Conference Player of the Week during week of August 31st

Scored 1,000th career point on 6/19

Recorded first double-double of season on 6/30 with 14 points and 10 assists

Recorded a season-high 21 points on 8/14 against

Tied her season high in Sky's win against New York on 9/3.

Averaged 13.7 points and 8.3 assists in Eastern Conference Semifinals

Scored 17 points and five assists in Game 1 Shot 8-for-11 from the field and finished with a playoff-career high of 19 points, along with six rebounds and six assists for Game 2 Had a playoff-career high of 14 assists in Game 3

2014 (Chicago)

Averaged 6.8 points, 5.6 assists and 2.3 rebounds Recorded 10+ assists in 3 straight games from May 24-May 30

Became the Sky's career leader in assists with a 10-assist performance vs. Minnesota on 5/26 Set a new Sky record with 13 assists in a single game on 5/30 vs. Connecticut

Delivered 17 points and 8 assists on 6/18 against New

Finished the 2014 season with an average of 6.0 assists per game, a new career high Played in all nine games of Sky's run to WNBA Finals Averaged 7.2 points and 6.4 assists in 29.8 minutes per game in the playoffs Recorded 18 points in Game 2 of the Eastern Conference Finals vs. Indiana on 9/1

Tallied 11 assists in Game 3 of the WNBA Finals against Phoenix on 9/12

2013 (Chicago)

Averaged 8.6 points, 5.6 assists and 3.2 rebounds per

Started in 33 games

Ten-assist performance vs. Atlanta on Aug. 31 broke her own Sky record for assists in a season

Led all WNBA guards in both total blocks (24) and blocks per game

Had 12 games of seven or more assists Played in both playoff games vs. Indiana averaging 29.5 minutes, 7 points, and 4.5 assists per game

2012 (Chicago)

Averaged 8.9 points, 4.6 assists and 2.1 rebounds per game

Started 27 games

No. 4 in the WNBA in assists with 157 assists Delivered a then career and franchise high 11 assists at Connecticut on 8/26

Recorded 23 points, five rebounds and four assists at Tulsa on 8/24

Made career high five three-pointers on August 24 Posted six points, eight assists and a career high seven rebounds in July 6 loss vs. New York

2011 (Chicago)

Drafted with the 3rd overall pick of the 2011 WNBA Draft by the Chicago Sky

Averaged 6.6 points, 3.7 assists and 2 rebounds per

Named to WNBA All-Rookie team Played in all 34 games and started in 26 Scored in double figures in eight games...notably on 6/10, where

Scored 18 points and five assists in a win over the Connecticut Sun on 6/10

Named to the 2011 All-Star team as a reserve player and scored eight points, tallied two assists and grabbed three rebounds in 13 minutes On 9/10, set the Sky's single-season assists record with 124 assists in a season Finished the year with 127 assists.

INTERNATIONAL:

2020-21: UMMC Ekaterinburg (PBL) | Russia 2019-20: UMMC Ekaterinburg (PBL) | Russia 2018-19: UMMC Ekaterinburg (PBL) | Russia 2017-18: Yakin Dogu | Turkey 2015-16: Oduspor and Gelistirenler | Turkey Split offseason playing for two Turkish teams playing the first half of the BKBL season with Oduspor before transferring to Gelistirenler Started at shooting guard and averaged 15.1 points, 4.4 rebounds, 5.5 assists and 2.5 steals per game Finished KSBL season ranked third in the league in

both assists and steals per game

2014-15: TS Wisla Krakow | Poland

Played alongside Sky teammate Allie Quigley

Led team to perfect regular season

Averaged 8.0 points, 5.4 assists and 2.6 rebounds per

game.

2013-14: Familia Wuber Schio | Italy

Played 14 games

Averaged 10.9 points, 3.4 assists and 2.4 rebounds per

2013-14: CMB Cargo UNI Gyor | Hungary

Played five games

Averaged 19.4 points, 3.6 assists and 5.7 rebounds per

game

2012-13: WBC Novi Zagreb | Croatia

Played three games

Averaged 9.0 points, 3.7 assists and 3.7 steals per

game

2011–12: Besitkas CT | Istanbul Played 19 regular season games

Averaged 13 points, 5.2 assists and 3.6 rebounds per

game

Led team to EuroCup tournament where she averaged 16.6 points and 5.3 assists per game

COLLEGE:

As a freshman at Gonzaga University, Vandersloot averaged 10.6 points, 3.9 rebounds, and 5.6 assists per game and named the West Coast Conference newcomer of the year

Her next year Courtney set a school record as she finished with 239 assists averaging 7.3 a game She averaged 16.4 points per game and earned her first of three WCC Player of the Year awards During Vandersloot's junior year, she broke her own school record of assists and averaged 9.4 per game, which led Division I women's basketball

In her final year at Gonzaga, she was named the Frances Pomeroy Naismith Award recipient for most outstanding Division 1 player 5'8" and under The recipient of the Nancy Lieberman Award for most outstanding Division 1 point guard

Was the first ever Division I player — man or woman — to notch more than 2000 points and 1000 assists in a career...For her accomplishments Vandersloot was listed on several All-American teams

HIGH SCHOOL:

Named the Seattle Times 2007 State Player of the Year

Consensus first-team All-State honoree
The state of Washington's leading scorer as a senior, she averaged 26.0 points, 7.0 assists, 5.0 rebounds and 5.0 steals per game as a senior at Kentwood High School

Led Kentwood to a 28–1 overall record in 2007 and a third place finish at the Washington State 4A Tournament

Two-time South Puget Sound League North Division MVP (junior/senior)

Named state tournament Most Valuable Player after finishing one point shy of the Washington state record for points in a tournament with 113 Named Most Valuable Player of the Washington State Coaches Association All-State basketball game as a senior

Averaged 18.5 points, 7.2 assists, 6.0 rebounds and 4.5 steals per game as a junior

Led her team to a 24-5 record, South Puget Sound League Champions, third place finish in the SW District and help the squad to its first trip to the Washington State 4A Tournament All-time leading scorer at Kentwood High School

All-time leading scorer at Kentwood High School with 1,684 points

Rated the 63rd best prospect in the country by Scout. com and was the top point guard in the state of Washington, as well as one of the Top 15 point guards in the country.

PERSONAL:

Courtney Vandersloot, nicknamed "Sloot," (born February 8, 1989) is a point guard for the Chicago Sky. Vandersloot played college basketball at Gonzaga. She is the daughter of Bill and Jan Vandersloot. In December 2018, Vandersloot married Allie Quigley, who also plays in the WNBA for the Chicago Sky.

STEPHANIE WATTS

5' 11" 160_{lbs}

4/12/97

UNC



QUICK FACTS

- » Originally drafted by the Los Angeles Sparks with the 10th overall pick in the 2021 WNBA Draft
- Earned a bachelor's degree in public policy from North Carolina in 2019 and a master's degree in entrepreneurship and innovation while at Southern California in 2020
- Acquired by Sky on May 9, 2021 in exchange for forward Gabby Williams

Watts finished her North Carolina career during the 2020-21 campaign as the team seasonal leader in assists, steals and blocks. She spent her previous season at Southern California (2019-20) and completed her post-baccalaureate program during the 2020-21 school year at UNC. The Wesley Chapel, N.C., native is second in program history in career three-pointers (275).



SKY CARES



FOUNDATION MISSION

Sky Cares Foundation is committed to enriching the lives of Chicagoland communities by the demonstrating the positive impact a professional women's basketball team can make in the lives of underserved communities.

With your support, we can continue to enrich the lives of those in need through a series of program and initiatives supporting these five pilliars.

DIVERSITY AND INCLUSION

EMPOWERING WOMEN

HEALTH AND WELLNESS

MILITARY AND VETERAN SUPPORT

YOUTH AND FAMILY EDUCATION

SKY CARES





IMPACT BY THE NUMBER

Our Partner and Individual Donations Make a Sustainable Community Impact

100%

of Sky Cares donation go towards community initiatives

18,200

students and non-profit groups were incentive with the Sky experience resulting in their attendance rates increasing from 68% to over 92%.

8,000+

students, administrators, families, and non-profits support in STEM and financial education initiatives.

400+

students at Sullivan High School have the only program in CPS to offer one-to-one mobile tablet training for students and educators.

203

new jobs for veterans, women, disabled, LGBT and minorities through diversity workforce programming.

98%

of students at Washington Elementary School increased reading levels, with more than half increasing a grade level in joint support with AARP Experience Corp.

2,000+

youth received financial wellness, nutrition and education.

SKY ENTERTAINMENT



SKY GUY

Born and raised in Chicago, Sky Guy is the team's biggest fan. With five older sisters, all of whom are basketball players, Sky Guy formed a love for women's basketball at an early age. Sky Guy can be seen at every Sky game at Wintrust Arena as well as at Sky clinics, girls basketball tournaments, parades and libraries throughout the Chicago land area. Sky Guy is always looking to make new friends and meet other Sky fans so say "hi" when you see him!



SKY SQUAD

This five-man aerial ensemble amazes fans with extraordinary dunking displays complete with mid-air passes, flips and twists. Besides performing at Wintrust Arena for Chicago Sky games, Sky Guy and the Sky Squad have dunked all over Illinois at sporting events, birthday parties and city festivals. Sky Guy and the Sky Squad will appear at numerous Sky home games.



SKY DRUMLINE

The award-winning Chicago Sky Drumline brings the beat to every Sky home game. Also known as The Pack Drumline, they are a leadership and mentoring program set up to train students who want to pursue an active career in musical arts. They teach individuals how to master their craft, focusing on Percussion, Dance and Instrumentation not only through performance and practice but also through professional business training. The Pack has performed for McDonald, Nike, Coca-Cola and many more.



SKY FLY KIDS

The Sky Fly Kids are members of the Chicago Boyz Acrobatic Team, started in 1999 by former circus performer and competitive tumbler Tim Shaw. Team members learn discipline, respect, hard work, integrity and team work. The Sky Fly Kids' high energy performances feature incredible tumbling, high flying trampoline, and awe-inspiring tricks and stunts inside of twirling jump ropes.

WINTRUST ARENA



WINTRUST ARENA

The Wintrust Arena, the premiere event space, is a game changer for McCormick Square and tourism in the community.

Designed by the internationally-renowned architecture firm Pelli Clarke Pelli, the new building is unique from an architectural standpoint complementing McCormick Place and the surrounding area.

The Wintrust Arena is a multi-purpose venue for concerts, sporting events, general session hall for business meetings and conventions as well other major special events. With 10,000 seats and 22 state of the art suites, the Wintrust Arena can accommodate a myriad of events. Featuring a first-class NCAA basketball court that is the new home court for DePaul University Men's and Women's basketball teams. The Arena also serves as the home for the WNBA Basketball team the Chicago Sky.

Part of a vibrant and walkable urban experience for convention goers, the Wintrust Arena is located in the heart of McCormick Square, making it a prime tourism destination for local residents and visitors alike. The arena serves as a further catalyst for economic development of the historic Motor Row along South Michigan Avenue and other surrounding neighborhoods.

PARKING

Parking Lot A (2301 South Prairie Avenue, Chicago, IL 60616)

Parking Lot A (8 height clearance) is a six level garage with 2,100 parking spaces located on Martin Luther King Drive, adjacent to the West Building. Covered walkways from Lot A leading directly into McCormick Place and the Hyatt Regency McCormick Place Hotel also provide added convenience. The parking rate is \$25 for up to 16 hours and \$38 from 16 to 24 hours.* There are no in-and-out privileges. Overnight parking is available in Lot A only. Lost tickets will pay the \$38 (overnight) fee per day.

* Credit cards are accepted.

Parking Lot B (3050 South Moe Drive, Chicago, IL 60616)

Parking Lot B (also known as 31st Street Lot) is an outdoor surface parking lot located at 31st Street near Lake Shore Drive South and Moe Drive. It holds over 1,800 vehicles. The parking rate is a flat fee of \$16 per day with no in-and-out privileges.* This parking lot is open throughout event hours. Overnight parking is not available.

* Credit Cards are accepted.

Parking Lot C (Fort Dearborn Drive, Chicago, IL 60616)

Parking Lot C (6'4 height clearance) is an underground garage with 1,900 parking spaces and is located on Ft. Dearborn Drive, adjacent to the Lakeside Center. The parking rate is a flat fee of \$25 per day with no in-and-out privileges.* This parking lot is open throughout event hours. Overnight parking is not available.

* Credit Cards are accepted.

Prepaid Parking

A limited number of prepaid guaranteed parking spaces are available at the rate of \$38 per day by advance order. Parking spaces are guaranteed even if lots fill to capacity.



Franchise Establishment (2005-06)

- Late NBA Comissioner David Stern announced in February of 2005 that the basketball-rich city of Chicago would welcome a new franchise to the WNBA. Alter Group President Michael Alter was awarded with ownership.
- The Chicago Sky's home would be UIC Pavilion (now known as Credit Union 1 Arena), located in the Near West Side of Chicago.
- Two-time NBA Champion Dave Cowens was named as the team's first head coach and general manager.
- The Sky's colors of blue and yellow were deemed to convey a picturesque Chicago day mixed with the sun's rays and natural beauty shining off of Lake Michigan toward the iconic city skyline.
- On November 16, 2005 the Sky announced the selection of 13 players to join its roster through an expansion draft. The selections were (*indicated a restricted free agent, meaning Chicago had the right to match any offer the player recieved for that upcoming season):

WNBA Team	Player	Position
Charlotte Sting	Jia Perkins	Guard
Connecticut Sun	Brooke Wyckoff	Forward
Detroit Shock	Elaine Powell	Guard
Houston Comets	Kiesha Brown*	Guard
Indiana Fever	Deanna Jackson*	Forward
Los Angeles Sparks	Laura Macchi	Forward
Minnesota Lynx	Stacey Lovelace	Forward
New York Liberty	DeTrina White	Forward
Phoenix Mercury	Ashley Robinson	Center
Sacramento Monarchs	Chelsea Newton	Guard
San Antonio Silver Stars	Bernadette Ngoyisa	Center
Seattle Storm	Francesca Zara	Guard
Washington Mystics	Stacey Dales-Schuman	Guard

Inagural Season (2006)

- **Candice Dupree** was selected sixth overall in the 2006 WNBA Draft by the Sky, making her the first draft choice in franchise history. The Temple alum is a seven-time WNBA All-Star.
- The Sky played its first game as a franchise on **May 20, 2006**. It came on the road against the Charlotte Sting, where the team emerged victorious with a nailbitting 83-82 final. Dupree led the Sky with 19 points off the bench in her league debut.

First Offseason

- **December 12, 2006-Glenn "Bo" Overton** was named as the team's new head coach and general manager.
- **April 4, 2007-**Chicago selcted Ole Miss shooting guard **Armintie Price Herrington** with the No. 3 overall pick in the 2007 WNBA Draft.
- The Sky selected 2006 WNBA All-Rookie Team member **Monique Currie** with the top pick in the dispersal draft of the Charlotte Sting.

Quick Turnaround In Year No. 2 (Summer 2007)

- The Sky **improved its win total** by nine games from its inagural season, coming up just short of making the playoffs.
- June 29-Jia Perkins scores 39 points and adds 10 assists as part of the Sky's 92-84 victory over the Sacramento Monarchs.
- Armintie Price Herrington was named as the league's Rookie of the Year, averaging 7.9 points per game and starting in all 34 apperances.
- Candice Dupree earned her second consecutive All-Star apperance.

Season No. 3: Fine Tuning (2008)

- March 12-Former Assistant Coach Steven Key was named as the newest head coach and general manager of the Chicago Sky.
- **April 9**-2008 SEC Player of the Year **Sylvia Fowles** was picked second overall by the Sky in the 2008 WNBA Draft. Despite being injured for most of her rookie season, Fowles was named to the 2008 Summer Olympics team in Beijing and the league All-Rookie Team.
- Eight of the Sky's 12 victories came in front of fans at UIC Pavilion.
- Fowles finished as the leading scorer for Team USA (13.4 points per game).

Momentum Building (2009)

- April 9-Recent (and now two-time) **WNBA Champion Kristi Toliver** was selected third overall by the Sky in the 2009 WNBA Draft.
- The Sky began the season by **winning six out of its first nine games**. Candice Dupree and Jia Perkins finished as the leading scorers for eight of those tilts.
- June 23-Six players on the Sky, including Perkins and Dupree, recorded double-figure scoring totals in a 99-98 victory over the Atlanta Dream in overtime.
- July 25-Dupree, Perkins and Sylvia Fowles earned trips to the 2009 WNBA All-Star Game, with Dupree and Fowles named as starters. The Sky tied with Seattle Storm for most players represented (3) by team in the mid-summer tilt.
- Chicago finished with what was at the time a franchise best 16-18 record in the regular season.
- The Sky continued to defend home court well, going an impressive 12-5 at UIC Pavilion.

'In Good Hands' (2010)

- **The Sky moved** its home venue to Allstate Arena in the Chicago suburb of Rosemont, Illinois. It is the longest-used home arena for the franchise thus far (2010-17).
- **April 8-**Rutgers University product and Russian citizen **Epiphanny Prince** was selected by the Sky with the fourth pick overall in the 2010 WNBA Draft.
- **June 5-Sylvia Fowles dominates** against the Tulsa Shock with a 32-point, 13-rebound double-double while shooting 12 of 16 from the floor.
- Fowles was named as the WNBA Eastern Conference Player of the Week twice (May 29 & June 26).
- **September-**Prince named to the 2010 WNBA All-Rookie Team after averaging an impressive 9.8 points per game.
- September 13-Fowles earns her first All-WNBA First Team and All-WNBA First Defensive Team appearances.
- October-Former LSU head coach Pokey Chatman assumes the role as the fourth head coach and general manager of the Chicago Sky.

'Hungary' For More (2011)

- **April 11-**Current star guard **Courtney Vandersloot**, a dual citizen of the United States and Hungary, was selected by the Sky No. 3 overall in the 2011 WNBA Draft.
- **June 4-**Vandersloot makes her WNBA debut in the season opener, posting a **team-high seven assists** against the Indiana Fever.
- July 19-Sylvia Fowles, Epiphanny Prince and Vandersloot were named as reserves for the 2011 WNBA All-Star Game. It was the second time in three years that the Sky had three players named to the game, and also the second time where Chicago tied for having the most players represented in the game (3).
- Fowles continued her dominance as one of the best centers in the Eastern Conference, earning Player of the Week honors on **three occassions** (July 11, August 8 and August 22).

- **September 1**-Fowles wins the WNBA Eastern Conference Player of the Month for August.
- **September 11-**Fowles finishes the season averaging 20 points and 10.2 rebounds per game, making her just the **second player in league history** to average 20 points and 10 rebounds per game in a season.
- Fowles was named as the league's Defensive Player of the Year, earned her first All-WNBA second team honor and second All-Defensive First Team honor while Vandersloot was named to the All-Rookie Team.

Endless Talent (2012)

- The Sky acquired a slew of veterans to join their talented young side, including three-time WNBA Champion **Swin Cash**, two-time WNBA Champion **Le'Coe Willingham**, WNBA legend **Ticha Penicheiro** and former WNBA Finals MVP **Ruth Riley**.
- Chicago opened the season **winning seven of eight games**. Epiphanny Prince and Sylvia Fowles finished as the team's leading scorers for the first eleven contests of the season.
- Prince went on a tremendous stretch in June, scoring at least 30 points in three consecutive combeack victories to keep the winning streak alive.
- Shortly after, Prince suffered a foot injury that ultimately dropped the Sky's chances for success drastically. Following her return, Fowles went down with a knee injury and was forced to miss nine games, which put a huge damper on the team's offensive production.
- Prince finished with 18.1 points per game, good for fourth in the league. She topped Candice Dupree as the Sky's **all-time steals leader.**
- Fowles again averaged a double-double (16.2 points and 10.4 rebounds), and also became the franchise's **all-time leading scorer (2,140 points)**. She earned her second consecutive All-WNBA second team honor.
- Fowles and Cash represented the Sky on Team USA at the 2012 Summer Olympics in London, winning a gold medal.

Legends Arrive At The Perfect Time (2013)

- **March-**Current star guard **Allie Quigley** signs with the Sky in free agency, returning to Chicago for the first time since she played collegiately at DePaul University.
- **April 15-**In what was an extremely top-heavy draft, the Sky selected two-time WNBA MVP **Elena Delle Donne** with the No. 2 overall pick.
- The Delaware product made an immediate impact on a side already full of veterans. She became the first rookie to lead All-Star Voting, averaged 18.1 points per game (first among rookies and fourth in the league) and was the unanimous selection for WNBA Rookie of the Year.
- May 31-Sylvia Fowles sets a franchise-record 22 rebounds against Connecticut.
- June 24-July 7-Delle Donne wins back-to-back Player of the Week awards, and also was named as the league's Rookie of the Month for June.
- July 8-14-Fowles was named as the Eastern Conference Player of the Week.
- The Sky posted another impressive start to the season by going 12-5 heading into the All-Star break. Delle Donne joined Epiphanny Prince and Fowles in the game. Once again, Chicago had three players represented at the league's prized exhibition showdown. However, Delle Donne did not play in the game due to a concussion. Prince tied for an Eastern Conference team-high 15 points in front of a crowd of over 9,000 in Connecticut.
- August 2-With Delle Donne still sidelined due to a concussion, Fowles led the way in the first game after the All-Star break with a dominating 32-point, 15-rebound double-double in a win over Washington.
- The rest of August-The Sky finished with a 9-3 record for the month, and clinched the franchise's first playoff berth on August 23.
- August 31-The Sky finish with the best record in the Eastern Conference, going 24-10 overall and owning a tremendous 14-3 record at Allstate Arena.
- September-Fowles wins her second WNBA Defensive Player of the Year and earned her second All-WNBA First Team recognition. Delle Donne wins league Rookie of the Year and makes her first All-WNBA Second Team.

Expect The Unexpected (2014)

- March-The major move of the offseason for the Sky was signing free agent **Jessica Breland**, who became a key contributor to Chatman's side and **was named to the 2014 WNBA All-Star game**. The North Carolina product finished the season with a career-high 9.7 points per game, starting 32 of 32 games in which she appeared.
- **April 14-**The Sky selected North Carolina State center **Markeisha Gatling** with the No. 12 overall pick in the 2014 WNBA Draft.
- May 16-Chicago opened the regular season against Indiana, emerging victorious by a score of 74-71. Elena Delle Donne wasted no time getting into the swing of things by scoring 23 points while Breland impressed in her Sky debut with a double-double.
- The Sky would go on to win four of its next five outings, which gave the team a 5-1 start.
- Following the strong start, injuries would once again play a factor in the team's success. Sylvia Fowles missed the first 13 games of the season after having to recover from hip surgery during the offseason, and Delle Donne was forced to miss an extended period of the season due to battling Lyme disease. She played in only three games between the end of May and the All-Star Game. In addition, Courtney Vandersloot sat out for 15 games with a sprained MCL.
- July 19-Breland drops six points and snatches 12 rebounds in 22 minutes of play in the WNBA All-Star Game. Despite hardly playing up to this point, Delle Donne was still named to the game as well. However, it was the second straight year where she did not participate because of an injury.
- After a 7-5 stretch over the final 12 games of the season, the Sky finished at 15-19 overall and were tied for the fourth and final spot in the Eastern Conference playoffs with the New York Liberty.
- Chicago won the head-to-head tiebreaker (beating New York on four ocassions) that proved to be critical in the team's long-term goals for this season.

Late August-September

- The **patented duo of Vandersloot and Allie Quigley** both recieved major honors after carrying the team in the regular season. Quigley earned her **first WNBA Sixth Woman of the Year** after averaging 11.2 points per game and shoorting nearly 40% from three. Vandersloot finished as the **league's leader in assists** for the first time in her career, averaging 5.6 per game.
- August 22-In Game 1 of the playoffs against the top-seeded Atlanta Dream, the Sky made history by recording the team's first-ever postseason victory (80-77). All five starters for the Sky reached a double-digit scoring total.
- August 26-In a do-or-die Game 3, the Sky came back from a 17-point deficit in the fourth quarter to win the game by a score of 81-80 and advanced to the Eastern Conference Finals. Delle Donne hit the eventual series' winner with eight seconds remaining to complete the near-improbable comeback.
- **September 1-**After dropping Game 1 in Indiana, the Sky kept the series alive in a twoovertime thriller which was made possible by forward **Tamera Young's game-tying shot** with one second left in regulation. Fowles continued to be a force for Chicago offensively, recording a team-high 27 points in addition to nine rebounds and three blocks.
- September 3-Despite having to return back to a hostile enviornment in Indiana for a spot in the WNBA Finals, the Sky rode the momentum from Game 2 into Game 3 with a decisive 75-62 victory. Quigley scored a team-high 24 points in 26 minutes of play off the bench, helping the Sky reach the WNBA Finals for the first team in franchise history.

WNBA FINALS

• **September 12-**With the Sky on the brink of elimination against arguably one of the best teams in WNBA history (Phoenix's 29 wins from this year set a league record), Chicago put together one of its best performances from a historical season. Delle Donne, Fowles and Quigley registered 23, 20 and 19 points, respectively, which put the Sky in a position to win and force a Game 4. Unfortunately, the superstar duo of Diana Taurasi and former Sky forward Candice Dupree answered the call, each scoring 24 points and adding five and six assists, respectively. The Mercury ended up winning 87-82 and won the series in three games.

A Record-Setting Year (2015)

- **February-**The Sky acquried veteran guard and Chicago native **Cappie Pondexter** from the New York Liberty in exchange for Epiphanny Prince.
- June 5-Prior to opening night against Indiana, the Sky revealed the franchise's first banner to hang in the rafters of Allstate Arena-2014 WNBA Eastern Conference Champions. Chicago capped off the start of the season with a dominant performance led by Elena Delle Donne, who scored 31 points in the 95-72 rout.
- June 6-Delle Donne follows up her strong season debut with a then-career-high 40 point performance against the Tulsa Shock.
- June 24-Delle Donne continued to dominate just about anyone that came in her way, scoring a career-high 45 points and career-high six blocks against the Atlanta Dream in front of a sellout crowd. She shot 19-for-19 from the free throw line, the third most made in a game in WNBA history.
- **July 1-Delle Donne wins the Eastern Conference Player of the Month for June** after averaging 28.7 points per game over a 10-game stretch, the most by any WNBA player in her team's first 10 games.
- **July 14-Delle Donne finishes as the leader** for the Eastern Conference in All-Star voting ballots for the second straight year and as the overall league-leader in votes too [18,034]. It was the second time in three years she led the entire WNBA in voting.
- July 25-Pondexter joined Delle Donne as the two representatives from the Sky in the 2015 WNBA All-Star Game.
- **July 27-**Chicago acquired veteran center **Erika de Souza** from the Atlanta Dream in a three-team trade that sent Sylvia Fowles to the Minnesota Lynx.
- September 13-The Sky end the regular season with the second best record in the Eastern Conference (21-13), and make the playoffs for the third consecutive year. Chicago once again was terrific at defending home court, finishing with an Eastern Conference best 13-4 record at Allstate Arena.

- September 16-Delle Donne, who recorded the fifth-highest scoring average in WNBA history that season, (23.4 points per game) became the Sky's first-ever league MVP. She was one vote from a unanimous decision (38 of a possible 39 first-place votes).
- September 17-Allie Quigley wins her second consecutive WNBA Sixth Woman of the Year. Delle Donne and Courtney Vandersloot win WNBA Peak Performer Awards for scoring and assists, respectively.
- **September 21-**After taking Game 1 of the Eastern Conference Semifinals in Chicago, the Sky were eliminated by Indiana despite a **40-point effort from Delle Donne and Vandersloot registering 14 assists in the decisive Game 3.**
- October 8-Delle Donne named as an unanimous selection to the All-WNBA First Team, Vandersloot named to her first All-WNBA second team.
- Chicago became the only team in WNBA history to record more than 200 blocks in three different seasons. The Sky broke its own record for team blocks in a season with 227. It also set a league and franchise record for lowest turnovers per game in a season (12.09).

Legitimate Contenders (2016)

- **April 14-**Texas center **Imani Boyette** joined the Sky as the 10th overall pick in the 2016 WNBA Draft.
- May 24-Erika de Souza passes Tammy Sutton Brown for 19th all-time in WNBA history for career rebounds.
- June 21-Cappie Pondexter named to the WNBA Top 20@20 Presented by Verizon. Pondexter was recognized among 19 other players from the league's first 20 seasons as one of the most influential and greatest to be on and off the court. Elena Delle Donne and de Souza also made the group of 60 involved with the list.
- July 1-Delle Donne registered her 600th career point during a 28-point performance in a victory over Washington.
- End of July-Most of August-The Sky sent three players to the 2016 Summer Olympics in Rio. Delle Donne and the United States took home the gold medal while de Souza and Clarissa Dos Santos represented the host nation of Brazil.

2016, Cont.

- Following the Olympics, the Sky went on a four-game winning streak that pushed the team to two games over .500 (15-13).
- September 7-Delle Donne suffers a season-ending thumb injury against Washington.
- September 11-Cappie Pondexter surpasses WNBA legend Lisa Leslie for fifth on the league all-time scoring list (6,312 points).
- September 19-Chicago finishes the season with a 18-16 record, which allowed it to secure the fourth seed in the restructured WNBA playoffs. It would be the fourth consecutive season that the Sky would play postseason basketball.
- September 25-In a one-game tilt against the Atlanta Dream in the second round, the Sky exploded offensively for a 108-98 win. The Sky set a league postseason record for most points scored in a quarter after the 37-point eruption in the opening frame. Courtney Vandersloot led the team in points (21) and rebounds (13).
- **September 29-Boyette** was named to the WNBA All-Rookie team after receiving 10 out of 11 possible votes. She finished second among rookies in rebounds (5.6 per game) and blocks (1.4 per game.)
- October 4-The Sky lost in four games to the eventual 2016 WNBA Champions Los Angeles Sparks. Vandersloot had a game-high 17 points in Chicago's 70-66 victory in Game 3.
- October 14-Delle Donne was named to the All-WNBA First Team for the second consecutive season after posting an average of 21.5 points per game and shooting just under 94% from the free throw line.
- December 6-The Sky hired former Los Angeles Sparks Assistant Coach Amber Stocks as the team's new head coach and general manager.

A New Core Is Formed (2017)

• January 30- The Sky traded Elena Delle Donne to the Washington Mystics in exhcange for current star center **Stefanie Dolson**, guard **Kahleah Copper** and what turned out to be center **Alaina Coates** from South Carolina in the April draft with the No. 2 overall pick. The Sky also selected **Tori Jankoska** with the ninth pick overall.

A New Core Is Formed (2017) Cont.

- The Sky began the season without three key veterans in **Courtney Vandersloot** and **Allie Quigley**, both of whom were playing overseas, and **Jamierra Faulkner**, who was injured.
- July 16-Dolson wins the Eastern Conference Player of the Week.
- August 7-Vandersloot wins the Eastern Conference Player of the Week.
- **Quigley** posted career-highs in points (16.4 per game) and assists (3.6 per game) while shooting over 50% from the floor. She represented the Sky well during the All-Star festivities in Seattle, **winning the three-point contest and making her first apperance in the game.**
- **Vandersloot** set multiple records including the highest assists average in a season (8.1 per game) and most points/assists double-doubles in a row with six. In addition, she posted career-highs in points (11.5 per game), rebounds (3.7 per game), field-goal percentage (51.6%), three point shooting (38.2%) and minutes per game (30.3).
- Thanks to the production from **Vandersloot** in the assist department, **the Sky set a new WNBA record for most helpers in a season (718).**
- Newcomer **Dolson finished as the team's leading scorer** at 14.5 points per game, which remains her career-high. She joined Quigley in Seattle at the All-Star Game and received an invite to the USA Women's National Team training camp.

Back To The City (2018)

- February 2-Former Chicago Mayor Rahm Emanuel formally announced the Sky's return to the city with the opening of Wintrust Arena in the South Loop. The Sky also announced a partnership with University of Chicago Medicine as the official medical provider and sponsor of the franchise.
- April 12-The Sky owned back-to-back picks in the 2018 WNBA Draft (No. 3 and No.4 overall), and selected guard **Diamond DeShields** from Tennessee and forward **Gabby Williams** from Connecticut.
- **July 17-Allie Quigley** named to the WNBA All-Star Game for the second consecutive season.

- **July 28-Quigley** wins the WNBA All-Star Three Point Contest for the second consecutive season.
- **August 14-DeShields** drops a career-high 28 points, the highest scoring regulation performance by a rookie in the Sky's history.
- August 20-Courtney Vandersloot wins the WNBA Peak Performer Award for assists for the second consecutive season after recording a WNBA-record 8.6 assists per game. In addition, she broke the league record most assists in a season with 258.
- James Wade was named as the sixth general manager and head coach of the Chicago Sky on November 13. He remains in the position today.

Returning To The Playoffs (2019)

- Prior to the All-Star break, the Sky had won five out the six previous games and owned an 11-8 record. The lone loss during this stretch came at the hands of the Minnesota Lynx, and only by a point.
- July 15 Diamond DeShields, Quigley and Vandersloot were named as reserves to the 2019 WNBA All-Star Game.
- July 26 DeShields wins the 2019 WNBA All-Star Skills Challenge, beating out her teammate in Vandersloot among other league stars.
- August 7 Chicago set an **WNBA record for most points in a quarter (42)** since the league moved to a four-quarter format in 2006.
- August 26 Vandersloot wins the WNBA Eastern Conference Player of the Week.
- September 8 The Sky finish with a record of 20-14, qualifying for the playoffs for the first time since 2016. The team improved its win total by seven games from 2018.
- September 9 Vandersloot wins her third consecutive Peak Performer Award for assists after setting a league single-season record for assists with 300.
- September 11 Head Coach and General Manager James Wade wins the 2019 WNBA Coach of the Year, the first-ever in Sky franchise history.
- **September 12-**In the first round single elimination game against the Phoenix Mercury, the Sky exploded offensively for a 105-76 victory. DeShields, Astou Ndour, Dolson and Cheynne Parjer accounted for nearly 65% of the team's points. **The 29-point margin of victory was the team's largest in a postseasongame.**
- **September 15-**Chicago was seconds away from advancing to the WNBA semifinals but lost 93-92 off a heartbreaking three-point attempt from Dearica Hamby of the Los Vegas Aces in the second round.
- October 6-Vandersloot named to her first All-WNBA First Team and third All-WNBA Team of her career (two-time second team). DeShields named to the All-WNBA Second Team for the first time in her career.

To the Bubble (2020)

- April 13- **Allie Quigley** defeats future NBA Hall-of-Famer Chris Paul in the NBA & WNBA H-O-R-S-E Challenge presented by State Farm during the COVID-19 pandemic.
- April 17- Sky select Oregon forward Ruthy Hebard with the eighth overall pick of the 2020 WNBA Draft.
- June 15- WNBA announces plan to tip off 2020 season with a 22-game condensed schedule from the IMG Academy in Bradenton, Florida.
- July 6- WNBA announces 2020 season will be dedicated to social justice initiatives in light of honoring the lives of Breonna Taylor, George Floyd, Sandra Bland, Venessa Guillen and many more.
- July 26- Sky begins its season with a victory over the Las Vegas Aces.
- July 28- Sky announce Sky Takes Action social justice initiative, donating \$10 for every point scored, \$50 for any loss and \$100 for every victory during the course of the 2020 WNBA season.
- August 12- Chicago leaders announce pledge to match Sky players donation as part of Sky Takes Action initiative. Bob Arthur & Susan Anderson of Magellan Corporation as well as Sky owners Michael Alter and John Rodgers each individually matched the running total produced by the players.
- August 24- **Courtney Vandrslooot** wins WNBA Eastern Conference Player of the Week for the second time in 2020. It was the first time in her career where she received the honor on multiple occasions in a single season.
- August 27- Chicago Sky postpone game against Indiana Fever to shed light on the racial injustices of the country.
- September 1- **Courtney Vanderslooot** wins WNBA Eastern Conference Player of the Month for the first time in her career.
- September 1- **Courtney Vandersloot** sets WNBA single-game record 18 assists against Indiana.
- September 14- **Courtney Vandersloot** earns fourth consecutive WNBA Peak Performer Award.

SKY HISTORY: BY THE NUMBERS



2006 TEAM ROSTER



Head Coach & General Manager: Dave Cowens

Assistant Coaches: Steven Key **Athletic Trainer**: Georgia Fischer

Strength & Conditioning Coach: Ann Crosby

No.	Player	POS	HT	BIRTHDATE	COLLEGE	YEARS
14	Coretta Brown	G	5-9	October 21, 1980	North Carolina	3
33	Katie Cronin	G/F	6-0	September 8, 1977	Colorado State	R
12	Stacey Dales	F	6-0	September 5, 1979	Oklahoma	3
4	Candice Dupree	F	6-2	August 16, 1986	Temple	R
23	Deanna Jackson	F	6-2	December 15, 1979	UAB	4
24	Amanda Lassiter	F	6-1	June 9, 1979	Missouri	5
32	Stacey Lovelace	F	6-4	December 5, 1974	Purdue	4
15	Nikki McCray	G	5-11	December 17, 1971	Miichigan State	R
52	Liz Moeggenberg	F	6-1	May 25, 1984	Northern Illinois	1
2	Chelsea Newton	G	5-11	February 17, 1983	Rutgers	1
50	Bernadette Ngoyisa	С	6-3	August 26, 1982	DRC	R
11	Jia Perkins	G	5-8	February 23, 1982	Texas Tech	2
5	Elaine Powell	G	5-8	August 9, 1975	LSU	9
43	Ashley Robinson	С	6-4	August 12, 1982	Tennessee	1
21	Brooke Wyckoff	F	6-1	March 30, 1980	Florida State	5

2006 FINAL STATISTICS

			FI	IELD GC	DALS	3-POINT	FG	FREE THI	ROWS	REE	BOUNDS	3							
Player Brown Cronin Dales Dupree Jackson Lassiter Lovelace McCray Moeggenberg Newton Ngoyisa Perkins Powell Robinsion	G G 15 2 11 0 23 16 34 31 22 1 32 29 34 6 11 27 1 27 11 30 23 30 27 14 3 12 5	252 133 453 1,03 330 781 628 83 273 648	16-5 9-30 52-1 34 186 49-1 93-2 95-2 8-22 20-6 52-1 122- 105- 26-6	0 147 -407 124 254 229 2 63 1-55 1-231 -299	FG% 27.1 30.0 35.4 45.7 39.5 36.6 41.5 36.4 31.7 33.5 52.8 35.1 43.3 31.0	3PM-A 12-44 4-13 25-81 0-5 1-3 49-149 19-63 1-5 13-49 0-0 18-65 0-3 1-1	3P% 27.3 30.8 30.9 0.0 33.3 32.9 30.2 20.0 33.3 26.5 0.0 27.7 0.0	FTM-A 4-8 2-7 32-46 95-122 33-51 22-31 44-56 5-7 14-30 59-80 58-98 54-67 17-24 2-6	FT% 50.0 28.6 69.6 77.9 64.7 71.0 78.6 71.4 46.7 73.8 59.2 80.6 70.8 33.3	OREB 4 3 6 555 32 25 48 2 27 19 65 33 7 16	DREB 18 9 21 133 34 63 88 8 19 52 105 74 18 18	REB 22 12 27 188 \66 88 136 5 46 71 170 107 25 34	AST 26 2 40 60 13 65 22 5 17 58 28 97 37 6	STL 10 6 9 43 9 42 19 7 10 36 14 43 13 2	BLK 0 2 1 225 3 17 20 1 6 7 7 13 3 8	18 11 32 60 22 57 53 10 15 40 60 56 26 10	PF 12 18 39 72 38 89 69 8 14 69 89 72 26 19	PTS 48 24 161 467 132 257 253 22 58 176 302 282 69 21	AVG 3.2 2.2 7.0 13.7 6.0 8.0 7.4 2.0 2.1 6.5 10.1 9.4 4.9 1.8
Wyckjoff SKY	15 13				24.2	10-43	23.3	8-10	80.0 69.8	15	25	40	33	14	12	16	40	50	3.3
ÖPPONENT:	34 -	6,8 6,8		-2,175 -2,147	39.4 45.2	157-536 200-536	29.3 37.3	449-643 545-736	74.0	357 379	680 860	1,037 1,239	509 623	277 262	125 120	527 535	674 584	2,322 2,687	68.3 79.0

2006 SEASON SCHEDULE AND RESULTS

DATE	OPPONENT	SCORE	RECORD	HIGH SCORING	OPP. HIGH SCORING	HIGH ASSISTS	HIGH REBOUNDS	ATTENDANCE
May 20	@ Charlotte	(W) 83-82	1-0	Dupree-19	Sam-17	Powell-3	Dupree-6	N/A
May 23	SACRAMENTO	(L) 63-76	1-1	Lovelace-11	Powell-19	Powell-7	Robinson-8	N/A
May 26	INDIANA	(L) 60-75	1-2	Perkins-16	White-14	Perkins, Powell-3	Robinson-7	N/A
May 30	LOS ANGELES	(L) 55-64	1-3	Perkins-12	Leslie-19	Wyckoff-4	Lovelace-11	N/A
June 2	@ Houston	(L) 60-71	1-4	Lassiter-14	Thompson-23	Three players at 3	Jackson, Ngoyisa-7	N/A
June 4	DETROIT	(L) 66-81	1-5	Lassiter-14 Lassiter-20	Smith-21	Dupree-4	Dupree-7	N/A
June 7	@ Seattle	(L) 73-86	1-6	Dupree, Ngoyisa-16	Jackson-19	Lassiter-6	Ngoyisa-8	N/A
June 9	@ Los Angeles	(L) 73-66 (L) 65-73	1-7	Perkins-19	Leslie-19	Perkins-4	Perkins-9	N/A
June 10	@ Sacramento	(L) 70-80	1-8	Perkins, Dupree-17	Penicheiro-13	Perkins-4 Perkins-7	Ngoyisa-10	N/A
June 15	SEATTLE	(L) 70-80 (L) 61-74	1-9	Lovelace-15	Jackson-27	Perkins-7	Dupree-12	N/A
June 15 June 17	SAN ANTONIO	(L) 61-74 (L) 65-69	1-10	Perkins-21	Bibrzycka-16	Wyckoff-4	Perkins-10	N/A N/A
June 17 June 21	@ Indiana		1-10	Lovelace-13	Whitmore-17		Jackson-8	N/A N/A
June 21 June 23	CONNECTICUT	(L) 55-77 (L) 79-84	1-11	Perkins-13	Sales-23	Robinson-3 Perkins-4	Dupree-7	N/A N/A
June 25	@ Phoenix	(L) 77-90	1-13	Dupree-15	Pondexter-23	Newton, Powell-2	Three players at 5	N/A
June 29	CHARLOTTE	(W) 75-69	2-13	Dupree-15	Currie-15	Newton-4	Dupree-7	N/A
July 1	@ San Antonio	(L) 57-69	2-14	Dupree-16	Mattera-16	Dupree, Newton-4	Dupree-9	N/A
July 7	NEW YORK	(W) 78-73	3-14	Dupree-20	Hammon-18	Dupree, Newton-3	Dupree-6	N/A
July 9	@ Washington	(L) 83-89	3-15	Lassiter, Ngoyisa-17	Sanford-25	Lassiter-5	Lassiter-7	N/A
July 14	HOUSTON	(L) 77-82	3-16	Ngoyisa-16	Snow-24	Perkins-6	Three players at 5	N/A
July 16	WASHINGTON	(L) 75-83	3-17	Dales-15	Sanford-20	Dales-4	Ngoyisa-6	N/A
July 19	@ Minnesota	(L) 82-90	3-18	Dupree-14	Jacobs-24	Perkins-6	Ngoyisa-11	N/A
July 20	@ Connecticut	(L) 72-86	3-19	Perkins-21	Douglas-19	Perkins-6	Ngoyisa-6	N/A
July 22	@ Detroit	(L) 70-89	3-20	Dupree, Dales-12	Cash-17	Three players at 3	Moeggenberg, Lovelace-8	N/A
July 25	NEW YORK	(L) 72-79	3-21	Dupree-22	Kraayeveld-22	Dupree-5	Lassiter-8	N/A
July 27	@ Washington	(L) 74-92	3-22	Ngoyisa, Dales-18	Beard-26	Perkins-10	Ngoyisa-5	N/A
July 28	MINNESOTA	(W) 79-65	4-22	Dales-20	Hayden-18	Dales, Ngoyisa-4	Ngoyisa, Perkins-7	N/A
July 30	INDIANA	(L) 64-69	4-23	Dupree-25	Catchings-20	Lassiter, Perkins-6	Ngoyisa-6	N/A
August 1	PHOENIX	(L) 70-90	4-24	Lovelace-14	Taurasi-29	Moeggenberg-4	Ngoyisa-9	N/A
August 4	DETROIT	(L) 49-76	4-25	Lovelace-10	Ford, Pierson-15	Moeggenberg-3	Ngoyisa-8	N/A
August 5	@ New York	(L) 69-80	4-26	Dupree-24	Christon, Battle-21	Newton-5	Dupree-6	N/A
August 8	CONNECTICUT	(L) 59-85	4-27	Ngoyisa-19	Douglas-19	Brown, Dales-4	Dupree-10	N/A
August 10	@ Detroit	(L) 48-82	4-28	Dupree-12	Nolan-22	Lassiter-3	Lovelace-7	N/A
August 12	@ Charlotte	(L) 57-84	4-29	Ngoyisa-23	Sam-18	Brown-4	Ngoyisa, Dupree-10	N/A
August 13	@ Indiana	(W) 80-73	5-29	Ngoyisa-11	Douglas-19	Brown, Dales-4	Dupree-10	N/A
-								

2007 TEAM ROSTER



Head Coach & General Manager: Bo Overton **Assistant Coaches:** Stephanie White, Steven Key

Athletic Trainer: Georgia Fischer

REBOUNDS

Strength & Conditioning Coach: Ann Crosby

No.	Player	POS	HT	BIRTHDATE	COLLEGE	YEARS
3	Dominique Canty	G	5-9	March 2, 1977	Alabama	10
20	Kayte Christensen	F	6-2	November 16, 1980	UC Santa Barbara	5
14	Claire Coggins	G	5-11	May 19, 1985	Kansas State	R
12	Stacey Dales	F	6-0	September 5, 1979	Oklahoma	4
4	Candice Dupree	F	6-2	August 16, 1986	Temple	1
22	Armintie Herrington	G	5-9	April 3, 1985	Ole Miss	R
9	Cathy Joens	F	5-11	February 12, 1981	George Washington	R
44	Chasity Melvin	C/F	6-3	May 3, 1976	NC State	8
52	Liz Moeggenberg	F	6-1	May 25, 1984	Michigan State	1
11	Jia Perkins	G	5-8	February 23, 1982	Texas Tech	3
33	Stephanie Raymond	G	5-5	January 15, 1985	Northern Illinois	R
42	Carla Thomas	F	6-3	October 31, 1985	Vanderbilt	R
21	Brooke Wyckoff	F	6-1	March 30, 1980	Florida State	6
				2007 FINAL STATI	STICS	

FIELD GOALS 3-POINT FG

2007 FINAL STATISTICS DINT FG FREE THROWS REB

Player	0.00	BAINI	ECNA A	FC0/	ODBA A	0.00/	ET14 A	ETO/	0050	DDED	DED	A 0.T	OT!	DI K		ъ-	рто	A)/C
,	G GS	MIN	FGM-A	FG%	3PM-A	3P%	FTM-A	FT%	OREB		REB	AST	STL	BLK	TO		PTS	AVG
Canty	30 27	776	87-241	36.1	4-16	25.0	81-115	70.4	19	45	64	123	30	4	57	42	259	8.6
Christensen	23 7	212	20-48	41.7	0-0	0.0	8-18	44.4	17	26	43	7	10	5	21	59	48	2.1
Coggins	20 0	196	19-77	24.7	10-50	20.0	1-4	25.0	3	13	16	8	5	1	19	28	49	2.5
Dales	31 30	845	109-314	34.7	68-201	33.8	33-39	84.6	14	41	55	83	20	0	57	53	319	10.3
Dupree	33 33	1,078	210-471	44.6	0-5	0.0	124-160	77.5	79	175	254	46	49	41	81	82	544	16.5
Herrington	34 34	893	95-232	40.9	1-3	33.3	78-151	51.7	83	121	204	99	40	7	59	67	269	7.9
Joens	19 0	271	31-79	39.2	22-45	48.9	11-13	84.6	6	27	33	32	17	1	13	18	95	5.0
Melvin	29 25	853	109-233	46.8	1-5	20.0	69-119	62.7	66	127	193	37	32	22	69	88	288	9.9
Moeggenberg	23 0	206	17-41	41.5	1-6	16.7	2-5	40.0	26	5	31	6	3	2	10	15	37	1.6
Perkins	33 5	762	153-330	46.4	39-90	43.3	41-53	77.4	30	80	110	75	50	7	51	65	386	11.7
Raymond	20 0	180	20-61	32.8	14-44	31.8	7-13	53.8	2	12	14	27	4	0	18	11	61	3.1
Thomas	17 0	122	15-38	39.5	0-1	0.0	13-14	92.9	11	17	28	3	1	4	7	22	43	2.5
Wyckoff	34 7	520	32-85	37.6	24-67	35.8	10-13	76.9	24	84	108	47	20	18	27	81	98	2.9
SKY	34 -	6,972	925-2,277	40.6	186-544	34.2	489-723	67.6	383	782	1,165	597	262	112	510	634	2,525	74.3
OPPONENTS	34 -	6,972	963-2,243	42.9	184-481	38.3	501-642	78.0	379	846	1,225	584	242	138	566	683	2,611	76.8

2007 SEASON SCHEDULE AND RESULTS

DATE	OPPONENT	SCORE	RECORD	HIGH SCORING	OPP. HIGH SCORING	HIGH ASSISTS	HIGH REBOUNDS	ATTENDANCE
May 20	@ New York	(L) 71-83	0-1	Currie-20	Thorn-28	Herrington-8	Currie, Dupree-10	N/A
May 22	LOS ANGELES	(L) 64-81	0-2	Canty-18	Holdsclaw-18	Canty-4	Christensen-8	N/A
May 25	@ Minnesota	(W) 82-77	1-2	Dupree-25	Augustus-31	Dales-6	Christensen-7	N/A
May 31	CONNECTICUT	(L) 97-102	1-3	Dupree-29	Jones-31	Wyckoff-10	Wyckoff, Dupree-7	N/A
June 1	@ Washington	(W) 75-70	2-3	Dupree, Perkins-19	Beard-19	Canty-7	Melvin-15	N/A
June 3	MINNESOTA	(W) 78-72	3-3	Dupree-20	Augustus-23	Canty-5	Dupree-11	N/A
June 7	@ Phoenix	(L) 66-80	3-4	Melvin-15	Taurasi-22	Melvin, Canty-3	Melvin-11	N/A
June 9	@ San Antonio	(W) 70-609	4-4	Dupree-22	Hammon-20	Dales-5	Melvin-12	N/A
June 12	SEATTLE	(L) 69-81	4-5	Dupree-18	Jackson-19	Dales-7	Herrington-13	N/A
June 15	NEW YORK	(W) 73-66	5-5	Dupree-24	Christon-18	Herrington-6	Dupree-13	N/A
June 17	@ Connecticut	(W) 87-74	6-5	Dupree-28	Jones-22	Canty-6	Dupree, Melvin-8	N/A
June 19	SACRAMENTO	(L) 52-54	6-6	Dupree-21	Lawson-19	Canty-7	Dupree-14	N/A
June 23	WASHINGTON	(L) 86-99	6-7	Dupree-26	Milton-Jones-22	Herrington-6	Herrington, Melvin-9	N/A
June 26	@ Seattle	(L) 76-94	6-8	Perkins-19	Jackson-33	Three players at 4	Three players at 7	N/A
June 29	@ Sacramento	(W) 92-84	7-8	Perkins-39	Williams-Strong-16	Perkins-10	Herrington-9	N/A
July 1	@ Los Angeles	(W) 74-71	8-8	Dupree-24	Thomas-14	Herrington-6	Dupree-11	N/A
July 7	WASHINGTON	(L) 73-77	8-9	Dupree-24	Beard-25	Dales-6	Dupree-11	N/A
July 8	@ Indiana	(L) 70-86	8-10	Joens-16	Catchings-16	Perkins-4	Dupree-9	N/A
July 10	@ Detroit	(L) 84-92	8-11	Perkins-22	Cash-20	Perkins-4	Dupree-10	N/A
July 12	DETROIT	(L) 65-78	8-12	Perkins-17	Deanna-Nolan-18	Joens-5	Dupree-6	N/A
July 18	@ Indiana	(L) 74-75	8-13	Perkins-24	Catchings-22	Herrington, Canty-3	Herrington-7	N/A
July 21	INDIANA	(W) 68-65	9-13	Perkins-17	Whitmore-26	Canty-5	Herrington-8	N/A
July 22	SAN ANTONIO	(W) 84-82	10-13	Perkins-27	Young-Malcolm-25	Dales-4	Herrington-7	N/A
July 26	@ Detroit	(W) 83-73	11-13	Dupree-24	Mattera, Latta-13	Canty-5	Dupree-12	N/A
July 27	PHOENIX	(L) 96-98	11-14	Dales-23	Taurasi-26	Canty-8	Herrington, Melvin-8	N/A
July 29	HOUSTON	(W) 88-70	12-14	Dales-18	Turner-11	Canty, Joens-5	Melvin-5	N/A
July 31	@ Connecticut	(L) 56-74	12-15	Perkins-17	Douglas-18	Canty, Joens-3	Dupree, Perkins-7	N/A
August 3	DETROIT	(L) 60-66	12-16	Perkins-19	Pierson-15	Herrington, Canty-3	Perkins-7	N/A
August 5	@ Washington	(L) 66-71	12-17	Dupree-18	Milton-Jones-20	Canty-5	Melvin-12	N/A
August 7	INDIANA	(L) 70-75	12-18	Melvin-26	DeForge-16	Three players at 4	Dupree-20	N/A
August 11	CONNECTICUT	(L) 66-88	12-19	Dupree-18	Dydek-18	Perkins, Melvin-4	Dupree-6	N/A
August 14	NEW YORK	(W) 77-75	13-19	Perkins-24	Davenport-14	Canty-9	Wyckoff-10	N/A
August 16	@ Houston	(W) 81-70	14-19	Dales-17	Thompson-33	Canty-7	Dupree-9	N/A
August 19	@ New York	(L) 52-58	14-20	Canty-14	Christon-15	Canty-2	Wyckoff-9	N/A
-				-		-	-	



Head Coach & General Manager: Steven Key

Assistant Coaches: Michael Mitchell, Stephanie White

Athletic Trainer: Michelle Kania

Strength & Conditioning Coach: Ann Crosby

No.	Player	POS	HT	BIRTHDATE	COLLEGE	YEARS
3	Dominique Canty	G	5-9	March 2, 1977	Alabama	9
15	Quianna Chaney	G	5-11	April 14, 1986	LSU	R
4	Candice Dupree	F	6-2	August 16, 1986	Temple	2
42	Tye'sha Fluker	С	6-5	December 27, 1984	Tennessee	2
34	Sylvia Fowles	С	6-6	October 6, 1985	LSU	R
22	Armintie Herrington	G	5-9	April 3, 1985	Ole Miss	1
9	Cathy Joens	F	5-11	February 12, 1981	George Washington	1
44	Chasity Melvin	C/F	6-3	May 3, 1976	NC State	9
11	Jia Perkins	G	5-8	February 23, 1982	Texas Tech	4
32	K.B. Sharp	G	5-9	April 18, 1981	Cincinnati	4
21	Brooke Wyckoff	F	6-1	March 30, 1980	Florida State	7

2008 FINAL STATISTICS

			FIELD GO	JALS	3-POINT	FG	FREE I HI	HUWS	KE	BOUND	5								
Player	G GS	MIN	FGM-A	FG%	3PM-A	3P%	FTM-A	FT%	OREB	DREB	REB	AST	STL	BLK	то	PF	PTS	AVG	
Canty	28 28	737	71-180	39.4	1-6	16.7	83-124	66.9	24	47	71	115	28	3	54	74	226	8.1	
Chaney	28 0	241	23-83	27.7	12-50	24.0	10-12	83.3	4	24	28	24	16	3	23	19	68	2.4	
Dupree	34 34	1,119	208-455	45.7	1-7	14.3	138-177	78.0	77	193	270	78	36	45	98	78	555	16.3	
Fluker	26 2	231	25-65	38.5	1-3	33.3	19-25	76.0	11	23	34	10	6	8	18	40	70	2.7	
Fowles	17 14	430	77-150	51.3	0-0	0.0	24-41	58.5	28	99	127	5	19	36	37	32	178	10.5	
Herrington	34 11	763	85-194	43.8	0-1	0.0	65-125	52.0	57	68	125	59	36	12	50	79	235	6.9	
Joens	26 0	272	34-91	37.4	24-65	36.9	7-8	87.5	5	30	35	14	5	2	23	26	99	3.8	
Melvin	34 18	759	98-221	44.3	1-3	33.3	81-132	61.4	85	87	172	50	31	10	49	99	278	8.2	
Perkins	34 34	1,083	213-488	43.6	45-124	36.3	106-119	89.1	44	93	137	96	64	10	61	76	577	17.0	
Sharp	34 6	598	39-90	43.3	9-28	32.1	19-29	65.5	7	38	45	49	14	0	31	27	106	3.1	
Wyckoff	34 23	594	25-73	34.2	16-51	31.4	9-16	56.3	14	65	79	46	14	20	34	80	75	2.2	
SKY	34 -	6,875	899-2,093	43.0	110-340	32.4	564-812	69.5	356	770	1,126	546	546	147	523	639	2,472	72.7	
OPPONENTS	34 -	6,875	917-2,199	41.7	170-505	33.7	506-656	77.1	365	791	1,156	529	529	123	521	681	2,510	73.8	

			200	O OLAGOII GO	IIIDOLL AIID II	LOOLIO		
DATE	OPPONENT	SCORE	RECORD	HIGH SCORING	OPP. HIGH SCORING	HIGH ASSISTS	HIGH REBOUNDS	ATTENDANCE
May 17	@ Seattle	(L) 61-67	0-1	Melvin-15	Jackson-14	Perkins, Price-2	Dupree-10	12,079
May 22	SACRAMENTO	(W) 87-77	1-1	Dupree, Price-22	Brunson-16	Canty-6	Fowles-7	4,188
May 29	MINNESOTA	(L) 69-75	1-2	Fowles-16	Augustus-19	Canty-6	Fowles-11	3,014
June 1	CONNECTICUT	(L) 73-75	1-3	Perkins-21	Whalen-19	Canty-5	Fowles-12	2,276
June 3	LOS ANGELES	(L) 77-81	1-4	Dupree-22	Milton-Jones-24	Canty-8	Dupree-11	6,304
June 6	@ Atlanta	(W) 86-72	2-4	Canty, Perkins-16	Latta-17	Price-5	Dupree, Perkins-9	7,418
June 7	ATLANTA	(W) 91-70	3-4	Dupree-20	Lacy-18	Canty-6	Melvin-7	3,182
June 13	WASHINGTON	(L) 57-64	3-5	Perkins-17	Beard-22	Canty, Price-4	Dupree-8	2,600
June 18	@ Los Angeles	(L) 67-80	3-6	Perkins-18	Leslie-21	Canty, Dupree-3	Dupree-8	7,245
June 20	@ Phoenix	(L) 105-112	3-7	Perkins-30	Taurasi-33	Dupree-5	Dupree-12	7,311
June 22	@ Sacramento	(L) 70-82	3-8	Perkins-22	Kelly-13	Canty-8	Dupree-11	6,107
June 26	PHOENIX	(L) 79-89	3-9	Melvin-19	Miller-17	Wyckoff-9	Melvin-15	3,103
June 28	DETROIT	(W) 76-59	4-9	Dupree-18	Murphy-13	Melvin-5	Dupree, Melvin-8	3,407
July 1	@ Minnesota	(W) 73-71	5-9	Dupree-26	Wiggins-17	Canty-5	Melvin-11	4,765
July 2	@ Indiana	(L) 67-74	5-10	Dupree-20	Catchings-18	Dupree, Wyckoff-4	Dupree-13	6,196
July 5	@ Atlanta	(L) 84-91	5-11	Perkins-24	Lacy, Latta-18	Canty-6	Dupree-8	8,468
July 10	SAN ANTONIO	(L) 67-75	5-12	Perkins-17	Wauters-23	Canty, Perkins-4	Dupree-8	3,040
July 12	@ Indiana	(L) 57-66	5-13	Dupree-19	Douglas-25	Melvin-5	Melvin-12	7,134
July 13	ATLANTA	(W) 79-66	6-13	Dupree, Perkins-18	Mattera-21	Four players at 3	Price-7	2,907
July 16	@ Detroit	(L) 63-66	6-14	Perkins-26	Ford-14	Dupree, Melvin-4	Dupree-12	15,210
July 18	CONNECTICUT	(W) 73-65	7-14	Perkins-15	Jones-18	Sharp-4	Dupree-9	3,379
July 20	@ Connecticut	(L) 67-74	7-15	Price-15	Jones-23	Perkins-5	Melvin-10	7,367
July 22	INDIANA	(W) 68-60	8-15	Dupree-20	Douglas, Sutton-Brown-14	Perkins-8	Perkins-10	3,035
July 24	@ San Antonio	(L) 67-78	8-16	Dupree-20	Young-Malcolm-20	Perkins, Sharp-3	Dupree-10	9,372
July 26	@ Houston	(L) 65-79	8-17	Dupree-28	Thompson-16	Perkins-5	Perkins-7	6,569
August 28	@ New York	(W) 69-60	9-17	Perkins-19	Carson-19	Price-5	Fowles-10	8,566
August 29	@ Washington	(W) 79-75	10-17	Perkins-28	Beard-18	Price-4	Fowles-13	10,043
August 31	DETROIT	(W) 82-81	11-17	Dupree-24	Smith-23	Dupree-7	Fowles-12	4,197
September 4	SEATTLE	(L) 62-70	11-18	Perkins-22	Bird-19	Canty-6	Dupree-6	3,829
September 5	@ Connecticut	(L) 75-80	11-19	Perkins-18	Whitmore-17	Canty-7	Fowles-6	8,088
September 7	@ New York	(L) 61-69	11-20	Perkins-18	McCarville-16	Canty, Sharp-2	Fowles-12	7,903
September 9	WASHINGTON	(W) 78-59	12-20	Perkins-17	Humphrey-15	Dupree-6	Dupree-10	3,087
September 12	NEW YORK	(L) 62-69	12-21	Dupree-18	Christon-27	Canty, Wyckoff-4	Dupree, Fowles-6	5,681
September 14	HOUSTON	(L) 76-79	12-22	Dupree-20	Thompson-26	Canty-6	Price-7	4,917



Head Coach & General Manager: Bo Overton **Assistant Coaches:** Steven Key, Stephanie White

Athletic Trainer: Georgia Fischer


Strength & Conditioning Coach: Ann Crosby

No.	Player	POS	HT	BIRTHDATE	COLLEGE	YEARS						
8	Mistie Bass	F	6-3	December 2, 1983	Duke	4						
3	Dominique Canty	G	5-9	March 2, 1977	Alabama	10						
4	Candice Dupree	F	6-2	August 16, 1986	Temple	3						
0	Shyra Ely	F	6-2	August 9, 1983	Tennessee	4						
34	Sylvia Fowles	С	6-6	October 6, 1985	LSU	1						
55	Chen Nan	С	6-5	January 8, 1983	China	R						
22	Armintie Herrington	G	5-9	April 3, 1985	Ole Miss	2						
11	Jia Perkins	G	5-8	February 23, 1982	Texas Tech	5						
32	K.B. Sharp	G	5-9	April 18, 1981	Cincinnati	5						
5	Erin Thorn	G	5-9	May 19, 1981	BYU	7						
7	Kristi Toliver	G	5-7	January 24, 1987	Maryland	R						
21	Brooke Wyckoff	F	6-1	March 30, 1980	Florida State	8						
1	Tamera Young	F	6-2	October 30, 1986	James Madison	1						
		2009 FINAL STATISTICS										

FIFI D GOALS	3-POINT FG	FREE THROWS	REBOUNDS

Player	G GS	MIN	FGM-A	FG%	3PM-A	3P%	FTM-A	FT%	OREB	DREB	REB	AST	STL	BLK	TO	PF	PTS	AVG
Bass	8 5	126	20-39	51.3	0-2	0.0	9-16	56.3	12	15	27	3	5	3	4	12	49	6.1
Canty	34 34	776	74-194	38.1	4-11	36.4	82-119	68.9	18	45	63	109	28	5	57	96	234	6.9
Dupree	34 34	1,186	204-476	42.9	24-62	38.7	102-130	78.5	76	192	268	75	35	41	81	54	534	15.7
Ely	34 9	497	84-201	41.8	23-60	38.3	41-51	80.4	22	66	88	20	12	8	36	55	232	6.8
Fowles	24 20	692	103-172	59.9	0-0	0.0	64-99	64.6	52	136	188	19	21	35	76	72	270	11.3
Herrington	22 0	323	27-70	38.6	0-0	0.0	23-40	57.5	25	34	59	26	12	1	18	32	77	3.5
Nan	26 5	320	46-95	48.4	0-0	0.0	5-8	62.5	23	32	55	6	8	9	29	38	97	3.7
Perkins	34 34	931	158-379	41.7	30-78	38.5	104-123	84.6	28	88	116	100	73	6	55	78	450	13.2
Sharp	27 0	325	23-57	40.4	6-17	35.3	18-19	94.7	3	17	20	25	8	2	23	15	70	2.6
Thorn	34 0	577	72-170	42.4	37-92	40.2	30-33	90.9	13	40	53	53	20	0	31	32	211	6.2
Toliver	27 0	386	72-159	45.3	40-90	44.4	21-23	91.3	6	31	37	51	10	3	44	33	205	7.6
Wyckoff	27 23	531	28-74	37.8	20-51	39.2	7-8	87.5	17	56	73	38	10	20	29	61	83	3.1
Young	10 6	129	16-46	34.8	2-8	25.0	16-18	88.9	10	20	30	7	7	4	11	18	50	5.0
SKY	34 -	6,825	930-2,136	43.5	186-471	39.5	527-693	76.0	307	776	1,083	532	249	138	532	605	2,573	75.7
ÖPPONENTS	34 -	6,825	1,004-2,269	44.2	206-593	34.7	479-613	78.1	359	797	1,156	610	273	121	489	636	2,693	79.2

DATE June 6 June 12	OPPONENT @ Minnesota ATLANTA	SCORE (L) 85-102 (W) 81-73	RECORD 0-1 1-1	HIGH SCORING Perkins-24 Dupree-23	OPP. HIGH SCORING Augustus-23 Castro Marques-20	HIGH ASSISTS Canty-6 Perkins-8	HIGH REBOUNDS Perkins-6 Dupree-8	ATTENDANCE 8,708 5,689
June 14	SEATTLE	(W) 64-57	2-1	Dupree-14	Jackson-22	Wyckoff-3	Fowles-15	2,681
June 16	CONNECTICUT	(W) 78-75	3-1	Perkins-25	Jones, Whitmore-16	Perkins-5	Fowles-10	2,396
June 19	@ Connecticut	(L) 61-91	3-2	Toliver-14	Jones-17	Price-3	Fowles-9	5,892
June 20	@ Washington	(L) 72-81	3-3	Perkins-15	Beard-31	Perkins-6	Price-7	11,745
June 23	@ Atlanta	(W) 99-98	4-3	Perkins-22	McCoughtry-26	Perkins-6	Dupree-10	10,351
June 27	WASHINGTON	(W) 68-63	5-3	Dupree-23	Harding-15	Perkins-5	Fowles-10	3,918
June 30	SACRAMENTO	(W) 74-72	6-3	Perkins-17	Powell-21	Perkins-8	Fowles-14	2,721
July 3	@ San Antonio	(L) 72-85	6-4	Price-17	Young-Malcolm-19	Canty-5	Ely-5	6,662
July 7	@ Sacramento	(L) 73-83	6-5	Perkins-21	Maiga-Ba, Lawson-13	Perkins-6	Perkins-5	5,672
July 8	@ Phoenix	(L) 70-90	6-6	Dupree-22	Taurasi-22	Price-2	Dupree-12	5,597
July 10	INDIANA	(L) 54-83	6-7	Ely-12	Murphy-15	Toliver-4	Dupree-8	4,021
July 12	@ Seattle	(W) 86-81	7-7	Dupree-28	Jackson, Wright-18	Toliver-7	Dupree-7	6,796
July 15	@ Indiana	(L) 74-84	7-8	Dupree-17	Sutton-Brown-22	Three players at 3	Dupree-10	10,050
July 19	SAN ANTONIO	(W) 85-75	8-8	Perkins-29	Hammon-22	Canty-6	Dupree-11	3,282
July 22	NEW YORK	(L) 70-77	8-9	Fowles-15	Spencer-15	Canty-4	Dupree-11	5,881
July 23	@ Washington	(L) 64-75	8-10	Perkins-14	Langhorne-16	Toliver-2	Fowles-7	11,651
July 29	LOS ANGELES	(W) 75-63	9-10	Perkins-18	Milton-Jones-15	Dupree-5	Fowles-7	5,633
August 1	CONNECTICUT	(W) 84-72	10-10	Dupree-23	White-16	Canty-6	Dupree-8	3,071
August 5	@ Indiana	(L) 67-76	10-11	Dupree-19	Douglas-14	Canty-4	Dupree-13	6,581
August 8	@ Atlanta	(W) 82-80	11-11	Thorn-20	Latta-18	Perkins-5	Dupree-11	5,424
August 9	@ Detroit	(L) 58-64	11-12	Dupree-16	Zellous-19	Wyckoff-3	Fowles-18	6,893
August 14	@ New York	(W) 88-77	12-12	Fowles-22	Christon-25	Canty-6	Dupree, Fowles-9	9,832
August 15	MINNESOTA	(W) 79-76	13-12	Thorn-17	Hodges-25	Canty-8	Dupree-14	3,877
August 18	PHOENIX	(L) 99-106	13-13	Ely-26	Taurasi-27	Dupree-5	Dupree-7	6,102
August 22	DETROIT	(L) 67-76	13-14	Dupree-20	Smith-17	Three players at 3	Dupree-14	5,167
August 25	@ Los Angeles	(L) 63-75	13-15	Ely-16	Parker, Leslie-21	Canty-4	Dupree-8	9,615
August 28	NEW YORK	(W) 96-77	14-15	Dupree-26	Jackson-Jones-16	Dupree-4	Dupree-6	3,707
August 30	@ New York	(L) 63-77	14-16	Dupree-15	Christon-18	Thorn-7	Dupree-13	8,685
September 4	WASHINGTON	(W) 92-86	15-16	Fowles-13	Ajavon-32	Perkins-5	Dupree-10	3,421
September 6	@ Detroit	(L) 75-84	15-17	Dupree, Ely-18	Nolan-19	Ely, Sharp-3	Ely-8	6,619
September 10	INDIANA	(W) 86-79	16-17	Toliver-19	Douglas-25	Canty-6	Dupree-9	2,902
September 12	DETROIT	(L) 69-80	16-18	Dupree-27	Zellous-20	Canty-6	Dupree-7	5,334



Head Coach & General Manager: Steven Ke

Assistant Coaches: Michael Mitchell, Stephanie White

Athletic Trainer: Michelle Kania

Strength & Conditioning Coach: Ann Crosby

No.	Player	POS	HT	BIRTHDATE	COLLEGE	YEARS
8	Mistie Bass	F	6-3	December 2, 1983	Duke	4
3	Dominique Canty	G	5-9	March 2, 1977	Alabama	11
7	Shameka Christon	F	6-1	February 15, 1982	Arkansas	6
34	Sylvia Fowles	С	6-6	October 6, 1985	LSU	2
33	Cathrine Kraayeveld	F	6-3	September 30, 1981	Oregon	5
7	Shay Murphy	G	5-11	April 15, 1985	Southern California	3
11	Jia Perkins	G	5-8	February 23, 1982	Texas Tech	6
10	Epiphanny Prince	G	5-9	January 11, 1988	Rutgers	R
32	Christi Thomas	С	6-3	August 14, 1982	Georgia	6
5	Erin Thorn	G	5-9	May 19, 1981	BYU	7
1	Tamera Young	F	6-2	October 30, 1986	James Madison	2

2010 FINAL STATISTICS 3-POINT FG FREE THROWS REPOUNDS

			FIELD G	UALS	3-POINT	FG	FREE IT	HUW5	RE	BOUND	5								
Player	G GS	MIN	FGM-A	FG%	3PM-A	3P%	FTM-A	FT%	OREB	DREB	REB	AST	STL	BLK	то	PF	PTS	AVG	
Bass	34 20	642	68-129	52.7	0-2	0.0	30-48	62.5	54	77	131	36	19	15	39	49	166	4.9	
Canty	34 34	884	105-244	43.0	2-11	18.2	95-137	69.3	34	53	87	115	33	7	76	89	307	9.0	
Christon	10 9	213	28-78	35.9	14-35	40.0	15-16	93.8	3	21	24	24	3	2	9	23	85	8.5	
Fowles	34 34	1,087	228-392	58.2	1-1	100	149-196	76.0	74	264	338	51	39	88	82	75	606	17.8	
Kraayeveld	34 14	722	63-180	35.0	31-98	31.6	21-24	87.5	24	69	93	43	21	19	48	48	178	5.2	
Murphy	11 0	155	17-59	28.8	8-28	28.6	14-21	66.7	7	13	20	9	9	0	11	18	56	5.1	
Perkins	34 34	936	145-366	39.6	38-109	34.9	35-43	81.4	35	63	98	83	56	6	40	61	363	10.7	
Prince	34 2	665	117-274	42.7	24-71	33.8	76-97	78.4	14	54	68	92	55	5	60	67	334	9.8	
Thomas	15 0	127	8-20	40.0	0-1	0.0	3-6	50.0	6	20	26	2	1	3	7	35	19	1.3	
Thorn	34 0	683	70-170	41.2	42-100	42.0	32-36	88.9	12	52	64	73	20	2	45	39	214	6.3	
Young	32 22	595	76-210	36.2	13-47	27.7	52-76	68.4	33	65	98	50	25	7	49	64	217	6.8	
SKY	34 -	6,875	942-2,158	43.7	174-510	34.1	528-709	74.5	310	767	1,077	581	284	160	497	497	2,586	76.1	
OPPONENTS	34 -	6,875	978-2,202	44.4	207-549	37.7	448-598	74.9	342	793	1,135	622	257	120	535	535	2,611	76.8	

			20.	0 0 1 7 0 0 11 0 0	IIIDOLL AIID II	LOGEIO		
DATE	OPPONENT	SCORE	RECORD	HIGH SCORING	OPP. HIGH SCORING	HIGH ASSISTS	HIGH REBOUNDS	ATTENDANCE
May 15	@ Connecticut	(L) 61-74	0-1	Fowles-16	Jekabsone-Zogota-18	Christon-4	Fowles-9	8,072
May 16	@ New York	(L) 82=85	0-2	Fowles-23	Pondexter-22	Canty-5	Canty-8	12,088
May 22	INDIANA	(L) 86-92	0-3	Fowles-22	Catchings-28	Canty-5	Fowles-12	6,477
May 23	@ Indiana	(L) 61-69	0-4	Kraayeveld-11	Catchings-13	Fowles, Kraayeveld-2	Fowles-9	7,665
May 27	SEATTLE	(W) 84-75	1-4	Fowles-19	Jackson-15	Canty-4	Fowles-8	2,923
May 29	@ Minnesota	(W) 73-58	2-4	Fowles-18	Houston, McCants-12	Canty, Prince-4	Bass-6	6,129
June 4	@ Atlanta	(W) 80-70	3-4	Fowles-19	Castro Marques-18	Christon-8	Fowles-9	2,515
June 5	TULSA	(W) 95-70	4-4	Fowles-32	Zolman-20	Canty-6	Fowles-13	4,549
June 8	NEW YORK	(L) 70-85	4-5	Prince-20	Pondexter-31	Four players at 3	Fowles-6	2,408
June 11	WASHINGTON	(L) 78-95	4-6	Fowles-23	Harding-25	Three players at 4	Fowles-7	3,107
June 15	ATLANTA	(L) 86-93	4-7	Perkins-25	Castro Marques-31	Canty-6	Young-7	3,292
June 19	@ Washington	(L) 61-65	4-8	Fowles-17	Smith-17	Perkins-4	Fowles-9	9,034
June 22	@ Connecticut	(W) 86-77	5-8	Princce-19	Charles-14	Prince, Young-4	Fowles-9	6,987
June 25	WASHINGTON	(W) 79-72	6-8	Perkins-20	Langhorne-25	Canty-4	Fowles-7	3,419
June 27	INDIANA	(L) 64-70	6-9	Thorn-15	Hoffman-13	Prince, Thorn-3	Fowles-17	4,051
July 1	CONNECTICUT	(W) 92-80	7-9	Fowles-26	Gruda-17	Bass, Canty-5	Fowles-11	3,061
July 3	@ Atlanta	(W) 88-82	8-9	Fowles-22	McCoughtry-20	Three players at 2	Fowles-12	6,920
July 6	INDIANA	(L) 51-58	8-10	Fowles-26	Catchings-16	Prince-4	Fowles-18	3,732
July 11	@ New York	(L) 54-57	8-11	Perkins-26	Pondexter-30	Fowles-3	Fowles-19	9,644
July 14	SAN ANTONIO	(W) 88-61	9-11	Three players at 14	Young-Malcolm-14	Canty, Prince-5	Bass-7	6,950
July 16	LOS ANGELES	(W) 80-68	10-11	Thorn-15	Milton-Jones-21	Canty-6	Fowles-10	4,841
July 18	@ Washington	(W) 61-59	11-11	Fowles-13	Langhorne-12	Three players at 3	Fowles-11	8,790
July 23	NEW YORK	(L) 71-79	11-12	Prince-14	McWilliams-Franklin-18	Canty-6	Fowles-16	5,256
July 24	@ San Antonio	(W) 75-72	12-12	Fowles-23	Hodges, Young-Malcolm-13	Caanty-6	Fowles-12	8,999
July 27	@ Indiana	(L) 74-78	12-13	Fowles-18	Catchings-16	Thorn, Young-4	Fowles-8	6,853
July 30	@ Seattle	(L) 60-80	12-14	Fowles-13	Cash-16	Fowles-5	Bass-7	7,749
August 1	@ Phoenix	(L) 96-97	12-15	Fowles-35	Taurasi-35	Prince-5	Fowles-8	11,237
August 4	@ Los Angeles	(L) 77-82	12-16	Perkins-16	Milton-Jones-22	Canty, Perkins-4	Fowles-11	9,732
August 7	MINNESOTA	(L) 82-87	12-17	Perkins-16	Augustus-27	Canty-6	Fowles-11	4,992
August 10	PHOENIX	(W) 91-82	13-17	Fowles-24	Taurasi-28	Four players at 4	Fowles-14	4.089
August 14	ATLANTA	(L) 74-98	13-18	Prince-18	de Souza-17	Prince-4	Fowles-9	4,214
August 17	@ Atlanta	(W) 84-79	14-18	Fowles-18	Castro Marques-19	Young-5	Fowles-14	5,209
August 20	CONNECTICUT	(L) 71-78	14-19	Prince-19	Montgomery-20	Canty-7	Fowles-6	5,598
August 21	@ Tulsa	(L) 71-84	14-20	Fowles-16	Jackson-Jones, Zolman-17	Canty-5	Fowles-7	6,231
. 5		. ,			, 	· · · · • ·		-, -



Head Coach & General Manager: Pokey Chatman **Assistant Coaches:** Jeff House, Christie Sides

Athletic Trainer: Michelle Kania

Strength & Conditioning Coach: Ann Crosby

No.	Player	POS	HT	BIRTHDATE	COLLEGE	YEARS
3	Dominique Canty	G	5-9	March 2, 1977	Alabama	12
34	Sylvia Fowles	С	6-6	October 6, 1985	LSU	3
33	Cathrine Kraayeveld	F	6-3	September 30, 1981	Oregon	6
7	Shay Murphy	G	5-11	April 15, 1985	Southern California	4
10	Epiphanny Prince	G	5-9	January 11, 1988	Rutgers	1
2	Michelle Snow	F/C	6-5	March 20, 1980	Tennessee	9
30	Carolyn Swords	С	6-6	July 19, 1989	Boston College	R
5	Erin Thorn	G	5-9	May 19, 1981	BYU	8
21	Courtney Vandersloot	G	5-8	February 8, 1989	Gonzaga	R
14	Lindsay Wisdom-Hylton	F	6-2	May 26, 1986	Purdue	2
1	Tamera Young	F	6-2	October 30, 1986	James Madison	3

2011 FINAL STATISTICS

			FIELD G	OALS	3-POIN	I FG	FREE IF	HOWS	KE	BOUND	S							
Player	G GS	MIN	FGM-A	FG%	3PM-A	3P%	FTM-A	FT%	OREB	DREB	REB	AST	STL	BLK	то	PF	PTS	AVG
Canty	22 8	331	35-110	31.8	1-7	14.3	19-33	57.6	8	19	27	45	10	2	32	37	90	4.1
Fowles	34 34	1,175	263-445	59.1	0-0	0.0	154-201	76.6	100	247	347	22	41	68	96	85	680	20.0
Kraayeveld	33 15	681	66-167	39.5	52-127	40.9	11-15	73.3	24	62	86	41	21	8	38	40	195	5.9
Murphy	10 0	205	31-84	36.9	10-25	40.0	26-28	92.9	26	22	48	11	13	4	19	29	98	9.8
Prince	34 27	1,001	162-432	37.5	50-134	37.3	90-112	80.4	23	48	71	102	79	13	57	76	464	13.6
Snow	34 30	821	82-180	45.6	0-2	0.0	38-50	76.9	39	174	213	64	16	44	70	84	202	5.9
Swords	29 4	218	28-53	52.8	0-0	0.0	21-24	87.5	17	34	51	9	5	7	16	26	77	2.7
Thorn	34 7	571	66-163	40.5	32-81	39.5	18-19	94.7	9	49	58	83	11	3	59	12	182	5.4
Vandersloot	34 26	777	84-215	39.1	16-59	27.1	36-47	76.6	5	62	67	127	24	13	92	86	220	6.5
Wisdom-Hylton	29 0	234	22-53	41.5	0-1	0.0	4-8	50.0	18	36	54	18	11	14	21	36	48	1.7
Young	33 19	792	102-240	42.5	1-7	14.3	55-76	72.4	41	83	124	43	37	9	62	98	260	7.9
SKY	34 -	6,850	943-2,153	43.8	163-448	36.4	475-616	77.1	310	838	1,148	567	269	185	599	599	2,524	74.2
OPPONENTS	34 -	6,850	936-2,240	41.8	166-492	33.7	518-679	76.3	331	776	1,107	566	313	159	501	501	2,556	75.2

DATE OPPONENT SCORE RECORD HIGH SCORING OPP. HIGH SCORING HIGH ASSISTS HIGH REBOUNDS ATTENDAN June 10 @ Indiana (L) 57-65 0-1 Prince-20 Douglas-19 Vandersloot-7 Three players at 7 8,024 June 10 @ Washington (W) 84-77 2-1 Fowles-23 Ajavon-24 Canty-6 Snow-8 11,943 June 19 W SEV YORK (W) 85-73 3-1 Fowles-27 Pondexter-20 Prince-8 Fowles-11 5,718 June 19 @ Connecticut (L) 68-83 3-2 Fowles-23 Charles-31 Vandersloot-6 Fowles-12 6,875	NCE
June 10 CONNECTICUT (W) 78-75 1-1 Fowles-23 Montgomery-22 Prince-7 Fowles-13 6,609 June 11 @ Washington (W) 84-77 2-1 Fowles-23 Ajavon-24 Canty-6 Snow-8 11,943 June 17 NEW YORK (W) 85-73 3-1 Fowles-27 Pondexter-20 Prince-8 Fowles-11 5,718	
June 11 @ Washington (W) 84-77 2-1 Fowles-23 Ajavon-24 Canty-6 Snow-8 11,943 June 17 NEW YORK (W) 85-73 3-1 Fowles-27 Pondexter-20 Prince-8 Fowles-11 5,718	
June 17 NEW YORK (W) 85-73 3-1 Fowles-27 Pondexter-20 Prince-8 Fowles-11 5,718	
June 19 @ Connecticut (L) 68-83 3-2 Fowles-23 Charles-31 Vandersloot-6 Fowles-12 6.875	
June 21 @ Atlanta (L) 68-71 3-3 Fowles-21 McCoughtry-14 Vandersloot-6 Snow-12 6,154	
June 23 CONNECTICUT (W) 107-101 4-3 Prince-25 Montgomery-33 Vandersloot-10 Snow-17 3,319	
June 25 PHOENIX (L) 78-86 4-4 Fowles-28 Taurasi-23 Vandersloot-4 Fowles-11 5,547	
June 28 SAN ANTONIO (L) 74-84 4-5 Prince-19 Young-Malcolm-19 Prince, Thorn-4 Fowles-12 3,894	
July 1 @ Phoenix (L) 84-97 4-6 Prince-19 Taurasi-24 Prince-6 Wisdom-Hylton-8 9,517	
July 5 WASHINGTON (W) 78-65 5-6 Fowles-34 Coleman-14 Thorn-4 Fowles-16 3,187	
July 9 ATLANTA (W) 81-69 6-6 Prince-24 McCoughtry-17 Vandersloot-9 Fowles-12 5,679	
July 10 @ New York (L) 73-80 6-7 Fowles, Vandersloot-14 Pondexter, Carson-18 Young-4 Fowles-8 7,315	
July 13 TULSA (W) 74-52 7-7 Fowles-21 Lacy-13 Prince-6 Fowles-13 13,838	
July 16 @ Atlanta (L) 68-76 7-8 Fowles-20 McCoughtry-24 Thorn-9 Snow-12 7,413	
July 19 SEATTLE (W) 78-69 8-8 Fowles-24 Bird-26 Vandersloot-7 Fowles-9 6,026	
July 21 @ Indiana (L) 63-77 8-9 Fowles-21 Davenport-20 Thorn-5 Snow-6 8,050	
July 26 CONNECTICUT (L) 66-77 8-10 Prince-16 Jones-22 Young-5 Fowles-12 3,091	
July 28 @ Tulsa (W) 64-55 9-10 Fowles-14 Latta-20 Snow-5 Snow-11 4,012	
July 30 LOS ANGELES (L) 84-88 9-11 Thorn-17 Millton-Jones-19 Prince-5 Fowles-9 5,909	
August 4 @ New York (L) 49-59 9-12 Fowles-11 Pondexter-15 Prince-3 Fowles-8 10,133	
August 7 INDIANA (W) 88-69 10-12 Fowles, Murphy-21 Douglas-14 Thorn-4 Fowles-12 5,794	
August 9 @ Connecticut (L) 58-69 10-13 Fowles-19 Charles-16 Vandersloot-3 Young-15 6,049	
August 12 MINNESOTA (L) 76-79 10-14 Fowles-28 Whalen-16 Vandersloot-8 Fowles-13 6,289	
August 14 @ San Antonio (W) 85-73 11-14 Fowles-28 Perkins-18 Canty-6 Fowles-17 7,060	
August 20 @ Washington (W) 71-70 12-14 Fowles-25 Ajavon-23 Prince, Young-4 Fowles-11 10,273	
August 23 ATLANTA (L) 80-83 12-15 Fowles-20 McCoughtry-22 Snow-3 Fowles-12 2,876	
August 26 WASHINGTON (W) 80-67 13-15 Prince-18 Langhorne-19 Vandersloot, Thorn-5 Fowles-12 4,434	
August 28 NEW YORK (W) 74-73 14-15 Fowles, Thorn-17 Pierson-19 Thorn, Young-4 Fowles-14 5,707	
August 30 @ New York (L) 67-71 14-16 Fowles-22 Pondexter-19 Thorn-4 Fowles-8 6,334	
September 4 INDIANA (L) 80-88 14-17 Prince-21 Catchings, Douglas-17 Prince-6 Fowles-9 6,199	
September 8 @ Minnesota (L) 69-78 14-18 Fowles, Thorn-17 Augstus-22 Vandersloot, Swords-4 Swords-8 8,781	
September 10 @ Los Angeles (L) 67-74 14-19 Fowles-18 Milton-Jones-15 Canty-6 Fowles-11 13,501	
September 11 @ Seattle (L) 70-81 14-20 Fowles-30 Smith, Little-17 Thorn-7 Fowles-13 13,659	



Head Coach & General Manager: Pokey Chatman **Assistant Coaches:** Jeff Jouse, Christie Sides

Athletic Trainer: Natalie Meckstroth

Strength & Conditioning Coach: Ann Crosby

No.	Player	POS	HT	BIRTHDATE	COLLEGE	YEARS
8	Swin Cash	F	6-1	September, 22 1979	Connecticut	10
34	Sylvia Fowles	С	6-6	October 10, 1985	LSU	4
7	Shay Murphy	G	5-11	April 15, 1985	Southern California	5
21	Ticha Penicheiro	G	5-11	September 18, 1974	Old Dominion	13
5	Sonja Petrovic	F	6-1	February 18, 1989	Serbia	R
10	Ephiphanny Prince	G	5-9	January 11, 1988	Rutgers	2
00	Ruth Riley	C/F	6-5	August 28, 1979	Notre Dame	11
30	Carolyn Swords	С	6-6	July 19, 1989	Boston College	1
22	Courtney Vandersloot	G	5-8	February 8, 1989	Gonzaga	1
43	Le'coe Willingham	F	6-0	February 10, 1981	Auburn	8
1	Tamera Young	F	6-2	October 30, 1986	James Madison	4

2012 FINAL STATISTICS

			FIELD G	UALS	3-POIN	I FG	FREE IF	HUWS	KE	BOUND	5							
Player	G GS	MIN	FGM-A	FG%	3PM-A	3P%	FTM-A	FT%	OREB	DREB	REB	AST	STL	BLK	то	PF	PTS	AVG
Cash	34 34	1,021	126-343	36.7	32-114	28.1	75-98	76.5	55	142	197	79	34	17	94	81	359	10.6
Fowles	25 25	778	157-246	63.8	0-0	0.0	92-133	69.2	94	166	260	21	33	30	53	55	406	16.2
Murphy	29 3	538	87-207	42.0	45-102	44.1	27-37	73.0	30	54	84	27	32	6	30	45	246	8.5
Penicheiro	19 6	242	12-34	35.3	3-15	20.0	6-11	54.5	2	22	24	39	8	3	38	13	33	1.7
Petrovic	30 2	453	54-151	35.8	17-61	27.8	20-26	76.9	13	55	68	31	15	15	39	42	145	4.8
Prince	26 25	780	157-355	44.2	59-145	40.7	98-109	89.9	24	67	91	80	47	7	52	58	471	18.1
Riley	33 14	476	36-95	37.9	5-18	27.8	11-14	78.6	17	62	79	33	23	20	27	74	88	2.7
Swords	30 9	334	52-91	57.1	0-0	0.0	15-22	68.2	45	51	96	8	11	14	19	57	119	4.0
Vandersloot	34 27	906	118-291	40.5	28-84	33.3	37-57	64.9	6	65	71	157	44	7	111	89	301	8.9
Willingham	33 1	610	40-128	31.3	20-73	27.4	14-23	60.9	34	62	96	31	15	4	57	60	114	3.5
Young	33 24	804	116-274	42.3	0-1	0.0	40-66	60.6	44	78	122	47	34	6	46	90	272	8.2
SKY	34 -	6,950	957-2,221	43.1	209-615	34.0	435-596	73.0	364	824	1,188	553	553	129	605	664	2,558	75.2
OPPONENTS	34 -	6,950	922-2,147	42.9	195-551	35.4	527-690	76.4	276	746	1,022	570	570	154	538	571	2,566	75.5

DATE	OPPONENT	SCORE	RECORD	HIGH SCORING	OPP. HIGH SCORING	HIGH ASSISTS	HIGH REBOUNDS	ATTENDANCE
May 19	@ Washington	(W) 69-57	1-0	Fowles-23	Langhorne-16	Three players at 3	Fowles-12	11,415
May 25	INDIANA	(L) 72-83	1-1	Fowles-21	Catchings-22	Vandersloot-4	Fowles-10	6,198
May 30	@ San Antonio	(W) 77-63	2-1	Fowles-23	Hammon-21	Vandersloot-7	Fowles-12	7,233
June 1	WASHINGTON	(W) 65-63	3-1	Prince-31	Currie-15	Vandersloot, Young-3	Fowles-16	4,078
June 2	@ Atlanta	(W) 94-92	4-1	Prince-33	McCoughtry-33	Vandersloot-6	Fowles-19	4,503
June 8	TULSA	(W) 98-91	5-1	Prince-32	Latta-25	Three players at 5	Fowles-21	5,019
June 10	@ New York	(W) 73-64	6-1	Prince-26	Pondexter-22	Vandersloot-5	Fowles-12	5,908
June 13	SEATTLE	(W) 74-58	7-1	Prince-17	Thompson-13	Prince-7	Fowles-15	4,681
June 16	@ Indiana	(L) 70-84	7-2	Fowles-26	Davenport-19	Cash, Young-3	Young-7	6,098
June 23	@ Minnesota	(L) 67-79	7-3	Fowles-22	Whalen-25	Vandersloot-5	Fowles-13	9,267
June 27	INDIANA	(L) 72-81	7-4	Fowles-19	Zellous-18	Vandersloot-4	Fowles-10	6,312
June 29	PHOENIX	(L) 81-84	7-5	Cash-16	Bonner-27	Vandersloot-6	Fowles-10	5,488
July 1	ATLANTA	(W) 71-69	8-5	Fowles-21	McCoughtry-21	Three players at 4	Fowles-12	6,093
July 6	NEW YORK	(L) 59-64	8-6	Fowles-20	Pondexter-19	Vandersloot-8	Fowles-9	4,211
July 7	@ Indiana	(L) 86-88	8-7	Fowles-24	Catchings-18	Vandersloot-6	Fowles-16	6,155
July 11	SAN ANTONIO	(L) 68-77	8-8	Murphy-20	Robinson, Young-Malcolm-16	Penicheiro, Willingham-3	Fowles-7	13,161
July 13	CONNECTICUT	(L) 78-80	8-9	Vandersloot-22	Charles-25	Vandersloot-8	Fowles-10	5,988
August 17	ATLANTA	(L) 76-82	8-10	Prince-16	McCoughtry-25	Prince-3	Fowles-6	5,593
August 19	@ Washington	(L) 71-75	8-11	Prince-18	Ajavon-22	Four players at 2	Fowles-16	8,489
August 21	NEW YORK	(L) 67-77	8-12	Fowles-18	Pondexter-25	Penicheiro-7	Fowles, Cash-8	3,638
August 22	@ Atlanta	(L) 71-82	8-13	Fowles-22	Lyttle-24	Penicheiro-4	Fowles-6	4,010
August 24	@ Tulsa	(L) 78-81	8-14	Vandersloot-23	Hodges, Williams-22	Cash-5	Murphy-10	5,147
August 26	@ Connecticut	(W) 82-70	9-14	Prince-15	Lawson-16	Vandersloot-11	Four players at 6	8,390
August 28	CONNECTICUT	(L) 72-83	9-15	Vandersloot-17	Charles-24	Vandersloot-6	Petrovic-8	2,884
September 1	@ Indiana	(L) 64-81	9-16	Prince-22	January-19	Vandersloot-5	Swords-8	9,307
September 2	LOS ANGELES	(W) 85-74	10-16	Prince-17	Toliver-19	Prince-9	Cash, Fowles-9	6,197
September 7	@ New York	(W) 92-83	11-16	Prince-30	Pondexter-24	Three players at 4	Cash-7	6,145
September 9	@ Connecticut	(L) 77-82	11-17	Cash-21	Charles-24	Prince, Vandersloot-5	Cash-15	6,658
September 11	MINNESOTA	(W) 83-70	12-17	Prince-26	Moore-18	Prince-5	Swords-9	4,296
September 13	@ Los Angeles	(L) 77-86	12-18	Cash-23	Ogwumike-30	Vandersloot-9	Cash-6	8,489
September 16	@ Phoenix	(W) 86-55	13-18	Murphy-22	Houston-15	Prince-4	Cash, Willingham-8	8,044
September 18	@ Seattle	(L) 60-75	13-19	Prince-21	Wauters-16	Prince-4	Cash, Prince-7	6,459
September 20	ATLANTA	(L) 66-75	13-20	Swords-16	McCoughtry-21	Vandersloot-6	Swords-9	4,188
September 22	WASHINGTON	(W) 77-58	14-20	Vandersloot-20	Currie-15	Vandersloot, Prince-3	Cash-8	6,721



FIELD GOALS

Head Coach & General Manager: Pokey Chatman **Assistant Coaches:** Jeff House, Christie Sides

Athletic Trainer: Matalie Meckstroth

Strength & Conditioning Coach: Ann Crosby

No.	Player	POS	HT	BIRTHDATE	COLLEGE	YEARS
25	Michelle Campbell	F	6-2	May 12, 1984	Rutgers	R
8	Swin Cash	F	6-1	September 22, 1979	Connecticut	11
11	Elena Delle Donne	G/F	6-5	September 5, 1989	Delaware	R
34	Sylvia Fowles	С	6-6	October 6, 1985	LSU	5
7	Shay Murphy	G	5-11	April 15, 1985	Southern California	6
10	Epiphanny Prince	G	5-9	June 11, 1998	Rutgers	3
14	Allie Quigley	G	5-10	June 20, 1986	DePaul	5
30	Carolyn Swords	G	6-6	July 19, 1989	Boston College	2
22	Courtney Vandersloot	G	5-8	February 8, 1989	Gonzaga	2
7	Avery Warley	С	6-3	May 17, 1987	Liberty	1
1	Tamera Young	F	6-2	October 30, 1986	James Madison	5
5	Sharnee' Zoll	G	5-7	July 11, 1986	Virginia	1
			_			

2013 FINAL STATISTICS 3-POINT FG FREE THROWS REBOUNDS

Player Campbell Cash Delle Donne Fowles Murphy	G GS 31 0 34 34 30 30 32 32 34 0	MIN 238 961 941 1,001 379	FGM-A 16-51 118-284 172-404 198-338 38-130	FG% 31.4 41.5 42.6 58.6 29.2	3PM-A 0-0 17-63 42-96 0-0 10-58	3P% 0.0 27.0 43.8 0.0 17.2	FTM-A 22-30 64-75 157-169 124-181 19-24	FT% 73.3 85.3 92.9 68.5 79.2	OREB 21 43 42 117 29	27 148 125 252 35	REB 48 191 167 369 64	AST 5 74 53 12 10	STL 5 31 20 29 21	BLK 6 20 54 78 0	TO 16 64 39 66 13	PF 41 101 47 66 32	PTS 54 317 543 520 105	AVG 1.7 9.3 18.1 16.3 3.1
Prince	31 31	930	148-394	37.6	61-154	39.6	108-120	90.0	18	66	84	93	51	12	43	45	465	15.0
Quigley	34 0	318	48-152	31.6	17-54	31.5	16-18	88.9	7	17	24	22	12	4	20	23	129	3.8
Swords	16 2	181	26-42	61.9	0-0	0.0	7-9	77.8	16	25	41	10	8	12	14	33	59	3.7
Vandersloot	33 33	985	106-268	39.6	17-56	30.4	60-72	83.3	10	96	106	184	46	28	82	86	289	8.8
Warley	14 0	113	7-16	43.8	0-0	0.0	4-4	100	14	16	30	1	3	6	5	18	18	1.3
Young	33 8	596	81-190	42.6	0-1	0.0	23-38	60.5	43	82	125	21	17	5	22	61	185	5.6
Zoll	19 0	184	6-28	21.4	0-6	0.0	5-8	62.5	0	14	14	33	3	0	16	15	17	0.9
SKY	34 -	6,827	964-2,297	42.0	164-488	33.6	609-748	81.4	360	903	1,263	518	246	225	435	568	2,701	79.4
OPPONENTS	3 34 -	6,827	942-2,329	40.4	159-453	35.1	459-595	77.1	307	822	1,129	535	229	161	450	664	2,502	73.6

				0 0 = 100 11 00		LOOLIO		
DATE	OPPONENT	SCORE	RECORD	HIGH SCORING	OPP. HIGH SCORING	HIGH ASSISTS	HIGH REBOUNDS	ATTENDANCE
May 27	@ Phoenix	(W) 102-80	1-0	Prince-26	Taurasi-18	Prince-5	Fowles-10	10,200
May 31	CONNECTICUT	(W) 86-75	2-0	Fowles-24	Hightower-20	Vandersloot-7	Fowles-22	6,607
June 2	TULSA	(W) 92-71	3-0	Prince-19	Johnson-15	Cash-5	Fowles-13	6,811
June 7	@ San Antonio	(L) 69-81	3-1	Delle Donne-17	Robinson-18	Cash, Zoll-3	Fowles-13	6,244
June 9	SAN ANTONIO	(W) 72-70	4-1	Delle Donne-23	Perkins-20	Vandersloot-5	Fowles-16	4,293
June 16	@ Atlanta	(L) 74-88	4-2	Delle Donne-25	McCoughtry-23	Vandersloot-7	Fowles-10	5,552
June 20	@ Tulsa	(L) 74-83	4-3	Fowles-17	Powell-18	Vandersloot-5	Fowles-12	4,161
June 22	@ Indiana	(W) 71-61	5-3	Prince-21	Zellous-17	Vandersloot-4	Cash-8	7,394
June 26	NEW YORK	(W) 87-74	6-3	Delle Donne-26	Pondexter-21	Delle Donne-6	Fowles-14	8,911
June 29	LOS ANGELES	(W) 94-82	7-3	Prince-21	Parker-23	Vandersloot-4	Delle Donne-8	6,885
July 2	SEATTLE	(L) 60-69	7-4	Prince, Delle Donne-12	Little, Johnson-16	Vandersloot-3	Cash-14	5,808
July 7	@ New York	(W) 93-64	8-4	Delle Donne-20	Pondexter-18	Vandersloot-3	Swords-7	7,127
July 10	WASHINGTON	(W) 89-85	9-4	Fowles-26	Langhorne-18	Vandersloot-6	Fowles-18	14,201
July 12	@ Connecticut	(W) 83-70	10-4	Delle Donne-23	Charles-29	Vandersloot-7	Fowles, Cash-8	6,285
July 18	@ New York	(W) 75-55	11-4	Delle Donne-23	Pierson, Bone-11	Vandersloot-8	Three players at 6	12,858
July 20	NEW YORK	(W) 80-69	12-4	Young-17	Pondexter-22	Vandersloot-9	Fowles-13	6,037
July 24	@ Washington	(L) 78-82	12-5	Fowles-21	Latta-18	Vandersloot-4	Fowles-9	14,411
August 2	WASHINGTON	(W) 85-78	13-5	Fowles-32	Ajavon-19	Vandersloot-9	Fowles-15	5,134
August 3	@ Indiana	(L) 58-790	13-6	Vandersloot-11	Catchings-17	Cash, Prince-2	Warley-8	8,610
August 6	INDIANA	(L) 58-64	13-7	Fowles-14	Catchings-18	Prince, Vandersloot-3	Fowles-17	4,135
August 9	@ Connecticut	(W) 77-61	14-7	Prince-23	Hightower-13	Prince-4	Fowles-10	6,086
August 11	MINNESOTA	(W) 94-86	15-7	Delle Donne-32	Augustus-26	Vandersloot-9	Fowles-9	6,297
August 13	@ Los Angeles	(L) 76-80	15-8	Fowles-22	Parker-18	Vandersloot-6	Fowles-9	10,553
August 15	@ Seattle	(W) 79-66	16-8	Cash-18	Wright-20	Vandersloot-8	Fowles-10	6,829
August 18	CONNECTICUT	(W) 89-79	17-8	Prince-21	White-16	Prince-8	Fowles-21	5,074
August 20	@ Washington	(W) 79-73	18-8	Delle Donne-24	Vaughn-21	Vandersloot-7	Fowles-15	6,471
August 23	NEW YORK	(W) 82-64	19-8	Fowles-14	Pierson-25	Vandersloot-7	Three players at 7	5,888
August 24	@ Atlanta	(W) 67-56	20-8	Delle Donne-25	MCoughtry-20	Vandersloot-10	Fowles-13	7,412
August 31	ATLANTA	(W) 85-68	21-8	Fowles-18	Bentley-19	Vandersloot-9	Delle Donne, Warley-7	6,047
September 6	INDIANA	(L) 77-82	21-9	Fowles-23	January-23	Cash-4	Young-10	5,996
September 8	@ Washington	(W) 93-79	22-9	Delle Donne-22	Latta-18	Vandersloot-6	Fowles-9	9,060
September 11	PHOENIX	(W) 70-68	23-9	Prince-21	Dupree-15	Vandersloot-6	Fowles-12	6,409
September 13	ATLANTA	(W) 87-82	24-9	Prince-29	McCoughtry-29	Prince-7	Fowles-18	7,679
September 14	@ Minnesota	(L) 66-79	24-10	Fowles-17	Moore-22	Cash-6	Fowles-11	9,613



FIELD GOALS

Head Coach & General Manager: Pokey Chatman **Assistant Coaches:** Tree Rollins, Christie Sides

Athletic Trainer: Christie Sides

Strength & Conditioning Coach: Ann Crosby

No.	Player	POS	HT	BIRTHDATE	COLLEGE	YEARS
25	Gennifer Brandon	F	6-2	November 23, 1990	California	R
51	Jessica Breland	F	6-3	February 23, 1988	North Carolina	2
0	Courtney Clements	G	6-0	November 12, 1989	San Diego State	1
11	Elena Delle Donne	G/F	6-5	September 5, 1989	Delaware	1
21	Jamierra Faulkner	G	5-6	March 9, 1992	Southern Mississipp	oi R
34	Sylvia Fowles	G	6-0	October 6, 1985	LSU	6
9	Markeisha Gatling	С	6-5	July 14, 1992	NC State	R
45	Sasha Goodlett	F	6-5	August 9, 1990	Georgia Tech	2
10	Epiphanny Prince	G	5-9	June 11, 1998	Rutgers	4
14	Allie Quigley	G	5-10	June 20, 1986	DePaul	5
22	Courtney Vandersloot	G	5-8	February 8, 1989	Gonzaga	3
1	Tamera Young	F	6-2	October 30, 1986	James Madison	6

2014 FINAL STATISTICS DINT FG FREE THROWS REBOUNDS

Player Brandon	G GS	MIN 122	FGM-A 11-33	FG% 33.3	3PM-A 0-0	3P%	FTM-A 6-13	FT% 46.2	OREB	DREB	REB	AST	STL 3	BLK 7	TO	PF	PTS 28	AVG 8.3
Breland	32 32	849	135-293	46.1	0-3	0.0	41-54	75.9	63	156	219	61	29	58	70	90	311	13.2
Clements	33 1	376	36-99	36.4	4-23	17.4	12-12	100	14	41	55	22	12	2	13	32	88	8.4
Delle Donne	16 9	408	91-212	42.9	20-55	36.4	84-90	93.3	22	42	64	18	9	23	12	22	286	25.2
Faulkner	34 18	694	96-265	36.2	13-49	26.4	62p74	83.8	11	57	68	119	33	7	81	66	267	13.9
Fowles	20 18	596	101-185	54.6	0-0	0.0	65-83	79.3	45	158	203	11	28	41	56	66	267	16.1
Gatling	29 1	319	46-71	64.8	0-0	0.0	16-22	72.7	23	46	69	1	3	13	20	64	108	12.2
Goodlett	34 15	440	44-97	45.4	0-0	0.0	26-36	72.2	26	52	78	11	11	17	21	52	114	9.3
Prince	26 24	840	123-321	38.3	32-98	32.7	113-129	87.6	16	61	77	100	49	11	46	62	391	16.8
Quigley	34 1	842	144-324	44.4	41-106	38.7	51-58	87.9	14	60	74	65	23	7	62	57	380	16.2
Vandersloot	18 16	452	47-117	40.2	9-24	37.5	20-24	83.3	8	31	39	101	21	9	47	43	123	9.8
Young	34 33	937	99-226	43.8	0-0	0.0	30-54	55.6	37	135	172	41	23	5	27	88	228	8.8
SKY	34 -	6,875	973-2,245	43.3	119-358	33.2	526-649	81.0	292	870	1,162	556	244	201	488	648	2,591	76.2
OPPONENT	S 34 -	6,875	992-2,363	42.0	159-504	31.5	517-678	76.3	381	840	1,221	613	270	171	450	628	2,660	78.2

			201	T OLAGOII GO	TIEDULE AND IT	LOOLIO		
DATE	OPPONENT INDIANA	SCORE	RECORD	HIGH SCORING	OPP. HIGH SCORING	HIGH ASSISTS	HIGH REBOUNDS	ATTENDANCE
May 16	@ New York	(W) 74-71	1-0 2-0	Delle Donne-23 Delle Donne-23	Howard-16 Charles-15	Vandersloot-5 Vandersloot-8	Goodlett-10 Breland-11	6,721 19,763
May 17		(W) 79-65						
May 21	CONNECTICUT	(W) 78-68	3-0	Delle Donne-21	Ogwumike-18	Vandersloot-7	Breland-15	4,951
May 24	ATLANTA	(W) 87-73	4-0	Delle Donne-27	de Souza-18	Vandersloot-11	Breland-7	4,136
May 26	MINNESOTA	(L) 72-75	4-1	Breland-16	Whalen-22	Vandersloot-10	Breland-15	6,058
May 30	CONNECTICUT	(W) 101-82	5-1	Delle Donne-28	Bone-20	Vandersloot-13	Breland-10	5,693
June 6	LOS ANGELES	(L) 88-102	5-2	Delle Donne-33	Ogwumike-18	Faulkner-4	Delle Donne-14	6,681
June 7	@ Atlanta	(L) 59-97	5-3	Quigley-11	de Souza-20	Vandersloot-7	Young-6	5,458
June 10	SEATTLE	(L) 76-80	5-4	Prince-18	Wright-17	Prince-6	Gatling-10	3,958
June 13	@ Washington	(L) 68-79	5-5	Quigley-18	Meesseman-16	Vandersloot-5	Goodlett-8	7,198
June 18	NEW YORK	(W) 105-100	6-5	Prince-30	Pondexter-29	Vandersloot-8	Young-12	6,716
June 20	INDIANA	(L) 75-83	6-6	Prince-18	Christmas-Kelly-14	Vandersloot-5	Young-9	6,488
June 22	TULSA	(L) 99-105	6-7	Breland-26	Diggins-Smith-33	Prince-8	Breland-10	6,711
June 25	@ Connecticut	(L) 69-79	6-8	Fowles-17	Thomas-23	Vandersloot-5	Fowles-9	5,881
June 27	@ New York	(W) 73-69	7-8	Prince-30	Charles-16	Prince-5	Young-5	7,911
July 1	@ Los Angeles	(W) 90-83	8-8	Faulkner-27	Ogwumike-26	Prince-4	Breland-11	7,201
July 2	@ Phoenix	(L) 69-87	8-9	Quigley-16	Dupree-26	Faulkner-4	Fowles-7	7,845
July 5	@ Seattle	(L) 73-80	8-10	Breland-20	Langhorne-19	Faulkner-5	Fowles-11	6,387
July 9	WASHINGTON	(L) 65-72	8-11	Fowles-19	Hartley-16	Faulkner-6	Fowles-17	16,402
July 11	PHOENIX	(L) 66-72	8-12	Fowles-23	Taurasi-19	Faulkner-8	Fowles-11	7,076
July 13	@ Atlanta	(L) 79-81	8-13	Quigley-27	McCoughtry-33	Faulkner-8	Fowles-14	8,900
July 17	@ Indiana	(L) 64-82	8-14	Quigley-17	Catchings-25	Breland-3	Fowles-11	8,333
July 22	INDIANA	(W) 60-57	9-14	Fowles-21	Catchings-11	Faulkner-6	Fowles-10	5,891
July 25	@ Atlanta	(W) 79-75	10-14	Prince-21	Lyttle-15	Prince-7	Fowles-12	4,544
July 27	@ Tulsa	(L) 69-79	10-15	Prince-14	Sims-24	Prince-3	Breland-9	5,540
July 29	@ San Antonio	(L) 74-92	10-16	Prince-23	McBride-16	Faulkner-4	Prince-5	8,986
July 31	NEW YORK	(W) 87-74	11-16	Fowles-16	Charles-15	Faulkner-7	Fowles-14	6,043
August 3	WASHINGTON	(W) 76-65	12-16	Delle Donne-21	Delle Donne-21	Prince-7	Fowles-11	6,107
August 5	@ Connecticut	(W) 82-66	13-16	Prince-20	Thomas-15	Prince-6	Fowles-12	5,343
August 7	@ Minnesota	(L) 64-74	13-17	Quigley-20	Moore-17	Faulkner-6	Breland-9	9,222
August 10	ATLANTA	(W) 80-69	14-17	Quigley-17	Lyttle-16	Faulkner-6	Fowles-15	6,021
August 13	@ Washington	(W) 72-69	15-17	Fowles-21	Currie-18	Quigley-6	Fowles-16	16,117
August 16	@ Indiana	(L) 67-71	15-18	Quigley-17	Catchings-25	Prince-4	Delle Donne-7	10,625
August 17	SAN ANTONIO	(L) 72-84	15-19	Clements-17	Adams-18	Vandersloot-4	Brandon-10	7,987



Head Coach & General Manager: Pokey Chatman **Assistant Coaches:** Tree Rollins, Christie Sides

Athletic Trainer: Heidi Wlezien

Strength & Conditioning Coach: Ann Crosby

No.	Player	POS	HT	BIRTHDATE	COLLEGE	YEARS
51	Jessica Breland	F	6-3	Febuary 23, 1988	North Carolina	3
11	Elena Delle Donne	G/F	6-5	September 5, 1989	Delaware	2
8	Clarissa Dos Santos	С	6-1	March 10, 1988	Brazil	R
21	Jamierra Faulkner	G	5-6	March 9, 1992	Southern Mississipp	oi 1
5	Jacki Gemelos	G	6-0	November 22, 1988	Southern California	R
44	Betnijah Laney	G/F	6-0	October 29, 1993	Rutgers	R
32	Cheyenne Parker	F	6-4	August 22, 1992	Middle Tennessee	R
23	Cappie Pondexter	G	5-9	January 7, 1983	Rutgers	9
14	Allie Quigley	G	5-10	June 20, 1986	DePaul	6
22	Courtney Vandersloot	G	5-8	February 8, 1989	Gonzaga	4
1	Tamera Young	F	6-2	October 30, 1986	James Madison	7
41	Erika de Souza	F/C	6-5	March 3, 1988	Brazil	2
				OAF FINIAL OTATI	OTIO0	

2015 FINAL STATISTICS FIELD GOALS 3-POINT FG FREE THROWS REBOUNDS

Player Breland Delle Donne Dos Santos Faulkner	G GS 33 30 31 31 31 7 33 0	MIN 706 1,032 544 316	FGM-A 99-210 238-517 65-141 55-133	FG% 47.1 46.9 46.1 41.4	3PM-A 0-0 42-134 0-0 4-22	3P% 0.0 31.3 0.0 18.2	FTM-A 24-31 207-218 33-48 21-26	FT% 77.4 95.0 68.8 80.8	OREB 70 60 55 4	DREB 124 200 89 29	REB 194 260 144 33	AST 42 42 22 56	STL 23 33 18 14	BLK 36 64 18 7	TO 32 36 38 39	PF 75 52 78 41	PTS 222 725 163 135	AVG 6.7 23.4 5.3 4.1
Gemelos	17 0	85	8-290	40.0	3-10	30.0	0-2	0.0	1	7	8	6	5	1	5	3	19	1.1
Laney	32 2	411	39-99	39.4	0-6	0.0	16-23	69.6	18	50	68	19	16	6	18	41	94	2.9
Parker	30 0	279	28-70	40.0	0-0	0.0	10-26	38.5	30	44	74	6	7	22	16	40	66	2.2
Pondexter	29 29	877	163-371	43.9	24-63	38.1	74-102	82.4	7	103	110	61	28	6	41	61	434	15.0
Quigley	23 7	720	140-325	43.1	36-106	34.0	38-46	82.6	10	46	56	53	13	17	45	41	354	11.1
Vandersloot	24 34	1,015	146-215	46.3	32-90	35.6	64-71	90.1	22	93	115	198	45	18	71	93	388	11.4
Young	19 10	325	31-79	39.2	0-0	0.0	24-29	82.8	16	39	55	25	11	7	17	39	86	4.5
de Souza	17 15	329	42-85	49.4	0-0	0.0	10-21	47.6	32	62	94	8	9	14	13	44	94	5.5
SKY	34 -	6,639	1,070-2,398	44.6	141-431	32.7	537-650	82.6	339	906	1,245	542	227	227	411	632	2,818	82.9
OPPONENTS	34 -	6,639	994-2,337	42.5	177-513	34.5	515-673	76.5	303	840	1,143	601	232	150	442	630	2,680	78.8

			20.	0 0 2 7 0 0 11 0 0	IIIDOLL AIID II	LUULIU		
DATE	OPPONENT	SCORE	RECORD	HIGH SCORING	OPP. HIGH SCORING	HIGH ASSISTS	HIGH REBOUNDS	ATTENDANCE
June 5	INDIANA	(W) 95-72	1-0	Delle Donne-31	Coleman-18	Quigley-5	Breland-13	8,123
June 6	@ Tulsa	(L) 93-101	1-1	Delle Donne-40	Sims-23	Diggins-8	Delle Donne-9	7,256
June 11	@ Connecticut	(L) 65-67	1-2	Delle Donne-27	Bentley-16	Vandersloot-4	Laney, Pondexer-8	4,523
June 14	@ Indiana	(W) 98-72	2-2	Delle Donne-24	Coleman-16	Vandersloot, Pondexter-4	Delle Donne-9	6,433
June 19	@ Atlanta	(L) 73-74	2-3	Delle Donne-26	McCoughtry-18	Delle Donne-3	de Souza-11	5,166
June 20	@ San Antonio	(W) 95-87	3-3	Delle Donne-28	Robinson-17	Vandersloot-8	Delle Donne-13	4,026
June 24	ATLANTA	(W) 100-96	4-3	Delle Donne-45	McCoughtry-34	Vandersloot-5	Delle Donne-11	9,893
June 26	@ Indiana	(W) 83-77	5-3	Pondexter-23	Coleman-16	Vandersloot-7	Delle Donne-14	6,889
June 28	@ Washington	(L) 71-86	5-4	Delle Donne-26	Meesseman-20	Vandersloot-4	Delle Donne-6	7,400
June 30	NEW YORK	(L) 81-89	5-5	Delle Donne-26	Charles-26	Vandersloot-10	Delle Donne-13	5,048
July 2	@ Connecticut	(W) 77-74	6-5	Quigley-19	Bentley-25	Pondexter-4	Delle Donne-10	5,607
July 10	MINNESOTA	(W) 90-83	7-5	Delle Donne-24	Moore-29	Faulkner-6	Delle Donne, Breland-19	6,709
July 12	CONNECTICUT	(W) 96-76	8-5	Pondexter-29	Bone-18	Pondexter-7	Delle Donne-8	5,051
July 15	WASHINGTON	(W) 85-57	9-5	Quigley-15	Dolson-15	Faulkner-5	Delle Donne-10	16,034
July 17	@ Minnesota	(L) 66-84	9-6	Breland-17	Moore-29	Vandersloot-5	dos Santos-13	9,033
July 19	SAN ANTONIO	(W) 93-82	10-6	Delle Donne-29	Adams-20	Vandersloot-8	Delle Donne-13	5,011
July 21	ATLANTA	(W) 97-92	11-6	Delle Donne-27	Hayes-19	Vandersloot-4	Delle Donne-8	5,967
July 28	@ Phoenix	(L) 87-89	11-7	Delle Donne-32	Bonner-34	Vandersloot-6	dos Santos-8	10,707
July 31	LOS ANGELES	(L) 77-88	11-8	Delle Donne-21	Parker-31	Vandersloot-13	Breland-7	7,014
August 2	WASHINGTON	(W) 69-68	12-8	Delle Donne-22	Latta-19	Vandersloot-10	de Souza-10	4,141
August 4	INDIANA	(W) 106-82	13-8	Delle Donne-19	Lucas-14	Vandersloot-7	Three players at 6	4,979
August 7	NEW YORK	(L) 63-77	13-9	Delle Donne-17	Prince-30	Vandersloot, Quigley-2	Delle Donne-6	5,992
August 9	PHOENIX	(W) 74-64	14-9	Delle Donne-33	Griner-21	Vandersloot-7	Breland-13	7,181
August 11	@ New York	(L) 63-84	14-10	Pondexter-23	Prince-22	Vandersloot-9	Breland-7	9,987
August 14	@ Seattle	(W) 94-84	15-10	Delle Donne-21	Gatling-16	Vandersloot-8	Breland-11	5,684
August 16	@ Los Angeles	(L) 64-76	15-11	Delle Donne-23	Parker-21	Vandersloot-4	Delle Donne, de Souza-8	7,110
August 21	WASHINGTON	(W) 87-85	16-11	Delle Donne-22	Meesseman-20	Vandersloot-10	Three players at 8	5,861
August 23	@ Washington	(W) 66-64	17-11	Delle Donne-18	Lawson-19	Vandersloot, Breland-2	Delle Donne-10	7,400
August 29	@ Atlanta	(W) 98-96	18-11	Pondexter-22	McCoughtry-33	Vandersloot-7	de Souza-7	6,872
August 30	CONNECTICUT	(L) 68-72	18-12	Pondexter-18	Bone-25	Vandersloot-5	Breland-7	5,969
September 3	@ New York	(W) 82-60	19-12	Vandersoot-21	Charles-17	Vandersloot-5	Breland, de Souza-8	8,496
September 6	SEATTLE	(W) 93-65	20-12	Quigley-17	Loyd-21	Vandersloot, Faulkner-6	de Souza-8	6,205
September 11	TULSA	(W) 92-71	21-12	Delle Donne-21	Baugh-22	Vandersloot-9	Young, Parker-5	7,753
September 13	@ Connecticut	(L) 75-86	21-13	Delle Donne-28	Bone-31	Young-4	de Souza-9	8,049
						· ·		•



FIELD GOALS

Head Coach & General Manager: Pokey Chatman **Assistant Coaches:** Jonah Herscu, Chrstie Sides

Athletic Trainer: Heidi Wlezien

Strength & Conditioning Coach: Ann Crosby

No.	Player	POS	HT	BIRTHDATE	COLLEGE	YEARS
34	Imani Boyette	С	6-7	October 11, 1994	Texas	R
51	Jessica Breland	F	6-3	February 23, 1988	North Carolina	4
11	Elena Delle Donne	F/C	6-5	September 5, 1989	Delaware	3
8	Clarissa Dos Santos	G/F	6-1	March 10, 1988	Brazil	1
21	Jamierra Faulkner	С	5-6	March 9, 1992	Southern Mississipp	oi 2
44	Betnijah Laney	G	6-0	October 29, 1993	Rutgers	1
32	Cheyenne Parker	G/F	6-4	August 22, 1992	Middle Tennessee	1
23	Cappie Pondexter	F	4-9	January 7, 1983	Rutgers	10
14	Allie Quigley	G	5-10	June 20, 1986	DePaul	7
22	Courtney Vandersloot	G	5-8	February 8, 1989	Gonzaga	5
1	Tamera Young	G	6-2	October 30, 1986	James Madison	8
41	Erika de Souza	F/C	6-5	March 3, 1982	Brazil	3

2016 FINAL STATISTICS3-POINT FG FREE THROWS REBOUNDS

Player	G GS	MIN	FGM-A	FG%	3PM-A	3P%	FTM-A	FT%	OREB	DREB	REB	AST	STL	BLK	TO	PF	PTS	AVG
Boyette	31 16	587	87-157	55.4	0-0	0.0	33-50	66.0	54	161	175	18	19	42	28	94	207	6.7
Breland	24 16	585	76-176	49.4	0-0	0.0	31-39	79.5	44	107	151	24	17	37	36	75	205	6.0
Delle Donne	28 28	927	214-441	48.5	43-101	42.6	130-139	93.5	48	149	197	53	16	43	35	64	601	21.5
dos Santos	20 0	187	20-59	33.9	0-1	0.0	17-20	85.0	19	25	44	9	5	4	10	31	57	2.9
Faulkner	34 14	655	102-240	42.5	22-66	33.3	40-52	76.9	10	40	50	156	36	4	70	60	266	7.8
Laney	8 1	42	2-12	16.7	0-1	0.0	4-4	100	1	4	5	1	1	0	2	6	8	1.0
Parker	25 7	315	42-83	50.6	0-1	0.0	17-32	53.1	35	46	81	6	12	5	19	42	101	4.0
Pondexter	33 29	905	163-380	42.9	17-47	36.2	82-93	88.2	13	81	94	90	31	3	48	56	425	12.9
Quigley	34 0	604	129-274	47.1	30-82	36.6	34-38	89.5	4	25	29	56	17	5	37	35	322	9,5
Vandersloot	30 21	728	96-229	41.9	26-74	35.1	66-73	90.4	13	67	80	141	41	4	48	60	284	9.5
Young	32 20	824	112-249	45.0	0-2	0.0	49-62	79.0	44	101	145	46	24	4	25	84	273	8.5
de Souza	31 18	516	77-149	51.7	0-0	0.0	27-36	75.0	61	100	161	20	17	22	22	63	181	5.8
SKY	34 -	6,875	1,131-2,449	46.2	138-375	36.8	530-638	83.1	346	866	1,212	620	236	173	411	670	2,930	86.2
OPPONENTS	34 -	6,875	1,021-2,340	43.6	232-662	35.0	635-793	80.1	302	817	1,119	673	230	140	420	610	2,909	85.6

			201	O OLAGOIT GO	TIEDULE AND I	LOGLIG		
DATE	OPPONENT	SCORE	RECORD	HIGH SCORING	OPP. HIGH SCORING	HIGH ASSISTS	HIGH REBOUNDS	ATTENDANCE
May 14	CONNECTICUT	(W) 93-70	1-0	Vandersloot-14	Bentley-14	Vandersloot-7	Breland-9	6,719
May 18	MINNESOTA	(L) 80-97	1-1	Delle Donne-28	Fowles-24	Vandersloot-11	Delle Donne, Young-6	5,034
May 22	@ Atlanta	(L) 81-87	1-2	Pondexter-17	McCoughtry-21	Pondexter-5	Breland-10	6,152
May 24	LOS ANGELES	(L) 80-93	1-3	Faulkner-17	Parker-26	Faulkner-10	Breland, Young-9	5,554
May 27	@ San Antonio	(L) 78-79	1-4	Delle Donne-27	Peters-16	Faulkner-11	Delle Donne, de Souza-9	5,210
May 29	@ Dallas	(W) 92-87	2-4	Pondexter-18	Sims-23	Faulkner-9	Boyette-8	5,297
June 1	@ Washington	(W) 86-78	3-4	Delle Donne-18	Dolson-14	Vandersloot-8	Delle Donne-9	5,649
June 3	WASHINGTON	(W) 98-72	4-4	Delle Donne-18	Meesseman-13	Faulkner-9	de Souza-7	5,489
June 10	@ Indiana	(W) 73-64	5-4	Doyette-16	January-17	Vandersloot-6	Boyette-12	7,533
June 12	@ Phoenix	(L) 80-86	5-5	Delle Donne-18	Taurasi-31	Faulkner, de Souza-3	de Souza-7	9,055
June 14	@ Los Angeles	(L) 85-98	5-6	Pondexter-20	Ogwumike-27	Pondexter-5	de Souza-12	7,348
June 17	@ Atlanta	(L) 97-101	5-7	Delle Donne-26	McCoughtry-22	Three players at 5	de Souza-8	4,560
June 21	SAN ANTONIO	(W) 81-75	6-7	Delle Donne-23	Jefferson-20	Three players at 3	Young-9	5,744
June 24	@ New York	(L) 79-80	6-8	Delle Donne-31	Charles-21	Vandersloot-5	Delle Donne-8	10,120
June 29	INDIANA	(L) 83-95	6-9	Delle Donne-21	Catchings-26	Pondexter-6	Delle Donne-6	11,892
July 1	WASHINGTON	(W) 86-84	7-9	Delle Donne-28	Hill-25	Vandersloot-5	Delle Donne-11	5,320
July 5	@ Minnesota	(L) 82-87	7-10	Delle Donne-38	Moore-33	Faulkner-7	Delle Donne-10	7,433
July 8	NEW YORK	(L) 85-88	7-11	Quigley-29	Charles-29	Faulkner-5	Delle Donne-7	5,633
July 10	PHOENIX	(W) 100-95	8-11	Quigley-21	Taurasi-26	Vandersloot, Faulkner-7	Boyette-13	7,021
July 13	LOS ANGELES	(L) 67-77	8-12	Delle Donne-15	Ogwumike-20	Vandersloot, Faulkner-5	Boyette-7	16,444
July 14	DALLAS	(W) 84-77	9-12	Delle Donne-24	Pierson-20	Faulkner-6	Boyette-8	6,012
July 17	@ Seattle	(W) 91-88	10-12	Delle Donne-35	Bird-24	Faulkner-4	Delle Donne-11	5,318
July 19	@ Phoenix	(W) 79-77	11-12	Delle Donne-18	Bonner-20	Vandersloot-3	Boyette-10	9,318
July 22	CONNECTICUT	(L) 89-94	11-13	Delle Donne-20	Bentley-21	Vandersloot-6	Breland-8	6,893
August 26	ATLANTA	(W) 90-82	12-13	Delle Donne-34	McCoughtry-22	Delle Donne, Pondexter-5	Boyette-9	6,016
August 28	@ Dallas	(W) 92-85	13-13	Delle Donne-18	Sims-22	Vandersloot-9	Delle Donne-9	5,651
September 2	SEATTLE	(W) 92-88	14-13	Young-24	Loyd-23	Vandersloot, Pondexter-5	Breland-10	5,997
September 4	SAN ANTONIO	(W) 97-73	15-13	Delle Donne-35	Currie-20	Vandersloot, Pondexter-5	Boyette-7	6,034
September 7	@ Washington	(L) 81-118	15-14	Vandersloot-17	Hill-21	Vandersloot-8	Boyette-7	5,373
September 9	@ Indiana	(L) 88-95	15-15	Pondexter-22	January-20	Vandersloot-4	Breland-9	10,533
September 11	@ Connecticut	(W) 96-86	16-15	Pondexter-24	Thomas-21	Pondexter-5	Breland-10	6,620
September 13	MINNESOTA	(W) 98-97	17-15	Pondexter-24	Moore-27	Pondexter-4	de Souza-11	6,050
September 17	NEW YORK	(W) 92-68	18-15	Young-22	Cash, Swords-15	Faulkner-11	Young-9	7,295
September 19	@ Seattle	(L) 75-88	18-16	Faulkner, Breland-14	Stewart-18	Faulkner-7	Boyette, de Souza-6	12,186



FIELD GOALS

Head Coach & General Manager: Amber Stocks **Assistant Coaches:** Carla D. Morrow, Carlene Mitchell

Athletic Trainer: Heidi Wlezien

Strength & Conditioning Coach: Ann Crosby

No.	Player	POS	HT	BIRTHDATE	COLLEGE	YEARS
51	Jessica Breland	F	6-3	February 23, 1988	North Carolina	5
3	Adut Bulgak	С	6-4	December 20, 1992	Florida State	1
2	Kahleah Copper	G	6-1	August 28, 1994	Rutgers	1
31	Stefanie Dolson	С	6-5	January 8, 1992	Connecticut	3
25	Makayla Epps	G	5-10	June 6, 1995	Kentucky	R
12	Bashaara Graves	F	6-2	March 17, 1994	Tennessee	1
11	Amber Harris	F	6-5	January 16, 1988	Xavier	3
35	Jordan Hooper	F	6-2	February 20, 1992	Nebraska	3
32	Cheynne Parker	F	6-4	August 22, 1992	Middle Tennessee	2
23	Cappie Pondexter	G	5-9	January 7, 1983	Rutgers	11
14	Allie Quigley	G	5-10	June 20, 1986	DePaul	8
22	Courtney Vandersloot	G	5-8	February 8, 1989	Gonzaga	6

2017 FINAL STATISTICS 3-POINT FG FREE THROWS REBOUNDS

Player Breland Bulgak Copper Dolson	G GS 34 33 5 0 34 10 33 33	MIN 834 61 485 968	FGM-A 139-292 9-22 87-187 194-346	FG% 47.6 40.9 46.5 56.1	3PM-A 8-21 1-3 10-34 31-71	3P% 38.1 33.3 29.4 43.7	FTM-A 37-47 3-5 44-53 60-69	FT% 78.7 60.0 83.0 87.0	OREB 54 4 11 42	DREB 161 16 55 151	REB 215 20 66 193	AST 53 0 13 85	STL 19 5 11 18	BLK 59 2 2 43	TO 62 3 28 81	PF 73 11 55 120	PTS 323 22 228 479	AVG 9.5 4.4 6.7 14.5
Epps	17 0	64	3-18	16.7	0-5	0.0	5-9	55.6	2	1	3	6	2	0	5	6	11	0.6
Graves Harris	10 0 27 0	92 159	11-22 19-48	50.0 39.6	0-0 0-11	0.0 0.0	4-7 5-8	57.1 62.5	6 12	17 30	23 42	5 5	2 3	1 9	6 7	8 14	26 43	2.6 1.6
Hooper Parker	10 0 23 0	186 286	21-57 32-69	36.8 46.4	17-46 0-3	37.0 0.0	1-2 23-36	50.0 63.9	1 31	21 47	22 78	6 13	5 8	1 15	5 21	9 38	60 87	6.0 3.8
Pondexter Quigley	29 15	789	106-289	36.7	9-35 77-179	25.7	58-73	79.5	12	72	84 101	124 113	19	5 17	66 73	67 62	279 509	9.6
Vandersloot	31 31 27 22	1,000 817	191-378 127-246	50.5 51.6	26-68	43.0 38.2	50-56 31-36	89.3 86.1	9 16	92 85	101	218	24 33	6	80	60	311	16.4 11.5
SKY OPPONENTS	34 - 34 -	5,741 5,741	1,098-2,380 1,097-2,519	46.1 43.5	217-579 203-624	37.5 32.5	379-482 569-726	78.6 78.4	257 365	891 875	1,148 1,240	718 705	195 304	190 132	540 415	653 532	2,792 2,966	82.1 87.2

			201	/ OLAGGII GI	OHEDULE AND H	LOOLIO		
DATE	OPPONENT	SCORE	RECORD	HIGH SCORING	OPP. HIGH SCORING	HIGH ASSISTS	HIGH REBOUNDS	ATTENDANCE
May 14	@ Minnesota	(L) 61-70	0-1	Young-14	Fowles-26	Pondexter-5	Boyette-12	9,234
May 19	ATLANTA	(L) 83-91	0-2	Pondexter-22	Hayes-23	Pondexter-7	Breland-7	6,631
May 21	@ Atlanta	(W) 75-71	1-2	Dolson-23	Hayes, Clarendon-17	Pondexter-11	Breland-12	4,859
May 24	WASHINGTON	(L) 67-82	1-3	Pondexter-17	Delle Donne-21	Pondexter-10	Dolson-11	6,714
May 26	@ Washington	(L) 79-88	1-4	Quigley-17	Delle Donne-20	Pondexter-8	Pondexter, Breland-6	6,438
May 28	CONNECTICUT	(L) 79-97	1-5	Young-17	Jones-23	Pondexter-9	Breland-11	4,498
June 1	PHOENIX	(L) 91-99	1-6	Dolson-21	Taurasi-37	Pondexter-8	Boyette-9	4,634
June 6	@ Los Angeles	(L) 70-70	1-7	Vandersloot-13	Ogwumike-2	Vandersloot, Quigley-5	Boyette-9	8,523
June 10	@ San Antonio	(W) 85-81	2-7	Dolson-25	Jefferson-18	Pondexter-6	Dolson-9	6,191
June 16	@ Phoenix	(L) 78-86	2-8	Quigley-19	Griner-27	Quigley-6	Boyette-10	10,249
June 18	INDIANA	(L) 79-91	2-9	Quigley-18	Dupree-18	Quigley-6	Boyette-10	4,551
June 23	@ Atlanta	(W) 82-78	3-9	Quigley-22	Williams-20	Pondexter-9	Dolson-8	4,237
June 25	WASHINGTON	(L) 63-97	3-10	Quigley-18	Hill-17	Vandersloot, Young-3	Young-5	5,344
June 28	INDIANA	(L) 75-82	3-11	Breland-22	Dupree-17	Vandersloot-8	Boyette-10	10,197
June 30	@ San Antonio	(L) 82-89	3-12	Quigley-27	Harrison-19	Vandersloot-9	Vandersloot, Boyette-4	4,942
July 8	MINNESOTA	(W) 100-76	4-12	Vandersloot-26	Brunson-22	Vandersloot-13	Vandersloot-7	6,942
July 12	DALLAS	(W) 90-84	5-12	Quigley-22	Diggins-Smith-20	Vandersloot-12	Breland-12	14,102
July 14	@ New York	(W) 78-68	6-12	Dolson-23	Charles-23	Vandersloot-9	Young-7	9,341
July 16	@ Dallas	(L) 106-112	6-13	Dolson-26	Diggins-Smith-26	Vandersloot-10	Dolson-10	3,693
July 18	@ Seattle	(W) 94-83	7-13	Quigley-25	Stewart-25	Vandersloot-6	Dolson-8	8,358
July 20	@ Los Angeles	(W) 82-80	8-13	Dolson-15	Ogwumike-24	Vandersloot-14	Young, Breland-7	16,166
July 25	@ Connecticut	(L) 72-93	8-14	Quigley-20	Thomas-20	Vandersloot, Young-5	Dolson-7	5,631
July 28	PHOENIX	(L) 80-86	8-15	Dolson-29	Little-19	Vandersloot-10	Breland-12	6,088
July 30	NEW YORK	(L) 82-86	8-16	Quigley-22	Charles-15	Vandersloot-10	Breland-10	5,834
August 4	@ Indiana	(W) 81-70	9-16	Vandersloot-18	Dupree-18	Vandersloot-10	Breland-8	8.052
August 5	ATLANTA	(W) 91-86	10-16	Vandersloot-26	Hayes, Sykes-13	Vandersloot-10	Vandersloot-7	5,757
August 10	SAN ANTONIO	(W) 94-74	11-16	Vandersloot-21	Hamby-17	Vandersloot-10	Breland-7	4.686
August 18	LOS ANGELES	(L) 106-115	11-17	Quigley-26	Ogwumike-32	Vandersloot-12	Dolson-10	6.826
August 20	SEATTLE	(L) 66-103	11-18	Dolson-10	Stewart-19	Vandersloot-6	Breland-9	6,020
August 25	@ Connecticut	(W) 96-83	12-18	Breland-15	Thomas-14	Vandersloot-12	Dolson-9	7.761
August 27	@ New York	(L) 62-92	12-19	Dolson-22	Charles-22	Pondexter-6	Bulgak-5	9,371
August 30	DALLAS	(L) 96-99	12-20	Quigley-25	Diggins-Smith-28	Vandersloot-12	Breland-8	5,986
September 1	@ Minnesota	(L) 87-110	12-21	Copper-21	Fowles-27	Vandersloot-9	Dolson-10	9,709
September 3	SEATTLE	(L) 80-85	12-22	Copper-18	Stewart-29	Vandersloot-8	Dolson-8	7,199
227.2111001 0		(=, == 00						-,



FIELD GOALS

Head Coach & General Manager: Amber Stocks Assistant Coaches: Carla D. Morrow, Awvee Storey Player Development Coach: Emre Vatansever Strength & Conditioning Coach: Ann Crosby

No.	Player	POS	HT	BIRTHDATE	COLLEGE	YEARS
41	Alaina Coates	С	6-4	April 7, 1995	South Carolina	R
2	Kahleah Copper	G	6-1	August 28, 1994	Rutgers	2
1	Diamond DeShields	G	6-1	March 5, 1995	Tennessee	R
31	Stefanie Dolson	С	6-5	January 8, 1992	Connecticut	4
21	Jamierra Faulkner	G	5-6	March 9, 1992	Southern Miss	2
23	Linnae Harper	G	5-8	January 31, 1995	Ohio State	R
6	Alex Montgomery	G/F	6-1	November 12, 1988	Georgia Tech	7
45	Astou Ndour	С	6-5	August 22, 1994	Spain	2
32	Cheyenne Parker	F	6-4	August 22, 1992	Middle Tennessee	3
14	Allie Quigley	G	5-10	June 20, 1986	DePaul	9
22	Courtney Vandersloot	G	5-8	February 8, 1989	Gonzaga	7
15	Gabby Williams	F	5-11	September 9, 1996	Connecticut	R
				OO O CINIAL CTATI	CTICC	

2018 FINAL STATISTICS3-POINT FG FREE THROWS REBOUNDS

Player	G GS	MIN	FGM-A	FG%	3PM-A	3P%	FTM-A	FT%	OREB	DREB	REB	AST	STL	BLK	то	PF	PTS	AVG
Coates	32 0	364	42-74	56.8	0-0	0.0	25-40	62.5	39	63	102	13	6	7	17	58	109	3.4
Copper	33 2	524	81-204	39.7	24-64	37.5	49-56	87.5	17	56	73	20	10	6	32	45	235	7.1
DeShields	34 33	967	166-391	42.5	40-122	32.8	117-140	83.6	37	130	167	74	37	10	70	74	489	14.4
Dolson	27 25	745	107-229	46.7	18-52	34.6	30-32	93.8	20	104	124	81	15	24	48	81	262	9.7
Faulkner	17 0	360	46-134	34.3	19-63	30.2	18-24	75.0	5	19	24	67	8	2	35	27	129	7.6
Harper	24 0	146	19-47	40.4	4-13	30.8	6-10	60.0	4	14	18	24	5	1	9	15	48	2.0
Montgomery	19 0	122	5-19	26.3	1-3	33.3	4-4	100	6	12	18	9	2	1	5	14	15	0.8
Ndour	22 9	255	37-78	47.4	7-22	31.8	20-26	76.9	23	31	54	7	5	10	11	32	101	4.6
Parker	34 5	671	128-241	53.1	6-19	31.6	77-108	71.3	60	136	196	23	19	36	48	94	339	10.0
Quigley	32 32	951	183-393	46.6	73-174	42.0	54-63	85.7	10	67	77	81	22	10	66	58	493	15.4
Vandersloot	30 30	955	136-278	48.9	45-113	39.8	57-69	82.6	15	97	112	258	40	17	104	62	374	12.5
Williams	34 30	781	102-236	43.2	7-26	26.9	36-46	78.3	42	104	146	56	56	8	38	66	247	7.3
SKY	34 -	6,841	1,055-2,330	45.3	244-671	36.4	494-619	79.8	278	846	1,124	721	227	132	522	629	2,848	83.8
OPPONENTS	34 -	6,841	1,144-2,478	46.2	231-657	35.2	544-689	79.0	386	854	1,240	737	297	161	452	604	3,063	90.1

			_0.	O OEAOON O				
DATE	OPPONENT	SCORE	RECORD	HIGH SCORING	OPP. HIGH SCORING	HIGH ASSISTS	HIGH REBOUNDS	ATTENDANCE
May 19	@ Indiana	(W) 82-64	1-0	Quigley-19	Dupree-14	Dolson, Quigley-5	DeShields, Parker-8	6,565
May 20	NEW YORK	(W) 80-76	2-0	Quigley-22	Charles-19	DeShields,Faulkner-5	Parker-8	7,922
May 23	ATLANTA	(L) 63-81	2-1	Quigley-13	Hayes-22	Four players at 3	Coates-8	6,147
May 25	@ Seattle	(L) 91-95	2-2	Quigley-23	Loyd-29	Faulkner-9	Parker-8	5,866
June 1	CONNECTICUT	(L) 72-110	2-3	DeShields-15	Jones, Bentley-20	Vandersloot-7	Williams, Copper-5	4,131
June 3	LAS VEGAS	(W) 95-90	3-3	DeShields-25	Hamby-24	Vandersloot-9	Parker-13	5,052
June 8	@ Phoenix	(L) 79-96	3-4	Williams-26	Griner-24	Vandersloot-6	DeShields-7	8,834
June 10	@ Los Angeles	(L) 59-77	3-5	Parker-17	Parker-24	Faulkner-6	Parker-12	8,239
June 12	@ Seattle	(L) 85-96	3-6	DeShields-22	Stewart-30	Vandersloot-5	Parker-10	4,353
June 17	LOS ANGELES	(L) 72-81	3-7	Faulkner-19	Gray-21	Vandersloot-7	Parker-10	5,584
June 19	@ Washington	(L) 60-88	3-8	Parker-18	Toliver-19	Vandersloot-6	Parker-9	4,206
June 22	WASHINGTON	(L) 77-93	3-9	Quigley-21	Delle Donne-30	Vandersloot-7	Williams-8	5,831
June 24	PHOENIX	(W) 97-88	4-9	Quigley-20	Griner-19	Vandersloot-12	Williams-8	4,741
June 27	ATLANTA	(W) 93-80	5-9	DeShields-23	Montgomery-19	Vandersloot-11	DeShields-11	8,521
June 29	@ New York	(W) 103-99	6-9	DeShields-22	Charles-24	Vandersloot-11	Dolson-6	1,837
July 1	NEW YORK	(L) 94-97	6-10	Quigley-28	Charles-28	Faulkner-8	Dolson-10	5,382
July 3	@ Dallas	(L) 85-108	6-11	DeShields-20	Cambage-37	Vandersloot-7	Dolson-5	4,012
July 5	@ Las Vegas	(L) 80-84	6-12	Quigley-13	McBride-28	Vandersloot-9	Parker-9	4,699
July 7	MINNESOTA	(W) 77-63	7-12	Quigley-15	Moore-16	Vandersloot-9	Parker-8	6139
July 10	LAS VEGAS	(L) 74-98	7-13	DeShields-15	McBride-18	Vandersloot-8	Parker-8	7,696
July 13	@ Washington	(L) 72-88	7-14	Quigley-17	Atkins, Delle Donne-25	Vandersloot-9	DeShields-6	5,858
July 15	@ New York	(L) 84-107	7-15	Vandersloot-15	Charles-21	Vandersloot-8	DeShields-4	2,073
July 18	SEATTLE	(L) 83-101	7-16	Quigley-18	Stewart-30	Vandersloot, Dolson-6	Coates-6	10,024
July 20	DALLAS	(W) 114-99	8-16	Copper-23	Cambage-23	Vandersloot-15	Vandersloot-10	4,962
July 22	LOS ANGELES	(L) 76-93	8-17	Dolson-20	Parker-23	Vandersloot-10	Three players at 6	6.477
July 25	@ Phoenix	(W) 101-87	9-17	DeShields-25	Bonner-30	Vandersloot-11	Parker-8	10,338
July 31	@ Dallas	(W) 92-91	10-17	Quigley-22	Cambage-33	Vandersloot-14	DeShields, Parker-6	3,696
August 3	@ Atlanta	(L) 74-89	10-18	Vandersloot-24	McCoughtry-21	Vandersloot-7	Coates-6	5,210
August 7	MINNESOTA	(L) 64-85	10-19	Quigley-22	Moore-31	Vandersloot-7	Williams-8	6,388
August 10	CONNECTICUT	(W) 97-86	11-19	Vandersloot-20	Ogwumike-18	Vandersloot-15	Coates-10	5,976
August 12	@ Connecticut	(L) 75-82	11-20	Dolson-20	Dolson-20	Vandersloot-7	Dolson-8	7,687
August 14	@ Minnesota	(W) 91-88	12-20	DeShields-28	Moore-21	Vandersloot-10	Parker-6	9,730
August 18	@ Indiana	(W) 115-106	13-20	DeShields, Vandersloot-24	Dupree-30	Vandersloot-10	Coates-10	8,442
August 19	INDIANA	(L) 92-97	13-21	DeShields-27	Dupree, Pondexter-22	Vandersloot-7	Dolson-6	7.118
, lagadt 10		(=) 0= 01		200.110.00 2.	Dapico, i olidoxioi EE	* Ca. 100101001 /	20.00.1.0	.,



FIELD GOALS

Head Coach & General Manager: James Wade Assistant Coaches: Carla D. Morrow, Bridget Pettis Player Development Coach: Emre Vatansever Strength & Conditioning Coach: Ann Crosby

No.	Player	POS	HT	BIRTHDATE	COLLEGE	YEARS
40	Kayla Alexander	С	6-4	January 5, 1991	Syracuse	6
2	Kahleah Copper	G	6-1	August 28, 1994	Rutgers	3
1	Diamond DeShields	G	6-1	March 5, 1995	Tennessee	1
31	Stefanie Dolson	С	6-5	January 8, 1992	Connecticut	5
21	Jamierra Faulkner	G	5-6	March 9, 1992	Southern Miss	3
7	Jantel Lavender	С	6-4	November 12, 1988	Ohio State	8
45	Astou Ndour	С	6-5	August 22, 1994	Spain	3
32	Cheyenne Parker	F	6-4	August 22, 1992	Middle Tennessee	4
14	Allie Quigley	G	5-10	June 20, 1986	DePaul	10
33	Katie Lou Samuelson	G	6-3	June 13, 1997	Connecticut	R
22	Courtney Vandersloot	G	5-8	February 8, 1989	Gonzaga	8
15	Gabby Williams	F	5-11	September 9, 1996	Connecticut	1
				0040 EINLAL OTATI	OTIOO	

2019 FINAL STATISTICS DINT FG FREE THROWS REBOUNDS

Player	G G	-	MIN	FGM-A	FG%	3PM-A	3P%	FTM-A	FT%	OREB	DREB	REB	AST	STL	BLK	то	PF	PTS	AVG
Alexander	3 0		20	3-4	75.0	0-0	0.0	3-4	75.0	2	5	/	1	0	0	1	3	9	3.0
Copper	34 0		502	79-204	38.7	15-49	30.6	54-70	77.1	12	52	64	30	14	3	43	51	227	6.7
DeShields	34 34	1 1	1,027	192-481	39.9	50-158	31.6	117-140	83.6	29	158	187	82	43	14	74	92	551	16.2
Dolson	34 34	1 8	350	121-233	51.9	30-83	36.1	44-49	89.8	41	148	189	75	21	34	66	125	316	9.3
Faulkner	13 0	7	72	6-18	33.3	1-9	11.1	4-8	50.0	2	2	4	11	2	0	5	8	17	1.3
Lavender	23 22	2 6	319	103-210	49.0	6-27	22.2	19-21	90.5	46	112	158	26	7	13	32	34	231	10.0
Ndour	21 11	3	368	58-118	49.2	14-33	42.4	13-18	72.2	30	58	88	14	10	14	14	36	143	6.8
Parker	34 0	6	370	107-233	45.9	5-18	27.8	80-95	84.2	62	135	197	30	25	42	45	81	299	8.8
Quigley	34 34	1 9	927	171-347	49.3	80-181	44.2	47-54	87.0	13	88	101	85	27	7	46	61	469	13.8
Samuelson	20 0	1	153	12-38	31.6	8-29	27.6	16-20	80.0	4	13	17	7	6	2	5	15	48	7.7
Vandersloot	33 33	3 9	991	135-299	45.2	31-107	29.0	68-80	85.0	20	123	143	300	45	15	96	50	369	11.2
Williams	33 2	5	527	75-181	41.4	7-41	17.1	29-40	72.5	14	58	72	68	23	7	55	41	186	5.6
SKY	34 -	6	5,726	1,066-2,380	44.8	247-735	33.6	497-607	81.9	279	958	1,237	733	230	152	519	601	2,876	84.6
OPPONENTS	34 -	6	5,726	1,055-2,522	41.8	221-668	33.1	501-625	80.2	334	869	1,203	653	279	141	455	602	2,832	83.3


DATE May 25 June 1 June 5 June 9 June 11 June 15	OPPONENT @ Minnesota SEATTLE @ Washington SEATTLE PHOENIX @ Indiana	SCORE (L) 71-89 (W) 83-79 (L) 103-85 (W) 78-71 (W) 82-75 (W) 70-64	RECORD 0-1 1-1 1-2 2-2 3-2 4-2	HIGH SCORING Williams, Copper-11 Quigley-25 DeShields-24 Parker-18 DeShields-25 Quigley-18	OPP. HIGH SCORING Collier-27 Howard-21 Tolliver-19 Howard,Loyd-20 Bonner-28 Mitchell-16	HIGH ASSISTS Vandersloot-8 Vandersloot-11 Vandersloot-8 Vandersloot-7 Vandersloot-8 Vandersloot-8 Vandersloot-8	HIGH REBOUNDS Dolson-7 Vandersloot-8 Four players at 5 Parker-11 Parker-10 Parker-10	ATTENDANCE 8,524 7,063 2,347 5,032 4,212 4,715
June 19	@ New York	(W) 91-83	5-2	Vandersloot-25	Durr-19	Vandersloot-6	Vandersloot, DeShields-8	1,585
June 21	INDIANA	(L) 69-76	5-3	DeShields-19	Wheeler-28	Vandersloot-8	Lavender-7	4,945
June 23	CONNECTICUT	(W) 93-75	6-3	Parker-22	Thomas-13	Vandersloot-7	Lavender-13	5,607
June 26	WASHINGTON	(L) 74-81	6-4	Quigley-21	Delle Donne-22	Vandersloot-8	DeShields-9	8,914
June 28	@ Seattle	(L) 79-76	6-5	DeShields-19	Canada-17	Vandersloot-6	Lavender-10	7,915
June 30	@ Los Angeles	(L) 69-94	6-6	DeShields-23	Williams-19	Vandersloot-7	Parker-11	11,067
July 2	@ Las Vegas	(L) 82-90	6-7	Quigley-18	McBride, Wilson, Cambage-16	Vandersloot-12	Quigley, Dolson, Lavender-6	3,516
July 7	DALLAS	(W) 78-66	7-7	Lavender-20	Ogunbowale-22	Vandersloot-11	Lavender-10	6,102
July 10	MINNESOTA	(L) 72-73	7-8	Quigley-24	Sims-16	Williams-5	DeShields-9	8,508
July 10 July 12 July 14	NEW YORK @ Dallas	(W) 99-83 (W) 89-79	7-8 8-8 9-8	Lavender, Vandersloot-17 DeShields-26	Nurse-18 Ogunbowale-20	Vandersloot-12 Vandersloot-8	Dolson-9 Lavender, Dolson-7	7,221 4,261
July 17 July 21	ATLANTA INDIANA	(W) 77-76 (W) 78-70	10-8 11-8	DeShields-20 DeShields-22 Dolson,Quigley-19	Montgomery-23 Wheeler-13	Vandersloot-9 Vandersloot-14	Parker-10 Lavender-11	10,143 6,614
July 30	@ Connecticut	(L) 94-100	11-9	Quigley-24	Jones-27	Vandersloot-11	Dolson-10	6,358
August 3	@ Atlanta	(W) 87-75	12-9	Dolson-16	Bentley-21	Vandersloot-9	DeShields-12	5.427
August 7	NEW YORK	(W) 101-92	13-9	Quigley-22	Charles-24	Vandersloot-8	Lavender-10	5,797
August 9	@ Las Vegas	(W) 87-84	14-9	DeShields, Dolson, Vandersloot-16	Cambage-28	Vandersloot-13	DeShields-7	4,200
August 11	@Los Angeles	(L) 81-84	14-10	Quigley-20	Gray-26	Williams-6	Parker-7	9,244
August 16	LOS ANGELES	(W) 91-81	15-10	Quigley-26	Gray-25	Vandersloot-9	Ndour-9	7,907
August 18	LAS VEGAS	(L) 85-100	15-11	DeShields-28	Wilson-25	Vandersloot-9	Ndour-10	6,072
August 20	@ Atlanta	(W) 87-83	16-11	DeShields-17	Hayes-27	Vandersloot-10	Ndour-10	4,662
August 23	WASHINGTON	(W) 85-78	17-11	DeShields-22	Delle Donne-22	Vandersloot-9	Vandersloot-8	6,131
August 25	@Phoenix	(W) 94-86	18-11	Quigley-24	Griner-34	Vandersloot-13	Parker-12	12,054
August 27	@ Minnesota	(L) 85-93	18-12	Parker-22	Fowles-25	Vandersloot-10	Parker-8	8,092
August 29	DALLAS	(L) 83-88	18-13	Vandersloot-19	Ogunbowale-35	Vandersloot-7	Dolson-11	5,614
September 1	PHOENIX	(W) 105-798	19-13	Ndour. Parker-18	Griner-26	Vandersloot-13	Parker-8	8.845
September 6 September 8	@ Connecticut @ Washington	(W) 105-798 (W) 109-104 (L) 86-100	20-13 20-14	DeShields-30 DeShields-16	Williams-25 Delle Donne-25	Vandersloot-13 Vandersloot-6	Dolson-9 Parker-6	8,077 4,200



General Manager and Head Coach James Wade
Assistant Coach Olaf Lange
Assistant Coach Emre Vatanseve
Director of Basketball Operations / Strength and
Conditioning Coach Ann Crosby
Head Athletic Trainer Meghan Lockerby
Video Coordinator Yoann Cabioc'h
Video Producer Amber Del Rio

No. 51 2 1 31 24 7 32 3 14 22	Playe Sydne Kahlea Diamo Stefan Ruthy Stepha Cheye Alexis Allie C	ey Ce ah Co ond I nie E Hel anie enne Prir Duigl	Desponsible Paris	oper Shiel son d avun arker	ga	PO GGGCFFCFGG		HT 5-4 5-1 5-5 5-4 5-4 5-2 5-10	Ja Au Ja Ap Fe Au Fe Ju	IRTH nuary igust 2 arch 5 nuary oril 28, obruar igust 2 obruar ne 20 obruar	5, 1 28, 1 , 199 8, 1 199 y 24, 22, 1 y 5, , 198 y 8,	991 994 95 992 8 1994 1994 1989		Syrac Rutg Tenn Conr Oreg Ohio Midd Baylo DePa	cuse ers esse nection Stat le Te or aul zaga	e cut e nnes	see	6 3 7 R 2 5 3 12	EAF	RS				
15	Gabby	/ Wi	llia	ms		G	5	5-11	Se	eptem	ber 9), 199	96	Conr	nectio	cut		3						
									202	117 O	NAL	ST	ATIS	TICS	S									
PLAYER		G 22	GS	MIN 631	FG 129	FGA 288	PCT .448	FG 46	FGA 133	PCT .346	FT 34	FTA 37	PCT .919	OFF 6	DEF 57	TOT 63	AST 52	PF 31	DQ 0	STL 14	TO 28	BLK 6	PTS 338	AVG 15.4
Quigley Copper		22		688	132	266	.496	21	61	.344	41	56	.732	21	99	120	47	52	0	21	54	5	326	14.8
Vandersl	oot	22		693	107	218	.491	30	76	.395	56	63	.889	11	66	77	219	46	0	26	54	8	300	13.6
Parker		20		497	97	175	.554	15	32	.469	59	69	.855	47	81	128	30	63	1	26	55	18	268	13.4
Stevens			13	355	59	118	.500	15	39	.385	17	20	.850	18	59	77	20	39	0	12	20	24	150	11.5
Williams DeShield		22 13	4	546 224	67 36	158 83	.424	20 3	70 18	.286 .167	16 14	25 18	.640 .778	20 3	68 20	88 23	44 20	32 27	0	29 12	37 30	5 1	170 89	7.7 6.8
Dolson	. 5	15	8	273	35	71	.493	12	32	.375	14	19	.737	11	41	52	25	48	0	6	15	13	96	6.4
Hebard		22	6	320	58	85	.682	0	0		9	12	.750	18	68	86	7	35	0	10	15	8	125	5.7
Prince		2	0	16	3	5	.600	2	3	.667	0	0		2	1	3	0	1	0	0	0	1	8	4.0
Mavunga	(TOT)	10	0	95	13	29	.448	0	5	.000	9	11	.818	10	23	33	5	11	0	1	11	2	35	3.5
Mavunga	(CHI)	5	0	36	5	11	.455	0	3	.000	0	0		3	10	13	2	8	0	1	6	0	10	2.0
Colson Jenkins		17 2	0	110 3	9 0	21 0	.429	3	9	.333	7 0	8	.875	1	6 0	7 0	14 0	13 0	0	6 0	14 0	0	28 0	1.6 0.0
Johnson		4	0	6	0	1	.000	0	0		0	0		0	2	2	0	1	0	1	0	0	0	0.0
SKY		22	_	4400	737	1500	.491	167	476	.351	267	327	.817	161	578	739	480	396	1	164	344	89	1908	86.7
OPPONENT	S	22	-	4400	693	1529	.453	151	411	.367	313	403	.777	179	530	709	431	359	1	201	318	72	1850	

Date		Opponent	Team/Opp	Home 1	Road T	otal	High Scoring	High Rebounds	High Assists	Opponent Scoring Atten.
Jul	26	@Las Vegas	W 88- 86	0-0	1-0	1-0	Copper-18	Williams-7	Vandersloot-11	McCoughtry-25
Jul :	28	LOS ANGELES	W 96- 78	1-0	1-0	2-0	Copper-21 Stevens-21	Copper-9	Vandersloot-10	Sykes-16
Jul :	30	@Minnesota	L 81- 83	1-0	1-1	2-1	Vandersloot-16 Parker-16 Stevens-16	Stevens-11	DeShields-5	Collier-20
Aug	1	WASHINGTON	W 88- 86	2-0	1-1	3-1	Williams-16 Parker-16	Williams-9	Vandersloot-8	Atkins-24
Aug	4	DALLAS	W 82- 79	3-0	1-1	4-1	Parker-15 Stevens-15 Quigley-15	Stevens-10	Vandersloot-10	Ogunbowale-26
Aug	6	@Phoenix	L 86- 96	3-0	1-2	4-2	Vandersloot-21	Parker-7	Vandersloot-8	Taurasi-22 Griner-22
Aug	8	@Connecticut	W100- 93	3-0	2-2	5-2	Quigley-22	Copper-7	Vandersloot-11	J. Thomas-22
Aug	10	@Seattle	L 71- 89	3-0	2-3	5-3	Quigley-13	Copper-6	Vandersloot-9	Stewart-25
Aug	12	PHOENIX	W 89- 71	4-0	2-3	6-3	Quigley-20	Parker-9 Dolson-9	Vandersloot-5	Diggins-Smith-15 Cunningham-15
Aug	14	CONNECTICUT	L 74- 77	4-1	2-3	6-4	Parker-17	Stevens-8	Vandersloot-7	Bonner-19
Aug	16	@Atlanta	W 92- 67	4-1	3-3	7-4	Parker-17	Parker-6 Dolson-6	Colson-6	C. Williams-15
Aug	18	LAS VEGAS	W 84- 82	5-1	3-3	8-4	Copper-18	Stevens-7	Vandersloot-15	McCoughtry-17
Aug	20	@New York	W101- 85	5-1	4-3	9-4	Stevens-25	Stevens-7	Vandersloot-10	Jones-18
Aug :	22	INDIANA	W 87- 76	6-1	4-3	10-4	Copper-26	Parker-8	Vandersloot-9	Dupree-18
Aug :	25	NEW YORK	L 99-101	6-2	4-3	10-5	Quigley-29	Williams-8	Vandersloot-9	Zahui B-22
Aug	29	SEATTLE	L 74- 88	6-3	4-3	10-6	Copper-19	Hebard-6 Copper-6	Vandersloot-9	Stewart-21
Aug	31	@Indiana	W100- 77	6-3	5-3	11-6	Williams-21 Copper-21	Hebard-11	Vandersloot-18	McCowan-15
Sep	2	MINNESOTA	L 83- 86	6-4	5-3	11-7	Quigley-23	Parker-15	Vandersloot-12	Dantas-28
Sep	4	@Washington	L 69- 79	6-4	5-4	11-8	Parker-17	Copper-10	Vandersloot-11	Mitchell-20
Sep	6	@Los Angeles	L 80- 86	6-4	5-5	11-9	Parker-24	Parker-10	Vandersloot-15	Parker-24
Sep	9	ATLANTA	L 89- 97	6-5	5-5	11-10	Vandersloot-22	Vandersloot-7 Copper-7	Vandersloot-11	Laney-24
Sep	11	@Dallas	W 95- 88	6-5	6-5	12-10	Parker-23	Hebard-8	Vandersloot-12	Ogunbowale-38





Chicago Sky 2020 Game-by-Game Results

)	Opponent	Team/Opp	Home	Road T	otal.	High Scoring	High Rebounds	High Assists	Opponent Scoring
26	@Las Vegas	W 88- 86	0-0	1-0	1-0	Copper-18	Williams-7	Vandersloot-11	McCoughtry-25
28	LOS ANGELES	W 96- 78	1-0	1-0	2-0	Copper-21	Copper-9	Vandersloot-10	Sykes-16
						Stevens-21			, , , , , , , , , , , , , , , , , , ,
30	@Minnesota	L 81- 83	1-0	1-1	2-1	Vandersloot-16 Parker-16 Stevens-16	Stevens-11	DeShields-5	Collier-20
1	WASHINGTON	W 88- 86	2-0	1-1	3-1	Williams-16 Parker-16	Williams-9	Vandersloot-8	Atkins-24
4	DALLAS	W 82- 79	3-0	1-1	4-1	Parker-15 Stevens-15	Stevens-10	Vandersloot-10	Ogunbowale-26
6	@Phoenix	L 86- 96	3-0	1-2	4-2	Vandersloot-21	Parker-7	Vandersloot-8	Taurasi-22 Griner-22
8	@Connecticut	W100- 93	3-0	2-2	5-2	Quigley-22	Copper-7	Vandersloot-11	J. Thomas-22
10	@Seattle	L 71- 89	3-0	2-3	5-3	Quigley-13	Copper-6	Vandersloot-9	Stewart-25
12	PHOENIX	W 89- 71	4 - 0	2-3	6-3	Quigley-20	Parker-9	Vandersloot-5	Diggins-Smith-15
							Dolson-9		Cunningham-15
14	CONNECTICUT	L 74- 77	4-1	2-3	6-4	Parker-17	Stevens-8	Vandersloot-7	Bonner-19
16	@Atlanta	W 92- 67	4-1	3-3	7-4	Parker-17	Parker-6	Colson-6	C. Williams-15
							Dolson-6		
		W 84- 82	5-1	3-3	8 - 4	Copper-18	Stevens-7	Vandersloot-15	McCoughtry-17
		W101- 85	5-1	4-3	9-4	Stevens-25	Stevens-7	Vandersloot-10	Jones-18
		W 87- 76	6-1	4-3	10-4	Copper-26	Parker-8	Vandersloot-9	Dupree-18
25	NEW YORK	L 99-101	6-2	4-3	10-5	Quigley-29	Williams-8	Vandersloot-9	Zahui B-22
29	SEATTLE	L 74- 88	6-3	4-3	10-6	Copper-19	Hebard-6 Copper-6	Vandersloot-9	Stewart-21
31	@Indiana	W100- 77	6-3	5-3	11-6	Williams-21 Copper-21	Hebard-11	Vandersloot-18	McCowan-15
2	MINNESOTA	L 83- 86	6-4	5-3	11-7	Quigley-23	Parker-15	Vandersloot-12	Dantas-28
4	@Washington	L 69- 79	6-4	5-4	11-8	Parker-17	Copper-10	Vandersloot-11	Mitchell-20
6	@Los Angeles	L 80- 86	6-4	5-5	11-9	Parker-24	Parker-10	Vandersloot-15	Parker-24
9	ATLANTA	L 89- 97	6-5	5-5	11-10	Vandersloot-22	Vandersloot-7 Copper-7	Vandersloot-11	Laney-24
11	@Dallas	W 95- 88	6-5	6-5	12-10	Parker-23	Hebard-8	Vandersloot-12	Ogunbowale-38
	en. 26 28 30 1 4 6 8 10 12 14 16 18 20 22 25 29 31 24 6 9	en. 26 @Las Vegas 28 LOS ANGELES 30 @Minnesota 1 WASHINGTON 4 DALLAS 6 @Phoenix 8 @Connecticut 10 @Seattle 12 PHOENIX 14 CONNECTICUT 16 @Atlanta 18 LAS VEGAS 20 @New York 21 INDIANA 25 NEW YORK 29 SEATTLE 31 @Indiana 2 MINNESOTA 4 @Washington	26 @Las Vegas W 88- 86 28 LOS ANGELES W 96- 78 30 @Minnesota L 81- 83 1 WASHINGTON W 88- 86 4 DALLAS W 82- 79 6 @Phoenix L 86- 96 8 @Connecticut W100- 93 10 @Seattle L 71- 89 12 PHOENIX W 89- 71 14 CONNECTICUT L 74- 77 16 @Atlanta W 92- 67 18 LAS VEGAS W 84- 82 20 @New York W101- 85 22 INDIANA W 87- 76 25 NEW YORK L 99-101 29 SEATTLE L 74- 88 31 @Indiana W100- 77 2 MINNESOTA L 83- 86 4 @Washington L 69- 79 6 @Los Angeles L 80- 86 9 ATLANTA L 89- 97	26. @Las Vegas	26 @Las Vegas	26 @Las Vegas	26. @Las Vegas	## Second Comparison	26 (Las Vegas W 88- 86 0-0 1-0 1-0 Copper-18 Williams-7 Vandersloot-11 28 LOS ANGELES W 96- 78 1-0 1-0 2-0 Copper-21 Copper-9 Vandersloot-10 Stevens-21

Chicago Sky 2020 Player Season Highs

2020 HIGH GAMES

PLAYER	MINUTES	FIELD GOALS	FREE THROWS	OFFENSIVE	REBOUNDS - DEFENSIVE	TOTAL	ASSISTS	STEALS	TURNOVERS	BLOCKED SHOTS	POINTS
SYDNEY COLSON	16 (2) AUG. 29 vs Sea.	3 AUG. 29 vs Sea.	2 (3) AUG. 16 at Atl.	1 AUG. 12 vs Phoe.	1 (6) SEP. 4 at Wash.	2 AUG. 12 vs Phoe.	6 AUG. 16 at Atl.	3 AUG. 16 at Atl.	2 (2) SEP. 4 at Wash.	0	6 AUG. 29 vs Sea.
KAHLEAH COPPER	37C SEP. 6 at L.A.	10C(2) AUG. 22 vs Ind.	5 AUG. 8 at Conn.	3C(2) AUG. 25 vs N.Y.	9C SEP. 4 at Wash.	10C SEP. 4 at Wash.	6C AUG. 14 vs Conn.	4C AUG. 8 at Conn.	4T(6) SEP. 2 vs Minn.	1 (5) SEP. 9 vs Atl.	26C AUG. 22 vs Ind.
DIAMOND DESHIELDS	25 JUL. 28 vs L.A.	6 AUG. 8 at Conn.	3 JUL. 28 vs L.A.	1 (3) AUG. 10 at Sea.	3 (3) AUG. 16 at Atl.	3 (5) AUG. 16 at Atl.	5 (2) AUG. 1 vs Wash.	3 JUL. 30 at Minn.	7C AUG. 8 at Conn.	1 JUL. 26 at L.V.	14 AUG. 8 at Conn.
STEFANIE DOLSON	28 AUG. 18 vs L.V.	5 AUG. 12 vs Phoe.	5 JUL. 26 at L.V.	2 (3) AUG. 29 vs Sea.	7 AUG. 12 vs Phoe.	9 AUG. 12 vs Phoe.	5 AUG. 16 at Atl.	2 (2) AUG. 31 at Ind.	3 (2) AUG. 20 at N.Y.	4 AUG. 20 at N.Y.	11 AUG. 18 vs L.V.
RUTHY HEBARD	32C SEP. 11 at Dal.	9C SEP. 11 at Dal.	4C SEP. 11 at Dal.	3C AUG. 10 at Sea.	11C AUG. 31 at Ind.	11C AUG. 31 at Ind.	2C SEP. 11 at Dal.	3C AUG. 29 vs Sea.	2C(4) SEP. 2 vs Minn.	2C(2) SEP. 11 at Dal.	22C SEP. 11 at Dal.
ALISIA JENKINS	2 AUG. 31 at Ind.	0	0	0Т	0	0	0T	0Т	0	0Т	0
STELLA JOHNSON	2 (2) AUG. 10 at Sea.	0	0	0	1 (2) AUG. 6 at Phoe.	1 (2) AUG. 6 at Phoe.	0	1 AUG. 10 at Sea.	0	0	0
STEPHANIE MAVUNGA IndChi.	15 (2) JUL. 31 at Dal.	JUL. 31 at Dal.	5C AUG. 2 vs Atl.	5C JUL. 31 at Dal.	5C(2) SEP. 4 at Wash.	8C JUL. 31 at Dal.	2C JUL. 25 at Wash.	1 SEP. 2 vs Minn.	3C SEP. 6 at L.A.	1 (2) AUG. 2 vs Atl.	10T JUL. 31 at Dal.
STEPHANIE MAVUNGA Chi.	10 SEP. 4 at Wash.	2 SEP. 11 at Dal.	0	1 (3) SEP. 11 at Dal.	5T SEP. 4 at Wash.	5 SEP. 4 at Wash.	1 (2) SEP. 9 vs Atl.	1 SEP. 2 vs Minn.	3C SEP. 6 at L.A.	0	4 SEP. 11 at Dal.
PLAYER	MINUTES	FIELD GOALS	FREE THROWS	 OFFENSIVE	REBOUNDS - DEFENSIVE	TOTAL	ASSISTS	STEALS	TURNOVERS	BLOCKED SHOTS	POINTS
CHEYENNE	31C	10C	12C	5 (4)	10T	15C	3T(2)	4C	5C(2)	4	24C SEP. 6
PARKER	JUL. 30 at Minn.	SEP. 6 at L.A.	AUG. 8 at Conn.	SEP. 6 at L.A.	SEP. 2 vs Minn.	SEP. 2 vs Minn.	JUL. 28 vs L.A.	AUG. 4 vs Dal.	SEP. 4 at Wash.	SEP. 2 vs Minn.	at L.A.
PARKER ALEXIS PRINCE											
ALEXIS	8 (2) SEP. 11	at L.A. 2 SEP. 11	at Conn.	1T(2) SEP. 11	vs Minn. 1 SEP. 11	vs Minn. 2 SEP. 11	vs L.A.	vs Dal.	at Wash.	vs Minn. 1T SEP. 11	at L.A. 5 SEP. 11
ALEXIS PRINCE ALLIE	8 (2) SEP. 11 at Dal. 38 SEP. 6	2 SEP. 11 at Dal. 9 (2) SEP. 2	o TAUG. 25	at L.A. 1T(2) SEP. 11 at Dal. 2T AUG. 6	vs Minn. 1 SEP. 11 at Dal. 5 AUG. 20	vs Minn. 2 SEP. 11 at Dal. 5 AUG. 20	vs L.A. 0 5 (2) SEP. 9	vs Dal. 0 2 AUG. 8	at Wash. 0 3 AUG. 22	vs Minn. 1T SEP. 11 at Dal. 2 (2) SEP. 6	5 SEP. 11 at Dal. 29T AUG. 25
ALEXIS PRINCE ALLIE QUIGLEY AZURA	8 (2) SEP. 11 at Dal. 38 SEP. 6 at L.A. 36C AUG. 20	at L.A. 2 SEP. 11 at Dal. 9 (2) SEP. 2 vs Minn. 10C AUG. 20	at Conn. 0 7 AUG. 25 vs N.Y. 4 AUG. 4	at L.A. 1T(2) SEP. 11 at Dal. 2T AUG. 6 at Phoe. 3 (2) AUG. 12	VS Minn. 1 SEP. 11 at Dal. 5 AUG. 20 at N.Y. 9C JUL. 30	vs Minn. 2 SEP. 11 at Dal. 5 AUG. 20 at N.Y. 11C JUL. 30	VS L.A. 0 5 (2) SEP. 9 VS Atl. 4T JUL. 28	vs Dal. 0 2 AUG. 8 at Conn. 3T AUG. 6	at Wash. 0 3 AUG. 22 vs Ind. 3 (3) AUG. 20	vs Minn. 1T SEP. 11 at Dal. 2 (2) SEP. 6 at L.A. 5T AUG. 18 vs L.V. 2 AUG. 16	at L.A. 5 SEP. 11 at Dal. 29T AUG. 25 vs N.Y. 25 AUG. 20
ALEXIS PRINCE ALLIE QUIGLEY AZURA STEVENS COURTNEY	at Minn. 8 (2) SEP. 11 at Dal. 38 SEP. 6 at L.A. 36C AUG. 20 at N.Y. 36 (2) SEP. 6	at L.A. 2 SEP. 11 at Dal. 9 (2) SEP. 2 vs Minn. 10C AUG. 20 at N.Y. 9 AUG. 20	7 AUG. 25 vs N.Y. 4 AUG. 4 vs Dal. 7 (2) SEP. 11	at L.A. 1T(2) SEP. 11 at Dal. 2T AUG. 6 at Phoe. 3 (2) AUG. 12 vs Phoe. 3 AUG. 25	vs Minn. 1 SEP. 11 at Dal. 5 AUG. 20 at N.Y. 9C JUL. 30 at Minn. 7 SEP. 9	vs Minn. 2 SEP. 11 at Dal. 5 AUG. 20 at N.Y. 11C JUL. 30 at Minn. 7 SEP. 9	VS L.A. 0 5 (2) SEP. 9 VS Atl. 4T JUL. 28 VS L.A. 18C AUG. 31	vs Dal. 0 2 AUG. 8 at Conn. 3T AUG. 6 at Phoe. 4 AUG. 20	3 AUG. 22 vs Ind. 3 (3) AUG. 20 at N.Y. 8T SEP. 2	vs Minn. 1T SEP. 11 at Dal. 2 (2) SEP. 6 at L.A. 5T AUG. 18 vs L.V. 2 AUG. 16	at L.A. 5 SEP. 11 at Dal. 29T AUG. 25 vs N.Y. 25 AUG. 20 at N.Y. 23 AUG. 22
ALEXIS PRINCE ALLIE QUIGLEY AZURA STEVENS COURTNEY VANDERSLOOT GABBY	at Minn. 8 (2) SEP. 11 at Dal. 38 SEP. 6 at L.A. 36C AUG. 20 at N.Y. 36 (2) SEP. 6 at L.A. 37C SEP. 2	at L.A. 2 SEP. 11 at Dal. 9 (2) SEP. 2 vs Minn. 10C AUG. 20 at N.Y. 9 AUG. 20 at N.Y. 8 AUG. 31	7 AUG. 25 vs N.Y. 4 AUG. 4 vs Dal. 7 (2) SEP. 11 at Dal. 5 AUG. 29	at L.A. 1T(2) SEP. 11 at Dal. 2T AUG. 6 at Phoe. 3 (2) AUG. 12 vs Phoe. 3 AUG. 25 vs N.Y. 3 (2) AUG. 25	vs Minn. 1 SEP. 11 at Dal. 5 AUG. 20 at N.Y. 9C JUL. 30 at Minn. 7 SEP. 9 vs Atl. 8 AUG. 1	vs Minn. 2 SEP. 11 at Dal. 5 AUG. 20 at N.Y. 11C JUL. 30 at Minn. 7 SEP. 9 vs Atl. 9 AUG. 1	VS L.A. 0 5 (2) SEP. 9 VS Atl. 4T JUL. 28 VS L.A. 18C AUG. 31 at Ind. 5 JUL. 28	vs Dal. 0 2 AUG. 8 at Conn. 3T AUG. 6 at Phoe. 4 AUG. 20 at N.Y. 4T(3) SEP. 9	at Wash. 0 3 AUG. 22 vs Ind. 3 (3) AUG. 20 at N.Y. 8T SEP. 2 vs Minn. 6C AUG. 1	VS Minn. 1T SEP. 11 at Dal. 2 (2) SEP. 6 at L.A. 5T AUG. 18 vs L.V. 2 AUG. 16 at Atl. 2T(2) SEP. 11	at L.A. 5 SEP. 11 at Dal. 29T AUG. 25 vs N.Y. 25 AUG. 20 at N.Y. 23 AUG. 22 vs Ind. 21 AUG. 31
ALEXIS PRINCE ALLIE QUIGLEY AZURA STEVENS COURTNEY VANDERSLOOT GABBY WILLIAMS SKY	at Minn. 8 (2) SEP. 11 at Dal. 38 SEP. 6 at L.A. 36C AUG. 20 at N.Y. 36 (2) SEP. 6 at L.A. 37C SEP. 2 vs Minn. 200 (22) SEP. 11	at L.A. 2 SEP. 11 at Dal. 9 (2) SEP. 2 vs Minn. 10C AUG. 20 at N.Y. 9 AUG. 20 at N.Y. 8 AUG. 31 at Ind. 42 AUG. 20	7 AUG. 25 vs N.Y. 4 AUG. 4 vs Dal. 7 (2) SEP. 11 at Dal. 5 AUG. 29 vs Sea. 29 AUG. 8	at L.A. 1T(2) SEP. 11 at Dal. 2T AUG. 6 at Phoe. 3 (2) AUG. 12 vs Phoe. 3 AUG. 25 vs N.Y. 3 (2) AUG. 25 vs N.Y. 12 (3) AUG. 25	vs Minn. 1 SEP. 11 at Dal. 5 AUG. 20 at N.Y. 9C JUL. 30 at Minn. 7 SEP. 9 vs Atl. 8 AUG. 1 vs Wash. 33 JUL. 28	vs Minn. 2 SEP. 11 at Dal. 5 AUG. 20 at N.Y. 11C JUL. 30 at Minn. 7 SEP. 9 vs Atl. 9 AUG. 1 vs Wash. 40 AUG. 4	VS L.A. 0 5 (2) SEP. 9 VS Atl. 4T JUL. 28 VS L.A. 18C AUG. 31 at Ind. 5 JUL. 28 VS L.A. 29 AUG. 31	2 AUG. 8 at Conn. 3T AUG. 6 at Phoe. 4 AUG. 20 at N.Y. 4T(3) SEP. 9 vs Atl. 12 (2) AUG. 8	3 AUG. 22 vs Ind. 3 (3) AUG. 20 at N.Y. 8T SEP. 2 vs Minn. 6C AUG. 1 vs Wash. 23 SEP. 2	VS Minn. 1T SEP. 11 at Dal. 2 (2) SEP. 6 at L.A. 5T AUG. 18 VS L.V. 2 AUG. 16 at Atl. 2T(2) SEP. 11 at Dal. 10 AUG. 18	at L.A. 5 SEP. 11 at Dal. 29T AUG. 25 vs N.Y. 25 AUG. 20 at N.Y. 23 AUG. 22 vs Ind. 21 AUG. 31 at Ind. 101 AUG. 20
ALEXIS PRINCE ALLIE QUIGLEY AZURA STEVENS COURTNEY VANDERSLOOT GABBY WILLIAMS SKY High Games SKY	at Minn. 8 (2) SEP. 11 at Dal. 38 SEP. 6 at L.A. 36C AUG. 20 at N.Y. 36 (2) SEP. 6 at L.A. 37C SEP. 2 vs Minn. 200 (22) SEP. 11 at Dal.	at L.A. 2 SEP. 11 at Dal. 9 (2) SEP. 2 vs Minn. 10C AUG. 20 at N.Y. 9 AUG. 20 at N.Y. 8 AUG. 31 at Ind. 42 AUG. 20 at N.Y.	7 AUG. 25 vs N.Y. 4 AUG. 4 vs Dal. 7 (2) SEP. 11 at Dal. 5 AUG. 29 vs Sea. 29 AUG. 8 at Conn.	at L.A. 1T(2) SEP. 11 at Dal. 2T AUG. 6 at Phoe. 3 (2) AUG. 12 vs Phoe. 3 AUG. 25 vs N.Y. 12 (3) AUG. 25 vs N.Y. 12 (3) AUG. 25 vs N.Y. 4 (2) SEP. 4	VS Minn. 1 SEP. 11 at Dal. 5 AUG. 20 at N.Y. 9C JUL. 30 at Minn. 7 SEP. 9 VS Atl. 8 AUG. 1 VS Wash. 33 JUL. 28 VS L.A. 17 AUG. 22	2 SEP. 11 at Dal. 5 AUG. 20 at N.Y. 11C JUL. 30 at Minn. 7 SEP. 9 vs Atl. 9 AUG. 1 vs Wash. 40 AUG. 4 vs Dal. 27 (2) AUG. 22	VS L.A. 0 5 (2) SEP. 9 VS Atl. 4T JUL. 28 VS L.A. 18C AUG. 31 at Ind. 5 JUL. 28 VS L.A. 29 AUG. 31 at Ind. 18 (5) SEP. 4	2 AUG. 8 at Conn. 3T AUG. 6 at Phoe. 4 AUG. 20 at N.Y. 4T(3) SEP. 9 vs Atl. 12 (2) AUG. 8 at Conn.	3 AUG. 22 vs Ind. 3 (3) AUG. 20 at N.Y. 8T SEP. 2 vs Minn. 6C AUG. 1 vs Wash. 23 SEP. 2 vs Minn. 9 AUG. 25	VS Minn. 1T SEP. 11 at Dal. 2 (2) SEP. 6 at L.A. 5T AUG. 18 VS L.V. 2 AUG. 16 at Atl. 2T(2) SEP. 11 at Dal. 10 AUG. 18 VS L.V. 1 (2) AUG. 22	at L.A. 5 SEP. 11 at Dal. 29T AUG. 25 vs N.Y. 25 AUG. 20 at N.Y. 23 AUG. 22 vs Ind. 21 AuG. 31 at Ind. 101 AUG. 20 at N.Y. 69 SEP. 4
ALEXIS PRINCE ALLIE QUIGLEY AZURA STEVENS COURTNEY VANDERSLOOT GABBY WILLIAMS SKY High Games SKY LOW Games	at Minn. 8 (2) SEP. 11 at Dal. 38 SEP. 6 at L.A. 36C AUG. 20 at N.Y. 36 (2) SEP. 6 at L.A. 37C SEP. 2 vs Minn. 200 (22) SEP. 11 at Dal. 200 (22) SEP. 11 at Dal.	at L.A. 2 SEP. 11 at Dal. 9 (2) SEP. 2 vs Minn. 10C AUG. 20 at N.Y. 9 AUG. 20 at N.Y. 8 AUG. 31 at Ind. 42 AUG. 20 at N.Y. 28 (3) SEP. 4 at Wash. 38 AUG. 25	7 AUG. 25 vs N.Y. 4 AUG. 4 vs Dal. 7 (2) SEP. 11 at Dal. 5 AUG. 29 vs Sea. 29 AUG. 8 at Conn. 2 AUG. 18 vs L.V. 24 AUG. 29	at L.A. 1T(2) SEP. 11 at Dal. 2T AUG. 6 at Phoe. 3 (2) AUG. 12 vs Phoe. 3 AUG. 25 vs N.Y. 12 (3) AUG. 25 vs N.Y. 4 (2) SEP. 4 at Wash. 15 SEP. 11 at Dal.	vs Minn. 1 SEP. 11 at Dal. 5 AUG. 20 at N.Y. 9C JUL. 30 at Minn. 7 SEP. 9 vs Atl. 8 AUG. 1 vs Wash. 33 JUL. 28 vs L.A. 17 AUG. 22 vs Ind. 31 JUL. 26 at L.V. REBOUNDS -	2 SEP. 11 at Dal. 5 AUG. 20 at N.Y. 11C JUL. 30 at Minn. 7 SEP. 9 VS Atl. 9 AUG. 1 VS Wash. 40 AUG. 4 VS Dal. 27 (2) AUG. 22 VS Ind. 42 JUL. 26 at L.V.	VS L.A. 0 5 (2) SEP. 9 VS Atl. 4T JUL. 28 VS L.A. 18C AUG. 31 at Ind. 5 JUL. 28 VS L.A. 29 AUG. 31 at Ind. 18 (5) SEP. 4 at Wash. 26 (2) SEP. 4	2 AUG. 8 at Conn. 3T AUG. 6 at Phoe. 4 AUG. 20 at N.Y. 4T(3) SEP. 9 vs Atl. 12 (2) AUG. 8 at Conn. 2 AUG. 18 vs L.V. 17 AUG. 10	at Wash. 0 3 AUG. 22 vs Ind. 3 (3) AUG. 20 at N.Y. 8T SEP. 2 vs Minn. 6C AUG. 1 vs Wash. 23 SEP. 2 vs Minn. 9 AUG. 25 vs N.Y. 22 (2) AUG. 22	vs Minn. 1T SEP. 11 at Dal. 2 (2) SEP. 6 at L.A. 5T AUG. 18 vs L.V. 2 AUG. 16 at Atl. 2T(2) SEP. 11 at Dal. 10 AUG. 18 vs L.V. 1 (2) AUG. 22 vs Ind. 7 (2) AUG. 20	at L.A. 5 SEP. 11 at Dal. 29T AUG. 25 vs N.Y. 25 AUG. 20 at N.Y. 21 AUG. 31 at Ind. 101 AUG. 20 at N.Y. 69 SEP. 4 at Wash. 101 AUG. 25
ALEXIS PRINCE ALLIE QUIGLEY AZURA STEVENS COURTNEY VANDERSLOOT GABBY WILLIAMS SKY High Games SKY LOW Games OPPONENTS High Games	at Minn. 8 (2) SEP. 11 at Dal. 38 SEP. 6 at L.A. 36C AUG. 20 at N.Y. 36 (2) SEP. 6 at L.A. 37C SEP. 2 vs Minn. 200 (22) SEP. 11 at Dal. 200 (22) SEP. 11 at Dal. 200 (22) SEP. 11 at Dal.	at L.A. 2 SEP. 11 at Dal. 9 (2) SEP. 2 vs Minn. 10C AUG. 20 at N.Y. 8 AUG. 20 at N.Y. 28 (3) SEP. 4 at Wash. 38 AUG. 25 vs N.Y.	7 AUG. 25 VS N.Y. 4 AUG. 4 VS Dal. 7 (2) SEP. 11 at Dal. 5 AUG. 29 VS Sea. 29 AUG. 8 at Conn. 2 AUG. 18 VS L.V. 24 AUG. 29 VS Sea.	at L.A. 1T(2) SEP. 11 at Dal. 2T AUG. 6 at Phoe. 3 (2) AUG. 12 vs Phoe. 3 AUG. 25 vs N.Y. 12 (3) AUG. 25 vs N.Y. 4 (2) SEP. 4 at Wash. 15 SEP. 11 at Dal.	vs Minn. 1 SEP. 11 at Dal. 5 AUG. 20 at N.Y. 9C JUL. 30 at Minn. 7 SEP. 9 vs Atl. 8 AUG. 1 vs Wash. 33 JUL. 28 vs L.A. 17 AUG. 22 vs Ind. 31 JUL. 26 at L.V. REBOUNDS -	VS Minn. 2 SEP. 11 at Dal. 5 AUG. 20 at N.Y. 11C JUL. 30 at Minn. 7 SEP. 9 vs Atl. 9 AUG. 1 vs Wash. 40 AUG. 4 vs Dal. 27 (2) AUG. 22 vs Ind. 42 JUL. 26 at L.V.	VS L.A. 0 5 (2) SEP. 9 VS At1. 4T JUL. 28 VS L.A. 18C AUG. 31 at Ind. 29 AUG. 31 at Ind. 18 (5) SEP. 4 at Wash. 26 (2) SEP. 4 at Wash.	VS Dal. 0 2 AUG. 8 at Conn. 3T AUG. 6 at Phoe. 4 AUG. 20 at N.Y. 4T(3) SEP. 9 VS Atl. 12 (2) AUG. 8 at Conn. 2 AUG. 18 VS L.V. 17 AUG. 10 at Sea.	at Wash. 0 3 AUG. 22 vs Ind. 3 (3) AUG. 20 at N.Y. 8T SEP. 2 vs Minn. 6C AUG. 1 vs Wash. 23 SEP. 2 vs Minn. 9 AUG. 25 vs N.Y. 22 (2) AUG. 22 vs Ind.	VS Minn. 1T SEP. 11 at Dal. 2 (2) SEP. 6 at L.A. 5T AUG. 18 VS L.V. 2 AUG. 16 at Atl. 2T(2) SEP. 11 at Dal. 10 AUG. 18 VS L.V. 1 (2) AUG. 20 vS Ind. 7 (2) AUG. 20 at N.Y. BLOCKED	at L.A. 5 SEP. 11 at Dal. 29T AUG. 25 vs N.Y. 25 AUG. 20 at N.Y. 23 AUG. 22 vs Ind. 21 AUG. 31 at Ind. 101 AUG. 20 at N.Y. 69 SEP. 4 at Wash. 101 AUG. 25 vs N.Y.

Chicago Sky 2020 Overall Statistics

			-FI	ELD GO	ALS-	-3-P	OINT	FG	-FRE	E THE	ROWS-	RE	BOUND	S								
PLAYER	G GS	MIN	FG	FGA	PCT	FG	FGA	PCT	FT	FTA	PCT	OFF	DEF	TOT	AST	PF	DQ	STL	TO	BLK	PTS	AVG
Quigley	22 22	631	129	288	.448	46	133	.346	34	37	.919	6	57	63	52	31	0	14	28	6	338	15.4
Copper	22 22	688	132	266	.496	21	61	.344	41	56	.732	21	99	120	47	52	0	21	54	5	326	14.8
Vandersloot	22 22	693	107	218	.491	30	76	.395	56	63	.889	11	66	77	219	46	0	26	54	8	300	13.6
Parker	20 13	497	97	175	.554	15	32	.469	59	69	.855	47	81	128	30	63	1	26	55	18	268	13.4
Stevens	13 13	355	59	118	.500	15	39	.385	17	20	.850	18	59	77	20	39	0	12	20	24	150	11.5
Williams	22 4	546	67	158	.424	20	70	.286	16	25	.640	20	68	88	44	32	0	29	37	5	170	7.7
DeShields	13 0	224	36	83	.434	3	18	.167	14	18	.778	3	20	23	20	27	0	12	30	1	89	6.8
Dolson	15 8	273	35	71	.493	12	32	.375	14	19	.737	11	41	52	25	48	0	6	15	13	96	6.4
Hebard	22 6	320	58	85	.682	0	0		9	12	.750	18	68	86	7	35	0	10	15	8	125	5.7
Prince	2 0	16	3	5	.600	2	3	.667	0	0		2	1	3	0	1	0	0	0	1	8	4.0
Mavunga (TOT)	10 0	95	13	29	.448	0	5	.000	9	11	.818	10	23	33	5	11	0	1	11	2	35	3.5
Mavunga (CHI)	5 0	36	5	11	.455	0	3	.000	0	0		3	10	13	2	8	0	1	6	0	10	2.0
Colson	17 0	110	9	21	.429	3	9	.333	7	8	.875	1	6	7	14	13	0	6	14	0	28	1.6
Jenkins	2 0	3	0	C		0	0		0	0		0	0	0	0	0	0	0	0	0	0	0.0
Johnson	4 0	6	0	1	.000	0	0		0	0		0	2	2	0	1	0	1	0	0	0	0.0
SKY	22 -	4400	737	1500	.491	167	476	.351	267	327	.817	161	578	739	480	396	1	164	344	89	1908	86.7
OPPONENTS	22 -	4400	693	1529	.453	151	411	.367	313	403	.777	179	530	709	431	359	1	201	318	72	1850	84.1
	:	SINGL	E-GAM	E HIGH	IS			AV	ERAGE	PER	GAME -			0	AREER	HIGHS	G (C	SET,	T=T1	ED TE	IS SEA	ASON)-
PLAYER	MIN 1	REB A	ST ST	TO BI	PTS	MIN	RE	B AS	т	STL	TO	BLK	PI	'S	FG	FGA	FT	FT	A F	REB	AST	PTS
Quigley	38	5	5 2	3 2	29	28.7	2.	9 2.	4 0	.64	1.3	0.27	15.	4	12	23C	9		9	7	9	29T
Copper	37	10	6 4	4 1	26	31.3	5.	5 2.	1 0	.95	2.5	0.23	14.	8	10C	19C	7		8T	10C	6C	26C
Vandersloot	36	7	18 4	8 2	23	31.5	3.	5 10.	0 1	.18	2.5	0.36	13.	6	11	18	8		9	10	18C	26
Parker	31	15	3 4	5 4	24	24.9	6.	4 1.	5 1	.30	2.8	0.90	13.	4	10C	17C	100	C 1	2C	15C	3Т	24C
Stevens	36	11	4 3	3 5	25	27.3	5.	9 1.	5 0	.92	1.5	1.85	11.	5	10C	18C	8		9	11C	4T	26
Williams	37	9	5 4	6 2	21	24.8	4.	0 2.	0 1	.32	1.7	0.23	7.	7	10	13	6		7	10	6	26
DeShields	25	3	5 3	7 1	14	17.2	1.	8 1.	5 0	.92	2.3	0.08	6.	8	11	24	11	1	4	12	8	30
Dolson	28	9	5 2	3 4	11	18.2	3.	5 1.	7 0	.40	1.0	0.87	6.	4	13	21	10	1	2	13	9	29
Hebard	32	11	2 3	2 2	22	14.6	3.	9 0.	3 0	.45	0.7	0.36	5.	7	9C	12C	40	C	4C	11C	2C	22C
Prince	8	2	0 0	0 1	. 5	8.0	1.	5 0.	0 0	0.00	0.0	0.50	4.	0	4	7	2		2	3	2	9
Mavunga (TOT)	15	8	2 1	3 1	. 10	9.5	3.	3 0.	5 0	.10	1.1	0.20	3.	5	5	6T	50	C	5C	8C	2C	10T
Mavunga (CHI)	10	5	1 1	3 0	4	7.2	2.	6 0.	4 0	.20	1.2	0.00	2.	0								
Colson	16	2	6 3	2 0	6	6.5	0.	4 0.	8 0	.35	0.8	0.00	1.	6	5	11	8	1	1	4	8	17
Jenkins	2	0	0 0	0 0	0	1.5	0.	0 0.	0 0	0.00	0.0	0.00	0.	0	2	8	3		4	3	OT	7
Johnson	2	1	0 1	0 0	0	1.5	0.	5 0.	0 0	.25	0.0	0.00	0.	0	8	13	3		3	4	5	25
SKY	200	40	29 12	23 10	101	200.0	33.	6 21.	8 7	.45	15.6	4.05	86.	7	44	91	35	4	2	55	35	115
OPPONENTS	200	42	26 17	22 7	101	200.0	32.	2 19.	6 9	.14	14.5	3.27	84.	1	45	99	42	4	5	52	35	
118																						

2020 WNBA Standings

EASTERN CONFERENCE									
	W	L	PCT	GB	HOME	ROAD	LAST-1	0 STRE	Al
Chicago	12	10	.545	-	6- 5	6- 5	4-6	Won	
Connecticut	10	12	.455	2	3- 8	7- 4	5-5	Lost	- 2
Washington	9	13	.409	3	5- 6	4- 7	5-5	Won	4
Atlanta	7	15	.318	5	3- 8	4- 7	5-5	Lost	:
Indiana	6	16	.273	6	5- 6	1-10	1-9	Lost	
New York	2	20	.091	10	0-11	2- 9	1-9	Lost	1
WESTERN CONFERENCE									
	W	L	PCT	GB	HOME	ROAD	LAST-1	0 STRE	Al
Las Vegas	18	4	.818	-	9- 2	9- 2	9-1	Won	- (
Seattle	18	4	.818	-	10- 1	8- 3	7-3	Lost	
Los Angeles	15	7	.682	3	8- 3	7- 4	6-4	Lost	- 2
Minnesota	14	8	.636	4	7- 4	7- 4	5-5	Won	:
Phoenix	13	9	.591	5	6- 5	7- 4	7-3	Lost	
Dallas	8	14	.364	10	4- 7	4-7	4-6	Won	

Chicago Sky 2020 Season Breakdown

```
RECORD HOME ROAD OT
 Overall 12-10 6- 5 6- 5
EASTERN 6- 4 2- 3 4- 1
WESTERN 6- 6 4- 2 2- 4
 TEAM WINNING & LOSING STREAKS:
      OVERALL
                                    Win - 1
 Long:Win - 4
Loss- 4
 Last:Win -09/11 @ DAL 95-88 Win -08/22 vsIND 87-76 Win -09/11 @ DAL 95-88 Loss-09/09 vsATL 89-97 Loss-09/09 vsATL 89-97 Loss-09/06 @ LA 80-86
         WUN LOST OFFENSE VSOPP
0 0 70+ 12- 9 .500+ 5- 6
0 0 70< 0- 1 .500< 6- 4
2 1 DEFENSE
9 5 70+ 11-10
1 4 70< 1- 0
                                                                         HOME ATTENDANCE
                                                            11 Games
Total
0 Average
 May
 June
 July
 Aug.
                                                                                     High
 Sep.
 MARGINS 1 2 3 4 5 6 7 8 9 10 11 12 13 14 15 16 17 18 19 20 21 22 23
            Lost By:
At Start Of: OVERALL HOME ROAD 2nd- Ahead: 8- 3 4- 2 4- 1 -Behind: 3- 7 2- 3 1- 4 - Tied: 1- 0 0- 0 1- 0 3rd- Ahead: 9- 3 4- 2 5- 1 -Behind: 3- 7 2- 3 1- 4 - Tied: 0- 0 0- 0 0- 0 4th- Ahead: 10- 0 5- 0 5- 0 -Behind: 1- 9 0- 4 1- 5 - Tied: 1- 1 1- 1 0- 0
```

2020 WNBA Individual Statistical Leaders

SCORING AVERAGE	G				AVG	REBOUNDS PER GAM	Е		OFF	DEF	TOT	AVG	ASSISTS I		G	AST	AVG	
Ogunbowale, Dal.	22	173			22.8	Parker, L.A.		22	37	177	214	9.7	Vanderslo		22	219	10.0	
Wilson, L.V.	22	166			20.5	A. Thomas, Ct.		21	39	151	190	9.0	Allemand,			128	5.8	
Bonner, Ct.		148			19.7	Collier, Min.		22		138	199	9.0	Canada, S			109	5.5	
Stewart, Sea. Taurasi, Pho.	20 19	133	103		19.7 18.7	B. Turner, Pho. Hines-Allen, Was		22 22	57 35	141 160	198 195	9.0 8.9	Mitchell, C. Gray,		22	119 116	5.4 5.3	
K. Mitchell, Ind.		138	62		17.9	Wilson, L.V.	•	22	34	154	188	8.5	A. Thomas		21	101	4.8	
Diggins-Smith, Pho.	22	127	90		17.7	Billings, Atl.		22	58	129	187	8.5	Parker, I		22	101	4.6	
Carter, Atl.	16	106	55		17.4	Zahui B, N.Y.		21	15	163	178	8.5	Taurasi,		19	86	4.5	
Laney, Atl.	22	143	62	378	17.2	Stewart, Sea.		20	20	145	165	8.3	Meessemar	ı, Was.	20	90	4.5	
Hines-Allen, Was.	22	150	48	374	17.0	Bonner, Ct.		22	34	138	172	7.8	Diggins-S	Smith, Pho	. 22	93	4.2	
Dangerfield, Min.	21	124	59	341	16.2	Sabally, Dal.	:	16	41	83	124	7.8	J. Thomas,	Ct.	19	76	4.0	
Collier, Min.		136	63		16.1	McCowan, Ind.		22	69	92		7.3	Laney, At		22	87	4.0	
A. Thomas, Ct.		122	81		15.5	C. Williams, Atl	•	20	37	106	143	7.2	Clarendor		19	74	3.9	
Loyd, Sea.		112	77		15.5	Hamby, L.V.		22	28	129	157	7.1	Stewart,		20	72	3.6	
Quigley, Chi. Atkins, Was.	22 22	129 110	34 62		15.4 14.8	Howard, Sea. Stokes, N.Y.		22 22	52 28	104 119	156 147	7.1 6.7	Dangerfiel Carter, F		21 16	75 55		
Copper, Chi.		132	41		14.8	Parker, Chi.		20	47	81	128	6.4	Dietrick,		22	75	3.4	
Parker, L.A.		124	57		14.7	Dantas, Min.		22	37	97	134	6.1	Ogunbowal		22	75		
C. Williams, Atl.		134	16		14.6	Dupree, Ind.		22	27	98	125	5.7	Collier,		22	73		
McCoughtry, L.V.	22	117	67		14.4	E. Williams, Atl		22	49	76	125	5.7	Robinson,		22	72	3.3	
C. Gray, L.A.	22	122	46	308	14.0	B. Jones, Ct.		21	59	59	118	5.6	Loyd, Sea	a.	22	70	3.2	
Sabally, Dal.	16	67	75	222	13.9	Achonwa, Ind.		18	26	73	99	5.5	C. Willia		20	63		
Vandersloot, Chi.		107	56		13.6	Copper, Chi.		22	21	99	120		J. Young,		22	67		
Parker, Chi.	20	97	59		13.4	Meesseman, Was.		20	33	73	106	5.3	Bonner, C		22	65		
N. Ogwumike, L.A.	18	95	41		13.3	Thornton, Dal.		22	32	81	113	5.1	K. Mitche		22	62		
Gray, Dal.	20	91	54		13.1	McCoughtry, L.V.		22	37	75	112	5.1	Harris, I		21	58		
Hamby, L.V.		110	48		13.0	Laney, Atl.		22	24	83	107	4.9	Hamby, L.		22	60 50		
Meesseman, Was. Dantas, Min.	20 22	109 102	29 40		13.0 12.9	N. Ogwumike, L.A Swords, L.V.	•	18 22	21 33	66 69	87 102	4.8	Clark, Se		22 22	59 58	2.7	
T. Mitchell, Ind.	19	74	77		12.9	Allemand, Ind.		22	33 8	92	102	4.5	Hines-All		22	58 57		
Dupree, Ind.	22	116	41		12.5	J. Young, L.V.		22	18	77	95	4.3	T. Mitche		19	49		
McBride, L.V.	22	90	70		12.5	Clark, Sea.		22	19	74		4.2	Dupree, 1		22	55		
Nurse, N.Y.	21	68	89		12.2	Gray, Dal.		20	27	57	84		Sabally,		16	40		
Clarendon, N.Y.	19	74			11.5	Taurasi, Pho.		19	2	77		4.2	Carleton,		22	54		
B. Jones, Ct.	21	98		235	11.2	Jones, N.Y.		20	18	63		4.1	McCoughtr	ry, L.V.	22	54	2.5	
J. Young, L.V.	22	93			11.0	Williams, Chi.		22	20	68		4.0	Allen, L.		21	51		
McCowan, Ind.	22	90	60		10.9	Hebard, Chi.		22	18	68		3.9	Brown, Mi		17		2.4	
Jones, N.Y.	20	69			10.8	Johnson, Atl.		18	7	60	67		Atkins, V		22	53		
Mabrey, Dal.	18			190		C. Gray, L.A.		22	15	66		3.7	Mabrey, I	Dal.	18	43	2.4	
Williams, L.A.	21			221		Vaughn, Pho.	200	22	24	56	80	3.6	2 tied		DOM		2.4	
FIELD GOAL PCT. B. Jones, Ct.		G F0		PCT 605		FIELD GOAL PCT.	35	3GA 67	PC:			THROW P		FT FTA 77 81	PCT .951			
B. Turner, Pho.		6 11		579		and, Ind.		92	.478			ray, L.A		46 49	.939			
N. Ogwumike, L.A.		5 16		569		, L.V.	18		.474			erfield,		59 64				
Clark, Sea.		2 14		558		ım, Min.	25		.472			ley, Chi		34 37	.919			
Parker, Chi.	9	7 17	75 .	554		, L.A.	25	53	.472	2		asi, Pho		103 113	.912			
Hamby, L.V.	11	.0 20	04 .	539	Bird,	Sea.	23	49	.469	9	Digg	ins-Smit	h, Pho.	90 100	.900			
McCowan, Ind.		0 16		536	Carle	eton, Min.		46	.45		McBr	ide, L.V		70 78	.897			
Howard, Sea.	8	7 16		530	Dietr	ick, Atl.		58	.448		Bonn	er, Ct.		111 124	.895			
Collier, Min.	13			523		s, Min.		90	.433			art, Sea		93 104	.894			
McCoughtry, L.V.	11			518		er-Kimbrough, Ph		51	.43			lersloot,	Chi.	56 63	.889			
Parker, L.A.	12			510		-Allen, Was.		61	.426			ns, Was.	T 17	62 70	.886			
Hines-Allen, Was.	15	0 29		510		ams, L.A. y, Dal.		102 91	.422			ughtry, :	L.V.	67 76 77 88	.882 .875			
A. Thomas, Ct. Griner, Pho.	8			497		ey, Dar. us, Was.		107	.41			endon, N	.Y.	55 63	.873			
Copper, Chi.	13			496		er, Min.	20		.408			lly, Dal		75 86	.872			
J. Young, L.V.		3 18		492		, Atl.	30		.405			hell, Wa		34 39	.872			
Vandersloot, Chi.	10	7 21	18 .	491	Diggi	ns-Smith, Pho.	46	116	.397	7	Nurs	e, N.Y.		89 103	.864			
E. Williams, Atl.	8	7 17	78 .	489	Parke	er, L.A.	19	48	.396	6	Ogun	bowale,	Dal.	107 125	.856			
Sykes, L.A.		3 15		487		ersloot, Chi.	30		.395			er, Chi.		59 69	.855			
Laney, Atl.	14			481		Sea.		100	.390			ee, Ind.		41 48	.854			
Wilson, L.V.	16			480		tchell, Ind.		144	.389			oung, L.		52 61	.852			
Diggins-Smith, Pho.		7 26		474		ey, Pho.		65	.385			itchell,		62 73	.849			
Carter, Atl. Dangerfield, Min.		6 22 263		473 71		omb, Sea. t, Sea.		84 95	.368			gwumike, ughby, N			.837 .833			
Clarendon, N.Y.		4 15		465		si, Pho.	35 61	95 167	.368			ugnby, N , Dal.	• + •	35 42 54 65	.833			
Gray, Dal.		1 19		464		e, Was.	17	47	.362			ier, Min		63 76	.829			
Dantas, Min.		2 22		464		eman, Ct.	23		.359			s-Allen,		48 58	.828			
Dupree, Ind.	11			462		Dal.	25		.352			y, Atl.		62 75	.827			
Meesseman, Was.	10		40 .	454	Thorn	iton, Dal.		72				er, Atl.		55 67	.821			
Stewart, Sea.	13			451		ey, Chi.		133	.346			nson, L.	V.	34 42	.810			
K. Mitchell, Ind.	13			448		er, Chi.		61				er, Pho.		38 47	.809			
Quigley, Chi.	12			448		de, L.V.		73	.342			s, L.A.		50 62	.806			
Loyd, Sea.		.2 25		443		B, N.Y.		100	.340			ley, Pho	•	33 41	.805			
C. Gray, L.A. Atkins, Was.		2 27		442		s, Dal. oowale, Dal.		56 143	.339			s, N.Y.		63 80 118 151	.788 .781			
C. Williams, Atl.		4 30		436		erfield, Min.			.333			la, Sea.			.772			
Williams, L.A.		11 18		435		klen, Atl.		99	.333			ings, At	1.		.761			
Mabrey, Dal.		8 15		430		iomas, Ct.		63	.333			wan, Ind		60 80	.750			
McBride, L.V.		0 21		425		Samuelson, Dal.	19		.31			illiams,		49 66	.742			
Williams, Chi.		7 15		424		ers, L.V.	20		.313			er, Chi.		41 56	.732			
STEALS PER GAME				AVG		KS PER GAME			LK AV			UTES PER			IN AVG			
A. Thomas, Ct.		21		2.00		on, L.V.			14 2.0			lier, Mi			52 34.2			
Brown, Min.		17		1.82		urner, Pho.			13 1.9			nbowale,	Dal.		48 34.0			
Collier, Min.		22		1.82		ens, Chi.			24 1.8			ey, Atl.			33 33.3			
Atkins, Was. Howard, Sea.		22 22		1.77 1.73		Jilliams, Atl. Jart, Sea.			30 1.3 26 1.3			ner, Ct.	C+		32 33.3 89 32.8			
Bonner, Ct.		22		1.73		art, Sea. .ier, Min.			26 1 28 1.2			Thomas, emand, I			89 32.8 16 32.6			
Hamby, L.V.		22		1.68		i B, N.Y.			26 1.2			Mitchell			06 32.1			
B. Jones, Ct.		21		1.67		er, L.A.			27 1.2			sseman,			34 31.7			
Stewart, Sea.		20		1.65		es, N.Y.			26 1.			son, L.V			97 31.7			
Laney, Atl.		22		1.59		wan, Ind.			22 1.0			dersloot			93 31.5			
C. Gray, L.A.		22		1.55		er, Chi.			18 0.9			per, Chi			88 31.3			
Ogunbowale, Dal.		22		1.55	Saba	illy, Dal.		16 1	14 0.8	88	Atk	ins, Was			82 31.0			
Canada, Sea.		20	30	1.50	Alar	ie, Dal.	:	22 1	19 0.8	86	Dig	gins-Smi	th, Pho.	22 6	75 30.7			
																		2

2020 WNBA Individual Statistical Leaders, Cont.

Clark, Sea.	22	33 1.50	Billings, Atl.	22	18 0.82	Mitchell, Was.	22	674 30.6	
Sykes, L.A.	21	31 1.48	Meesseman, Was.	20	16 0.80	C. Gray, L.A.	22	674 30.6	
Hines-Allen, Was.	22	32 1.45	Smith, Pho.	19	15 0.79	C. Williams, Atl.	20	610 30.5	
Loyd, Sea.	22	32 1.45	Magbegor, Sea.	22	16 0.73	Stewart, Sea.	20	607 30.4	
Jones, N.Y.	20	28 1.40	B. Jones, Ct.	21	14 0.67	Dupree, Ind.	22	665 30.2	
Mabrey, Dal.	18	25 1.39	Howard, Sea.	22	14 0.64	Parker, L.A.	22	660 30.0	
McCoughtry, L.V.	22	29 1.32	Mompremier, Ct.	21	13 0.62	Dangerfield, Min.	21	629 30.0	
Williams, Chi.	22	29 1.32	Achonwa, Ind.	18	11 0.61	Hines-Allen, Was.	22	659 29.9	
Parker, Chi.	20	26 1.30	Bonner, Ct.	22	12 0.55	E. Williams, Atl.	22	642 29.2	
J. Thomas, Ct.	19	24 1.26	Clark, Sea.	22	11 0.50	Clark, Sea.	22	633 28.8	
Wilson, L.V.	22	27 1.23	Diggins-Smith, Pho.	22	11 0.50	Quigley, Chi.	22	631 28.7	
Meesseman, Was.	20	24 1.20	Shook, N.Y.	20	10 0.50	Hamby, L.V.	22	622 28.3	
McBride, L.V.	22	26 1.18	Jones, N.Y.	20	9 0.45	Sabally, Dal.	16	451 28.2	
Parker, L.A.	22	26 1.18	Herbert Harrigan, Min.	21	9 0.43	Taurasi, Pho.	19	533 28.0	
Vandersloot, Chi.	22	26 1.18	Taurasi, Pho.	19	8 0.42	B. Turner, Pho.	22	614 27.9	
Williams, L.A.	21	24 1.14	Anigwe, L.A.	17	7 0.41	Loyd, Sea.	22	613 27.8	
Allemand, Ind.	22	25 1.14	Allemand, Ind.	22	9 0.41	Nurse, N.Y.	21	578 27.5	
Dantas, Min.	22	25 1.14	Dupree, Ind.	22	9 0.41	Stokes, N.Y.	22	601 27.3	
Peddy, WasPho.	17	19 1.12	Johnson, Atl.	18	7 0.39	Billings, Atl.	22	596 27.1	
Gray, Dal.	20	22 1.10	Walker-Kimbrough, Pho.	21	8 0.38	Dantas, Min.	22	586 26.6	
Walker-Kimbrough, Ph.	21	23 1.10	Leslie, Was.	19	7 0.37	McBride, L.V.	22	585 26.6	
Billings, Atl.	22	24 1.09	Burke, Ind.	22	8 0.36	T. Mitchell, Ind.	19	502 26.4	
B. Turner, Pho.	22	24 1.09	Hebard, Chi.	22	8 0.36	Gray, Dal.	20	524 26.2	
N. Ogwumike, L.A.	18	19 1.06	Odom, N.Y.	22	8 0.36	N. Ogwumike, L.A.	18	471 26.2	
Taurasi, Pho.	19	19 1.00	Russell, Sea.	22	8 0.36	Clarendon, N.Y.	19	496 26.1	
Copper, Chi.	22	21 0.95	Kat. Samuelson, Dal.	22	8 0.36	B. Jones, Ct.	21	549 26.1	
Clarendon, N.Y.	19	18 0.95	Vandersloot, Chi.	22	8 0.36	J. Young, L.V.	2.2	568 25.8	

2020 WNBA Rookie Statistical Leaders

SCORING AVERAGE	G	FG FT	PTS	AVG REBOUNDS PER GAM	E G	OFF DEF	TOT AVG	ASSISTS PER GAME	G AST AVG
Carter, Atl.	16 1	.06 55	279	17.4 Sabally, Dal.	16	41 83	124 7.8	Allemand, Ind.	22 128 5.8
Dangerfield, Min.			341 1		22	8 92		Dangerfield, Min.	21 75 3.6
Sabally, Dal.			222	· · · · · · · · · · · · · · · · · · ·	20	18 63		Carter, Atl.	16 55 3.4
Jones, N.Y.	20		216		22	18 68		Harris, Dal.	21 58 2.8
Allemand, Ind.	22		188		21	32 38		Sabally, Dal.	16 40 2.5
Cooper, L.A.	20		139		14	10 36		Jones, N.Y.	20 45 2.3
Harris, Dal.	21		143		19	15 42		Cooper, L.A.	20 40 2.0
Magbegor, Sea.	22		144		22	23 40		Cox, Ind.	14 19 1.4
Willoughby, N.Y.	22		128		20	15 41		Johnson, ChiWas.	
Hebard, Chi.	22		125		19	15 36		Doyle, Ind.	18 19 1.1
Leslie, Was.	19		105		21 22	23 31 25 29		Leslie, Was.	19 20 1.1 12 12 1.0
Odom, N.Y. Charles, Ct.	22 21		113			15 38		Sutton, Was. Willoughby, N.Y.	
Johnson, ChiWas		16 5				14 34		Charles, Ct.	21 19 0.9
Shook, N.Y.	20	32 14		4.1 Odom, N.Y.	22	34 16		Odom, N.Y.	22 16 0.7
Herbert Harrigan,		30 5		3.8 Carter, Atl.	16	8 28		Holmes, N.Y.	19 13 0.7
Cox, Ind.		18 11		3.6 Dangerfield, Min.		5 36		Shook, N.Y.	20 11 0.6
Walker, N.Y.	18	25 3		3.3 Walker, N.Y.	18	11 16		Alarie, Dal.	22 11 0.5
Holmes, N.Y.	19			2.9 Johnson, ChiWa		4 8		Herbert Harrigan, 1	
Sutton, Was.	12			2.8 Harris, Dal.	21	0 26		Walker, N.Y.	18 6 0.3
,								•	
FIELD GOAL PCT.	FG	FGA	PCT	3-PT FIELD GOAL PCT.	3FG 3GA	PCT	FREE THROW PO	CT. FT FTA	PCT
Hebard, Chi.	58	85	.682	Johnson, ChiWas.	9 14	.643	Dangerfield, M	Min. 59 64	.922
Magbegor, Sea.	62	109	.569	Allemand, Ind.	44 92	.478	Sabally, Dal.		.872
Odom, N.Y.	48	98	.490	Herbert Harrigan, Mi	14 33	.424	Odom, N.Y.	20 23	.870
Carter, Atl.	106	224	.473	Willoughby, N.Y.	15 37	.405	Willoughby, N	N.Y. 35 42	.833
Dangerfield, Min.				Carter, Atl.	12 32		Carter, Atl.	55 67	
Allemand, Ind.		133		Charles, Ct.	11 30		Jones, N.Y.	63 80	
Cooper, L.A.		113		Leslie, Was.	17 47		Cooper, L.A.		
Harris, Dal.		127		Cooper, L.A.	11 32		Allemand, Ind		
Charles, Ct.		97		Harris, Dal.	19 56		Charles, Ct.	22 31	
Jones, N.Y.	69	171	.404	2 tied		.333	Magbegor, Sea	19 27	.704
STEALS PER GAME		G STI		BLOCKS PER GAME		LK AVG	MINUTES PER		IN AVG
Jones, N.Y.			1.40	Sabally, Dal.		14 0.88	Allemand, In		16 32.6
Allemand, Ind.			1.14	Alarie, Dal.		19 0.86	Dangerfield,		
Carter, Atl.		.6 14	0.86	Magbegor, Sea. Mompremier, Ct.		16 0.73 3 0.62	Sabally, Dal		51 28.2
Dangerfield, Min. Harris, Dal.			0.86	-		10 0.50	Carter, Atl.	16 400	12 21.7
Sabally, Dal.			0.81	Shook, N.Y. Jones, N.Y.		9 0.45	Leslie, Was. Jones, N.Y.		28 21.4
Charles, Ct.			0.76	Herbert Harrigan, Min		9 0.43	Odom, N.Y.		53 20.6
Odom, N.Y.			0.68	Allemand, Ind.		9 0.41	Harris, Dal.		12 19.6
Willoughby, N.Y.			0.68	Leslie, Was.		7 0.37	Charles, Ct.		76 17.9
Johnson, ChiWas			0.67	2 tied		0.36	Willoughby,		83 17.4
SCORING AVERAGE	G	FG FI	PTS	AVG REBOUNDS PER GAM	E G	OFF DEF	TOT AVG	ASSISTS PER GAME	G AST AVG
SCORING AVERAGE Carter, Atl.			PTS 279		E G 16			ASSISTS PER GAME Allemand, Ind.	G AST AVG 22 128 5.8
Carter, Atl. Dangerfield, Min.	16 1	.06 55		17.4 Sabally, Dal.		41 83	124 7.8		
Carter, Atl. Dangerfield, Min.	16 1 21 12	.06 55 !4 59	279	17.4 Sabally, Dal. 6.2 Allemand, Ind.	16	41 83	124 7.8 100 4.5	Allemand, Ind.	22 128 5.8
Carter, Atl. Dangerfield, Min. Sabally, Dal. Jones, N.Y.	16 1 21 12 16 20	.06 55 24 59 67 75 69 63	279 341 1 222 216	17.4 Sabally, Dal. 6.2 Allemand, Ind. 13.9 Jones, N.Y. 10.8 Hebard, Chi.	16 22 20 22	41 83 8 92 18 63 18 68	124 7.8 100 4.5 81 4.1 86 3.9	Allemand, Ind. Dangerfield, Min. Carter, Atl. Harris, Dal.	22 128 5.8 21 75 3.6 16 55 3.4 21 58 2.8
Carter, Atl. Dangerfield, Min. Sabally, Dal. Jones, N.Y. Allemand, Ind.	16 1 21 12 16 20 22	.06 55 24 59 67 75 69 63 61 22	279 341 1 222 216 188	17.4 Sabally, Dal. 6.2 Allemand, Ind. 13.9 Jones, N.Y. 10.8 Hebard, Chi. 8.5 Mompremier, Ct.	16 22 20 22 21	41 83 8 92 18 63 18 68 32 38	124 7.8 100 4.5 E 81 4.1 86 3.9 70 3.3	Allemand, Ind. Dangerfield, Min. Carter, Atl. Harris, Dal. Sabally, Dal.	22 128 5.8 21 75 3.6 16 55 3.4 21 58 2.8 16 40 2.5
Carter, Atl. Dangerfield, Min. Sabally, Dal. Jones, N.Y. Allemand, Ind. Cooper, L.A.	16 1 21 12 16 20 22 20	.06 55 24 59 67 75 69 63 61 22 51 26	279 341 1 222 216 188 139	17.4 Sabally, Dal. 6.2 Allemand, Ind. 13.9 Jones, N.Y. 10.8 Hebard, Chi. 8.5 Mompremier, Ct. 7.0 Leslie, Was.	16 22 20 22 21 19	41 83 8 92 18 63 18 68 32 38 15 42	124 7.8 100 4.5 E 81 4.1 86 3.9 70 3.3 57 3.0	Allemand, Ind. Dangerfield, Min. Carter, Atl. Harris, Dal. Sabally, Dal. Jones, N.Y.	22 128 5.8 21 75 3.6 16 55 3.4 21 58 2.8 16 40 2.5 20 45 2.3
Carter, Atl. Dangerfield, Min. Sabally, Dal. Jones, N.Y. Allemand, Ind. Cooper, L.A. Harris, Dal.	16 1 21 12 16 20 22 20 21	.06 55 :4 59 .67 75 .69 63 .61 22 .51 26 .55 14	341 1 341 1 222 216 188 139 143	17.4 Sabally, Dal. 6.2 Allemand, Ind. 13.9 Jones, N.Y. 10.8 Hebard, Chi. 8.5 Mompremier, Ct. 7.0 Leslie, Was. 6.8 Alarie, Dal.	16 22 20 22 21 19 22	41 83 8 92 18 63 18 68 32 38 15 42 23 40	124 7.8 100 4.5 81 4.1 86 3.9 70 3.3 57 3.0 63 2.9	Allemand, Ind. Dangerfield, Min. Carter, Atl. Harris, Dal. Sabally, Dal. Jones, N.Y. Cooper, L.A.	22 128 5.8 21 75 3.6 16 55 3.4 21 58 2.8 16 40 2.5 20 45 2.3 20 40 2.0
Carter, Atl. Dangerfield, Min. Sabally, Dal. Jones, N.Y. Allemand, Ind. Cooper, L.A. Harris, Dal. Magbegor, Sea.	16 1 21 12 16 20 22 20 21 22	.06 55 4 59 67 75 69 63 61 22 51 26 55 14 62 19	341 1 341 1 3 222 3 216 4 188 5 139 4 143	17.4 Sabally, Dal. 6.2 Allemand, Ind. 13.9 Jones, N.Y. 10.8 Hebard, Chi. 8.5 Mompremier, Ct. 7.0 Leslie, Was. 6.8 Alarie, Dal. 6.5 Shook, N.Y.	16 22 20 22 21 19 22 20	41 83 8 92 18 63 18 68 32 38 15 42 23 40 15 41	124 7.8 100 4.5 81 4.1 86 3.9 70 3.3 57 3.0 63 2.9 56 2.8	Allemand, Ind. Dangerfield, Min. Carter, Atl. Harris, Dal. Sabally, Dal. Jones, N.Y. Cooper, L.A. Doyle, Ind.	22 128 5.8 21 75 3.6 16 55 3.4 21 58 2.8 16 40 2.5 20 45 2.3 20 40 2.0 18 19 1.1
Carter, Atl. Dangerfield, Min. Sabally, Dal. Jones, N.Y. Allemand, Ind. Cooper, L.A. Harris, Dal. Magbegor, Sea. Willoughby, N.Y.	16 12 16 20 22 20 21 22 22	.06 55 4 59 67 75 69 63 61 22 51 26 55 14 62 19	341 1 341 1 222 3216 188 3139 143 144 3144	17.4 Sabally, Dal. 6.2 Allemand, Ind. 13.9 Jones, N.Y. 10.8 Hebard, Chi. 8.5 Mompremier, Ct. 7.0 Leslie, Was. 6.8 Alarie, Dal. 6.5 Shook, N.Y. 5.8 Holmes, N.Y.	16 22 20 22 21 19 22 20	41 83 8 92 18 63 18 68 32 38 15 42 23 40 15 41 15 36	124 7.8 100 4.5 E 81 4.1 86 3.9 70 3.3 57 3.0 63 2.9 56 2.8 51 2.7	Allemand, Ind. Dangerfield, Min. Carter, Atl. Harris, Dal. Sabally, Dal. Jones, N.Y. Cooper, L.A. Doyle, Ind. Leslie, Was.	22 128 5.8 21 75 3.6 16 55 3.4 21 58 2.8 16 40 2.5 20 45 2.3 20 40 2.0 18 19 1.1
Carter, Atl. Dangerfield, Min. Sabally, Dal. Jones, N.Y. Allemand, Ind. Cooper, L.A. Harris, Dal. Magbegor, Sea. Willoughby, N.Y. Hebard, Chi.	16 12 12 16 20 22 20 21 22 22 22 22	.06 55 24 59 67 75 69 63 61 22 51 26 55 14 62 19 39 35	341 1 341 1 3 222 3 216 4 188 5 139 1 143 1 144 6 128 1 125	17.4 Sabally, Dal. 6.2 Allemand, Ind. 13.9 Jones, N.Y. 10.8 Hebard, Chi. 8.5 Mompremier, Ct. 7.0 Leslie, Was. 6.8 Alarie, Dal. 6.5 Shook, N.Y. 5.8 Holmes, N.Y. 5.7 Charles, Ct.	16 22 20 22 21 19 22 20 19 21	41 83 8 92 18 63 18 68 32 38 15 42 23 40 15 41 15 36 23 31	124 7.8 100 4.5 E 81 4.1 86 3.9 70 3.3 57 3.0 63 2.9 56 2.8 51 2.7 54 2.6	Allemand, Ind. Dangerfield, Min. Carter, Atl. Harris, Dal. Sabally, Dal. Jones, N.Y. Cooper, L.A. Doyle, Ind. Leslie, Was. Willoughby, N.Y.	22 128 5.8 21 75 3.6 16 55 3.4 21 58 2.8 16 40 2.5 20 45 2.3 20 40 2.0 18 19 1.1 19 20 1.1 22 20 0.9
Carter, Atl. Dangerfield, Min. Sabally, Dal. Jones, N.Y. Allemand, Ind. Cooper, L.A. Harris, Dal. Magbegor, Sea. willoughby, N.Y. Hebard, Chi. Leslie, Was.	16 1 21 12 16 20 22 20 21 22 22 22 22 19	.06 55 14 59 63 61 22 51 26 55 14 62 19 39 35 58 9 38 12	341 1 341 1 3222 3216 3188 3143 3144 3128 3125 3105	17.4 Sabally, Dal. 6.2 Allemand, Ind. 13.9 Jones, N.Y. 10.8 Hebard, Chi. 8.5 Mompremier, Ct. 7.0 Leslie, Was. 6.8 Alarie, Dal. 6.5 Shook, N.Y. 5.8 Holmes, N.Y. 5.7 Charles, Ct. Magbegor, Sea.	16 22 20 22 21 19 22 20 19 21 21 22	41 83 8 92 18 63 18 68 32 38 15 42 23 40 15 41 15 36 23 31 25 29	124 7.8 100 4.5 E 81 4.1 86 3.9 70 3.3 57 3.0 63 2.9 56 2.8 51 2.7 54 2.6 54 2.5	Allemand, Ind. Dangerfield, Min. Carter, Atl. Harris, Dal. Sabally, Dal. Jones, N.Y. Cooper, L.A. Doyle, Ind. Leslie, Was. Willoughby, N.Y. Charles, Ct.	22 128 5.8 21 75 3.6 16 55 3.4 21 58 2.8 16 40 2.5 20 45 2.3 20 40 2.0 18 19 1.1 19 20 1.1 22 20 0.9 21 19 0.9
Carter, Atl. Dangerfield, Min. Sabally, Dal. Jones, N.Y. Allemand, Ind. Cooper, L.A. Harris, Dal. Magbegor, Sea. willoughby, N.Y. Bebard, Chi. Leslie, Was. Odom, N.Y.	16 1 21 12 16 20 22 20 21 22 22 22 22 22	.06 55 .4 59 .67 75 .69 63 .61 22 .51 26 .55 14 .62 19 .39 35 .58 9 .38 12 .48 20	341 1 341 1 222 216 188 139 143 144 128 128 105 121	17.4 Sabally, Dal. 6.2 Allemand, Ind. 13.9 Jones, N.Y. 10.8 Hebard, Chi. 8.5 Mompremier, Ct. 7.0 Leslie, Was. 6.8 Alarie, Dal. 6.5 Shook, N.Y. 5.8 Holmes, N.Y. 5.7 Charles, Ct. 5.5 Magbegor, Sea. Willoughby, N.Y.	16 22 20 22 21 19 22 20 19 21 22 20 21 22 20 21 22 22	41 83 8 92 18 63 18 68 32 38 15 42 23 40 15 41 15 36 23 31 25 29 15 38	124 7.8 100 4.5 E 81 4.1 86 3.9 70 3.3 57 3.0 63 2.9 56 2.8 51 2.7 54 2.6 54 2.5 53 2.4	Allemand, Ind. Dangerfield, Min. Carter, Atl. Harris, Dal. Sabally, Dal. Jones, N.Y. Cooper, L.A. Doyle, Ind. Leslie, Was. Willoughby, N.Y. Charles, Ct. Odom, N.Y.	22 128 5.8 21 75 3.6 16 55 3.4 21 58 2.8 16 40 2.5 20 45 2.3 20 40 2.0 18 19 1.1 19 20 1.1 22 20 0.9 21 19 0.9 22 16 0.7
Carter, Atl. Dangerfield, Min. Sabally, Dal. Jones, N.Y. Allemand, Ind. Cooper, L.A. Harris, Dal. Magbegor, Sea. Willoughby, N.Y. Hebard, Chi. Leslie, Was. Odom, N.Y. Charles, Ct.	16 1 21 12 16 20 22 20 21 22 22 22 19 22 21	06 55 4 59 67 75 69 63 61 22 51 26 55 14 62 19 39 35 58 9 38 12 48 20 40 22	341 1 341 1 3222 316 188 319 143 444 3128 125 105 121	17.4 Sabally, Dal. 6.2 Allemand, Ind. 13.9 Jones, N.Y. 10.8 Hebard, Chi. 8.5 Mompremier, Ct. 7.0 Leslie, Was. 6.8 Alarie, Dal. 6.5 Shook, N.Y. 5.8 Holmes, N.Y. 5.7 Charles, Ct. 5.5 Magbegor, Sea. Willoughby, N.Y. 5.4 Herbert Harrigan	16 22 20 22 21 19 22 20 19 21 21 22 21 20 21 21 22 22 , Min21	41 83 8 92 18 63 18 68 32 38 15 42 23 40 15 41 15 36 23 31 25 29 15 38 14 34	124 7.8 100 4.5 E 81 4.1 86 3.9 70 3.3 57 3.0 63 2.9 56 2.8 51 2.7 54 2.6 54 2.5 53 2.4 48 2.3	Allemand, Ind. Dangerfield, Min. Carter, Atl. Harris, Dal. Sabally, Dal. Jones, N.Y. Cooper, L.A. Doyle, Ind. Leslie, Was. Willoughby, N.Y. Charles, Ct. Odom, N.Y. Holmes, N.Y.	22 128 5.8 21 75 3.6 16 55 3.4 21 58 2.8 16 40 2.5 20 45 2.3 20 40 2.0 18 19 1.1 19 20 1.1 22 20 0.9 21 19 0.9 22 16 0.7 19 13 0.7
Carter, Atl. Dangerfield, Min. Sabally, Dal. Jones, N.Y. Allemand, Ind. Cooper, L.A. Harris, Dal. Magbegor, Sea. Willoughby, N.Y. Hebard, Chi. Leslie, Was. Odom, N.Y. Charles, Ct. Shook, N.Y.	16 1 21 12 16 20 22 20 21 22 22 22 19 22 21 20	06 55 4 59 67 75 69 63 61 22 55 1 26 55 14 62 19 39 35 58 9 38 12 48 20 40 22 32 14	341 1 341 1 3 222 3 216 4 188 5 139 1 143 1 144 6 125 1 105 1 113 8 1	17.4 Sabally, Dal. 6.2 Allemand, Ind. 13.9 Jones, N.Y. 10.8 Hebard, Chi. 8.5 Mompremier, Ct. 7.0 Leslie, Was. 6.8 Alarie, Dal. 6.5 Shook, N.Y. 5.8 Holmes, N.Y. 5.7 Charles, Ct. 5.5 Magbegor, Sea. 5.5 Willoughby, N.Y. 6.4 Herbert Harrigan 6.7 Allemand M.Y.	16 22 20 22 21 19 22 20 19 22 20 19 21 22 22 , Min21 22	41 83 8 92 18 63 18 68 32 38 15 42 23 40 15 41 15 36 23 31 25 29 15 38 14 34 34 16	124 7.8 100 4.5 E 81 4.1 86 3.9 70 3.3 57 3.0 63 2.9 56 2.8 51 2.7 54 2.6 54 2.5 53 2.4 48 2.3 50 2.3	Allemand, Ind. Dangerfield, Min. Carter, Atl. Harris, Dal. Sabally, Dal. Jones, N.Y. Cooper, L.A. Doyle, Ind. Leslie, Was. Willoughby, N.Y. Charles, Ct. Odom, N.Y. Holmes, N.Y. Shook, N.Y.	22 128 5.8 21 75 3.6 16 55 3.4 21 58 2.8 16 40 2.5 20 45 2.3 20 40 2.0 18 19 1.1 19 20 1.1 22 20 0.9 21 19 0.9 22 16 0.7 19 13 0.7 20 11 0.6
Carter, Atl. Dangerfield, Min. Sabally, Dal. Jones, N.Y. Allemand, Ind. Cooper, L.A. Harris, Dal. Magbegor, Sea. Willoughby, N.Y. Hebard, Chi. Leslie, Was. Odom, N.Y. Charles, Ct. Shook, N.Y. Herbert Harrigan,	16 121 122 122 22 22 22 19 22 21 20 Min.21	06 55 4 59 67 75 69 63 61 22 51 26 55 14 62 19 39 35 58 19 48 20 40 22 32 14 30 5	341 1 341 1 3 222 3 216 4 188 5 139 1 143 1 144 6 125 1 105 1 113 8 1 7 9	17.4 Sabally, Dal. 6.2 Allemand, Ind. 13.9 Jones, N.Y. 10.8 Hebard, Chi. 8.5 Mompremier, Ct. 7.0 Leslie, Was. 6.8 Alarie, Dal. 6.5 Shook, N.Y. 5.8 Holmes, N.Y. 5.7 Charles, Ct. Magbegor, Sea. Willoughby, N.Y. 5.4 Herbert Harrigan 0dom, N.Y. 3.8 Carter, Atl.	16 22 20 22 21 19 22 20 19 21 22 20 , Min21 22 16	41 83 8 92 18 63 18 68 32 38 15 42 23 40 15 41 15 36 23 31 25 29 15 38 14 34 34 16 8 28	124 7.8 100 4.5 E 81 4.1 86 3.9 70 3.3 57 3.0 63 2.9 56 2.8 51 2.7 54 2.6 54 2.5 53 2.4 48 2.3 50 2.3 36 2.3	Allemand, Ind. Dangerfield, Min. Carter, Atl. Harris, Dal. Sabally, Dal. Jones, N.Y. Cooper, L.A. Doyle, Ind. Leslie, Was. Willoughby, N.Y. Charles, Ct. Odom, N.Y. Holmes, N.Y. Shook, N.Y. Alarie, Dal.	22 128 5.8 21 75 3.6 16 55 3.4 21 58 2.8 16 40 2.5 20 45 2.3 20 40 2.0 18 19 1.1 19 20 1.1 22 20 0.9 21 19 0.9 22 16 0.7 19 13 0.7 20 11 0.6 22 11 0.5
Carter, Atl. Dangerfield, Min. Sabally, Dal. Jones, N.Y. Allemand, Ind. Cooper, L.A. Harris, Dal. Magbegor, Sea. Willoughby, N.Y. Hebard, Chi. Leslie, Was. Ddom, N.Y. Charles, Ct. Shook, N.Y. Herbert Harrigan, Walker, N.Y.	16 1 21 12 16 20 22 20 21 22 22 22 19 22 21 20	06 55 4 59 67 75 69 63 61 22 55 1 26 55 14 62 19 39 35 58 9 38 12 48 20 40 22 32 14	341 1 222 216 189 143 144 128 125 105 121 13 81 79 59	17.4 Sabally, Dal. 6.2 Allemand, Ind. 13.9 Jones, N.Y. 10.8 Hebard, Chi. 8.5 Mompremier, Ct. 7.0 Leslie, Was. 6.8 Alarie, Dal. 6.5 Shook, N.Y. 5.8 Holmes, N.Y. 5.7 Charles, Ct. 5.5 Magbegor, Sea. 5.5 Willoughby, N.Y. 6.4 Herbert Harrigan 6.7 Allemand M.Y.	16 22 20 22 21 19 22 20 19 22 20 19 21 22 22 , Min21 22	41 83 8 92 18 63 18 68 32 38 15 42 23 40 15 41 15 36 23 31 25 29 15 38 14 34 34 16	124 7.8 100 4.5 E 81 4.1 86 3.9 70 3.3 57 3.0 63 2.9 56 2.8 51 2.7 54 2.6 54 2.5 53 2.4 48 2.3 50 2.3 41 2.0 H	Allemand, Ind. Dangerfield, Min. Carter, Atl. Harris, Dal. Sabally, Dal. Jones, N.Y. Cooper, L.A. Doyle, Ind. Leslie, Was. Willoughby, N.Y. Charles, Ct. Odom, N.Y. Holmes, N.Y. Shook, N.Y.	22 128 5.8 21 75 3.6 16 55 3.4 21 58 2.8 16 40 2.5 20 45 2.3 20 40 2.0 18 19 1.1 19 20 1.1 22 20 0.9 21 19 0.9 22 16 0.7 19 13 0.7 20 11 0.6 22 11 0.5
Dangerfield, Min. Sabally, Dal. Jones, N.Y. Allemand, Ind. Cooper, L.A. Harris, Dal. Magbegor, Sea. Willoughby, N.Y. Hebard, Chi. Leslie, Was. Jodom, N.Y. Charles, Ct. Shook, N.Y. Herbert Harrigan,	16 121 12 16 20 22 20 21 22 22 22 22 22 19 22 22 19 22 21 20 Min.21 18	06 55 4 59 67 75 69 63 61 22 55 126 65 5 14 62 19 39 35 58 9 38 12 48 20 40 22 32 14 33 55 33 15 33 15 34 15 35 15 36 15 37 15 38 16 38	341 1 3222 216 188 139 144 128 125 105 121 113 79 59	17.4 Sabally, Dal. 6.2 Allemand, Ind. 13.9 Jones, N.Y. 10.8 Hebard, Chi. 8.5 Mompremier, Ct. 7.0 Leslie, Was. 6.8 Alarie, Dal. 6.5 Shook, N.Y. 5.8 Holmes, N.Y. 5.7 Charles, Ct. 5.5 Magbegor, Sea. Willoughby, N.Y. 5.4 Herbert Harrigan 0dom, N.Y. 3.8 Carter, Atl. Dangerfield, Min.	16 22 20 20 21 19 22 20 19 21 22 20 19 21 22 22 , Min21 22 16 21	41 83 8 92 18 63 18 68 32 38 15 42 23 40 15 41 15 36 23 31 25 29 15 38 14 34 34 16 8 28 5 36	124 7.8 100 4.5 E 81 4.1 86 3.9 70 3.3 57 3.0 63 2.9 56 2.8 51 2.7 54 2.6 54 2.5 53 2.4 48 2.3 50 2.3 36 2.3 41 2.0 E	Allemand, Ind. Dangerfield, Min. Carter, Atl. Harris, Dal. Sabally, Dal. Jones, N.Y. Cooper, L.A. Doyle, Ind. Leslie, Was. Willoughby, N.Y. Charles, Ct. Odom, N.Y. Holmes, N.Y. Shook, N.Y. Alarie, Dal. Herbert Harrigan, M.	22 128 5.8 21 75 3.6 16 55 3.4 21 58 2.8 16 40 2.5 20 45 2.3 20 40 2.0 18 19 1.1 19 20 1.1 22 20 0.9 21 19 0.9 22 16 0.7 19 13 0.7 20 11 0.6 22 11 0.5 in.21 7 0.3
Carter, Atl. Dangerfield, Min. Sabally, Dal. Jones, N.Y. Allemand, Ind. Cooper, L.A. Harris, Dal. Magbegor, Sea. willoughby, N.Y. Hebard, Chi. Leslie, Was. Ddom, N.Y. Charles, Ct. Shook, N.Y. Herbert Harrigan, Walker, N.Y. Holmes, N.Y. Alarie, Dal.	16 121 12 16 20 22 20 21 22 22 22 22 22 19 22 22 19 22 21 20 Min.21 18	06 55 4 59 67 75 69 63 61 22 55 33 12 24 30 55 32 22 99	341 1 222 21 216 188 139 144 125 105 121 113 81 79 56 59	17.4 Sabally, Dal. 6.2 Allemand, Ind. 13.9 Jones, N.Y. 10.8 Hebard, Chi. 8.5 Mompremier, Ct. 7.0 Leslie, Was. 6.8 Alarie, Dal. 6.5 Shook, N.Y. 5.8 Holmes, N.Y. 5.7 Charles, Ct. 5.5 Willoughby, N.Y. 6.4 Herbert Harrigan 4.1 Odom, N.Y. 3.8 Carter, Atl. 3.3 Dangerfield, Min. 2.9 Walker, N.Y.	16 22 20 22 21 19 22 20 19 21 22 20 20 21 21 22 22 , Min21 22 16 21 18	41 83 8 92 18 63 18 68 32 38 15 42 23 40 15 41 15 36 23 31 25 29 15 38 14 34 16 8 28 5 36 11 16	124 7.8 100 4.5 E 81 4.1 86 3.9 70 3.3 57 3.0 63 2.9 56 2.8 51 2.7 54 2.6 54 2.5 53 2.4 48 2.3 50 2.3 36 2.3 41 2.0 27 1.5 26 1.2	Allemand, Ind. Dangerfield, Min. Carter, Atl. Harris, Dal. Sabally, Dal. Jones, N.Y. Cooper, L.A. Doyle, Ind. Leslie, Was. Willoughby, N.Y. Charles, Ct. Odom, N.Y. Holmes, N.Y. Shook, N.Y. Alarie, Dal. Gerbert Harrigan, M: Walker, N.Y.	22 128 5.8 21 75 3.6 16 55 3.4 21 58 2.8 16 40 2.5 20 40 2.0 18 19 1.1 19 20 1.1 22 20 0.9 21 19 0.9 22 16 0.7 19 13 0.7 20 11 0.6 22 11 0.5 in.21 7 0.3 18 6 0.3
Carter, Atl. Dangerfield, Min. Sabally, Dal. Jones, N.Y. Allemand, Ind. Cooper, L.A. Harris, Dal. Magbegor, Sea. Willoughby, N.Y. Hebard, Chi. Leslie, Was. Odom, N.Y. Charles, Ct. Shook, N.Y. Herbert Harrigan, Walker, N.Y. Holmes, N.Y.	16 121 12 16 20 22 20 21 22 22 22 21 18 19 22 21 18 19 22 21 21	06 55 4 59 67 75 69 63 61 22 55 12 62 19 39 35 58 9 38 12 48 20 40 22 32 14 30 5 22 32 24	341 1 222 216 188 139 143 144 128 125 105 121 113 81 79 59 59 59 48	17.4 Sabally, Dal. 6.2 Allemand, Ind. 13.9 Jones, N.Y. 10.8 Hebard, Chi. 8.5 Mompremier, Ct. 7.0 Leslie, Was. 6.8 Alarie, Dal. 6.5 Shook, N.Y. 5.8 Holmes, N.Y. 5.7 Charles, Ct. Magbegor, Sea. 5.5 Willoughby, N.Y. 5.4 Herbert Harrigan 0dom, N.Y. 3.8 Carter, Atl. 3.3 Dangerfield, Min. 2.9 Walker, N.Y. 41 Harris, Dal.	16 22 20 20 21 19 22 20 19 21 22 20 19 21 22 22 , Min21 22 16 21 18	41 83 8 92 18 63 18 68 32 38 15 42 23 40 15 41 15 36 23 31 125 29 15 38 14 34 16 8 28 5 36 11 16 0 26	124 7.8 100 4.5 E 81 4.1 86 3.9 70 3.3 57 3.0 63 2.9 56 2.8 51 2.7 54 2.6 54 2.5 53 2.4 48 2.3 50 2.3 36 2.3 41 2.0 27 1.5 26 1.2 20 1.0	Allemand, Ind. Dangerfield, Min. Carter, Atl. Harris, Dal. Sabally, Dal. Jones, N.Y. Cooper, L.A. Doyle, Ind. Leslie, Was. Willoughby, N.Y. Charles, Ct. Odom, N.Y. Holmes, N.Y. Shook, N.Y. Alarie, Dal. Herbert Harrigan, M: Walker, N.Y. Hebard, Chi.	22 128 5.8 21 75 3.6 16 55 3.4 21 58 2.8 16 40 2.5 20 45 2.3 20 40 2.0 18 19 1.1 19 20 1.1 22 20 0.9 21 19 0.9 22 16 0.7 19 13 0.7 20 11 0.6 22 11 0.5 in.21 7 0.3 18 6 0.3 22 7 0.3
Carter, Atl. Dangerfield, Min. Sabally, Dal. Jones, N.Y. Allemand, Ind. Cooper, L.A. Harris, Dal. Magbegor, Sea. Willoughby, N.Y. Hebard, Chi. Leslie, Was. Odom, N.Y. Charles, Ct. Shook, N.Y. Herbert Harrigan, Walker, N.Y. Holmes, N.Y. Alarie, Dal. Mompremier, Ct. Doyle, Ind.	16 121 12 12 12 12 12 12 12 12 12 12 12 12	06 55 59 67 75 667 75 669 63 61 22 55 14 62 19 39 35 58 9 38 12 44 20 22 22 9 24 10 22 10 22	341 1 229 341 1 222 216 188 139 144 128 125 105 121 113 81 79 56 59 48	17.4 Sabally, Dal. 6.2 Allemand, Ind. 13.9 Jones, N.Y. 10.8 Hebard, Chi. 8.5 Mompremier, Ct. 7.0 Leslie, Was. 6.8 Alarie, Dal. 6.5 Shook, N.Y. 5.8 Holmes, N.Y. 5.7 Charles, Ct. 5.5 Magbegor, Sea. 5.5 Willoughby, N.Y. 5.4 Herbert Harrigan 4.1 Odom, N.Y. 3.8 Carter, Atl. 3.3 Dangerfield, Min. 2.9 Walker, N.Y. 2.7 Harris, Dal. 2.3 Cooper, L.A. 1.5 Doyle, Ind.	16 22 20 20 21 19 22 20 19 21 22 20 19 21 22 22 16 21 18 21 20 18	41 83 8 92 18 63 18 68 32 38 15 42 23 40 15 41 15 36 22 31 25 29 15 38 14 34 34 16 8 28 5 36 11 16 0 26 2 18 3 12	124 7.8 100 4.5 E 81 4.1 86 3.9 70 3.3 57 3.0 63 2.9 56 2.8 51 2.7 54 2.6 54 2.5 53 2.4 48 2.3 36 2.3 41 2.0 27 1.5 26 1.2 20 1.0 15 0.8	Allemand, Ind. Dangerfield, Min. Carter, Atl. Harris, Dal. Sabally, Dal. Jones, N.Y. Cooper, L.A. Doyle, Ind. Leslie, Was. Willoughby, N.Y. Charles, Ct. Odom, N.Y. Holmes, N.Y. Shook, N.Y. Alarie, Dal. derbert Harrigan, M. Walker, N.Y. Hebard, Chi. Magbegor, Sea. Mompremier, Ct.	22 128 5.8 21 75 3.6 16 55 3.4 21 58 2.8 16 40 2.5 20 45 2.3 20 40 2.0 18 19 1.1 19 20 1.1 22 20 0.9 21 19 0.9 22 16 0.7 19 13 0.7 20 11 0.6 22 11 0.5 in.21 7 0.3 18 6 0.3 22 7 0.3 22 7 0.3 21 3 0.1
Carter, Atl. Dangerfield, Min. Sabally, Dal. Jones, N.Y. Allemand, Ind. Cooper, L.A. Harris, Dal. Magbegor, Sea. Willoughby, N.Y. Hebard, Chi. Leslie, Was. Odom, N.Y. Charles, Ct. Shook, N.Y. Herbert Harrigan, Walker, N.Y. Holmes, N.Y. Alarie, Dal. Mompremier, Ct. Doyle, Ind. FIELD GOAL PCT.	16 121 122 122 222 22 22 22 21 18 19 22 21 18 FG	06 55 4 59 67 75 68 69 63 61 22 51 26 55 14 66 2 19 39 35 58 9 38 12 44 20 32 14 30 5 22 9 24 10 20 8 10 2	279 341 1 222 216 188 139 144 128 125 105 105 113 81 79 56 59 48 27	17.4 Sabally, Dal. 6.2 Allemand, Ind. 13.9 Jones, N.Y. 10.8 Hebard, Chi. 8.5 Mompremier, Ct. 7.0 Leslie, Was. 6.8 Alarie, Dal. 6.5 Shook, N.Y. 5.7 Charles, Ct. 5.5 Magbegor, Sea. 5.5 Willoughby, N.Y. 5.4 Herbert Harrigan 4.1 Odom, N.Y. 3.8 Carter, Atl. 3.3 Dangerfield, Min. 2.9 Walker, N.Y. 4 Harris, Dal. 2.7 Harris, Dal. 2.3 Cooper, L.A. 1.5 Doyle, Ind.	16 22 20 22 21 19 22 20 19 21 22 22 , Min2l 22 16 21 18 21 20 18 3FG 3GA	41 83 8 92 18 63 32 38 15 42 23 40 15 41 15 36 23 31 25 29 15 38 14 34 34 16 8 28 5 36 11 16 0 26 2 18 3 12	124 7.8 100 4.5 E 81 4.1 86 3.9 70 3.3 57 3.0 63 2.9 56 2.8 51 2.7 54 2.6 54 2.5 53 2.4 48 2.3 36 2.3 41 2.0 E 27 1.5 26 1.2 20 1.0 15 0.8	Allemand, Ind. Dangerfield, Min. Carter, Atl. Harris, Dal. Sabally, Dal. Jones, N.Y. Cooper, L.A. Doyle, Ind. Leslie, Was. Willoughby, N.Y. Charles, Ct. Odom, N.Y. Holmes, N.Y. Shook, N.Y. Alarie, Dal. Herbert Harrigan, M: Walker, N.Y. Hebard, Chi. Magbegor, Sea. Mompremier, Ct. T. FT FTA	22 128 5.8 21 75 3.6 16 55 3.4 21 58 2.8 16 40 2.5 20 45 2.3 20 40 2.0 18 19 1.1 19 20 1.1 22 20 0.9 21 19 0.9 22 16 0.7 19 13 0.7 20 11 0.6 22 11 0.5 in.21 7 0.3 18 6 0.3 22 7 0.3 21 3 0.1 PCT
Carter, Atl. Dangerfield, Min. Sabally, Dal. Jones, N.Y. Allemand, Ind. Cooper, L.A. Harris, Dal. Magbegor, Sea. Willoughby, N.Y. Hebard, Chi. Leslie, Was. Odom, N.Y. Charles, Ct. Shook, N.Y. Herbert Harrigan, Walker, N.Y. Holmes, N.Y. Alarie, Dal. Mompremier, Ct. Doyle, Ind. FIELD GOAL PCT. Carter, Atl.	16 121 122 122 222 19 222 21 18 19 22 21 18 FG 106	06 55 4 59 67 75 669 63 61 22 551 26 555 14 662 19 339 35 58 9 338 12 48 20 40 22 32 14 30 52 53 32 24 10 20 8 10 22 FGA 224	279 341 1 222 188 139 144 128 125 105 121 113 81 79 56 56 48 27	17.4 Sabally, Dal. 6.2 Allemand, Ind. 13.9 Jones, N.Y. 10.8 Hebard, Chi. 8.5 Mompremier, Ct. 7.0 Leslie, Was. 6.8 Alarie, Dal. 6.5 Shook, N.Y. 5.8 Holmes, N.Y. 5.7 Charles, Ct. 5.5 Willoughby, N.Y. 5.4 Herbert Harrigan 4.1 Odom, N.Y. 3.8 Carter, Atl. 3.3 Dangerfield, Min. 2.9 Walker, N.Y. 2.7 Harris, Dal. 2.3 Cooper, I.A. 1.5 Doyle, Ind. 3-PT FIELD GOAL PCT. Allemand, Ind.	16 22 20 22 21 19 22 20 19 21 22 20 , Min21 22 16 21 18 21 18 21 18 3FG 3GA 44 92	41 83 8 92 18 63 18 68 32 38 15 42 23 40 15 41 15 36 23 31 25 29 15 38 14 34 34 16 8 28 5 36 11 16 0 26 2 18 3 12	124 7.8 100 4.5 E 81 4.1 86 3.9 70 3.3 57 3.0 63 2.9 56 2.8 51 2.7 54 2.6 54 2.5 53 2.4 48 2.3 50 2.3 36 2.3 41 2.0 E 27 1.5 26 1.2 20 1.0 EXECUTE: THROW PC Dangerfield, M	Allemand, Ind. Dangerfield, Min. Carter, Atl. Harris, Dal. Sabally, Dal. Jones, N.Y. Cooper, L.A. Doyle, Ind. Leslie, Was. Willoughby, N.Y. Charles, Ct. Odom, N.Y. Shook, N.Y. Alarie, Dal. Herbert Harrigan, M. Walker, N.Y. Hebard, Chi. Magbegor, Sea. Mompremier, Ct. T. FT FTA In. 59 64	22 128 5.8 21 75 3.6 16 55 3.4 21 58 2.8 16 40 2.5 20 45 2.3 20 40 2.0 18 19 1.1 19 20 1.1 22 20 0.9 21 19 0.9 21 19 0.9 22 16 0.7 19 13 0.7 20 11 0.6 22 11 0.5 in.21 7 0.3 18 6 0.3 22 7 0.3 21 3 0.1 PCT .922
Carter, Atl. Dangerfield, Min. Sabally, Dal. Jones, N.Y. Allemand, Ind. Cooper, L.A. Harris, Dal. Magbegor, Sea. Willoughby, N.Y. Hebard, Chi. Leslie, Was. Ddom, N.Y. Charles, Ct. Shook, N.Y. Herbert Harrigan, Walker, N.Y. Holmes, N.Y. Alarie, Dal. Mompremier, Ct. Doyle, Ind. FIELD GOAL PCT. Carter, Atl. Dangerfield, Min.	16 121 12 12 12 12 12 12 12 12 12 12 12 12	06 55 4 59 67 75 69 63 61 22 51 26 55 14 62 19 39 35 58 9 338 12 48 20 40 22 32 14 30 5 22 9 24 10 20 8 10 2 FGA 224 263	279 341 1 222 216 188 189 144 125 105 121 113 81 79 56 59 487 PCT 473	17.4 Sabally, Dal. 6.2 Allemand, Ind. 13.9 Jones, N.Y. 10.8 Hebard, Chi. 8.5 Mompremier, Ct. 7.0 Leslie, Was. 6.8 Alarie, Dal. 6.5 Shook, N.Y. 5.8 Holmes, N.Y. 5.7 Charles, Ct. 5.5 Magbegor, Sea. 5.5 Willoughby, N.Y. 5.4 Herbert Harrigan 4.1 Odom, N.Y. 3.8 Carter, Atl. 3.3 Dangerfield, Min. 2.9 Walker, N.Y. 2.7 Harris, Dal. 2.3 Cooper, L.A. 1.5 Doyle, Ind. 3-PT FIELD GOAL PCT. Allemand, Ind. Leslie, Was.	16 22 20 22 21 19 22 20 19 21 22 22 16 21 18 21 20 18 3FG 3GA 44 92 17 47	41 83 8 92 18 63 18 68 32 38 15 42 23 40 15 41 15 36 23 31 25 29 15 38 14 34 34 16 8 28 5 36 11 16 0 26 2 18 3 12 PCT 4478	124 7.8 100 4.5 E 81 4.1 86 3.9 70 3.3 57 3.0 63 2.9 56 2.8 51 2.7 54 2.6 54 2.5 53 2.4 48 2.3 50 2.3 36 2.3 41 2.0 E 27 1.5 26 1.2 20 1.0 15 0.8 FREE THROW PC Dangerfield, M Sabally, Dal.	Allemand, Ind. Dangerfield, Min. Carter, Atl. Harris, Dal. Sabally, Dal. Jones, N.Y. Cooper, L.A. Doyle, Ind. Leslie, Was. Willoughby, N.Y. Charles, Ct. Odom, N.Y. Shook, N.Y. Alarie, Dal. derbert Harrigan, M. Walker, N.Y. Hebard, Chi. Magbegor, Sea. Mompremier, Ct. T. FT FTA fin. 59 64 75 86	22 128 5.8 21 75 3.6 16 55 3.4 21 58 2.8 16 40 2.5 20 45 2.3 20 40 2.0 18 19 1.1 19 20 1.1 22 20 0.9 21 19 0.9 22 16 0.7 19 13 0.7 20 11 0.6 22 11 0.5 in.21 7 0.3 18 6 0.3 22 7 0.3 21 3 0.1 PCT 922 .872
Carter, Atl. Dangerfield, Min. Sabally, Dal. Jones, N.Y. Allemand, Ind. Cooper, L.A. Harris, Dal. Magbegor, Sea. Willoughby, N.Y. Hebard, Chi. Leslie, Was. Ddom, N.Y. Charles, Ct. Shook, N.Y. Herbert Harrigan, Walker, N.Y. Holmes, N.Y. Alarie, Dal. Mompremier, Ct. Doyle, Ind. FIELD GOAL PCT. Carter, Atl. Dangerfield, Min. Jones, N.Y.	16 121 12 12 12 12 12 12 12 12 12 12 12 12	06 55 4 59 67 75 699 63 61 22 551 26 555 14 62 19 39 35 58 9 38 12 48 20 40 22 32 14 30 5 22 9 24 10 20 8 10 2 FGA 224 21 171	279 341 1 222 216 188 139 144 125 105 121 115 79 56 59 48 27 PCT 473 471	17.4 Sabally, Dal. 6.2 Allemand, Ind. 13.9 Jones, N.Y. 10.8 Hebard, Chi. 8.5 Mompremier, Ct. 7.0 Leslie, Was. 6.8 Alarie, Dal. 6.5 Shook, N.Y. 5.8 Holmes, N.Y. 5.7 Charles, Ct. 5.5 Magbegor, Sea. 5.5 Willoughby, N.Y. 5.4 Herbert Harrigan 0dom, N.Y. 3.8 Carter, Atl. 3.3 Dangerfield, Min. 2.9 Walker, N.Y. 2.7 Harris, Dal. 2.3 Cooper, L.A. 1.5 Doyle, Ind. 3-PT FIELD GOAL PCT. Allemand, Ind. Leslie, Was. Harris, Dal.	16 22 20 22 21 19 22 20 19 21 22 22 , Min21 22 16 21 18 3FG 3GA 44 92 17 47 19 56	41 83 8 92 18 63 18 68 32 38 15 42 23 40 15 41 15 36 23 31 125 29 15 38 14 34 16 8 28 5 36 11 16 0 26 2 18 3 12 PCT .478	124 7.8 100 4.5 E 81 4.1 86 3.9 70 3.3 57 3.0 63 2.9 56 2.8 51 2.7 54 2.6 54 2.5 53 2.4 48 2.3 36 2.3 41 2.0 27 1.5 26 1.2 20 1.0 15 0.8 FREE THROW PC Dangerfield, M. Sabally, Pal. Willoughby, N.	Allemand, Ind. Dangerfield, Min. Carter, Atl. Harris, Dal. Sabally, Dal. Jones, N.Y. Cooper, L.A. Doyle, Ind. Leslie, Was. Willoughby, N.Y. Charles, Ct. Odom, N.Y. Holmes, N.Y. Shook, N.Y. Alarie, Dal. Herbert Harrigan, M: Walker, N.Y. Hebard, Chi. Magbegor, Sea. Mompremier, Ct. T. FT FTA din. 59 64 75 86 M.Y. 35 42	22 128 5.8 21 75 3.6 16 55 3.4 21 58 2.8 16 40 2.5 20 45 2.3 20 40 2.0 18 19 1.1 19 20 1.1 22 20 0.9 21 19 0.9 22 16 0.7 19 13 0.7 20 11 0.6 22 11 0.5 in.21 7 0.3 18 6 0.3 22 7 0.3 22 7 0.3 21 3 0.1 PCT .922 .833
Carter, Atl. Dangerfield, Min. Sabally, Dal. Jones, N.Y. Allemand, Ind. Cooper, L.A. Harris, Dal. Magbegor, Sea. Willoughby, N.Y. Hebard, Chi. Leslie, Was. Ddom, N.Y. Charles, Ct. Shook, N.Y. Herbert Harrigan, Walker, N.Y. Holmes, N.Y. Alarie, Dal. Mompremier, Ct. Doyle, Ind. FIELD GOAL PCT. Carter, Atl. Dangerfield, Min. Jones, N.Y.	16 121 12 12 12 12 12 12 12 12 12 12 12 12	06 55 4 59 67 75 69 63 61 22 51 26 55 14 62 19 39 35 58 9 338 12 48 20 40 22 32 14 30 5 22 9 24 10 20 8 10 2 FGA 224 263	279 341 1 222 216 188 139 144 125 105 121 115 79 56 59 48 27 PCT 473 471	17.4 Sabally, Dal. 6.2 Allemand, Ind. 13.9 Jones, N.Y. 10.8 Hebard, Chi. 8.5 Mompremier, Ct. 7.0 Leslie, Was. 6.8 Alarie, Dal. 6.5 Shook, N.Y. 5.8 Holmes, N.Y. 5.7 Charles, Ct. 5.5 Magbegor, Sea. 5.5 Willoughby, N.Y. 5.4 Herbert Harrigan 4.1 Odom, N.Y. 3.8 Carter, Atl. 3.3 Dangerfield, Min. 2.9 Walker, N.Y. 2.7 Harris, Dal. 2.3 Cooper, L.A. 1.5 Doyle, Ind. 3-PT FIELD GOAL PCT. Allemand, Ind. Leslie, Was.	16 22 20 22 21 19 22 20 19 21 22 22 16 21 18 21 20 18 3FG 3GA 44 92 17 47	41 83 8 92 18 63 18 68 32 38 15 42 23 40 15 41 15 36 23 31 125 29 15 38 14 34 16 8 28 5 36 11 16 0 26 2 18 3 12 PCT .478	124 7.8 100 4.5 E 81 4.1 86 3.9 70 3.3 57 3.0 63 2.9 56 2.8 51 2.7 54 2.6 54 2.5 53 2.4 48 2.3 50 2.3 36 2.3 41 2.0 27 1.5 26 1.2 20 1.0 15 0.8 FREE THROW PC Dangerfield, M Sabally, Dal. Willoughby, N Carter, Atl.	Allemand, Ind. Dangerfield, Min. Carter, Atl. Harris, Dal. Sabally, Dal. Jones, N.Y. Cooper, L.A. Doyle, Ind. Leslie, Was. Willoughby, N.Y. Charles, Ct. Odom, N.Y. Holmes, N.Y. Shook, N.Y. Alarie, Dal. Herbert Harrigan, M. Walker, N.Y. Hebard, Chi. Magbegor, Sea. Mompremier, Ct. T. FT FTA In. 59 64 75 86 N.Y. 35 42	22 128 5.8 21 75 3.6 16 55 3.4 21 58 2.8 16 40 2.5 20 45 2.3 20 40 2.0 18 19 1.1 19 20 1.1 22 20 0.9 21 19 0.9 22 16 0.7 19 13 0.7 20 11 0.6 22 11 0.5 in.21 7 0.3 18 6 0.3 22 7 0.3 21 3 0.1 PCT .922 .872 .833 .833
Carter, Atl. Dangerfield, Min. Sabally, Dal. Jones, N.Y. Allemand, Ind. Cooper, L.A. Harris, Dal. Magbegor, Sea. Willoughby, N.Y. Hebard, Chi. Leslie, Was. Ddom, N.Y. Charles, Ct. Shook, N.Y. Herbert Harrigan, Walker, N.Y. Holmes, N.Y. Alarie, Dal. Mompremier, Ct. Doyle, Ind. FIELD GOAL PCT. Carter, Atl. Dangerfield, Min.	16 121 12 12 12 12 12 12 12 12 12 12 12 12	06 55 4 59 67 75 699 63 61 22 551 26 555 14 62 19 39 35 58 9 38 12 48 20 40 22 32 14 30 5 22 9 24 10 20 8 10 2 FGA 224 21 171	279 341 1 222 216 188 139 144 125 105 121 115 79 56 59 48 27 PCT 473 471	17.4 Sabally, Dal. 6.2 Allemand, Ind. 13.9 Jones, N.Y. 10.8 Hebard, Chi. 8.5 Mompremier, Ct. 7.0 Leslie, Was. 6.8 Alarie, Dal. 6.5 Shook, N.Y. 5.8 Holmes, N.Y. 5.7 Charles, Ct. 5.5 Magbegor, Sea. 5.5 Willoughby, N.Y. 5.4 Herbert Harrigan 0dom, N.Y. 3.8 Carter, Atl. 3.3 Dangerfield, Min. 2.9 Walker, N.Y. 2.7 Harris, Dal. 2.3 Cooper, L.A. 1.5 Doyle, Ind. 3-PT FIELD GOAL PCT. Allemand, Ind. Leslie, Was. Harris, Dal.	16 22 20 22 21 19 22 20 19 21 22 22 , Min21 22 16 21 18 3FG 3GA 44 92 17 47 19 56	41 83 8 92 18 63 18 68 32 38 15 42 23 40 15 41 15 36 23 31 125 29 15 38 14 34 16 8 28 5 36 11 16 0 26 2 18 3 12 PCT .478	124 7.8 100 4.5 E 81 4.1 86 3.9 70 3.3 57 3.0 63 2.9 56 2.8 51 2.7 54 2.6 54 2.5 53 2.4 48 2.3 36 2.3 41 2.0 27 1.5 26 1.2 20 1.0 15 0.8 FREE THROW PC Dangerfield, M. Sabally, Pal. Willoughby, N.	Allemand, Ind. Dangerfield, Min. Carter, Atl. Harris, Dal. Sabally, Dal. Jones, N.Y. Cooper, L.A. Doyle, Ind. Leslie, Was. Willoughby, N.Y. Charles, Ct. Odom, N.Y. Holmes, N.Y. Shook, N.Y. Alarie, Dal. Herbert Harrigan, M: Walker, N.Y. Hebard, Chi. Magbegor, Sea. Mompremier, Ct. T. FT FTA din. 59 64 75 86 M.Y. 35 42	22 128 5.8 21 75 3.6 16 55 3.4 21 58 2.8 16 40 2.5 20 45 2.3 20 40 2.0 18 19 1.1 19 20 1.1 22 20 0.9 21 19 0.9 22 16 0.7 19 13 0.7 20 11 0.6 22 11 0.5 in.21 7 0.3 18 6 0.3 22 7 0.3 21 3 0.1 PCT .922 .872 .833 .833
Carter, Atl. Dangerfield, Min. Sabally, Dal. Jones, N.Y. Allemand, Ind. Cooper, L.A. Harris, Dal. Magbegor, Sea. Willoughby, N.Y. Hebard, Chi. Leslie, Was. Odom, N.Y. Charles, Ct. Shook, N.Y. Herbert Harrigan, Walker, N.Y. Holmes, N.Y. Alarie, Dal. Mompremier, Ct. Doyle, Ind. FIELD GOAL PCT. Carter, Atl. Jones, N.Y. Sabally, Dal.	16 121 12 12 12 12 12 12 12 12 12 12 12 12	06 55 4 59 67 75 69 63 61 22 551 26 555 14 62 19 38 12 48 20 40 22 32 14 30 5 22 9 24 10 20 8 10 2	279 341 1 222 216 188 139 144 128 105 121 115 79 56 59 48 27 PCT 473 471 404 368	17.4 Sabally, Dal. 6.2 Allemand, Ind. 13.9 Jones, N.Y. 10.8 Hebard, Chi. 8.5 Mompremier, Ct. 7.0 Leslie, Was. 6.8 Alarie, Dal. 6.5 Shook, N.Y. 5.8 Holmes, N.Y. 5.7 Charles, Ct. 5.5 Magbegor, Sea. 5.5 Willoughby, N.Y. 5.4 Herbert Harrigan 4.1 Odom, N.Y. 3.8 Carter, Atl. 3.3 Dangerfield, Min. 2.9 Walker, N.Y. 2.7 Harris, Dal. 2.3 Cooper, L.A. 1.5 Doyle, Ind. 3-PT FIELD GOAL PCT. Allemand, Ind. Leslie, Was. Harris, Dal. Dangerfield, Min.	16 22 20 20 21 19 22 20 19 21 22 22 , Min21 28 21 20 18 21 20 3FG 3GA 44 92 17 47 19 56 34 102	41 83 8 92 18 63 18 68 32 38 15 42 23 40 15 41 15 36 23 31 25 29 15 38 14 34 16 8 28 5 36 11 16 0 26 2 18 3 12 PCT .478 .339 .339	124 7.8 100 4.5 E 81 4.1 86 3.9 70 3.3 57 3.0 63 2.9 56 2.8 51 2.7 54 2.6 54 2.5 53 2.4 48 2.3 36 2.3 41 2.0 27 1.5 26 1.2 20 1.0 15 0.8 FREE THROW PC Dangerfield, M Sabally, Dal. Willoughby, N Carter, Atl. Jones, N.Y.	Allemand, Ind. Dangerfield, Min. Carter, Atl. Harris, Dal. Sabally, Dal. Jones, N.Y. Cooper, L.A. Doyle, Ind. Leslie, Was. Willoughby, N.Y. Charles, Ct. Odom, N.Y. Holmes, N.Y. Shook, N.Y. Alarie, Dal. derbert Harrigan, M. Walker, N.Y. Hebard, Chi. Magbegor, Sea. Mompremier, Ct. T. FT FTA in. 59 64 75 86 N.Y. 35 42 55 67 63 80	22 128 5.8 21 75 3.6 16 55 3.4 21 58 2.8 16 40 2.5 20 45 2.3 20 40 2.0 18 19 1.1 19 20 1.1 22 20 0.9 21 19 0.9 22 16 0.7 19 13 0.7 20 11 0.6 22 11 0.5 in.21 7 0.3 22 7 0.3 22 7 0.3 21 3 0.1 PCT .922 .833 .821 .788
Carter, Atl. Dangerfield, Min. Sabally, Dal. Jones, N.Y. Allemand, Ind. Cooper, L.A. Harris, Dal. Magbegor, Sea. Willoughby, N.Y. Hebard, Chi. Leslie, Was. Ddom, N.Y. Charles, Ct. Shook, N.Y. Herbert Harrigan, Walker, N.Y. Holmes, N.Y. Alarie, Dal. Mompremier, Ct. Doyle, Ind. FIELD GOAL PCT. Carter, Atl. Dangerfield, Min. Jones, N.Y. Sabally, Dal. STEALS PER GAME	16 121 12 12 12 12 12 12 12 12 12 12 12 12	06 55 4 59 67 75 669 63 61 22 55 1 26 55 14 62 19 39 35 58 9 38 12 48 20 40 22 32 14 30 5 22 9 24 10 20 8 10 2 FGA 224 263 - 171 182	279 341 1 222 1216 188 139 144 128 125 105 121 115 121 115 179 159 148 27 PCT 473 471 473 471 368	17.4 Sabally, Dal. 6.2 Allemand, Ind. 13.9 Jones, N.Y. 10.8 Hebard, Chi. 8.5 Mompremier, Ct. 7.0 Leslie, Was. 6.8 Alarie, Dal. 6.5 Shook, N.Y. 5.7 Charles, Ct. 5.5 Magbegor, Sea. 5.5 Willoughby, N.Y. 5.4 Herbert Harrigan 4.1 Odom, N.Y. 3.8 Carter, Atl. 3.3 Dangerfield, Min. 2.9 Walker, N.Y. 2.7 Harris, Dal. 2.3 Cooper, L.A. 1.5 Doyle, Ind. 3-PT FIELD GOAL PCT. Allemand, Ind. Leslie, Was. Harris, Dal. Dangerfield, Min. BLOCKS PER GAME	16 22 20 22 21 19 22 20 19 21 22 20 19 21 22 22 , Min21 22 16 21 18 3FG 3GA 44 92 17 47 19 56 34 102	41 83 8 92 18 63 18 68 32 38 15 42 23 40 15 41 15 36 23 31 25 29 15 38 14 34 16 8 28 5 36 11 16 0 26 2 18 3 12 PCT .478 .339 .333	124 7.8 100 4.5 E 81 4.1 86 3.9 70 3.3 57 3.0 63 2.9 56 2.8 51 2.7 54 2.6 54 2.5 53 2.4 48 2.3 36 2.3 36 2.3 41 2.0 27 1.5 26 1.2 20 1.0 15 0.8 FREE THROW PC Dangerfield, M Sabally, Dall, Willoughby, N Carter, Atl. Jones, N.Y. MINUTES PER	Allemand, Ind. Dangerfield, Min. Carter, Atl. Harris, Dal. Sabally, Dal. Jones, N.Y. Cooper, L.A. Doyle, Ind. Leslie, Was. Willoughby, N.Y. Charles, Ct. Odom, N.Y. Holmes, N.Y. Shook, N.Y. Alarie, Dal. Herbert Harrigan, M: Walker, N.Y. Hebard, Chi. Magbegor, Sea. Mompremier, Ct. T. FT FTA fin. 59 64 75 86 N.Y. 35 42 55 67 63 80 GAME G M.	22 128 5.8 21 75 3.6 16 55 3.4 21 58 2.8 16 40 2.5 20 45 2.3 20 40 2.0 18 19 1.1 19 20 1.1 22 20 0.9 21 19 0.9 22 16 0.7 19 13 0.7 20 11 0.6 22 11 0.5 in.21 7 0.3 22 7 0.3 22 7 0.3 21 3 0.1 PCT 1922 .872 .833 .821 .788 IN AVG
Carter, Atl. Dangerfield, Min. Sabally, Dal. Jones, N.Y. Allemand, Ind. Cooper, L.A. Harris, Dal. Magbegor, Sea. Willoughby, N.Y. Hebard, Chi. Leslie, Was. Ddom, N.Y. Herbert Harrigan, Walker, N.Y. Holmes, N.Y. Alarie, Dal. Mompremier, Ct. Doyle, Ind. FIELD GOAL PCT. Carter, Atl. Dangerfield, Min. Jones, N.Y. Sabally, Dal. STEALS PER GAME Jones, N.Y.	16 121 12 12 12 12 12 12 12 12 12 12 12 12	06 554 59 61 62 67 75 69 63 61 22 55 1 26 55 14 62 19 32 48 20 42 20 2 14 30 52 22 92 14 263 171 182 63 65 51 66 51 66 67 75 67 67 67 67 67 67 67 67 67 67 67 67 67	279 341 1 222 216 188 139 143 144 125 105 121 113 81 79 56 59 47 PCT 473 471 404 368	17.4 Sabally, Dal. 6.2 Allemand, Ind. 13.9 Jones, N.Y. 10.8 Hebard, Chi. 8.5 Mompremier, Ct. 7.0 Leslie, Was. 6.8 Alarie, Dal. 6.5 Shook, N.Y. 5.8 Holmes, N.Y. 5.7 Charles, Ct. 5.5 Willoughby, N.Y. 6.4 Herbert Harrigan 4.1 Odom, N.Y. 3.8 Carter, Atl. 3.3 Dangerfield, Min. 2.9 Walker, N.Y. 2.7 Harris, Dal. 2.3 Cooper, L.A. Doyle, Ind. 3-PT FIELD GOAL PCT. Allemand, Ind. Leslie, Was. Harris, Dal. Dangerfield, Min. BLOCKS PER GAME Sabally, Dal.	16 22 20 22 21 19 22 20 19 21 22 20 , Min21 22 16 21 18 21 20 18 3FG 3GA 44 92 17 47 19 56 34 102 G BI 16	41 83 8 92 18 63 18 68 32 38 15 42 23 40 15 41 15 36 23 31 25 29 15 38 14 34 16 8 28 5 36 11 16 0 26 2 18 3 12 PCT .478 .362 .339 .333	124 7.8 100 4.5 E 81 4.1 86 3.9 70 3.3 57 3.0 63 2.9 56 2.8 51 2.7 54 2.6 54 2.5 53 2.4 48 2.3 50 2.3 36 2.3 41 2.0 E 27 1.5 26 1.2 20 1.0 15 0.8 FREE THROW PC Dangerfield, M Sabally, Dal. Willoughby, N Carter, Atl. Jones, N.Y. MINUTES PER Allemand, In	Allemand, Ind. Dangerfield, Min. Carter, Atl. Harris, Dal. Sabally, Dal. Jones, N.Y. Cooper, L.A. Doyle, Ind. Leslie, Was. Willoughby, N.Y. Charles, Ct. Odom, N.Y. Holmes, N.Y. Shook, N.Y. Alarie, Dal. Jerbert Harrigan, M. Walker, N.Y. Hebard, Chi. Magbegor, Sea. Mompremier, Ct. CT. FT FTA Ain. 59 64 75 86 8.Y. 35 42 55 67 63 80 GAME G M. GAME G M. dd. 22 77	22 128 5.8 21 75 3.6 16 55 3.4 21 58 2.8 16 40 2.5 20 40 2.0 18 19 1.1 19 20 1.1 22 20 0.9 21 19 0.9 22 16 0.7 19 13 0.7 20 11 0.6 22 11 0.5 in.21 7 0.3 22 7 0.3 22 7 0.3 22 7 0.3 21 3 0.1 PCT .922 .833 .821 .788 IN AVG
Carter, Atl. Dangerfield, Min. Sabally, Dal. Jones, N.Y. Allemand, Ind. Cooper, L.A. Harris, Dal. Magbegor, Sea. Willoughby, N.Y. Hebard, Chi. Leslie, Was. Ddom, N.Y. Charles, Ct. Shook, N.Y. Herbert Harrigan, Walker, N.Y. Holmes, N.Y. Alarie, Dal. Mompremier, Ct. Doyle, Ind. FIELD GOAL PCT. Carter, Atl. Dangerfield, Min. Jones, N.Y. Sabally, Dal. STEALS PER GAME Jones, N.Y. Allemand, Ind.	16 121 12 12 12 12 12 12 12 12 12 12 12 12	06 55 4 59 67 75 69 63 61 22 551 26 555 14 62 19 339 35 58 9 38 12 48 20 40 22 32 14 30 5 22 9 24 10 20 8 10 2 FGA 224 263 171 182 G STI 60 28	279 341 1 222 188 188 139 144 128 105 1121 113 81 79 56 59 48 27 PCT 471 404 368	17.4 Sabally, Dal. 6.2 Allemand, Ind. 13.9 Jones, N.Y. 10.8 Hebard, Chi. 8.5 Mompremier, Ct. 7.0 Leslie, Was. 6.8 Alarie, Dal. 6.5 Shook, N.Y. 5.8 Holmes, N.Y. 5.7 Charles, Ct. 5.5 Magbegor, Sea. 5.5 Willoughby, N.Y. 5.4 Herbert Harrigan 4.1 Odom, N.Y. 3.8 Carter, Atl. 3.3 Dangerfield, Min. 2.9 Walker, N.Y. 2.7 Harris, Dal. 2.3 Cooper, L.A. 1.5 Doyle, Ind. 3-PT FIELD GOAL PCT. Allemand, Ind. Leslie, Was. Harris, Dal. Dangerfield, Min. BLOCKS PER GAME Sabally, Dal. Alarie, Dal.	16 22 20 20 21 19 22 20 19 21 22 20 19 12 22 16 21 18 21 20 18 21 20 18 3FG 3GA 44 92 17 47 19 56 34 102 G BB 16 22 G BB 16 22	41 83 8 92 18 63 18 68 32 38 15 42 23 40 15 41 15 36 23 31 25 29 15 38 14 34 16 8 28 5 36 11 16 0 26 2 18 3 12 PCT .478 .362 .339 .333	124 7.8 100 4.5 E 81 4.1 86 3.9 70 3.3 57 3.0 63 2.9 56 2.8 51 2.7 54 2.6 54 2.5 53 2.4 48 2.3 36 2.3 41 2.0 27 1.5 26 1.2 20 1.0 15 0.8 FREE THROW PC Dangerfield, M Sabally, Dal. Willoughby, N Carter, Atl. Jones, N.Y. MINUTES PER Allemand, In Dangerfield, In Dangerfi	Allemand, Ind. Dangerfield, Min. Carter, Atl. Harris, Dal. Sabally, Dal. Jones, N.Y. Cooper, L.A. Doyle, Ind. Leslie, Was. Willoughby, N.Y. Charles, Ct. Odom, N.Y. Holmes, N.Y. Shook, N.Y. Alarie, Dal. derbert Harrigan, M. Walker, N.Y. Hebard, Chi. Magbegor, Sea. Mompremier, Ct. T. FT FTA Min. 59 64 75 86 M.Y. 35 42 55 67 63 80 GAME G M. Min. 21 622 Min. 21 622	22 128 5.8 21 75 3.6 16 55 3.4 21 58 2.8 16 40 2.5 20 45 2.3 20 40 2.0 18 19 1.1 19 20 1.1 22 20 0.9 21 19 0.9 22 16 0.7 19 13 0.7 20 11 0.6 22 11 0.5 in.21 7 0.3 22 7 0.3 22 7 0.3 21 3 0.1 PCT .922 .873 .833 .821 .788 IN AVG 16 32.6 9 30.0
Carter, Atl. Dangerfield, Min. Sabally, Dal. Jones, N.Y. Allemand, Ind. Cooper, L.A. Harris, Dal. Magbegor, Sea. Willoughby, N.Y. Hebard, Chi. Leslie, Was. Ddom, N.Y. Charles, Ct. Shook, N.Y. Herbert Harrigan, Walker, N.Y. Holmes, N.Y. Alarie, Dal. Mompremier, Ct. Doyle, Ind. FIELD GOAL PCT. Carter, Atl. Dangerfield, Min. Jones, N.Y. Sabally, Dal. STEALS PER GAME Jones, N.Y. Allemand, Ind. Carter, Atl.	16 121 12 12 12 12 12 12 12 12 12 12 12 12	06 55 4 59 67 75 699 63 61 22 55 1 26 55 14 62 19 39 35 58 9 38 12 48 20 40 22 32 14 30 5 22 9 24 10 20 8 171 182 G STI 00 28 22 22 5 6 14	279 341 1 222 216 188 139 144 125 105 121 113 81 79 59 48 27 PCT .473 471 .404 .368 AVG 1.14 0.88	17.4 Sabally, Dal. 6.2 Allemand, Ind. 13.9 Jones, N.Y. 10.8 Hebard, Chi. 8.5 Mompremier, Ct. 7.0 Leslie, Was. 6.8 Alarie, Dal. 6.5 Shook, N.Y. 5.8 Holmes, N.Y. 5.7 Charles, Ct. 5.5 Magbegor, Sea. 5.5 Willoughby, N.Y. 5.4 Herbert Harrigan 4.1 Odom, N.Y. 3.8 Carter, Atl. 3.3 Dangerfield, Min. 2.9 Walker, N.Y. 2.7 Harris, Dal. 2.3 Cooper, L.A. 1.5 Doyle, Ind. 3-PT FIELD GOAL PCT. Allemand, Ind. Leslie, Was. Harris, Dal. Dangerfield, Min. BLOCKS PER GAME Sabally, Dal. Alarie, Dal. Magbegor, Sea.	16 22 20 22 21 19 22 20 19 21 22 22 , Min21 22 16 21 18 3FG 3GA 44 92 17 47 19 56 34 102 G BI 16 22 22 22 22 33 44 92 34 102	41 83 8 92 18 63 32 38 15 42 23 40 15 41 15 36 23 31 125 29 15 38 14 34 16 8 28 5 36 11 16 0 26 2 18 3 12 PCT .478 .339 .333	124 7.8 100 4.5 E 81 4.1 86 3.9 70 3.3 57 3.0 63 2.9 56 2.8 51 2.7 54 2.6 54 2.5 53 2.4 48 2.3 36 2.3 41 2.0 27 1.5 26 1.2 20 1.0 15 0.8 FREE THROW PC Dangerfield, M Sabally, Dal Willoughby, N Carter, Atl. Jones, N.Y. MINUTES PER Allemand, I Dangerfield, Sabally, Dal	Allemand, Ind. Dangerfield, Min. Carter, Atl. Harris, Dal. Sabally, Dal. Jones, N.Y. Cooper, L.A. Doyle, Ind. Leslie, Was. Willoughby, N.Y. Charles, Ct. Odom, N.Y. Holmes, N.Y. Shook, N.Y. Alarie, Dal. Herbert Harrigan, M. Walker, N.Y. Hebard, Chi. Magbegor, Sea. Mompremier, Ct. T. FT FTA din. 59 64 Ty. 35 42 Ty. 63 80 GAME G M. GAME G M. Min. 21 62 45 Min. 21 64	22 128 5.8 21 75 3.6 16 55 3.4 21 58 2.8 16 40 2.5 20 45 2.3 20 40 2.0 18 19 1.1 19 20 1.1 22 20 0.9 21 19 0.9 22 16 0.7 19 13 0.7 20 11 0.6 22 11 0.5 in.21 7 0.3 22 7 0.3 22 7 0.3 21 3 0.1 PCT .922 .833 .821 .788 IN AVG 16 32.6 9 30.0 51 28.2
Carter, Atl. Dangerfield, Min. Sabally, Dal. Jones, N.Y. Allemand, Ind. Cooper, L.A. Harris, Dal. Magbegor, Sea. Willoughby, N.Y. Hebard, Chi. Leslie, Was. Ddom, N.Y. Herbert Harrigan, Walker, N.Y. Holmes, N.Y. Alarie, Dal. Mompremier, Ct. Doyle, Ind. FIELD GOAL PCT. Carter, Atl. Dangerfield, Min. Jones, N.Y. Sabally, Dal. STEALS PER GAME Jones, N.Y. Allemand, Ind. Carter, Atl. Dangerfield, Min. Jones, N.Y. Allemand, Ind. Carter, Atl. Dangerfield, Min. Jones, N.Y. Allemand, Ind. Carter, Atl. Dangerfield, Min.	16 121 12 12 12 12 12 12 12 12 12 12 12 12	06 55 4 59 67 75 69 63 61 22 551 26 555 14 62 19 339 35 58 9 38 12 48 20 48 20 20 8 10 2 FGA 224 263 171 182 G STI 20 28 21 21 21 22 25 61 28 21 28 21 28 28 29 29 20 20 20 21 20 20 20 20 20 20 20 20 20 20 20 20 20	279 341 1 222 216 188 139 143 144 128 125 105 121 113 81 79 56 59 48 27 PCT .473 471 .404 .368	17.4 Sabally, Dal. 6.2 Allemand, Ind. 13.9 Jones, N.Y. 10.8 Hebard, Chi. 8.5 Mompremier, Ct. 7.0 Leslie, Was. 6.8 Alarie, Dal. 6.5 Shook, N.Y. 5.8 Holmes, N.Y. 5.7 Charles, Ct. 5.5 Willoughby, N.Y. 5.4 Herbert Harrigan 4.1 Odom, N.Y. 3.8 Carter, Atl. 3.3 Dangerfield, Min. 2.9 Walker, N.Y. 2.7 Harris, Dal. 2.3 Cooper, L.A. 1.5 Doyle, Ind. 3-PT FIELD GOAL PCT. Allemand, Ind. Leslie, Was. Harris, Dal. Dangerfield, Min. BLOCKS PER GAME Sabally, Dal. Alarie, Dal. Magbegor, Sea. Mompremier, Ct.	16 22 20 22 21 19 22 20 19 21 22 20 , Min21 22 16 21 18 21 20 18 3FG 3GA 44 92 17 47 19 56 34 102 G BI 16 : 22 : 22 : 21 1:	41 83 8 92 18 63 18 68 32 38 15 42 23 40 15 41 15 36 23 31 25 29 15 38 14 34 16 8 28 5 36 11 16 0 26 2 18 3 12 PCT .478 .362 .339 .333	124 7.8 100 4.5 E 81 4.1 86 3.9 70 3.3 57 3.0 63 2.9 56 2.8 51 2.7 54 2.6 54 2.5 53 2.4 48 2.3 50 2.3 36 2.3 41 2.0 E 27 1.5 26 1.2 20 1.0 15 0.8 FREE THROW PC Dangerfield, M Sabally, Dal. Willoughby, Dal. Willoughby, M.Y. MINUTES PER Allemand, In Dangerfield, Sabally, Dal. Carter, Atl. Sabally, Dal. Carter, Atl. Carter, Atl. Carter, Atl.	Allemand, Ind. Dangerfield, Min. Carter, Atl. Harris, Dal. Sabally, Dal. Jones, N.Y. Cooper, L.A. Doyle, Ind. Leslie, Was. Willoughby, N.Y. Charles, Ct. Odom, N.Y. Holmes, N.Y. Shook, N.Y. Alarie, Dal. Herbert Harrigan, M. Walker, N.Y. Hebard, Chi. Magbegor, Sea. Mompremier, Ct. TT. FT FTA In. 59 64 75 86 N.Y. 35 42 55 67 63 80 GAME G M. Min. 21 62: 16 44 16 40	22 128 5.8 21 75 3.6 16 55 3.4 21 58 2.8 16 40 2.5 20 45 2.3 20 40 2.0 18 19 1.1 19 20 1.1 22 20 0.9 21 19 0.9 21 19 0.9 22 16 0.7 19 13 0.7 20 11 0.6 22 11 0.5 in.21 7 0.3 18 6 0.3 22 7 0.3 21 7 0.3 21 3 0.1 PCT .922 .833 .821 .788 IN AVG 16 32.6 9 30.0 51 28.2 6 25.4
Carter, Atl. Dangerfield, Min. Sabally, Dal. Jones, N.Y. Allemand, Ind. Cooper, L.A. Harris, Dal. Magbegor, Sea. Willoughby, N.Y. Hebard, Chi. Leslie, Was. Ddom, N.Y. Charles, Ct. Shook, N.Y. Herbert Harrigan, Walker, N.Y. Holmes, N.Y. Alarie, Dal. Mompremier, Ct. Doyle, Ind. FIELD GOAL PCT. Carter, Atl. Dangerfield, Min. Jones, N.Y. Sabally, Dal. STEALS PER GAME Jones, N.Y. Allemand, Ind. Carter, Atl. Dangerfield, Min. Jonegfield, Min. Jones, N.Y. Allemand, Ind. Carter, Atl. Dangerfield, Min. Jonegerfield, Min.	16 121 12 12 12 12 12 12 12 12 12 12 12 12	06 55 4 59 67 75 69 63 61 22 551 26 555 14 62 19 339 35 58 9 38 12 48 20 48 20 20 21 20 8 10 22 FGA 224 263 171 182 G STI 20 28 21 48 21 182	279 341 1 222 216 188 139 144 128 125 105 121 13 81 79 56 59 487 PCT 473 471 404 368 AVG 1.40 1.14 0.88 0.86	17.4 Sabally, Dal. 6.2 Allemand, Ind. 13.9 Jones, N.Y. 10.8 Hebard, Chi. 8.5 Mompremier, Ct. 7.0 Leslie, Was. 6.8 Alarie, Dal. 6.5 Shook, N.Y. 5.8 Holmes, N.Y. 5.7 Charles, Ct. 5.5 Magbegor, Sea. 5.5 Willoughby, N.Y. 4 Herbert Harrigan 4.1 Odom, N.Y. 3.8 Carter, Atl. 3.3 Dangerfield, Min. 2.9 Walker, N.Y. 2.7 Harris, Dal. 2.3 Cooper, L.A. 1.5 Doyle, Ind. 3-PT FIELD GOAL PCT. Allemand, Ind. Leslie, Was. Harris, Dal. Dangerfield, Min. BLOCKS PER GAME Sabally, Dal. Alarie, Dal. Magbegor, Sea. Mompremier, Ct. Shook, N.Y.	16 22 20 22 21 19 22 20 19 21 22 20 19 21 22 21 16 21 18 21 20 18 3FG 3GA 44 92 17 47 19 56 34 102 G BB 16 : 22 : 22 : 22 : 21 : 20 :	41 83 8 92 18 63 18 68 32 38 15 42 23 40 15 41 15 36 23 31 25 29 15 38 14 34 16 8 28 5 36 11 16 0 26 2 18 3 12 PCT .478 .362 .339 .333	124 7.8 100 4.5 E 81 4.1 86 3.9 70 3.3 57 3.0 63 2.9 56 2.8 51 2.7 54 2.6 54 2.5 53 2.4 48 2.3 50 2.3 36 2.3 41 2.0 E 27 1.5 26 1.2 20 1.0 15 0.8 FREE THROW PC Dangerfield, M Sabally, Dal. Willoughby, N Carter, Atl. Jones, N.Y. MINUTES PER Allemand, IT Dangerfield, Sabally, Dal Carter, Atl. Leslie, Was.	Allemand, Ind. Dangerfield, Min. Carter, Atl. Harris, Dal. Sabally, Dal. Jones, N.Y. Cooper, L.A. Doyle, Ind. Leslie, Was. Willoughby, N.Y. Charles, Ct. Odom, N.Y. Holmes, N.Y. Shook, N.Y. Alarie, Dal. Berbert Harrigan, M. Walker, N.Y. Hebard, Chi. Magbegor, Sea. Mompremier, Ct. CT. FT FTA fin. 59 64 75 86 N.Y. 35 42 55 67 63 80 GAME G M. Min. 21 624 16 44 16 44 16 44 16 44 16 44 16 44 16 44 16 44 16 44 16 44	22 128 5.8 21 75 3.6 16 55 3.4 21 58 2.8 16 40 2.5 20 45 2.3 20 40 2.0 18 19 1.1 19 20 1.1 22 20 0.9 21 19 0.9 22 16 0.7 19 13 0.7 20 11 0.6 22 11 0.5 in.21 7 0.3 22 7 0.3 22 7 0.3 21 3 0.1 PCT 922 .872 .833 .821 .788 IN AVG 16 32.6 9 30.0 51 28.2 6 25.4 12 21.7
Carter, Atl. Dangerfield, Min. Sabally, Dal. Jones, N.Y. Allemand, Ind. Cooper, L.A. Harris, Dal. Magbegor, Sea. Willoughby, N.Y. Hebard, Chi. Leslie, Was. Ddom, N.Y. Charles, Ct. Shook, N.Y. Herbert Harrigan, Walker, N.Y. Alarie, Dal. Mompremier, Ct. Doyle, Ind. FIELD GOAL PCT. Carter, Atl. Dangerfield, Min. Jones, N.Y. Sabally, Dal. STEALS PER GAME Jones, N.Y. Allemand, Ind. Carter, Atl. Dangerfield, Min. Harris, Dal. Sabally, Dal.	16 121 12 12 12 12 12 12 12 12 12 12 12 12	06 55 4 59 67 75 69 63 61 22 55 1 26 55 14 62 19 339 35 58 9 38 12 48 20 40 22 32 14 30 5 22 9 24 10 20 8 10 2 FGA 224 263 171 182 G STI 80 28 6 14 18 18 18 18 18	279 341 1 222 216 188 139 144 128 105 121 113 81 79 56 59 48 27 PCT 473 471 404 368 AVG 1.14 0.88 0.86 0.86 0.86	17.4 Sabally, Dal. 6.2 Allemand, Ind. 13.9 Jones, N.Y. 10.8 Hebard, Chi. 8.5 Mompremier, Ct. 7.0 Leslie, Was. 6.8 Alarie, Dal. 6.5 Shook, N.Y. 5.8 Holmes, N.Y. 5.7 Charles, Ct. 5.5 Magbegor, Sea. 5.5 Willoughby, N.Y. 5.4 Herbert Harrigan 4.1 Odom, N.Y. 3.8 Carter, Atl. 3.3 Dangerfield, Min. 2.9 Walker, N.Y. 2.7 Harris, Dal. 2.3 Cooper, L.A. 1.5 Doyle, Ind. 3-PT FIELD GOAL PCT. Allemand, Ind. Leslie, Was. Harris, Dal. Dangerfield, Min. BLOCKS PER GAME Sabally, Dal. Alarie, Dal. Magbegor, Sea. Mompremier, Ct. Shook, N.Y. Jones, N.Y.	16 22 20 20 21 19 22 20 19 21 22 22 , Min21 28 16 21 20 18 3FG 3GA 44 92 17 47 19 56 34 102 G BI 16 22 21 20 21 20 21 20 21 22 21 20 20	41 83 8 92 18 63 18 68 32 38 15 42 23 40 15 41 15 36 23 31 25 29 15 38 14 34 16 8 28 5 36 11 16 0 26 2 18 3 12 PCT .478 .339 .333 .339 .333	124 7.8 100 4.5 E 81 4.1 86 3.9 70 3.3 57 3.0 63 2.9 56 2.8 51 2.7 54 2.6 54 2.5 53 2.4 48 2.3 36 2.3 41 2.0 27 1.5 26 1.2 20 1.0 15 0.8 FREE THROW PC Dangerfield, M Sabally, Dal. Willoughby, N Carter, Atl. Jones, N.Y. MINUTES PER Allemand, In Dangerfield, Sabally, Dal Carter, Atl. Leslie, Was Jones, N.Y.	Allemand, Ind. Dangerfield, Min. Carter, Atl. Harris, Dal. Sabally, Dal. Jones, N.Y. Cooper, L.A. Doyle, Ind. Leslie, Was. Willoughby, N.Y. Charles, Ct. Odom, N.Y. Holmes, N.Y. Shook, N.Y. Alarie, Dal. Herbert Harrigan, M. Walker, N.Y. Hebard, Chi. Magbegor, Sea. Mompremier, Ct. T. FT FTA din. 59 64 T.Y. 35 42 T. 63 80 GAME G M. Min. 21 624 Min. 21 62	22 128 5.8 21 75 3.6 16 55 3.4 21 58 2.8 16 40 2.5 20 45 2.3 20 40 2.0 18 19 1.1 19 20 1.1 22 20 0.9 21 19 0.9 22 16 0.7 19 13 0.7 20 11 0.6 22 11 0.5 in.21 7 0.3 22 7 0.3 22 7 0.3 21 3 0.1 PCT .922 .833 .821 .788 IN AVG 16 32.6 9 30.0 51 28.2 6 25.4 12 21.7 28 21.4
Carter, Atl. Dangerfield, Min. sabally, Dal. Jones, N.Y. Allemand, Ind. Cooper, L.A. Harris, Dal. Magbegor, Sea. Willoughby, N.Y. Hebard, Chi. Leslie, Was. Ddom, N.Y. Charles, Ct. Shook, N.Y. Herbert Harrigan, Walker, N.Y. Holmes, N.Y. Alarie, Dal. Mompremier, Ct. Doyle, Ind. FIELD GOAL PCT. Carter, Atl. Dangerfield, Min. Jones, N.Y. Sabally, Dal. STEALS PER GAME Jones, N.Y. Allemand, Ind. Carter, Atl. Dangerfield, Min. Harris, Dal. Sabally, Dal. Charles, Ct.	16 121 12 12 12 12 12 12 12 12 12 12 12 12	06 55 4 59 67 75 69 63 61 22 551 26 555 14 62 19 339 35 58 9 38 12 48 20 48 20 28 22 14 30 5 22 9 10 2 FGA 263 171 182 G STI 182 G STI 182 G STI 181 182 G STI 181 181 181 181 181 181 181	279 341 1 222 216 188 139 143 144 128 125 105 121 113 81 79 56 59 48 27 PCT .473 471 .404 .368 . AVG 1.140 .1.14 0.886 0.86 0.86 0.861 0.76	17.4 Sabally, Dal. 6.2 Allemand, Ind. 13.9 Jones, N.Y. 10.8 Hebard, Chi. 8.5 Mompremier, Ct. 7.0 Leslie, Was. 6.8 Alarie, Dal. 6.5 Shook, N.Y. 5.8 Holmes, N.Y. 5.7 Charles, Ct. 5.5 Willoughby, N.Y. 5.4 Herbert Harrigan 4.1 Odom, N.Y. 3.8 Carter, Atl. 3.3 Dangerfield, Min. 2.9 Walker, N.Y. 2.7 Harris, Dal. 2.3 Cooper, L.A. 1.5 Doyle, Ind. 3-PT FIELD GOAL PCT. Allemand, Ind. Leslie, Was. Harris, Dal. Dangerfield, Min. BLOCKS PER GAME Sabally, Dal. Alarie, Dal. Magbegor, Sea. Mompremier, Ct. Shook, N.Y. Jones, N.Y. Herbert Harrigan, Min	16 22 20 22 21 19 22 20 19 21 22 20 , Min21 22 16 21 18 21 20 18 3FG 3GA 44 92 17 47 19 56 34 102 G BI 16 22 21 21 20 20 . 21	41 83 8 92 18 63 18 68 32 38 15 42 23 40 15 41 15 36 23 31 25 29 15 38 14 34 16 8 28 5 36 11 16 0 26 2 18 3 12 PCT .478 .362 .339 .333 .333	124 7.8 100 4.5 E 81 4.1 86 3.9 70 3.3 57 3.0 63 2.9 56 2.8 51 2.7 54 2.6 54 2.5 53 2.4 48 2.3 50 2.3 36 2.3 41 2.0 E 27 1.5 26 1.2 20 1.0 15 0.8 FREE THROW PC Dangerfield, M Sabally, Dal. Willoughby, N Carter, Atl. Jones, N.Y. MINUTES PER Allemand, In Dangerfield, M Sabally, Dal Carter, Atl. Leslie, Was. Jones, N.Y. Odom, N.Y.	Allemand, Ind. Dangerfield, Min. Carter, Atl. Harris, Dal. Sabally, Dal. Jones, N.Y. Cooper, L.A. Doyle, Ind. Leslie, Was. Willoughby, N.Y. Charles, Ct. Odom, N.Y. Shook, N.Y. Alarie, Dal. Herbert Harrigan, M. Walker, N.Y. Hebard, Chi. Magbegor, Sea. Mompremier, Ct. TT. FT FTA In. 59 64 75 86 I.Y. 35 42 55 67 63 80 GAME G M. Min. 21 622 I. Min. 21 624 20 44	22 128 5.8 21 75 3.6 16 55 3.4 21 58 2.8 16 40 2.5 20 45 2.3 20 40 2.0 18 19 1.1 19 20 1.1 22 20 0.9 21 19 0.9 22 16 0.7 19 13 0.7 20 11 0.6 22 11 0.5 in.21 7 0.3 22 7 0.3 21 7 0.3 22 7 0.3 21 3 0.1 PCT .922 .872 .833 .821 .788 IN AVG 16 32.6 9 30.0 51 28.2 6 25.4 12 21.7 28 21.4 53 20.6
Carter, Atl. Dangerfield, Min. sabally, Dal. Jones, N.Y. Allemand, Ind. Cooper, L.A. Harris, Dal. Magbegor, Sea. Willoughby, N.Y. Hebard, Chi. Leslie, Was. Ddom, N.Y. Charles, Ct. Shook, N.Y. Herbert Harrigan, Walker, N.Y. Holmes, N.Y. Alarie, Dal. Mompremier, Ct. Doyle, Ind. FIELD GOAL PCT. Carter, Atl. Dangerfield, Min. Jones, N.Y. Sabally, Dal. STEALS PER GAME Jones, N.Y. Allemand, Ind. Carter, Atl. Dangerfield, Min. Jangerfield, Min. Jangerfield, Min. Larter, Atl. Langerfield, Min. Larter, Atl. Langerfield, Min. Larter, Atl. Langerfield, Min. Larter, Dal. Sabally, Dal. Charles, Ct. Ddom, N.Y.	16 121 12 12 12 12 12 12 12 12 12 12 12 12	06 55 4 59 6 7 75 6 9 63 6 1 22 5 5 1 26 5 5 1 4 6 2 19 3 9 3 5 8 9 3 8 12 4 8 20 4 8 20 2 14 3 0 5 2 2 9 2 4 10 2 0 8 1 1 1 8 2 G STI 0 2 8 1 1 1 8 1 1 8 1 1 8 1 1 8 1 1 8 1 1 1 8 1 1 1 8 1 1 1 8 1 1 1 8 1 1 1 8 1 1 1 8	279 341 1 222 216 188 139 144 128 105 121 113 81 79 56 59 47 81 471 404 368 AVG 1.14 0.88 0.86 0.86 0.86 0.86 0.86	17.4 Sabally, Dal. 6.2 Allemand, Ind. 13.9 Jones, N.Y. 10.8 Hebard, Chi. 8.5 Mompremier, Ct. 7.0 Leslie, Was. 6.8 Alarie, Dal. 6.5 Shook, N.Y. 5.8 Holmes, N.Y. 5.7 Charles, Ct. 5.5 Milloughby, N.Y. 5.4 Herbert Harrigan 4.1 Odom, N.Y. 3.8 Carter, Atl. 3.3 Dangerfield, Min. 2.9 Walker, N.Y. 2.7 Harris, Dal. 2.3 Cooper, L.A. 1.5 Doyle, Ind. 3-PT FIELD GOAL PCT. Allemand, Ind. Leslie, Was. Harris, Dal. Dangerfield, Min. BLOCKS PER GAME Sabally, Dal. Alarie, Dal. Magbegor, Sea. Mompremier, Ct. Shook, N.Y. Jones, N.Y. Herbert Harrigan, Min Allemand, Ind.	16 22 20 22 21 19 22 20 19 21 22 22 16 21 18 21 20 18 21 21 20 6 34 44 92 17 47 19 56 34 102 G BI 16 22 22 21 21 20 20 20 20 21 21 20 20 20 20 21 21	41 83 8 92 18 63 18 68 32 38 15 42 23 40 15 41 15 36 23 31 25 29 15 38 14 34 16 8 28 5 36 11 16 0 26 2 18 3 12 PCT .478 .362 .339 .333 LK AVG 14 0.88 19 0.86 16 0.73 3 0.62 10 0.50 9 0.43 9 9 0.43	124 7.8 100 4.5 E 81 4.1 86 3.9 70 3.3 57 3.0 63 2.9 56 2.8 51 2.7 54 2.6 54 2.5 53 2.4 48 2.3 50 2.3 36 2.3 41 2.0 E 27 1.5 26 1.2 20 1.0 15 0.8 FREE THROW PC Dangerfield, M Sabally, Dal. Willoughby, N Carter, Atl. Jones, N.Y. MINUTES PER Allemand, IT Dangerfield, Sabally, Dal. Carter, Atl. Lones, N.Y. Leslie, Was. Jones, N.Y. Cdom, N.Y. Harris, Dal.	Allemand, Ind. Dangerfield, Min. Carter, Atl. Harris, Dal. Sabally, Dal. Jones, N.Y. Cooper, L.A. Doyle, Ind. Leslie, Was. Willoughby, N.Y. Charles, Ct. Odom, N.Y. Holmes, N.Y. Shook, N.Y. Alarie, Dal. Jerbert Harrigan, M. Walker, N.Y. Hebard, Chi. Magbegor, Sea. Mompremier, Ct. CT. FT FTA fin. 59 64 75 86 N.Y. 35 42 55 67 63 80 GAME G M. Min. 21 62: 16 40 19 4: 20 4: 21 4:	22 128 5.8 21 75 3.6 16 55 3.4 21 58 2.8 16 40 2.5 20 40 2.0 18 19 1.1 19 20 1.1 22 20 0.9 21 19 0.9 22 16 0.7 19 13 0.7 20 11 0.6 22 11 0.5 in.21 7 0.3 22 7 0.3 22 7 0.3 21 3 0.1 PCT 922 .872 .833 .821 .788 IN AVG 16 32.6 9 30.0 51 28.2 6 25.4 12 21.7 28 21.4 55 3 20.6 12 19.6
Carter, Atl. Dangerfield, Min. sabally, Dal. Jones, N.Y. Allemand, Ind. Cooper, L.A. Harris, Dal. Magbegor, Sea. Willoughby, N.Y. Hebard, Chi. Leslie, Was. Ddom, N.Y. Charles, Ct. Shook, N.Y. Herbert Harrigan, Walker, N.Y. Holmes, N.Y. Alarie, Dal. Mompremier, Ct. Doyle, Ind. FIELD GOAL PCT. Carter, Atl. Dangerfield, Min. Jones, N.Y. Sabally, Dal. STEALS PER GAME Jones, N.Y. Allemand, Ind. Carter, Atl. Dangerfield, Min. Harris, Dal. Sabally, Dal. Carters, Dal. Sabally, Dal. Charles, Ct. Odom, N.Y. Willoughby, N.Y.	16 121 12 12 12 12 12 12 12 12 12 12 12 12	06 55 4 59 6 7 75 6 9 63 6 1 22 5 5 1 26 5 5 1 46 6 2 19 3 9 35 5 8 9 3 8 12 4 8 20 4 4 0 22 3 2 14 3 0 5 2 2 2 4 1 0 2 7 6 8 1 1 8 2 6 5 1 4 1 1 8 1 1 8 1 1 1 6 1 1 1 6 1 2 1 5 2 1 5	279 341 1 222 216 188 139 144 128 105 105 121 113 81 79 56 59 48 27 PCT 473 471 404 368 0.86 0.88 0.86 0.881 0.76 0.68	17.4 Sabally, Dal. 6.2 Allemand, Ind. 13.9 Jones, N.Y. 10.8 Hebard, Chi. 8.5 Mompremier, Ct. 7.0 Leslie, Was. 6.8 Alarie, Dal. 6.5 Shook, N.Y. 5.8 Holmes, N.Y. 5.7 Charles, Ct. 5.5 Magbegor, Sea. 5.5 Willoughby, N.Y. 5.4 Herbert Harrigan 4.1 Odom, N.Y. 3.8 Carter, Atl. 3.3 Dangerfield, Min. 2.9 Walker, N.Y. 2.7 Harris, Dal. 2.3 Cooper, L.A. 1.5 Doyle, Ind. 3-PT FIELD GOAL PCT. Allemand, Ind. Leslie, Was. Harris, Dal. Dangerfield, Min. BLOCKS PER GAME Sabally, Dal. Alarie, Dal. Magbegor, Sea. Mompremier, Ct. Shook, N.Y. Jones, N.Y. Herbert Harrigan, Min Allemand, Ind. Leslie, Was.	16 22 20 22 21 19 22 20 19 21 22 22 16 21 18 21 20 18 21 21 20 6 34 44 92 17 47 19 56 34 102 G BI 16 22 22 21 21 20 20 20 20 21 21 20 20 20 20 21 21	41 83 8 92 18 63 18 68 32 38 15 42 23 40 15 41 15 36 23 31 25 29 15 38 14 34 16 8 28 5 36 11 16 8 28 5 36 11 25 2 18 3 12 PCT .478 .339 .333 .333	124 7.8 100 4.5 E 81 4.1 86 3.9 70 3.3 57 3.0 63 2.9 56 2.8 51 2.7 54 2.6 54 2.5 53 2.4 48 2.3 36 2.3 41 2.0 27 1.5 26 1.2 20 1.0 15 0.8 FREE THROW PC Dangerfield, Machally, Dal. Willoughby, N. Carter, Atl. Jones, N.Y. MINUTES PER Allemand, In Dangerfield, Sabally, Dal. Carter, Atl. Leslie, Was. Jones, N.Y. Odom, N.Y. Harris, Dal. Charles, Ct.	Allemand, Ind. Dangerfield, Min. Carter, Atl. Harris, Dal. Sabally, Dal. Jones, N.Y. Cooper, L.A. Doyle, Ind. Leslie, Was. Willoughby, N.Y. Charles, Ct. Odom, N.Y. Holmes, N.Y. Shook, N.Y. Alarie, Dal. Gerbert Harrigan, M. Walker, N.Y. Hebard, Chi. Magbegor, Sea. Mompremier, Ct. T. FT FTA Gin. 59 64 75 86 GAME G M. Min. 21 629 GAME G M. Min. 220	22 128 5.8 21 75 3.6 16 55 3.4 21 58 2.8 16 40 2.5 20 45 2.3 20 40 2.0 18 19 1.1 19 20 1.1 22 20 0.9 21 19 0.9 22 16 0.7 19 13 0.7 20 11 0.6 22 11 0.5 in.21 7 0.3 22 7 0.3 22 7 0.3 22 7 0.3 21 3 0.1 PCT .922 .873 .833 .821 .788 IN AVG 16 32.6 9 30.0 51 28.2 6 25.4 12 21.7 28 21.4 55 20.6 17.9
Carter, Atl. Dangerfield, Min. sabally, Dal. Jones, N.Y. Allemand, Ind. Cooper, L.A. Harris, Dal. Magbegor, Sea. Willoughby, N.Y. Hebard, Chi. Leslie, Was. Ddom, N.Y. Charles, Ct. Shook, N.Y. Herbert Harrigan, Walker, N.Y. Holmes, N.Y. Alarie, Dal. Mompremier, Ct. Doyle, Ind. FIELD GOAL PCT. Carter, Atl. Dangerfield, Min. Jones, N.Y. Sabally, Dal. STEALS PER GAME Jones, N.Y. Allemand, Ind. Carter, Atl. Dangerfield, Min. Jangerfield, Min. Jangerfield, Min. Larter, Atl. Langerfield, Min. Larter, Atl. Langerfield, Min. Larter, Atl. Langerfield, Min. Larter, Dal. Sabally, Dal. Charles, Ct. Ddom, N.Y.	16 121 12 12 12 12 12 12 12 12 12 12 12 12	06 55 4 59 6 7 75 6 9 63 6 1 22 5 5 1 26 5 5 1 46 6 2 19 3 9 35 5 8 9 3 8 12 4 8 20 4 4 0 22 3 2 14 3 0 5 2 2 2 4 1 0 2 7 6 8 1 1 8 2 6 5 1 4 1 1 8 1 1 8 1 1 1 6 1 1 1 6 1 2 1 5 2 1 5	279 341 1 222 216 188 139 144 128 105 121 113 81 79 56 59 47 81 471 404 368 AVG 1.14 0.88 0.86 0.86 0.86 0.86 0.86	17.4 Sabally, Dal. 6.2 Allemand, Ind. 13.9 Jones, N.Y. 10.8 Hebard, Chi. 8.5 Mompremier, Ct. 7.0 Leslie, Was. 6.8 Alarie, Dal. 6.5 Shook, N.Y. 5.8 Holmes, N.Y. 5.7 Charles, Ct. 5.5 Milloughby, N.Y. 5.4 Herbert Harrigan 4.1 Odom, N.Y. 3.8 Carter, Atl. 3.3 Dangerfield, Min. 2.9 Walker, N.Y. 2.7 Harris, Dal. 2.3 Cooper, L.A. 1.5 Doyle, Ind. 3-PT FIELD GOAL PCT. Allemand, Ind. Leslie, Was. Harris, Dal. Dangerfield, Min. BLOCKS PER GAME Sabally, Dal. Alarie, Dal. Magbegor, Sea. Mompremier, Ct. Shook, N.Y. Jones, N.Y. Herbert Harrigan, Min Allemand, Ind.	16 22 20 22 21 19 22 20 19 21 22 22 16 21 18 21 20 18 21 21 20 6 34 44 92 17 47 19 56 34 102 G BI 16 22 22 21 21 20 20 20 20 21 21 20 20 20 20 21 21	41 83 8 92 18 63 18 68 32 38 15 42 23 40 15 41 15 36 23 31 25 29 15 38 14 34 16 8 28 5 36 11 16 0 26 2 18 3 12 PCT .478 .362 .339 .333 LK AVG 14 0.88 19 0.86 16 0.73 3 0.62 10 0.50 9 0.43 9 9 0.43	124 7.8 100 4.5 E 81 4.1 86 3.9 70 3.3 57 3.0 63 2.9 56 2.8 51 2.7 54 2.6 54 2.5 53 2.4 48 2.3 50 2.3 36 2.3 41 2.0 E 27 1.5 26 1.2 20 1.0 15 0.8 FREE THROW PC Dangerfield, M Sabally, Dal. Willoughby, N Carter, Atl. Jones, N.Y. MINUTES PER Allemand, IT Dangerfield, Sabally, Dal. Carter, Atl. Lones, N.Y. Leslie, Was. Jones, N.Y. Cdom, N.Y. Harris, Dal.	Allemand, Ind. Dangerfield, Min. Carter, Atl. Harris, Dal. Sabally, Dal. Jones, N.Y. Cooper, L.A. Doyle, Ind. Leslie, Was. Willoughby, N.Y. Charles, Ct. Odom, N.Y. Holmes, N.Y. Shook, N.Y. Alarie, Dal. Gerbert Harrigan, M. Walker, N.Y. Hebard, Chi. Magbegor, Sea. Mompremier, Ct. T. FT FTA Gin. 59 64 75 86 GAME G M. Min. 21 629 GAME G M. Min. 220	22 128 5.8 21 75 3.6 16 55 3.4 21 58 2.8 16 40 2.5 20 40 2.0 18 19 1.1 19 20 1.1 22 20 0.9 21 19 0.9 22 16 0.7 19 13 0.7 20 11 0.6 22 11 0.5 in.21 7 0.3 22 7 0.3 22 7 0.3 21 3 0.1 PCT 922 .872 .833 .821 .788 IN AVG 16 32.6 9 30.0 51 28.2 6 25.4 12 21.7 28 21.4 55 3 20.6 12 19.6

2020 WNBA Team Statistics (Totals For)

		F.TETD	GOALS	3-PT.	F.G.	, 'S	FREE	THRO	WS	REB	OUNDS			MISC	لللظظ	ANEOU	S		SCORI	NG	
TEAM	G	MADE A	TT. PCT.	MADE	ATT.	PCT.	MADE	ATT.	PCT.	OFF.	DEF.	TOT.	AST	PF	DQ	STL	TO	BLK	PTS	AVG.	
L.V.	22	720 15	12 .476	93	254	.366	419	514	.815	179	644	823	457	331	0	172	276	66	1952	88.7	
Sea.	22	701 14	91 .470	185	470	.394	339	415	.817	167	590	757	482	364	1	221	308	89	1926	87.5	
Chi.	22	737 15	00 .491	167	476	.351	267	327	.817	161	578	739	480	396	1	164	344	89	1908	86.7	
Phoe.	22	664 14	75 .450	185	540	.343	382	463	.825	165	582	747	448	434	1	149	334	123	1895	86.1	
L.A.	22	708 14	73 .481	159	399	.398	293	370	.792	140	551	691	440	403	0	197	317	66	1868	84.9	
Minn.	22	673 14	75 .456	182	473	.385	329	402	.818	218	538	756	435	372	3	185	327	66	1857	84.4	
Dal.	22	648 15	62 .415	196	607	.323	343	421	.815	198	522	720	344	433	4	180	272	70	1835	83.4	
Ind.	22	648 14	67 .442	152	440	.345	349	426	.819	197	544	741	422	390	0	112	349	70	1797	81.7	
Atl.	22	691 15	63 .442	130	371	.350	269	355	.758	199	568	767	371	408	4	151	327	73	1781	81.0	
Conn.	22	653 15	30 .427	130	417	.312	332	440	.755	220	561	781	403	413	1	202	309	69	1768	80.4	
Wash.	22	652 15	07 .433	183	536	.341	273	331	.825	161	532	693	434	373	1	173	301	49	1760	80.0	
N.Y.	22	540 14	51 .372	167	602	.277	334	406	.823	175	612	787	327	420	3	139	392	94	1581	71.9	

2020 WNBA Team Statistics (Totals Against)

	FIE	ELD GO	DALS	3-PT	. F.	.'S	FRE	E THE	ROWS	RE	BOUND	S		- MIS	CEL	LANEC	OUS		S	CORING	
TEAM	MADE	ATT.	PCT.	MADE	ATT.	PCT.	MADE	ATT.	PCT.	OFF.	DEF.	TOT.	AST	PF	DQ	STL	TO	BLK	PTS	AVG. I	DIFF.
Sea.	604	1507	.401	159	519	.306	305	369	.827	207	548	755	393	362	1	162	361	63	1672	76.0	+11.5
Conn.	634	1431	.443	150	455	.330	340	415	.819	155	570	725	405	399	2	165	347	81	1758	79.9	+0.5
L.V.	674	1564	.431	170	546	.311	245	314	.780	172	549	721	424	454	1	141	316	104	1763	80.1	+8.6
L.A.	647	1440	.449	179	480	.373	294	376	.782	174	577	751	440	402	2	180	385	51	1767	80.3	+4.6
Minn.	645	1444	.447	169	510	.331	314	392	.801	179	500	679	433	386	0	177	338	85	1773	80.6	+3.8
Wash.	659	1420	.464	168	456	.368	308	387	.796	167	597	764	392	368	3	138	343	62	1794	81.5	-1.5
Chi.	693	1529	.453	151	411	.367	313	403	.777	179	530	709	431	359	1	201	318	72	1850	84.1	+2.6
Phoe.	663	1559	.425	161	468	.344	364	451	.807	214	578	792	402	442	3	172	320	67	1851	84.1	+2.0
N.Y.	704	1587	.444	151	439	.344	330	398	.829	178	635	813	407	401	2	209	273	104	1889	85.9	-14.0
Dal.	694	1472	.471	147	396	.371	378	463	.816	189	614	803	451	387	1	127	311	74	1913	87.0 -	-3.5
Atl.	700	1532	.457	174	500	.348	354	434	.816	182	589	771	442	368	2	182	300	84	1928	87.6	-6.7
Ind.	718	1521	.472	150	405	.370	384	468	.821	184	535	719	423	409	1	191	244	77	1970	89.5	-7.9
AVG.'S	670	1501	.446	161	465	.345	327	406	.807	182	569	750	420	395	2	170	321	77	1827	83.1	
	8035				5585		3929				6822		5043		19		3856		21928		
	1	18006		1929				4870		2180		9002		4737		2045		924			

2020 WNBA Team Statistics (Averages For)

		FIE	LD GOALS	3-P	r. F.G.	'S	FREE	THROV	vs.	RI	EBOUNDS	3		M	ISCELI	LANEOUS	3		
TEAM	G	MADE	ATT PCT	MADE	ATT	PCT	MADE	ATT	PCT	OFF	DEF	TOT	AST	PF	DQ	STL	TO	BLK	PTS
Atl.	22	31.41	71.05 .442	5.91	16.86	.350	12.23	16.14	.758	9.05	25.82	34.86	16.86	18.55	0.18	6.86	14.86	3.32	81.0
Chi.	22	33.50	68.18 .491	7.59	21.64	.351	12.14	14.86	.817	7.32	26.27	33.59	21.82	18.00	0.05	7.45	15.64	4.05	86.7
Conn.	22	29.68	69.55 .427	5.91	18.95	.312	15.09	20.00	.755	10.00	25.50	35.50	18.32	18.77	0.05	9.18	14.05	3.14	80.4
Dal.	22	29.45	71.00 .415	8.91	27.59	.323	15.59	19.14	.815	9.00	23.73	32.73	15.64	19.68	0.18	8.18	12.36	3.18	83.4
Ind.	22	29.45	66.68 .442	6.91	20.00	.345	15.86	19.36	.819	8.95	24.73	33.68	19.18	17.73	0.00	5.09	15.86	3.18	81.7
L.V.	22	32.73	68.73 .476	4.23	11.55	.366	19.05	23.36	.815	8.14	29.27	37.41	20.77	15.05	0.00	7.82	12.55	3.00	88.7
L.A.	22	32.18	66.95 .481	7.23	18.14	.398	13.32	16.82	.792	6.36	25.05	31.41	20.00	18.32	0.00	8.95	14.41	3.00	84.9
Minn.	22	30.59	67.05 .456	8.27	21.50	.385	14.95	18.27	.818	9.91	24.45	34.36	19.77	16.91	0.14	8.41	14.86	3.00	84.4
N.Y.	22	24.55	65.95 .372	7.59	27.36	.277	15.18	18.45	.823	7.95	27.82	35.77	14.86	19.09	0.14	6.32	17.82	4.27	71.9
Phoe.	22	30.18	67.05 .450	8.41	24.55	.343	17.36	21.05	.825	7.50	26.45	33.95	20.36	19.73	0.05	6.77	15.18	5.59	86.1
Sea.	22	31.86	67.77 .470	8.41	21.36	.394	15.41	18.86	.817	7.59	26.82	34.41	21.91	16.55	0.05	10.05	14.00	4.05	87.5
Wash.	22	29.64	68.50 .433	8.32	24.36	.341	12.41	15.05	.825	7.32	24.18	31.50	19.73	16.95	0.05	7.86	13.68	2.23	80.0

2020 WNBA Team Statistics (Averages Against)

		FIE	LD GOAL	S	3-P	r. F.G	.′S		THROW	เร	RE	BOUNDS	3		M	ISCELL	ANEOUS			
TEAM	G	MADE	ATT	PCT	MADE	ATT	PCT	MADE	ATT	PCT	OFF	DEF	TOT	AST	PF	DQ	STL	TO	BLK	PTS
Atl.	22	31.82	69.64	.457	7.91	22.73	.348	16.09	19.73	.816	8.27	26.77	35.05	20.09	16.73	0.09	8.27	13.64	3.82	87.6
Chi.	22	31.50	69.50	.453	6.86	18.68	.367	14.23	18.32	.777	8.14	24.09	32.23	19.59	16.32	0.05	9.14	14.45	3.27	84.1
Conn.	22	28.82	65.05	.443	6.82	20.68	.330	15.45	18.86	.819	7.05	25.91	32.95	18.41	18.14	0.09	7.50	15.77	3.68	79.9
Dal.	22	31.55	66.91	.471	6.68	18.00	.371	17.18	21.05	.816	8.59	27.91	36.50	20.50	17.59	0.05	5.77	14.14	3.36	87.0
Ind.	22	32.64	69.14	.472	6.82	18.41	.370	17.45	21.27	.821	8.36	24.32	32.68	19.23	18.59	0.05	8.68	11.09	3.50	89.5
L.V.	22	30.64	71.09	.431	7.73	24.82	.311	11.14	14.27	.780	7.82	24.95	32.77	19.27	20.64	0.05	6.41	14.36	4.73	80.1
L.A.	22	29.41	65.45	.449	8.14	21.82	.373	13.36	17.09	.782	7.91	26.23	34.14	20.00	18.27	0.09	8.18	17.50	2.32	80.3
Minn.	22	29.32	65.64	.447	7.68	23.18	.331	14.27	17.82	.801	8.14	22.73	30.86	19.68	17.55	0.00	8.05	15.36	3.86	80.6
N.Y.	22	32.00	72.14	.444	6.86	19.95	.344	15.00	18.09	.829	8.09	28.86	36.95	18.50	18.23	0.09	9.50	12.41	4.73	85.9
Phoe.	22	30.14	70.86	.425	7.32	21.27	.344	16.55	20.50	.807	9.73	26.27	36.00	18.27	20.09	0.14	7.82	14.55	3.05	84.1
Sea.	22	27.45	68.50	.401	7.23	23.59	.306	13.86	16.77	.827	9.41	24.91	34.32	17.86	16.45	0.05	7.36	16.41	2.86	76.0
Wash.	22	29.95	64.55	.464	7.64	20.73	.368	14.00	17.59	.796	7.59	27.14	34.73	17.82	16.73	0.14	6.27	15.59	2.82	81.5
ONE TEA	M	30.44	68.20	.446	7.31	21.16	.345	14.88	18.45	.807	8.26	25.84	34.10	19.10	17.94	0.07	7.75	14.61	3.50	83.1
BOTH TE	AMS	60.87	136.41	.446	14.61	42.31	.345	29.77	36.89	.807	16.52	51.68	68.20	38.20	35.89	0.14	15.49	29.21	7.00	166.1

2020 WNBA Team Statistics (Rank For)

	ATL	CHI	CT	DAL	IND	LV	LA	MIN	NY	PHO	SEA	WAS
Points/game	9	3	10	7	8	1	5	6	12	4	2	11
FG pct.	7	1	10	11	8	3	2	5	12	6	4	9
FT pct.	11	7	12	9	4	8	10	5	3	1	6	2
3-pt FG pct.	6	5	11	10	7	4	1	3	12	8	2	9
Off. Reb./gm	3 :	10t	1	4	5	6	12	2	7	9	8	10t
Def. Reb./gm	6	5	7	12	9	1	8	10	2	4	3	11
Rebounds/game	4	9	3	10	8	1	12	6	2	7	5	11
Assists/game	10	2	9	11	8	3	5	6	12	4	1	7
Steals/game	9	8	2	5	12	7	3	4	11	10	1	6
Turnovers/gm	7t	10	5	1	11	2	6	7t	12	9	4	3
Blocks/gm	5	3t	8	6t	6t	9t	9t	9t	2	1	3t	12
Pers.Fouls/gm	8	6	9	11	5	1	7	3	10	12	2	4
DQ/game	11t	4t	4t	11t	1t	1 t	1t	9t	9t	4t	4t	4 t

2020 WNBA Team Statistics (Rank Against)

	ATL	CHI	CT	DAL	IND	LV	LA	MIN	NY	PHO	SEA	WAS	
Points/game	11	7	2	10	12	3	4	5	9	8	1	6	
FG pct.	9	8	4	11	12	3	7	6	5	2	1	10	
FT pct.	7	1	9	8	10	2	3	5	12	6	11	4	
3-pt FG pct.	7	8	3	11	10	2	12	4	5	6	1	9	
Off. Reb./gm	8	6t	1	10	9	3	4	6t	5	12	11	2	
Def. Reb./gm	9	2	6	11	3	5	7	1	12	8	4	10	
Rebounds/game	9	2	5	11	3	4	6	1	12	10	7	8	
Assists/game	11	8	4	12	6	7	10	9	5	3	2	1	
Steals/game	9	11	5	1	10	3	8	7	12	6	4	2	
Turnovers/gm	10	7	3	9	12	8	1	5	11	6	2	4	
Blocks/gm	9	5	8	6	7	11t	1	10	11t	: 4	3	2	
Pers.Fouls/gm	9t	12	6	7	3	1	4	8	5	2	11	9t	
DO/game	3t	7t	3t	7t	7t	7t	3t	12	3t	: 1t	7t	1t	

2020 WNBA Team Statistics (Combined Rank)

	ATL	CHI	CT	DAI	IND	LV	LA	MII	Y N	PHO	SEA	WAS
Pts/game/diff.	10	5	7	9	11	2	3	4	12	6	1	8
Off. Reb. Pct.	4	8	2	6	3	5	12	1	10	9	7	11
Def. Reb. Pct.	7	4	2	11	9	1	6	8	3	12	10	5
Total Reb. Pct	. 5	6	1	8	4	3	11	2	7	12	9	10

2020 Chicago Sky Transactions

February 12: Acquired a 2021 first-round pick from the Dallas Wings in exchange for Astou Ndour

February 13: Signed guard Sydney Colson

February 14: Acquired Azurá Stevens in exchange for Katie Lou Samuelson and a 2021 first-round pick

February 15: Re-signed Kahleah Copper

February 17: Re-signed Stefanie Dolson

February 19: Re-signed Allie Quigley

February 25: Re-signed Courtney Vandersloot

April 17: Selected Ruthy Hebard with the eighth overall pick in the 2020 WNBA Draft

April 17: Selected Japreece Dean with the thirtieth overall pick and Kiah Gillespie with the thirty second overall pick in the 2020 WNBA Draft

May 26: Waived guards Alexis Prince & Japreece Dean

June 29: Signed guard Stella Johnson

August 12: Waived guard Stella Johnson

August 28: Acquired forward Stephanie Mavunga in exchange for center Jantel Lavender, a second-round draft pick and a third-round draft pick

n the 2021 WNBA Draft

August 31: Signed Alisia Jenkins to a seven-day contract

September 6: Released Alisia Jenkins and signed guard Alexis Prince for remainder of season

SKY STARTING LINEUPS (2020, Opening Day In Bold)

POINT	SHOOTING	CENTER	SMALL	POWER	GAMES	RECORD	PCT
GUARD	GUARD		FORWARD	FORWARD			
Vandersloot	Quigley	Parker	Copper	Stevens	5	2-3	.400
Vandersloot	Quigley	Stevens	Copper	Parker	4	3-1	.750
Vandersloot	Quigley	Dolson	Copper	Williams	3	1-2	.333
Vandersloot	Quigley	Parker	Copper	Hebard	3	1-2	.333
Vandersloot	Quigley	Dolson	Copper	Stevens	2	2-0	1.000
Vandersloot	Quigley	Dolson	Copper	Hebard	2	1-1	.500
Vandersloot	Quigley	Hebard	Copper	Stevens	1	1-0	1.000
Quigley	Vandersloot	Dolson	Copper	Stevens	1	1-0	1.000
Vandersloot	Quigley	Parker	Copper	Williams	1	0-1	.000

Record When In Starting Lineup

Vandersloot: 12-10 (.545)

Quigley: 12-10 (.545) Copper: 12-10 (.545)

Stevens: 9-4 (.692)

Parker: 6-7 (.462)

Williams: 1-3 (.250) Hebard: 3-3 (.500)

Dolson: 5-3 (.625)

Mavunga: 0-0

Prince: 0-0 Colson: 0-0

DeShields: 0-0

Regular Season Offensive Leaders

Player	10+		30+	40+	10+	15+	10+	DOUBLE	TRIPLE-	HIGH	HIGH	HIGH
	PTS		PTS	PTS	REB	REB	AST	-DOUBLE	DOUBLE	PTS	REBS	ASTS
Sydney Colson												1
Kahleah Copper	20	3			1					6	6	
Diamond DeShields	3											1
Stefanie Dolson	3										2	
Ruthy Hebard	5	1			1			1			3	
Stephanie Mavunga	1											
Cheyenne Parker	12	4			3	1		3		8	7	
Alexis Prince												
Allie Quigley	20	5								7		
Azurá Stevens	8	2			2			2		4	5	
Courtney Vandersloot	16	3					12	9		3		20

Team-by-Team Results

TEAM	HOME	AWAY	OVR (PCT.)
Atlanta	0-1	1-0	1-1 (.500)
Connecticut	0-1	1-0	1-1 (.500)
Dallas	1-0	1-0	2-0 (1.000)
Indiana	1-0	1-0	2-0 (1.000)
Las Vegas	1-0	1-0	2-0 (1.000)
Los Angeles	1-0	0-1	1-1 (.500)
Minnesota	0-1	0-1	0-2 (.000)
New York	0-1	1-0	1-1 (.500)
Phoenix	1-0	0-1	1-1 (.500)
Seattle	0-1	0-1	0-2 (.500)
Washington	1-0	0-1	1-1 (.500)

Win-Loss Margin

Margin	1	2	3	4	5	6	7	8	9	10	11	12	13	14	15	16	17	18	19	20+
Games Won By		3	1				2				1					1		2		2
Games Lost By		2	2			1		1		2				1				1		

Record by Day

Day	Home	Away	Ovr (PCT)
MONDAY		1-1	1-1 (.500)
TUESDAY	3-1		3-1 (.750)
WEDNESDAY	1-2		1-2 (.333)
THURSDAY		1-2	1-2 (.333)
FRIDAY	0-1	1-1	1-2 (.333)
SATURDAY	2-1	1-0	3-1 (.750)
SUNDAY		2-1	2-1 (.667)

Record by Month

MONTH	Home	Away	Ovr (PCT)
JULY	1-0	1-1	2-1 (.667)
AUGUST	5-3	4-2	9-5 (.643)
SEPTEMBER	0-2	1-2	1-4 (.200)

2020 SKY REGULAR SEASON RECORDS WHEN...

	Home	Away	Ovr (PCT)
Sky had more rebounds	4-2	3-0	7-2 (.778)
than opponent			
Fewer rebounds than	0-3	3-5	3-8 (.272)
opponent			
Equal rebounds as	2-0	0-0	2-0 (1.000)
opponent			

	Home	Away	Ovr (PCT)
Sky had more assists than	6-2	5-3	11-5 (.688)
opponent			
Fewer assists than	0-1	0-2	0-3 (.000)
opponent			
Equal assists as opponent	1-2	0-0	1-2 (.333)

	Home	Away	Ovr (PCT)
Sky had more pts in paint	4-0	4-1	8-1 (.889)
than opponent			
Fewer pts in paint than	2-4	2-4	4-8 (.333)
opponent			
Equal pts in paint as	0-1	0-0	0-1 (.000)
opponent			

2020 SKY REGULAR SEASON RECORDS WHEN...

	Home	Away	Ovr (PCT)
Sky had more FB pts than opponent	3-1	4-2	7-3 (.700)
Fewer FB pts than opponent	1-4	2-3	3-7 (.300)
Equal FB pts as opponent	2-0	0-0	2-0 (1.000)
	Home	Away	Ovr (PCT)
Sky shot higher FG% than opponent	6-3	3-0	9-3 (.750)
Lower FG% than opponent	1-2	2-5	3-7 (.300)
Same FG% as opponent	0-0	0-0	0-0 (.000)
	Home	Away	Ovr (PCT)
Sky scored less than 70 points	0-0	0-1	0-1 (.000)
Between 70-79 points	0-2	0-1	0-3 (.000)
Between 80-89 points	5-2	1-3	6-5 (.545)
90 or more points	1-1	5-0	6-1 (.857)
	Home	Away	Ovr (PCT)
Sky led after 1Q	4-2	4-1	8-3 (.727)
Trailed after 1Q	2-3	1-4	3-7 (.300)
Tied after 1Q	0-0	1-0	1-0 (1.000)
	Home	Away	Ovr (PCT)
Sky led after 2Q	4-2	5-1	9-3 (.750)
Trailed after 2Q	2-3	1-4	3-7 (.300)
Tied after 2Q	0-0	0-0	0-0 (.000)
1			- 4707
	Home	Away	Ovr (PCT)
Sky led after 3Q	5-0	5-0	10-0 (1.000)
Trailed after 3Q	0-4	1-5	1-9 (.100)
Tied after 3Q	1-1	0-0	1-1 (.500)

2020 SKY REGULAR SEASON RECORDS WHEN...

	Home	Away	Ovr (PCT)
Sky led with five minutes remaining	6-2	4-0	10-2 (.833)
Sky trailed with five minutes remaining	0-3	1-5	1-8 (.111)
Tied with five minutes remaining	0-0	1-0	1-0 (1.000)
	Home	Away	Ovr (PCT)
Sky commits more turnovers than opponent	4-3	3-2	7-5 (.583)
Fewer turnovers than opponent	2-2	3-3	5-5 (.500)
Equal turnovers as opponent	0-0	0-0	0-0 (.000)
	Home	Away	Ovr (PCT)
Sky made more 3's than opponent	4-0	4-0	8-0 (1.000)
Sky made fewer 3's than opponent	2-3	1-3	3-6 (.333)
Made equal 3's as opponent	0-2	1-2	1-4 (.200)
	Home	Away	Ovr (PCT)
Sky had more 2nd chance than opp.	2-3	2-2	4-5 (.444)
Fewer 2nd chance than opp.	2-1	4-1	6-2 (.750)
Equal 2nd chance as opp.	2-1	0-2	2-3 (.400)
	Home	Away	Ovr (PCT)
Sky had more bench pts than opponent	2-2	2-2	4-4 (.500)
Fewer bench pts than opponent	4-2	3-3	7-5 (.583)
Equal bench pts as opponent	O-1	1-0	1-1 (.500)

2020 SKY REGULAR SEASON RECORDS WHEN...

points in 4Q

	Home	Away	Ovr (PCT)
Sky make more FTs than opponent	2-1	2-0	4-1 (.800)
Fewer FTs than opponent	3-3	2-4	5-7 (.417)
Same FTs as opponent	1-1	2-1	3-2 (.600)
	Home	Away	Ovr (PCT)
Sky allowed less than 70 points	0-0	1-0	1-0 (1.000)
Between 70-79	4-1	1-1	5-2 (.714)
Between 80-89	2-2	3-3	5-5 (.500)
90 or more	0-2	1-1	1-3 (.250)
	Home	Away	Ovr (PCT)
Sky scored 30+ points in 1Q	0-0	0-1	0-1 (.000)
Scored 20-29 points in 1Q	2-3	6-1	8-4 (.667)
Scored fewer than 20 points in 1Q	4-2	0-3	4-5 (.444)
	Home	Away	Ovr (PCT)
Sky scored 30+ points in 2Q	0-1	1-1	1-2 (.333)
Scored 20-29 points in 2Q	4-1	5-0	9-1 (.900)
Scored fewer than 20 points in 2Q	2-3	0-4	2-7 (.222)
	Home	A	Ovr (PCT)
Clay accord 201 paints in	0-0	Away	
Sky scored 30+ points in 3Q		0-0	0-0 (.000)
Scored 20-29 points in 3Q	6-3	5-3	11-6 (.647)
Scored fewer than 20 points in 3Q	0-2	1-2	1-4 (.250)
	Home	Away	Ovr (PCT)
Sky scored 30+ points in 4Q	1-0	0-0	1-0 (1.000
Scored 20-29 points in 4Q	4-2	6-1	10-3 (.769
Scored fewer than 20	1-3	0-4	1-7 (.125)

2020 WNBA AWARDS

ALL-WNBA FIRST TEAM

Player	Team	Position
A'ja Wilson	Las Vegas Aces	Forward
Candace Parker	Los Angeles Sparks	Forward-Center
Breanna Stewart	Seattle Storm	Forward
Courtney Vandersloot	Chicago Sky	Guard
Arike Ogunbowale	Dallas Wings	Guard

ALL-WNBA SECOND TEAM

Player	Team	Position
Diana Taurasi	Phoenix Mercury	Forward
DeWanna Bonner	Connecticut Sun	Forward
Napheesa Collier	Minnesota Lynx	Forward
Skylar Diggins-Smith	Phoenix Mercury	Guard
Myisha Hines-Allen	Washington Mystics	Forward

ALL-WNBA DEFENSIVE FIRST TEAM

Player	Team	Position
Alysha Clark	Seattle Storm	Forward
Betnijah Laney	Atlanta Dream	Forward
Brianna Turner	Phoenix Mercury	Forward
Alyssa Thomas	Connecticut Sun	Forward
Elizabeth Williams	Atlanta Dream	Center-Forward

ALL-WNBA DEFENSIVE SECOND TEAM

Player	Team	Position
Breanna Stewart	Seattle Storm	Forward
Napheesa Collier	Minnesota Lynx	Forward
Ariel Atkins	Washington Mystics	Guard
Brittney Sykes	Los Angeles Sparks	Guard
A'ja Wilson	Las Vegas Aces	Forward

WNBA ALL-ROOKIE TEAM

Player	Team	Position
Julie Allemand	Indiana Fever	Guard
Chennedy Carter	Atlanta Dream	Guard
Crystal Dangerfield	Minnesota Lynx	Guard
Satou Sabally	Dallas Wings	Forward
Jazmine Jones	New York Liberty	Guard

Most Valuable

Player: A'ja Wilson (Las

Vegas Aces)

Kim Perrot

Sportsmanship Award:

Nneka

Ogwumike (Los

Angeles Sparks)

Seasonlong

Community Assist

Award: All WNBA

Players

Dawn Staley

Community

Leadership Award:

Natalie Achonwa (Indiana

Fever)

WNBA Coach of the

Year: Cheryl Reeve (Minnesota Lynx)

WNBA Defensive

Player of the Year:

Candace Parker (Los Angeles Sparks)

WNBA Rookie of the

Year: Crystal Dangerfield

(Minnesota Lynx)

WNBA Most Improved Player of the Year:

Betnijah Laney (Atlanta

Dream)

Sixth Woman of the

Year: Dearica Hamby (Las

Vegas Aces)

Executive of the Year:

Dan Padover (Las Vegas

Acesì

2020 Individual & Opponent Single Game Highs

	INDIVIDUAL	INDIVIDUAL OPPONENT	SKY	OPPOSING TEAM
MIN	38, Allie Quigley at LAS 9/6/20	40, Julie Allemand vs. IND 8/22/20		
FG	10, Cheyenne Parker at LAS 9/6/20*	13, Arike Ogunbowale at DAL 9/11/20	42, at NY 8/20/20	38, vs. NY 8/25/20
FGA	23, Allie Quigley at LAS 9/6/20	26, Arike Ogunbowale at DAL 9/11/20	80, at NY 8/20/20	83, at DAL 9/11/20
3FG	5, Allie Quigley at LAS 9/6/20	5, Damiris Dantas vs. MIN 9/2/20	12, vs. WSH 8/1/20	14, vs. NY 8/25/20
3FGA	13, Allie Quigley at LAS 9/6/20	10, Marina Mabrey at DAL 9/11/20	30, vs. MIN 9/2/20	31, at DAL 9/11/20
FT	12, Cheyenne Parker at CON 8/8/20	9, Arike Ogunbowale at DAL 9/11/20	29, at CON 8/8/20	24, vs. SEA 8/29/20
FTA	12, Cheyenne Parker at CON 8/8/20	10, Arike Ogunbowale at DAL 9/11/20	32, at CON 8/8/20	28, vs. SEA 8/29/20
OREB	5, Cheyenne Parker at LAS 9/6/20	6, Elizabeth Williams vs. ATL 9/9/20	12, vs. NY 8/25/20	15, at DAL 9/11/20
DREB	11, Ruthy Hebard at IND 8/31/20	13, Candace Parker at LAS 9/6/20	33, vs. LAS 7/28/20	31, at LVA 7/26/20
REBS	15, Cheyenne Parker vs. MIN 9/2/20	15, Candace Parker at LAS 9/6/20*	40, vs. DAL 8/4/20	42, at LVA 7/26/20
AST	18, Courtney Vander- sloot, at IND 8/31/20	12, Leilani Mitchell at WSH 9/4/20	29, at IND 8/31/20	26, at WSH 9/4/20
STL	4, Courtney Vandersloot at NY 8/20/20	5, Jasmine Thomas at CON 8/8/20	12, at CON 8/8/20	17, at SEA 8/10/20
BLK	5, Azurá Stevens vs. LVA 8/18/20	5, A'ja Wilson vs. LVA 8/18/20	10, vs. LVA 8/18/20	7, at NY 8/20/20
TO	8, Courtney Vandersloot vs. MIN 9/2/20	7, Jasmine Thomas at CON 8/8/20	23, vs. MIN 9/2/20	22, vs. IND 8/22/20
PTS	29, Allie Quigley vs. NY 8/25/20	38, Arike Ogunbowale at DAL 9/11/20	101, at NY 8/20/20	101, vs. NY 8/25/20

2020 Team & Opponent Single Game Lows

	SKY HIGHS	OPPONENT HIGHS	SKYLOWS	OPPONENT LOWS
PTS	101, at NY 8/20/20	101, vs. NY 8/25/20	69, at WAS 9/4/20	67, at ATL 8/16/20
PTS 1Q	30, at LAS 9/6/20	33, at SEA 8/10/20	15, vs. LVA 8/18/20	12, vs. IND 8/22/20
PTS 2Q	34 (2 Times), vs. ATL 9/9/20	29, vs. SEA 8/29/20	10, vs. CON 8/14/20	13 (2 Times), at WAS 9/4/20
PTS 1H	57, at NY 8/20/20	55, at PHO 8/6/20	28 (2 Times), vs. CON 8/14/20	34, vs. IND 8/22/20
PTS 3Q	28, at SEA 8/10/20	32, vs. NY 8/25/20	14, at WAS 9/4/20	12, vs. LVA 8/18/20
PTS 4Q	30, vs. LAS 7/28/20	26, at MIN 7/30/20	10, at LAS 9/6/20	13, vs. SEA 8/29/20
PTS 2H	56, vs. LAS 7/28/20	55, vs. NY 8/25/20	29, at WSH 9/4/20	30, at ATL 8/16/20
BENCH PTS	43, at ATL 8/16/20	43, vs. DAL 8/4/20	9, at LAS 9/6/20	8 (2 Times), at WSH 9/4/20
FTM	29, at CON 8/8/20	24, vs. SEA 8/29/20	2, vs. LVA 8/18/20	8, at SEA 8/10/20
FTA	32, at CON 8/8/20	28, vs. SEA 8/29/20	5, vs. LVA 8/18/20	13 (2 Times), at LAS 9/6/20
3FGM	12, vs. WSH 8/1/20	14, vs. NY 8/25/20	1, vs. PHO 8/12/20	O, at LVA 7/26/20
3FGA	30, vs. MIN 9/2/20	31, at DAL 9/11/20	11 (2 Times), at DAL 9/11/20	6, at LVA 7/26/20
OREB	12, vs. NY 8/25/20	15, at DAL 9/11/20	4 (2 Times), at WAS 9/4/20	4 (5 times), at WAS 9/4/20
DREB	33, vs. LAS 7/28/20	31, at LVA 7/26/20	17, vs. IND 8/22/20	17 (3 Times), at DAL 9/11/20
TREB	40, vs. DAL 8/4/20	42, at LVA 7/26/20	27 (2 Times), vs. IND 8/22/20	21, at CON 8/8/20

2020 Team & Opponent Single Game Lows

	SKY HIGHS	OPPONENT HIGHS	OPPONENT LOWS				
AST	29, at IND 8/31/20	26, at WSH 9/4/20	18 (5 Times), at WSH 9/4/20	11, at ATL 8/16/20			
STL	12, at CON 8/8/20	17, at SEA 8/10/20	2, vs. LVA 8/18/20	6 (2 Times), at LAS 9/6/20			
TOV	23, vs. MIN 9/2/20	22, vs. IND 8/22/20	9, vs. NY 8/25/20	4, at DAL 9/11/20			
BLK	10, vs. LVA 8/18/20	7 (2 Times), at NY 8/20/20	1 (2 Times), vs. IND 8/22/20	O, at LVA 7/26/20			
10 Margin	+15, vs. IND 8/22/20	+15, at SEA 8/10/20	-15, at SEA 8/10/20	-15, vs. IND 8/22/20			
20 Margin	+13 (2 Times), at IND 8/31/20	+18, at SEA 8/10/20	-18, at SEA 8/10/20	-13 (2 Times), at IND 8/31/20			
3Q Margin	+16, at ATL 8/16/20	+20, vs. SEA 8/29/20	-20, vs. SEA 8/29/20	-16, at ATL 8/16/20			
Fin Margin	+25, at ATL 8/16/20	+18, at SEA 8/10/20	-18, at SEA 8/10/20	-25, at ATL 8/16/20			

2020 Playoff Statistics

Through October 6	(0-1)								СН	ICAGO	SKY					20	20 FI	RST	ROUN	D VS.	CONN	ECTICU	г
			-F	IELD	GO	ALS-	-3-I	POINT	FG	-FRE	E TH	ROWS-	RE	EBOUND	S								
PLAYER	G GS	MIN	FG	F	GA	PCT	FG	FGA	PCT	FT 1	FTA	PCT	OFF	DEF	TOT	AST	PF	DQ	STL	TO	BLK	PTS	AVG
Quigley	1 1	28	7		9	.778	1	3	.333	4	4	1.000	0	0	0	0	1	0	0	1	0	19	19.0
Copper	1 1	35	7		14	.500	2	4	.500	1	4	.250	0	0	0	4	2	0	2	2	0	17	17.0
Williams	1 0	32	6		14	.429	2	5	.400	2	2	1.000	3	2	5	2	3	0	2	1	0	16	16.0
Vandersloot	1 1	36	5		10	.500	2	4	.500	0	0		1	3	4	6	4	0	2		0	12	12.0
Parker	1 1	25	1		4	.250	0	1	.000	6		1.000	1	7	8	3	3	0	2				8.0
Hebard	1 1	18	2		4	.500	0	0		0	0		0	2	2	0	2	0	0	2			4.0
Prince	1 0	9	1			1.000	1		1.000	0	0		0	0	0	0	1	0	0	0			3.0
	1 0		1				0	2	.000	0	0		0		2	3	2	0	0	0			
Dolson		16			4	.250								2		-	_	•	-		1		2.0
Colson	1 0	0	0		0		0	0		0	0		0	0	0	0	0	0	0	0	0	-	0.0
Mavunga	1 0	1	0		0		0	0		0	0		0	0	0	0	1	0	0	1	0	-	0.0
SKY	1 -	200	30		60	.500	8	20	.400	13	16	.813	5	16	21	18	19	0	8	14	4		81.0
SUN	1 -	200	31		70	.443	5	17	.294	27	29	.931	17	23	40	22	15	0	6	13	1	94	94.0
	S	INGLE	-GAM	E HI	GHS					RAGE 1	PER (GAME -			-0	CAREER		S (C	=SET	, т=т	IED T	HIS SE	RIES)-
PLAYER		EB AS		TO		PTS	MIN	RE			$_{ m TL}$	TO	BLK	PTS			FGA	FT			REB	AST	PTS
Quigley	28	0	0 0	1	0	19	28.0	0.	0.0	0.	00	1.0	0.00	19.0		9	15	7		8	5	6	24
Copper	35	0	4 2	2	0	17	34.6	0.	0 4.0	2.	00	2.0	0.00	17.0		7C	14C	2		4C	3	4C	17C
Williams	32	5	2 2	1	0	16	32.1	5.	0 2.0	2.	00	1.0	0.00	16.0		6C	14C	2	т	2T	5C	3	16C
Vandersloot	36	4	6 2	2	0	12	35.6	4.	0 6.0			2.0	0.00	12.0		9	15	8		8	6	14	21
Parker	25		3 2	3	1	8	25.1	8.				3.0	1.00	8.0		4	11	6		6T	8C	3C	11
Hebard	18	-	0 0	2	1	4	18.0	2.				2.0	1.00	4.0		2C	4C	0		0C	2C	0C	4C
Prince	9		0 0	0	1	3	9.0	0.				0.0	1.00	3.0		1C	1C	0		0T	0T	0T	3C
Dolson	16		3 0	0	1	2	15.9	2.				0.0	1.00	2.0		6	10	4		4	9	3T	16
Colson	0		0 0	0	0	0	0.4	0.				0.0	0.00	0.0		1	3	1		2	1	1	3
Mavunga	1		0 0	1	0	0	1.3	0.				1.0	0.00	0.0		0C	0C	0	-	0C	0C	0C	0C
SKY	200	21 1		14	4		200.0	21.				14.0	4.00	81.0		44	82	23		29	43	30	108
OPPONENTS	200	40 2	2 6	13	1	94 2	200.0	40.				13.0	1.00	94.0		38	87	28		34	49	27	100
Through October 6	(0-1)								СН	ICAGO	SKY					2	020 P	LAYO	FFS	/ ALL	ROUN	DS COM	BINED
			-F	IELD	GO	ALS-	-3-I	POINT	FG	-FRE	E TH	ROWS-	RE	EBOUND	S								
PLAYER	G GS	MIN	-F		GO GA	ALS- PCT		POINT FGA	FG PCT		E TH	ROWS- PCT	RE		S TOT	AST	PF	DQ	STL	TO	BLK	PTS	AVG
	G GS	MIN 28									FTA					AST 0	PF 1	DQ 0	STL 0	TO 1	BLK 0		AVG 19.0
Quigley			FG	F	GΑ	PCT	FG	FGA	PCT	FT I	FTA	PCT	OFF	DEF	TOT			-			0	19	
Quigley Copper	1 1 1 1	28 35	FG 7 7	F	GA 9 14	PCT .778 .500	FG 1 2	FGA 3 4	PCT .333 .500	FT 1 4 1	FTA 4 4	PCT 1.000 .250	OFF 0	DEF 0 0	TOT 0	0	1 2	0	0	1	0	19 17	19.0 17.0
Quigley Copper Williams	1 1 1 1 1 0	28 35 32	FG 7 7 6	F	GA 9 14 14	PCT .778 .500 .429	FG 1 2 2	FGA 3 4 5	PCT .333 .500 .400	FT 4 1 2	FTA 4 4 2	PCT 1.000 .250 1.000	OFF 0 0 3	DEF 0 0 2	TOT 0 0 5	0 4 2	1 2 3	0 0	0 2 2	1 2 1	0 0 0	19 17 16	19.0 17.0 16.0
Quigley Copper Williams Vandersloot	1 1 1 1 1 0 1 1	28 35 32 36	FG 7 7 6 5	F	GA 9 14 14	PCT .778 .500 .429	FG 1 2 2 2	FGA 3 4 5 4	PCT .333 .500 .400	FT 4 1 2 0	FTA 4 4 2 0	PCT 1.000 .250 1.000	OFF 0 0 3 1	DEF 0 0 2 3	TOT 0 0 5 4	0 4 2 6	1 2 3 4	0	0 2 2 2	1 2 1 2	0 0 0 0	19 17 16 12	19.0 17.0 16.0 12.0
Quigley Copper Williams Vandersloot Parker	1 1 1 1 1 0 1 1 1 1	28 35 32 36 25	FG 7 7 6 5	F	GA 9 14 14 10 4	PCT .778 .500 .429 .500	FG 1 2 2 2 0	FGA 3 4 5 4	PCT .333 .500 .400 .500	FT 4 1 2 0 6	FTA 4 4 2 0 6	PCT 1.000 .250 1.000	OFF 0 0 3 1	DEF 0 0 2 3 7	TOT 0 0 5 4 8	0 4 2 6 3	1 2 3 4 3	0 0 0 0 0	0 2 2 2 2	1 2 1 2 3	0 0 0 0 1	19 17 16 12 8	19.0 17.0 16.0 12.0 8.0
Quigley Copper Williams Vandersloot Parker Hebard	1 1 1 1 1 0 1 1 1 1 1 1	28 35 32 36 25 18	FG 7 7 6 5 1 2	F	GA 9 14 14 10 4	PCT .778 .500 .429 .500 .250	FG 1 2 2 2 0 0	FGA 3 4 5 4 1	PCT .333 .500 .400 .500	FT 1 1 2 0 6 0	FTA 4 4 2 0 6	PCT 1.000 .250 1.000 1.000	OFF 0 0 3 1 1	DEF 0 0 2 3 7 2	TOT 0 0 5 4 8 2	0 4 2 6 3 0	1 2 3 4 3 2	0 0 0 0 0	0 2 2 2 2 2	1 2 1 2 3 2	0 0 0 0 1 1	19 17 16 12 8 4	19.0 17.0 16.0 12.0 8.0 4.0
Quigley Copper Williams Vandersloot Parker Hebard Prince	1 1 1 1 1 0 1 1 1 1 1 1 1 0	28 35 32 36 25 18 9	FG 7 6 5 1 2	F	GA 9 14 14 10 4 4	PCT .778 .500 .429 .500 .250 .500	FG 1 2 2 2 0 0	FGA 3 4 5 4 1 0	PCT .333 .500 .400 .500 .000	FT 1 4 1 2 0 6 0 0	FTA 4 4 2 0 6 0	PCT 1.000 .250 1.000 1.000	OFF 0 0 3 1 1 0	DEF 0 0 2 3 7 2 0	TOT 0 0 5 4 8 2 0	0 4 2 6 3 0	1 2 3 4 3 2	0 0 0 0 0 0	0 2 2 2 2 2 0 0	1 2 1 2 3 2 0	0 0 0 0 1 1 1	19 17 16 12 8 4	19.0 17.0 16.0 12.0 8.0 4.0 3.0
Quigley Copper Williams Vandersloot Parker Hebard Prince Dolson	1 1 1 1 1 1 1 1 1 1 1 1 1 1 1 1 1 1 1	28 35 32 36 25 18 9	FG 7 7 6 5 1 2 1 1	F	GA 9 14 14 10 4 4 1	PCT .778 .500 .429 .500 .250 .500	FG 1 2 2 2 0 0 1	FGA 3 4 5 4 1 0 1	PCT .333 .500 .400 .500 .000 	FT 4 1 2 0 6 0 0 0 0	FTA 4 4 2 0 6 0 0 0 0	PCT 1.000 .250 1.000 1.000	OFF 0 0 3 1 1 0 0	DEF 0 0 2 3 7 2 0	TOT 0 0 5 4 8 2 0 2	0 4 2 6 3 0 0	1 2 3 4 3 2 1 2	0 0 0 0 0 0	0 2 2 2 2 0 0	1 2 1 2 3 2 0	0 0 0 0 1 1 1	19 17 16 12 8 4 3	19.0 17.0 16.0 12.0 8.0 4.0 3.0 2.0
Quigley Copper Williams Vandersloot Parker Hebard Prince Dolson Colson	1 1 1 1 1 0 1 1 1 1 1 1 1 0 1 0 1 0	28 35 32 36 25 18 9 16	FG 7 7 6 5 1 2 1 1 0	F	GA 9 14 14 10 4 4 1 4	PCT .778 .500 .429 .500 .250 .500	FG 1 2 2 2 0 0 1 0 0 0	FGA 3 4 5 4 1 0 1 2 0	PCT .333 .500 .400 .500 .000 	FT 4 1 2 0 6 0 0 0 0	FTA 4 4 2 0 6 0 0 0 0 0	PCT 1.000 .250 1.000 1.000	OFF 0 0 3 1 1 0 0	DEF 0 0 2 3 7 2 0 2	TOT 0 0 5 4 8 2 0 2	0 4 2 6 3 0 0 3 0	1 2 3 4 3 2 1 2	0 0 0 0 0 0 0	0 2 2 2 2 2 0 0 0	1 2 1 2 3 2 0 0	0 0 0 0 1 1 1 1	19 17 16 12 8 4 3 2	19.0 17.0 16.0 12.0 8.0 4.0 3.0 2.0 0.0
Quigley Copper Williams Vandersloot Parker Hebard Prince Dolson Colson Mavunga	1 1 1 1 1 0 1 1 1 1 1 1 1 0 1 0 1 0	28 35 32 36 25 18 9 16 0	FG 7 7 6 5 1 2 1 0 0	F	GA 9 14 14 10 4 4 1 4 0	PCT .778 .500 .429 .500 .250 .500 1.000 .250	FG 1 2 2 2 0 0 1 0 0 0	FGA 3 4 5 4 1 0 1 2 0 0 0	PCT .333 .500 .400 .500 .000 1.000	FT 1 4 1 2 0 6 0 0 0 0 0 0 0	FTA 4 4 2 0 6 0 0 0 0 0 0 0	PCT 1.000 .250 1.000 1.000 	OFF 0 0 3 1 1 0 0 0	DEF 0 0 2 3 7 2 0 2 0	TOT 0 0 5 4 8 2 0 2 0	0 4 2 6 3 0 0 3 0	1 2 3 4 3 2 1 2 0	0 0 0 0 0 0 0	0 2 2 2 2 2 0 0 0 0	1 2 1 2 3 3 2 0 0 0	0 0 0 0 1 1 1 1 0 0	19 17 16 12 8 4 3 2 0	19.0 17.0 16.0 12.0 8.0 4.0 3.0 2.0 0.0
Quigley Copper Williams Vandersloot Parker Hebard Prince Dolson Colson Mavunga TEAM	1 1 1 1 1 0 1 1 1 1 1 1 1 1 1 1 1 1 1 1	28 35 32 36 25 18 9 16 0	FG 7 7 6 5 1 2 1 0 0 30	F	GA 9 14 14 10 4 4 1 4 0 0	PCT .778 .500 .429 .500 .250 .500 1.000 .250 .500	FG 1 2 2 2 0 0 1 0 0 8	FGA 3 4 5 4 1 0 1 2 0 0 20	PCT .333 .500 .400 .500 .000 1.000 .000 .400	FT 1 4 1 2 0 6 0 0 0 0 0 0 13	FTA 4 4 2 0 6 0 0 0 0 0 16	PCT 1.000 .250 1.000 1.000 .813	OFF 0 0 3 1 1 0 0 0 0	DEF 0 0 2 3 7 2 0 2 0 0 0	TOT 0 0 5 4 8 2 0 2 0 2	0 4 2 6 3 0 0 3 0 0	1 2 3 4 3 2 1 2 0 1 19	0 0 0 0 0 0 0 0 0 0 0 0 0	0 2 2 2 2 2 0 0 0 0 0	1 2 1 2 3 3 2 0 0 0 0 1 1 1 1	0 0 0 0 1 1 1 1 0 0	19 17 16 12 8 4 3 2 0 0	19.0 17.0 16.0 12.0 8.0 4.0 3.0 2.0 0.0 81.0
Quigley Copper Williams Vandersloot Parker Hebard Prince Dolson Colson Mavunga TEAM	1 1 1 1 1 0 1 1 1 1 1 1 1 0 1 0 1 0	28 35 32 36 25 18 9 16 0	FG 7 7 6 5 1 2 1 0 0	F	GA 9 14 14 10 4 4 1 4 0	PCT .778 .500 .429 .500 .250 .500 1.000 .250	FG 1 2 2 2 0 0 1 0 0 0	FGA 3 4 5 4 1 0 1 2 0 0 0	PCT .333 .500 .400 .500 .000 1.000	FT 1 4 1 2 0 6 0 0 0 0 0 0 0	FTA 4 4 2 0 6 0 0 0 0 0 0 0	PCT 1.000 .250 1.000 1.000 	OFF 0 0 3 1 1 0 0 0	DEF 0 0 2 3 7 2 0 2 0	TOT 0 0 5 4 8 2 0 2 0	0 4 2 6 3 0 0 3 0	1 2 3 4 3 2 1 2 0	0 0 0 0 0 0 0	0 2 2 2 2 2 0 0 0 0	1 2 1 2 3 3 2 0 0 0	0 0 0 0 1 1 1 1 0 0	19 17 16 12 8 4 3 2 0 0	19.0 17.0 16.0 12.0 8.0 4.0 3.0 2.0 0.0
Quigley Copper Williams Vandersloot Parker Hebard Prince Dolson Colson Mavunga TEAM OPPONENTS	1 1 1 1 1 1 1 1 1 1 1 1 1 1 1 1 1 1 1	28 35 32 36 25 18 9 16 0 1 200 200	FG 7 7 6 5 1 2 1 1 0 0 30 31 GAM	E HI	GA 9 14 14 10 4 4 1 4 0 0 60	PCT .778 .500 .429 .500 .250 .500 .250500 .443	FG 1 2 2 2 0 0 1 0 0 8	FGA 3 4 5 4 1 0 1 2 0 0 20 17	PCT .333 .500 .400 .500 .000	FT 1 4 1 2 0 6 0 0 0 0 0 13 27 RAGE 1	FTA 4 4 2 0 6 0 0 0 0 16 29 PER (PCT 1.000 .250 1.000 1.000813 .931	OFF 0 0 3 1 1 0 0 0 0	DEF 0 0 2 3 7 2 0 2 0 0 16 23	TOT 0 0 5 4 8 2 0 2 0 0 21 40	0 4 2 6 3 0 0 3 0 0 18 22	1 2 3 4 3 2 1 2 0 1 19 15	0 0 0 0 0 0 0 0 0 0 0 0 0 0	0 2 2 2 2 2 0 0 0 0 0 8 6	1 2 1 2 3 2 0 0 0 0 1 1 4 1 3	0 0 0 0 1 1 1 1 0 0 4 1	19 17 16 12 8 4 3 2 0 0 81 94	19.0 17.0 16.0 12.0 8.0 4.0 3.0 2.0 0.0 0.0 81.0 94.0
Quigley Copper Williams Vandersloot Parker Hebard Prince Dolson Colson Mavunga TEAM OPPONENTS	1 1 1 1 1 1 1 1 1 1 1 1 1 1 1 1 1 1 1	28 35 32 36 25 18 9 16 0 1 200 200	FG 7 7 6 5 1 2 1 1 0 0 30 31 GAM	E HI	GA 9 14 14 10 4 4 0 0 60 70	PCT .778 .500 .429 .500 .250 .500 .250500 .443	FG 1 2 2 0 0 1 0 0 8 5	FGA 3 4 5 4 1 0 1 2 0 0 20 17	PCT .333 .500 .400 .500 .000	FT 1 4 1 2 0 6 0 0 0 0 0 13 27 RAGE 1	FTA 4 4 2 0 6 0 0 0 0 0 16 29	PCT 1.000 .250 1.000 1.000813 .931	OFF 0 0 3 1 1 0 0 0 0 0 5 17	DEF 0 0 2 3 7 2 0 2 0 0 0	TOT 0 0 5 4 8 2 0 2 0 0 21 40	0 4 2 6 3 0 0 3 0 0 18 22	1 2 3 4 3 2 1 2 0 1 19 15	0 0 0 0 0 0 0 0 0 0 0 0 0 0	0 2 2 2 2 2 0 0 0 0 0 8 6	1 2 1 2 3 2 0 0 0 0 1 1 4 1 3	0 0 0 0 1 1 1 1 0 0 0 4	199 177 166 122 8 4 3 2 0 0 0 81 94	19.0 17.0 16.0 12.0 8.0 4.0 3.0 2.0 0.0 81.0 94.0
Quigley Copper Williams Vandersloot Parker Hebard Prince Dolson Colson Mavunga FEAM DPPONENTS	1 1 1 1 1 1 1 1 1 1 1 1 1 1 1 1 1 1 1	28 35 32 36 25 18 9 16 0 1 200 200	FG 7 7 6 5 1 2 1 1 0 0 30 31 GAM	E HI	GA 9 14 14 10 4 4 0 0 60 70	PCT .778 .500 .429 .500 .250 .500 .250500 .443	FG 1 2 2 0 0 1 0 0 8 5	FGA 3 4 5 4 1 0 1 2 0 0 20 17	PCT .333 .500 .400 .500 .000 1.000 .000400 .294 B AST	FT 1 4 1 2 0 6 0 0 0 0 0 13 27 RAGE 1 SY	FTA 4 4 2 0 6 0 0 0 16 29 PER TL	PCT 1.000 .250 1.000 1.000 .813 .931	OFF 0 0 3 1 1 0 0 0 0 0 5 17	DEF 0 0 2 3 7 2 0 2 0 0 16 23	TOT 0 0 5 4 8 2 0 2 0 0 21 40	0 4 2 6 3 0 0 3 0 0 18 22	1 2 3 4 3 2 1 2 0 1 19 15	0 0 0 0 0 0 0 0 0	0 2 2 2 2 2 0 0 0 0 0 8 6	1 2 1 2 3 2 0 0 0 0 1 1 4 1 3	0 0 0 0 1 1 1 1 0 0 4 1	19 17 16 12 8 4 3 2 0 0 81 94	19.0 17.0 16.0 12.0 8.0 4.0 3.0 2.0 0.0 0.0 81.0 94.0
Quigley Copper Williams Vandersloot Parker Hebard Prince Dolson Colson Mavunga TEAM DPPONENTS PLAYER Quigley	1 1 1 1 1 1 1 1 1 1 1 1 1 1 1 1 1 1 1	28 35 32 36 25 18 9 16 0 1 200 200 SINGLE EEB AS	FG 7 7 6 5 1 2 1 1 0 0 3 1 3 1 -GAM	E HI	GA 9 14 14 10 4 4 1 4 0 0 60 70 GHS	PCT .778 .500 .429 .500 .500 .500 .500 .250 .500 .443	FG 1 2 2 2 0 0 1 0 0 8 5	FGA 3 4 5 4 1 0 1 2 0 0 20 17 RE	PCT .333 .500 .400 .500 .000	FT 1 4 1 2 0 6 0 0 0 0 0 0 13 27 RAGE 1 SC	FTA 4 4 2 0 6 0 0 0 0 16 29 PER 1 TL 00	PCT 1.000 .250 1.000 1.000813 .931 GAME - TO	OFF 0 0 3 1 1 0 0 0 0 0 5 17	DEF 0 0 2 3 7 2 0 2 0 0 16 23	TOT 0 0 5 4 8 2 0 2 0 0 0 21 40	0 4 2 6 3 0 0 3 0 0 18 22	1 2 3 4 3 2 1 2 0 1 19 15 HIGH	0 0 0 0 0 0 0 0 0 0 0 0 0 0 0 0 0 0 0	0 2 2 2 2 0 0 0 0 0 8 6	1 2 1 2 3 2 0 0 0 1 1 4 13	0 0 0 1 1 1 1 0 0 4 1 IED T	19 17 16 12 8 4 3 2 0 0 81 94	19.0 17.0 16.0 12.0 8.0 4.0 3.0 2.0 0.0 81.0 94.0 ASON)-
Quigley Copper Williams Vandersloot Parker Hebard Prince Dolson Colson Mavunga TEAM DPPONENTS PLAYER Quigley Copper	1 1 1 1 1 1 1 1 1 1 1 1 1 1 1 1 1 1 1	28 35 32 36 25 18 9 16 0 1 200 200 SINGLE EEB AS 0	FG 7 7 6 5 1 2 1 1 0 0 3 1 1 -GAM T ST 0 0	E HI	GA 9 14 14 10 4 1 4 0 0 60 70 GHS BL 0	PCT .778 .500 .429 .500 .250 .500 .250 .500 .443	FG 1 2 2 2 0 0 0 1 0 0 8 5 5	FGA 3 4 5 4 1 0 1 2 0 0 20 17 REI 0	PCT .333 .500 .400 .500 .000 1.000 .000400 .294 AVE BB AST 0 0.00 0 4.00	FT 1 1 2 0 6 0 0 0 0 0 13 27 RAGE 1 Sr 0	FTA 4 4 2 0 6 0 0 0 16 29 PER TL 00 00	PCT 1.000 .250 1.000 1.000 1.000 813 .931 GAME - TO 1.0	OFF 0 0 3 1 1 0 0 0 0 0 5 17	DEF 0 0 2 3 7 2 0 2 0 0 16 23 PTS	TOT 0 0 5 4 8 2 0 2 0 0 21 40	0 4 2 6 3 0 0 3 0 0 18 22 CAREER FG	1 2 3 4 3 2 1 2 0 1 19 15 HIGH	0 0 0 0 0 0 0 0 0 0 0 0 0 7	0 2 2 2 2 0 0 0 0 0 8 6	1 2 1 2 3 2 0 0 0 1 14 13 , T=T	0 0 0 0 1 1 1 1 0 0 4 1 1 IED T REB	19 17 16 12 8 4 3 2 0 0 8 8 1 94 HIS SE. AST	19.0 17.0 16.0 12.0 8.0 4.0 3.0 0.0 0.0 81.0 94.0 ASON)- PTS 24
Quigley Copper Williams Vandersloot Parker Hebard Prince Dolson Colson Mavunga TEAM DPPONENTS PLAYER Quigley Copper Williams	1 1 1 1 1 1 1 1 1 1 1 1 1 1 1 1 1 1 1	28 35 32 36 25 18 9 16 0 1 200 200 SINGLE EEB AS 0 0 5	FG 7 7 7 6 5 1 2 1 1 0 0 30 31 T STT 0 0 4 2 2 2 2	F HI	GA 9 14 14 10 4 4 1 4 0 0 60 70 GHS BL 0 0	PCT .778 .500 .429 .500 .500 .500 .500 .250 .500 .443	FG 1 2 2 0 0 1 0 0 8 5 MIN 28.0 34.6 32.1	FGA 3 4 5 4 1 0 1 2 0 0 0 20 17 REE 0	PCT .333 .500 .400 .500 .000 1.000 .000 .294 AVE B AST 0.00 0 4.00 0 2.00	FT 1 1 2 0 6 0 0 0 0 0 13 27 RAGE 1 S' 2 . 1 2 . 1	FTA 4 4 4 2 0 6 0 0 0 0 0 16 29 PER 1 1 1 1 1 1 1 1 1 1 1 1 1 1 1 1 1 1 1	PCT 1.000 .250 1.000 1.000 .813 .931 GAME - TO 1.0 2.0	OFF 0 0 3 1 1 0 0 0 0 5 17	DEF 0 0 2 3 7 2 0 2 0 0 16 23 19.0 17.0 16.0	TOT 0 0 0 5 4 8 2 0 0 2 1 4 0	0 4 2 6 3 0 0 3 0 0 18 22 CAREER FG 9 7C 6C	1 2 3 4 3 2 1 2 0 1 19 15 HIGH FGA 15 14C 14C	0 0 0 0 0 0 0 0 0 0 0 0 0 0 7 7 2 2	0 2 2 2 2 2 0 0 0 0 8 6	1 2 1 2 3 2 0 0 0 0 1 14 13 , T=T TA 8 4C 2T	0 0 0 0 1 1 1 1 0 0 4 4 1 IED T REB 5 3 5C	19 17 16 12 8 4 3 2 0 0 81 94 HIS SE AST 6 4C 3	19.0 17.0 16.0 12.0 8.0 0.0 0.0 0.0 81.0 94.0 ASON)- PTS 24 17C 16C
Quigley Copper Williams Vandersloot Parker Hebard Prince Dolson Colson Mavunga TEAM DPPONENTS PLAYER Quigley Copper Williams Vandersloot	1 1 1 1 1 1 1 1 1 1 1 1 1 1 1 1 1 1 1	28 35 32 36 25 18 9 16 0 1 200 200 SINGLE EBB AS 0 0 5 4	FG 7 7 7 6 6 5 1 2 2 1 1 0 0 0 3 3 1 T STT 0 0 0 4 2 2 2 2 2 6 6 2	E HI. TO: 1 2 1 2	GA 9 14 14 10 4 4 1 4 0 0 660 770 GHS BL 0 0 0 0	PCT .778 .500 .429 .500 .250 .500 .250 .500 .443 PTS 19 17 16 12	FG 1 2 2 0 0 1 0 0 8 5 MIN 28.0 34.6 32.1 35.6	FGA 3 4 5 4 1 0 0 1 2 0 0 0 20 17	PCT .333 .500 .500 .500 .000 .500 .000400 .294 AVE B AST 0 0.0 0 4.0 0 0 6.0 0 6.0 0	FT 1 1 2 0 6 0 0 0 0 0 13 27 Sf 0 2 2 2	FTA 4 4 2 0 6 0 0 0 0 0 16 29 PER 1 1 0 0 0 0 0 0 0 0 0 0 0 0 0 0 0 0 0	PCT 1.000 .250 1.000 1.000 813 .931 GAME - TO 1.0 2.0 1.0	OFF 0 0 3 1 1 0 0 0 0 0 5 17 BLK 0.00 0.00 0.00	DEF 0 0 2 3 7 2 0 2 0 0 16 23 PTS 19.0 17.0 16.0	TOT 0 0 0 5 4 8 2 0 0 2 1 4 0	0 4 2 6 3 0 0 0 18 22 CAREER FG 9 7C 6C 9	1 2 3 4 3 2 1 2 0 1 19 15 HIGH FGA 15 14C 14C 15	0 0 0 0 0 0 0 0 0 0 0 0 0 0 0 0 0 0 0	0 2 2 2 2 2 2 2 2 2 0 0 0 0 0 8 6 FF FF	1 2 1 2 3 2 0 0 0 1 14 13 7, T=T TA 8 4C 2T 8	0 0 0 0 1 1 1 1 0 0 4 1 1 IED T REB 5 3 5C 6	19 17 16 12 4 3 2 0 0 81 94 HIS SE. AST 6 4C C 3	19.0 17.0 16.0 12.0 8.0 4.0 3.0 0.0 0.0 81.0 94.0 ASON)- PTS 24 17C 16C 21
Quigley Copper Williams Vandersloot Parker Hebard Prince Dolson Colson Mavunga TEAM DPPONENTS PLAYER Quigley Copper Williams Vandersloot Parker	1 1 1 1 1 1 1 1 1 1 1 1 1 1 1 1 1 1 1	28 35 32 36 25 18 9 16 0 1 200 200 SINGLE EB AS 0 0 5 4 8	FG 7 7 7 6 6 5 1 2 2 1 1 1 0 0 3 3 1 3 1 T STT 0 0 0 4 2 2 2 2 2 6 2 3 3 2	E HI TO: 1 2 1 2 3	GA 9 14 14 10 4 4 1 4 0 0 660 70 GHS BL 0 0 0 1	PCT .778 .500 .429 .500 .250 .500 .250 .500 .443	FG 1 2 2 0 0 1 0 0 8 5 MIN 28.0 34.6 32.1 35.6 25.1	FGA 3 4 5 4 1 0 0 1 2 0 0 0 20 17 REI 0 0 0 5 4 4 8 6 8 8 6 8 6 8 6 8 6 8 6 8 6 8 6 8	PCT .333 .500 .400 .500 .000 1.000 .294 AVE B AST 0 0.0 0 4.0 0 0 6.0 0 0 3.0 0 0 0 0 0 0 0 0 0 0 0 0 0 0 0	FT 1 1 2 0 6 0 0 0 0 0 13 27 SS 0	FTA 4 4 4 2 0 6 0 0 0 0 0 16 29 PER 1 1 TL 1 0 0 0 0 0 0 0 0 0 0 0 0 0 0 0 0 0 0	PCT 1.000 .250 1.000 1.000813 .931 GAME - TO 1.0 2.0 1.0 3.0	OFF 0 0 3 1 1 0 0 0 0 5 17 BLK 0.00 0.00 0.00 0.00	DEF 0 0 2 3 7 2 0 0 0 16 23 PTS 19.0 17.0 12.0 8.0	TOT 0 0 5 4 8 2 0 2 0 0 21 40	0 4 2 6 3 0 0 3 0 18 22 CAREER FG 9 7C 6C 9 4	1 2 3 4 3 2 1 2 0 1 1 19 15 HIGH FGA 15 14C 14C 14C	0 0 0 0 0 0 0 0 0 0 0 0 0 0 0 0 0 0 0	0 2 2 2 2 2 2 2 0 0 0 0 0 0 0 8 6 6 F F T	1 2 3 3 2 2 0 0 0 1 144 13 7 T=TTA 8 4C 2T 8 6T	0 0 0 0 1 1 1 1 0 0 4 1 IED T REB 5 3 5C 6 8C	19 17 16 12 8 4 3 2 0 0 81 94 HIS SE AST 6 4C 3 14 3C	19.0 17.0 16.0 12.0 8.0 3.0 2.0 0.0 81.0 94.0 ASON)- PTS 24 17C 16C 21
Quigley Copper Williams Vandersloot Parker Hebard Prince Dolson Colson Mavunga TEAM DPPONENTS PLAYER Quigley Copper Williams Vandersloot Parker Hebard	1 1 1 1 1 1 1 1 1 1 1 1 1 1 1 1 1 1 1	28 35 32 36 25 18 9 16 0 1 200 200 SINGLE EEB AS 0 0 5 4 8 2	FG 7 7 7 6 6 5 5 1 2 2 1 1 1 0 0 0 3 3 1 3 1 T STT 0 0 0 4 2 2 2 2 2 2 2 2 2 3 3 2 0 0 0	E HI TO: 1 2 1 2 3 2	GA 9 14 14 10 4 4 1 4 0 0 660 70 GHS BL 0 0 0 1 1	PCT .778 .500 .429 .500 .250 .500 .250 .443500 .443716 .12 .8 4	FG 1 2 2 0 0 1 0 0 8 5 MIN 28.0 34.6 32.1 35.6 25.1 18.0	FGA 3 4 5 4 1 0 0 1 2 0 0 0 20 17	PCT .333 .500 .400 .500 .000 .000 .294	FT 1 1 2 2 0 6 0 0 0 0 13 27 SS SS 2	FTA 4 4 2 0 6 0 0 0 0 0 16 29 PER 7 TL 000 000 000 000 000 000 000 000 000	PCT 1.000 .250 1.000 1.000 813 .931 GAME - TO 1.0 2.0 1.0 2.0 3.0 2.0	OFF 0 0 3 1 1 0 0 0 0 5 17 BLK 0.00 0.00 0.00 0.00 1.00 1.00	DEF 0 0 2 3 7 2 0 0 16 23 PTS 19.0 17.0 16.0 12.0 8.0 4.0	TOT 0 0 5 4 8 2 0 2 0 0 21 40	0 4 2 6 3 0 0 18 22 CAREER FG 9 7C 6C 9 4 2C	1 2 3 4 3 2 1 2 0 1 1 19 15 HIGH FGA 15 14C 15 11 4C	0 0 0 0 0 0 0 0 0 0 0 0 0 0 0 0 0 0 0	0 2 2 2 2 2 2 2 2 0 0 0 0 0 8 6 6 ==SET F	1 2 1 2 3 3 2 0 0 0 0 1 1 4 1 3 3 7 TTA 8 4 C 2 T 8 6 T 0 C	0 0 0 0 1 1 1 0 0 4 1 1 IED T REB 5 3 5 6 8C 2C	19 17 16 122 2 0 0 81 94 HIS SE AST 6 4C 3 14 3C 0C	19.0 17.0 16.0 12.0 8.0 4.0 3.0 2.0 0.0 0.0 81.0 94.0 ASON)- PTS 24 17C 16C 21 11 4C
Williams Vandersloot Parker Hebard Prince Dolson Colson Mavunga TEAM DPPONENTS PLAYER Quigley Copper Williams Vandersloot Parker Hebard Prince	1 1 1 1 1 1 1 1 1 1 1 1 1 1 1 1 1 1 1	28 35 32 36 25 18 9 16 0 1 200 200 SINGLE EEB AS 0 0 5 4 8 2	FG 7 7 7 6 6 5 5 1 2 2 1 1 1 0 0 0 30 31 1 T STT 0 0 0 4 2 2 2 6 2 2 6 2 2 3 3 2 2 0 0 0 0 0 0	E HI TO: 1 2 1 2 3 2 0	GA 9 14 14 10 4 4 1 4 0 0 660 70 GHS BL 0 0 0 1 1 1 1	PCT .778 .500 .429 .500 .250 .500 .250 .250 .443 .43 .43	FG 1 2 2 2 0 0 0 1 1 0 0 0 8 5 5	FGA 3 4 5 4 1 0 0 1 1 2 0 0 0 20 17	PCT .333 .500 .500 .400 .500 .000 .294 .000 .294 .000 .200 .200 .200 .200 .000 .000 .00	FT 1 4 1 2 2 0 6 6 0 0 0 0 0 1 3 2 7 Sr 0	FTA 4 4 2 0 6 6 0 0 0 0 16 29 PER 1 1 0 0 0 0 0 0 0 0 0 0 0 0 0 0 0 0 0	PCT 1.000 .250 1.000 1.000813 .931 GAME - TO 1.0 2.0 3.0 2.0 0.0	OFF 0 0 3 1 1 0 0 0 0 0 5 17 BLK 0.00 0.00 0.00 0.00 0.00	DEF 0 0 2 3 7 2 0 0 2 0 16 23 PTS 19.0 16.0 12.0 8.0 4.0 3.0	TOT 0 0 5 4 8 2 0 0 2 1 4 0	0 4 2 6 3 0 0 18 22 CAREER FG 9 7C 6C 9 4 2C 1C	1 2 3 4 3 2 1 2 0 1 19 15 HIGH FGA 15 14C 14C 15 11 4C 1C	0 0 0 0 0 0 0 0 0 0 0 0 0 0 0 0 0 0 0	0 2 2 2 2 2 2 2 0 0 0 0 0 8 6 6 ==SET F	1 2 1 2 3 3 2 2 0 0 0 0 1 1 4 1 3 3 4 C 2 T 8 8 6 G T 0 C O T	0 0 0 0 0 0 0 1 1 1 1 1 1 1 1 1 1 1 1 1	19 17 16 122 8 4 4 3 2 0 0 81 94 HIS SE AST 6 4C 2 3 14 3C 00 0T	19.0 17.0 16.0 12.0 8.0 4.0 3.0 0.0 0.0 81.0 94.0 ASON)-PTS 24 17C 16C 21 11 4C 3C
Quigley Copper williams Vandersloot Parker Hebard Prince Dolson Colson Mavunga TEAM DPPONENTS PLAYER Quigley Copper Williams Vandersloot Parker Hebard Prince Dolson	1 1 1 1 1 1 1 1 1 1 1 1 1 1 1 1 1 1 1	28 35 32 36 25 18 9 16 0 1 200 200 SINGLE EEB AS 0 0 5 4 8 2	FG 77 77 66 55 12 22 11 11 00 00 331 T STT 00 00 44 22 22 26 62 23 20 00 00 00 33 00	E HI TO: 1 2 1 2 3 2 0 0 0	GA 9 14 114 10 4 4 1 4 0 0 660 770 GHS BL 0 0 0 1 1 1 1 1	PCT .778 .500 .429 .500 .250 .250 .500 .443	FG 1 2 2 2 0 0 0 1 0 0 0 8 5 5	FGA 3 4 5 4 1 0 0 1 2 0 0 0 20 17	PCT .333 .500 .400 .500 .000 .200 .200 .3.0 .000 .3.0 .000 .3.0 .000 .3.0 .3.0	FT 1 4 1 2 0 0 6 0 0 0 0 0 13 27 0 Sr 2 2 2 2 0	FTA 4 4 2 0 6 6 0 0 0 0 16 29 PER 4 1 0 0 0 0 0 0 0 0 0 0 0 0 0 0 0 0 0 0	PCT 1.000 .250 1.000 1.000813 .931 GAME - TO 1.0 2.0 3.0 2.0 3.0 0.0	OFF 0 0 3 1 1 0 0 0 0 5 17 BLK 0.00 0.00 0.00 0.00 1.00 1.00 1.00	DEF 0 0 2 3 7 2 0 2 0 16 23 PTS 19.0 17.0 16.0 8.0 4.0 3.0 2.0 1.0 1.0 1.0 1.0 1.0 1.0 1.0 1	TOT 0 0 5 4 8 2 0 0 2 1 4 0	0 4 2 6 3 0 0 0 18 22 CAREER FG 9 7C 6C 9 4 2C 1C 6	1 2 3 4 4 3 2 1 1 2 2 0 1 1 1 9 1 5 1 1 4 C 1 5 1 1 4 C 1 C 1 C 1 0	0 0 0 0 0 0 0 0 0 0 0 0 0 0 0 0 0 0 0	0 2 2 2 2 2 2 2 2 0 0 0 0 0 0 8 6 6 FT T	1 2 1 2 3 3 2 2 0 0 0 0 1 1 4 1 3 4 C 2 T 8 6 T 0 C 0 C T 4	0 0 0 0 0 0 0 0 1 1 1 1 1 1 1 1 1 1 1 1	19 17 16 122 8 4 4 3 2 0 0 0 81 1 94 HIS SE AST 6 4C 3 14 3C 0 0T 3T	19.0 17.0 16.0 12.0 8.0 4.0 3.0 0.0 0.0 94.0 ASON)- PTS 24 17C 16C 21 11 4C 21 3C
Quigley Copper Williams Vandersloot Parker Hebard Prince Dolson Colson Mavunga TEAM DPPONENTS PLAYER Quigley Copper Williams Vandersloot Parker Hebard Prince Dolson Colson	1 1 1 1 1 1 1 1 1 1 1 1 1 1 1 1 1 1 1	28 35 32 36 25 18 9 16 0 1 200 200 SINGLE EB AS 0 0 5 4 4 8 2 2	FG 77 77 66 55 11 22 11 11 11 00 00 330 311GAMMT STT 04 22 22 22 26 23 32 20 00 00 00 33 00 00 00 00 00 00 00 00 00	E HII TO 1 2 1 1 2 3 2 0 0 0 0	GA 9 14 14 10 4 4 1 4 0 0 660 70 GHS BL 0 0 0 1 1 1 1 0	PCT .778 .500 .429 .500 .250 .500 .250 .500 .443500 .443716 .12 .8 .4 .3 .2 .0	FG 1 2 2 2 2 0 0 0 1 0 0 8 5 5	FGA 3 4 5 4 1 0 0 0 0 20 17	PCT .333 .500 .400 .500 .000 .000 .294 AVE B AST 0 0 0 0 0 0 0 0 0 0 0 0 0 0 0 0 0 0 0	FT 1 4 1 2 0 0 6 0 0 0 0 0 13 27	FTA 4 4 2 0 0 6 0 0 0 0 16 29 PER 7 10 0 0 0 0 0 0 0 0 0 0 0 0 0 0 0 0 0	PCT 1.000 .250 1.000 1.000 813 .931 GAME - TO 1.0 2.0 1.0 2.0 3.0 2.0 0.0 0.0	OFF 0 0 0 3 1 1 1 0 0 0 0 0 0 0 0 0 0 0 0 0	DEF 0 0 2 3 3 7 2 0 0 0 16 23 19.0 17.0 16.0 0 4.0 3.0 0 2.0 0.0 0.0 0.0 0.0 0.0 0.0 0.0 0.0	TOT 0 0 5 4 8 2 0 0 2 1 4 0	0 4 2 6 3 0 0 3 0 0 18 22 CAREER FG 9 7C 6C 9 4 2C 1C 6	1 2 3 4 4 3 2 1 1 2 2 0 1 1 1 9 1 5 1 4 C 1 5 1 1 4 C 1 C 1 0 3 3	0 0 0 0 0 0 0 0 0 0 0 0 0 0 0 0 0 0 0	0 2 2 2 2 2 2 2 2 0 0 0 0 0 8 6 6 FT T	1 2 1 2 2 3 2 2 0 0 0 1 1 4 1 3 4 C 2 T 8 6 G T 0 C O T 4 2	0 0 0 0 0 0 0 0 0 0 0 0 0 0 0 0 0 0 0	19 17 16 16 12 8 4 3 2 0 0 81 94 HIS SE. AST 6 4C 3 14 3 3 14 3 C 0 0 0 0 0 0 0 0 0 0 0 0 0 0 0 0 0 0	19.0 17.0 16.0 8.0 4.0 3.0 0.0 81.0 94.0 ASON)-PTS 24 17C 16C 21 11 4C 3C 16
Quigley Copper Williams Vandersloot Parker Hebard Prince Dolson Colson Mavunga TEAM DPPONENTS PLAYER Quigley Copper Williams Vandersloot Parker Hebard Prince Dolson	1 1 1 1 1 1 1 1 1 1 1 1 1 1 1 1 1 1 1	28 35 32 36 25 18 9 16 0 1 200 200 SINGLE EB AS 0 0 5 4 4 8 2 2	FG 77 77 66 55 12 22 11 11 00 00 331 T STT 00 00 44 22 22 26 62 23 20 00 00 00 33 00	E HI TO: 1 2 1 2 3 2 0 0 0	GA 9 14 114 10 4 4 1 4 0 0 660 770 GHS BL 0 0 0 1 1 1 1 1	PCT .778 .500 .429 .500 .250 .250 .500 .443	FG 1 2 2 2 0 0 0 1 0 0 0 8 5 5	FGA 3 4 5 4 1 0 0 1 2 0 0 0 20 17	PCT .333 .500 .400 .500 .000 .000 .294 AVE B AST 0 0 0 0 0 0 0 0 0 0 0 0 0 0 0 0 0 0 0	FT 1 4 1 2 0 0 6 0 0 0 0 0 13 27	FTA 4 4 2 0 0 6 0 0 0 0 16 29 PER 7 10 0 0 0 0 0 0 0 0 0 0 0 0 0 0 0 0 0	PCT 1.000 .250 1.000 1.000813 .931 GAME - TO 1.0 2.0 3.0 2.0 3.0 0.0	OFF 0 0 3 1 1 0 0 0 0 5 17 BLK 0.00 0.00 0.00 0.00 1.00 1.00 1.00	DEF 0 0 2 3 7 2 0 2 0 16 23 PTS 19.0 17.0 16.0 8.0 4.0 3.0 2.0 1.0 1.0 1.0 1.0 1.0 1.0 1.0 1	TOT 0 0 5 4 8 2 0 0 2 1 4 0	0 4 2 6 3 0 0 0 18 22 CAREER FG 9 7C 6C 9 4 2C 1C 6	1 2 3 4 4 3 2 1 1 2 2 0 1 1 1 9 1 5 1 1 4 C 1 5 1 1 4 C 1 C 1 C 1 0	0 0 0 0 0 0 0 0 0 0 0 0 0 0 0 0 0 0 0	0 2 2 2 2 2 2 2 2 0 0 0 0 0 8 6 6 FT T	1 2 1 2 3 3 2 2 0 0 0 0 1 1 4 1 3 4 C 2 T 8 6 T 0 C 0 C T 4	0 0 0 0 0 0 0 0 1 1 1 1 1 1 1 1 1 1 1 1	19 17 16 122 8 4 4 3 2 0 0 0 81 1 94 HIS SE AST 6 4C 3 14 3C 0 0T 3T	19.0 17.0 16.0 12.0 8.0 4.0 3.0 0.0 0.0 94.0 ASON)- PTS 24 17C 16C 21 11 4C 21 3C

First Round (Single Elimination)

- (7) Connecticut 94, (6) Chicago 81
- (**5) Phoenix 85,** (8) Washington 84

Second Round (Single Elimination)

- **(4) Minnesota 80,** (5) Phoenix 79
- (7) Connecticut 73, (3) Los Angeles 59

SEMIFINALS - Best-of-Five Series

Series 1

- Game 1 **(7) Connecticut 87,** (1) Las Vegas 62
- Game 2 **(1) Las Vegas 83,** (7) Connecticut 75
- Game 3 **(7) Connecticut 77,** (1) Las Vegas 68
- Game 4 **(1) Las Vegas 84,** (7) Connecticut 75

Game 5 - (1) Las Vegas 66, (7) Connecticut 63

Series 2

- Game 1 (4) Minnesota vs. (2) Seattle Postponed
- Game 1 (2) Seattle 88, (4) Minnesota 86
- Game 2 (2) Seattle 89, (4) Minnesota 79
- Game 3 (2) Seattle 92, (4) Minnesota 71

FINALS - Best-of-Five Series

- Game 1 (2) Seattle 93, (1) Las Vegas 80
- Game 2 (2) Seattle 104, (1) Las Vegas 91
- Game 3 (2) Seattle 92, (1) Las Vegas 59

ALL-TIME PLAYOFF RESULTS

2013 (0-2)

Eastern Conference First Round

September 20 vs. Indiana L 72-85 September 22 at Indiana L 57-79

2014 (4-5)

Eastern Conference Semifinals

August 22 at Atlanta W 80-77 August 24 vs. Atlanta L 83-92 August 26 at Atlanta W 81-80

Eastern Conference Finals (Won 2-1)

August 30 at Indiana L 70-77 September 1 vs. Indiana W 86-84 September 3 at Indiana W 75-62

WNBA Finals (Lost 0-3)

September 7 at Phoenix L 62-83 September 9 at Phoenix L 68-97 September 12 vs. Phoenix L 82-87

2015 (1-2)

Eastern Conference Semifinals

September 17 vs. Indiana W 77-72 September 19 at Indiana L 82-89 September 21 vs. Indiana L 89-100

2016 (2-3)

WNBA Second Round

September 25 vs. Atlanta W 108-98

WNBA Semifinals (Lost 1-3)

September 28 at Los Angeles L 75-95
September 30 at Los Angeles L 84-99
October 2 vs. Los Angeles W 70-66
October 4 vs. Los Angeles L 75-95

2019 (1-1) WNBA First Round

September 11 vs. Phoenix W 105-76

WNBA Second Round

September 15 at Las Vegas L 92-93

2020 (0-1)

WNBA First Round

September 15 vs. Connecticut L 81-94

SHY ALL-TIME PLAYOFF HIGHS & LOWS

Sky Playoff Highs *Denotes the most recent occurence

Points	108	vs. Atlanta	9/25/16
1st Half Points	56	vs. Atlanta	9/25/16
2nd Half Points	61	vs. Phoenix	9/11/19
Largest Win Margin	29	vs. Phoenix	9/11/19
Field Goals Made	44	vs. Atlanta	9/25/16
Field Goals Attempted	82	at Las Vegas	9/15/19
Field Goal Pct. (Game)	.571	vs. Indiana	9/21/15
3-Point FGs Made	9 (2 Times)	at Las Vegas*	9/15/19
3-Point FGs Attempted	32	at Las Vegas	9/15/19
3-Point FG Pct.	.500 (2 Times)	vs. Phoenix*	9/11/19
Free Throws Made	23	vs. Atlanta	8/24/14
Free Throws Attempted	29	vs. Atlanta	8/24/14
Free Throw Pct.	1.000 (2 Times)	vs. Indiana*	9/21/15
Offensive Rebounds	17	vs. Atlanta	9/25/16
Defensive Rebounds	33	vs. Phoenix	9/11/19
Total Rebounds	43	vs. Indiana	9/17/15
Assists	30	vs. Phoenix	9/11/19
Steals	15	at Los Angeles	9/30/16
Blocked Shots	13	vs. Indiana	9/1/14
Turnovers	18	vs. Los Angeles	10/4/16

Sky Playoff Lows *Denotes the most recent occurence

Points	57	at Indiana	9/22/13
1st Half Points	20	at Phoenix	9/7/14
2nd Half Points	32 (2 Times)	at Los Angeles*	9/30/16
Largest Margin of Defeat	29	at Phoenix	9/9/14
Field Goals Made	17	at Indiana	9/22/13
Field Goals Attempted	55	at Indiana	9/3/14
Field Goal Pct. (Game)	.298	at Indiana	9/22/13
3-Point FGs Made	0	at Los Angeles	9/28/16
3-Point FGs Attempted	2	at Los Angeles	9/28/16
3-Point FG Pct.	.000	at Los Angeles	9/28/16
Free Throws Made	8	vs. Indiana	9/17/15
Free Throws Attempted	10	vs. Indiana	9/21/15
Free Throw Pct.	.667	vs. Indiana	9/17/15
Offensive Rebounds	5 (3 Times)	vs. Connecticut*	9/15/20
Defensive Rebounds	16 (2 Times)	vs. Connecticut*	9/15/20
Total Rebounds	21	vs. Connecticut*	9/15/20
Assists	6	at Indiana	8/30/14
Steals	1	vs. Indiana	9/21/15
Blocked Shots	1	at Los Angeles	9/30/16
Turnovers	8 (4 Times)	at Las Vegas*	9/15/19

OPP. ALL-TIME PLAYOFF HIGHS & LOWS

Opponent Playoff Highs * Denotes the most recent occurence

		9/21/15
57	at Los Angeles	9/30/16
53	vs. Connecticut	9/15/20
29	at Phoenix	9/9/14
38	at Phoenix	9/7/14
87	vs. Indiana	9/1/14
.585	at Phoenix	9/7/14
10 (4 Times)	at Los Angeles*	9/30/16
33	vs. Los Angeles	10/2/16
.833	at Atlanta	8/22/14
28	vs. Los Angeles	10/4/16
34	vs. Atlanta	9/25/16
1.000	vs. Phoenix	9/12/14
20	vs. Indiana	9/1/14
34	at Las Vegas	9/15/19
49	vs. Indiana	9/1/14
27	at Phoenix 9/7/1	
13	vs. Los Angeles 10/4/16	
11	at Phoenix 9/7/14	
18 (2 Times)	at Las Vegas*	9/15/19
	53 29 38 87 .585 10 (4 Times) 33 .833 28 34 1.000 20 34 49 27 13 11	53 vs. Connecticut 29 at Phoenix 38 at Phoenix 87 vs. Indiana .585 at Phoenix 10 (4 Times) at Los Angeles* .833 at Atlanta 28 vs. Los Angeles 34 vs. Atlanta 1.000 vs. Phoenix 20 vs. Indiana 34 at Las Vegas 49 vs. Indiana 27 at Phoenix 13 vs. Los Angeles 11 at Phoenix

Opponent Playoff Lows * Denotes the most recent occurence

Points	62	at Indiana	9/3/14
1st Half Points	29	at Indiana	9/3/14
2nd Half Points	26	at Atlanta	8/26/14
Largest Margin of Defeat	29	vs. Phoenix	9/11/19
Field Goals Made	21	at Indiana	9/3/14
Field Goals Attempted	53	vs. Los Angeles	10/4/16
Field Goal Pct. (Game)	.344	at Indiana	9/3/14
3-Point FGs Made	1	at Indiana	9/19/15
3-Point FGs Attempted	9	at Atlanta	8/26/14
3-Point FG Pct.	.063	at Indiana	9/19/15
Free Throws Made	1	at Phoenix	9/7/14
Free Throws Attempted	2	at Phoenix	9/7/14
Free Throw Pct.	.500	at Phoenix	9/7/14
Offensive Rebounds	4	vs. Los Angeles	10/4/16
Defensive Rebounds	17	vs. Indiana	9/21/15
Total Rebounds	23	vs. Indiana	9/21/15
Assists	9	at Indiana	9/3/14
Steals	3 (3 Times)	vs. Los Angeles* 10/2/1	
Blocked Shots	1 (3 Times)	vs. Connecticut* 9/15/20	
Turnovers	4	at Indiana	8/30/14

RECORDS



RECORDS

Year	May	June	July	Aug.	Sept.	Total
2006	1-3	1-10	2-10	1-6	-	5-29
2007	1-3	6-5	5-7	2-5	-	14-20
2008	1-2	3-7	4-8	3-0	1-5	12-22
2009	-	6-3	3-7	5-6	2-2	16-18
2010	2-4	4-5	6-5	2-6	-	14-20
2011	-	4-5	4-5	6-6	0-4	14-20
2012	2-1	5-4	1-4	1-6	5-5	14-20
2013	2-0	5-3	5-2	9-3	3-2	24-10
2014	5-1	2-7	4-8	4-3	-	15-19
2015	-	5-5	6-3	7-4	3-1	21-13
2016	2-4	4-5	5-4	2-0	5-3	18-16
2017	1-5	2-7	5-4	4-4	0-2	12-22
2018	2-2	4-7	4-8	3-4	-	13-21
2019	0-1	6-5	5-3	7-4	2-1	20-14
2020	-	-	2-1	9-5	1-4	12-10
Total	19-26	57-78	61-79	65-62	22-29	224-274
Total %	.422	.422	.436	.512	.431	.450

YEAR-BY-YEAR LEADERS

Scoring: Bold= Highest All-Time Leader

Year	Player	G	PTS	AVG
2006	Candice Dupree	34	467	13.7
2007	Candice Dupree	33	544	16.5
2008	Jia Perkins	34	577	17.0
2009	Candice Dupree	34	534	15.7
2010	Sylvia Fowles	34	606	17.8
2011	Sylvia Fowles	34	680	20.0
2012	Epiphanny Prince	26	471	18.1
2013	Elena Delle Donne	30	543	18.1
2014	Epiphanny Prince	26	391	15.0
2015	Elena Delle Donne	31	725	23.4
2016	Elena Delle Donne	28	601	21.5
2017	Allie Quigley	31	509	16.4
2018	Allie Quigley	32	493	15.4
2019	Diamond DeShields	34	551	16.2
2020	Allie Quigley	22	338	15.4

FT% (Min 50 FTA): Bold= Highest All-Time Leader

ri /6 (IVIIII 50 FIA). Bolu - Highest All-I ilile Leader								
Year	Player	FTM	FTA	PCT				
2006	Candice Dupree	95	122	.779				
2007	Candice Dupree	124	160	.775				
2008	Jia Perkins	106	119	.891				
2009	Jia Perkins	104	123	.846				
2010	Epiphanny Prince	76	97	.814				
2011	Epiphanny Prince	90	112	.804				
2012	Epiphanny Prince	98	109	.899				
2013	Elena Delle Donne	157	169	.929				
2014	Elena Delle Donne	84	90	.933				
2015	Elena Delle Donne	207	218	.950				
2016	Elena Delle Donne	130	139	.935				
2017	Allie Quigley	50	56	.893				
2018	Kahleah Copper	49	56	.875				
2019	Allie Quigley	47	54	.870				
2020	Courtney Vandersloot	56	63	.889				

FG% (Min 100 FGA): Bold= Highest All-Time Leader

Minutes: Bold= Highest All-Time Leader

Year **Player Player** PCT **FGM** SUUE

2006	Candice Dupree	34	1034	30.4	2006	Bernadette Ngoyisa	122	231	.528
2007	Candice Dupree	33	1078	32.7	2007	Chasity Melvin	109	233	.468
2008	Candice Dupree	34	1119	32.9	2008	Sylvia Fowles	77	148	.520
2009	Candice Dupree	34	1186	34.9	2009	Sylvia Fowles	77	148	.599
2010	Sylvia Fowles	34	1087	32.0	2010	Sylvia Fowles	228	392	.582
2011	Sylvia Fowles	34	1175	34.6	2011	Sylvia Fowles	157	445	.591
2012	Swin Cash	34	1021	30.0	2012	Sylvia Fowles	157	246	.638
2013	Sylvia Fowles	32	1001	31.3	2013	Sylvia Fowles	198	338	.586
2014	Tamera Young	34	937	27.6	2014	Sylvia Fowles	101	185	.546
2015	Elena Delle Donne	31	1032	33.3	2015	Jessica Breland	99	210	.471
2016	Elena Delle Donne	28	927	33.1	2016	Imani McGee-	87	157	.554
2017	Allie Quigley	31	1000	32.3		Stafford			
2018	Diamond DeShields	34	967	28.4	2017	Stefanie Dolson	194	346	.561
2019	Diamond DeShields	34	1027	30.2	2018	Cheyenne Parker	128	241	.531
2020	Courtney Vandersloot	22	693	31.5	2019	Stefanie Dolson	121	233	.519
			_	_	2020	Courtney Vandersloot	97	175	.554

YEAR-BY-YEAR LEADERS

Assists: Bold= Highest All-Time Leader

Year	Player	G	AST	AVG
2006	Jia Perkins	30	97	3.2
2007	Dominique Canty	30	123	4.1
2008	Dominique Canty	28	115	4.1
2009	Dominique Canty	34	109	3.2
2010	Dominique Canty	34	115	3.4
2011	Courtney Vandersloot	34	127	3.7
2012	Courtney Vandersloot	34	157	4.6
2013	Courtney Vandersloot	33	184	5.6
2014	Jamierra Faulkner	34	119	3.5
2015	Courtney Vandersloot	34	198	5.8
2016	Jamierra Faulkner	34	156	4.6
2017	Courtney Vandersloot	27	218	8.1
2018	Courtney Vandersloot	30	258	18.6
2019	Courtney Vandersloot	33	300	9.1
2020	Courtney Vandersloot	22	219	10.0

BLK: Bold= Highest All-Time Leader

Year	Player	G	BLK	AVG
2006	Candice Dupree	34	25	0.8
2007	Candice Dupree	33	41	1.2
2008	Candice Dupree	34	44	1.3
2009	Candice Dupree	34	41	1.2
2010	Sylvia Fowles	34	88	2.6
2011	Sylvia Fowles	34	68	2.0
2012	Sylvia Fowles	25	30	1.2
2013	Sylvia Fowles	32	78	2.4
2014	Jessica Breland	32	58	1.8
2015	Elena Delle Donne	31	63	2.0
2016	Elena Delle Donne	28	43	1.5
2017	Jessica Breland	34	59	1.7
2018	Cheyenne Parker	34	36	1.1
2019	Cheyenne Parker	34	42	1.2
2020	Azurá Stevens	13	24	1.8

Steals: Bold= Highest All-Time Leader

REB: (Min 100 FGA): Bold= Highest All-Time Leader

oteais. Boid—	nighest All-Tille Leade	,1			KED: (IVI	in 100 FGAJ: Boid= A	ignest <i>F</i>	m-i ime i	_eauei
Year	Player	G	STL	AVG	Year	Player	G	REB	AVG
2006	Candice Dupree	34	43	1.4	2006	Candice Dupree	34	188	5.5
2007	Jia Perkins	33	50	1.5	2007	Candice Dupree	33	254	7.7
2008	Jia Perkins	34	63	1.9	2008	Candice Dupree	34	267	7.9
2009	Jia Perkins	34	73	2.1	2009	Candice Dupree	34	268	7.9
2010	Jia Perkins	34	56	1.6	2010	Sylvia Fowles	34	338	9.9
2011	Epiphanny Prince	34	79	2.3	2011	Sylvia Fowles	34	347	10.2
2012	Epiphanny Prince	26	47	1.8	2012	Sylvia Fowles	25	260	10.4
2013	Epiphanny Prince	31	51	1.6	2013	Sylvia Fowles	32	369	11.5
2014	Epiphanny Prince	26	49	1.9	2014	Jessica Breland	32	219	6.8
2015	Courtney Vandersloot	34	45	1.3	2015	Elena Delle Donne	31	260	8.4
2016	Courtney Vandersloot	30	41	1.4	2016	Elena Delle Donne	28	197	7.0
2017	Tamera Young	24	33	1.4	2017	Jessica Breland	34	215	6.3
2018	Gabby Williams	34	56	1.6	2018	Cheyenne Parker	34	196	5.8
2019	Courtney Vandersloot	33	45	1.4	2019	Cheyenne Parker	33	197	5.8
2020	Gabby Williams	22	29	1.3	2020	Cheyenne Parker	20	128	6.4

ALL-TIME HIGHS & LOWS

Sky High Points Scored

<u> </u>			
Points	Date	Орр.	Score
115	8/18/18	at IND	115-106
114	7/20/18	vs. DAL	114-99
109	9/6/19	at CON	109-104
107	6/23/11	vs. CON	107-101
106 (3x)	8/4/15	vs. IND	106-82
	7/16/17	at DAL	106-112
	8/18/17	vs. LAS	106-115
105 (3x)	6/20/08	at PHX	105-112
	6/18/14	vs. NY	105-100
	9/1/19	vs. PHX	105-78
103	6/29/18	at NY	103-99
102	5/27/13	at PHX	102-80
101 (4x)	5/30/14	vs. CON	101-82
	7/25/18	at PHX	101-87
	8/7/19	vs. NY	101-92
	8/20/20	at NY	101-85
100 (5x)	6/24/15	vs. ATL	100-96
	7/10/16	vs. PHX	100-95
	7/8/17	vs. MIN	100-76
	8/8/20	at CON	100-93
	8/31/20	at IND	100-77

Opp. High Points Scored

Points	Date	Орр.	Score
118	9/7/16	at WAS	81-118
115	8/18/17	vs. LAS	106-115
112 (2x)	6/20/08	at PHX	105-112
	7/16/17	at DAL	106-112
110 (2x)	9/1/17	at MIN	87-110
	6/1/18	vs. CON	72-110
108	7/3/18	at DAL	85-108
107	7/15/18	at NY	84-107
106 (2x)	8/18/09	vs. PHX	99-106
	8/18/18	at IND	115-106
105	6/22/14	vs. TUL	99-105
104	9/6/19	at CON	109-104
103 (2x)	8/20/17	vs. SEA	66-103
	6/5/19	at WAS	85-103
102 (3x)	5/31/07	vs. CON	97-102
	6/6/09	at MIN	85-102
	6/6/14	vs. LAS	88-102

Sky Largest Margin of Victory

<u> </u>	Joe Iviai gi		
Margin	Date	Орр.	Score
31	9/16/12	at PHX	86-55
29	7/7/13	at NY	93-64
28 (2x)	7/15/15	vs. WAS	85-57
	9/6/15	vs. SEA	93-65
27 (2x)	7/14/10	vs. SAN	88-61
	9/1/19	vs. PHX	105-78
26 (2x)	6/14/15	at IND	98-72
	6/3/16	vs. WAS	98-72
25	8/16/20	at ATL	92-67
24 (4x)	8/4/15	vs. IND	106-82
	9/16/16	vs. NY	92-68
	9/4/16	vs. SAN	97-73
	7/8/17	vs. MIN	100-76
23 (3x)	6/5/15	vs. IND	95-72
	5/14/16	vs. CON	93-70
	8/31/20	at IND	100-77
22 (2x)	5/27/13	at PHX	102-80
	9/3/15	at NY	82-60
21 (3x)	6/7/08	vs. ATL	91-70
	6/2/13	vs. TUL	92-71
	9/11/15	vs. TUL	92-71

Sky Lowest Points Scored

Points	Date	Орр.	Score
48	8/10/06	at DET	48-82
49 (2x)	8/4/06	vs. DET	49-76
	8/4/11	at NY	49-59
51	7/6/10	IND	51-58
52 (2x)	6/19/07	at NY	52-58
	8/19/07	vs. SAC	52-54
54 (2x)	7/10/09	vs. IND	54-83
	7/11/10	at NY	54-57
55 (2x)	6/21/06	at IND	55-77
	8/31/20	vs. LAS	55-64

ALL-TIME HIGHS & LOWS

Opp. Low Points Scored

Points	Date	Орр.	Score
54 (2x)	6/19/07	vs. SAC	52-54
	7/13/11	vs. TUL	72-54
55 (3x)	7/28/11	at TUL	64-55
	9/16/12	at PHX	85-55
	7/18/13	at NY	75-55
56	8/24/13	at ATL	67-56

Sky Largest Margin of Defeat

J. 19 - 3. 9.	, so iviai gi		Cuo
Margin	Date	Орр.	Score
38 (2x)	6/7/14	at ATL	59-97
	6/1/18	vs. CON	72-110
37 (2x)	9/7/16	at WAS	81-118
	8/20/17	vs. SEA	66-103
34 (2x)	8/10/06	at DET	48-82
	6/25/18	vs. WAS	63-97
30 (2x)	6/19/09	at CON	61-91
	8/27/17	at NY	62-92
29	7/10/09	vs. IND	54-83
28	6/19/08	at WAS	60-88
27 (2x)	8/4/06	vs. DET	49-76
	8/12/06	at CHA	57-84
26	8/8/06	vs. CON	59-85
25	6/30/19	at LAS	69-94
24 (2x)	8/14/10	vs. ATL	74-98
	7/10/18	vs. LVA	74-98
23 (3x)	9/1/17	at MIN	87-110
	7/3/18	at DAL	85-108
	7/15/18	at NY	84-107
22 (2x)	6/21/06	at IND	55-77
	8/11/07	vs. CON	66-88

Team Offense

Scoring

Highest Average, points per game, season

86.7-2020 (1908/22) 86.2-2016 (2930/34)

84.6-2019 (2876/34)

Lowest Average, points per game, season

68.3-2006 (2322/34) 72.7-2008 (2472/34)

74.2-2011 (2524/34)

Most Points, game

115- at Indiana, Aug. 18, 2018114- vs. Dallas, July 20, 2018109- at Connecticut, Sept. 6, 2019

Fewest Points, game

48- at Detroit, Aug. 8, 2006 49- vs. Detroit, Aug. 4, 2006 49- at New York, Aug. 8, 2011

Largest Margin of Victory, game

29- at New York, July 7, 2013 28- vs. Washington, July 15, 2015 28- vs. Seattle, Sept. 6, 2015

Largest Margin of Defeat, game

38- at Atlanta, June 7, 2014 38- vs. Connecticut, June 1, 2018 37- at Washington, Sept. 7, 2016 37- vs. Seattle, Aug. 20, 2017

By Half

Most Points, First Half

60- vs. Washington, June 3, 2016 57- vs. Indiana, August 4, 2015 vs. Dallas, July 20, 2018 at New York, August 20, 2020

Fewest Points, First Half

19- vs. Detroit, August 4, 2006 20- vs. Los Angeles, May 30, 2006

Largest Lead at Halftime

32- at Indiana, June 14, 2015 (Led 53-21; won 98-72) 29- at Connecticut, September 16, 2012 (Led 55-26; won 86-55)

Largest deficit at halftime overcome to win game

16- vs. Connecticut, August 18, 2013 (Trailed 27-43, Won 89-78)
10- vs. Los Angeles, September 2, 2012 (Trailed 33-43; Won 85-74) at Seattle, August 15, 2013 (Trailed 29-39; Won 79-66) vs. Indiana, May 16, 2014 (Trailed 36-46; Won 74-71) vs. Washington, July 1, 2016 (Trailed 40-50; Won 86-84) at Los Angeles, July 20, 2017 (Trailed 35-45; Won 82-80)

Most points, second half

63- vs. Atlanta, June 27, 2018 62- vs. Connecticut, August 18, 2013

Fewest Points, second half

19-at New York, July 11, 2010 at Washington, July 18, 2010 20- at Washington, June 19, 2010

Overtime

Most Points, Overtime Period

21- vs. Tulsa, June 8, 2012 19- vs. New York, June 18, 2014

Fewest Points, Overtime Period

4- at Dallas, July 16, 2017 (Second Overtime) at Seattle, May 25, 2018 5-vs. Indiana, August 7, 2007 (First Overtime) vs. Detroit, August 31, 2008

Largest Margin of Victory, Overtime Period

9- at Indiana, August 18, 2018 (115-106)
8- at Sacramento, June 29, 2007 (92-84)
vs. Minnesota, August 11, 2013 (94-86)
at San Antonio, June 20, 2015 (95-87)

Team Offense

Field Goal Percentage

Highest Field Goal Percentage, Season

.491-2020 (737/1500) .462-2016 (1131/2449)

Lowest Field Goal Percentage, Season

.394-2006 (858/2175) .406-2007 (925/2277)

Highest Field Goal Percentage, Game

.632- vs. Indiana, August 4, 2015 (43/68) .608- at Seattle, June 12, 2009 (31/51)

Lowest Field Goal Percentage, Game

.262- at Detroit, August 10, 2006 (17/65) .275- at Connecticut, August 9, 2011 (19/69)

Fewest Field Goal Attempts per game, Season

61.6-2008 (2093/34) 62.8-2009 (2136/34)

Most Field Goal Attempts, game

91- at Indiana, August 18, 2018 87- at Phoenix, June 20, 2008

Fewest Field Goal Attempts, game

50- at Washington, June 19, 2010 at Washington, June 11, 2011 51- at Seattle, July 12, 2009 at Detroit, August 9, 2009 at Indiana, May 23, 2010 at New York, August 30, 2011

Field Goals

Most Field Goals per game, Season

33.5-2020 (737/22) 33.7-2016 (1131/34)

Fewest Field Goals per game, Season

25.2-2006 (858/34) 26.4-2008 (899/34)

Most Field Goals, game

44- at Indiana, August 18, 2018 43- vs. Connecticut, June 23, 2011 vs. Indiana, August 4, 2015 vs. Minnesota, July 8, 2017

Fewest Field Goals, game

15-vs. Detroit, August 4, 2006 16- vs. Indiana, July 6, 2010

Field Goal Attempts

Most Field Goal Attempts per game, Season 14- vs. Los Angeles, August 18, 2017

72.0-2016 (2449/34) 70.5-2015 (2398/34)

Three Point Field Goal Percentage

Highest Three Point Field Goal Percentage, Season

.395-2009 [186/471] .375-2017 (217/579)

Lowest Three Point Field Goal Percentage, Season

.293-2006 (157/536) .324-2008 (110/340)

Three Point Field Goals

Most Three Point Field Goals per game, Season

7.6-2020 (167/22) 7.3-2019 (247/34)

Fewest Three Point Field Goals per game, Season

3.2-2008 (110/34) 3.5-2014 (119/34)

Most Three Point Field Goals, game

15- vs. Phoenix, July 27, 2007

Fewest Three Point Field Goals, game

O- vs. Sacramento, May 22, 2008

at Connecticut, September 5, 2008

vs. Washington, September 9, 2008

at Connecticut, June 11, 2015

at Washington, June 28, 2015

vs. Connecticut, May 14, 2016

vs. Minnesota, September 13, 2016

1- Many Times, most recent vs. Phoenix, August 12, 2020 Lowest Free Throw Percentage, Game

Three Point Field Goal Attempts

Most Three Point Field Goal Attempts per game, Season

21.6-2020 (476/22) 2019 (735/34) 19.7-2018 (671/34)

Fewest Three Point Field Goal Attempts per game, Season

10.0-2008 (340/34) 10.5-2014 (358/34)

Most Three Point Field Goal Attempts, game

32- vs. Phoenix, July 27, 2007

at Seattle, June 12, 2018

vs. Las Vegas, August 18, 2019

30- vs. Phoenix, August 1, 2006

vs. New York, July 1, 2018

vs. Minnesota, September 2, 2020

Fewest Three Point Field Goal Attempts, game

3- vs. Washington, July 5, 2011

vs. Minnesota, September 13, 2016

4- at Indiana, July 2, 2008

vs. Washington, September 9, 2008

vs. Tulsa, July 13, 2011

at Atlanta, July 13, 2014

at Atlanta, July 25, 2014

Free Throw Percentage

Highest Free Throw Percentage, Season

.831-2016 (530/638) .826-2015 (537/650)

Lowest Free Throw Percentage, Season

.676-2007 (489/723) .695-2008 (564/812)

Highest Free Throw Percentage, Game

1.000- Many times, most recent: at Minnesota, August 27, 2019

.286- vs. New York, July 6, 2012 (6/21)

.400- vs. Seattle, June 13, 2012 (2/5)

at Connecticut, July 25, 2017 (2/5)

vs. Las Vegas, August 18, 2020 (2/5)

Free Throws Made

Most Free Throws Made per game, Season

17.9-2013 (609/34) 15.8-2015 (537/34)

Fewest Free Throws Made per game, Season

11.1-2017 (379/34) 12.1-2020 (267/22)

Most Free Throws Made, game

35- at Atlanta, July 3, 2010 34- vs. Atlanta, June 24, 2015

Fewest Free Throws made, game

2- vs. Seattle, June 13, 2012

at Connecticut, July 25, 2017

vs. Las Vegas, August 18, 2020

3- at Minnesota, August 7, 2014

at New York, August 11, 2015

Free Throw Attempts

Most Free Throw Attempts per game, Season

23.9-2008 (812/34) 22-2013 (748/34)

Fewest Free Throw Attempts per game, Season

14.2-2017 (482/34)

14.8-2020 (327/22)

Most Free Throw Attempts, game

42- at Atlanta, June 6, 2008 at Atlanta, July 3, 2010 vs. Tulsa, June 8, 2012 40- vs. Detroit, August 31, 2008

Fewest Free Throw Attempts, game

4- at Indiana, June 10, 2016 at New York, July 14, 2017 5- vs. Seattle, June 13, 2012 vs. Connecticut, July 13, 2012 at New York, August 11, 2015 vs. Phoenix, June 1, 2017 at Connecticut, July 25, 2017 vs. Seattle, June 1, 2019 vs. Las Vegas, August 18, 2020

Rebounds

Most Rebounds per game, season

37.1-2013 [1263/34] 36.6-2015 [1245/34]

Fewest Rebounds per game, season

30.5-2006 (1037/34) 31.7-2010 (1077/34)

Most Rebounds, game

55- at Indiana, August 18, 2018 49- vs. Phoenix, June 26, 2008

Fewest Rebounds, game

17- at New York, July 15, 2018 18- vs. New York, June 8, 2010

Offensive Rebounds

Most Offensive Rebounds per game, season

11.3-2007 (383/34) 10.7-2012 (364/34)

Fewest Offensive Rebounds per game, season

7.3-2020 (161/22) 7.6-2017 (257/34)

Most Offensive Rebounds, game

25- vs. Phoenix, June 26, 2008 20- at Indiana, June 21, 2006

Fewest Offensive Rebounds, game

1- vs. Atlanta, August 5, 2017 2- at Seattle, July 12, 2009 at Washington, June 11, 2001 at Connecticut, July 12, 2013 vs. Indiana, June 18, 2017 at New York, July 14, 2017 at New York, August 27, 2017

Defensive Rebounds

Most Defensive Rebounds per game, season

28.2-2019 (958/34) 26.6-2015 (906/34)

Fewest Defensive Rebounds per game, season

20-2006 (680/34) 22.6-2010 (767/34)

Most Defensive Rebounds, game

42- at Indiana, August 18, 2018 39- at Indiana, June 14, 2015

Fewest Defensive Rebounds, game

9- at New York, July 15, 2018 13- at Sacramento, July 7, 2009

Assists

Most Assists per game, season

21.8-2020 (480/22) 21.5-2019 (733/34)

Fewest Assists per game, season

15.0-2006 (509/34) 15.2-2013 (518/34)

Most Assists, game

35- vs. Connecticut, August 10, 2018 33- vs. Dallas, August 30, 2017

Fewest Assists, game

5- at New York, August 19, 2007
at Indiana, August 3, 2013
6- at Charlotte, August 12, 2006
at Phoenix, July 8, 2009
at New York, August 4, 2011
vs. New York, August 7, 2015
at Washington, August 23, 2015

Personal Foul

Most personal fouls per game, season 19.8-2012 (674/34)

19.7-2016 (670/34)

Fewest personal fouls per game, season

16.7-2013 (568/34) 17.6-2010 (599/34)

Most Personal Fouls, game 32- at Atlanta, June 17, 2016

at Dallas, July 16, 2017
vs. New York, July 1, 2018
30- at Atlanta, July 5, 2008
at Atlanta, July 3, 2010
at Phoenix, July 1, 2011
vs. Tulsa, June 22, 2014
at Atlanta, July 13, 2014

Fewest Personal Fouls, game

8- at San Antonio, July 29, 2014 vs. Los Angeles, July 13, 2016 9- vs. New York, August 7, 2019

Steals

Most Steals per game, season

8.7-2012 (297/34) 8.4-2010 (284/34)

Fewest Steals per game, season

5.7-2017 (195/34) 6.7-2015 (227/34) 2018 (227/34)

Most Steals, game

17- at Charlotte, May 20, 2006 16- vs. Minnesota, July 19, 2006 vs. Washington, June 27, 2009 at Washington, August 20, 2011 at Los Angeles, August 11, 2019

Fewest Steals, game

1- vs. Minnesota, June 3, 2007
at Phoenix, June 7, 2007
vs. Washington, August 2, 2015
2- at Los Angeles, September 10, 2011
vs. Connecticut, May 31, 2013
vs. Indiana, August 6, 2013
at Washington, August 13, 2014
at Minnesota, July 17, 2015
at Atlanta, August 29, 2015
at Connecticut, September 13, 2015
at Atlanta, May 22, 2016
vs. Washington, June 25, 2017
vs. Indiana, June 28, 2017
vs. Las Vegas, August 18, 2020

Blocked Shots

Most Blocked Shots per game, season

6.8-2015 (227/34) 6.6-2013 (225/34)

Fewest Blocked Shots per game, season

3.3-2007 (112/34) 3.7-2006 (125/34)

Most Blocked Shots, game

13- vs. New York, July 20, 2013 vs. Indiana, August 4, 2015 12- vs. San Antonio, June 9, 2013 vs. Connecticut, May 21, 2014 vs. Washington, July 15, 2015

Fewest Blocked Shots, game

O- Many Times, Most Recent: at New York, July 15, 2018

Turnovers

Most Turnovers per game, season

17.8-2012 (605/34) 17.6-2011 (599/34)

Fewest Turnovers per game, season

12.1-2015 (411/34) 2016 (411/34 12.8-2013 (435/34)

Most Turnovers, game

27- vs. Tulsa, June 8, 2012 26- at Atlanta, June 2, 2012

Fewest Turnovers, game

4- vs. San Antonio, July 14, 2010 vs. New York, June 26, 2013 5- at Minnesota, September 14, 2013 vs. Los Angeles, July 13, 2016 vs. Seattle, September 2, 2016

Team Defense

Points

Fewest Points Allowed per game, season

73.6-2013 (2502/34) 73.8-2008 (2510/34)

Most Points Allowed per game, season

90.1-2018 (3063/34) 87.2-2017 (2966/34)

Fewest Points Allowed, game

54- vs. Sacramento, June 19, 2007 vs. Tulsa, July 13, 2011 55- at Tulsa, July 28, 2011 at Phoenix, September 16, 2012 at New York, July 18, 2013

Fewest Points Allowed, first half

17- vs. Atlanta, July 13, 2008

20- vs. Washington, June 19, 2010

vs. Indiana, July 22, 2014

Fewest Points Allowed, second half

19- vs. Indiana, July 6, 2010 23- vs. Detroit, July 13, 2011 at Detroit, July 28, 2011

Fewest Points Allowed, Overtime

4- at Sacramento, June 29, 2007 vs. Detroit, August 31, 2008 at San Antonio, June 20, 2015 5- vs. Indiana, August 7, 2007

Field Goal Percentage

Lowest opponents' field goal percentage, season

.404-2013 (942/2329) .417-2008 (917/2199)

Highest opponents' field goal percentage,

.462-2018 (1144/2478) .454-2020 (693/1528)

Lowest opponents' field goal percentage, game

.286- at Atlanta, August 24, 2013 .300- at Indiana, June 4, 2011

Turnovers

Most Opponents' Turnovers per game, season

16.6-2007 (566/34) 15.8-2012 (538/34)

Fewest Opponents' Turnovers per game, season

12.2-2017 (415/34) 12.3-2016 (420/34)

Most Opponents' Turnovers, game

27- at Charlotte, May 20, 2006 24- vs. Tulsa, July 13, 2011 August 26, 2016- September 16, 2016 July 12, 2019- August 16, 2019 4- July 13, 2008- August 31, 2008

Team Miscellaneous

Game Won & Lost

Highest Winning Percentage, season

.706- 2013 (24-10) .618- 2015 (21-13)

Lowest Winning Percentage, season

.147- 2006 (5-29) .353- 2008 & 2017 (12-22)

Most consecutive regular season games won

6- May 30, 2012- June 13, 2012 August 15, 2013- August 31, 2013 5- July 7, 2013- July 20, 2013

Most consecutive regular season games lost

13- May 23, 2006- June 25, 2006 9- June 16, 2012- August 24, 2012

Highest winning percentage, home games, season

.824- 2013 (14-3) .765- 2015 (13-4)

Lowest winning percentages, home games, season

.214- 2006 (3-14) .235- 2017 (4-13)

Most consecutive home games won

5- June 12, 2009- June 30, 2009 May 31, 2013- June 29, 2013 July 10, 2015- July 21, 2015 July 5, 2011- July 19, 2011 July 22, 2014- August 10, 2014 July 28, 2020- August 12, 2020

Most consecutive home games lost

7- May 23, 2006- June 23, 2006 May 24, 2017- June 28, 2017 6- July 6, 2012- August 28, 2012

Highest winning percentage, road games, season

.588-2013 (10-7) .545-2020 (6-5)

Lowest winning percentage, road games, season

.118-2006 (2-15) .235- 2008 (4-13) 2009 (4-13) 2011 (4-13)

Most consecutive road games won

Most consecutive road games lost

15- June 2, 2006- August 12, 2006 7- July 2, 2008- July 26, 2008

Overtime Games

Most overtime games, season

6- 2012 5- 2007

Most consecutive overtime games, season

2- June 29, 2007- July 1, 2007 June 2, 2012- June 8, 2012 June 20, 2015- June 24, 2015

Most overtime games won, season

3- 2007 2- 2012 2015 2016

Most overtime games won, no losses, season

1 - 2009 2011 2013 2019

Most consecutive overtime games won, season

3- June 29, 2007-July 22, 2007 2- June 2, 2012- June 8, 2012 June 20, 2015- June 24, 2015 July 1, 2016- September 13, 2016

Most overtime games lost, season

4- 2012 3- 2010

Most overtime games lost, no wins, season

3-2010

Most consecutive overtime games lost, season

4- July 7, 2012- August 24, 2012 3- May 22, 2010- August 7, 2010

Most overtime periods, game

2- June 29, 2007 at Sacramento
August 7, 2007 vs. Indiana
June 23, 2011 vs. Connecticut
July 16, 2017 at Dallas
August 18, 2017 vs. Los Angeles
August 18, 2018 at Indiana
1- Many Times

Most Seasons

10- Courtney Vandersloot

8- Allie Quigley

7- Sylvia Fowles

Tamera Young

6- Cheyenne Parker

5- Dominique Canty

Jamierra Faulkner

Jia Perkins

Epiphanny Prince

Most games, career

295- Courtney Vandersloot

253- Allie Quigley

216- Tamera Young

Most minutes, career

8319- Courtney Vandersloot

6038- Allie Quigley

5759- Sylvia Fowles

Highest Average, minutes per game, career (minimum 100 games)

32.7- Candice Dupree (4417/135)

31.5- Elena Delle Donne (3308/105)

31.0- Sylvia Fowles (5759/186)

Most minutes, season

1186- Candice Dupree, 2009

1175- Sylvia Fowles, 2011

1119- Candice Dupree, 2008

Highest average, minutes per game, season

34.9- Candice Dupree, 2009 (1186/34)

34.6- Sylvia Fowles, 2011 (1175/34)

33.3- Elena Delle Donne, (1032/31)

Most Minutes, game

49- Jia Perkins, June 29, 2007 at

Sacramento (2 OT)

46- Sylvia Fowles, vs. Connecticut, June

23.2011

Allie Quigley, at Dallas, July 16,

2017

44- Elena Delle Donne, vs. Atlanta, June 24, 2015

Most points, lifetime

2994- Allie Quigley

2959- Courtney Vandersloot

2927- Sylvia Fowles

Highest average, points per game, career (minimum 100 games)

20.5- Elena Delle Donne (2155/105)

15.7- Sylvia Fowles (2927/186)

15.6- Candice Dupree (2100/135)

Most points, season

725- Elena Delle Donne, 2015

680-Sylvia Fowles, 644

606- Sylvia Fowles, 606

Highest average, points per game, season

23.4- Elena Delle Donne, 2015 (725/31)

21.5- Elena Delle Donne, 2016 (601/28)

20.0- Sylvia Fowles, 2011 (680/34)

Most points, game

45- Elena Delle Donne, June 24, 2015 vs.

Atlanta (1 OT)

40- Elena Delle Donne, June 6, 2015 at Tulsa

39- Jia Perkins, June 29, 2007 at Sacramento

(2 OT)

38- Elena Delle Donne, July 5, 2016 at

Minnesota

Most games, 30 or more points, career

12- Elena Delle Donne

6- Sylvia Fowles

Epiphanny Prince

2- Jia Perkins

1- Diamond DeShields

Most games, 20 or more points, career

55- Elena Delle Donne

53- Sylvia Fowles

46- Candice Dupree

38- Allie Quigley

31- Epiphanny Prince

Most consecutive games, 20 or more points, season

7- Sylvia Fowles, June 10, 2011-June 25, 2011

Elena Delle Donne, June 5, 2015-June 24, 2015

6- Elena Delle Donne, June 17, 2016- July 5, 2016

5- Epiphanny Prince, May 30, 2012- June 10, 2012

Elena Delle Donne, July 19, 2015- August 8, 2015

Most consecutive games, 10 or more points

83- Sylvia Fowles, May 15, 2010- July 7, 2012

33- Elena Delle Donne, June 5, 2015-May 22, 2016

27- Sylvia Fowles, June 20, 2013- June 25, 2014

Epiphanny Prince, August 24, 2012 - July 24, 2013

Highest field goal percentage, career (Minimum 400 field goals)

.585- Sylvia Fowles (1127/1926)

.519- Stefanie Dolson (456/878)

.498- Cheyenne Parker (434/871)

Highest field goal percentage, season (qualifiers)

.682- Ruthy Hebard, 2020 (58/85)

.638- Sylvia Fowles, 2012 (157/246)

.599- Sylvia Fowles, 2009 (103/172)

Highest field goal percentage, game (Minimum eight field goals made)

.900- Kahleah Copper, vs. Dallas, July 20, 2018 (9/10)

.889- Cheyenne Parker, at Washington, September 4, 2020 (8/9)

.846- Sylvia Fowles, vs. Minnesota,

August 12, 2011 (11/13)

Sylvia Fowles, at Indiana, July 7, 2012 (11/13)

Most field goals, none missed, game

7- Sylvia Fowles, at Atlanta, August 22, 2012

6- Candice Dupree, vs. Sacramento, May 22, 2008 Jessica Breland, at Connecticut, July 25, 2017

5- Mistie Bass, at Los Angeles, August 4, 2010

Carolyn Swords, vs. Minnesota, September 11, 2012 Imani McGee-Stafford, at Dallas, May 29, 2016 Erika de Souza, at Dallas, August 28, 2016 Cheyenne Parker, vs. Connecticut, July 1, 2018 Stefanie Dolson, vs. Phoenix, August 12, 2020

4- By Many

Most field goal attempts, none made, game

10- Courtney Vandersloot, at Washington, August 19, 2012 9- Kristi Toliver, vs. Indiana, July 10, 2009

> Jia Perkins, vs. Indiana, May 22, 2010 Allie Quigley, at San Antonio, July 29, 2014

7- Brooke Wyckoff, at Indiana, June 21, 2006

Dominique Canty, vs. Sacramento, June 19, 2007
Dominique Canty, vs. Detroit, August 3, 2007
Armintie Herrington, vs. Connecticut, June 1, 2008
Candice Dupree, vs. Connecticut, June 16, 2009
Courtney Vandersloot, at Indiana July 7, 2012
Tamera Young, vs. Atlanta, August 26, 2016
Tamera Young, vs. New York, July 30, 2017
Allie Quigley, at New York, August 27, 2017

Diamond DeShields, at Minnesota, May 25, 2019

Most Field Goals, career

1135- Allie Quigley

1127- Sylvia Fowles

1102- Courtney Vandersloot

Most Field Goals, season

263- Sylvia Fowles, 2011

238- Elena Delle Donne, 2015

228- Sylvia Fowles, 2010

Most Field Goals, game

17- Jia Perkins, at Sacramento, June 29, 2007 14- Sylvia Fowles, at Phoenix, August 1, 2010 Elena Delle Donne, at Seattle, July 17, 2016 13- By Many

Most field goal attempts, career

481- Allie Quigley

2476- Courtney Vandersloot

1926- Sylvia Fowles

Most field goal attempts, season

517- Elena Delle Donne, 2015

485- Jia Perkins, 2008

481- Diamond DeShields, 2019

Most field goal attempts, game

27- Elena Delle Donne, vs. Washington,

July 1, 2016

26- Candice Dupree, at Detroit, July 10,

2007

25- Epiphanny Prince, at Atlanta, June 2,

2012

Highest three point field goal percentage, career (Minimum 100 three point field goals)

.407- Erin Thorn (111/273)

.394- Allie Quigley (400/1015)

.381- Elena Delle Donne (147/386)

Highest three point field goal percentage, season (qualifiers)

.444- Kristi Toliver (40/90)

.442- Allie Quigley (80/181)

.441- Shay Murphy (45/102)

Most three point field goals, none missed, game

5- Epiphanny Prince, at Washington,

September 8, 2013

Courtney Vandersloot, at New

York, September 3, 2015

4- Courtney Vandersloot, vs. Connecticut,

June 10, 2011

Shay Murphy, at Indiana, July 7,

2012

Courtney Vandersloot, vs. Los

Angeles, August 18, 2017

3- By Many

Most three point field goal attempts, none made, game

8- Stacey Dales, at Phoenix, June 7, 2007

7- Epiphanny Prince, vs. Connecticut, August 18, 2013

6- Kristi Toliver, vs. New York, July 22, 2009

Epiphanny Prince, at New York, July 10, 2011 Gabby Williams, at Minnesota, July 30, 2020

Most three point field goals, career

400- Allie Quigley

260- Courtney Vandersloot

226- Epiphanny Prince

Most three point field goals, season

80-Allie Quigley, 2019

77- Allie Quigley, 2017

73- Allie Quigley, 2018

Most three point field goals, game

7- Stacey Dales, vs. Phoenix, July 27, 2007

6- Stacey Dales, vs. Minnesota, July 28, 2006

Cathy Joens, vs. Phoenix, July 27, 2007

Kristi Toliver, at Seattle, July 12, 2009

Cathrine Kraayeveld, at Washington, June 11, 2011

Epiphanny Prince, vs. Washington, June 1, 2012

Epiphanny Prince, at Phoenix, May 27, 2013

Allie Quigley, at Seattle, July 18, 2017

Allie Quigley, vs. Minnesota, July 10, 2019

5- By Many

Most consecutive games, three point field goals made

19- Allie Quigley (June 9-August 7, 2019)

18- Epiphanny Prince (June 20, 2013- August 15, 2013)

16- Allie Quigley (June 30- August 25, 2017)

Most three point field goal attempts, career

1015- Allie Quigley

751- Courtney Vandersloot

602- Epiphanny Prince

Most three point field goal attempts, season

201- Stacey Dales, 2007

181- Allie Quigley, 2019

179- Allie Quigley, 2017

Most three point field goal attempts, game

13-Stacey Dales, vs. Phoenix, July 27, 2007

Allie Quigley, vs. Minnesota, July 10, 2019

Allie Quigley, at Los Angeles, September 6, 2020

12- Stacey Dales, vs. Los Angeles, May 22, 2007

Stacey Dales, vs. New York, August 14, 2007

Stacey Dales, at Houston, August 16, 2007

Allie Quigley, at Phoenix, July 25,

11- Epiphanny Prince, vs. Phoenix, September 11, 2013

2018

Allie Quigley, vs. New York, August 25, 2020

Highest free throw percentage, career (Minimum 200 free throws)

.938- Elena Delle Donne (578/616) .876- Allie Quigley (324/370) .855- Epiphanny Prince (485/567)

Highest free throw percentage, season (qualifiers)

.950- Elena Delle Donne, 2015 (207/218) .935- Elena Delle Donne, 2016 (130/139) .933- Elena Delle Donne, 2014 (84/90)

Most free throws made, none missed, game

19- Elena Delle Donne, vs. Atlanta, June 24, 2015

16- Elena Delle Donne, vs. Los Angeles, June 6, 2014

14- Elena Delle Donne, vs. Atlanta, August 26, 2016

Most free throw attempts, none made, game

4- Dominique Canty, vs. Seattle, June 12, 2007
Armintie Herrington, at Detroit, July 26, 2007
Armintie Herrington, vs. Connecticut, August 1, 2009
3- Dominique Canty, at San Antonio, June 9, 2007
2- By Many

Most Rebounds, career

1832- Sylvia Fowles 977- Candice Dupree 963- Tamera Young

Highest average, rebounds per game, career (Minimum 100 games)

9.8-Sylvia Fowles (1832/186) 7.2-Candice Dupree (977/135) 6.55- Elena Delle Donne (688/105)

Most rebounds, season

369- Sylvia Fowles, 2013 347- Sylvia Fowles, 2011 338- Sylvia Fowles, 2010

Highest average, rebounds per game, season (qualifiers)

11.5- Sylvia Fowles, 2013 10.4- Sylvia Fowles, 2012 10.2- Sylvia Fowles, 2011 & 2014

Most rebounds, game

22- Sylvia Fowles, vs. Connecticut, May 31, 2013 21- Sylvia Fowles, vs. Connecticut, August 18, 2013 Sylvia Fowles, vs. Tulsa, June 8, 2012 Sylvia Fowles, at New York, July 11, 2010 20- Candice Dupree, vs. Indiana, August 7, 2007

Most games, 10+ rebounds, career

95-Sylvia Fowles 33- Candice Dupree 22- Jessica Breland

Most consecutive games, 10+ rebounds

8- Sylvia Fowles, August 7-August 28, 2011 Sylvia Fowles, May 19-June 13, 2012 7- Sylvia Fowles, May 27-June 20, 2013 Sylvia Fowles, July 5-July 25, 2014 5- Sylvia Fowles, June 27-July 11, 2010

Most offensive rebounds, career

510-Sylvia Fowles

286- Tamera Young

284- Candice Dupree

Highest average, offensive rebounds per game, career (Minimum 100 games)

2.7- Sylvia Fowles (510/186)

2.1 - Candice Dupree (284/135)

1.7- Jessica Breland (231/133)

Most offensive rebounds, season

117-Sylvia Fowles, 2013

100-Sylvia Fowles, 2011

94- Sylvia Fowles, 2012

Most offensive rebounds, game

10- Chasity Melvin, vs. Phoenix, June 26, 2008

Sylvia Fowles, vs. Washington, July 10, 2013

9-Sylvia Fowles, vs. Connecticut, May 31, 2013

Jessica Breland, vs. Phoenix, August 9, 2015

Jessica Breland, vs. Indiana, June 5, 2015

Most defensive rebounds, career

1322-Sylvia Fowles

785- Courtney Vandersloot

693- Candice Dupree

Highest average, defensive rebounds per game, career (Minimum 100 games)

7.1- Sylvia Fowles (1322/186)

5.1- Candice Dupree (693/135)

4.9- Elena Delle Donne (516/105)

Most defensive rebounds, season

264- Sylvia Fowles, 2010

252- Sylvia Fowles, 2013

247- Sylvia Fowles, 2011

Most defensive rebounds, game

17- Sylvia Fowles, at New York, July 11, 2010

16-Michelle Snow, vs. Connecticut, June 23, 2011

Sylvia Fowles, vs. Tulsa, June 8, 2012

Sylvia Fowles, vs. Connecticut, August 18, 2013

15- Sylvia Fowles, vs. San Antonio, June 9, 2013

Most assists, career

1903- Courtney Vandersloot

527- Allie Quigley

507- Dominique Canty

Highest average, assists per game, career (Minimum 100 games)

6.5- Courtney Vandersloot (1903/295)

3.4- Dominique Canty (507/148)

3.1- Epiphanny Prince (467/151)

Most assists, season

300- Courtney Vandersloot, 2019

258- Courtney Vandersloot, 2018

219- Courtney Vandersloot, 2020

Highest average, assists per game, season (qualifiers)

10.0- Courtney Vandersloot, 2020 (219/22)

9.1- Courtney Vandersloot, 2019 (300/33)

8.6- Courtney Vandersloot, 2018 (258/30)

Most assists, game

18- Courtney Vandersloot, at Indiana, August 31, 2020

15- Courtney Vandersloot, vs. Dallas, July 20, 2018

Courtney Vandersloot, vs. Connecticut, August 10, 2018

Courtney Vandersloot, vs. Las Vegas, August 18, 2020

Courtney Vandersloot, at Los Angeles, September 6, 2020

14- Courtney Vandersloot, at Los Angeles, July 20, 2017

Courtney Vandersloot, at Dallas, July 31, 2018

Courtney Vandersloot, vs. Indiana, July 21, 2019

Most games, 10+ assists, career

57- Courtney Vandersloot

3- Jamierra Faulkner

2- Cappie Pondexter

Most Personal Fouls, career

675- Courtney Vandersloot

597- Tamera Young

451- Sylvia Fowles

Most Personal Fouls, season

125-Stefanie Dolson, 2019

120- Stefanie Dolson, 2017

101-Swin Cash, 2013

Most Steals, career

365- Courtney Vandersloot

285- Jia Perkins

281- Epiphanny Prince

Highest Average, steals per game, career (Minimum 100 games)

1.9- Epiphanny Prince (281/151)

1.7- Jia Perkins (285/165)

1.2- Courtney Vandersloot (365/295)

Most steals, season

79- Epiphanny Prince, 2011

73- Jia Perkins, 2009

63- Jia Perkins, 2008

Highest average, steals per game, season (qualifiers)

2.3- Epiphanny Prince, 2011 (79/34)

2.1- Jia Perkins, 2009 (73/34)

1.9- Jia Perkins, 2008 (63/34)

Most steals, game

8- Jia Perkins, vs. Washington, June 27,

2009

7- Tamera Young, at Washington, August

20, 2011

6- By Many

Most blocked shots, career

376- Sylvia Fowles

190- Jessica Breland

184- Elena Delle Donne

Highest average, blocked shots per game, career (Minimum 100 games)

2.0- Sylvia Fowles (376/186)

1.8- Elena Delle Donne (184/105)

1.4- Jessica Breland (190/133)

Most blocked shots, season

88- Sylvia Fowles, 2010

78- Sylvia Fowles, 2013

68-Sylvia Fowles, 2011

Highest average, blocked shots per game, season (qualifiers)

2.6- Sylvia Fowles, 2010 (88/34)

2.4- Sylvia Fowles, 2013 (78/32)

2.0- Sylvia Fowles, 2011 (68/34)

Elena Delle Donne, 2015 (63/31)

Most blocked shots, game

8- Sylvia Fowles, at Atlanta, July 16, 2011

7- Jessica Breland, vs. Tulsa, June 22, 2014

6- By Many

Most turnovers, career

784- Courtney Vandersloot

468- Sylvia Fowles

377- Allie Quigley

Most turnovers, season

111- Courtney Vandersloot, 2012

104- Courtney Vandersloot, 2018

98- Candice Dupree, 2008

Must turnovers, game

8- Courtney Vandersloot, at Connecticut, September 9, 2012

Courtney Vandersloot, vs. Connecticut, June 1, 2018

Courtney Vandersloot, vs. Minnesota, September 2, 2020

7- By Many

6- By Many

RECORDS

Coaching Records

Coach	Regular Season	Pct.	Playoffs	Playoffs %
Dave Cowens (2006)	5-29	.147		
Bo Overton (2007)	14-20	.412		
Steven Key (2008-10)	42-60	.392		
Pokey Chatman (2011-16)	106-98	.512	7-12	.368
Amber Stocks (2017-18)	25-43	.368		
James Wade (2019-)	32-24	.571	1-2	.333

Sky Season-by-Season Records

Oky Occ	iooii by		1111000	
Year	Ovr.	Home	Away	Conf. Finish
2006	5-29	3-14	2-15	7
2007	14-20	6-11	8-9	6
2008	12-22	8-9	4-13	5
2009	16-18	12-5	4-13	4
2010	14-20	7-10	7-10	6
2011	14-20	10-7	4-13	5
2012	14-20	7-10	7-10	5
2013	24-10	14-3	10-7	1
2014	15-19	9-8	6-11	4
2015	21-13	13-4	8-9	2
2016	18-16	11-6	7-10	2
2017	12-22	4-13	8-9	4
2018	13-21	7-10	6-11	4
2019	20-14	12-5	8-9	3
2020	12-10	6-5	6-5	1

Sky All-Time Attendance

Year	Games	Total Att.	Average
			Att.
2006	17	57,644	3,390
2007	17	63,059	3,709
2008	17	62,146	3,655
2009	17	66,855	3,392
2010	17	72,959	4,291
2011	17	94,116	5,536
2012	17	94,746	5,573
2013	17	112,212	6,600
2014	17	113,640	6,684
2015	17	117,201	6,894
2016	17	119,147	7,008
2017	17	111,919	6,583
2018	17	108,091	6,358
2019	17	114,727	6,748
2020	11	N/A	N/A

ALL-TIME TEAM STATISTICS

Sky All-Time Team Statistics

Year	G	MIN	FGM	FGA	FG%	ЗРМ	ЗРА	3P%	FTM	FTA	FT%	OREB	DREB	REB	AST	STL	BLK	то	PTS
2020	22	4400	737	1500	.491	167	476	.351	267	327	.817	161	578	739	480	164	89	328	1908
2019	34	6825	1066	2380	.448	247	735	.336	497	607	.819	279	958	1237	733	230	152	488	2876
2018	34	6899	1055	2230	.453	244	671	.364	494	619	.798	278	846	1124	721	227	132	491	2848
2017	34	6925	1098	2380	.461	217	579	.375	379	482	.786	257	891	1148	718	195	190	540	2792
2016	34	6875	1131	2449	.462	138	375	.368	530	638	.831	346	866	1212	620	236	173	411	2930
2015	34	6875	1070	2398	.446	141	431	.327	537	650	.826	339	906	1245	542	227	227	411	2818
2014	34	6875	983	2245	.433	119	358	.332	526	649	.810	292	870	1162	556	244	201	488	2591
2013	34	6825	974	2297	.420	164	488	.336	609	748	.814	360	903	1263	518	246	225	435	2701
2012	34	6950	957	2221	.431	209	615	.340	435	596	.730	364	824	1188	553	297	129	605	2558
2011	34	6850	943	2153	.438	163	448	.364	475	616	.771	310	838	1148	567	269	185	599	2524
2010	34	6875	942	2158	.437	174	510	.341	528	709	.745	310	767	1077	581	284	160	497	2586
2009	34	6825	930	2136	.435	186	471	.395	527	693	.760	307	776	1083	532	249	138	532	2573
2008	34	6875	899	2093	.430	110	340	.324	564	812	.695	356	770	1126	546	264	147	523	2472
2007	34	6972	925	2277	.406	186	544	.342	489	723	.676	383	782	1165	597	262	112	510	2525
2006	34	6800	858	2175	.394	157	536	.293	449	643	.699	357	680	1037	509	277	125	527	2322

Opponents All-Time Team Statistics

- 111																			
Year	G	MIN	FGM	FGA	FG%	ЗРМ	ЗРА	3P%	FTM	FTA	FT%	OREB	DREB	REB	AST	STL	BLK	то	PTS
2020	22	4400	693	1528	.454	151	410	.368	313	403	.777	179	530	709	431	201	72	301	1850
2019	34	6825	1055	2522	.418	221	668	.331	501	625	.802	335	870	1205	653	279	141	434	2832
2018	34	6899	1144	2478	.462	231	657	.352	544	689	.790	386	854	1240	737	298	161	428	3063
2017	34	6925	1097	2519	.435	203	624	.325	569	726	.784	365	875	1240	705	304	132	415	2966
2016	34	6875	1021	2340	.436	232	662	.350	635	793	.801	302	817	1119	673	230	140	420	2909
2015	34	6875	994	2337	.425	177	513	.345	515	673	.765	303	840	1143	601	232	150	442	2680
2014	34	6875	992	2363	.420	159	504	.315	517	678	.763	381	840	1221	613	270	171	450	2680
2013	34	6825	942	2329	.404	159	453	.351	459	595	.771	307	822	1129	535	229	161	450	2502
2012	34	6950	922	2147	.429	195	551	.354	527	690	.764	276	746	1022	570	301	154	538	2566
2011	34	6850	936	2240	.418	166	492	.337	518	679	.763	331	776	1107	566	313	159	501	2556
2010	34	6875	978	2202	.444	207	549	.377	448	598	.749	342	793	1135	622	257	120	535	2611
2009	34	6825	1004	2269	.442	206	593	.347	479	613	.781	359	797	1156	610	273	121	489	2693
2008	34	6875	917	2199	.417	170	505	.337	506	656	.771	365	791	1156	529	250	123	521	2510
2007	34	6972	963	2243	.429	184	481	.383	501	642	.780	379	846	1225	584	242	242	566	2611
2006	34	6800	971	2147	.452	200	536	.373	545	736	.740	379	860	1239	623	262	262	525	2687

SHY ALL-STARS

Year	Player(s)
2006	Candice Dupree
2007	Candice Dupree
2008	Olympic Year
2009	Candice Dupree
	Sylvia Fowles
	Jia Perkins
2011	Sylvia Fowles
	Epiphanny Prince
	Courtney Vandersloot
2012	Olympic Year
2013	Elena Delle Donne
	Sylvia Fowles
	Epiphanny Prince
2014	Elena Delle Donne
	Jessica Breland
2015	Elena Delle Donne
	Cappie Pondexter
2016	Olympic Year
2017	Stefanie Dolson
	Allie Quigley
2018	Allie Quigley
2019	Diamond DeShields
	Allie Quigley
	Courtney Vandersloot
2020	N/A

November 16, 2005: Selected 13 players as part of WNBA expansion draft. The Chicago Sky selected Jia Perkins from the Charlotte Sting as its first official player in franchise history. Drafted Brooke Wyckoff (Connecticut, 2nd), Elaine Powell (Detroit, 3rd), Kiesha Brown (Houston, 4th), Deanna Jackson (Indiana, 5th), Laura Macchi (Los Angeles, 6th), Stacey Lovelace (Minnesota, 7th), DeTrina White (New York, 8th), Ashley Robinson (9th, Phoenix), Chelsea Newton (Sacramento, 10th), Bernadette Ngoyisa (San Antonio, 11th), Francesca Zara (Seattle, 12th), Stacey Dales (Washington, 13th).

April 5, 2006: Drafted Candice Dupree (6th overall), Jenifer Harris (20th overall) and Kerri Gardin (34th overall) as part of team's first official WNBA Draft.

May 12, 2006: Traded for Liz Moeggenberg and 2007 No. 21 pick for 2007 No. 14 pick to Houston.

June 29, 2006: Traded for Cisti Greenwalt and 2007 No. 20 pick for Ashley Robinson to Seattle.

January 8, 2007: Drafted Monique Currie first overall as part Charlotte Sting Dispersal Draft.

March 23, 2007: Traded for 2007 No. 10 pick from Sacramento in exchange for Chelsea Newton and 2007 No. 21 pick.

April 4, 2007: Drafted Armintie Herrington (3rd overall), Carla Thomas (10th overall), Stephanie Raymond (20th overall) and Jenna Rubino (27th overall) in 2007 WNBA Draft.

May 24, 2007: Traded for Chasity Melvin from Washington in exchange for Monique Currie.

January 15, 2008: Used core on Chasity Melvin for the 2008 season.

April 9, 2008: Selected Sylvia Fowles (2nd overall), Quianna Chaney (19th overall), Angela Tisdale (33rd overall) in 2008 WNBA Draft.

April 22, 2008: Signed Chasity Melvin.

May 14, 2008: Traded for K.B. Sharp from Indiana in exchange for Bernadette Ngoyisa.

December 8, 2008: Selected Mistie Bass third overall as part of Houston Comets dispersal draft.

April 9, 2009: Drafted Kristi Toliver (3rd overall), Danielle Grant (16th overall) and Jennifer Risper (29th overall) in 2009 WNBA Draft.

April 12, 2009: Traded for Tamera Young from Atlanta in exchange for Armintie Herrington.

December 14, 2009: Selected Courtney Paris fourth overall as part of Sacramento Monarchs dispersal draft.

March 30, 2010: Traded for Shameka Christon and Cathrine Kraayeveld in exchange for Candice Dupree and 2010 No. 16 pick.

April 8, 2010: Drafted Epiphanny Prince (4th overall) and Abi Olajuwon (28th overall) in 2010 WNBA Draft.

April 25, 2010: Signed Sami Whitcomb.

May 9, 2010: Waived Sami Whitcomb.

May 12, 2010: Waived Courtney Paris.

May 13, 2010: Traded for the 2011 No. 17 pick from Los Angeles in exchange for Kristi Toliver.

April 11, 2011: Drafted Courtney Vandersloot (3rd overall), Carolyn Swords (15th overall), Angie Bjorklund (17th overall) and Amy Jaeschke (27th overall) in the 2011 WNBA Draft.

April 20, 2011: Traded for Michelle Snow from San Antonio in exchange for Jia Perkins.

June 1, 2011: Traded for Lindsay Wisdom-Hylton from Los Angeles in exchange for 2012 No. 15 pick.

January 2, 2012: Acquired Swin Cash, Le'coe Willingham and 2012 No. 23 pick from Seattle in exchange for 2012 No. 2 pick.

February 2, 2012: Signed Tamera Young.

March 14, 2012: Traded for Sonja Petrovic from San Antonio in exchange for the 2013 No. 16 pick.

April 12, 2012: Signed Sylvia Fowles.

April 16, 2012: Drafted Shey Peddy (23rd overall) and Sydney Carter (27th overall) in 2012 WNBA Draft.

March 4, 2013: Signed Allie Quigley.

March 18, 2013: Signed Tamera Young.

April 15, 2013: Drafted Elena Delle Donne (2nd overall) and Brooklyn Pope (28th overall) in 2013 WNBA Draft.

May 18, 2013: Waived Sonja Petrovic.

January 15, 2014: Used core on Swin Cash as part of 2014 season.

March 27, 2014: Signed Jessica Breland.

April 14, 2014: Drafted Markeisha Gatling (10th overall), Gennifer Brandon (22nd overall), Jamierra Faulkner (34th overall) in 2014 WNBA Draft.

April 21, 2014: Signed Yvonne Turner.

May 7, 2014: Signed Swin Cash and traded Cash in exchange for Courtney Clements and 2015 No. 22 pick to Atlanta.

May 15, 2014: Waived Yvonne Turner.

January 15, 2015: Used core on Sylvia Fowles as part of 2015 season.

February 9, 2015: Signed Jessica Breland.

February 10, 2015: Signed Courtney Vandersloot.

February 12, 2015: Signed Tamera Young.

February 23, 2015: Signed Allie Quigley.

April 16, 2015: Drafted Cheyenne Parker (5th overall), Betnijah Laney (17th overall) and Aleighsa Welch (22nd overall) in 2015 WNBA Draft.

May 4, 2015: Signed Victoria Macaulay.

June 17, 2015: Waived Victoria Macaulay.

July 27, 2015: Signed Sylvia Fowles. Acquired Erika de Souza and 2016 No. 22 pick from Minnesota in exchange for Sylvia Fowles.

March 7, 2016: Signed Yvonne Turner.

April 14, 2016: Drafted Imani McGee-Stafford (10th overall) and Jordan Jones (34th overall) in 2016 WNBA Draft.

February 2, 2017: Traded for Stefanie Dolson, Kahleah Copper and 2017 No. 2 pick from Washington in exchange for Elena Delle Donne.

February 27, 2017: Acquired Astou Ndour from San Antonio in exchange for Clarissa Dos Santos.

April 13, 2017: Drafted Alaina Coates (2nd overall), Tori Jankoska (9th overall), Chantel Osahor (21st overall) and Makayla Epps (33rd overall) in 2017 WNBA Draft.

April 14, 2017: Traded for Keisha Hampton from Minnesota in exchange for Chantel Osahor.

May 5, 2017: Waived Betnijah Laney.

July 31, 2017: Acquired Jordan Hooper and 2018 No. 3 pick from Atlanta in exchange for Tamera Young, Imani McGee-Stafford and 2018 No. 16 pick.

January 15, 2018: Used core on Allie Quigley as part of 2018 season.

February 2, 2018: Signed Allie Quigley.

February 15, 2018: Signed Jamierra Faulkner.

February 20, 2018: Signed Alex Montgomery.

February 22, 2018: Signed Astou Ndour.

April 12, 2018: Drafted Diamond DeShields (3rd overall), Gabby Williams (4th overall) and Amarah Coleman (28th

overall) in 2018 WNBA Draft.

April 13, 2018: Signed Linnae Harper.

July 1, 2018: Waived Linnae Harper.

July 4, 2018: Signed Linnae Harper to a seven-day contract.

July 11, 2018: Signed Linnae Harper to a seven-day contract.

July 18, 2018: Signed Linnae Harper to a seven-day contract.

July 25, 2018: Signed Linnae Harper to a contract for the remainder of the season.

January 15, 2019: Used core on Courtney Vandersloot as part of 2019 season.

February 1, 2019: Signed Cheyenne Parker.

February 2, 2019: Signed Allie Quigley.

February 14, 2019: Signed Jamierra Faulkner. Signed Evelyn Akhator to a training camp contract.

February 18, 2019: Signed Linnae Harper and Courtney Vandersloot.

February 19, 2019: Signed Victoria Macaulay to a training camp contract.

February 27, 2019: Signed Astou Ndour.

March 18, 2019: Signed Hind Ben Abdelkader.

April 10, 2019: Drafted Katie Lou Samuelson (4th overall), Chloe Jackson (15th overall) and María Conde (27th

overall) in 2019 WNBA Draft.

April 23, 2019: Signed Allazia Blockton and María Conde.

April 26, 2019: Signed Leslie Robinson to a training camp contract. Signed Katie Lou Samuelson.

May 3, 2019: Signed Pallas Kunaiya-Akpanah and Ashton Millender to training camp contracts.

May 8, 2019: Waived Leslie Robinson and Pallas Kunaiya-Akpanah.

May 12, 2019: Waived Ashton Millender.

May 15, 2019: Waived Evelyn Akhator.

May 19, 2019: Waived Allazia Blockton.

May 20, 2019: Acquired Jantel Lavender from Los Angeles in exchange for 2020 No. 20 pick.

May 22, 2019: Waived Victoria Macaulay.

May 23, 2019: Waived Linnae Harper and Hind Ben Abdelkader.

June 3, 2019: Placed a temporary suspension on Astou Ndour's contract.

June 13, 2019: Signed Victoria Macaulay as an emergency hardship.

July 9, 2019: Activated Astou Ndour following her return from Eurobasket.

August 22, 2019: Waived Chloe Jackson. Signed Kayla Alexander to a seven-day contract.

August 29, 2019: Signed Kayla Alexander to a seven-day contract.

February 12, 2020: Signed and traded Astou Ndour to Dallas Wings for 2021 No. 8 pick.

February 13, 2020: Signed Sydney Colson. Placed team option on Diamond DeShields and Gabby Williams.

February 14, 2020: Acquired Azurá Stevens from Dallas in exchange for Katie Lou Samuelson and 2021 No. 7 pick.

February 15, 2020: Signed Kahleah Copper.

February 17, 2020: Signed Stefanie Dolson.

February 19, 2020: Signed Allie Quigley.

February 22, 2020: Signed Alexis Prince to a training camp contract.

February 25, 2020: Signed Courtney Vandersloot.

April 17, 2020: Drafted Ruthy Hebard (8th overall), Japreece Dean (30th overall) and Kiah Gillespie (32nd overall) in

the 2020 WNBA Draft.

April 24, 2020: Signed Japreece Dean to a rookie scale contract.

April 25, 2020: Signed Kiah Gillespie to a rookie scale contract.

April 28, 2020: Signed Ruthy Hebard to a rookie scale contract.

May 2, 2020: Suspended the contract of María Conde.

May 25, 2020: Waived Japreece Dean.

May 26, 2020: Suspended the contract of Kiah Gillespie and waived Alexis Prince.

June 29, 2020: Signed Stella Johnson as part of hardship exemption.

August 12, 2020: Waived Stella Johnson.

August 28, 2020: Traded for Stephanie Mavunga from Indiana in exchange for Jantel Lavender, 2021 No. 19 pick and 2021 No. 31 pick.

August 31, 2020: Signed Alesia Jenkins to a seven-day contract.

September 6, 2020: Signed Alexis Prince to a contract for the rest of the season.

January 7, 2021: Waived Kiah Gillespie.

January 9, 2021: Suspended the contract of María Conde. January 14, 2021: Extended a qualifying offer to Alexis Prince.

February 1, 2021: Signed Candace Parker.

February 8, 2021: Signed Brittany Boyd to a training camp contract.

February 9, 2021: Acquired 2021 No. 16 pick from Dallas in exchange for 2022 second round pick.

February 17, 2021: Signed Azurá Stevens.

March 7, 2021: Waived Stephanie Mavunga.

March 8, 2021: Signed Astou Ndour to a training camp contract.

April 13, 2021: Signed Alexis Prince and Jessica January to training camp contracts.

April 15, 2021: Drafted Shyla Heal (8th overall) and Natasha Mack (16th overall) in 2021 WNBA Draft.

April 17, 2021: Signed Sierra Campisano, Petra Holesinska, Sparkle Taylor and Kobi Thornton to training camp contracts. Signed Shyla Heal and Natasha Mack to rookie scale contracts.

April 20, 2021: Signed Lexie Brown to a training camp contract.

May 8, 2021: Waived Petra Holesinska.

May 9, 2021: Acquired Stephanie Watts; rights to Leonie Fiebich from Los Angeles in exchange for Gabby Williams

May 10, 2021: Waived Jessica January, Sierra Campisano and Sparkle Taylor.

SKY ALL-TIME DRAFT HISTORY

Round (Overall Pick)

2006 Expansion Draft (November 16, 2005)

First Jia Perkins Texas Tech '04 Second Brooke Wyckoff Florida State '01

Third Elaine Powell LSU '97
Fourth Kiesha Brown Georgia '01
Fifth Deanna Jackson UAB '02
Sixth Laura Macchi Italy

Seventh Stacey Lovelace Purdue '96

Eighth DeTrina White LSU '03

Ninth Ashley Robinson Tennessee '04

Tenth Chelsea Newton Rutgers '05

Eleventh Bernadette Ngoyisa Republic of Congo

Twelfth Francesca Zara Italy

Thirteenth Stacey Dales Oklahoma '02

2006 WNBA Draft (April 5)

First (16th) Candice Dupree Temple '06 Second (20th) Jennifer Harris Washburn '06 Third (34th) Kerri Gardin Virginia Tech '06

2007 WNBA Draft (April 4)

First (3rd) Armintie Herrington Mississippi '07
First (10th) Carla Thomas Vanderbilt '07

Second (20th) Stephanie Raymond Northern Illinois '07

Third (27th) Jenna Rubino DePaul '07

2008 WNBA Draft (April 9)

First (2nd) Sylvia Fowles LSU '08
Second (19th) Quianna Chaney LSU '08
Third (33rd) Angela Tisdale Baylor '08

2009 WNBA Draft (April 9)

First (3rd) Kristi Toliver Maryland '09
Second (16th) Danielle Gant Texas A&M '09
Third (29th) Jennifer Risper Vanderbilt '09

2010 WNBA Draft (April 8)

First (4th) Epiphanny Prince Rutgers '09

SKY ALL-TIME DRAFT HISTORY

Third (28th) Abi Olajuwon Oklahoma '10

2011 WNBA Draft (April 11)

First (3rd) Courtney Vandersloot Gonzaga '11

Second (15th) Carolyn Swords Boston College '11 Second (17th) Angie Bjorklund Tennessee '11 Third (27th) Amy Jaeschke Northwestern '11

2012 WNBA Draft (April 16)

Second (23rd) Shey Peddy Temple '12

Third (27th) Sydney Carter Texas A&M '12

2013 WNBA Draft (April 15)

First (2nd) Elena Delle Donne Delaware '13 Third (28th) Brooklyn Pope Baylor '13

2014 WNBA Draft (April 14)

First (10th) Markeisha Gatling NC State '14 Second (22nd) Gennifer Brandon California '14

Third (34th) Jamierra Faulkner Southern Mississippi '14

2015 WNBA Draft (April 16)

First (5th) Cheyenne Parker Middle Tennessee '15

Second (17th) Betnijah Laney Rutgers '15

Second (22nd) Aleighsa Welch South Carolina '15

2016 WNBA Draft (April 14)

First (10th) Imani McGee-Stafford Texas '16

Third (34th) Jordan Jones Texas A&M '16

2017 WNBA Draft (April 13)

First (2nd) Alaina Coates South Carolina '17 First (9th) Tori Jankoska Michigan State '17 Second (21st) Chantel Osahor Washington '17

Third (33rd) Makayla Epps Kentucky '17

SKY ALL-TIME DRAFT HISTORY

2018 WNBA Draft (April 12)

First (3rd) Diamond DeShields Tennessee '17 First (4th) Gabby Williams Connecticut '18 Third (28th) Amarah Coleman DePaul '18

2019 WNBA Draft (April 10)

First (4th) Katie Lou Samuelson Connecticut '19 Second (15th) Chloe Jackson Baylor '19 Third (27th) María Conde Florida State '17

2020 WNBA Draft (April 17)

First (8th) Ruthy Hebard Oregon '20
Third (30th) Japreece Dean UCLA '20
Third (32nd) Kiah Gillespie Florida State '20

2021 WNBA Draft (April 15)

First (8th) Shyla Heal Australia
Second (16th) Natasha Mack Oklahoma State '21

SKY ALL-TIME ROSTER

Alexander, Kayla

Syracuse '13 Height: 6-4 Born: January 5, 1991 Number: 40

Bass, Mistie

Duke '06 Height: 6-3 Born: December 2, 1983 Number: 8

Boyette, Imani

Texas '16 Height: 6-7 Born: October 11, 1994 Number: 34

Brandon, Gennifer

California '14 Height: 6-2 Born: November 23, 1980 Number: 25

Breland, Jessica

North Carolina '12 Height: 6-3 Born: February 23, 1988 Number: 51

Brown, Coretta

North Carolina '03 Height: 5-9 Born: October 21, 1980 Number: 14

Bulgak, Adut

Florida State '16 Height: 6-4 Born: December 20, 1992 Number: 3

Campbell, Michelle

Rutgers '13 Height: 6-2 Born: May 12, 1984 Number: 25

Canty, Dominique

Alabama '99 Height: 5-9 Born: March 2, 1977 Number: 3

Cash, Swin

Connecticut '02 Height: 6-1 Born: September 22, 1979 Number: 8

Chaney, Quianna

LSU '08 Height: 5-11 Born: April 14, 1986 Number: 15

Christensen, Kayte

UC Santa Barbara '02 Height: 6-2 Born: November 16, 1980 Number: 20

Christon, Shameka

Arkansas '04 Height: 6-1 Born: February 15, 1982 Number: 7

Clements, Courtney

San Diego State '13 Height: 6-0 Born: November 12, 1989 Number: 0

Copper, Kahleah

Rutgers '16 Height: 6-1 Born: August 28, 1994 Number: 2

SKY ALL-TIME ROSTER

Coates, Alaina

South Carolina '18 Height: 6-4 Born: April 7, 1995 Number: 41

Colson, Sydney

Texas A&M '11 Height: 5-8 Born: August 6, 1989 Number: 51

Cronin, Katie

Colorado State '06 Height: 6-0 Born: September 8, 1977 Number: 33

Dales, Stacey

Oklahoma '03 Height: 6-0 Born: September 5, 1979 Number: 12

Delle Donne, Elena

Delaware '13 Height: 6-5 Born: September 5, 1989 Number: 11

DeShields, Diamond

Tennessee '17 Height: 6-1 Born: August 9, 1995 Number: 1

De Souza, Erika

Brazil Height: 6-5 Born: March 3, 1988 Number: 41

Dolson, Stefanie

Connecticut '14 Height: 6-5 Born: January 8, 1992 Number: 31

Dos Santos. Clarissa

Brazil Height: 6-1 Born: March 10, 1988 Number: 8

Dupree, Candice

Temple '06 Height: 6-2 Born: August 16, 1986 Number: 4

Ely, Shyra

Tennessee '05 Height: 6-2 Born: August 9, 1983 Number: 0

Faulkner, Jamierra

Southern Mississippi '14 Height: 5-6 Born: March 9, 1992 Number: 21

Fluker, Tye'sha

Tennessee '06 Height: 6-5 Born: December 27, 1984 Number: 42

Fowles, Sylvia

LSU '08 Height: 6-6 Born: October 6, 1985 Number: 34

Gatling, Markeisha

North Carolina State '14 Height: 6-5 Born: July 14, 1992 Number: 9

Gemelos, Jacki

Southern California '15 Height: 6-0 Born: November 22, 1988 Number: 5

Goodlett, Sasha

Georgia Tech '12 Height: 6-5 Born: August 9, 1990 Number: 45

Graves, Bashaara

Tennessee '16 Height: 6-2 Born: March 17, 1994 Number: 12

Harper, Linnae

Ohio State '18 Height: 5-8 Born: January 31, 1995 Number: 23

Harris, Amber

Xavier '03 Height: 6-5 Born: August 9, 1988 Number: 11

Heal, Shyla

Australia Height: 5-6 Born: September 19, 2001 Number: 4

Hebard, Ruthy

Oregon '20 Height: 6-4 Born: August 9, 1983 Number: 24

Herrington, Armintie

Mississippi '07 Height: 5-9 Born: April 3, 1985 Number: 22

Hooper, Jordan

Nebraska '14 Height: 6-2 Born: February 20, 1992 Number: 35

Jackson, Deanna

Alabama-Birmingham '02 Height: 6-2 Born: December 15, 1979 Number: 23

Joens, Cathy

George Washington '07 Height: 5-11 Born: February 12, 1981 Number: 9

Kraayeveld, Cathrine

Oregon '05 Height: 6-3 Born: September 30, 1981 Number: 33

Laney, Betnijah

Rutgers '15 Height: 6-0 Born: October 29, 1993 Number: 44

Lassiter, Amanda

Missouri '01 Height: 6-1 Born: June 9, 1979 Number: 24

Lavender, Jantel

Ohio State '11 Height: 6-4 Born: November 12, 1988 Number: 7

Lou Samuelson, Katie

Lovelace, Stacey

Purdue '02 Height: 6-4 Born: December 5, 1974 Number: 32

McCray, Nikki

Michigan State '06 Height: 5-11 Born: December 17, 1971 Number: 15

Melvin, Chasity

North Carolina State '98 Height: 6-3 Born: May 3, 1976 Number: 44

Moeggenberg, Liz

Northern Illinois '05 Height: 6-1 Born: May 25, 1984 Number: 52

Montgomery, Alex

Georgia Tech '11 Height: 6-1 Born: November 12, 1988 Number: 6

Murphy, Shay

Southern California '07 Height: 5-11 Born: April 15, 1985 Number: 7

Nan, Chen

China Height: 6-5 Born: January 8, 1983 Number: 55

Newton, Chelsea

Rutgers '05 Height: 5-11 Born: February 17, 1983 Number: 2

Ngoyisa, Bernadette

Democratic Republic of Congo Height: 6-3 Born: August 26, 1982 Number: 50

Ndour, Astou

Spain Height: 6-5 Born: August 22, 1994 Number: 45

Parker, Candace

Tennessee '08 Height: 6-4 Born: April 19, 1986 Number: 3

Parker, Chevenne

Middle Tennessee '15 Height: 6-4 Born: August 22, 1992 Number: 32

Penicheiro, Ticha

Old Dominion '98 Height: 5-11 Born: September 18, 1974 Number: 21

Perkins, Jia

Texas Tech '04 Height: 5-8 Born: February 23, 1982 Number: 11

Petrovic, Sonja

Serbia Height: 6-1 Born: February 18, 1989 Number: 5

Number: 7

Pondexter, C Rutgers '06		: 5-9	Born: c	January 7, 1983	Number: 23
Powell, Elain LSU '97	e Height	: 5-8	Born: A	August 9, 1975	Number: 5
Prince, Epiph Rutgers '10	_	: 5-9	Born: c	January 11, 1988	Number: 10
Quigley, Allie DePaul '08		: 5-10	Born: c	June 20, 1986	Number: 14
Raymond, St Northern Illino	•		: 5-5	Born: January 15, 1985	Number: 33
Riley, Ruth Notre Dame '	01	Height:	: 6-5	Born: August 28, 1979	Number: 00
Robinson, As Tennessee 'O	•	Height:	: 6-4	Born: August 12, 1982	Number: 43
Sharp, K.B. Cincinnati '03	}	Height:	: 5-9	Born: April 18, 1981	Number: 32
Snow, Miche Tennessee 'Oa		Height:	: 6-5	Born: March 20, 1980	Number: 2
Stevens, Azu Connecticut '		Height:	: 6-6	Born: February 1, 1996	Number: 30
Swords, Car Boston Colleg	•	Height:	: 6-6	Born: July 19, 1989	Number: 30
Thomas, Car Vanderbilt '07		Height:	: 6-3	Born: October 31, 1985	Number: 42
Thomas, Chr Georgia 'O4		: 6-3	Born: A	August 14, 1982	Number: 32
Thorn, Erin BYU '03	Height	: 5-9	Born: N	May 19, 1981	Number: 5
Tolliver, Kristi					

Maryland '09 Height: 5-7 Born: January 24, 1987

Vandersloot, Courtney

Gonzaga '11 Height: 5-8 Born: February 8, 1989 Number: 22

Warley, Avery

Liberty '12 Height: 6-3 Born: May 17, 1987 Number: 7

Watts, Stephanie

North Carolina '21 Height: 5-11 Born: April 12, 1997 Number: 5

Williams, Gabby

Connecticut '18 Height: 5-11 Born: September 9, 1996 Number: 15

Wisdom-Hylton, Lindsay

Purdue '09 Height: 6-2 Born: May 26, 1986 Number: 14

Wyckoff, Brooke

Florida State '01 Height: 6-1 Born: March 30, 1980 Number: 21

Young, Tamera

James Madison '08 Height: 6-2 Born: October 30, 1986 Number: 1

Zoll, Sharnee

Virginia '08 Height: 5-7 Born: July 11, 1986 Number: 5

SKY ALL-TIME JERSEY ROSTER

	D D''		0
00-	Ruth Riley	00	Courtney Vandersloot
0-	Courtney Clements	23-	Linnae Harper Deanna Jackson
1-	Shyra Ely Diamond DeShields		Cappie Pondexter
١-	Tamera Young	24-	Ruthy Hebard
2-	Kahleah Copper	£4·	Amanda Lassiter
<u>-</u> -	Chelsea Newton	25-	Gennifer Brandon
	Michelle Snow	25-	Michelle Campbell
3-	Adut Bulgak		Makayla Epps
0-	Dominique Canty	30-	Azurá Stevens
	Candace Parker		Carolyn Swords
4-	Candice Dupree	31-	Stefanie Dolson
5-	Jacki Gemelos	32-	Stacey Lovelace
	Sonja Petrovic	-	Cheyenne Parker
	Elaine Powell		K.B. Sharp
	Erin Thorn		Christi Thomas
	Sharnee Zol	33-	Katie Cronin
	Stephanie Watts		Cathrine Kraayeveld
6-	Alex Montgomery		Katie Lou Samuelson
7-	Shameka Christon		Stephanie Raymond
	Jantel Lavender	34-	Imani Boyette
	Shay Murphy		Sylvia Fowles
	Kristi Toliver	35-	Jordan Hooper
	Avery Warley	40-	Kayla Alexander
8-	Mistie Bass	41-	Alaina Coates
	Swin Cash		Erika De Souza
	Clarissa Dos Santos	42-	Tye'sha Fluker
9-	Markeisha Gatling		Carla Thomas
	Cathy Joens	43-	Ashley Robinson
10-	Epiphanny Prince	44-	Betnijah Laney
11-	Elena Delle Donne		Chasity Melvin
	Amber Harris	45-	Sasha Goodlett
	Jia Perkins		Astou Ndour
12-	Stacey Dales	50-	Bernadette Ngoyisa
	Bashaara Graves	51-	Jessica Breland
14-	Coretta Brown		Sydney Colson
	Allie Quigley	52-	Liz Moeggenberg
4-	Lindsay Hylton-Wisdom	55-	Chen Nan
15-	Quianna Chaney		
	Nikki McCray		
00	Gabby Williams		
20-	Kayte Christensen		
21-	Jamierra Faulkner		
	Ticha Penicheiro		
00	Brooke Wyckoff		
22-	Armintie Herrington		

SKY ALL-TIME COLLEGE ROSTER

Alabama (1) Alabama-Birmingham (1)

Arkansas (1)
Boston College (1)

Brazil (2)

BYU (1) Cincinnati (1)

Cincinnati (1) Colorado State (1) Connecticut (5)

DRC (1)
Delaware (1)
DePaul (1)
Duke (1)
California (1)
China (1)

Florida State (2)

George Washington (1) Georgia (1)

Georgia Tech (2)

Gonzaga (1) James Madison (1) Kentucky (1) Liberty (1) LSU (3)

Maryland (1)
Michigan State (1)
Middle Tennessee (1)
Mississippi (1)
Missouri (1)
Nebraska (1)
Notre Dame (1)
Northern Illinois (2)

North Carolina (4)

Dominique Canty
Deanna Jackson
Shameka Christon
Carolyn Swords
Erika De Souza
Clarissa Dos Santos
Erin Thorn

Erin Thorn
K.B. Sharp
Katie Cronin
Swin Cash
Stefanie Dolson
Katie Lou Samuelson

Azurá Stevens
Gabby Williams
Bernadette Ngoyisa
Elena Delle Donne
Allie Quigley

Mistie Bass Gennifer Brandon Chen Nan

Adut Bulgak
Brooke Wyckoff
Cathy Joens
Christi Thomas
Sasha Goodlett

Alex Montgomery Courtney Vandersloot

Tamera Young Makayla Epps Avery Warley Quianna Chaney Sylvia Fowles

Elaine Powell Kristi Toliver Nikki McCray Cheyenne Parker

Armintie Herrington Amanda Lassiter Jordan Hooper

Ruth Riley

Liz Moeggenberg Stephanie Raymond

Stephanie Raymon Jessica Breland Coretta Brown Chasity Melvin Stephanie Watts North Carolina State (1)
Old Dominion (1)
Ohio State (2)

Oklahoma (1) Oregon (2)

Purdue (2)

Rutgers (6)

San Diego State (1) South Carolina (1) Southern California (2)

Serbia (1)
Southern Mississippi (1)
Spain (1)
Syracuse (1)
Temple (1)

Tennessee (7)

Texas (1)
Texas A&M (1)
Texas Tech (1)
UC Santa Barbara (1)
Vanderbilt (1)
Virginia (1)
Xavier (1)

Markeisha Gatling Ticha Penicheiro Linnae Harper Jantel Lavender Stacey Dales Ruthy Hebard Cathrine Kraayeveld Stacey Lovelace Lindsay Wisdom-Hylton Michelle Campbell Kahleah Copper Betnijah Lanev Chelsea Newton Cappie Pondexter **Epiphanny Prince** Courtney Clements Alaina Coates

Alaina Coates
Jacki Gemelos
Shay Murphy
Sonja Petrovic
Jamierra Faulkner
Astou Ndour
Kayla Alexander
Candice Dupree

Diamond DeShields
Shyra Ely
Tye'sha Fluker
Bashaara Graves
Candace Parker
Ashley Robinson
Michelle Snow
Imani Boyette
Sydney Colson
Jia Perkins
Kayte Christensen
Carla Thomas
Sharnee Zoll

Amber Harris

WNBA

About: The Women's National Basketball Association, or WNBA, is a professional basketball league that has 12 teams featuring the best women's basketball players in the world. Founded on April 24, 1996, the WNBA's first season began in 1997. The 2021 season marks the 25th in league history.

When the WNBA began, it had eight teams: Charlotte Sting, Cleveland Rockers, Houston Comets, New York Liberty, Los Angeles Sparks, Phoenix Mercury, Sacramento Monarchs and Utah Starzz.

Now, there are 12 teams – six in each conference. The conferences are divided between the Eastern Conference and the Western Conference. It is organized as follows: Atlanta Dream (Eastern Conference), Chicago Sky (Eastern Conference), Connecticut Sun (Eastern Conference), Dallas Wings (Western Conference), Indiana Fever (Eastern Conference), Las Vegas Aces (Western Conference), Los Angeles Sparks (Western Conference), New York Liberty (Eastern Conference), Minnesota Lynx (Western Conference), Phoenix Mercury (Western Conference), Seattle Storm (Western Conference) and Washington Mystics (Eastern Conference).

The official website of the WNBA is WNBA.com. You can also download the WNBA mobile app for iOS and Android devices. Further, you can follow and interact with the WNBA on Facebook, Twitter, Instagram, Snapchat (@WNBA), Giphy and TikTok (@WNBA).

More information about specific rules, the WNBA Draft and more answers to frequently asked questions can be found on WNBA.com.

History: On April 24, 1996, women's basketball announced "We Got Next" as the NBA Board of Governors approved the concept of a Women's National Basketball Association (WNBA). For 25 years, the WNBA has featured some of the most exciting moments in professional sports and has been powered by the game's best players. Take a look back at some of the key people, players and moments that have shaped the league to what it is today.

Timeline:

April 24, 1996: The NBA Board of Governors approves the concept of a WNBA and Women's basketball announces "We Got Next."

August 7, 1996: Val Ackerman is named first president of the WNBA.

October 23, 1996: Houston Comets forward Sheryl Swoopes becomes the first player signed by the WNBA.

October 30, 1996: WNBA announces eight teams to compete in the inaugural season – Charlotte, Cleveland, Houston, Los Angeles, New York, Phoenix, Sacramento and Utah.

January 22, 1997: The league's first 16 players are separated into teams, a group composed of Olympians and collegiate stars.

April 19, 1997: Spalding and the WNBA introduce the league's official game ball during WNBA Pre-Draft Camp at Disney's Wide World of Sports complex in Orlando.

WNBA

- **June 21, 1997:** The New York Liberty and the Los Angeles Sparks tip-off the first WNBA game at the Great Western Forum in Los Angeles. Sparks guard Penny Toler scores the league's first basket at 19:01. New York defeats Los Angeles, 67-57.
- **August 30, 1997:** The Houston Comets become the first WNBA Champions, as star Cynthia Cooper and a top-notch defense performance help the Comets record a 65-51 victory over the New York Liberty at The Summit.
- October 1, 1997: Franchises in Detroit and Washington join the WNBA as expansion teams for the 1998 season.
- **April 22, 1998:** The WNBA announces expansion teams in Orlando and Minnesota will be added for the 1999 season. This brings the total number of teams to 12.
- **July 18, 1998:** Houston's Cynthia Cooper becomes the first player to reach 1,000 career points during the Comets' 75-44 win against the Sacramento Monarchs.
- **April 29, 1999:** The WNBA and WNBPA come to a final accord as the league's first Collective Bargaining Agreement is signed.
- **June 7, 1999:** WNBA announces the addition of four expansion teams for the 2000 season Indiana, Miami, Portland and Seattle. The league now boasts 16 teams in major cities across the United States.
- **July 27, 1999:** Sheryl Swoopes notches the WNBA's first triple-double with 15 points, 14 rebounds and 10 assists in an 85-46 win over Detroit at the Compaq Center.
- **August 25, 2000:** Cleveland Rockers guard Suzie McConnell Serio is named the recipient of the first Kim Perrot Sportsmanship Award presented by American General. This award is named in honor of Houston's Kim Perro.
- **August 26, 2000:** Cynthia Cooper turns in a clutch performance to earn her fourth WNBA Finals MVP as the Houston Comets claim their fourth straight title by defeating the New York Liberty. The series marks Cooper's last appearance in the WNBA Final and Cooper retires as the WNBA's all-time scoring leader.

25TH WNBA ANNIVERSARY

In celebration of Women's History Month, the WNBA will be celebrating the league's landmark 25th season throughout 2021. As part of this season-long celebration, the WNBA launched a new campaign, Count It, and a distinguishing and purposeful 25th season logo.

In addition, all 12 WNBA teams will host specifically-themed events and fan promotions to highlight the league's milestones over the years. The WNBA will also celebrate the ways its players have shattered expectations and continue to play key roles in societal advancement, inclusion and social change.

"As we look to celebrate the first 25 years of the league, we are also setting the stage for the next 25 years. The WNBA's new distinctive 25th season logo and Count It campaign signify what makes the league unique," said WNBA Commissioner Cathy Engelbert in a press release distributed by the WNBA. "We are celebrating a quarter of a century of the impact the WNBA has made on sports and society, and on generations of young and diverse athletes."

The commemorative logo will be displayed on the courts, jerseys and game ball.

"We are thrilled to launch a new narrative around the upcoming WNBA season that is rooted in defying expectations and excelling in the face of adversity," said Phil Cook, WNBA Chief Marketing Officer. "The WNBA's 25th Season logo signifies that the league isn't done 'Counting' achievements because there are countless more to come. The WNBA is on the rise and we're excited to bring fans along the journey through a monumental season for the league and for the seasons ahead."

Select initiatives for the WNBA's historic 25th season include the following:

The W25

To commemorate the historic season, the WNBA will select and honor the league's greatest players since its inception in 1997. These game-changing athletes will be selected based on their overall contribution to the league and community. Consideration will be given to such factors as on-court performance and ability, leadership, sportsmanship and community service, as well as to contributions to team success and the overall growth of women's basketball. WNBA fans will also have the chance to vote on their favorite players and choose those they believe should be part of this elite collection of athletes.

WNBA 25 Greatest Moments

The WNBA's 25 Greatest Moments will also be determined during the 2021 campaign with the moments being ranked from No. 25 through No. 1 and unveiled during the second half of the season and the playoffs.

Details on the voting process and timeline for both programs will be announced at a later date.

New WNBA Outfitting and Game Ball for 25th Season

Leading up to the start of the 25th season, inaugural WNBA Changemaker Nike will celebrate the league's dynamic athletes with new uniform innovation with deeper storytelling and details.

Additionally, the official Wilson WNBA game ball will usher in a new chapter for the league, which is highlighted by Wilson's commitment to growing the game of basketball and their support of the WNBA and its players, coaches and fans through the most advanced, high-performance game ball.

25TH WNBA ANNIVERSARY

WNBA 25th Season Advisory Council

The WNBA has established a new advisory council for the 25th season, comprised of women's basketball pioneers and WNBA legends, to capture historic perspective, hear from legacy advisors and successful sports business people, and propel WNBA business objectives. The council is meeting periodically to help generate innovative ideas on how to grow the game and its fanbase. The advisory board consists of iconic retired WNBA players, including four-time WNBA champion and four-time WNBA finals MVP Cynthia Cooper, WNBA champion and founder of Electra Beverages Fran Harris, two-time WNBA champion and three-time MVP Lauren Jackson, two-time WNBA champion and three-time MVP Lisa Leslie, WNBA All-Star and current ESPN reporter and analyst, Rebecca Lobo, four-time WNBA champion and three-time MVP Sheryl Swoopes, four-time WNBA champion and current University of Minnesota Women's Head Coach Lindsay Whalen and Teresa Weatherspoon, five-time WNBA All-Star and New Orleans Pelicans Assistant Coach. Additional advisory board members are Val Ackerman, Commissioner of the Big East and the WNBA's founding President, Carol Stiff, ESPN Vice President of Programming and Acquisitions, and Rick Welts, President and Chief Operating Officer of the Golden State Warriors, 1998 Marketer of the Year for his assistance launching the WNBA and a member of the Basketball Hall of Fame's Class of 2018.

WNBA Social Justice

Established in the lead up to the 2020 season, the WNBA Justice Movement is the platform through which the league will continue to lead important work in the community to combat racial and gender inequality, promote advocacy for LBGTQ+ rights, and champion reform in systems where injustice persists. These collaborative efforts, led by the WNBA/WNBPA Social Justice Council, represent a continued commitment to advancing social justice and being a driving force of necessary change. During the 25th season, The Justice Movement will celebrate the league's history of advocacy across a variety of societal issues.

WNBA Commissioner's Cup

The WNBA's 25th season also marks the debut of the WNBA Commissioner's Cup, an innovative and multi-faceted competition platform. A "competition within a competition" that features player prize pools, the Commissioner's Cup is compromised of 10 designated regular season games per team and culminates in a championship game between the two teams atop the standings in each conference. Uniquely, the Commissioner's Cup platform also convenes fans, players, and partners in local communities for conversations and programming centered on equality and social justice. The Commissioner's Cup Championship Game will take place following the Olympic break as an exciting jumpstart to the resumption of WNBA regular season action. Additional information about Commissioner's Cup will be forthcoming.

2021 WNBA KEY DATES

Included are the key dates for the 2021 WNBA season. Due to the ongoing pandemic and the Olympic break, instead of the originally planned 36 games, the 2021 regular season has WNBA teams play 32 games – 16 at home and 16 on the road. Additionally, each team will play three games apiece versus 10 opponents, and two games – one home and one away – against one team from the opposite conference. All dates are subject to change.

April 15: WNBA Draft

April 25: Training Camp Begins May 1: Pre-season Games Begin

May 11: Last Possible Date for Pre-Season Games

May 13: Final Roster Cut-down Date: 12 players, 5:00 pm EST

May 14: WNBA Season Begins

July 11: Last Date for Games before Olympic Break

July 15 - August 11: Olympic Break

August 15: Second Half Schedule Begins August 21: Trade Deadline, 8:00 pm EST September 19: Last Day of Regular Season

September 23: Playoffs Begin

October 19: Last Possible Finals Date

OPPONENTS



ATLANTA DREAM



SEASON SERIES

2020 Results (Split 1-1)

8/16 Chicago 92 @. Atlanta 67 9/9 Chicago 89 vs. Atlanta 97

All-Time Series: Chicago

30-19

2021 Schedule

Wed., May 19 at Atlanta (6 p.m. CT) Tues., May 24 at Chicago (7 p.m. CT) Tues., August 24 at Chicago (7 p.m. CT)

Address & Phone

101 Marietta Street NW Suite 200 Atlanta, GA 30303

Arena: Gateway Center Arena [3,500] Colors: Blue, Red, Light Blue, Navy

Phone: 877-977-7729 Fax: 678-510-7489

Media Information

Official Web Site: dream, wnba.com

TV: WSB-TV

President	Suzanne Abair
Vice President	Reneee Montgomery
Vice President of Corporate Partnerships	Jim Pfeifer
Chief Financial Officer	Tammi Stollberg
Interim Head Coach	Mike Peterson
Assistant Coach	Darius Taylor
Athletic Trainer	Natalie Trotter
Director of Basketball Operations	Brooklyn Cartwright
Video Coordinator & Scouting Director	Sydney Durrah
Strength & Conditionng Coach	Jamal Baptiste
Public Relations Manager	<u>Kelsey Bibik</u>

CONNECTICUT SUN



SEASON SERIES

2020 Results (Split 1-1)

8/8 Chicago 100 @ Connecticut 938/14 Chicago 74 vs. Connecticut 77

All-Time Series: Connecticut 29-25

2021 Schedule

Thurs., June 17 at Chicago (7 p.m, CT)
Sat., June 19 at Chicago (1 p.m. CT)
Sun., June 27 at Connecticut (1 p.m. CT)

Address & Phone

1 Mohegan Sun Blvd. Uncasville, CT 06382

Arena: Mohegan Sun Arena (9,323)

Phone: 860-862-4000

Media Information

Official Web Site:

www.ConnecticutSun.com

TV: NESN

Colors: Navy Blue, Red, Orange, Gold

Owner	The Mohegan Tribe
President	Jennifer Rizzoti
Head Coach & General Manager	Curt Miller (Baldwin Wallace) 6th Season (89-69)
Assistant Coach	Brandi Pool
Assistant Coach	Chris Koclanes
Athletic Trainer	Nicole Alexander
Player Development Coach	Awvee Storey
Strength & Conditionng Coach	Analisse Rios
Operations Manager	Peter Feeney
Public Relations Manager	<u>Annette Hogan</u>

DALLAS WINGS



SEASON SERIES

2020 Results (Chicago 2-0)

8/4 Chicago 82 vs. Dallas 79 9/11 Chicago 95 @ Dallas 88

All-Time Series: Dallas 21-19

2021 Schedule

Wed., June 30 at Dallas (7 p.m. CT) Fri., July 2 at Dallas (7 p.m. CT) Tues., August 17 at Chicago (7 p.m. CT)

Address & Phone

500 East Border Street Suite 250 Arlington, TX 76010

Arena: College Park Center (7,000)

Phone: 817-469-9464

Media Information

Official Web Site: wings.wnba.com

TV: Bally Sports Southwest

Colors: Navy, Green, Cyan

Directory

INDIANA FEVER



SEASON SERIES

2020 Results (Chicago 2-1)

Chicago 87 @ Indiana 76 8/22 8/31 Chicago 100 vs. Indiana 77

All-Time Series:

Indiana 36-20

2021 Schedule

Wed., June 9 at Chicago (7 p.m. CT) Sat., June 12 at Indiana (12 p.m. CT) Sun., September 19 at Chicago (5 p.m. CT)

Address & Phone

125 S. Pennsylvania Street Indianapolis, Ind. 46204

WNBA

Phone: 317-917-2500 Fax: 317-917-2799

Media Information

Official Web Site:

fever.wnba.com

Arena: Bankers Life Fieldhouse (7,862 TV: Bally Sports Indiana, WISH-TV, MyIndy-23

Colors: Blue, Red, Gold

Pacers Sports & Entertainment Ownership	Herb Simon, Stephen Simon
President/Chief Operating Officer	Rick Fuson
Fever Basketball LLC Vice President/Chief Operating	g OfficerAllison Barber
General Manager/Vice President, Basketball Operat	tionsTamika Catchings
Director/Fever Basketball Operations	Hillary Spears
Head Coach	Marianne Stanley (Immaculata) 1st Season
Assistant Coach	Jhared Simpson
Assistant Coach	Steve Smith
Player Development Assistant Coach	Tully Bevilaqua
Director Public Relations	<u>Ryan Stevens</u>

LAS VEGAS ACES



SEASON SERIES

2020 Results (Chicago 2-0)

7/26 Chicago 88 @ Las Vegas 86 8/18 Chicago 84 vs. Las Vegas 82

All-Time Series: Chicago 19-16

2021 Schedule

Thurs., September 2 at Las Vegas (9 pm. CT) Sun., September 5 at Las Vegas (12 p.m. CT) Fri., September 17 at Chicago (7 p.m. CT)

Address & Phone

5525 Polaris Ave, Suite D, Las Vegas, NV, 89118

Arena: Michelob Ultra Arena

Media Information

Official Web Site: aces.wnba.com

Colors: Gold, Black, Red, Silver

Ownership	MGM Resorts International
President of Basketball Operations & Head Coach	
Assistant Coach	Tanisha Wright
General Manager/ Vice President of Basketball Operation	nsDan Padover
Medical Partner	Laura Ramus
Player Coach Communications	Keri Laimbeer
Director, Media Relations	John Maxwell

LOS ANGELES SPARKS



SEASON SERIES

2020 Results (Split 1-1)

7/28 Chicago 96 @ Los Angeles 78 9/6 Chicago 80 @ Los Angeles 86

All-Time Series:

Los Angeles 25-9

2021 Schedule

Fri., May 28 at Chicago (7 p.m. CT) Sun., May 30 at Chicago (5 p.m. CT) Sat., June 5 at Los Angeles (2 p.m. CT)

Address & Phone

5210 W. Goldleaf Circle, Suite 130 Los Angeles, CA 90056

Arena: STAPLES Center (13,141)

Phone: 310-341-1000

Media Information

Official Web Site:

www.lasparks.com

TV: Spectrum SportsNet

Colors: Purple & Gold

Directory

MINNESOTA LYNX



SEASON SERIES

2020 Results (Minnesota 2-0)

8/16 Chicago 81 @ Minnesota 83 9/2 Chicago 83 vs. Minnesota 86

All-Time Series:

Minnesota 21-13

2021 Schedule

Tues., June 15 at Minnesota (8 p.m. CT) Sat., August 21 at Chicago (7 p.m. CT)

Address & Phone

600 Hennepin Avenue North Suite 300 Minneapolis, MN 55403

Arena: Target Center (9,181)

Phone: 612-673-8400

Media Information

Official Website: lynx.wnba.com

TV: Bally Sports North

Colors: Blue Green, Silver, Light Blue,

Red

Directory

NEW YORK LIBERTY



SEASON SERIES

2020 Results (Split 1-1)

8/20 Chicago 101 @ New York 85 8/25 Chicago 99 vs. New York 101

All-Time Series: Chicago 28-26

2021 Schedule

Sun., May 23 at Chicago (12 p.m. CT) Tues,, June 22 at New York (6 p.m. CT) Thurs., June 24 at New York (2 p.m. CT)

Address & Phone

168 39th Street Brooklyn, NY 11232

Arena: Barclays Center (8,000)

Media Information

Official Web Site:

liberty.wnba.com

TV: YES Network

Colors: Seafoam, Black, Copper

Chief Executive Officer	Keia Clarke
General Manager	Jonathan Kolb
Head Coach	Walt Hopkins (Harvard) 2nd Season (2-20)
Assistant Coach	Shelley Patterson
Assistant Coach	Dustin Gray
Director of Basketball Operations	Ohemaa Nyanin
Head Athletic Trainer	Theresa D. Acosta
Director, Public Relations & Communications.	Alesia Howard

PHOENIX MERCURY



SEASON SERIES

2020 Results (Split 1-1)

8/6 Chicago 86 @ Phoenix 969/13 Chicago 89 vs. Phoenix 71

All-Time Series: Phoenix 21-14

2021 Schedule

Tues., June 1 at Chicago (7 p.m. CT) Thurs., June 3 at Phoenix (9 p.m. CT) Tues., August 31 at Phoenix (9 p.m. CT)

Address & Phone

201 E. Jefferson St. Phoenix. AZ 85004

Arena: Phoenix Suns Arena (18,422)

Phone: 602-514-8333

Media Information

Official Website:

mercury.wnba.com

TV: Bally Sports Arizona

Colors: Orange, Purple, Gray

Managing Partner	Robert Sarver
President of Business Operations	Jason Rowley
General Manager and President, Basketball	l OperationsJim Pitman
Vice President	Ann Meyers Drysdale
Chief Operating Officer	Vince Kozar
VP of Player Personnel and Head Coach	Sandy Brondello (Australia) 8th Season (131-95)
Assistant Coach	Julie Hairgrove
Assistant Coach	Chasity Melvin
Strength and Conditioning Coach	Derrick Nillissen
Athletic Trainer	Hannah Breck
Basketball Communications Manager	<u>Bryce Marsee</u>

SEATTLE STORM



SEASON SERIES

2020 Results (Seattle 2-0)

Chicago 71 @ Seattle 89 8/10 8/29 Chicago 74 vs. Seattle 88

All-Time Series: Seattle 21-13

2021 Schedule

Sun., August 15 at Chicago (12 p.m. CT) Fri., August 27 at Sattle (9 p.m. CT)

Address & Phone

3411 Thorndyke Ave. W Seattle, WA 98119

Arena: Climate Pledge Arena (17,459) TV: JOEtv

Phone: 206-217-9622 (WNBA)

Media Information

Official Web Site:

storm.wnba.com

Colors: Green, Gold, Red

•	
Chief Executive Officer & President	Alisha Valavanis
General Manager	Talisa Rhea
Head Coach	Dan Hughes (Muskingum) 3rd Season (44-24)
Assistant Coach	Gary Kloppenburg
Assistant Coach	Noelle Quinn
Player Development Coach	Ryan Webb
Assistant Manager of Basketball Operations	Hunter Johnson
Athletic Trainer	Caroline Durocher
Sr. Manager, Public Relations	Jeff Hoffman

WASHINGTON MYSTICS



SEASON SERIES

2020 Results (Split 1-1)

8/1 Chicago 88 vs. Washington 86 9/4 Chicago 69 at Washington 79

All-Time Series: Chicago 29-27

2021 Schedule

Sat., May 15 at Washington (12 p.m. CT) Sat., July 10 at Chicago (7 p.m. CT) Sun., September 12 at Chicago (2 p.m. CT)

Address & Phone

1100 Oak Drive SE Washington, DC 20032

Arena: Entertainment and Sports

Arena

Phone: 202-628-3200

Media Information

Official Website: mystics.wnba.com

TV: NBC Sports Washington

Colors: Red, White, Navy, Silver

President, Business Opertations & Chief	Commercial OfficerJim Van Stone
General Manager & Head Coach	Mike Thibault (Saint Martin's) 8th Season (139-121)
Assistant General Manager	Maria Giovannetti
Associate Head Coach	Eric Thibault
Assistant Coach	Asjha Jones
Director Player Development	Sefu Bernard
Strength & Conditioning Coach	Sarah Walls
Head Athletic Trainer	Chalisa Fonza
Vice President, Communications	Ketsia Colimon

2021 WNBA SEASON VIRTUAL MEDIA DUTLINE

VIRTUAL MEDIA OUTLINE:

Please note that media will receive further details and information regarding specific Media Day availabilities for teams along with tentative media interview schedules as listed below:

Specifics on Zoom Conferencing will be detailed at a later date and distributed to media and teams.

1. Non-Game Days

Media will receive a tentative schedule prior to media availabilities throughout each week of the season from Team PR, subject to change.

Head Coach and pre-selected players on a rotational basis will be available on any practice day. Additional specific player requests can be made directly to the Team PR Director.

2. Game Day Shoot-arounds

Media will receive a tentative schedule prior to media availabilities throughout each week of the season, subject to change.

The Head Coach will not be mandated to do shoot-around media availability.

Specific requests can be made directly to the Team PR Director

Two or three players will be made available to media prior to or after the team's shoot-around.

3. Pre-game Media Availability

Media will receive a tentative schedule prior to media availabilities throughout each week of the season, subject to change.

The Head Coach for both teams will be available pre-game via Zoom Conferencing: the home team coach will be available 75 minutes prior to the game and the visiting team coach 60 minutes prior to the game, in each case, subject to change.

There is no required media availability for players pre-game.

Specific requests can be made directly to the Team PR Director.

4. Post-game Media Availability

No later than 10 minutes following the game, both team head coaches will be available through a prescheduled Zoom call.

Following each coach's media availability, teams will provide a minimum of three additional players individually to media through the pre-scheduled Zoom call.

Post-game media availabilities will run concurrently and be moderated by Team PR; Zoom links will be issued to media following the calls.

Specific requests can be made directly to the Team PR Director.

All media shall abide by all other WNBA rules, regulations and policies throughout the season, including, without limitation, the WNBA Policy for Online Use by Media, which governs the media's online use of nongame footage and game and non-game photographs (including the media availability and other content contemplated herein), and is accessible to media via WNBA Media Central.

2021 WNBA SEASON RESTART VIRTUAL MEDIA OUTLINE

The following is in place for media access for the 2020 WNBA Season Restart, which is tentatively scheduled to be held at the IMG Academy in Bradenton, Florida. With the fluid situation resulting from the pandemic, the main priority remains the health and safety of players and others on site. Due to the limited operational space at the game (and other) venues, along with the health and safety plan developed by league medical staff, as of now the WNBA has restricted in-person access to players, coaches and essential team and league staff, and all media access and interviews will take place virtually (e.g., virtual press conferences) via Zoom Conferencing (or such other virtual meeting platform determined by the WNBA).

The league will continue to review the appropriate health and safety protocols and adjust throughout the season if needed.

ACCESS PLANS FOR VIRTUAL MEDIA ATTENDANCE:

- · Throughout the season, no media credential application is necessary.
- •Prior to the start of the season, during the Training Camp portion of the season, each WNBA team will conduct an individual virtual media day during which players and coaches will be made available via Zoom Conferencing. Schedule will be distributed at a later date.
- ·Throughout the season, shoot-around, pregame and postgame media availabilities will be done virtually.
- •Following media availabilities, video files will be archived and posted on WNBA Media Central, and player quotes and video files will be distributed by Team PR to media.
- ·Additional specific player and coach media interview requests can be sent directly to Team PR.
- •Media members will receive a tentative schedule of media availability sessions throughout each week of the season from Team PR, subject to change.
- •The league and teams encourage media to continue to access WNBA Media Central throughout the season as the main hub for media information, including player quotes.
- •WNBA will provide select WNBA game action photos to media following each game, details of which will be distributed at a later date.