



DENVER NUGGETS FIRST ROUND SCHEDULE

Game	Date	Site	Time	TV	Radio
1	4/17	Oklahoma City (Oklahoma City Arena)	7:30 p.m.	Altitude/TNT	AM 950, 1510 / FM 93.7, 104.3
2	4/20	Oklahoma City (Oklahoma City Arena)	6:00 p.m.	Altitude/TNT	AM 950, 1510 / FM 93.7, 104.3
3	4/23	Denver (Pepsi Center)	8:00 p.m.	Altitude/ESPN	AM 950, 1510 / FM 93.7, 104.3
4	4/25	Denver (Pepsi Center)	8:30 p.m.	Altitude/TNT	AM 950, 1510 / FM 93.7, 104.3
5*	4/27	Oklahoma City (Oklahoma City Arena)	TBD	TBD	AM 950, 1510 / FM 93.7, 104.3
6*	4/29	Denver (Pepsi Center)	TBD	TBD	AM 950, 1510 / FM 93.7, 104.3
7*	5/1	Oklahoma City (Oklahoma City Arena)	TBD	TBD	AM 950, 1510 / FM 93.7, 104.3

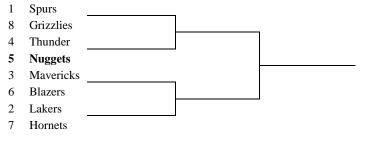
*If necessary

(All times Mountain and subject to change)



DENVER NUGGETS 2010-11 GAME NOTES

2011 WESTERN CONFERENCE PLAYOFF BRACKET



FIVE ALIVE

After recording their team-record fourth consecutive 50-win season, the Nuggets (50-32) finished second in the Northwest Division and earned the fifth seed in the 2011 Western Conference playoffs. This marks the first time since joining the NBA that Denver has been the No. 5 seed.

WE MEET AGAIN

Seventeen years after the Nuggets stunned the top-seeded Seattle SuperSonics, the two franchises will finally cross paths again in the playoffs. Denver coach George Karl was on the Sonics bench when the Nuggets rallied from a 2-0 deficit to win the best-of-five series 3-2. The Sonics spent 14 more years in Seattle before moving to Oklahoma City and adopting the Thunder nickname in 2008.

That historic 1994 series marked the last time Denver won a playoff series without having home-court advantage. Denver is 2-1 all-time against the Seattle/Oklahoma City franchise in the playoffs. The Nuggets lost to the Sonics 4-2 in the 1978 Western Conference finals and beat Seattle 3-2 in the first round in 1988.

FAMILIAR TERRITORY

Despite being a relatively young team (average age 25.1), the Nuggets have a respectable amount of collective playoff experience. Four players remain from the Denver squad that reached the 2009 Western Conference finals, and two others – Arron Afflalo and Al Harrington – have reached the conference finals with other teams.

Leading the way for Denver is captain Kenyon Martin, who was a key member of the 2008-09 Nuggets team that finished two wins short of the NBA Finals. Martin has played in 84 career playoff games, and he appeared in back-to-back NBA Finals with the New Jersey Nets in 2002 and 2003. K-Mart has always played well in the postseason, averaging 15 points and 7.5 rebounds, which exceed his career regular-season marks.

Denver's coaching staff also understands what it takes to win in the playoffs. Coach George Karl has taken three teams – Seattle, Milwaukee and Denver – to the conference finals, and he reached the NBA Finals with the SuperSonics in 1996. Assistants Stacey Augmon, Adrian Dantley, Chad Iske and Stacey Augmon were part of the coaching staff during Denver's 2009 playoff run, while assistant Melvin Hunt was a member of the Cleveland coaching staff when the Cavaliers lost to San Antonio in the 2007 NBA Finals. Dantley also appeared in the NBA Finals as a player with Detroit in 1988.

PLAYER	GMS	YRS	FURTHEST EXPERIENCE
Kenyon Martin	84	10	NBA Finals (2002, '03)
Nene	39	6	Conference Finals (2009)
Al Harrington	36	4	Conference Finals (2004)
J.R. Smith	30	4	Conference Finals (2009)
Chris Andersen	26	3	Conference Finals (2009)
Arron Afflalo	22	3	Conference Finals (2008)
Kosta Koufos	9	1	Conference Semis (2010)
Melvin Ely	7	1	Conference Semis (2008)
Ty Lawson	6	1	First Round (2010)
Raymond Felton	4	1	First Round (2010)
TOTALS	263		

Bold indicates players who appeared in the 2010 Playoffs for Denver.

GOLDEN YEARS

Over the last eight years, the Nuggets have won 387 regular-season games – the most during any eight-year span in team history. Denver finished 2010-11 with a 50-32 record, marking their fourth-straight 50-win season. This is the first time in their NBA history that the Nuggets have won 50+ games in four consecutive seasons. The 2010-11 season marks the seventh 50-win season in team history (see right), including the fourth since George Karl took over in 2004-05. Denver went on to win a division title in four of the previous five 50-win seasons.

<u>The Nuggets finished with their fifth-best record since joining the NBA in 1976</u> (see right).

BEST SEASONS IN NUGGETS NBA HISTORY				
YEAR	FINAL RECORD	PLAYOFFS		
2008-09 *	54-28	Lost in Conf. Finals		
1987-88 *	54-28	Lost in Conf. Semifinals		
2009-10	53-29	Lost in First Round		
1984-85 *	52-30	Lost in Conf. Finals		
2010-11	50-32	?		
1976-77 *	50-32	Lost in Conf. Semifinals		
2007-08	50-32	Lost in First Round		

* Division Champs

EIGHT, AND COUNTING

The Nuggets are becoming synonymous with the postseason as they are part of the NBA Playoffs for the eighth consecutive year. <u>Besides Denver</u>, only two other teams in NBA are making their eighth straight postseason appearance since 2003-04 – those being Dallas and San Antonio. The last time the Nuggets earned eight straight playoff berths was from 1981-1990, when Doug Moe coached the Nuggets to a franchise record nine straight postseason appearances.

This also marks the Nuggets eighth straight winning season, which continues the longest streak of non-losing seasons in team history. Prior to this eight-year streak, Denver had twice recorded three straight non-losing seasons (1976-79 and 1987-90), but had never managed more than four straight since joining the NBA in 1976.

SPREADING THE WEALTH

One of the major things that stood out about the new look Nuggets is their scoring balance and that it seemed a different player led the team in scoring each night. <u>In fact, the Nuggets had nine different players pace the team in scoring in their 25 games since the All-Star break.</u>

Furthermore, the Nuggets had eight players averaging double-figures since the All-Star break, more than any other team in the league (Phoenix is second with seven players). The rest of the league has an average of 4.8 players per team averaging 10-plus points per game since the all-star break.

NUGGETS AVG. 10+ PPG (Since 2/22)		
PLAYER	PPG	
Danilo Gallinari	14.7	
J.R. Smith	14.5	
Ty Lawson	14.4	
Nene	13.5	
Wilson Chandler	12.5	
Arron Afflalo	11.5	
Raymond Felton	11.5	
Kenyon Martin	11.1	

OH WHAT A NIGHT

The Nuggets defeated the Timberwolves 130-106 on 4/9, and set a number of milestones in the process. For starters, the Nuggets drained 19 three-pointers in the contest, setting a new Nuggets franchise record for most threes in a game (was previously 18 on 3/12 vs. Detroit). Coming into the 2010-11 season, the Nuggets' franchise record for threes in a game was 16, which had been done four times in the team's history. This season alone, Denver has made 16-or-more threes on four separate occasions.

But the story of the game was Nuggets guard Ty Lawson, who scored a career-high 37 points and was 10-of-11 (.909) from beyond the arc. Lawson became the first player in NBA history to ever start a game with 10-consecutive made three-pointers. His 10 three-pointers is tied for third most in NBA history (along with six others), and his seven made threes in the third quarter is tied for second most in a quarter in league history.

Additionally, the Nuggets had eight players score 10-plus points, the second time since the All-Star break they have accomplished this. The Nuggets also handed out a season-high 35 assists in the game, 14 of which came from Raymond Felton. Felton's 14 dimes (seven of which led to threes by Lawson and J.R. Smith) sets a new Denver season-high and is the most by a Nugget since Chauncey Billups on 12/2 vs. Toronto (also had 14).

MAGNIFICENT MARCH

The Nuggets experienced an excellent March, going 10-3 overall and 6-0 at home during the month. Five of the Nuggets' 10 wins came against teams with a winning record.

Denver averaged 108.4 ppg while holding their opponents to 95.6 ppg in March. They also outrebounded their opponents 45.0 to 38.0 in their 13 games.

Additionally, their 10 wins came by an average of 18.0 points, while their three losses came by an average of 4.7 points.

With the 10-3 month, the Nuggets have now registered 24 consecutive winning months dating back to March 2007.

THE FUTURE IS BRIGHT

Since Denver's much-publicized trade on February 22, the Nuggets saw major improvements in a number of statistical categories across the board.

The first thing that jumped out was the Nuggets improvement on the defensive end -- while not missing a beat on offense either. <u>Denver allowed only 97.1 points</u> <u>per game in their last 25 contests</u>, <u>compared to giving up 105.2 per game before the</u> <u>trade. In fact, the Nuggets held their opponent to 90-or-fewer points in nine of their</u> final 25 games after doing so only seven times in their previous 57 games.

Denver also hit the boards and outrebounded their opponents 44.4 to 40.1 post-trade, after being outrebounded 41.9 to 40.9 before the trade.

Lastly, the Nuggets created more steals, more points off turnovers and got out on the break at a much more impressive rate. <u>Denver averaged 12.9 fast break</u> points prior to the trade, and bumped that up to 17.2 points off the break since -- which would have been good for fourth in the NBA compared to being ranked 22nd pre-trade.

COMPARING STATS PRE & POST-TRADE				
PRE-TRADE	CATEGORY	POST-TRADE		
32-25 (.561)	Record	18-7 (.720)		
107.6	Points	107.2		
105.2	Points Allowed	97.1		
.474	FG%	.480		
.464	Opp. FG%	.445		
21.2	Assists	24.1		
40.9	Rebounds	44.4		
6.86	Steals	8.56		
12.9	Fast Break Pts	17.2		
14.9	Points off TOs	19.4		

J.R. ON FIRE

Nuggets guard J.R. Smith lit it up after the All-Star break, particularly from three-point range.

Before the break, Smith was averaging 11.2 points, 3.9 rebounds, 2.1 assists and 1.22 steals while shooting 42.5% (213-501 FG) from the field and 34.2% (63-184 3FG) from three-point range.

In the 25 games after, J.R. is averaging 14.5 points, 4.4 rebounds, 2.5 assists and 1.04 steals while shooting 45.2% (128-283 FG) from the field and 45.5% (61-134 3FG) from long range. His numbers were off the charts from 3/12 thru 3/16, where he averaged 21.3 points on 50% (22-44 FG) shooting from the field and a scorching 58.6% (17-29 3FG) from beyond the arc in those three games.

TY THE STARTER

Nuggets point guard Ty Lawson stepped into the starting role after the departure of Chauncey Billups, and he has not disappointed. Lawson started 31 games this season, including each of the past 25.

Overall, Lawson is averaging a solid 11.7 points, 4.7 assists, 2.6 rebounds and 1.00 steals in 26.3 minutes, but all those numbers have taken substantial jumps when he is in the starting lineup (chart to right).

Additionally, the Nuggets are 22-9 (.710) with Lawson in the starting lineup compared to 27-22 (.551) in the games he has played but come off the bench. Ty has scored 20-plus points 11 times this season (nine coming as a starter), including a career-high 37 (10-11 3FG) vs. Minnesota on 4/9 and a then career-high 28 vs. Oklahoma City on 4/5.

Lawson has also registered the first six 10+ assist games of his career, the first four doubledoubles of his career and his first two career 20-point/10-assist games, all within his last 25 games (all starts).

A MODEL OF CONSISTENCY

Over the last four and a half seasons, the Nuggets have been tough to beat...especially tough to beat in consecutive games. With the Lakers' fourgame losing streak earlier this season, Denver is now the only team in the NBA to have not suffered a losing streak of 4+ games since the 2006-07 season. Since 2/26/07 to be exact, the Nuggets have played 355 regular season games without losing four in a row. During this stretch, Denver has dropped three straight games – on 11 separate occasions – but never four straight. As a comparison, the Nuggets have registered 21 winning streaks of 4+ games during this 355-game stretch, including three streaks of eight wins in a row.

Suffering consecutive defeats has also been rare for the Nuggets at the Pepsi Center in recent years. Since the start of the 2007-08 season, only twice has Denver dropped back-to-back home games – against Dallas and Philadelphia in 2009-10 ($\frac{12}{27-1/3}$) and most recently against Utah and Houston this season ($\frac{2}{4-2/7}$). That's a total of 161 regular season home games with only two sets of consecutive losses among them.

Individual teams haven't had much luck beating the Nuggets in consecutive games lately either. <u>The longest active losing streaks for the</u> <u>Nuggets against a single NBA opponent are currently a mere three games (Philadelphia) and two games (L.A. Clippers).</u>

MAKE YOURSELF AT HOME

It didn't take long for forwards Wilson Chandler and Danilo Gallinari to get comfortable with their roles on their new team. In 21 games (19 starts), Chandler averaged 12.5 ppg and 5.0 rebounds on .419 (101-241) in 30.6 minutes per contest. Gallinari averaged 14.7 ppg and 5.4 rpg in 30.9 mpg in his 14 appearances as a Nugget (12 starts). Chandler scored 10+ points in 14 of his 21 games, including 27 at Utah on 4/13, 20 points and five boards at Orlando on 3/18, 21 points, seven boards and four threes at New Orleans on 3/14 and 20 points, six rebounds and two blocks at Portland on 2/25. Chandler also rejected a career-high six blocks in the win over San Antonio on 3/23 ... After a quiet debut (two points), Gallinari exploded for 30 points (15-17 FT) and nine rebounds in the overtime loss to the Trail Blazers on 2/25. He then posted 17 points at Orlando on 3/18 after missing eight straight games, registered 23 points at Miami on 3/19 and scored a team-high 22 at L.A. Lakers on 4/3.

Gallinari's 30-point performance was actually something extremely rare for the Nuggets. <u>The Rooster became only the third player in team</u> <u>history to score 30+ in one of his first two games with the Nuggets</u> – including the first to do so since Orlando Woolridge in 1990-91 (37 in his debut vs. Golden State on 11/2/90). For all you trivia buffs out there, the only other to do so was Walter Davis in his second game with Denver on 11/5/88 at Seattle (33).

While this type of play is nothing new from Chandler and Gallinari, it's refreshing to see them not miss a beat with their new team. On the season, Chandler scored 20+ points 22 times, including one 30+ scoring effort. Gallinari recorded 20+ points 18 times this season (30+ twice), including eight times in his last 24 outings.

A HOMECOURT HAVEN

Nuggets coach George Karl says it again and again to his team: WE MUST WIN OUR HOME GAMES. With one of the best homecourt advantages in the entire NBA, the Nuggets have been taking care of business in recent year. <u>Under Karl's watch</u>, <u>Denver has gone an impressive 201-65 (.756) at the Pepsi Center</u>. The Nuggets have been especially good at home over the last 92 home games, dating back to 2008-09 (see right).

Denver wrapped up this season with a 33-8 record at home, which is currently the secondbest home record in the Western Conference. <u>The Nuggets rattled off streaks of 10 straight home</u> wins on two separate occasions (from 2/10-3/30 and from 11/5-12/14), representing their third and fourth home winning streaks of at least 10 consecutive games since George Karl took over

The best opportunity for the Nuggets to pick up home wins is when their opponents are on the second leg of a back-to-back. Playing in Denver the night after a game has proven rough on teams in the past, with the famed Mile High elevation and the fact that Denver International Airport is a mere 24.6 miles away from the *nearest* team hotel. Fifteen of the Nuggets 41 home games in 2010-11 come against teams on a back-to-back set, with Denver having gone 14-1 in those games. In 2009-10, the Nuggets went 15-3 (.833) at the Pepsi Center against opponents playing under those circumstances.

LAWSON COMPARISON		
	BENCH	START
Record	27-22	22-9
Scoring	9.8	14.6
Rebounds	2.1	3.5
Assists	3.4	6.7
Steals	0.78	1.35
Minutes	22.6	32.1
FG Percentage	.497	.509
3FG Percentage	.365	.442
FT Percentage	.702	.851

PREVIOUS 91 HOME GAMES		
CATEGORY	STATISTICS	
Record	76-15 (.835)	
Points Per Game	111.3 (10132)	
OPP Points Per Game	99.7 (9073)	
FG Percentage	.489 (3625-7418)	
3FG Percentage	.377 (693-1838)	
Assists Per Game	24.4 (2217)	
Average Margin of Victory	13.6	

NENE NOT BACKING DOWN

In his ninth NBA season, Nuggets center Nene put together arguably his best year to date, averaging 14.5 ppg on a career-best .615 FG shooting (first in the NBA) to go along with 7.6 rpg, 2.0 apg, 1.12 spg and 0.97 bpg in his 75 appearances. He also shot .711 FT on the year. <u>Nene scored</u> 20+ points 13 times, registered 14 double-doubles and shot .700+ from the field 20 separate times this season.

Over his final 66 games, Nene was especially dominant against opposing centers. All 13 of his 20+ scoring efforts came during this final 66game stretch, while <u>he outscored the opposing starting center in 46 of his last 66 games</u>. Additionally, his .618 (360-583) FG shooting over the stretch blew away the combined shooting percentage of the 66 opposing starting centers that he faced (.537 / 294-547).

It's one thing for a player to shoot a career-best from the field; it's an entirely different thing if that player is a career .563 FG shooter that already holds the team record for a single-season percentage (.604 in 2008-09). Nene was the only qualifying player in the NBA to shoot above .600 FG so far this season.

STRAIGHT SHOOTERS

Stat-mongers around the NBA tend to prefer True Shooting Percentage (TSP) as one of the best indicator for how efficient a player is playing in a given season. The TSP formula is somewhat intricate ---- TSP = (PTS x 50) / (FGA + (FTA x 0.44)) / 100 ---- but basically formulates a way to analyze all three shooting categories (FG, 3FG, FT) with a single statistic.

With that being said, the Nuggets were one of the best TSP teams during the 2010-11 season. Among all NBA players, Nene ranked fourth overall (.657), while Arron Afflalo ranked 11th (.620) in the entire league. <u>Among only the players averaging 30+ minutes per game, Nene and Afflalo actually stood first and second in the entire NBA in True Shooting Percentage</u>. As a matter of fact, the Nuggets were the only team in the NBA that featured two players averaging 30+ minutes per game who ranked in the Top-15 for TSP.

TRIPLE-A: AFFLALO'S ATTRIBUTES ASCENDING

In 69 games this season, Nuggets guard Arron Augustin Afflalo looked like much more than just a defensive-minded role player that he was considered last season. He posted 45 double-digit efforts (including three double-doubles) in 69 appearances this year, averaging a career-high 12.6 ppg in the process. He shot .498 FG (35th in the NBA), .423 3FG (T-8th) and .847 FT (T-31st). <u>Although he was 35th in FG shooting, his .498 percentage actually ranked sixth in the NBA among all guards</u>. Afflalo's True Shooting Percentage (.619), which takes all three categories into account, ranked second in the NBA among all players averaging 30+ minutes per game.

CAREER-HIGH COMPARISON		
ENTER	RING '10-11	2010-11
Scoring	8.8	12.6
Rebounds	3.1	3.7
Assists	1.7	2.4
Blocks	0.37	0.45
Steals	0.56	0.49
Minutes	27.2	33.7
FG Percentage	.465	.498
3FG Percentage	.434	.423
FT Percentage	.817	.847

Afflalo recorded 10 games with 20+ points already this season (30+ once), after doing so only twice all of last season (in 82 games) and only three career times prior to this year (in 231 games). Included in his 20+ scoring efforts was a career-high 31 points on 11-14 (.786) FG shooting, as well as a 24-point effort vs. Dallas on 2/10 in which he scored 19 in the fourth period and hit the 19-foot game-winning jumper to give Denver the 121-120 win.

It's not just scoring that Arron Afflalo improved this season. In 69 appearances, he averaged a career-high in nearly every major statistical category (see right). In addition, his 33.7 minutes per game were the second-most of any player on the team.

BENCHING WEIGHT

One of the main keys to the Nuggets' success this season was their bench play. Denver's bench averaged 37.2 ppg and scored 50-plus points in six of the final 13 games of the year (45.8 ppg during stretch) and outscored their opponents' bench in 49 of the 82 games. In 50 wins this season, the Nuggets outscored the opposition 2011-1768 off the bench (+243). Among all NBA teams, the Nuggets reserves ranked fifth in the league in bench points per game, including third in the Western Conference behind only Phoenix and Dallas.

As expected, J.R. Smith was once again a major contributor for the Nuggets off the bench this season. He averaged 12.3 ppg and 4.1 rpg in 79 games this year (73 off the bench). Smith notched 20 or more points 11 times, which included three straight games doing so as a reserve from 11/28-12/3 (his first time ever doing so) – the first Nuggets player to accomplish this feat since Earl Boykins did so in three consecutive bench appearances from 12/18-12/31/06. Smith has also scored 30-plus off the bench twice, including a season-high 31 vs. Detroit on 3/12 where he connected on a season-high nine three-pointers (a franchise record-tying seven in the fourth quarter).

Another big boost to the Nuggets' bench this season was Al Harrington, averaging 10.5 ppg in 73 games (all but three coming as a reserve). He notched 10+ points in 37 of his 73 games, including six 20+ scoring efforts. Harrington dropped in 27 points off the bench while shooting 75% (8-12 FG) from the field and 83% (5-6 3FG) from long range in the win over the Spurs on 3/23. He also scored a season-high 31 points off the bench at Toronto on 12/10, marking the most points in a non-overtime game by a Nuggets reserve not named J.R. Smith since Earl Boykins on 11/19/04 (32 vs. Chicago). Additionally, Harrington scored double digits in each of the first seven games to become the first Nuggets bench player to do so in the first seven games of a regular season since Boykins in 2005-06.

Denver's bench exploded on numerous occasions this season. They scored 68 points in their win over Golden State on 4/11 (four players with 14+). They erupted again against Detroit on 3/12, scoring 68 points with four players in double-digits in a 131-101 route, and also vs. Phoenix on 11/28, scoring a season-high 70 points in the team's 138-133 home win. Leading the way for the Nuggets in the three above games was J.R. Smith with a season-high 31 vs. Detroit (9-16 3FG), 30 points vs. Phoenix (6-11 3FG) and 22 vs. Golden State (4-9 3FG). <u>Smith now has nine 30+</u> scoring effort as a Nuggets reserve, which sets a new team record for 30-point performances off the bench (surpassing Kiki Vandeweghe's six).



2010-11 TRANSACTIONS

DATE	TRANSACTION
3/8	Signed head coach George Karl to a contract extention.
2/22	Acquired F Wilson Chandler, G Raymond Felton, F Danilo Gallinari, C Timofey Mozgov, a 2012 second-round draft pick (Golden
	State via New York), a 2013 second-round draft pick (Golden State via New York), a 2014 first-round draft pick (New York) and cash
	considerations from the New York Knicks in exchange for F Carmelo Anthony, G Chauncey Billups, G Anthony Carter, F Renaldo
	Balkman and F Shelden Williams. The Nuggets also received C Kosta Koufos from the Minnesota Timberwolves in exchange for a
	2015 second-round draft pick.
10/21	Exercised the third-year option on G Ty Lawson.
10/20	Waived C Eric Boateng.
10/11	Waived F Shane Edwards and C Courtney Sims.
9/27	Signed C Eric Boateng, F Shane Edwards, F/C Melvin Ely, F Gary Forbes and C Courtney Sims.
8/27	Named Masai Ujiri the new Executive Vice President of Basketball Operations.
8/15	Waived C Brian Butch and G Coby Karl.
7/15	Signed F Al Harrington and F/C Shelden Williams and resigned G Anthony Carter

MILESTONES ACHIEVED IN 2010-11

Al Harrington reached 12,000 career points at L.A. Lakers on 4/3 ... Nene moved into 9th on the Nuggets all-time blocks list past Danny Schaves (470) at Miami on 3/19 ... Chris Andersen moved into 7th on the Nuggets all-time blocks list past Raef LaFrentz (557) ... Nene moved into 6th on the Nuggets all-time steals list past Carmelo Anthony (634) at Phoenix on 3/10 ... Nene moved into 9th on the Nuggets all-time rebounds list past T.R. Dunn (3496) at L.A. Clippers on 3/5 ... Nene moved into 10th on the Nuggets all-time rebounds list past Dave Robisch (3493) at L.A. Clippers on 3/5 ... Nene moved into 10th on the Nuggets all-time blocks list past David Thomson (463) at L.A. Clippers on 3/5 ... Nene moved into 7th on the Nuggets all-time steals list past Reggie Williams (632) at L.A. Clippers on 3/5 ... J.R. Smith scored his 6,000th career point vs. Charlotte on 3/2 ... Nene moved into 9th on the Nuggets all-time games played list past Dave Robisch (500) at Memphis on 2/13 ... Carmelo Anthony moved into 6th on the Nuggets all-time steals list past Reggie Williams (632) at Memphis on 2/13 ... Nene played his 500th career game vs. Dallas on 2/10 ... Chauncey Billups collected his 1,000th career steal vs. Dallas on 2/10 ... Nene moved into 10th on the Nuggets all-time games played list past David Thompson (498) at Golden State on 2/9 ... Arron Afflalo scored his 2,000th career point vs. Utah on 2/4 ... Carmelo Anthony moved into 8th on the Nuggets all-time rebounds list past T.R. Dunn (3496) at Philadelphia on 1/30 ... Carmelo Anthony moved into 9th on the Nuggets all-time rebounds list past Dave Robisch (3493) at Cleveland on 1/28 ... Carmelo Anthony moved into 10th on the Nuggets all-time assists list past David Thompson (1704) at Detroit on 1/26 ... Nene scored his 6,000th career point at Washington on 1/25 ... Ty Lawson scored his 1,000th career point vs. Indiana on 1/23 ... Kenyon Martin recorded his 20,000th career minute played vs. Oklahoma City on 1/19 ... Nene moved into 8th on the Nuggets all-time steals list past Michael Adams (602) vs. Cleveland on 1/15 ... George Karl won his 300th regular season game with the Nuggets vs. Miami on 1/13 ... J.R. Smith connected on his 700th 3FG make as a Nugget vs. Miami on 1/13 ... Chauncey Billups moved into 3rd on the Nuggets all-time 3FG makes list past Dale Ellis (448) vs. Philadelphia on 12/26 ... Nene moved into 9th on the Nuggets all-time steals list past Ralph Simpson (592) vs. Minnesota on 12/18 ... Carmelo Anthony moved into 6th on the Nuggets all-time games played list past Dan Schayes (536) vs. San Antonio on 12/16 ... George Karl claimed his 1,000th career regular season win at Toronto on 12/10 ... Nene moved into 10th on the Nuggets all-time steals list past Bill Hanzlik (588) at Toronto on 12/10 ... Al Harrington made his 2,000th career free throw vs. L.A. Clippers on 12/3 ... Chauncey Billups moved into 4th on the Nuggets all-time 3FG makes list past Nick Van Exel (425) at Portland on 11/18 ... Carmelo Anthony scored his 13,000th career points at Portland on 11/18 ... Shelden Williams grabbed his 1,000th career rebound at Indiana on 11/9 ... Carmelo Anthony moved into 10th on the Nuggets all-time rebounds list past Antonio McDyess (3,231) at Chicago on 11/8 ... Carmelo Anthony moved into 7th on the Nuggets alltime steals list past Michael Adams (602) at Chicago on 11/8 ... Carmelo Anthony moved into 7th on the Nuggets all-time games played list past Ralph Simpson (519) at Dallas on 11/6 ... Carmelo Anthony moved into 5th on the Nuggets all-time 3FG makes list past Mahmoud Abdul-Rauf (371) vs. Dallas on 11/3 ... Carmelo Anthony moved into 8th on the Nuggets all-time steals list past Ralph Simpson (592) at New Orleans on 10/29.

DIRECTORY/ HEAD COACH BIO

DENVER NUGGETS 2010-11 STAFF DIRECTORY

Owner	• E. Stanley Kroenke
President & Governor	. Josh Kroenke
Executive Vice President of Basketball Operations	. Masai Ujiri
Advisor to the Exec. Vice President of Basketball Operations	. Pete D'Alessandro
Vice President of Media & Player Development	. Tomago Collins
Head Coach	
Assistant Coaches	. Adrian Dantley, Melvin Hunt, John Welch
Assistant Coach/Advance Scout	. Chad Iske
Assistant Coach/Player Development	Stacey Augmon
Director of Scouting	. Mike Bratz
Scout	. Herb Livsey
Advance Scout	5
Scouting Coordinator	
Head Athletic Trainer/Traveling Secretary	
Assistant Coach/Strength and Conditioning	
Asst. Athletic Trainer/Asst. Strength & Conditioning Coach	. Matt Friia
Asst. Athletic Trainer/Asst. Strength & Conditioning Coach	•
Equipment Manager	1 5
Executive Director of Basketball Administration	
Basketball Operations Coordinator	
Head Video Coordinator	
Assistant Video Coordinator	A
Massage Therapist	
Director of Media Relations	
Media Relations Manager	5
Director of Player Services and Broadcast Relations	
Communications Specialist	
Director of Team Security	5
Media Relations Intern	
Media Relations Intern	
Media Relations Intern	
Team Physicians	
•••••••••••••••••••••••••••••••••••••••	. Dr. Saurabh Mangalik, Dr. Gary Jamell

Denver Nuggets 1000 Chopper Circle Denver, CO 80204 303-405-1100 www.nuggets.com <u>PR Contact Information</u>: Tomago Collins – <u>tcollins@pepsicenter.com</u> / 303-405-1352 Tim Gelt – <u>tgelt@pepsicenter.com</u> / 303-405-1187 Nick O'Hayre – <u>nohayre@pepsicenter.com</u> / 303-405-1123

George Karl Head Coach

NBA coaching legend George Karl, who signed a contract extension with Denver on March 8, 2011, was introduced as the 19th head coach in Nuggets history on Jan. 27, 2005 and has since overseen one of the most successful eras in team history. In just five-plus seasons, Karl's 328 wins are already the second-most by a coach in Denver's NBA history, while his .617 winning percentage is unmatched. His run of six-straight postseason appearances is the second-longest in Nuggets history to Doug Moe's nine-consecutive (1982-90). Denver joins Dallas and San Antonio as the only NBA teams to have made seven-straight playoff appearances.

The seventh-winningest coach in NBA annals, Karl has amassed 1,036 career wins in his 22-plus seasons in the NBA, including a streak of 18-straight non-losing seasons – third only to Pat Riley (19, 1981-82 to 2001-02) and Phil Jackson (20, 1989-90-present) in NBA history. In fact, of the six other men to have won 1,000+ career games, only three: Jackson, Riley and Jerry Sloan have a better winning percentage. He has also notched 74 career playoff victories, good for 12^{th} all-time. He has earned 10 Coach of the Month honors, which is tied for the fourth-most in NBA history.

Karl's 2009-10 season was cut short because of throat and neck cancer. He made the diagnosis public two days after the All-Star Game but coached the Nuggets for three weeks while going through radiation and chemotherapy treatment. Karl did not return to the bench after a March 16 victory over Washington, and Denver went 7-7 in its final 14 regular-season games and lost to the Utah Jazz in six games during the first round of the playoffs.

Karl has had great success ever since taking the helm of the Nuggets back in 2005. In his first season in Denver, 2004-05, Karl engineered one of the greatest turnarounds in NBA history. When assuming head coaching duties in January, the Nuggets were 17-25 and stood in 11th place in the Western Conference – a full six games out of the playoffs. Karl led the Nuggets to a 32-8 (.800) record and a seventh seed in the postseason, while that winning percentage remains the best in NBA history for a midseason coaching replacement that coached at least 20 games. He was named Western Conference Coach of the Month for February and March and finished fifth in voting for NBA Coach of the Year during the 2004-05 season. In 2005-06, Karl guided an injury-riddled Nuggets team to 44 wins and a Northwest Division title – the club's first division crown since 1987-88. He became the fifth coach in NBA history to lead at least three different teams to division titles (also Milwaukee and Seattle). In 2006-07, Karl led the Nuggets to a 45-37 mark, including a franchise-record 22 road wins. The Nuggets finished with the sixth-best record in the Western Conference - their highest finish since 1988-89 (sixth). In 2007-08, Karl led the Nuggets to the third-highest win total in team history with 50 wins. During the 2008-09 season, Karl guided the Nuggets to arguably the best season in team history. With an overall record of 54-28, Denver claimed the Northwest Division title and tied the team record for most wins in a season. In the 2009 NBA Playoffs, Karl coached the No. 2 seeded Nuggets to their first Western Conference Finals appearance since the 1984-85 season before falling to the eventual NBA Champion Los Angeles Lakers in six games.

Prior to joining the Nuggets, Karl served as head coach for the Milwaukee Bucks (1998-03), the Seattle SuperSonics (1991-98), the Golden State Warriors (1986-88) and the Cleveland Cavaliers (1984-86). During his coaching career, Karl's players have made 27 All-Star appearances, earned 16 All-NBA recognitions, made 11 All-Defensive teams and have won two Defensive Player of the Year awards.

		Reg	ılar Se	ason	Play	offs		
Year	Team	W	L	Pct.	W	L	Pct.	Result
1984-85	Cleveland	36	46	.439	1	3	.250	Lost in first round
1985-86	Cleveland	25	42	.373	-	-		
1986-87	Golden State	42	40	.512	4	6	.400	Lost in conference semifinals
1987-88	Golden State	16	48	.250	-	-		
1991-92	Seattle	27	15	.643	4	5	.444	Lost in conference semifinals
1992-93	Seattle	55	27	.671	10	9	.526	Lost in conference finals
1993-94	Seattle*	63	19	.768	2	3	.400	Lost in first round
1994-95	Seattle	57	25	.695	1	3	.250	Lost in first round
1995-96	Seattle*	64	18	.780	13	8	.619	Lost in NBA Finals
1996-97	Seattle*	57	25	.695	6	6	.500	Lost in conference semifinals
1997-98	Seattle*	61	21	.744	4	6	.400	Lost in conference semifinals
1998-99	Milwaukee	28	22	.560	0	3	.000	Lost in first round
1999-00	Milwaukee	42	40	.512	2	3	.400	Lost in first round
2000-01	Milwaukee*	52	30	.634	10	8	.556	Lost in conference finals
2001-02	Milwaukee	41	41	.500	-	-		
2002-03	Milwaukee	42	40	.512	2	4	.333	Lost in first round
2004-05	Denver	32	8	.800	1	4	.200	Lost in first round
2005-06	Denver*	44	38	.537	1	4	.200	Lost in first round
2006-07	Denver	45	37	.549	1	4	.200	Lost in first round
2007-08	Denver	50	32	.610	0	4	.000	Lost in first round
2008-09	Denver*	54	28	.659	10	6	.625	Lost in conference finals
2009-10	Denver*	53	29	.646	2	4	.333	Lost in first round
2010-11	Denver	50	32	.610				
Totals	23 seasons	1036	703	.596	74	93	.443	
Denver	7 seasons	328	204	.617	15	26	.366	
Division cham	pion							

George Karl's NBA Coaching Record

*Division champion

PLAYER INFORMATION

2010-2011 DENVER NUGGETS PLAYOFF ROSTER



NUM	PLAYER	POS	HT	WT	DOB	FROM	YRS
6	Arron Afflalo	G	6-5	215	10/15/1985	UCLA	3
11	Chris Andersen	F-C	6-10	228	07/07/1978	Blinn Junior College (TX)	8
21	Wilson Chandler	F	6-8	225	05/10/1987	DePaul	3
34	Melvin Ely	C-F	6-10	261	05/02/1978	Fresno State	7
20	Raymond Felton	G	6-1	205	06/26/1984	North Carolina	5
0	Gary Forbes	F	6-7	220	02/25/1985	Massachusetts	R
8	Danilo Gallinari	F	6-10	225	08/08/1988	Milan, Italy	2
7	Al Harrington	F	6-9	250	02/17/1980	St. Patrick's HS (Elizabeth, NJ)	12
41	Kosta Koufos	С	7-0	265	02/24/1989	Ohio State	2
3	Ty Lawson	G	5-11	195	11/03/1987	North Carolina	1
4	Kenyon Martin - C	F	6-9	240	12/30/1977	Cincinnati	10
25	Timofey Mozgov	С	7-1	250	07/16/1986	St. Petersburg, Russia	R
31	Nenê	С	6-11	250	09/13/1982	Sao Carlos, Brazil	8
5	J.R. Smith	F-G	6-6	220	09/09/1985	St. Benedict's Prep (Newark, NJ)	6

Head Coach: George Karl (North Carolina); Assistant Coaches: Adrian Dantley (Notre Dame), Melvin Hunt (Baylor), John Welch (UNLV); Assistant Coach/Advance Scout: Chad Iske (Kansas); Assistant Coach/Player Development: Stacey Augmon (UNLV); Advance Scout: Jesse Mermuys (Arizona); Assistant Coach/Strength & Conditioning: Steve Hess (Ithaca); Head Athletic Trainer: Jim Gillen (Ft. Hays State) Athletic Trainer/Assistant Strength and Conditioning Coach: Matt Friia (Ithaca) Assistant Athletic Trainer/Assistant Strength and Conditioning Coach: Dan Shimensky (Utah).

Pronunciation Guide: Melvin Ely (EEE-lie) Danilo Gallinari (Da-KNEE-lo Gal-in-ARE-ee) Kosta Koufos (COAST-ah KOO-fuss)

Timofey Mozgov (TEAM-oh-fay MOZ-gov) Nenê (neh-NAY)

HOW THE ROSTER WAS BUILT

BY TRADE (11):

Arron Afflalo, from Detroit, along with Walter Sharp in exchange for a 2010 second-round pick on July 13, 2009.

Wilson Chandler, from New York, along with multiple other players and future 1st and 2nd round picks, in exchange for Carmelo Anthony, Chancey Billups, Antony Carter, Renaldo Balkman and Shelden Williams, in a trade involving Denver, New York, and Minnesota on February 22nd, 2011.

Raymond Felton, from New York, along with multiple other players and future 1st and 2nd round picks, in exchange for Carmelo Anthony, Chancey Billups, Antony Carter, Renaldo Balkman and Shelden Williams, in a trade involving Denver, New York, and Minnesota on February 22nd, 2011.

Danilo Gallinari, from New York, along with multiple other players and future 1st and 2nd round picks, in exchange for Carmelo Anthony, Chancey Billups, Antony Carter, Renaldo Balkman and Shelden Williams, in a trade involving Denver, New York, and Minnesota on February 22nd, 2011.

Kosta Koufos, from Minnesota, with New York receiving Cory Brewer and Minnesota receiving Eddy Curry and Anthony Randolph, in a trade involving Denver, New York, and Minnesota on February 22nd, 2011.

Ty Lawson, from Minnesota in exchange for a future first round draft pick on June 25, 2009.

Kenyon Martin, from New Jersey in exchange for three future first-round draft picks on July 15, 2004.

Timofey Mozgov, from New York, along with multiple other players and future 1st and 2nd round picks, in exchange for Carmelo Anthony, Chancey Billups, Antony Carter, Renaldo Balkman and Shelden Williams, in a trade involving Denver, New York, and Minnesota on February 22nd, 2011.

Nenê, from New York along with Mark Jackson and Marcus Camby in exchange for Antonio McDyess, the draft rights to Frank Williams and a future second-round pick on June 26, 2002. Re-signed with the Nuggets on July 15, 2004.

J.R. Smith, from Chicago in exchange for Howard Eisley and two future second-round draft picks on July 20, 2006.

FREE AGENTS (4):

Chris Andersen, re-signed on July 8, 2009. Melvin Ely, signed on September 27, 2010. Gary Forbes, signed on September 27, 2010. Al Harrington, signed on July 15, 2010.

DENVER NUGGETS PLAYOFF EXPERIENCE

PLAYER	YEARS	GAMES	EXPERIENCE
Arron Afflalo	3	22	First Round, 2010; First Round, 2009; Conference
			Finals, 2008.
Chris Andersen	3	26	First Round, 2010; Conference Finals, 2009; First
			Round, 2004.
Wilson Chandler			Has not appeared in an NBA Playoff game.
Melvin Ely	1	7	Conference Semifinals, 2008.
Raymond Felton	1	4	First Round, 2010.
Gary Forbes			Has not appeared in an NBA Playoff game.
Danilo Gallinari			Has not appeared in an NBA Playoff game.
Al Harrington	4	36	Conference Semifinals, 2007; Conference Finals,
			2004; First Round, 2003, (Injured 2002), 2001.
Kosta Koufos			Has not appeared in an NBA Playoff game.
Ty Lawson	1	6	First Round, 2010.
Kenyon Martin	8	84	First Round 2010, Conference Finals, 2009; First
			Round, 2008, (Injured 2007), 2006, 2005;
			Conference Semifinals, 2004; NBA Finals, 2003,
			2002.
Timofey Mozgov			Has not appeared in an NBA Playoff game.
Nenê	6	39	First Round 2010, Conference Finals, 2009; First
			Round, 2008, 2007, (Injured 2006), 2005, 2004.
J.R. Smith	4	30	Conference Finals, 2009; First Round, 2008, 2007.
TOTALS	31	254	

#6 ARRON AFFLALO

RPG: 3.6

20+PTS: 10

GUARD

Height / Weight: NBA Experience: Birthdate: High School: College: Drafted: How Acquired:	 6-5 / 215 4th season 10/15/85 in Los Angeles, CA Centennial High School (Compton, CA) UCLA In the first round, No. 27 overall, by Detroit in 2007. By trade from Detroit in exchange for a future second round draft pick on 7/13/09. Signed through the 2010-11 season.
Contract Status:	Signed through the 2010-11 season.

2010-11:

(TOT) PPG: 12.6 10+PTS: 45 2 APG: 2.4 MPG: 33.7 10+REBS: 3 10/10: 3

Appeared in 69 games (all starts), averaging career-highs in nearly every statistical category: points (12.6), rebounds (3.6), assists (2.4), FG% (.498), 3FG% (.423) and minutes (33.7) ... Scored 19 points (8-12 FG, 3-5 3FG) and two assists in 34 minutes at Utah on 3/3 ... Notched 21 points, five rebounds and five assists in a season-high-tying 41 minutes (4th time) vs. Memphis on 2/22 ... Posted 24 points (4-8 3FG) vs. Dallas on 2/10, including his first career game-winning shot (a 19-foot jumper as time expired) in the Nuggets 121-120 win ... Scored 22 points (8-11 FG, 4-6 3FG) at Minnesota on 2/5 ... Recorded his third double-double of the season (fourth of his career, all as a Nugget) with 13 points and 10 rebounds vs. Utah on 2/4 ... Scored his 2,000th career point vs. Utah on 2/4 ... Notched 23 points (4-7 3FG) and seven rebounds at Cleveland on 1/28 ... Finished with 22 points (8-11 FG, 5-7 3FG), four rebounds and four assists vs. L.A. Lakers on 1/21 ... Registered a career-high 31 points (11-14 FG, 7-7 FT) and nine rebounds vs. Phoenix on 1/11 ... Finished with 17 points, six rebounds and four assists vs. San Antonio on 12/29 ... Posted 12 points and 10 rebounds at San Antonio on 12/22 ... Posted 20 points (8-12 FG), five rebounds and four assists vs. San Antonio on 12/16 ... Blocked a career-high three shots at Charlotte on 12/7 ... Scored 16 points (4-8 3FG) and a season-high 11 rebounds at Portland on 11/18 ... Scored 10+ points in each of the first five games this season, matching his career-best for consecutive games scoring double digits ... Tallied 22 points (8-11 FG, 3-5 3FG) vs. Utah on 10/27 ... Missed 13 games due to left hamstring strain.

CAREER:

NBA: Has scored 10+ points 97 times and 20+ points 13 times during his career (30+ once) ... 2009-10 (Denver): Played in a career-high 82 games (75 starts), averaging then career-highs in points (8.8), rebounds (3.1), assists (1.7), steals (0.56), blocks (0.37), minutes (27.2), FG percentage (.465) and 3FG percentage (.434) ... Logged a career-best 2,230 minutes ... Ranked eighth in the NBA in 3FG percentage (.434) ... Started the last 75 games for Denver ... Scored in double figures 33 times, including two gamse of 20+ points ... Registered his first career double-double with 22 points (7-13 FG, 6-6 FT) and a career-high 13 rebounds vs. Memphis on 4/12 ... Scored 10+ points in five-straight games from 1/29-2/5, marking the first time in his career doing so ... Enjoyed a banner night vs. Charlotte on 1/25, recording a then career-high-tying 24 points (2nd time) on 9-of-11 shooting and a career-high seven assists. His nine FGs and six 3FG makes also represented career-highs ... Scored his 1,000th career point vs. New Orleans on 1/23 ... Collected a careerhigh four steals vs. Cleveland on 1/8 ... 2008-09 (Detroit): Appeared in 74 games (eight starts), averaging 4.9 points, 1.8 rebounds and 0.6 assists in 16.7 minutes per game ... Averaged 10.3 points, 2.5 rebounds, 1.5 assists and 33.1 minutes as a starter ... Scored 10+ points 12 times and led the team in scoring once ... Recorded a then career-high 24 points (7-13 FG, 4-6 3FG, 6-6 FT) in 45 minutes at Houston on 3/18 ... Scored 17 points twice (at New York on 12/7 and at Denver on 1/9) ... Grabbed a season-high six rebounds at Dallas on 3/17 and dished out a season-high five assists vs. L.A. Clippers on 3/20 ... Played a career-high 49 minutes at Miami on 4/15 ... Played 20+ minutes in 25 games – Pistons 15-9 in those games ... Shot .500 or better from the field in 32 of his 74 games played ... Won the Haier Shooting Stars competition at NBA All-Star 2009 while teaming with Bill Laimbeer and Katie Smith from the Detroit Shock ... DNP-CD eight times ... 2007-08 (Detroit): Appeared in 75 games (nine starts), averaging 3.7 points, 1.8 rebounds and 0.7 assists in 12.9 minutes ... In nine starts - Pistons 6-3 in those games - averaged 7.0 points, 2.7 rebounds, 1.0 assists and 21.1 minutes ... Was the first Pistons rookie since Grant Hill (1994-95) to start a season opener at Miami on 11/1 ... Scored 10+ points seven times and led the team in scoring twice ... Recorded a season-high 15 points twice (at Miami on 3/27 and at Cleveland on 4/16) ... Grabbed a season-high eight rebounds and dished out a season-high four assists at Cleveland on 4/16 ... Played a season-high 34 minutes at Minnesota on 4/1 ... DNP-CD seven times.

PLAYOFFS:

Has appeared in 22 career playoff games with Denver (6) and Detroit (16) ... **2010** (Denver): Started all six games, averaging 9.2 points, 2.0 rebounds and 1.2 assists in 20.0 minutes ... Scored a playoff-career-high 12 points in Game 1 vs. Utah in the first round and matched that total in Game 5 ... Made 5-7 FG in Game 1, including 2-3 3FG, and was a perfect 5-5 FG in Game 5, including 2-2 3FG ... Led the team in FG% (.625) and 3FG% (.429) in the series ... **2009** (Detroit): Appeared in all four games, averaging 6.3 points and 0.8 rebounds in 16.5 minutes ... Scored a playoff-career-high 10 points in Game 2 at Cleveland on 4/21 in the first round ... Blocked a playoff-career-high two shots in Game 1 at Cleveland on 4/18 ... Shot .476 FG (10-21) during the first round ... **2008** (Detroit): Appeared in 12 games, averaging 1.2 points, 0.4 rebounds and 0.5 assists in 7.0 minutes ... Tallied playoff-career-highs of two steals and 19 minutes vs. Philadelphia on 4/29.

Arron Afflalo / Denver Nuggets																					
DATE TM @ OPP WL O P G GS 10/27/2010 DEN v UTA W G 1 1	MIN 35	FG 8	FGA 11	FG% .727	FG3 3	FG3A 5	FG3% .600	FT 3	FTA 3	FT% 1.000	OREB 1	DREB 1	REB 2	AST 3	PF 1	DQ 0	STL 2	то 0	blk 0	PTS 22	PPG 22.0
10/29/2010 DEN @ NO .L - G 2 2 10/30/2010 DEN @ HOU W G 3 3	36 34	4 2	6 5	.667	2 0	3 1	.667	0 6	0 8	.750	0 1	0 4	0 5	4 3	2 3	0 0	0 1	0 0	1 0	10 10	16.0 14.0
11/03/2010 DEN V DAL .L - G 4 4	41	7	11	.636	3	4	.750	0	0		1	4	5	2	5	0	1	2	1	17	14.8
11/05/2010 DEN V LAC W G 5 5 11/06/2010 DEN @ DAL W G 6 6	37 20	4 1	10 3	.400	1 0	5 1	.200	7 0	7 0	1.000	0 1	5 1	5 2	5 1	2 2	0 0	2 0	4 1	0	16 2	15.0 12.8
11/08/2010 DEN @ DAL W G 0 0 11/08/2010 DEN @ CHI .L - G 7 7	36	7	13	.538	1	4	.250	0	0		0	3	3	0	0	0	0	3	1	15	13.1
11/09/2010 DEN @ IND .L - G 8 8 11/11/2010 DEN V LAL W G 9 9	33	6	9 7	.667	0	1	.000	5	5 0	1.000	1 0	2 0	3	4	1 2	0	2	0	2 0	17 5	13.6
11/11/2010 DEN V LAL W G 9 9 11/15/2010 DEN @ PHO .L - G 10 10	34 41	2 6	13	.286 .462	1 1	4 3	.250 .333	0 2	3	.667	1	6	0 7	3 0	2 5	0 0	0 0	1 3	0	15	12.7 12.9
11/16/2010 DEN V NY W G 11 11	38	1	4	.250	0	1	.000	5	6	.833 1.000	0	6	6	5	1 2	0	0	0	0	7	12.4
11/18/2010 DEN @ POR .L - G 12 12 11/20/2010 DEN v NJ W G 13 13	39 28	5 2	11 6	.455 .333	4	8 2	.500 .500	2 0	2	1.000	1 0	10 4	11 4	1 2	2	0	1 0	0	0 0	16 5	12.7 12.1
11/22/2010 DEN @ GS W G 14 14	39	6	10	.600	3	4	.750	0	0		2	7	9	2	1	0	0	5	2	15	12.3
11/26/2010 DEN V CHI W G 15 15 11/28/2010 DEN V PHO W G 16 16	34 38	5 5	11 11	.455 .455	2 2	4 5	.500	1 3	2 4	.500	1 0	4	5 4	4 4	6 1	1 0	0 1	3 2	0 2	13 15	12.3 12.5
12/01/2010 DEN v MIL W G 17 17	38	4	8	.500	1	3	.333	3	-	1.000	0	1	1	1	4	0	0	2	1	12	12.5
12/03/2010 DEN v LAC W G 18 18 12/05/2010 DEN v MEM W G 19 19	35 35	4 10	8 14	.500 .714	1 3	3 5	.333	0 2	0 4	.500	1 0	2 2	3 2	1 2	3 0	0 0	1 1	1 0	1 2	9 25	12.3 12.9
12/07/2010 DEN @ CHA .L - G 20 20	33	3	8	.375	1	5	.200	2	3	.667	0	1	1	2	0	0	1	2	3	9	12.8
12/08/2010 DEN @ BOS .L - G 21 21 12/10/2010 DEN @ TOR W G 22 22	34 38	6 2	10 5	.600	2 0	2 1	1.000	2 1		1.000	0	4 2	4 2	0 4	4	0	1	0 2	0 1	16 5	12.9 12.5
12/12/2010 DEN @ NY .L - G 23 23	34	3	8	.375	2	3	.667	0	0		1	1	2	1	2	0	0	1	0	8	12.3
12/14/2010 DEN V ORL W G 24 24 12/16/2010 DEN V SA .L - G 25 25	39 38	6 8	10 12	.600 .667	3 2	4 3	.750 .667	0 2	0	1.000	1 0	3 5	4 5	4	2 3	0	1 0	0 2	0 0	15 20	12.5 12.8
12/18/2010 DEN V MIN W G 26 26	38	5	11	.455	3	6	.500	4	5	.800	0	3	3	1	3	0	0	2	0	17	12.9
12/22/2010 DEN @ SA .L - G 27 27 12/25/2010 DEN @ OKC .L - G 28 28	40 29	4 1	11 4	.364 .250	2 0	5 1	.400	2 0	2 0	1.000	2 0	8 0	10 0	3 0	2 4	0 0	2 0	2 0	0	12 2	12.9 12.5
12/26/2010 DEN V PHI .L - G 29 29	35	6	11	.545	0	4	.000	2		1.000	0	3	3	0	4	Ő	0	0	1	14	12.6
12/28/2010 DEN V POR W G 30 30 12/29/2010 DEN @ MIN W G 31 31	40 38	5 6	12 12	.417	1 2	4 6	.250	4 3	4 4	1.000	1 1	3 5	4 6	2 4	3 1	0 0	3 1	2 1	0 1	15 17	12.6 12.8
01/01/2011 DEN V SAC W G 32 32	29	0	4	.000	0	2	.000	0	0		0	1	1	2	1	0	1	1	0	0	12.0
01/03/2011 DEN V HOU W G 33 33	40	5 3	7 5	.714	2	2 2	1.000	3		1.000	1	3 2	4 2	3 0	1 4	0	0 0	0	1 0	15	12.5 12.4
01/05/2011 DEN @ LAC .L - G 34 34 01/06/2011 DEN @ SAC .L - G 35 35	32 35	2	5	.400	1 0	2	.000	3 0	4 0	.750	0 1	2	2	1	4 5	0	0	1 2	1	10 4	12.4
01/09/2011 DEN V NO .L - G 36 36	25	3	8	.375	1	4	.250	2		1.000	0	2	2	1	2	0	0	0	1	9	12.1
01/11/2011 DEN V PHO W G 37 37 01/13/2011 DEN V MIA W G 38 38	39 27	11 4	14 8	.786 .500	2 3	4 4	.500 .750	7 3	5	1.000	1 1	8 3	9 4	2 4	3 2	0 0	0 0	0	2 1	31 14	12.6 12.6
01/15/2011 DEN V CLE W G 39 39	31	7	10	.700	2	3	.667	5		1.000	1	2	3	3	2	0	1	1	0	21	
01/16/2011 DEN @ SA .L - G 40 40 01/19/2011 DEN v OKC W G 41 41	35 37	5 2	11 6	.455 .333	0 0	3 3	.000	2 2	3 2	.667 1.000	2 2	2 3	4 5	2 3	3 3	0 0	1 2	1 0	2 0	12 6	12.8 12.6
01/21/2011 DEN V LAL .L - G 42 42	41	8	11	.727	5	7	.714	1	2	.500	1	3	4	4	1	0	1	1	0	22	12.9
01/23/2011 DEN v IND W G 43 43 01/25/2011 DEN @ WAS W G 44 44	33 39	3 6	7 14	.429 .429	1 2	3 5	.333	2 4		1.000	0 1	2 2	2 3	5 4	2 3	0 0	1 0	0 1	0 0	9 18	12.8 12.9
01/26/2011 DEN @ DET W G 45 45	40	6	11	.545	3	4	.750	2		1.000	1	3	4	2	2	0	0	1	0	17	13.0
01/28/2011 DEN @ CLE W G 46 46 01/30/2011 DEN @ PHI .L - G 47 47	34 36	9 3	15 9	.600 .333	4	7 3	.571 .667	1		1.000	3 0	4	7 1	2 4	4 0	0 0	1 0	0	0 0	23 9	13.2 13.1
01/31/2011 DEN @ NJ .L - G 48 48	29	2	4	.500	1	2	.500	0	0		1	1	2	4	4	0	0	3	0	5	12.9
02/02/2011 DEN V POR W G 49 49 02/04/2011 DEN V UTA .L - G 50 50	37 37	2 5	9 11	.222	1 2	3 6	.333 .333	4	5 2	.800 .500	3 1	2 9	5 10	4 2	2 3	0	1 1	1 2	0	9 13	12.9 12.9
02/05/2011 DEN @ MIN W G 51 51	38	8	11	.727	4	6	.667	2	3	.667	0	3	3	3	3	0	0	0	0	22	13.0
02/07/2011 DEN V HOU .L - G 52 52 02/09/2011 DEN @ GS .L - G 53 53	28 37	2 5	3 11	.667 .455	0 2	0 6	.333	0	0		0 2	0 4	0 6	0 3	6 1	1 0	0 1	3 1	1 0	4 12	12.9 12.8
02/10/2011 DEN v DAL W G 54 54	35	8	16	.500	4	8	.500	4		1.000	1	2	3	2	1	0	1	0	0	24	13.1
02/13/2011 DEN @ MEM .L - G 55 55 02/14/2011 DEN @ HOU .L - G 56 56	37 37	1 5	8 10	.125	0 2	4 5	.000 .400	2 5		1.000	1	1 3	2 4	3 1	1 2	0 0	0 0	1 2	1 0	4 17	12.9 13.0
02/16/2011 DEN @ MIL W G 57 57	29	1	5	.200	1	2	.500	0	0		0	1	1	0	4	0	0	1	0	3	12.8
02/22/2011 DEN V MEM W G 58 58 02/24/2011 DEN V BOS W G 59 59	41 30	7 5	12 8	.583 .625	3 0	7 2	.429	4	6 3	.667 1.000	0	5 1	5 1	5 3	1	0	0	1	0		12.9 12.9
02/25/2011 DEN @ POR .L 1 G 60 60	38	8	17	.471	2	7	.286	1	2	.500	0	6	6	2	2	0	0	0	1	19	13.0
02/28/2011 DEN V ATL W G 61 61 03/02/2011 DEN V CHA W G 62 62	35 23	2 3	10 4	.200	0 1	4	.000	4		1.000	0	1 3	1 3	5 2	2 1	0	0	0 3	0		13.0 12.9
03/03/2011 DEN @ UTA W G 63 63	34	8	12	.667	3	5	.600	0	0		0	1	1	2	2	0	0	2	0	19	13.0
03/05/2011 DEN @ LAC .L - G 64 64 03/10/2011 DEN @ PHO W INA	18	2	8	.250	1	2	.500	1	2	.500	2	4	6	1	0	0	0	0	0	6	12.9
03/12/2011 DEN v DET W INA																					
03/14/2011 DEN @ NO W INA 03/16/2011 DEN @ ATL W G 65 65	30	6	٩	.667	2	2	1.000	1	2	.500	0	2	2	3	3	0	0	0	0	15	12.9
03/18/2011 DEN @ AIL W G 65 65 03/18/2011 DEN @ ORL .L - G 66 66	22	2	11	.182	0		.000	0	0		1	2	3	3	1	0	0	0	0		12.8
03/19/2011 DEN @ MIA .L - G 67 67	9	0	2	.000	0	0		1	2	.500	0	1	1	0	1	0	0	0	0	1	12.6
03/21/2011 DEN v TOR W INA 03/23/2011 DEN v SA W INA																					
03/25/2011 DEN v WAS W INA																					
03/30/2011 DEN V SAC W INA 04/01/2011 DEN @ SAC W G 68 68	26	5	10	.500	0	2	.000	1	1	1.000	0	5	5	4	1	0	0	0	0	11	12.6
04/03/2011 DEN @ LAL W DNP																					
04/05/2011 DEN V OKC .L - INA 04/06/2011 DEN @ DAL W INA																					
04/08/2011 DEN @ OKC .L - DNP																					
04/09/2011 DEN v MIN W INA 04/11/2011 DEN v GS W F 69 69	17	4	6	.667	1	2	.500	1	1	1.000	0	2	2	2	2	0	1	0	0	10	12.6
04/13/2011 DEN @ UTA .L - DNP																					
TOTALS 69 69	2324	312	627	.498	105	248	.423	138	163	.847	45	206	251	168	153	2	34	71	31	867	12.6

#11 CHRIS ANDERSEN

FORWARD/CENTER

Height / Weight:	6-10 / 228
NBA Experience:	9 th season
Birthdate:	7/7/78 in Long Beach, CA
High School:	Iola High School (Iola, TX)
College:	Blinn (Texas) JC
Drafted:	Not drafted by an NBA franchise.
How Acquired:	Signed as free agent on 7/8/09.
Contract Status:	Signed through the 2013-14 season.

2010-11:

 PPG: 5.6
 RPG: 4.9
 BPG: 1.29
 MPG: 16.3

 10+PTS: 9
 10+REBS: 6
 10/10: 2

Appeared in 45 games, all coming off the Nuggets bench, averaging 5.6 points per game, 4.9 rebounds per game, and 1.29 blocks per game ... Posted 14 points, 12 rebounds and two blocks in 22 minutes vs. Golden State on 4/11 ... Registered a season-high 17 points, 11 rebounds and five blocks in 21 minutes vs. Washington on 3/25 ... Moved into 7th on the Nuggets all-time blocks list past Raef LaFrentz (557) at Orlando on 3/18. Registered 15 points (9-12 FT) vs. Memphis on 2/22, while his 9 FT makes and 12 FT attempts both tied career-highs ... Collected 11 rebounds, seven points and a season-high 11 points (5-8 FT) to go along with seven rebounds and two blocks in a season-high 30 minutes at Minnesota on 12/29 ... Posted eight points and a season-high 12 rebounds vs. Portland on 12/28 ... Grabbed 11 rebounds vs. Philadelphia on 12/26 ... Blocked a season-high six shots to go along with seven points and four rebounds vs. L.A. Clippers on 12/3 ... Andersen suffered an injury plagued season, listed as inactive a total of 26 times, five times from 4/3 to 4/9 with a right ankle sprain, all but one game from 1/13 to 1/31 with right knee/lower back issues, 1/9 scheduled rest, eight times from 12/5 to 12/18 with a lower back fracture, and 13 times recovering from right knee surgery from 10/27 to 11/20.

CAREER:

NBA: Has 20 career double-doubles, including 13 as a Nugget ... 2009-10(Denver): Played in a career-high 76 games, averaging 5.9 points, a career-high 6.4 rebounds, 1.88 blocks and a career-high 22.3 minutes ... Ranked sixth in the NBA in blocked shots per game (1.88), seventh in total blocks (143) and first in blocks per 48 minutes (4.06) ... He also ranked 21st in the NBA in rebounds per 48 minutes (13.7) ... Scored in double figures 11 times and grabbed 10+ rebounds 16 times ... Collected four double-doubles on the year ... Blocked his 500th shot as a Nugget vs. Milwaukee on 3/20 ... Blocked a season-high-tying five shots (4th time) at Memphis on 3/13 ... Moved into 8th on the Nuggets all-time blocks list past Dan Schayes (498) at Memphis on 3/13 - now has 520 blocks as a Nugget ... Registered 14 points (6-7 FT), 10 rebounds and three blocks at Minnesota on 3/10 ... Posted 13 points (7-10 FT), 10 rebounds and three blocks vs. Indiana on 3/5 ... Grabbed his 2,000th career rebound at Golden State on 2/25 ... Pitched in 14 points (4-6 FG, 6-7 FT), 10 rebounds and two steals vs. Dallas on 2/9 ... Scored a season-high-tying 15 points (3rd time) at Utah on 2/6 ... Pulled down a season-high 15 rebounds at L.A. Lakers on 2/5 ... Scored his 2,000th career point at Houston on 1/27 ... Registered 15 points, 11 rebounds, three blocks and a season-high three steals vs. Oklahoma City on 12/14 ... Shot 9-10 FT vs. Oklahoma City on 12/14, setting a new career-high for FT makes ... Recorded 14 points (5-6 FG), eight rebounds and five blocks vs. Golden State on 12/1 ... Missed four games (1/5, 3/16, 4/3-4/7) due to a left ankle sprain ... Also missed one game (2/19) due to a low back strain and one game (11/20) due to right knee patella tendinitis. 2008-09 (Denver): Played in 71 games (one start), averaging 6.4 points, 6.2 rebounds, a career-high 2.46 blocks and 20.6 minutes ... Finished eighth in voting for both the NBA Defensive Player of the Year and the NBA Sixth Man of the Year awards ... Ranked second in the NBA in blocked shots per game and first in blocks per 48 minutes (5.76) ... Scored in double figures 15 times and grabbed double-digit rebounds 11 times ... Posted five double-doubles ... Led the Nuggets in rebounding 23 times ... Totaled eight points, nine rebounds and seven blocks vs. Oklahoma City on 4/8 ... Swatted a career-high eight shots to go along with 10 rebounds vs. Utah on 4/2 ... Registered a career-high 18 points (7-8 FG), 11 rebounds and six blocks vs. Washington on 3/20 ... Recorded 11 points, a season-hightying 12 rebounds (3rd time) and seven blocks vs. L.A. Lakers on 2/27 ... Missed one game (2/11) due to a left wrist sprain and left hip contusion ... Totaled 15 points (7-8 FG), 10 rebounds and a season-high three steals vs. Dallas on 1/13 ... DNP-CD twice ... Missed nine games (11/11-11/26) due to a seventh rib fracture in his left rib cage (Inactive eight times, DNP-CD once) ... 2007-08 (New Orleans): Played in five games for the Hornets, averaging 1.2 points and 1.8 rebounds in 6.8 minutes ... Re-signed by the Hornets on 3/5 after being reinstated by the NBA following a two-year suspension for violating the NBA's substance abuse policy ... 2005-06 (New Orleans/Oklahoma City): Averaged 5.0 points, 4.8 rebounds and 1.28 blocks in 32 games (two starts) before being suspended by the league in January ... 2004-05 (New Orleans/Oklahoma City): Ranked 22nd in the NBA and led team in blocks (1.49) despite playing just 21.3 minutes ... Team leader in field-goal percentage (.689) and was the team's leading scorer off the bench (7.7 ppg) ... Scored in double figures 22 times and reached double figures in rebounds 13 times ... Led or tied for the team lead in rebounds 22 times ... Had six double-doubles ... Posted career-high totals in virtually every offensive category ... Finished fourth in the Sprite Rising Stars Slam Dunk Contest at All-Star Weekend ... Had his best stretch of the season from 1/14-22 when he averaged 11.4 points and 10.2 rebounds while shooting .568 (21-37) from the floor over six games ... Missed the last eight games of the season due to a sprained right ankle ... Missed six games from 3/14-23 with an infected right elbow ... Missed one game 12/26 at Cleveland due to food poisoning ... 2003-04 (Denver): Appeared in 71 games and averaged 3.4 points, 4.2 rebounds and 14.5 minutes ... Averaged 1.61 blocks, ranking him 19th in the NBA and second in blocks per 48 minutes ... Finished third in the Sprite Rising Stars Slam Dunk Contest at All-Star Weekend ... Had two double-doubles on the season ... Scored in double figures four times and had double figure rebounds five times ... 2002-03 (Denver): Averaged 5.2 points, 4.6 rebounds, 1.02 blocks and 15.4 minutes in 59 games, including 7.7 points and 9.3 rebounds in three starts ... Scored in double figures seven times and had at least 10 rebounds three times ... Led Nuggets in scoring twice and in rebounding nine

#11 CHRIS ANDERSEN

CONT.

times ... Missed 22 games on the Injured List after surgery to repair a fractured right thumb ... **2001-02 (Denver):** Played in 24 games (including one start) after signing as a rookie free agent ... Scored in double figures twice ... Led team in rebounding twice ... Missed 17 games on the Injured List after surgery to repair a bone chip in his right wrist ... Missed 15 games on the Injured List due to a strained left shoulder ... Joined the Nuggets after being the first-ever call-up from the D-League ... Played in two games for the D-League's Fayetteville Patriots, where he averaged 6.0 points, 5.0 rebounds and 2.50 blocks (was the first overall selection in the inaugural NBDL Draft) ... **2000-01 (Denver):** Averaged 3.7 points and 2.9 rebounds in seven games for the IBA's Fargo-Moorehead Beez ... **1999-00 (Denver):** Began his professional career with Jiangsu Nagang of the Chinese Basketball League, where he averaged 17.0 points, 13.5 rebounds and 2.50 blocks while shooting .536 from the field ... Joined the IBL's New Mexico Slam late in the season, averaging 1.6 points and 1.6 rebounds in the final six regular season games (also played in four playoff games).

PLAYOFFS:

Has appeared in 26 career playoff games (all with Denver) ... **2010 (Denver):** Played in all six games of Denver's first-round playoff series against Utah, averaging 4.5 points, 4.5 rebounds and 1.00 blocks in 19.3 minutes ... Suffered a torn patella tendon in his right knee in Game 2 vs. Utah, but played the rest of the series... Scored 10 points (3-5 FG, 4-6 FT), grabbed seven rebounds and blocked three shtos in Denver's Game 5 home victory ... **2009** (**Denver**): Helped lead the Nuggets to the Western Conference Finals (WCF), averaging 6.5 ppg, 6.3 rpg, 2.10 bpg and 21.9 mpg in 15 games ... Ranked fifth in the NBA in blocks (2.10) during the postseason ... Grabbed a playoff career-high 14 rebounds in Game 4 of the WCF vs. L.A. Lakers on 5/25 ... Scored a playoff career-high 15 points in Game 3 of the WCF vs. L.A. Lakers on 5/23 ... Totaled 11 points, six rebounds and a playoff career-high six blocks in Game 1 of the Western Semifinals vs. Dallas on 5/3 ... **2004 (Denver):** Played in all five playoff games for the Nuggets, averaging 1.2 ppg and 2.8 rpg in 6.8 mpg.

Chris Andersen / Denver Nuggets DATE TM @ OPP WL O P G GS	MIN	FG	FGA FG%	FG3	FG3A	FG3%	FT	FTA	FT%	OREB 1	DREB	REB	AST	PF	DQ	STL	то	BLK	PTS	PPG
10/27/2010 DEN V UTA W INA 10/29/2010 DEN @ NO .L - INA 11/03/2010 DEN @ HOU W INA 11/03/2010 DEN V DAL .L - INA 11/05/2010 DEN V LAC W INA 11/06/2010 DEN @ DAL W INA 11/08/2010 DEN @ IND .L - INA 11/09/2010 DEN V LAL W INA 11/11/2010 DEN V LAL W INA 11/15/2010 DEN V NY W INA																				
11/18/2010 DEN @ POR .L - INA 11/20/2010 DEN v NJ W INA 11/22/2010 DEN @ GS W 1 0 11/26/2010 DEN v CHI W 2 0	18	3 2	3 1.000 4 .500	0	0		1 2	3	.333	2 2	1 2	3	0	1 4	0	1	0 1	0 2	7	7.0 6.5
11/28/2010 DEN V PHO W 3 0 12/01/2010 DEN V MIL W 4 0 12/03/2010 DEN V MIL W 5 0 12/05/2010 DEN V MEM W INA 12/07/2010 DEN @ CHA .L - INA 12/08/2010 DEN @ CHA .L - INA 12/10/2010 DEN @ TOR W INA 12/10/2010 DEN @ TOR W INA	20 15 18 22	1 1 1	4 .303 3 .333 1 1.000 1 1.000	0 0 0	0 0 0		1 3 5	358	.667 .333 .600 .625	1 1 1	2 4 3	4 3 5 4	0 0 0	4 2 0	0 0 0	001	1 1 0	1 2 6	3 5 7	5.3 5.3 5.6
12/14/2010 DEN v ORL W INA 12/16/2010 DEN v SA .L - INA 12/18/2010 DEN v MIN W INA 12/22/2010 DEN © SA .L 6 0	19	2	6.333	0	0		0	0		5	2	7	2	1	0	1	1	0	4	5.3
12/25/2010 DEN @ OKC .L 7 0 12/26/2010 DEN v PHI .L 8 0 12/28/2010 DEN v POR W 9 0	15 19 26	1 1 2	3 .333 2 .500 5 .400	0 0 0	0 0 0		1 1 4	2 2 4	.500	0 1 4	5 10 8	5 11 12	0 0 1	2 2 2	0 0 0	0 1 0	0 0 1	0 0 2	3 3 8	5.0 4.8 5.1
12/29/2010 DEN @ MIN W 10 0 01/01/2011 DEN v SAC W 11 0 01/03/2011 DEN v HOU W 12 0 01/05/2011 DEN @ LAC .L - 13 0 01/06/2011 DEN @ SAC .L - 14 0	30 20 22 21 18	3 2 2 1 0	6 .500 4 .500 5 .400 2 .500 1 .000	0 0 0 0	0 0 1 0 0	.000	5 3 0 1 4	0 2	.625 1.000 .500 1.000	2 2 1 1	5 9 6 3 2	7 11 8 4 3	0 3 2 0 0	1 1 4 3	0 0 0 0	1 1 0 1 0	2 1 0 1	2 1 1 0 0	11 7 4 3 4	5.7 5.8 5.7 5.5 5.4
01/09/2011 DEN V NO .L - INA 01/11/2011 DEN V PHO W 15 0 01/13/2011 DEN V MIA W INA 01/15/2011 DEN V CLE W INA	8	0	2 .000	0	0		0	0		2	2	4	0	1	0	0	0	0	4	5.0
01/16/2011 DEN @ SA .L - INA 01/19/2011 DEN v OKC W INA 01/21/2011 DEN v LAL .L - INA 01/23/2011 DEN v IND W INA 01/25/2011 DEN @ WAS W INA 01/26/2011 DEN @ DET W INA 01/28/2011 DEN @ CLE W INA 01/30/2011 DEN @ PHI .L 16 0	13	1	3.333	0	0		0	2	.000	3	3	6	1	0	0	0	1	0	2	4.8
01/31/2011 DEN @ NJ .L - INA 02/02/2011 DEN v POR W 17 0 02/04/2011 DEN v UTA .L 18 0	7	1 0	2 .500 1 .000		0		0	2 0	.000	1 0	0	1	0	0	0	0	0	0	2 0	4.6
02/05/2011 DEN @ MIN W 19 0 02/07/2011 DEN v HOU .L - 20 0 02/09/2011 DEN v HOU .L - 21 0 02/10/2011 DEN v DAL W 22 0 02/13/2011 DEN @ MEM .L - 23 0 02/14/2011 DEN @ HOU .L - 24 0 02/16/2011 DEN @ MIL W 25 0 02/22/2011 DEN v MEM W 26 0 02/24/2011 DEN v BOS W 27 0	6 20 15 10 13 10 17 20 13	1 0 1 2 3 0 3 0	1 1.000 0 1 .000 2 .500 3 .667 5 .600 2 .000 3 1.000 1 .000	0 0 0 0 0 0 0 0	0 0 0 0 0 0 0	 	2 1 0 5 2 9 3	2 0 1 4 7 4 12 4	1.000 .500 .000 .000 .714 .500 .750 .750	2 2 1 2 4 0 4 0	0 4 3 1 4 1 3	2 6 4 5 5 4 5 3	1 0 0 2 1 1 0 0	1 3 6 2 0 2 0 0	0 0 1 0 0 0 0	0 0 1 0 0 2 0 1	1 2 1 0 0 0 0 2 1	1 0 1 1 1 2 1	4 1 2 4 11 2 15 3	4.4 4.2 4.0 3.9 3.9 4.2 4.1 4.5 4.5
02/25/2011 DEN @ POR .L 1 - 28 0 02/28/2011 DEN v ATL W 29 0 03/02/2011 DEN v CHA W 30 0 03/03/2011 DEN @ UTA W 31 0 03/05/2011 DEN @ LAC .L 32 0 03/10/2011 DEN @ PHO W 33 0 03/12/2011 DEN @ PHO W 35 0	6 17 14 13 17 16 22	0 3 4 3 2 6 4 3	0 3 1.000 4 1.000 6 .500 3 .667 6 1.000 4 1.000 3 1.000	0 0 0 0 0 0 0	0 0 0 0 0 0 0	 	0 0 7 1 0 6 3	10 2 0 8	 1.000 .700 .500 .750 1.000	1 0 2 4 2 1	0 4 0 1 2 1 3	1 4 2 5 4 2 4	0 1 0 0 0 0 0 0	1 2 3 0 3 3 1 4	0 0 0 0 0 0 0	0 1 0 1 0 0 0 0	0 0 1 0 2 2 0 0	0 1 1 2 1 1 2	0 6 14 13 5 12 14 9	4.3 4.4 5.0 5.0 5.2 5.4 5.5
03/16/2011 DEN @ ATL W 36 0 03/16/2011 DEN @ ATL W 36 0 03/19/2011 DEN @ ORL .L 37 0 03/19/2011 DEN v TOR W 38 0 03/21/2011 DEN v TOR W 39 0 03/23/2011 DEN v SA W 40 0 03/25/2011 DEN v SAC W 42 0 04/01/2011 DEN @ SAC W 43 0 04/03/2011 DEN @ LAL W INA 04/05/2011 DEN @ DAL W INA	12 15 15 13 5 21 18 12	0 1 0 1 0 7 2 5	1 .000 4 .250 0 3 .333 0 7 1.000 3 .667 7 .714				0 1 0 1 0 3 1 0	2 2 0 2 0 4 2 0	.000 .500 .500 .500 .750 .500 .500	2 2 0 1 1 2 2 1	1 4 5 0 9 2 2	3 6 5 1 11 4 3	0 0 1 0 0 1 0 0	3 3 2 2 0 2 1 1		0 0 1 1 0 2 1 0	0 0 1 1 0 0 0	1 1 0 5 1 5 2 3	0 3 0 17 5 10	5.4 5.3 5.2 5.1 5.0 5.3 5.3 5.4
04/08/2011 DEN © OKC L - INA 04/09/2011 DEN v MIN W DNP 04/11/2011 DEN v GS W 44 0 04/13/2011 DEN © UTA .L - 45 0 TOTALS 45 0	22 29 732	6 1 82	10 .600 1 1.000 137 .599		0 0 1	 .000	2 2 86		.400 1.000 .637	4 1 75	8 9 144	12 10 219	2 0 20	1 5 79	0 0 1	2 2 23	0 0 25	4 1 58	14 4 250	5.6 5.6 5.6

#21 WILSON CHANDLER

FORWA	R	D
-------	---	---

Height / Weight:	6-8 / 225
NBA Experience:	4 th season
Birthdate:	5/10/87 in Benton Harbor, MI
High School:	Benton Harbor High School (Benton Harbor, MI)
College:	DePaul
Drafted:	In the first round, No. 23 overall, by New York in 2007.
How Acquired:	By trade from New York in a 13-player, three-team deal on 2/22/11.
Contract Status:	Signed through the 2010-11 season.

2010-11 (New York; Denver):

(TOT)	PPG: 15	.3	RPG: 5.7		APG: 1.2	7	BPG: 1	.31
(DEN)	PPG: 12	.5	RPG: 5.0		APG: 1.0	5	BPG: 1	.14
10+PTS:	60	20+PTS:	22	30+PTS:	1	10+REBS	S: 6	10/10: 6

Appeared in 72 total games (49 starts), averaging 15.3 points, 5.7 rebounds, 1.7 assists and 1.31 blocks in 33.3 minutes … Appeared in 21 games with Denver, averaging 12.5 points, 5.0 rebounds, and 1.6 assists in 30.6 minutes … Recorded his highest scoring output as a Nugget in the season finale, with a 27 point performance on 10-20 shooting at Utah … Rejected a career-high six blocks in 35 minutes vs. San Antonio on 3/23 … Registered 20 points and five rebounds in 36 minutes at Orlando on 3/18 … Scored 21 points to go with seven rebounds and four threes in 34 minutes at New Orleans on 3/14 … Posted 16 points and five rebounds in 29 minutes at Phoenix on 3/10 … Posted 16 points, a career-high-tying three steals (7th time), two assists and two blocks in 29 minutes vs. Charlotte on 3/2 … Tallied 20 points (3-4 3FG), six rebounds and two blocks at Portland on 2/25 … Made his Nuggets debut vs. Boston on 2/24, pitching in 16 points (3-4 3FG) and five rebounds … Acquired from New York on 2/22 as a part of an 13-player trade involving Denver, New York and Minnesota … Appeared in 51 games (30 starts) with the Knicks this season, averaging 16.4 ppg, 5.9 rpg and 1.37 bpg … Scored 20+ points 17 times and 30+ once as a Knick … Recorded five double-doubles with New York, including two of the 20/10 variety … Blocked a career-high-tying five shots (3rd time) at New Jersey on 2/12 … Missed three games (1/28-2/11) with a left calf injury … Scored a season-high 31 points (13-19 FG) vs. San Antonio on 1/4 … Posted 29 points and nine rebounds at Orlando on 12/30 … Registered his fifth double-double of the season (13th of his career) with 15 points and 10 rebounds vs. Chicago on 12/25 … Totaled 27 points on a season-high five 3FG makes (5-9) vs. Denver on 12/12 … Dished out a career-high seven assists to go along with five blocks at Minnesota on 11/12 … Recorded 22 points and a season-high 16 rebounds vs. Portland on 10/30/10.

CAREER:

NBA: Has three career 30+ scoring games and eight career double-doubles ... Has increased scoring average over each NBA season ... Selected to the Sophomore squad in the 2009 T-Mobile Rookie Challenge at NBA All-Star Weekend in Phoenix (tallied six points and seven rebounds) ... 2009-10 (New York): Averaged career-high 15.3 points (third on team), career-high-tying 5.4 rebounds and shot career-high .479 (412-860) over 35.7 minutes in 65 games (64 starts) ... Season Highs - Points: 35 (2/9 vs. Sacramento); Assists: 6 (1/7 vs. Charlotte); Rebounds: 17 (1/1 at Atlanta) ... Shot 40-150 (.267) 3FG ... Led Knicks in scoring seven times, rebounds seven times, assists four times ... Had 15 20+ scoring games and one 30+ effort (a career-high 35 on 2/9 vs. Kings), with four double-doubles and two 20/10 games ... Recorded career highs in scoring (15.3), minutes (35.7, 36th in NBA), FG percentage (.479) and FT percentage (.806) ... Scored a career-high 35 points (15-23 FG) in an overtime loss vs. Sacramento on 2/9, with 23 points coming after halftime ... Scored 2,000th career point vs. Philadelphia on 1/13 ... Recorded 24 points and a career-high 17 rebounds in season-high 48 minutes at Atlanta on 1/1 ... Missed two games due to personal reasons ... Missed the final 15 games of the season with a sore left groin (Inactive nine times) ... Underwent left ankle arthroscopy on 4/14 to clean out scar tissue, and underwent surgery to repair a sports hernia on 5/14. 2008-09 (New York): Over 82 games (70 starts), averaged 14.4 points and 5.4 rebounds and shot .432 FG over 33.4 minutes per game ... Only Knick to play in all 82 games, after playing in just 35 games as a rookie ... Shot 103-314 (.328) 3FG after going just 9-30 (.300) as a rookie ... Led Knicks with 75 total blocks, while his 0.91 bpg ranked 34th in NBA ... Fifth in scoring among NBA second-year players (14.4), sixth among NBA sophomores in rebounding (5.4) ... Increased scoring average by 7.1 points (from 7.3 to 14.4), tying Philadelphia's Thaddeus Young (from 8.2 to 15.3) for the highest increase among all NBA players ... Led Knicks in scoring 10 times, rebounds three times, assists three times ... Authored 16 20+ scoring games and two 30+ games ... Had three doubledoubles, all in five-game span from 3/13-3/21/09 ... Played for victorious Sophomore squad in 2009 T-Mobile Rookie Challenge at NBA All-Star Weekend in Phoenix on 2/13 (six points and seven rebounds in 21 minutes) ... Assisted on Nate Robinson's winning performance in Sprite Slam Dunk the following night ... Paced win at Memphis on 11/12 with 27 points (11-12 FG, 4-4 3FG) ... Keyed win over defending champion Celtics on 1/4 with 31 points ... Scored 27 points (11-20 FGA) in career-high 49 minutes in OT loss at L.A. Clippers on 2/11 ... Season-high 32 points (6-10 3FG) in win vs. Toronto on 2/20 ... Shot 11-15 FG and 4-4 3FG (26 points) at Chicago on 4/7 ... Underwent surgery on 6/3 to remove bone spurs from left ankle ... 2007-08 (New York): As a rookie over 35 games (16 starts), averaged 7.3 points and shot .438 FG over 19.6 minutes per game ... Led Knicks in scoring twice, rebounds once ... Had 11 10+ scoring games (one 20+ game) and one double-double ... Placed on the Inactive List 21 times ... DNP-CD 25 times ... Only game missed due to injury was season finale at Indiana on 4/16 due to a sprained left knee ... After appearing in just seven of Knicks' first 49 games (Nov. 2-Feb. 6), saw action in 28 of campaign's last 33 contests (2/8-4/16/08), responding with 8.3 points and .442 (96-217) FG over 22.6 minutes in those 28 games ... Started 15 of Knicks' final 21 games ... Scored a season-high 23 points in season-high 44 minutes vs. Orlando on 4/6 ... Totaled 19 points (8-9 FG) and nine rebounds at Detroit on 4/8, scoring all 19 points in first half.

Wilson Chandler / Denver Nuggets (EC23	EC3 %	1200	E-111 A	T70T1 0.			DED	3.00	DE	DO	OWT	T O	DIV	DEC	DDC
DATE TM @ OPP WL O P G GS 10/27/2010 NY @ TOR W. - - 1 0	MIN 29	10	FGA FG 18 .55	5 1	3	FG3% .333	1	FTA 2	.500	OREB 2	6	REB 8	AST 2	PF 4	DQ 0	STL O	то 0	BLK 2	PTS 22	PPG 22.0
10/29/2010 NY @ BOS .L 2 0 10/30/2010 NY v POR .L 3 0	33 38	9 8	20 .45 22 .36		7 9	.143	0 3	0 4	.750	2 6	4 10	6 16	0	4 2	0 0	2 2	1 1	4 3	19 22	20.5 21.0
11/04/2010 NY @ CHI W 4 0	25	4	11 .36	1	3	.333	1	2	.500	1	4	5	3	5	0	1	1	1	10	18.3
11/05/2010 NY v WAS W 5 0 11/07/2010 NY v PHI .L 6 0	24 24	5 4	8 .62 14 .28		2 5	.500	3 2	3 4	1.000	2 2	4 2	6 4	0 0	1 2	0 0	0 1	2 3	1 0	14 11	17.4 16.3
11/09/2010 NY @ MIL .L 7 0	18	5	11 .45	5 1	4	.250	0	0		1	1	2	2	4	0	0	2	1	11	15.6
11/10/2010 NY v GS .L - F 8 1 11/12/2010 NY @ MIN .L - F 9 2	41 42	9 6	20 .45 19 .31		10 6	.400	5 3	7	.714	2 2	4	6 6	0 7	1 3	0 0	1 1	2 1	3 5	27 17	17.0 17.0
11/14/2010 NY v HOU .L 10 2	38	7	15 .46	0	2	.000	3	3	1.000	0	7	7	3	4	0	0	2	3	17	17.0
11/16/2010 NY @ DEN .L 11 2 11/17/2010 NY @ SAC W 12 2	31 34	8 5	16 .50 9 .55		5 1	.400	5 2	6 2	.833 1.000	1 1	0 3	1 4	1 1	5 4	0	0 1	2 2	5 1		17.5 17.2
11/19/2010 NY @ GS W 13 2	26	4	12 .33	3 1	4	.250	4	5	.800	3	3	6	3	4	0	0	1	0	13	16.8
11/20/2010 NY @ LAC W 14 2 11/23/2010 NY v CHA W 15 2	19 30	2 2	6 .33 8 .25		0 4	.000	6 3		1.000	1 0	1 5	2 5	1 0	6 2	1 0	0	1 1	2 1	10 7	16.4 15.7
11/24/2010 NY @ CHA W 16 2	34	8	12 .66	4	5	.800	1	2	.500	0	8	8	1	3	0	0	3	1	21	16.1
11/27/2010 NY V ATL .L 17 2 11/28/2010 NY @ DET W. 2 F 18 3	36 39	7 8	13 .53 14 .57		2 8	.000	1 0	1	1.000	0	6 4	6 4	2 0	2 4	0	0 1	1 1	0 1		16.0 16.2
11/30/2010 NY v NJ W F 19 4	44	9	15 .60) 1	5	.200	8	8	1.000	3	8	11	3	2	0	0	2	3	27	16.8
12/03/2010 NY @ NO W F 20 5 12/05/2010 NY @ TOR W F 21 6	39 34	5 8	14 .35 14 .57		8 7	.500	0 2	0	1.000	0 1	9 2	9 3	1 1	3 3	0 0	1 0	0 1	1 0	14 21	16.7 16.9
12/06/2010 NY v MIN W F 22 7	37	7	12 .58	3 2	6	.333	5	6	.833	0	4	4	5	1	0	2	0	1	21	17.0
12/08/2010 NY v TOR W F 23 8 12/10/2010 NY @ WAS W F 24 9	41 40	6 7	13 .46		6 3	.333	0	0		0 1	6 7	6 8	3 1	4 4	0	0	2 1	1 2		16.9 16.9
12/12/2010 NY v DEN W F 25 10	37	10	17 .58	3 5	9	.556	2	2	1.000	4	3	7	1	3	0	1	0	1	27	17.3
12/15/2010 NY v BOS .L - F 26 11 12/17/2010 NY v MIA .L - F 27 12	43 38	8 6	17 .47 13 .46		7	.286	0 3	0 4	.750	2 3	10 7	12 10	1 2	2 4	0 0	2 2	2 1	2 0		17.3 17.3
12/18/2010 NY @ CLE .L 1 F 28 13	42	5	14 .35	2	6	.333	1	2	.500	1	3	4	3	2	0	1	2	1	13	17.1
12/22/2010 NY V OKC W F 29 14 12/25/2010 NY V CHI W F 30 15	32 30	9 6	15 .60 14 .42		4 4	.750	0 2	0	1.000	0	5 10	5 10	4 2	3 5	0 0	0 1	1 2	1 2	21 15	17.3 17.2
12/28/2010 NY @ MIA .L - F 31 16	40	9	15 .60	0 0	1	.000	3	4	.750	0	6	6	1	6	1	0	2	0	21	17.3
12/30/2010 NY @ ORL .L - F 32 17 01/02/2011 NY v IND W F 33 18	45 38	11 2	19 .57 6 .33		6 3	.500	4	6 4	.667 1.000	4 0	5 6	9 6	2 2	4	0	1	1	2 1	29 10	17.7 17.5
01/04/2011 NY v SA W F 34 19		13	19 .68	3	6	.500	2	2	1.000	2	7	9	4	1	0	1	2	0	31	17.9
01/07/2011 NY @ PHO W F 35 20 01/09/2011 NY @ LAL .L - F 36 21	36 37	7 8	15 .46 19 .42		4 5	.250	1 3	2 4	.500	2 0	4 4	6 4	0 1	2 4	0 0	0 3	0 3	0 3		17.8 17.8
01/11/2011 NY @ POR W F 37 22	35	7	13 .53	3 1		1.000	2	2	1.000	1	4	5	1	4	0	0	1	1	17	17.8
01/12/2011 NY @ UTA .L - F 38 23 01/14/2011 NY v SAC .L - F 39 24	40 37	6 4	14 .42 14 .28		6 4	.167	1 0	2 0	.500	1 0	4 5	5 5	2 1	2 4	0	1 0	2 1	0	14 9	17.7 17.5
01/17/2011 NY v PHO .L - F 40 25		10	21 .47		9	.222	1	2	.500	3	2	5	2	0	0	1	0	1		17.6
01/19/2011 NY @ HOU .L - F 41 26 01/21/2011 NY @ SA .L 42 26	40 31	4 3	13 .30 10 .30		6 1	.167	1 0	2 0	.500	0 2	8 3	8 5	1 2	1 3	0	0	2 1	2 1	10 6	17.4 17.2
01/22/2011 NY @ OKC .L - F 43 27	18	2	8.25	0 0	2	.000	1	1	1.000	0	1	1	2	3	Õ	0	2	2	5	16.9
01/24/2011 NY v WAS W F 44 28 01/27/2011 NY v MIA W F 45 29	37 29	9 3	20 .45 14 .21		8 4	.500	3 0	4	.750	2 0	5 4	7 4	1 2	1 3	0	1 0	0 1	1 0	25 7	17.1 16.8
01/28/2011 NY @ ATL .L - INA	2.5	9	11 .21	. 1	1	.200	0	0		0	1	1	2	5	0	0	-	0	,	10.0
01/30/2011 NY v DET W INA 02/02/2011 NY v DAL .L - INA																				
02/04/2011 NY @ PHI .L 46 29	20	1	6 .16		4	.250	0	0		0	2	2	0	2	0	0	1	0	3	16.5
02/06/2011 NY v PHI W 47 29 02/09/2011 NY v LAC .L 48 29	28 33	5 5	12 .41 13 .38		6 4	.333	0	0		0 1	4 2	4 3	0 2	1 4	0	1 1	2 1	0 1		16.4 16.3
02/11/2011 NY v LAL .L 49 29	34	5	10 .50) 1	3	.333	2	2	1.000	0	5	5	4	4	0	2	2	0		16.3
02/12/2011 NY @ NJ W F 50 30 02/16/2011 NY v ATL W 51 30	42 35	8 9	21 .38 15 .60		6 6	.500	2 0	2 0	1.000	3 0	5 5	8 5	3 0	2 1	0 0	1 1	0 2	5 1	21 20	16.4 16.4
02/24/2011 DEN v BOS W 52 30	25	5	9.55	5 3	4	.750	3	4	.750	0	5	5	0	1	0	1	0	1	16	16.4
02/25/2011 DEN @ POR .L 1 F 53 31 02/28/2011 DEN v ATL W F 54 32	36 33	8 6	16 .50 14 .42		4	.750	1 2		1.000	0 2	6 3	6 5	2 2	4 1	0	0 1	4	2 0		16.5 16.5
03/02/2011 DEN v CHA W F 55 33	29	6	13 .46	2 0	5	.000	4	5	.800	1	1	2	2	1	0	3	1	2	16	16.5
03/03/2011 DEN @ UTA W F 56 34 03/05/2011 DEN @ LAC .L - F 57 35	28 33	3 3	6 .50 14 .21		1 2	.000	0	0		1 3	3 5	4 8	1 1	3 3	0	1 0	3 1	0		16.3 16.1
03/10/2011 DEN @ PHO W F 58 36	29	6	14 .42) 2	4	.500	2	2	1.000	1	4	5	1	2	0	1	2	1	16	16.1
03/12/2011 DEN V DET W F 59 37 03/14/2011 DEN @ NO W F 60 38	30 34	4 7	9 .44 13 .53		5 5	.200	2 3	2 4	1.000	0	5 7	5 7	1 2	3 2	0 0	0	3 2	0 1		16.0 16.1
03/16/2011 DEN @ ATL W F 61 39	34	6	11 .54	5 1	2	.500	1	2	.500	0	10	10	2	1	0	0	5	1	14	16.1
03/18/2011 DEN @ ORL .L - F 62 40 03/19/2011 DEN @ MIA .L - F 63 41	36 33	8 5	16 .50 15 .33		6 4	.500	1 0	2 0	.500	1 0	4 3	5 3	2 1	5 4	0	2 1	6 1	0 1		16.1 16.1
03/21/2011 DEN v TOR W G 64 42	27	5	11 .45	5 1	6	.167	1		1.000	1	7	8	2	1	0	1	1	0	12	16.0
03/23/2011 DEN v SA W G 65 43 03/25/2011 DEN v WAS W INA	35	4	10 .40) 0	4	.000	0	0		0	4	4	2	1	0	0	0	6	8	15.9
03/30/2011 DEN v SAC W G 66 44	27	2	9.22		3	.333	2		1.000	1	3	4	2	0	0	1	1	2		15.7
04/01/2011 DEN @ SAC W 67 44 04/03/2011 DEN @ LAL W G 68 45	18 29	1 3	1 1.00 9 .33		0 2	.000	2 1		1.000	0 2	5 1	5 3	1 3	2 3	0 0	0 1	1 1	2 1		15.6 15.4
04/05/2011 DEN v OKC .L - G 69 46	30	2	9.22	2 0	2	.000	1	1	1.000	0	7	7	1	2	0	0	2	2	5	15.3
04/06/2011 DEN @ DAL W G 70 47 04/08/2011 DEN @ OKC .L - G 71 48	29 25	6 1	12 .50 10 .10		6 3	.333	2 0	3 0	.667	0	3 0	3 0	2 1	3 3	0 0	1 0	2 0	1 0		15.3 15.1
04/09/2011 DEN v MIN W DNP				2	-		-	-		-	-	-	-	-	-	-	-	-	-	
04/11/2011 DEN V GS W INA 04/13/2011 DEN @ UTA .L - F 72 49	41	10	20 .50) 1	3	.333	6	7	.857	0	6	6	3	2	0	0	1	1	27	15.3
			953 .45											199			104		1100	

#34 MELVIN ELY

FORWARD / CENTER

Height / Weight:	6-10 / 261
NBA Experience:	8 th season
Birthdate:	5/2/78 in Harvey, IL
High School:	Thornton Township (Harvey, IL)
College:	Fresno State University
Drafted:	In the first round, No. 12 overall, by L.A. Clippers in 2002.
How Acquired:	Signed as a free agent on 9/27/10.

2010-11:

PPG: 2.3 RPG: 2.5 APG: .5

Appeared in 30 games, (twice as a starter), and averaged 2.3 points and 2.5 rebounds per game in 12.2 minutes ... Notched four points, three rebounds and an assist in 20 minutes at Detroit on 1/26 ... Blocked a season-high three shots vs. Cleveland on 1/15 ... Recorded a season-high 10 points (4-7 FG) and six rebounds vs. Miami on 1/13 ... Notched nine points and six rebounds vs. New Jersey on 11/20 ... Saw 30 seconds of action at Portland on 11/18 ... Totaled five points and seven rebounds at Dallas on 11/6 ... Pitched in five points, a season-high eight rebounds, two assists and two blocks in a season-high 30 minutes as a starter vs. L.A. Clippers on 11/5. Missed six games due to injury (2/25-3/5 ankle sprain, 12/3 root canal). Was Inactive for 26 games (21 non-injury) and was listed as DNP-CD 26 times.

CAREER:

NBA: Holds career averages of 5.8 points, 3.3 rebounds and 16.4 minutes in 343 games (53 starts) with L.A. Clippers, Charlotte, San Antonio, and New Orleans ... 2008-09 (New Orleans: Averaged 3.1 points and 2.1 rebounds in 12.0 minutes over 31 games (four starts) ... In four starts, averaged 5.0 points, 4.0 rebounds and 1.3 assists in 20.8 minutes per game ... Averaged 5.5 points and 2.0 rebounds per game in October/November ... Recorded six points, four rebounds, a season-high three assists and a season-high three blocks 1/21 vs. New Jersey ... Recorded a season-high 11 points and a seasonhigh eight rebounds 2/18 vs. Orlando ... Inactive for 16 games and recorded 34 DNP-CD ... 2007-08 (New Orleans): Averaged 3.9 points and 2.8 rebounds and 11.9 minutes over 52 games (one start) Recorded 10+ points six times ... Suffered a fractured eye socket 12/12 at Denver, missing 12 games ... Saw his first postseason action 5/3 vs. SAS, playing in all seven games during the series ... Grabbed 11 total rebounds ... 2006-07 (Charlotte then San Antonio): Started the season with the Charlotte Bobcats before being traded to the San Antonio Spurs on 2/13 ... Appeared in 24 games for Charlotte, averaging 2.9 points and 1.6 rebounds in 10.2 minutes ... In six games with San Antonio, averaged 3.2 points and 2.3 rebounds in 10.8 minutes ... Appeared in 30 games over the entire season, averaging 3.0 points and 1.8 rebounds in 10.8 minutes ... 2005-06 (Charlotte): Appeared in 57 games with career-best averages of 9.8 points, 4.9 rebounds and 1.3 assists in 23.6 minutes ... Ranked third on the team with 44 blocked shots and .508 field goal percentage ... In 22 starts, averaged 11.5 points and 5.9 rebounds in 28.5 minutes while connecting on .510 from the field ... Reached double-figure scoring 30 times (15 times as a starter) and double-figure rebounding twice ... Posted two doubles-doubles on the season on 11/2 at Chicago in the season opener (13 points, 15 rebounds) and on 2/8 at Philadelphia (19 points, 10 rebounds) ... Set new career high with 23 points on 2/6 vs. Seattle, when he scored a franchise record 21 points in the first half ... Dished out a personal-best five assists on 2/11 at Milwaukee ... Posted five 20-plus points scoring games ... Averaged 15.4 points, 5.2 rebounds and 1.2 blocks, while shooting .614 from the field over the last five games of the season ... Missed 22 games due to injury or illness ... 2004-05 (Charlotte): Appeared in 79 games with averages of 7.3 points, 4.1 rebounds and 1.0 assists in 20.9 minutes ... Ranked third on the Bobcats with 69 blocks ... In 17 starts, he averaged 12.9 points, 7.9 rebounds and 1.5 assists in 32.9 minutes ... Reached doublefigure scoring 24 times and double-figure rebounding five times ... Posted four double-doubles ... Set new career-highs in points (22, 2/5 at Seattle), rebounds (17, 2/9 at Indiana) and blocks (6, 2/1 at Utah) ... Recorded more points, rebounds and minutes during 2004-05 season than his first two seasons combined ... 2003-04 (L.A. Clippers): Averaged 3.7 points, 2.4 rebounds and 12.1 minutes in 42 games (two starts) ... Recorded eight games with 20plus minutes and in those games averaged 6.5 points and 5.8 rebounds ... 2002-03 (L.A. Clippers): Averaged 4.5 points, 3.3 rebounds and shot .495 from the field in 15.4 minutes ... Appeared in 52 games (seven starts) ... Began his rookie season on the Injured List with a sprained left foot before making his NBA debut 11/28 vs. New Jersey ... Posted his first career starts in his third game, 12/1 vs. Indiana, and had six points and six rebounds.

PLAYOFFS:

Holds career averages of 2.1 points and 1.6 rebounds in seven games (all with New Orleans) ... 2008: Scored five points and grabbed two rebounds vs. San Antonio 5/15 ... 2007: Received championship ring with 2007 Spurs team, but did not appear on playoff roster.

Melvin Ely / Denver Nuggets		-		500			5020											-		580	550
DATE TM @ OPP WL O P G GS 10/27/2010 DEN v UTA W 1 0	11	FG		FG%	FG3 1	0	FG3%	FT		1.000	OREB 1	1	REB	AST	PF 6	DQ	STL 0	то 0	BLK 0	PTS 3	PPG 3.0
10/29/2010 DEN @ NO .L 2 0 10/30/2010 DEN @ HOU W DNP	5	0	1	.000	0	0		0	0		1	0	1	0	1	0	0	0	0	0	1.5
11/03/2010 DEN V DAL .L - DNP 11/05/2010 DEN V LAC W F 3 1	30	2	4	.500	0	0		1	2	.500	0	8	8	2	1	0	1	0	2	5	2.7
11/06/2010 DEN @ DAL W 4 1	22 19	2 0	3	.667	0 0	0 0		1 0	2 0	.500	3 0	4 4	7	1 0	1 2	0 0	1 0	1 1	1 1	5 0	3.3 2.6
11/09/2010 DEN @ IND .L 6 1	19	1		.500	0	0		0	0		2	4	4 3	0	0	0	0	0	1	2	2.6
11/11/2010 DEN V LAL W DNP 11/15/2010 DEN @ PHO .L - DNP																					
11/16/2010 DEN v NY W DNP	1	0	0		0	0		0	0		0	0	0	0	0	0	0	0	0	0	0 1
11/18/2010 DEN @ POR .L 7 1 11/20/2010 DEN v NJ W 8 1	1 17	0 4	0 4 1	.000	0	0 0		0 1	0 4	.250	0 2	0 4	0 6	0 1	0 4	0 0	0	0 0	0 0	0 9	2.1 3.0
11/22/2010 DEN @ GS W DNP 11/26/2010 DEN v CHI W DNP																					
11/28/2010 DEN v PHO W DNP																					
12/01/2010 DEN v MIL W DNP 12/03/2010 DEN v LAC W INA																					
12/05/2010 DEN V MEM W 9 1 12/07/2010 DEN @ CHA .L - DNP	8	1	2	.500	0	0		0	0		1	0	1	0	2	0	1	0	0	2	2.9
12/08/2010 DEN @ BOS .L 10 1	11	0		.000	0	0		0	0		1	2	3 3	0	3 4	0	0	0 3	0	0	2.6
12/10/2010 DEN @ TOR W 11 1 12/12/2010 DEN @ NY .L 12 1	11 3	0 1		.000	0	0 0		0 2		1.000	2 1	1 0	1	1 0	4	0 0	0	0	0 0	0 4	2.4 2.5
12/14/2010 DEN V ORL W 13 1 12/16/2010 DEN V SA .L - DNP	8	0	0		0	0		0	0		0	1	1	1	1	0	0	1	0	0	2.3
12/18/2010 DEN v MIN W 14 1	3	0	0		0	0		0	0		0	1	1	0	2	0	0	0	0	0	2.1
12/22/2010 DEN @ SA .L - INA 12/25/2010 DEN @ OKC .L - DNP																					
12/26/2010 DEN V PHI .L - DNP 12/28/2010 DEN V POR W 15 1	6	0	1	.000	0	0		0	0		1	2	3	0	1	0	0	1	0	0	2.0
12/29/2010 DEN @ MIN W C 16 2	20	2		.667	0	0		0	0		5	1	6	2	2	0	0	0	0	4	2.1
01/01/2011 DEN V SAC W INA 01/03/2011 DEN V HOU W INA																					
01/05/2011 DEN @ LAC .L - INA 01/06/2011 DEN @ SAC .L - INA																					
01/09/2011 DEN v NO .L 17 2	10	0	0		0	0		0	0		0	1	1	0	0	0	0	0	1	0	2.0
01/11/2011 DEN V PHO W INA 01/13/2011 DEN V MIA W 18 2	22	4		.571	0	0		2		1.000	4	2	6	0	2	0	0	1	0	10	2.4
01/15/2011 DEN V CLE W 19 2 01/16/2011 DEN @ SA .L 20 2	29 10	1 0		.000	0	0		0 2	0	1.000	0	3 3	3 3	0	5 1	0 0	0 1	2 0	3 0	2 2	2.4 2.4
01/19/2011 DEN v OKC W 21 2	7	1	1 1	.000	0	0		0	0		0	0	0	0	1	0	0	0	0	2	2.4
01/21/2011 DEN v LAL .L 22 2 01/23/2011 DEN v IND W 23 2	8 10	0 0	1	.000	0	0 0		0 0	0 0		0 1	0 0	0 1	1 0	0 1	0 0	0 0	1 0	0 1	0	2.3 2.2
01/25/2011 DEN @ WAS W 24 2 01/26/2011 DEN @ DET W 25 2	18 20	0 2	0 2 1	.000	0	0 0		1 0	2 0	.500	1 1	1 2	2 3	1 1	4 2	0 0	0 0	3 0	0	1 4	2.1 2.2
01/28/2011 DEN @ CLE W DNP	2	0	0		0	0		0	0		0	0	0			0	0	0	0	0	2.1
01/30/2011 DEN @ PHI .L 26 2 01/31/2011 DEN @ NJ .L 27 2	16	1		.500	0	0		0	0		0	3	3	0 1	0 1	0	0	0	1	2	2.1
02/02/2011 DEN v POR W INA 02/04/2011 DEN v UTA .L - INA																					
02/05/2011 DEN @ MIN W INA 02/07/2011 DEN v HOU .L - DNP																					
02/09/2011 DEN @ GS .L - DNP																					
02/10/2011 DEN v DAL W INA 02/13/2011 DEN @ MEM .L - INA																					
02/14/2011 DEN @ HOU .L - INA 02/16/2011 DEN @ MIL W INA																					
02/22/2011 DEN v MEM W DNP																					
02/24/2011 DEN v BOS W INA 02/25/2011 DEN @ POR .L 1 INA																					
02/28/2011 DEN v ATL W INA 03/02/2011 DEN v CHA W INA																					
03/03/2011 DEN @ UTA W INA																					
03/05/2011 DEN @ LAC .L - INA 03/10/2011 DEN @ PHO W DNP																					
03/12/2011 DEN v DET W DNP 03/14/2011 DEN @ NO W DNP																					
03/16/2011 DEN @ ATL W INA																					
03/18/2011 DEN @ ORL .L - INA 03/19/2011 DEN @ MIA .L - INA																					
03/21/2011 DEN v TOR W DNP 03/23/2011 DEN v SA W INA																					
03/25/2011 DEN v WAS W DNP																					
03/30/2011 DEN V SAC W INA 04/01/2011 DEN @ SAC W INA																					
04/03/2011 DEN @ LAL W INA 04/05/2011 DEN v OKC .L - DNP																					
04/06/2011 DEN @ DAL W DNP																					
04/08/2011 DEN @ OKC .L - DNP 04/09/2011 DEN v MIN W 28 2	8	3		.600	0	0		0	0		0	2	2	1	1	0	0	0	0	6	2.3
04/11/2011 DEN v GS W 29 2 04/13/2011 DEN @ UTA .L 30 2	2 15	0 2		.000 .667	0 0	0 0		0 2	0 4	.500	0	0 0	0 0	0 0	0 2	0 0	0 0	0 0	0 0	0 6	2.2 2.3
TOTALS 30 2		28		.549	0	0		13	21	.619	27	47	74	14	50	1	4	14	11	69	2.3

#20 RAYMOND FELTON

GUARD				
	(÷	UA	ΚI)

Height / Weight:	6-1 / 205
NBA Experience:	6 th season
Birthdate:	6/26/84 in Marion, SC
High School:	Latta High School (Latta, SC)
College:	North Carolina
Drafted:	In the first round, No. 5 overall, by Charlotte in 2005.
How Acquired:	By trade from New York in a 13-player, three-team deal on 2/22/11.
Contract Status:	Signed through the 2011-12 season.

2010-11 (New York; Denver):

(TOT)	PPG: 15	5.5	RPG: 3.6	APG: 8.3	3 SPG: 1.67
(DEN)	PPG: 11	.5	RRG: 3.6	6 APG: 6.5	5 SPG: 1.33
10+PTS	: 61	20+PTS:	20	10+ASTS: 30	10/10: 27

Appeared in 75 games (54 starts), averaging 15.5 points, 3.6 rebounds, 8.3 assists (seventh in NBA), and 1.67 steals (seventh in NBA) in 36.5 minutes ... In 21 appearances with the Nuggets, averaged 11.5 points, 6.5 asssists and 3.6 rebounds in 1.33 in 31.6 minutes ... Totaled 15 points and 10 assists in 34 minutes vs. Golden State on 4/11 ... Recorded 11 points and a Nuggets team-high 14 assists in 37 minutes vs. Minnesota on 4/9 ... Registered 17 points in 36 minutes at Oklahoma City on 4/8 ... Posted 17 points and four rebounds in 29 minutes at Sacramento on 4/1 ... Registered 18 points and eight assists in 33 minutes vs. San Antonio on 3/23 ... Was inactive with a left ankle sprain vs. Toronto on 3/21 and at Miami on 3/19 ... Posted 22 points, 12 assists and a career-high six three-pointers in 42 minutes at New Orleans on 3/14 ... Registered 18 points, seven rebounds and five assists in 36 minutes at L.A. Clippers on 3/5 ... Posted 16 points (7-12 FG), seven assists and five rebounds in 30 minutes vs. Atlanta on 2/28 ... Acquired from New York on 2/22 as a part of an 13-player trade involving Denver, New York and Minnesota ... Appeared in 54 games (all starts) with the Knicks this season, averaging 17.1 ppg, 9.0 apg, 3.6 rpg and 1.80 spg ... Scored 20+ points 19 times and 30+ once as a Knick ... Recorded 24 double-doubles with New York (including one triple-double), while all of his double-doubles were comprised of points and assists ... Dished out 10+ assists 27 times as a Knick, which includes two 15+ assists efforts and two games with 20+ points to go along with his 10+ assists ... Registered his 24th double-double of the season (77th of his career) with 13 points and 11 assists vs. Atlanta on 2/16 ... Notched 17 points and 15 assists vs. Washington on 1/24 ... Dished out 14 assists with no turnovers at Portland on 1/11 to tie a Knicks franchise record for the most assists in a game without a turnover (also done by Jim Cleamons, Mark Jackson and Doc Rivers) ... Recorded his first career triple-double with 23 points, 11 assists and a season-high 10 rebounds at Phoenix on 1/7 ... Finished with 26 points (7-7 FT) and 14 assists vs. Boston on 12/15 ... Tallied 19 points and a season-high 17 assists vs. Denver on 12/12, becoming the first Knicks player to notch at least 19 points and 17 assists in the same game since Gerald Henderson on 2/14/87 ... Tied a career-high with five 3FG makes (5-8) while posting 18 points and 11 assists vs. Minnesota on 12/6 ... Collected a career-high-tying seven steals (2nd time) at the L.A. Clippers on 11/20 ... Scored a career-high 35 points (13-17 FG) at Golden State on 11/19.

CAREER:

NBA: NBA career averages of 13.3 points, 6.4 assists and 1.42 steals over 399 games (369 starts) in five seasons with Charlotte ... Stands as the Bobcats' all-time franchise leader in assists (2.573) and three-pointers made (375) ... Has ranked among NBA Top 20 in assists in each of last four seasons, as well as the Top 20 in steals in three of last four campaigns ... Owns four career 30+ scoring games ... Has appeared in at least 78 games in each of his first five NBA seasons, with 80-plus games three times ... Named to NBA All-Rookie Second Team in 2005-06 and finished fourth in T-Mobile Rookie of the Year voting ... Three-time T-Mobile NBA Eastern Conference Rookie of the Month (February, March, April in 2006) ... Played on the Sophomore squad in the 2007 T-Mobile Rookie Challenge at All-Star weekend in Las Vegas ... 2009-10(Charlotte): Helped lead Bobcats to the first NBA Playoff berth in franchise history, averaging 12.1 points, 5.6 assists (19th in NBA) and a career-high .459 (388-846) FG over 33.0 minutes in 80 games (all starts) ... Shot 60-156 (.385) 3FG ... Among NBA leaders, he ranked 19th in assists (5.6), 15th in steals (1.54), 18th in assist-to-turnover ratio (2.65) and 20th in steals-toturnover ratio (0.73) ... Had six 20+ scoring games and five 10+ assist games ... Season Highs - Points: 28 (12/4 at New Jersey); Assists: 11 (three times); Rebounds: 9 (twice) ... Led Bobcats in scoring seven times and assists 50 times ... Scored a season-high 28 points (11-14 FG, 4-4 3FG) at New Jersey on 12/4 ... Dished out a season-high 11 assists three times (3/9, 3/12 and 3/26) ... Had two, six-steal games (12/8 and 1/30) ... Missed two games due to injury (one with sprained right ankle and one with flu-like symptoms).2008-09 (Charlotte): Played in all 82 games (81 starts) and logged a careerhigh 3,086 total minutes (37.6 minutes, 15th in NBA) ... Averaged 14.2 points , 6.7 assists (13th in NBA) and 1.54 steals (11th in NBA) ... Shot .408 FG and a career-high .805 (219-272) FT ... Collected a career-high 126 total steals ... Had 14 20+ scoring games and two 30+ games ... Had ten doublefigure assist games ... Led Bobcats in points 18 times and assists 53 times ... Scored a career-high 32 points vs. Sixers on 4/7 ... Notched a career-high seven steals on vs. Milwaukee on 11/22 ... Tallied a season-high 14 assists vs. Minnesota on 12/1 ... Came within one assist of a triple-double in a double-overtime win at L.A. Lakers on 1/27 (21 points, nine assists and a career-high 11 rebounds) ... 2007-08 (Charlotte): Enjoyed perhaps his best allaround season with 14.4 points and 7.4 assists (seventh in NBA) over 37.6 minutes (22nd in the NBA) in 79 games (all starts) ... Had 13 20+ scoring games and 19 double-figure assist games ... Led Bobcats in scoring eight times and assists 57 timesRecorded season-highs of 29 points vs. L.A. Lakers on 2/11, 15 assists vs. Denver on 1/14 ... Shot .800 FT and nailed 22 straight free throws from 2/22-3/5 ... Missed three games due to injury (knee/ankle) ... 2006-07 (Charlotte): Had a standout sophomore campaign with 14.0 points and 7.0 assists (10th in NBA) over 36.3 minutes in 78 games (75 starts) ... Ranked 14th in NBA with 1.51 steals ... Shot 103-312 (.330) 3FG, while his 103 3FG makes were a career-best ... Had 11 20+ scoring games and 13 double-figure assist games ... Charlotte was 9-2 on the season when he posted a point-assist double-double ... Led Bobcats in scoring 13 times and assists 45 times ... Notched a season-high 24 points on vs. Grizzlies on 3/10 ... Posted 22 points and 15 assists in a career-high and NBA

#20 RAYMOND FELTON

season-high 57 minutes during a 30T win vs. Lakers on 12/29 ... Collected a career-high 19 assists on at Indiana on 12/30 ... Appeared in the 2007 T-Mobile Challenge at NBA All-Star in Las Vegas, posting 17 points and six assists ... Missed four games due to injury (two in January with a sprained left ankle) ... **2005-06 (Charlotte):** Named to NBA All-Rookie Second Team and finished fourth in T-Mobile Rookie of the Year voting ... Three-time T-Mobile NBA Eastern Conference Rookie of the Month (February, March, April in 2006) ... Averaged 11.9 points and 5.6 assists (21st in the NBA) over 30.1 minutes in 80 games (54 starts) ... Had 11 20+ scoring games and two 30+ games ... Registered double-figure assists 14 times ... Among NBA rookies, finished fourth in scoring (11.9) and second in assists (5.6) ... Led Bobcats in scoring 13 times and assists 27 times ... Recorded season-highs of 31 points at Phoenix on 2/25 and 14 assists vs. New York on 4/17 ... Missed two games due to injury (sprained right big toe and abdominal strain).

Raymond Felton / Denver Nuggets (
DATE TM @ OPP WL O P G GS	MIN 37	FG FGA	FG %	FG3 1	FG3A 4			FTA FT% 2 1.000	OREB 1	DREB 4		AST	PF	DQ	STL 1	TO 3	BLK	PTS	PPG
10/27/2010 NY @ TOR W G 1 1 10/29/2010 NY @ BOS .L - G 2 2	37	6 14 6 14	.429	2	4	.250	2 3	2 1.000 4 .750	2 0	4	6 1	6 6	2 1	0	3	2	0	15 17	15.0 16.0
10/20/2010 NI @ BOS .L - G 2 2 10/30/2010 NY v POR .L - G 3 3	37	7 14	.500	1	4	.250	1	2.500	1	4	5	5	1	0	1	2	0	16	16.0
11/04/2010 NY @ CHI W G 4 4	35	7 11	.636	4	6	.667	2	2 1.000	1	4	5	10	0	Ő	2	3	Ő	20	17.0
11/05/2010 NY v WAS W G 5 5	31	5 10	.500	2	5	.400	1	1 1.000	0	2	2	10	4	Ō	1	3	Ō	13	16.2
11/07/2010 NY v PHI .L - G 6 6	33	2 11	.182	0	3	.000	3	3 1.000	3	5	8	10	4	0	2	3	1	7	14.7
11/09/2010 NY @ MIL .L - G 7 7	26	3 6	.500	0	2	.000	4	4 1.000	0	0	0	8	2	0	1	6	1	10	14.0
11/10/2010 NY v GS .L - G 8 8	38	6 12	.500	2	5	.400	6	6 1.000	3	3	6	6	5	0	2	4	0	20	14.8
11/12/2010 NY @ MIN .L - G 9 9	41	6 13	.462	3	5	.600	7	7 1.000	2	1	3	8	1	0	2	4	0	22	15.6
11/14/2010 NY v HOU .L - G 10 10	40	6 16	.375	1	5	.200	2	2 1.000	0	0	0	5	3	0	0	4	0	15	15.5
11/16/2010 NY @ DEN .L - G 11 11	40	5 13	.385	2	4 2	.500	7	10 .700	4	4	8 5	12 3	3	0	1	1	1	19	15.8
11/17/2010 NY @ SAC W G 12 12 11/19/2010 NY @ GS W G 13 13	34 43	8 15 13 17	.533 .765	0 4	2	.000	0 5	0 6 .833	0 1	5 4	5	3 11	0 1	0	1 4	5 5	0 1	16 35	15.8 17.3
11/19/2010 NI @ GS W G 13 13 11/20/2010 NY @ LAC W G 14 14	43	6 16	.375	3	8	.375	5	5 1.000	1	2	3	7	2	0	4	2	1	20	17.5
11/23/2010 NY v CHA W G 15 15	38	5 13	.385	1	5	.200	5	5 1.000	1	2	3	9	4	Ő	1	4	1	16	17.4
11/24/2010 NY @ CHA W G 16 16	40	9 18	.500	2	5	.400	3	4 .750	1	2	3	13	3	0	2	6	0	23	17.8
11/27/2010 NY v ATL .L - G 17 17	37	8 16	.500	2	3	.667	0	0	1	1	2	4	0	0	2	3	0	18	17.8
11/28/2010 NY @ DET W. 2 G 18 18	53	5 17	.294	3	11	.273	10	10 1.000	0	5	5	11	5	0	2	3	0	23	18.1
11/30/2010 NY v NJ W G 19 19	39	10 15	.667	0	3	.000	1	1 1.000	2	5	7	10	1	0	3	5	1	21	18.2
12/03/2010 NY @ NO W G 20 20	43	6 13	.462	2	4	.500	3	4 .750	2	3	5	13	2	0	1	3	0	17	18.2
12/05/2010 NY @ TOR W G 21 21	38	8 18	.444	1	6	.167	1	1 1.000	1	1	2	8	1	0	2	3	0	18	18.1
12/06/2010 NY v MIN W G 22 22	38	6 13	.462	5	8	.625	1	2 .500	1	2	3	11	4	0	4	5	0	18	18.1
12/08/2010 NY v TOR W G 23 23	43	10 20	.500	2	5	.400	6	6 1.000	0	3	3	11	3	0	2	4	1	28	18.6
12/10/2010 NY @ WAS W G 24 24	39 45	5 17 7 15	.294 .467	1 1	4	.250 .250	2 4	2 1.000 5 .800	0	2 3	2 3	4 17	3 2	0	3 1	4 2	0	13 19	18.3 18.4
12/12/2010 NY v DEN W G 25 25 12/15/2010 NY v BOS .L - G 26 26	45	8 16	.407	3	7	.230	7	7 1.000	0	0	0	14	2	0	0	5	0	26	18.7
12/17/2010 NY V MIA .L - G 27 27	40	3 12	.250	0	3	.000	2	4 .500	0	4	4	10	1	0	1	3	0	20	18.3
12/18/2010 NY @ CLE .L 1 G 28 28	44	9 19	.474	3	7	.429	2	2 1.000	Ő	7	7	11	4	Ő	2	2	0	23	18.4
12/22/2010 NY V OKC W G 29 29	33	5 14	.357	1	4	.250	1	1 1.000	1	5	6	10	3	0	1	1	0	12	18.2
12/25/2010 NY v CHI W G 30 30	41	9 18	.500	2	7	.286	0	0	1	0	1	12	1	0	5	5	0	20	18.3
12/28/2010 NY @ MIA .L - G 31 31	39	5 13	.385	2	6	.333	3	4 .750	0	3	3	5	3	0	0	0	0	15	18.2
12/30/2010 NY @ ORL .L - G 32 32	41	6 22	.273	1	7	.143	1	2 .500	0	4	4	6	3	0	2	6	0	14	18.0
01/02/2011 NY v IND W G 33 33	38	5 13	.385	0	2	.000	4	7 .571	0	1	1	2	0	0	2	5	0	14	17.9
01/04/2011 NY v SA W G 34 34	37	10 17	.588	2	5	.400	6	6 1.000	0	4	4	7	2	0	0	0	0	28	18.2
01/07/2011 NY @ PHO W G 35 35	38	8 20	.400	5	10	.500	2	2 1.000	2	8	10	11	1	0	1	5	0	23	18.3
01/09/2011 NY @ LAL .L - G 36 36	36	4 14 7 16	.286	2	6 5	.333	2	2 1.000	1	5 2	6 2	7	3 0	0 0	3 3	3	0	12	18.2
01/11/2011 NY @ POR W G 37 37 01/12/2011 NY @ UTA .L - G 38 38	40 40	7 16 6 15	.438	2 1	э 5	.400	1 10	2 .500 10 1.000	0 1	6	2	14 11	5	0	3	0 4	0	17 23	18.1 18.3
01/14/2011 NY v SAC .L - G 39 39	36	2 15	.133	0	4	.000	2	4 .500	1	1	2	6	2	0	1	2	0	23	17.9
01/17/2011 NY v PHO .L - G 40 40	39	3 13	.231	1	4	.250	0	0	1	2	3	13	3	Ő	2	5	Ő	7	17.7
01/19/2011 NY @ HOU .L - G 41 41	37	5 14	.357	2	5	.400	2	2 1.000	1	3	4	5	2	Ō	1	2	Ō	14	17.6
01/21/2011 NY @ SA .L - G 42 42	38	8 21	.381	3	4	.750	4	4 1.000	1	3	4	7	1	0	1	6	0	23	17.7
01/22/2011 NY @ OKC .L - G 43 43	36	5 16	.313	0	4	.000	0	0	0	0	0	7	1	0	1	3	0	10	17.5
01/24/2011 NY v WAS W G 44 44	39	7 14	.500	1	4	.250	2	2 1.000	0	2	2	15	1	0	4	4	0	17	17.5
01/27/2011 NY v MIA W G 45 45	37	1 6	.167	0	4	.000	4	4 1.000	0	3	3	7	2	0	2	3	0	6	17.3
01/28/2011 NY @ ATL .L - G 46 46	41	9 21	.429	0	4	.000	3	3 1.000	1	2	3	13	2	0	1	2	1	21	17.3
01/30/2011 NY v DET W G 47 47	37	5 13	.385	1	3	.333	1	2 .500	1	2	3	5	1	0	2	1	0	12	17.2
02/02/2011 NY v DAL .L - G 48 48 02/04/2011 NY @ PHT .L - G 49 49	36	4 14 11 20	.286	1	4	.250	2	2 1.000	0	3	3 4	9 9	1 3	0	0	0 2	1 0	11	17.1
02/04/2011 NY @ PHI .L - G 49 49 02/06/2011 NY v PHI W G 50 50	39 38	11 20 5 12	.550 .417	3 1	6	.375 .167	1 2	3 .333 2 1.000	0 1	4 1	2	13	1	0	3	4	0	26 13	17.3 17.2
02/09/2011 NY v LAC .L - G 51 51	38	7 15	.467	2	4	.500	1	1 1.000	Ū.	3	3	12	2	Ő	1	3	0	17	17.2
02/11/2011 NY v LAL .L - G 52 52	34	7 12	.583	3	6	.500	3	3 1.000	0	1	1	7	2	0	3	2	0	20	17.3
02/12/2011 NY @ NJ W G 53 53	36	4 13	.308	1	6	.167	4	4 1.000	0	5	5	11	3	0	1	6	0	13	17.2
02/16/2011 NY v ATL W G 54 54	37	6 16	.375	0	2	.000	1	2 .500	0	2	2	11	1	0	2	3	1	13	17.1
02/24/2011 DEN v BOS W 55 54	28	2 8	.250	0	0		0	0	0	5	5	6	3	0	0	4	0	4	16.9
02/25/2011 DEN @ POR .L 1 - 56 54	34	3 12	.250	0	3	.000	1	2 .500	0	2	2	6	1	0	1	1	0	7	16.7
02/28/2011 DEN v ATL W 57 54	30	7 12	.583	0	1	.000	2	2 1.000	0	5	5	7	2	0	1	1	0	16	16.7
03/02/2011 DEN V CHA W 58 54	25	3 5	.600	1	2	.500	0	2.000	0	3	3	7	3	0	2	2	0	7	16.5
03/03/2011 DEN @ UTA W 59 54 03/05/2011 DEN @ LAC .L 60 54	30	3 10 8 15	.300 .533	1	4	.250 1.000	1	2 .500 2 .500	1	4	5 7	5	1	0	2	1 3	0		16.4
03/05/2011 DEN @ LAC .L 60 54 03/10/2011 DEN @ PHO W 61 54	36 34	8 15 2 7	.533 .286	1 0	1	.000	1 1	2 .500	3 0	4	4	6 6	1 2	0 0	1 2	3 3	0 0		16.4 16.2
03/12/2011 DEN V DET W 62 54	26	3 6	.200	2	4	.500	4	6.667	2	4	4	6	0	0	2	1	0		16.1
03/14/2011 DEN @ NO W 63 54	42	7 12	.583	6	9	.667	2	4 .500	0	3	3	12	2	0	1	1	0		16.2
03/16/2011 DEN @ ATL W 64 54	29	4 10	.400	Ő	1	.000	0	0	Ő	2	2	6	ō	Õ	1	2	Ő		16.1
03/18/2011 DEN @ ORL .L 65 54	27	2 11	.182	0	3	.000	0	0	0	6	6	7	0	0	1	2	0		15.9
03/19/2011 DEN @ MIA .L - INA																			
03/21/2011 DEN v TOR W INA																			
03/23/2011 DEN v SA W 66 54	33		.500	3	4	.750	3	6 .500	0	3	3	8	3	0	1	2	0		15.9
03/25/2011 DEN v WAS W 67 54	27	2 4	.500	1	2	.500	0	0	0	4	4	8	1	0	3	2	0		15.8
03/30/2011 DEN v SAC W 68 54	34	2 7	.286	1	3	.333	6	7 .857	0	1	1	7	1	0	0	0	0		15.7
04/01/2011 DEN @ SAC W 69 54	29	4 8	.500	2	5	.400	7	9.778	0	4	4	2	3	0	1	5	0		15.7
04/03/2011 DEN @ LAL W 70 54	30	6 15 5 13	.400 .385	3	4 2	.750	1	1 1.000 5 .200	1	4	5	4 3	2 4	0	1	3	0		15.7 15.7
04/05/2011 DEN v OKC .L 71 54 04/06/2011 DEN @ DAL W 72 54	31	5 13 3 8	.385 .375	0 1	2	.000	1	5 .200 2 1.000	0	6 1	6 1		4	0	1 4	1	0		15.7
04/06/2011 DEN @ DAL W 72 54 04/08/2011 DEN @ OKC .L 73 54	32 36	3 8 7 12	.375	1		.333	2 2	2 1.000	0	1	1 1	6 1	3 1	0	4	4 4	0		15.6
04/09/2011 DEN V MIN W 74 54	30	4 10	. 400	2	4	.500	1	1 1.000	1	1	2	14	2	0	1	4	0		15.5
04/11/2011 DEN V GS W 75 54	34	5 7	.714	3	4	.750	2	4 .500	0	2	2	10	2	0	1	2	0		15.5
04/13/2011 DEN @ UTA .L - DNP	5.	- /		0	•		-	000	0	-	-		-	0	-	-	0	10	
	2737	427 1005	.425	116	329	.353	194	241 .805	48	221	269	625	150	0	125	221	11	1164	15.5

Height / Weight:6-7 / 234NBA Experience:1st seasonBirthdate:2/25/85 in Colon, PanamaDrafted:Not drafted by an NBA franchise.	#0 GARY F	#0 GARY FORBES GUARD								
Birthdate:2/25/85 in Colon, PanamaDrafted:Not drafted by an NBA franchise.	Height / Weight:	6-7 / 234								
Drafted: Not drafted by an NBA franchise.	NBA Experience:	1 st season								
	Birthdate:	2/25/85 in Colon, Panama								
	Drafted:	Not drafted by an NBA franchise.								
How Acquired: Signed on 9/27/10.	How Acquired:	Signed on 9/27/10.								
Contract Status: Signed through the 2012-13 season.	Contract Status:	Signed through the 2012-13 season.								

2010-11:

PPG: 5.2 RPG: 1.8 APG: .8 10+: 4

Appeared in 63 games with 11 starts, averaging 5.2 points and 1.8 rebounds in 12.6 minutes during his rookie season ... Recorded 15 points, four rebounds and three assists in 31 minutes vs. Golden State on 4/11 ... Registered 10 points, five rebounds and a season-high four assists in a season-high 34 minutes vs. Minnesota on 4/9 ... Tallied five points and five rebounds in 17 minutes vs. Washington on 3/25 ... Posted 14 points in 17 minutes vs. Toronto on 3/21 ... Totaled 10 points and five rebounds in 21 minutes vs. Detroit on 3/12 ... Five points and a career-high tying nine rebounds in 21 minutes at Phoenix on 3/10 ... Notched four points, three rebounds and a career-high three assists in 13 minutes vs. Charlotte on 3/2 ... Pitched in 10 points and two rebounds in 22 minutes vs. Memphis on 2/22 ... Totaled seven points and one assist in 19 minutes at Houston on 2/14 ... Posted eight points (4-6 FG), two assists and a career-high four steals vs. Cleveland on 1/15 ... Tallied 11 points (4-8 FG) vs. Sacramento on 1/1 ... Notched 15 points (7-8 FG), six rebounds and two steals in a career-high-tying 24 minutes (2nd time) at Toronto on 12/10 ... Posted 15 points (5-8 FG) and two assists vs. Phoenix on 11/28 ... Registered a career-high 19 points (8-13 FG, 3-3 3FG) and a career-high nine rebounds vs. New York on 11/16 ... Recorded 12 points (6-12 FG), three rebounds and two assists in his first career start vs. Dallas on 11/3. Registered DNP-CD a total of 19 times this season.

Gary Forbes / Denver Nuggets DATE TM @ OPP WL O P G GS 10/27/2010 DEN v UTA W 1 0	MIN 5	FG 1	FGA 2	FG% .500	FG3 0	FG3A 0	FG3%	FT	FTA 2	FT% .500	OREB I	DREB 3	REB 3	AST	PF 0	DQ 0	STL 0	то 0	BLK O	PTS 3	PPG 3.0
10/29/2010 DEN @ NO .L - DNP 10/30/2010 DEN @ HOU W 2 0 11/03/2010 DEN v DAL .L - F 3 1	4 24	0 6	3 12	.000	0	1 2	.000	0	0		1	0 2	1 3	1 2	0 2	0 0	0 1	1 1	0 1	0 12	1.5
11/05/2010 DEN v LAC W DNP 11/06/2010 DEN @ DAL W F 4 2	12	3	4	.750	2	2	1.000	0	0		0	1	1	0	1	0	0	1	0	8	5.8
11/08/2010 DEN @ CHI .L - DNP 11/09/2010 DEN @ IND .L 5 2	21	5	9	.556	3	4	.750	3	4	.750	2	0	2	2	3	0	1	1	0	16	7.8
11/11/2010 DEN V LAL W 6 2 11/15/2010 DEN @ PHO .L 7 2	16 23	3 2	5 6	.600 .333	0 0	0 1	.000	0 0	1 0	.000	1 0	2 2	3 2	0 0	0 1	0 0	2 1	0 1	1 0	6 4	7.5 7.0
11/16/2010 DEN V NY W 8 2 11/18/2010 DEN @ POR .L 9 2	23 17	8 2	13 7	.615	3 0	3 2	1.000	0 0	1 1	.000	5 1	4 1	9 2	0 0	3 4	0 0	1 0	1 3	0 0	19 4	8.5 8.0
11/20/2010 DEN v NJ W 10 2 11/22/2010 DEN @ GS W 11 2	11 4	2 0	2 1	1.000	0 0	0		0	0		0 0	1 1	1 1	1 0	0	0	0	0	0	4 0	7.6 6.9
11/26/2010 DEN v CHI W 12 2 11/28/2010 DEN v PHO W 13 2	7	0	2	.000	0 1	1 2	.000	2 4	2	1.000	0	0	0	1 2	0	0	0	0	0	2 15	6.5 7.2
12/01/2010 DEN v MIL W 14 2	1	0	0	.000	0	0		0	0		0	0	0	0	0	0	0	0	0	0	6.6 6.2
12/03/2010 DEN v LAC W 15 2 12/05/2010 DEN v MEM W 16 2	4 10	4		1.000	0	0		0	0		0	0	0	0	2	Ō	0	0	0	8	6.3
12/07/2010 DEN @ CHA .L 17 2 12/08/2010 DEN @ BOS .L - F 18 3	9 20	1 1	2 3	.500 .333	1 0	1	1.000 .000	0 3	0 6	.500	0	0 0	0 0	0 1	2 0	0 0	0 2	0 2	0 1	3 5	6.1 6.1
12/10/2010 DEN @ TOR W F 19 4 12/12/2010 DEN @ NY .L 20 4	24 12	7 2	8 3	.875 .667	1 0	1 0	1.000	0 2	0 2	1.000	1 1	5 1	6 2	1 0	0 2	0	2 0	1 0	1 0	15 6	6.5 6.5
12/14/2010 DEN V ORL W 21 4 12/16/2010 DEN V SA .L 22 4	1 16	0 0	0 3	.000	0 0	0 1	.000	0 1	0 2	.500	0 1	0 2	0 3	0	0 5	0 0	0	0 0	0	0 1	6.2 6.0
12/18/2010 DEN V MIN W 23 4 12/22/2010 DEN @ SA .L 24 4	10 6	1 0	2 2	.500	0 0	0 1	.000	0 0	0 0		0 0	1 2	1 2	1 0	0 0	0 0	0 0	1 0	0 0	2 0	5.8 5.5
12/25/2010 DEN @ OKC .L 25 4 12/26/2010 DEN v PHI .L 26 4	16 13	2 4	4 7	.500	0 1	1 2	.000	2 0	2 0	1.000	0 0	0 0	0	1 0	3 2	0 0	0 0	1 1	0	6 9	5.6 5.7
12/28/2010 DEN v POR W 27 4 12/29/2010 DEN @ MIN W 28 4	22 13	2 0	10 4	.200	0 0	2 2	.000	4	6	.667	0 1	3 0	3 1	2 1	1 2	0	0	2 0	0	8 2	5.8
01/01/2011 DEN v SAC W 29 4 01/03/2011 DEN v HOU W 30 4	13 5	4 3	8	.500	0	0		3 1	4	.750	1	0	1	0	2 1	0	0 1	1 0	0 1	11 7	5.8 5.9
01/05/2011 DEN @ LAC .L 31 4	1	0	2	.000	0	0		0	0		0	1	1	0	1	0	0	0	0	0	5.7
01/06/2011 DEN @ SAC .L 32 4 01/09/2011 DEN v NO .L 33 4	10	2	3 7	.667	0	0	.000	2	1	1.000	0	0	0 2	0	0	0	0	0	0	6 4	5.7 5.6
01/11/2011 DEN v PHO W 34 4 01/13/2011 DEN v MIA W 35 4	10	0	2	.000	0	0		0	0	.500	0	1 2	1 3	2	2 1	0	0	0	0	0	5.5
01/15/2011 DEN v CLE W 36 4 01/16/2011 DEN @ SA .L 37 4	17 5	4 1	6 2	.667 .500	0 0	0 0		0 0	1 0	.000	0	2 0	2 0	2 0	1 1	0	4 0	2 0	0	8 2	5.5 5.4
01/19/2011 DEN v OKC W 38 4 01/21/2011 DEN v LAL .L - DNP	6	1	2	.500	0	0		0	0		0	0	0	0	2	0	0	0	0	2	5.3
01/23/2011 DEN V IND W 39 4 01/25/2011 DEN @ WAS W 40 4	5 13	0 0	2 3	.000	0 0	1 1	.000	1 0	2 0	.500	0 0	1 3	1 3	0 2	0 1	0 0	0 0	0 1	0 0	1 0	5.2 5.1
01/26/2011 DEN @ DET W 41 4 01/28/2011 DEN @ CLE W DNP	14	3	5	.600	0	0		3	4	.750	1	1	2	0	1	0	0	0	0	9	5.1
01/30/2011 DEN @ PHI .L 42 4 01/31/2011 DEN @ NJ .L 43 4	15 2	1 1	2 1	.500	0 0	0		0	0 0		1 0	2 1	3 1	0	2 0	0	0	1 0	0	2 2	5.1 5.0
02/02/2011 DEN V POR W 44 4 02/04/2011 DEN V UTA .L - DNP	2	0	0		0	0		0	0		0	0	0	0	0	0	0	0	0	0	4.9
02/05/2011 DEN @ MIN W DNP 02/07/2011 DEN v HOU .L - 45 4	10	0	4	.000	0	1	.000	1	4	.250	2	2	4	1	3	0	0	1	0	1	4.8
02/09/2011 DEN @ GS .L 46 4 02/10/2011 DEN v DAL W 47 4	5	1		1.000	1 0		1.000	0	0	.230	0	0	0	1	1 0	0	0	0	0	3	4.8
02/13/2011 DEN @ MEM .L - DNP						0												2		7	
02/16/2011 DEN @ MIL W DNP	19	2	3	.667	0	-		3		.750	0	0	0	1	2	0	0		0		4.7
02/22/2011 DEN V MEM W 49 4 02/24/2011 DEN V BOS W DNP	22	4	12	.333	1	4	.250	1	2	.500	1	1	2	0	2	0	1	0	0	10	4.8
02/25/2011 DEN @ POR .L 1 DNP 02/28/2011 DEN v ATL W DNP		_	_																		
03/02/2011 DEN v CHA W 50 4 03/03/2011 DEN @ UTA W DNP	13	2	-	.400	0	2	.000	0	0		0	3	3	3	1	0	0	2	0	4	4.8
03/05/2011 DEN @ LAC .L 51 4 03/10/2011 DEN @ PHO W G 52 5	7 21	2 1		1.000 .200	0 0	0 0		0 3	0 4	.750	0 1	0 8	0 9	0 1	0 0	0 0	0 1	0 2	0 0	4 5	4.8 4.8
03/12/2011 DEN V DET W G 53 6 03/14/2011 DEN @ NO W G 54 7	21 6	4 1	5 1	.800 1.000	2 0	2 0	1.000	0 0	0 0		0 0	5 0	5 0	3 0	1 0	0 0	0 0	2 3	0 0	10 2	4.9 4.9
03/16/2011 DEN @ ATL W 55 7 03/18/2011 DEN @ ORL .L - DNP	5	0	0		0	0		0	0		0	1	1	0	0	0	0	1	0	0	4.8
03/19/2011 DEN @ MIA .L 56 7 03/21/2011 DEN v TOR W 57 7	8 17	1 5	2 9	.500	1 0		1.000	0 4	0 5	.800	0	0	0 0	2	0 2	0	1 0	1	0	3 14	4.7 4.9
03/23/2011 DEN v SA W DNP 03/25/2011 DEN v WAS W G 58 8	17	1	7		1		.250	2		1.000	2	3	5	2	1	0	1	1	0	5	4.9
03/30/2011 DEN V SAC W 59 8 04/01/2011 DEN @ SAC W DNP	5	0		.000	0	0		0	0		0	1	1	0	0	0	0	0	0	0	4.8
04/03/2011 DEN @ LAL W DNP																					
04/05/2011 DEN v OKC .L - DNP 04/06/2011 DEN @ DAL W DNP	2	^	4		0	~		^	^		~	~	~	~	~	~	-	4	~	~	4 7
04/08/2011 DEN @ OKC .L 60 8 04/09/2011 DEN v MIN W G 61 9	3 34 21	0 2 7	1 8	.000	0	03	.000	0	6	1.000	0	05	05	0 4	05	0	1	1 3	0	0 10	4.7
04/11/2011 DEN v GS W G 62 10 04/13/2011 DEN @ UTA .L - G 63 11	31 42	7 7	15 11	.467	1	4	.250	0 3		1.000	0 0	4	4	3	2 3	0	0	0 3	0	15 17	5.0
TOTALS 63 11	791	124	273	.454	19	58	. 328	59	87	.678	28	88	116	49	77	0	23	46	6	326	5.2

#8 DANILO GALLINARI

FO	R	W	A	R	D
----	---	---	---	---	---

Height / Weight:	6-10 / 225
NBA Experience:	3 rd season
Birthdate:	8/8/88 in Sant'Angelo Lodigiano, Italy
Drafted:	In the first round, No. 6 overall, by New York in 2008.
How Acquired:	By trade from New York in a 13-player, three-team deal on 2/22/11.
Contract Status:	Signed through the 2011-12 season.

2010-11 (New York; Denver):

(TOT)	PPG: 15	.6	RPG: 4.9)	APG: 1.7	MI	PG: 33.9
(DEN)	PPG: 14	.7	RPG: 5. 4	1	APG: 1.6	MI	PG: 30.9
10+PTS	: 50	20+PTS:	28	30+PTS:	2		

Appeared in 62 games (60 starts) and averaged 15.6 ppg, 4.9 rpg, and 1.7 apg in 33.9 minutes ... In 14 games with the Nuggets, averaged 14.7 points, 4.9 rebounds and 1.6 assists in 30.9 minutes ... Totaled 17 points and six rebounds in 37 minutes vs. Oklahoma City on 4/5 ... Recorded 22 points and seven rebounds in 41 minutes at L.A. Lakers on 4/3 ... Registered 17 points, nine rebounds and three steals in 36 minutes vs. Sacramento on 3/30 ... Tallied 17 points (4-7 3FG) in 34 minutes vs. Washington on 3/25 ... Posted 13 points and seven rebounds in 26 minutes vs. San Antonio on 3/23 ... Poured in 30 points (15-17 FT), nine rebounds and two assists in 42 minutes at Portland on 2/25 ... His 17 FT attempts tied a career-high (2nd time) at Portland on 2/25

Made his Nuggets debut vs. Boston on 2/24, managing two points, four rebounds, two steals and a season-high three blocks in 20 minutes ... Acquired from New York on 2/22 as a part of an 13-player trade involving Denver, New York and Minnesota ... Appeared in 48 games (all starts) with the Knicks this season, averaging 15.9 ppg, 4.8 rpg and 1.7 apg in 34.8 mpg ... Scored 20+ points 15 times and 30+ once this season as a Knick ... Had two double-doubles on the year with New York ... Tallied 17 points and nine rebounds in 37 minutes vs. Atlanta on 2/16 ... Dished out a season-high-tying five assists (3rd time) vs. Philadelphia on 2/6 ... Recorded his second double-double of the season (seventh of his career) with 18 points and a season-high 13 rebounds at Philadelphia on 2/4 ... Notched 20 points and nine rebounds in a career-high 52 minutes at Detroit on 11/28 ... Scored a career-high-tying 31 points (2nd time) on 13-13 FT shooting to go along with a season-high four steals vs. L.A. Clippers on 11/20 ... Missed a total of 16 games: two from 4/11-4/13 with a sprained right ankle, eight straight games from 2/28 to 3/16, and six straight from $\frac{1}{4}-1/14$ due to a left knee sprain.

CAREER:

NBA: Has averaged 12.8 points on .426 FG and .389 3FG shooting over 109 games (76 starts) in two NBA seasons ... Owns two career 30+ scoring games and five career double-doubles ... Selected to the Sophomores team in the 2010 T-Mobile Rookie Challenge at NBA All-Star weekend in Dallas ... Participated in the 2010 Foot Locker Three-Point Contest at All-Star weekend in Dallas, finishing fourth ... Joined Knicks after playing four pro seasons in Italy ... 2009-10 (New York): Averaged 15.1 points (fourth on team), 4.9 rebounds and shot .423 (392-927) FG and .818 (251-307) FT over 33.9 minutes in 81 games (74 starts) ... Season Highs - Points: 31 (4/6 vs. Boston); Assists: 8 (4/2 at Golden State); Rebounds: 11 (twice) ... Played in teamhigh 81 games after back pain limited him to just 28 contests in rookie season ... Shot 186-488 (.381) 3FG, finishing second in the NBA in makes behind only Houston's Aaron Brooks (209) and recording the second-highest single-season total in Knicks franchise history (John Starks made 217 in 1994-95) ... Had 17 games with at least four 3FG makes, including five games with five, two games with six, one game with seven and one game with eight ... Ranked sixth among NBA sophomores in scoring (15.1) ... Led Knicks in scoring 12 times and rebounds four times ... Had 20 20+ scoring games, two 30+ scoring efforts and five double-doubles ... Scored 20+ points in a half five times during the season ... Logged 40+ minutes 18 times ... Poured in a career-high 31 points (10-15 FG) vs. Boston on 4/6 ... Had 29 points with a career-high eight assists at Golden State on 4/2 ... Scored 28 points (5-13 3FG) vs. Denver on 3/23, including 24 points in the second half alone ... Scored 1,000th career point on 3/6 vs. New Jersey ... Registered a career-high four blocks vs. Washington on 2/26 ... Scored five points for the Sophomore squad in the 2010 T-Mobile Rookie Challenge at the NBA All-Star weekend in Dallas ... Also finished fourth (tied) in Foot Locker Three-Point Contest and assisted on Nate Robinson's third career win in Sprite Slam Dunk competition ... Tallied 30 points (8-16 3FG) in overtime loss vs. Philadelphia on 10/31, tying a Knicks single-game record with 16 3FG attempts while falling one 3FG make shy of tying the single-game record for makes ... Only game missed was an injury-related DNP-CD due to a sore right forearm vs. Atlanta on 12/4. 2008-09 (New York): Lingering back pain limited rookie season to 28 games (two starts), averaging 6.1 points with .448 FG shooting over 14.7 minutes ... Also shot 32-72 (.444) 3FG and 26-27 (.963) FT ... Recorded six double-figure scoring games ... Made at least one three-pointer in 21 of his 28 games ... Scored a season-high 17 points vs. Atlanta on 3/4 ... DNP-CD nine times ... Missed 45 games due to back pain, including each of the last 16 games ... Underwent successful back surgery on 4/7 ... International Pro Experience (2004-08 in Italy): Appeared in 62 games (60 starts) in two seasons (2006-08) with Armani Jeans Milano of the Italian A-1 League, averaging 14.0 points on .452 FG and .363 3FG shooting ... Was named Euroleague's Rising Star in 2007-08 ... Scored a career-high 29 points vs. Siviglia during 2007-08 season ... Participated in 2007 Italian All-Star Game ... Signed with Armani Jeans Milano and played on loan with Edimes Pavia (Italian A-2 League) in 2005-06 ... Member of Italian U-18 National Team, helping lead Italy to a bronze medal at 2005 U-18 European Championships in Belgrade while averaging 10.6 points ... Made pro debut (at age 16) with Assigeco Casalpusterlengo of the Italian Serie B-1 League in 2004-05.

Danilo Gallinari / Denver Nuggets DATE TM @ OPP WL O P G GS			all FGA		FG3	EC33	EC36	5.00	E-M A	रूगा ९.	OPER	משמח	ספס	7 C M	PF	DO	OTT	ΠO	עזס	PTS	BBC
10/27/2010 NY @ TOR W F 1 1	MIN 33	3	9	FG% .333	FG3 2	5	FG3% .400	FT 4		1.000	OREB 0	6	6	AST 1	3	DQ 0	STL 1	то 0	BLK 1	12	PPG 12.0
10/29/2010 NY @ BOS .L - F 2 2 10/30/2010 NY v POR .L - F 3 3	12 15	0 2	6 9	.000	0	3	.000	2 0	2 0	1.000	0	3 0	3 0	1 0	3 0	0	0	1 0	0	2 4	7.0 6.0
11/04/2010 NY @ CHI W F 4 4	37	7	11	.636	4	4	1.000	6	6	1.000	2	4	6	1	2	0	2	1	1	24	10.5
11/05/2010 NY v WAS W F 5 5 11/07/2010 NY v PHI .L - F 6 6	33 33	6 4	13 11	.462 .364	4	9 6	.444	0 5	1 6	.000	2 1	2 5	4	2 1	1 1	0 0	0 1	1 0	2 0	16 15	11.6 12.2
11/09/2010 NY @ MIL .L - F 7 7	20	1	6	.167	0	2	.000	3		1.000	2	1	3	1	1	0	0	0	0	5	11.1
11/10/2010 NY v GS .L - F 8 8 11/12/2010 NY @ MIN .L - F 9 9	33 41	3 6	9 17	.333 .353	0 4	5 11	.000	9 9		1.000	1 2	6 2	7 4	3 0	5 4	0 0	2 0	3 1	0	15 25	11.6 13.1
11/12/2010 NI @ MIN .L - F 9 9 11/14/2010 NY v HOU .L - F 10 10	36	4	7	.571	0	1	.000	6	9	.667	1	3	4	1	3	0	2	1	0	14	13.2
11/16/2010 NY @ DEN .L - F 11 11	36	6 4	19 8	.316	2 3	10 5	.200 .600	7	8	.875 .941	3 0	7 4	10	3 0	4 1	0	0 0	1 0	1 0	21 27	13.9 15.0
11/17/2010 NY @ SAC W F 12 12 11/19/2010 NY @ GS W F 13 13	41 33	4	° 15	.467	3	5	.600	16 6		1.000	0	4	4 0	1	1	0	0	0	0	23	
11/20/2010 NY @ LAC W F 14 14	42	7	11	.636	4	6	.667	13		1.000	1	3	4	2	2	0	4	1	0		16.7
11/23/2010 NY V CHA W F 15 15 11/24/2010 NY @ CHA W F 16 16	40 36	3 2	7 9	.429	1 2	4 5	.250	8 3	8	1.000	2 1	4	6 7	4 1	2 3	0 0	2 1	3 2	1 0	15	16.6 16.1
11/27/2010 NY v ATL .L - F 17 17	23	2	6	.333	0	2	.000	0	0		0	3	3	1	0	0	0	0	0	4	15.4
11/28/2010 NY @ DET W. 2 F 18 18 11/30/2010 NY v NJ W F 19 19	52 37	7 3	12 11	.583 .273	4	9 6	.444 .333	2 5	2	1.000	3 0	6 6	9 6	4 1	4 2	0 0	0	2 1	1 0	20 13	15.7 15.5
12/03/2010 NY @ NO W F 20 20	31	5	12	.417	3	6	.500	0	0		0	1	1	3	2	0	1	0	1	13	15.4
12/05/2010 NY @ TOR W F 21 21 12/06/2010 NY v MIN W F 22 22	40 34	2 6	7 11	.286	2 2	6 5	.333	0 3	0 4	.750	0	4 2	4 2	5 1	1 2	0	1	0 1	0 0	6 17	15.0 15.0
12/08/2010 NY v TOR W F 23 23	38	5	13	.385	2	5	.400	8	9	.889	0	9	9	1	4	0	0	1	0	20	15.3
12/10/2010 NY @ WAS W F 24 24 12/12/2010 NY v DEN W F 25 25	38 33	3 4	5 11	.600 .364	1 2	1 6	1.000	9 6	9 7	1.000	1 0	4 3	5 3	3 2	2 4	0 0	1 0	1 0	1 1	16 16	15.3 15.3
12/12/2010 NI V DEN W F 25 25 12/15/2010 NY V BOS .L - F 26 26	43	8	14	.571	1	3	.333	3	6	.500	1	2	3	3	3	0	0	1	0	20	15.5
12/17/2010 NY V MIA .L - F 27 27	40	8	16	.500	4	8	.500	5	6	.833	0	4 2	4	1	3	0	0	1	1		15.9
12/18/2010 NY @ CLE .L 1 F 28 28 12/22/2010 NY v OKC W F 29 29	39 33	3 4	14 8	.214	1 2	10 4	.100	0 3	0 3	1.000	0 0	2	2 3	2 5	3 3	0 0	1 2	2 0	0	7 13	15.5 15.4
12/25/2010 NY v CHI W F 30 30	37	5	9	.556	3	4	.750	2	4	.500	0	4	4	2	0	0	2	5	0		15.4
12/28/2010 NY @ MIA .L - F 31 31 12/30/2010 NY @ ORL .L - F 32 32	38 41	5 2	12 5	.417	1 0	4 1	.250	2 6	2	1.000	1 3	3 4	4 7	3 0	2 3	0 0	0 1	0 3	1 1	13 10	15.4 15.2
01/02/2011 NY v IND W F 33 33	30	5	8	.625	0	1	.000	9	11	.818	2	3	5	1	0	0	0	0	0		15.3
01/04/2011 NY v SA W INA 01/07/2011 NY @ PHO W INA																					
01/09/2011 NY @ LAL .L - INA																					
01/11/2011 NY @ POR W INA 01/12/2011 NY @ UTA .L - INA																					
01/14/2011 NY V SAC .L - INA																					
01/17/2011 NY v PHO .L - F 34 34 01/19/2011 NY @ HOU .L - F 35 35	31 34	4 4	7 11	.571 .364	1 1	3 4	.333	8 2		.889 1.000	1 3	3 3	4 6	1 0	2 5	0 0	2 0	1 3	1 1		15.4 15.2
01/21/2011 NY @ SA .L - F 36 36	33	5	13	.385	0	3	.000	6		1.000	0	2	2	1	3	0	2	0	0	16	
01/22/2011 NY @ OKC .L - F 37 37	29	7 5	12 13	.583 .385	3	5 5	.600	6	7 8	.857	0	4	4	1 0	4 3	0 0	1 0	0 1	2 0	23 17	
01/24/2011 NY v WAS W F 38 38 01/27/2011 NY v MIA W F 39 39	36 31	5	15	.333	1 3	7	.200	6 7	10	.750 .700	2 2	2 2	4 4	2	2	0	0	2	0	20	15.5
01/28/2011 NY @ ATL .L - F 40 40	35	4	8	.500	2	4	.500	2		1.000	1	1	2	4	3	0	1	1	0	12	
01/30/2011 NY v DET W F 41 41 02/02/2011 NY v DAL .L - F 42 42	41 39	7 7	12 14	.583	4 1	7 5	.571	11 12		1.000	3 0	2 6	5 6	1 2	1 1	0 0	0 2	0 3	0 1	29 27	15.9 16.1
02/04/2011 NY @ PHI .L - F 43 43	39	4	12	.333	1	4	.250	9	9	1.000	2	11	13	0	3	0	1	3	0	18	16.2
02/06/2011 NY v PHI W F 44 44 02/09/2011 NY v LAC .L - F 45 45	31 41	3 3	6 13	.500 .231	0 1	3	.000	4 14		.667	0 1	3 4	3 5	5 2	4 3	0	0 1	1 4	0	10 21	16.0 16.1
02/11/2011 NY v LAL .L - F 46 46	38	4	15	.267	0	6	.000	6	6	1.000	2	4	6	2	3	0	1	4	0	14	16.1
02/12/2011 NY @ NJ W F 47 47 02/16/2011 NY v ATL W F 48 48	30 37	2 5	5 12	.400	1 3	2 8	.500	2 4		1.000	1 1	7 8	8 9	0 1	3 3	0 0	2 1	2 0	0	7 17	15.9 15.9
02/24/2011 DEN V BOS W F 49 49	20	1	6	.167	0	2	.000	0	0		0	4	4	0	0	Ő	2	1	3	2	15.6
02/25/2011 DEN @ POR .L 1 F 50 50 02/28/2011 DEN v ATL W INA	42	7	14	.500	1	5	.200	15	17	.882	2	7	9	2	2	0	0	1	1	30	15.9
03/02/2011 DEN V AIL W INA 03/02/2011 DEN V CHA W INA																					
03/03/2011 DEN @ UTA W INA																					
03/05/2011 DEN @ LAC .L - INA 03/10/2011 DEN @ PHO W INA																					
03/12/2011 DEN V DET W INA																					
03/14/2011 DEN @ NO W INA 03/16/2011 DEN @ ATL W INA																					
03/18/2011 DEN @ ORL .L 51 50	26	3		.429	1		.333	10		.909	3	3	6	1	5	0	1	2	1		15.9
03/19/2011 DEN @ MIA .L 52 50 03/21/2011 DEN v TOR W F 53 51	31 30	5 2	12 4	.417 .500	2 0	6 0	.333	11 5	12 6	.917 .833	0 1	2 6	2 7	1 2	2 0	0 0	0 0	3 3	0 1		16.1 15.9
03/23/2011 DEN v SA W F 54 52	26	3	7	.429	2	4	.500	5	8	.625	0	7	7	1	3	0	0	1	0	13	15.9
03/25/2011 DEN v WAS W F 55 53 03/30/2011 DEN v SAC W F 56 54	34 36	5 5	11 12	.455 .417	4 1	7 5	.571	3 6	5 8	.600 .750	0 1	1 8	1 9	2 2	2 0	0 0	1 3	1 3	0 0		15.9 15.9
04/01/2011 DEN @ SAC W F 57 55	30	4	13	.308	1	3	.333	0	0		0	4	4	3	3	0	0	4	0		15.8
04/03/2011 DEN @ LAL W F 58 56 04/05/2011 DEN V OKC .L - F 59 57	41 37	7 5	13 9	.538	3 3	6 4	.500	5	11 5	.455	1 0	6 6	7 6	3 1	0 5	0 0	3 0	2 2	0 1		15.9 15.9
04/05/2011 DEN V OKC .L - F 59 57 04/06/2011 DEN @ DAL W F 60 58	37	э З	9	.336	3	1	.000	4 4	5	.800	0	3	3	2	1	0	1	2	0		15.9
04/08/2011 DEN @ OKC .L - F 61 59	38	3	10	.300	1	5	.200	10	11	.909	3	6	9	2	2	0	2	0	2		15.9
04/09/2011 DEN v MIN W F 62 60 04/11/2011 DEN v GS W DNP	11	1	6	.167	1	3	.333	0	1	.000	0	2	2	0	2	0	0	1	0	ک	15.6
04/13/2011 DEN @ UTA .L - DNP	01.07	0.65	<i></i>		100	000	250	225	201	0.00		0.4.5	205	1.0.4		^			07	074	15 6
TOTALS 62 60	2104	265	640	.414	103	293	. 352	337	391	.862	59	∠46	305	104	144	0	51	83	27	970	15.6

#7 AL HARRINGTON

FORWARD

Height / Weight:	6-9 / 245
NBA Experience:	13 th season
Birthdate:	2/17/80 in Orange, NJ
High School:	St. Patrick High School (Elizabeth, NJ)
Drafted:	In the first round, No. 25 overall, by Indiana in 1998.
How Acquired:	Signed as a free agent on 7/15/10.
Contract Status:	Signed through the 2014-15 season.

2010-11:

PPG: 10.5 RPG: 4.5 APG: 1.4

10+PTS: 36 20+PTS: 6

Appeared in 73 games this season (starting three times), averaging 10.5 points, 4.5 rebounds and 1.4 assists in 22.8 minutes … Posted 12 points and four rebounds in 19 minutes vs. Minnesota on 4/9 … Scored six points in 12 minutes to reach 12,000 career points at L.A. Lakers on 4/3 … Poured in 27 points (8-12 FG, 5-6 3FG) in 28 minutes vs. San Antonio on 3/23 … Tallied 15 points, six rebounds and a season-high six assists in 22 minutes vs. Toronto on 3/21 … Tallied 18 points and eight rebounds at Golden State on 2/9 … Played a season-high 38 minutes at Detroit on 1/26 … Dished out a season-high-tying five assists (2nd time) vs. Phoenix on 1/11 … Posted 20 points, seven rebounds and two steals vs. New Orleans on 1/9 … Finished with 19 points (6-8 FG, 4-4 FT) and a season-high five assists at New York on 12/12 … Recorded a season-high 31 points (12-19 FG, 6-11 3FG), six rebounds and four assists at Golden State on 11/22 … Blocked a season-high two shots vs. New Jersey on 11/20 … Totaled 19 points (5-7 3FG), eight rebounds and four assists at Golden State on 11/22 … Blocked a season-high 10 rebounds at Houston on 10/30 … Inactive due to Inactive on 3/18 due to right Achilles tendon strain; Inactive on 1/30 and 1/31 due to left plantar fascia strain, missed four straight games from 12/28 to 1/3 due to a dislocated thumb.

CAREER:

NBA: Has played for five teams during his career - Indiana (two stints), Atlanta, Golden State, New York and Denver ... Logged more than a decade of NBA tenure prior to his 30th birthday in Feb. 2010 ... Owns career averages of 13.8 points, 5.8 rebounds and .449 FG shooting in 29.9 minutes per game over 728 career games (426 starts) ... Named Eastern Conference Player of the Week once (12/15/08) ... Has scored 10+ points 552 times, 20+ 195 times, 30+ 27 times and 40+ three times during his career ... Has grabbed 10+ rebounds in 101 games and owns 93 double-doubles during his career ... 2009-10 (New York): Over 72 games (15 starts), averaged 17.7 points (second best on team), 5.6 rebounds, 1.5 assists and shot .435 FG in 30.5 minutes per game ... His scoring average (17.7) was the third-best of 12-year career ... Ranked 32nd in the NBA in overall scoring (17.7), not to mention second in the league in bench scoring (17.6) behind Atlanta's Jamal Crawford (18.0) ... Ranked third in NBA in minutes (29.3) and eighth in rebounding (5.4) among players who came off the bench in 50+ games ... Recorded his fourth straight season with 100+ 3FG makes, while his 140 makes were the third-best of his career ... Appeared in 70+ games for fifth straight season and seventh time in last eight years ... Led Knicks in scoring 21 times, rebounds eight times, assists twice ... Had 26 games scoring 20+ points, six games with 30+ points and two games with 40+ points ... Had six double-doubles and five 20/10 games ... Played in 800th career game on 4/4 at L.A. Clippers ... Pulled down a season-best 17 rebounds on 3/29 at Utah ... Dished out a season-high six assists on 3/5 at Toronto ... Registered back-to-back 30-point games off the bench in late February, scoring 37 points at Washington on 2/26 and 31 points vs. Memphis on 2/27 ... Notched his second 40-point performance of the season as a reserve at Denver on 11/27, posting 41 points and 10 rebounds in 38 minutes ... Recorded 30 points (5-10 3FG) and nine rebounds off the bench vs. Boston on 11/22 ... Blocked his 200th career shot on 11/4 vs. Indiana ... Registered a career-high 42 points on 10/31 vs. Philadelphia, establishing a Knicks franchise record for points off the bench (since stat first charted in 1964-65) ... Missed a total of 10 games due to injury (two with a sore left calf, two with a sore left knee, one with a sore left ankle, five after undergoing season-ending arthroscopic right shoulder surgery on 4/8). 2008-09 (Golden State: New York): Over 73 games overall (56 starts) - 68 contests for Knicks, five for Warriors – averaged career-high 20.1 points (20th in NBA), 6.2 rebounds and shot .439 (532-1,212) FT over 34.9 minutes per game ... Shot .364 (171-470) 3FG, while his 171 makes set a new career-best ... Shot .793 (234-295) FT, the second-best percentage of career ... Scored a careerhigh 1,469 total points ... Had eight 30-plus scoring games (all with NY) and 10 double-doubles (nine with NY) ... Ranked 20th in NBA in scoring (20.1), seventh in three-pointers made (171) and 27th in steals per game (1.21) ... Improved his scoring average by 6.5 points (13.6 to 20.1) over the prior season for third-best jump among all NBA players in 2008-09 ... Led the Knicks in scoring 27 times, rebounds five times, assists twice ... Scored his 10,000th career point on 4/12 at Miami ... Named Eastern Conference Player of the Week on 12/15, after averaging 33.3 points and 8.3 rebounds in three games (2-1) ... Registered a season-high 39 points (15-16 FT) and a season-high 13 rebounds in a season-high 46 minutes, while setting career-highs for both FT makes and attempts at New Jersey on 12/10 ... Missed just one game due to injury with New York (3/20 due to a sore left Achilles) and six games with Golden State (low back strain) ... 2007-08 (Golden State): Averaged 13.6 points and 5.4 rebounds over 27.0 minutes in 81 games (59 starts) in lone full season with Golden State ... Shot 153-408 (.375) 3FG, while his 153 3FG makes represented the fifth-highest single-season mark in Warriors history ... Had 16 20+ scoring games and one 30+ game (season-high 38 points at Utah on 11/3) ... Had six double-doubles (season-best 14 rebounds vs. Rockets on 3/21) ... Led Warriors in scoring six times, rebounds seven times ... Missed one game for personal reasons (11/21 at Boston) ... 2006-07 (Indiana; Golden State): Split season between Pacers and Warriors, playing key role in Golden State's memorable late-season and Playoff runs ... Over a combined 78 games (all starts), averaged 16.5 points, 6.4 rebounds and .457 shooting over 32.8 minutes ... Shot 127-293 (.433) 3FG for his first career 100+ 3FG makes season, finishing eighth in NBA in three-point shooting. (.433) ... Played in 36 games for Indiana, 42 for Warriors ... Hauled in a career-high 18 rebounds vs. Milwaukee on 11/21 ... Averaged 17.0 points as a Warrior, second on team to Baron Davis (20.1) ... Had three 30+ scoring games and seven double-doubles (five with Warriors) ... Nailed a career-high seven 3FG makes (7-10) on 3/20 at Utah, finishing with 27 points ... 2005-06 (Atlanta): Second on Hawks in both scoring and rebounding, averaging 18.6 points (30th in NBA) and 6.9 rebounds over 36.6 minutes in 76 games (all starts) ... Recorded career highs in total minutes (2,782) and total rebounds (523) ... Had 32 20+ scoring games, four 30+ games and 16 double-doubles ... Led Hawks in scoring 32 times, rebounds 16 times ... Season-highs 35 points (twice), 12 rebounds (twice) ... Shot 6-6 3FG route to 35 points vs. New York on 12/16 ... Missed six games due to injuries (ankle, pectoral, hand) ... 2004-05 (Atlanta): In his first season in Atlanta, became a full-fledged starter and notched team-highs 17.5 points, 7.0 rebounds (career-high), 1.29 steals over 38.6 minutes (12th in NBA) in 66 games (all starts) ... Had 23 20+ scoring games, three 30+ games, and 12 double-doubles ... Led Hawks in scoring 21 times, rebounds 15 times ... Season-highs 37 points on 3/14 vs. Detroit, 17 rebounds on 1/22 vs. Boston ... Had career-high-tying nine assists three times ... Missed a total of 16 games due to injury, 15 (including season's last nine games) with right knee tendinitis ... 2003-04 (Indiana): In the final season of his first stint in Indiana, was runner-up to Dallas' Antawn

#7 AL HARRINGTON

CONT.

Jamison in balloting for NBA's 2004 Sixth Man of the Year award ... Over 79 games (15 starts, Pacers 12-3), averaged 13.3 points and 6.4 rebounds with .463 shooting over 30.9 minutes ... Third on Pacers in both scoring and rebounding ... Had 10 20+ scoring games and 12 double-doubles (11 as a reserve, second in NBA to Drew Gooden's 13 with Orlando) ... Season-highs 27 points vs. L.A. Lakers on 2/2, 14 rebounds vs. Seattle on 12/5 ... Led Pacers in scoring eight times, rebounds 14 times ... 2002-03 (Pacers): After suffering season-ending knee injury the year before, rebounded to play in all 82 games for first and only time of career (only Pacer to play in all 82) ... Over 82 contests (37 starts, Pacers 25-12), averaged 12.2 points and 6.2 rebounds over 30.1 minutes ... Had 13 20+ scoring games, two 30+ games and led Pacers in scoring nine times ... Had 10 double-doubles and led Pacers in rebounds 11 times ... Scored a season-high 40 points on 12/23 vs. Atlanta (15-25 FG, 2-2 3FG, 8-9 FT) ... Scored 33 points off the bench in 2OT loss at Washington on 1/4 ... Season-high 14 rebounds at Boston on 1/17 ... 2001-02 (Indiana): Established himself as one of game's top sixth men prior to suffering seasonending knee injury in January ... Over 44 games (one start), recorded 13.1 points, 6.3 rebounds and .475 shooting over 29.8 minutes ... Had six 20+ scoring games, with season-high 26 at Milwaukee on 12/15 ... Led Pacers in scoring five times, rebounds six times, and had five double-doubles ... Made only start of season on 11/13 vs. New Jersey, recording 16 points and 14 rebounds ... Season-high 16 rebounds vs. New Jersey on 12/29 ... Collected a career-high seven steals on 12/31 vs. Miami ... Season came to abrupt end when he suffered torn right anterior cruciate ligament on 1/23 at Boston ... Underwent knee surgery on 1/25 ... 2000-01 (Indiana): Saw first extended playing time of pro career, playing in 78 games (38 starts) with 7.5 points and 4.9 rebounds over 24.3 minutes ... Had eight double-doubles ... Led Pacers in scoring five times, rebounds 11 times ... Season-high 22 points in careerhigh 54 minutes in 3OT loss at Houston on 3/13 ... Season-best 16 rebounds vs. Kings on 3/18 ... Missed three games in November with sprained right ankle, one in February with sprained left foot ... 1999-2000 (Indiana): In 50 games off the bench, averaged 6.6 points and 3.2 rebounds over 17.1 minutes ... Season-high 19 points vs. Orlando on 11/11 ... Season-best eight rebounds, three times ... Hampered by back problems in season's second half, with three stints on Injured List ... Missed eight games in February with sprained lower back, 10 games in March with bruised gastroc muscle, then sat out regular season's final eight contests with sore back ... Underwent lower back surgery in summer 2000 ... 1998-99 (Indiana): At age 18, was NBA's youngest player during rookie season with Pacers ... Came off the bench in 21 games with 2.1 points and 1.9 rebounds over 7.6 minutes ... Made pro debut in season opener (2/5 vs. Washington) and became youngest player in Pacers history (18 years, 348 days) ... Scored a season-high eight points twice ... Grabbed a season-high six rebounds at New York on 3/30 ... DNP-CD 29 times.

PLAYOFFS:

Has appeared in 36 career playoff games with Indiana (25) and Golden State (11) ... **2007** (Golden State): Helped key the Warriors' headline-making Playoff run in 2007, averaging 10.2 points and 4.6 rebounds over 23.8 minutes per game in 11 appearances (five starts) against both Dallas and Utah ... Averaged 17.0 points in Conference Semifinals vs. Jazz, including 14-30 (.467) 3FG shooting ... Scored a postseason career-high 24 points in Game Four vs. Utah on 5/13 ... **2004** (Indiana): Appeared in all 16 Pacers playoff games (two starts), with 9.5 points and 6.4 rebounds over 26.7 minutes per game against Boston, Miami and Detroit as Indiana drove to the Eastern Conference Finals ... Led Pacers in rebounds four times in the playoffs, including three of four games in first-round sweep of the Celtics ... **2003** (Indiana): Came off the bench in all six games of the first-round playoff loss to Boston, averaging 3.0 points and 3.7 rebounds over 17.2 minutes per game ... **2002** (Indiana): After his season came to an abrupt end with a torn right anterior cruciate ligament on 1/23, he was not included on the Pacers' postseason roster for first-round loss to New Jersey ... **2001** (Indiana): Saw his first career postseason action when he came off the bench in three of the Pacers' four games in first-round loss to Philadelphia, averaging 1.7 points and 1.3 rebounds in 13.3 minutes per game ... **2000** (Indiana): Was left off the Pacers' playoff roster as Indiana went on to win the 2000 Eastern Conference title and lose to the L.A. Lakers in six games during the 2000 NBA Finals ... **1999** (Indiana): Left off Pacers' 1999 playoff roster

Al Harrington / Denver Nuggets DATE TM @ OPP WL O P G GS	MIN	FG		FG%	FG3		FG3%	FT		OREB		REB	AST	PF	DQ	STL	то	BLK	PTS PPG
10/27/2010 DEN v UTA W 1 0 10/29/2010 DEN @ NO .L 2 0 10/30/2010 DEN @ HOU W 3 0	24 25 29	4 4 10	11 9 24	.364 .444 .417	2 2 5	7 6 8	.286 .333 .625	0 1 3	1 .000 2 .500 3 1.000	1 0 4	6 1 6	7 1 10	2 1 1	5 5 2	0 0 0	0 1 1	3 2 0	1 0 0	10 10.0 11 10.5 28 16.3
11/03/2010 DEN V DAL .L 4 0 11/05/2010 DEN V LAC W 5 0	32 31	7	15 12	.467	1 2	4 6	.250	1 2	1 1.000 2 1.000	1	1 7	2	2	4	0	3 1	0 2	0	16 16.3 18 16.6
11/06/2010 DEN @ DAL W 6 0 11/08/2010 DEN @ CHI .L 7 0	34 32	5 4	14 13	.357	2 1	6 4	.333	2 1	2 1.000 2 .500	2 2	6 5	8 7	4 2	2	0 1	1 0	1 1	0	14 16.2 10 15.3
11/09/2010 DEN @ IND .L 8 0 11/11/2010 DEN v LAL W 9 0	21 23	2 3	6 8	.333 .375	2 1	2 5	1.000	3 0	4 .750 1 .000	0 1	2 7	2 8	1 2	2 5	0 0	0 1	0 2	0 0	9 14.5 7 13.7
11/15/2010 DEN @ PHO .L 10 0 11/16/2010 DEN v NY W 11 0	34 21	6 7	15 15	.400 .467	0 2	2 6	.000	2 6	3 .667 7 .857	2 0	3 4	5 4	4 1	3 6	0 1	2 0	1 0	0 0	14 13.7 22 14.5
11/18/2010 DEN @ POR .L 12 0 11/20/2010 DEN v NJ W 13 0	33 27	6 1	11 7	.545 .143	3 1	7 2	.429	2 0	2 1.000 0	0 2	3 5	3 7	1 1	4 4	0 0	1 0	5 1	0 2	17 14.7 3 13.8
11/22/2010 DEN @ GS W 14 0 11/26/2010 DEN v CHI W 15 0	34 22	7 2	13 6	.538 .333	5 1	7 4	.714	0 0	0 0	1 0	7 3	8 3	4 1	2 1	0 0	0 0	0 6	0 1	19 14.1 5 13.5
11/28/2010 DEN v PHO W 16 0 12/01/2010 DEN v MIL W 17 0	22 27	2 5	7 15	.286 .333	1 1	3 6	.333 .167	2 3	4 .500 4 .750	2 3	5 4	7 7	1 1	4 3	0 0	0 1	1 1	1 0	7 13.1 14 13.2
12/03/2010 DEN v LAC W 18 0 12/05/2010 DEN v MEM W 19 0	23 27	0 3	4 9	.000 .333	0 1	2 5	.000 .200	3 0	6 .500 0	0 1	6 4	6 5	1 1	3 4	0 0	1 0	1 3	0	3 12.6 7 12.3
12/07/2010 DEN @ CHA .L 20 0 12/08/2010 DEN @ BOS .L 21 0	20 32	2 3	8 10	.250 .300	1 1	4 7	.250 .143	2 0	2 1.000 0	1 0	2 8	3 8	1 1	2 5	0 0	2 1	0 6	0 0	7 12.1 7 11.8
12/10/2010 DEN @ TOR W 22 0 12/12/2010 DEN @ NY .L 23 0	36 26	12 6	19 8	.632 .750	6 3	11 5	.545 .600	1 4	1 1.000 4 1.000	0 0	6 1	6 1	3 5	1 3	0 0	0 0	5 2	0 0	31 12.7 19 13.0
12/14/2010 DEN v ORL W 24 0 12/16/2010 DEN v SA .L 25 0	29 20	4 4	10 9	.400 .444	4 3	10 6	.400	0 1	0 2 .500	0 0	7 0	7 0	3 1	2 2	0 0	0 0	0 0	0 0	12 12.9 12 12.9
12/18/2010 DEN v MIN W 26 0 12/22/2010 DEN @ SA .L 27 0	32 24	5 1	14 6	.357 .167	4 0	10 2	.400	1 0	2 .500 0	2 0	2 3	4 3	1 1	5 3	0 0	0 1	1 1	1 1	15 13.0 2 12.6
12/25/2010 DEN @ OKC .L 28 0 12/26/2010 DEN v PHI .L 29 0	22 4	3 1	5 2	.600 .500	3 1	4 2	.750	0 0	0	0 0	8 1	8 1	2 0	2 0	0 0	1 0	6 1	0	9 12.4 3 12.1
12/28/2010 DEN v POR W INA 12/29/2010 DEN @ MIN W INA																			
01/01/2011 DEN v SAC W INA 01/03/2011 DEN v HOU W INA	1.0	-	-	140	-	2	222	0	0	-		-	0	-	<u>_</u>	0	0	0	2 11 0
01/05/2011 DEN @ LAC .L 30 0 01/06/2011 DEN @ SAC .L 31 0	19 31	1 5	7 11	.143	1 3	3 7	.333	0 2	0 2 1.000	1	4	5	0 2	5	0	0	2 3	0	3 11.8 15 11.9
01/09/2011 DEN v NO .L 32 0 01/11/2011 DEN v PHO W 33 0 01/13/2011 DEN v MIA W 34 0	31 20	7 3 4	13 9 9	.538	2	4	.500	4	5 .800 3 1.000 0	4 1 1	3 3 5	7 4	0 5 2	3 2 3	0 0 0	2	0 1 1	0 0 0	20 12.2 10 12.1 10 12.0
01/15/2011 DEN v CLE W 35 0	21 22 23	4 6 6	11 13	.444 .545 .462	2 4 4	6 6 8	.333 .667 .500	0 0 2	0 2 1.000	0	5 6 4	6 6 4	2 0 0	1 5	0	0 1 1	1 2 1	1 0	10 12.0 16 12.1 18 12.3
01/16/2011 DEN @ SA .L 36 0 01/19/2011 DEN v OKC W 37 0 01/21/2011 DEN v LAL .L 38 0	23 21 17	3	7	.429	4 3 1	5	.600	0	0	0	4 2 4	4 2 4	0	2 1	0	0	2 1	0	9 12.2 5 12.0
01/23/2011 DEN V IAL .L 30 0 01/23/2011 DEN V IND W 39 0 01/25/2011 DEN @ WAS W 40 0	24 27	2 7 7	11 12	.636	1 6	2	.500	1 1	1 1.000 2 .500	1 1	4	- 5 5	4	2	0	1 2	2	1 0	16 12.1 21 12.4
01/26/2011 DEN @ DET W F 41 1 01/28/2011 DEN @ CLE W 42 1	38 26	4	13	.308	2 0	9 4	.222	0	0 4 .500	0	7	7 6	2	3	0	1	1	0	10 12.3 2 12.0
01/30/2011 DEN @ PHI .L - INA 01/31/2011 DEN @ NJ .L - INA	20	0	0		0	-		-		2	-	0	0	0	0	0	-	0	2 22.0
02/02/2011 DEN V POR W 43 1 02/04/2011 DEN V UTA .L 44 1	22 18	3 1	5 7	.600	1 1	3 5	.333	0 0	0	0 2	9 2	9 4	1 0	5 3	0	2 0	1 1	0	7 11.9 3 11.7
02/05/2011 DEN @ MIN W 45 1 02/07/2011 DEN v HOU .L - C 46 2	24 34	4 4	11 12	.364	0	4 4	.000	0	0 2 1.000	1	6 5	7	0	1 5	0	1 0	1 2	0	8 11.6 10 11.6
02/09/2011 DEN @ GS .L 47 2 02/10/2011 DEN v DAL W 48 2	21 19	7 1	15 3	.467	2 0	6 1	.333	2 0	5.400	6 2	2 3	8 5	1	2	0	1 0	2 3	0	18 11.7 2 11.5
02/13/2011 DEN @ MEM .L 49 2 02/14/2011 DEN @ HOU .L 50 2	14 21	2 4	5 11	.400 .364	1 1	4 6	.250	0 3	0 3 1.000	1 0	3 2	4 2	0 1	4 3	0 0	0 0	1 2	0 0	5 11.4 12 11.4
02/16/2011 DEN @ MIL W 51 2 02/22/2011 DEN v MEM W 52 2	17 23	3 3	5 4	.600 .750	0 1	2 1	.000 1.000	1 0	2 .500 0	0 1	5 2	5 3	1 3	1 6	0 1	0 0	0 1	0 0	7 11.3 7 11.3
02/24/2011 DEN v BOS W 53 2 02/25/2011 DEN @ POR .L 1 - 54 2	16 15	2 2	7 5	.286 .400	0 0	3 0	.000	1 0	2 .500 0	2 0	2 3	4 3	0 0	2 1	0 0	0 0	2 0	0 0	5 11.1 4 11.0
02/28/2011 DEN v ATL W 55 2 03/02/2011 DEN v CHA W 56 2	8 15	1 3	4 3	.250 1.000	0 2		.000 1.000	1 0	2 .500 0	2 1	1 2	3 3	0 1	0 0	0 0	0 0	0 1	0 0	3 10.9 8 10.8
03/03/2011 DEN @ UTA W 57 2 03/05/2011 DEN @ LAC .L 58 2	16 18	1 0	3 8	.333	0 0	2 4	.000	0 0	0	0 2	3 2	3 4	0 0	0 3	0 0	0 0	1 2	0	2 10.6 0 10.5
03/10/2011 DEN @ PHO W 59 2 03/12/2011 DEN v DET W 60 2	17 17	3 4	6 7	.500 .571	0 1	1 4	.000	0 1	0 1 1.000	1 2	3 0	4 2	0 1	3 0	0 0	1 0	1 0	0 0	6 10.4 10 10.4
03/14/2011 DEN @ NO W 61 2 03/16/2011 DEN @ ATL W 62 2	12 13	0 4	5 6	.000 .667	0 1	2 2	.000	0 0	0	0 2	2 2	2 4	0 0	1 1	0 0	0 0	4 0	0 0	0 10.2 9 10.2
03/18/2011 DEN @ ORL .L - INA 03/19/2011 DEN @ MIA .L - DNP		_					=												
03/21/2011 DEN v TOR W 63 2 03/23/2011 DEN v SA W 64 2	22 28	5	12	.455	25	4	.500	3	3 1.000 9 .667	3	3	6 3	6 2	1 2	0	2	0	0	15 10.3 27 10.5
03/25/2011 DEN v WAS W 65 2 03/30/2011 DEN v SAC W 66 2	21 22	8 7	16 19	.500	1	6 5	.167	0	0 2 .000	2	1 0	3	1	1 4	0	1	1 2	0	17 10.6 15 10.7
04/01/2011 DEN @ SAC W 67 2 04/03/2011 DEN @ LAL W 68 2 04/05/2011 DEN # 0KC L = 60 2	12 12	1 2 2	3	.333	0	1 3 3	.000	0	0 2 .500	0	0 0 2	0	2	1 3	0	1	0 2 1	0	2 10.6 6 10.5
04/05/2011 DEN v OKC .L 69 2 04/06/2011 DEN @ DAL W 70 2 04/08/2011 DEN @ OKC .L 71 2	15 19 13	2 4 3	5 9 8	.400 .444 .375	2 2 2	3 5 5	.667 .400 .400	0 0 0	0 0 0	0 1 2	2 3 1	2 4 3	1 0 0	3 1 6	0 0 1	0 0 0	1 2 1	0 0 0	6 10.4 10 10.4 8 10.4
04/09/2011 DEN V MIN W 72 2 04/11/2011 DEN V GS W DNP	19	4	o 9	.444	0	4	.000	4	4 1.000	0	4	4	3	1	0	0	1	0	12 10.4
04/13/2011 DEN @ UTA .L - F 73 3	34 1665			.286 . 416	1 117		.167	6 86	6 1.000 117 .735	1 76	5 256	6 332	3 101	1 202	0 4	1 39	1 106	0 10	15 10.5 765 10.5
						•				. •					-				

#41 KOSTA KOUFOS

CENTER

Height / Weight:	7-0 / 265
NBA Experience:	3 rd season
Birthdate:	2/24/89 in Canton, OH
High School:	GlenOak High School (Canton, OH)
College:	Ohio State
Drafted:	In the first round, No. 23 overall, by Utah in 2008.
How Acquired:	By trade from Minnesota in a 13-player, three-team deal on 2/22/11.
Contract Status:	Signed through the 2011-12 season.

2010-11 (Minnesota; Denver):

(TOT)	PPG: 3.2	RPG: 2.6	MPG: 8.7
(DEN)	PPG: 4.9	RPG: 2.8	APG: 2.8

Appeared in 50 games (two starts), averaging 3.2 points and 2.6 rebounds in 8.7 minutes … In 11 games with Denver, averaged 4.9 points and 2.8 rebounds in 8.9 minutes … Scored a career-high tying 18 points to go with nine boards in 19 minutes vs. Golden State on 4/11 … Posted 11 points and six rebounds in 17 minutes vs. Minnesota on 4/9 … Scored four points and grabbed two rebounds in five minutes at Phoenix on 3/10 … DNP-CD at L.A. Clippers on 3/5 … DNP-CD at Utah on 3/3 … Made his Nuggets debut vs. Charlotte on 3/2, notching two points and three rebounds in seven minutes vs. Charlotte on 3/2 … Acquired from Minnesota on 2/22 as a part of an 13-player trade involving Denver, New York and Minnesota … Appeared in 39 games (one start) with the Timberwolves this season, averaging 2.7 ppg, 2.5 rpg and 0.51 bpg in 8.6 mpg … Grabbed 10+ rebounds twice with Minnesota … Pitched in three points and three rebounds in five minutes vs. Portland on 2/14 … Had two points and a rebound in eight minutes vs. Philadelphia on 2/14 … Tallied a then season-high nine points, six rebounds and a season-high-tying three blocks (2nd time) in 16 minutes at Indiana on 2/11 … Collected 10 rebounds and three blocks at Denver on 12/18 … Pulled down a career-high 11 rebounds to go along with six points at Portland on 12/17.

CAREER:

NBA: Has scored in double figures seven times and has one double-digit rebounding game to his credit ... **2009-10 (Utah):** Appeared in 36 games for the Utah Jazz, averaging 1.5 points and 1.3 rebounds in 4.5 minutes per game ... Scored a season-high six points three times, most recently at New Orleans on 4/9 ... Played a season-high 13 minutes and grabbed a season-high eight rebounds (including five offensive) vs. L.A. Clippers on 10/30 ... Assigned to the Utah Flash of NBA D-League on two occasions (1/25-1/28 and 3/8-3/22) ... Appeared in five games for the Flash, averaging 19.4 points and 9.8 rebounds. **2008-09 (Utah):** Appeared in 48 games with the Jazz, averaging 4.7 points and 2.9 rebounds in 11.8 minutes per game ... Scored double-digit points seven times, including a career-high 18 points in 29 minutes vs. Dallas on 12/26 ... Made his NBA debut on 11/1 vs. the L.A. Clippers, playing five minutes ... Scored his first NBA points on 11/11, finishing with six points and five rebounds at Philadelphia ... Grabbed a career-high 10 rebounds and blocked a career-best six shots vs. Charlotte on 11/14 ... Assigned to the Utah Flash of the NBA D-League on 3/25 and appeared in 10 games for the Flash, averaging 16.7 points, 8.4 rebounds and 2.6 blocks.

Kosta Koufos / Denver Nuggets (DATE TM @ OPP WL O P G		es with MIN	all FG	team FGA		FG3	FG3A	FG3%	FT	FTA	FT%	OREB	DREB	REB	AST	PF	DQ	STL	то	BLK	PTS	PPG
10/27/2010 MIN v SAC .L 1	0	8	2	3	.667	0	0		0	0		0	2	2	0	1	0	0	0	0	4	4.0
10/29/2010 MIN v MIL W 2 10/30/2010 MIN @ MEM .L 3	0	9 6	2 1	3 2	.667 .500	0	0		0	0		0 1	2 0	2 1	0	3 1	0	0	1 1	2 0	4 2	4.0 3.3
11/02/2010 MIN @ MIA .L 4	Ő	11	1		1.000	Ő	0		0	1	.000	1	2	3	0	2	Ő	0	0	1	2	3.0
11/03/2010 MIN @ ORL .L 5	0	16	2	5	.400	0	0		0	0		1	1	2	1	2	0	0	1	0	4	3.2
11/05/2010 MIN v ATL .L - DNP 11/07/2010 MIN @ HOU .L 6	0	14	1	4	.250	0	0		1	2	.500	3	3	6	0	2	0	1	1	0	3	3.2
11/09/2010 MIN @ LAL .L 7		9	2	4	.500	Ő	0		0	0		1	0	1	0	0	Ő	Ō	1	0	4	3.3
11/10/2010 MIN @ SAC W DNP			_							_			_			_	_		_			
11/12/2010 MIN v NY W 8 11/14/2010 MIN @ ATL .L 9	0	3	0 2	1 4	.000	0	0		0	0		0 1	0 1	0 2	0	0 1	0	0 1	0	0	0 4	2.9 3.0
11/15/2010 MIN @ CHA .L 10	Ő	1	0	1	.000	0	1	.000	0	Ő		0	0	0	0	0	Ő	0	Ő	0	0	2.7
11/17/2010 MIN v LAC W 11	0	5	0	1	.000	0	0		0	0		0	1	1	0	2	0	0	1	0	0	2.5
11/19/2010 MIN v LAL .L 12 11/22/2010 MIN @ OKC .L 13	0	7	1 0	3 0	.333	0	0		0	0		1 0	0	1	0 0	2 0	0	0	1 0	0	2 0	2.4 2.2
11/22/2010 MIN & ORC .L 13 11/24/2010 MIN v SA .L 1 - 14	0	6	1		1.000	0	0		1	2	.500	2	0	2	0	2	0	1	0	0	3	2.2
11/27/2010 MIN v GS .L 15	0	2	0	1	.000	0	0		0	0		0	0	0	0	0	0	0	1	0	0	2.1
12/01/2010 MIN @ DAL .L 16 12/03/2010 MIN @ SA .L 17	0	2 15	1 3	1 8	1.000	0	0 1	.000	3 0	3	1.000	1 4	0 4	1 8	0	0 1	0	0 1	1 1	0 1	5 6	2.3 2.5
12/03/2010 MIN v CLE W 18	0	10	1	2	.500	0	0		0	0		0	1	1	0	2	0	0	0	1	2	2.5
12/06/2010 MIN @ NY .L - DNP																						
12/08/2010 MIN v OKC .L 19	0	3	0	0		0	0		0	0		0	0	0	0	0	0	0	0	0	0	2.4
12/10/2010 MIN V DET W DNP 12/11/2010 MIN @ CHI .L 20	0	7	0	0		0	0		2	2	1.000	0	0	0	0	2	0	0	2	1	2	2.4
12/14/2010 MIN @ GS .L - INA																						
12/15/2010 MIN @ PHO .L - INA	0	0.5	2	0	222	0	0		0	~		-			-	-	~	0	~	1	6	0 5
12/17/2010 MIN @ POR .L 21 12/18/2010 MIN @ DEN .L - C 22	0 1	25 21	3 2	9 5	.333	0	0		0	0		7 1	4 9	11 10	1 1	5 5	0	0	0 1	1 3	6 4	2.5 2.6
12/20/2010 MIN @ LAC .L 23	1	23	4	9	.444	0	0		Õ	0		2	2	4	1	2	0	2	1	õ	8	2.8
12/22/2010 MIN v UTA .L 24	1	8	0	3	.000	0	0		0	0		1	1	2	1	1	0	0	1	1	0	2.7
12/26/2010 MIN @ CLE W 25 12/27/2010 MIN v NO W 26	1 1	12 1	1	3 1	.333	0	0		0	0		1 0	3 0	4 0	1 0	1 0	0	0	1	0	2 0	2.7 2.6
12/29/2010 MIN V DEN .L 27	1	3	0		.000	0	0		1	2	.500	2	0	2	0	0	0	0	0	0	1	2.5
01/01/2011 MIN v NJ W 28	1	8	2		1.000	0	0		1	2	.500	1	3	4	0	2	0	1	0	1	5	2.6
01/03/2011 MIN @ BOS .L 29 01/05/2011 MIN v CHA .L 1 - 30	1	3 14	1 1	2 3	.500	0	0		0	0		1	0 6	1 6	0 1	0 1	0	0	1 2	0 1	2 2	2.6 2.6
01/07/2011 MIN V CHA .L 1 - 30 01/07/2011 MIN V POR .L 31	1	13	3	5	.600	0	0		0	2	.000	1	1	2	0	2	0	0	1	0	6	2.0
01/09/2011 MIN @ SA .L - INA																						
01/11/2011 MIN v SA .L - INA																						
01/13/2011 MIN v WAS W DNP 01/15/2011 MIN v ORL .L - DNP																						
01/17/2011 MIN @ POR .L - DNP																						
01/19/2011 MIN @ LAC .L 32	1	9	0	0		0	0		1	2	.500	1	1	2	0	2	0	1	1	0	1	2.6
01/24/2011 MIN v HOU .L - INA 01/26/2011 MIN v OKC .L 1 INA																						
01/28/2011 MIN @ UTA .L - INA																						
01/29/2011 MIN v TOR W INA																						
02/02/2011 MIN v MEM .L 33 02/04/2011 MIN @ TOR .L 34	1 1	3 4	0	0		0	0 0		0	0		0	1 0	1	0	0 2	0	0	0	1 0	0	2.5 2.5
02/05/2011 MIN v DEN .L - DNP	Ŧ	7	0	0		0	0		0	0		0	0	0	0	2	0	0	0	0	0	2.5
02/07/2011 MIN @ NO W 35	1	1	0	0		0	0		0	0		0	0	0	0	0	0	0	0	0	0	2.4
02/08/2011 MIN @ HOU W 36 02/11/2011 MIN @ IND .L 37	1 1	19 16	4 4	7 5	.571 .800	0	0		0 1	2 2	.000	3 3	2 3	5 6	0	2 1	0	0	1 2	2 3	8 9	2.6 2.7
02/12/2011 MIN v PHI .L 38	1	10	1	3	.333	0	0		0	0	. 500	1	0	1	0	0	0	0	0	0	2	2.7
02/14/2011 MIN v POR .L 39	1	5	1	3	.333	0	0		1	2	.500	1	2	3	0	1	0	0	1	1	3	2.7
02/16/2011 MIN v LAC .L - DNP 02/22/2011 MIN @ MIL .L - INA																						
02/22/2011 MIN & MIL .L - INA 02/24/2011 DEN v BOS W INA																						
02/25/2011 DEN @ POR .L 1 DNP																						
02/28/2011 DEN v ATL W DNP	1	7	1	2	.500	0	0		0	0		1	2	3	0	0	0	0	0	0	2	2.7
03/02/2011 DEN v CHA W 40 03/03/2011 DEN @ UTA W DNP	T	/	T	2	. 500	0	0		0	0		T	2	3	0	0	0	0	0	0	2	2.1
03/05/2011 DEN @ LAC .L - DNP																						
03/10/2011 DEN @ PHO W 41 03/12/2011 DEN V DET W 42		5 4	1 0	2 1	.500	0	0		2 1		1.000	2 0	0	2 0	0	1	0	1	0	2	4 1	2.7
03/12/2011 DEN V DET W 42 03/14/2011 DEN @ NO W DNP	T	4	0	Ţ	.000	0	0		T	2	.500	0	U	0	0	Ţ	0	0	U	0	T	2.7
03/16/2011 DEN @ ATL W 43	1	1	0	0		0	0		0	0		0	1	1	0	0	0	0	0	0	0	2.6
03/18/2011 DEN @ ORL .L - DNP																						
03/19/2011 DEN @ MIA .L - DNP 03/21/2011 DEN v TOR W 44	1	9	0	5	.000	0	0		0	0		1	2	3	0	0	0	0	0	2	0	2.6
03/23/2011 DEN v SA W DNP	-	-	Ŭ	0		0	0		0	0		-	-	Ŭ	0		Ŭ	0	Ŭ	-		
	1	4	0	3	.000	0	0		2	2	1.000	0	1	1	0	0	0	0	0	1	2	2.6
03/30/2011 DEN v SAC W DNP 04/01/2011 DEN @ SAC W INA																						
04/03/2011 DEN @ LAL W DNP																						
04/05/2011 DEN v OKC .L 46	1	3	0	2	.000	0	0		0	0		0	0	0	0	0	0	0	0	0	0	2.5
04/06/2011 DEN @ DAL W DNP 04/08/2011 DEN @ OKC .L - 47	1	3	1	2	.500	0	0		0	0		1	1	2	0	0	0	0	0	0	2	2.5
04/09/2011 DEN V MIN W 48	1	17	5	6	.833	0	0		1	6	.167	3	3	6	0	3	0	0	2	0	11	2.7
04/11/2011 DEN v GS W 49	1	19	6	8	.750	0	0		6	7	.857	3	6	9	0	1	0	1	0	0	18	3.0
04/13/2011 DEN @ UTA .L - C 50 TOTALS 50	2 2	27 434	7 68	11 150	.636 . 453	0 0	0 2	.000	0 24	0 43	. 558	4 57	2 73	6 130	0 7	3 59	0 0	0 10	4 31	0 25	14 160	3.2 3.2

#3 TY LAWSON

Height / Weight:	5-11 / 195
NBA Experience:	2 nd season
Birthdate:	11/3/87 in Clinton, MD
High School:	Bishop McNamara (MD); Oak Hill Academy (VA)
College:	University of North Carolina
Drafted:	In the first round, No. 18 overall, by Minnesota in 2009.
How Acquired:	By trade from Minnesota in exchange for a future first round draft pick on 6/25/09.
Contract Status:	Signed through the 2012-13 season.

2010-11:

PPG: 11.7	RPG: 2.6	APG: 4.7	SPG: 1.0	MPG: 26.3
10+PTS: 44	20+PTS: 11			

Appeared in 80 games (31 starts), averaging 11.7 points, 4.7 assists, and 1.00 steals in 26.3 minutes ... Started 31 games, averaging 14.6 points, 6.7 assists, 3.5 rebounds and 1.35 steals in 32.1 minutes ... Totaled 14 points, nine assists and six boards in 37 minutes vs. Golden State on 4/11 ... Poured in a career-high 37 points (career-high 10 threes) to go with a career-high tying seven rebounds and six assists in 31 minutes vs. Minnesota on 4/9 ... Recorded 28 points and five assists in 37 minutes vs. Oklahoma City on 4/5 ... Tallied 12 points, five rebounds and seven assists in 30 minutes vs. San Antonio on 3/23 ... Registered 23 points, eight assists and four rebounds in 31 minutes vs. Toronto on 3/21 ... Recorded 16 points, a career-high tying seven rebounds and six assists in a career-high 44 minutes at Miami on 3/19 ... Posted nine points, 10 assists and three steals in 26 minutes at Atlanta on 3/16 ... Registered 23 points and 10 assists in 36 minutes at New Orleans on 3/14 ... Tallied 15 points, a career-high tying 11 assists and four steals in 38 minutes vs. Detroit on 3/12 ... Recorded 20 points, a career-high 11 assists and four steals in 36 minutes at Phoenix on 3/10 ... Posted 11 points and eight assists in 33 minutes at L.A. Clippers on 3/5 ... Notched 23 points (7-13 FG, 2-4 3FG, 7-8 FT), six rebounds and five assists in 34 minutes at Utah on 3/3 ... Registered his first career double-double with 14 points, 10 assists (2nd time) and two rebounds in 28 minutes vs. Charlotte on 3/2 ... Dished out 10 assists vs. Boston on 2/24 ... Posted 21 points (8-15 FG), seven assists, a career-high six steals and five rebounds in a career-high 39 minutes vs. Memphis on 2/22 ... Grabbed a career-high seven rebounds at Golden State on 2/9 ... Notched 19 points (7-10 FT), six rebounds and five assists vs. Houston on 2/7 ... Placed on the Inactive List due to a left knee strain at Minnesota on 2/5 (second game missed this season, first time being inactive) ... Scored his 1,000th career point vs. Indiana on 1/23 ... Totaled 16 points (4-5 FG, 7-8 FT), six rebounds and five assists vs. Phoenix on 1/11 ... Posted 19 points and five assists at Oklahoma City on 12/25 ... Notched 22 points (8-12 FG) at San Antonio on 12/22 ... Totaled 23 points (8-16 FG, 6-7 FT), nine assists, four rebounds and three steals vs. Minnesota on 12/18 ... Posted 18 points (6-7 FG, 6-7 FT) at New York on 12/12 ... Registered 24 points (9-14 FG, 6-7 FT), seven assists and three steals at Boston on 12/8 ... Totaled 17 points (7-14 FG, 3-6 3FG) vs. Chicago on 11/26 ... Pitched in 17 points and five assists vs. L.A. Lakers in 11/11 ... Scored 19 points at Indiana on 11/9 ... Dished out nine assists vs. Dallas on 11/3.

CAREER:

NBA: Appeared in 65 games (eight starts), averaging 8.3 points, 3.1 assists, 1.9 rebounds and 0.74 steals in 20.2 minutes ... In his eight starts, averaged 17.0 points, 5.9 assists, 2.9 rebounds and 1.13 steals ... Notched 10+ points on 25 occasions, including five games with at least 20 points ... Among rookies, ranked 16th in the NBA in scoring (8.3), eighth in assists (3.1) and fourth in FG percentage (.515) ... He also ranked second among NBA rookies and 29th among all NBA players in assists-to-turnover ratio (2.48-to-1) ... One of only five rookies in the NBA to average 20+ minutes per game for a team with a winning record in 2009-10 ... Registered a career-high 25 points (8-13 FG, 8-11 FT), four rebounds and four assists at Utah on 2/6 ... Notched 21 points (8-12 FG, 3-5 3FG) and eight assists as a starter vs. Golden State on 1/5 ... Finished with 23 points and a career-high-tying nine assists (2nd time) vs. Philadelphia on 1/3 ... Posted 23 points, nine assists and a career-high three steals in a career-high-tying 38 minutes (2nd time) at Utah on 1/2 ... With 23 points on 11/4, he became the first Nuggets rookie to score 20+ points in a regular-season game since Yakhouba Diawara had 23 vs. Philadelphia on 1/2/06 ... His 17 points and six assists on 10/28 were the most points for a Nuggets rookie in his debut since Bobby Jackson vs. San Antonio on 10/31/97 (27) and the most assists since Jalen Rose vs. Minnesota on 11/4/94 (6) ... Missed 10 games (3/1-3/18) due to left shoulder contusion (Inactive twice) and three games (1/8-1/11) due to a left ankle sprain (Inactive twice) ... DNP-CD four times.

PLAYOFFS:

Has appeared in six career playoff games, all with Denver ... **2010 (Denver):** Appeared in all six games of Denver's first-round playoff series against Utah, averaging 7.8 points, 2.7 assists and 1.3 rebounds in 19.7 minutes ... Scored 11 points and handed out six assists in his playoff debut in Game 1 ... Registered 10 points and three assists in Game 6.

Ty Lawson / Denver Nuggets																			
DATE TM @ OPP WL O P G GS		G FGA	FG%	FG3		FG3%			OREB		REB	AST	PF	DQ	STL	то	BLK	PTS	PPG
10/27/2010 DEN V UTA W 1 0 10/29/2010 DEN @ NO .L 2 0	24 17	3 6 2 5	.500	0		.000	4 0	4 1.00 2 .00		0	0 3	4 1	4 0	0	2 2	1 2	0	10 4	10.0 7.0
10/30/2010 DEN @ HOU W 3 0	20	2 7	.286	0	2	.000	0	0	- 1	2	3	3	3	0	0	4	0	4	6.0
11/03/2010 DEN V DAL .L 4 0 11/05/2010 DEN V LAC W 5 0	28 20	4 9 4 8	.444 .500	0		.000	1 0	3 .33 1 .00			2 2	9 3	3 2	0 0	0 0	1 0	0	9 8	6.8 7.0
11/06/2010 DEN @ DAL W 6 0	25	4 11	.364	1		.333	1	2 .50		0	1	5	1	0	3	2	0	10	7.5
11/08/2010 DEN @ CHI .L 7 0	21	0 2	.000	0		.000	1	2.50			2	3	1	0	0	2	0	1	6.6
11/09/2010 DEN @ IND .L 8 0 11/11/2010 DEN v LAL W 9 0	28 23	8 14 5 10	.571	1 1		.500	2 6	2 1.00 8 .75		2 1	3 2	3 5	2 0	0	0	0 1	0	19 17	8.1 9.1
11/15/2010 DEN @ PHO .L 10 0	27	4 10	.400	1		.333	0	2 .00		1	1	3	1	0	0	0	0	9	9.1
11/16/2010 DEN V NY W 11 0 11/18/2010 DEN @ POR .L 12 0	24 21	3 8 0 4	.375	0		.000	0 1	4 .00 2 .50		3 1	4 2	3 5	1 2	0 0	0	1 2	1 0	6 1	8.8 8.2
11/20/2010 DEN V NJ W 13 0	20	6 8	.750	3		.750	0	0		1	1	3	1	0	0	0	0	15	8.7
11/22/2010 DEN @ GS W G 14 1	33	5 8	.625	2		.667	2	2 1.00		4	4	5	3	0	0	3	0	14	9.1
11/26/2010 DEN V CHI W G 15 2 11/28/2010 DEN V PHO W 16 2	34 27	7 14 4 7	.500	3 2		.500	0 5	0 6 .83	0	1 1	1 2	3 7	1 2	0 0	1 0	4 0	0 0	17 15	9.6 9.9
12/01/2010 DEN v MIL W 17 2	19	0 3	.000	0		.000	0	2 .00			1	1	0	0	0	0	0	0	9.4
12/03/2010 DEN v LAC W 18 2 12/05/2010 DEN v MEM W 19 2	16 17	4 6 0 2	.667	3 0		.750	0 1	0 2 .50	-	1 4	2 4	2 6	1 2	0 0	3 0	3 1	0 0	11 1	9.4 9.0
12/05/2010 DEN V MEM W 19 2 12/07/2010 DEN @ CHA .L 20 2	19	2 4	.500	0		.000	0	2 .50			4	5	2	0	1	1	0	4	9.0 8.8
12/08/2010 DEN @ BOS .L 21 2	34	9 14	.643	0		.000	6	7.85		2	2	7	2	0	3	3	0	24	9.5
12/10/2010 DEN @ TOR W 22 2 12/12/2010 DEN @ NY .L 23 2	19 29	3 6 6 7	.500 .857	1 0	2 0	.500	1 6	1 1.00 7 .85		1 2	2 4	3 2	0 2	0 0	0 0	2 0	0	8 18	9.4 9.8
12/14/2010 DEN V ORL W G 24 3	34	6 12	.500	1		.250	3	3 1.00		3	3	6	2	Ő	1	2	0	16	10.0
12/16/2010 DEN v SA .L - G 25 4	38	6 10 0 16	.600	1		.500	2	2 1.00		2	3	7	0	0	0	1	0	15	10.2
12/18/2010 DEN V MIN W G 26 5 12/22/2010 DEN @ SA .L 27 5	35 28	8 16 8 12	.500 .667	1 2		.500	6 4	7 .85 5 .80		2 2	4 3	9 2	0 3	0 0	3 0	0 2	0	23 22	10.7
12/25/2010 DEN @ OKC .L 28 5	33	7 13	.538	2	5	.400	3	4.75	0 0	0	0	5	1	0	1	4	0	19	11.4
12/26/2010 DEN V PHI .L 29 5 12/28/2010 DEN V POR W 30 5	33 22	4 12 1 7	.333	1		.333	5 0	6.83		0	3 1	4	3 1	0 0	0 1	3 3	0 1	14 2	11.5 11.2
12/29/2010 DEN @ MIN W 31 5	33	7 15	.467	0		.000	5	7.71	0	4	5	5	3	0	1	1	0		
01/01/2011 DEN V SAC W 32 5	21	3 7	.429	0		.000	1	2.50		2	2	4	1	0	1	2	0	7	11.3
01/03/2011 DEN V HOU W 33 5 01/05/2011 DEN @ LAC .L 34 5	21 9	4 7 0 2	.571	0		.000	4 0	4 1.00 0		2 0	3 1	2 2	3 1	0	1 1	3 1	0	12 0	11.3 11.0
01/06/2011 DEN @ SAC .L 35 5	13	1 2	.500	0	0		1	1 1.00			1	3	1	0	0	2	0	3	10.8
01/09/2011 DEN v NO .L - DNP 01/11/2011 DEN v PHO W 36 5	24	4 5	.800	1	1 1	.000	7	8.87	5 0	6	6	5	6	1	1	4	0	1.6	10.9
01/11/2011 DEN v PHO W 36 5 01/13/2011 DEN v MIA W 37 5	24	4 J 6 11	.545	1		.333	0	0			3	4	0	0	3	1	0		
01/15/2011 DEN V CLE W 38 5	13	2 5	.400	1		.500	0	0	0		0	5	1	0	1	1	0		10.8
01/16/2011 DEN @ SA .L 39 5 01/19/2011 DEN v OKC W 40 5	23 18	4 9 5 7	.444 .714	1		.500	0 1	0 2 .50	0		0 3	2 3	3 2	0	0	0 1	0	9 11	10.8
01/21/2011 DEN v LAL .L 41 5	29	6 9	.667	0		.000	3	3 1.00		0	1	4	1	0	0	0	0	15	10.9
01/23/2011 DEN V IND W 42 5 01/25/2011 DEN @ WAS W 43 5	18 28	4 6 6 10	.667 .600	1 1		.000	4 4	4 1.00 5 .80		1 2	2 3	5 2	0 2	0	0 2	0 2	0	13 17	10.9 11.1
01/26/2011 DEN @ WAS W 43 5	17	1 4	.250	0		.000	2	3.66		1	1	4	2	0	2	0	0	4	10.9
01/28/2011 DEN @ CLE W 45 5	27	7 13	.538	1		.000	0	1 .00		3	4	5	0	0	1	0	0		11.0
01/30/2011 DEN @ PHI .L 46 5 01/31/2011 DEN @ NJ .L 47 5	28 20	4 7 1 2	.571	2 1		.667	2 0	2 1.00		1	1 1	1 3	1 1	0 0	0 1	1 3	0	12 3	11.0 10.9
02/02/2011 DEN V POR W 48 5	16	0 4	.000	0	1	.000	2	2 1.00	0 1	5	6	1	2	0	1	2	0	2	10.7
02/04/2011 DEN V UTA .L 49 5 02/05/2011 DEN @ MIN W INA	16	4 6	.667	0	0		0	0	- 0	0	0	2	0	0	2	0	0	8	10.6
02/07/2011 DEN V HOU .L 50 5	34	6 13	.462	0	0		7	10.70	0 1	5	6	5	5	0	0	3	0	19	10.8
02/09/2011 DEN @ GS .L - G 51 6	36	3 7	.429	2		.667	0	0	-		7	6	1	0	1	3	0	8	10.7
02/10/2011 DEN V DAL W 52 6 02/13/2011 DEN @ MEM .L 53 6	25 18	3 6 6 7	.500 .857	1 2		.250	0	1 .00		0 1	0 1	3 2	1 1	0 0	1 0	0 2	0	7 14	10.7
02/14/2011 DEN @ HOU .L 54 6	26	1 4	.250	0		.000	2	4 .50		0	0	2	2	0	2	3	0	4	10.6
02/16/2011 DEN @ MIL W 55 6 02/22/2011 DEN v MEM W G 56 7	12 39	0 2 8 15	.000	0	0 4	.250	0 4	0 5 .80	0	1	1	0	0	0	1	2 4	0		10.4 10.6
02/24/2011 DEN V BOS W G 57 8	24	1 5	.200	0	-	.000	2	4 .50		1	2	10	2	Ő	1	1	Ő		10.5
02/25/2011 DEN @ POR .L 1 G 58 9	34 24	2 8 3 5	.250	0	1 0	.000	2 0	2 1.00			3 3	6 3	5 1	0 0	2 0	2 1	0 1		10.4 10.3
02/28/2011 DEN V ATL W G 59 10 03/02/2011 DEN V CHA W G 60 11	24	3 5 6 10	.600 .600	0 1		.500	1	1 1.00	-	2	2	10	1	0	1	0	0	14	10.3
03/03/2011 DEN @ UTA W G 61 12	34	7 13	.538	2	4	.500	7	8.87	53	3	6	5	3	0	1	1	0	23	10.6
03/05/2011 DEN @ LAC .L - G 62 13 03/10/2011 DEN @ PHO W G 63 14	33 36	4 15 8 13	.267	0 2		.000	3 2	3 1.00 3 .66			3 4	8 11	0 4	0 0	1 4	1 4	0	11 20	10.6
03/12/2011 DEN V DET W G 64 15	38	6 11	.545	3		.600	0	0			3	11	1	Ő	4	3	Ő		10.8
03/14/2011 DEN @ NO W G 65 16 03/16/2011 DEN @ ATL W G 66 17	36	8 13	.615	2		.500	5	6.83		1	2	10	2	0	2	4	0		11.0
03/18/2011 DEN @ ATL W G 66 17 03/18/2011 DEN @ ORL .L - G 67 18	26 31	2 6 4 9	.333 .444	0 1		.000	5 0	6 .83 0		2 0	4 1	10 2	1 0	0 0	3 1	1 4	0 0		11.0 10.9
03/19/2011 DEN @ MIA .L - G 68 19	44	7 15	.467	1	4	.250	1	2.50			7	6	1	0	2	1	0		11.0
03/21/2011 DEN V TOR W G 69 20 03/23/2011 DEN V SA W G 70 21	31 30	7 10 6 14	.700	2 0	3 0	.667	7 0	7 1.00			4 5	8 7	2 1	0 0	0 1	2 0	0		11.2 11.2
03/25/2011 DEN V SA W G 70 21 03/25/2011 DEN V WAS W G 71 22	35	7 11	.429	1		.500	2	2 1.00	-		2	6	2	0	0	2	0		11.2
03/30/2011 DEN v SAC W G 72 23	31	7 9	.778	1		.333	5	5 1.00			0	3	2	0	0	1	0		11.4
04/01/2011 DEN @ SAC W G 73 24 04/03/2011 DEN @ LAL W G 74 25	28 30	4 10 1 6	.400	0	0 1	.000	0 3	0 4 .75	-		4 6	4	3 2	0	2 2	2 5	0		11.4 11.3
04/05/2011 DEN v OKC .L - G 75 26	37	.0 18	.556	0	0		8	9.88	9 0	1	1	5	5	0	0	2	0	28	11.5
04/06/2011 DEN @ DAL W G 76 27 04/08/2011 DEN @ OKC .L - G 77 28		3 12 2 4	.250	0		.000	3 1	3 1.00 2 .50			3 2	8 6	1 2	0 0	0 1	2 6	1 0	9 5	11.5 11.4
04/09/2011 DEN @ OKC .L - G 7/ 28 04/09/2011 DEN v MIN W G 78 29		.1 16	.688	10		.909	5	2 .50 6 .83			2 7	6	2	0	1	6 1	0		11.4
04/11/2011 DEN V GS W G 79 30	37	6 10 2 5	.600	1		.250	1	2.50		5	6	9	2	0	0	2	0		11.7
04/13/2011 DEN @ UTA .L - G 80 31 TOTALS 80 31	14 2103 34	3 5 16 688	.600 .503	0 69	0 171	.404	0 172	0 225 .76	Ŷ		0 209	3 377	0 133	0 1	1 80	0 137	0 4		11.7 11.7
										-					-			. –	

#4 KENYON MARTIN

FORWARD

Height / Weight:	6-9 / 240
NBA Experience:	0-97240 11 th season
Birthdate:	
High School:	12/30/77 in Saginaw, MI
College:	Bryan Adams High School (Dallas, TX)
Drafted:	University of Cincinnati
	In the first round, No. 1 overall, by New Jersey in 2000.
How Acquired:	By trade from New Jersey in exchange for three future first-round draft choices on 7/15/04.
	Signed through the 2010-11 season.
Contract Status:	

2010-11:

PPG: 8.6	RPG: 6.2	APG: 2.3	SPG: 1.24	BPG: .90
10+PTS: 22	10+REBS: 5			

Started all 48 games in which he appeared, averaging 8.6 points, 6.2 rebounds, and 2.3 assists in 25.7 minutes … Posted 14 points and seven rebounds in 32 minutes vs. Golden State on 4/11 … Registered a season-high tying 18 points and six rebounds in 36 minutes at Dallas on 4/6 … Posted 18 points and eight rebounds in 34 minutes at L.A. Lakers on 4/3 … Tallied 10 points, nine rebounds and a season-high four steals in 29 minutes at New Orleans on 3/14 … Registered nine points, six assists and four rebounds in 27 minutes vs. Detroit on 3/12 … Tallied eight points, seven rebounds and five assists in 26 minutes at Phoenix on 3/10 … Posted 11 points, three rebounds and three assists in 26 minutes at L.A. Clippers on 3/5 … Finished with 11 points, eight rebounds, a season-high-tying three steals (2nd time) and two assists in 32 minutes at Utah on 3/3 … Pitched in 10 points, eight rebounds and three assists in 26 minutes at Season-high 18 points (8-13 FG) and 10 rebounds vs. Boston on 2/24 … Notched season-highs of seven assists and five blocks and 35 minutes at Milwaukee on 2/16 … Scored 12 points (6-9 FG) at Memphis on 2/13 … Notched 11 points and eight rebounds vs. Oklahoma City on 1/19 … Played his 20,000th career minute vs. Oklahoma City on 1/19 … Missed the first 26 games of the season while recovering from surgery on his left knee patella tendon, and missed a total of 34 games due recovery time, scheduled rest, and a sinus infection on 2/25.

CAREER:

Honors: NBA All-Star, Eastern Conference (2004) ... Eastern Conference Player of the Month (February 2004) ... Eastern Conference Player of the Week (2/8/04) ... All-Rookie First Team (2000-01) ... Rookie of the Month (November; co in March) ... International Experience: Two-time member of USA Basketball's Men's Team, winning gold in both the 2001 Goodwill Games in Australia and in the 2003 Olympic Qualifying Tournament in Puerto Rico ... NBA: Has battled back to resume a successful NBA career following microfracture surgery on each knee ... Has scored in double figures in 447 games, including 113 with 20+ and four with 30+ ... Has grabbed at least 10 rebounds in 151 career games, including three with 20+ ... Has dished out double-figure assists three times ... Has posted 230 career double-doubles (66 with Denver) and one triple-double ... Improved his field goal percentage in each of his first eight seasons ... 2009-10 (Denver): Played in 58 games (all starts), averaging 11.5 points, 9.4 rebounds, 1.24 steals and 1.05 blocks in 34.2 minutes ... Scored in double figures 35 times, including five games of 20+ ... Grabbed 10+ rebounds 32 times and registered 23 double-doubles ... Led the Nuggets in scoring four times, rebounding 32 times and assists once ... His 34.2 minutes per game average is his highest as a Nugget and his highest since the 2003-04 season ... Collected a season-high-tying four steals (2nd time) vs. Memphis on 4/12 ... Posted 18 points and a season-high 17 rebounds at Cleveland on 2/18 ... Tallied 24 points (10-15 FG), 12 rebounds, three assists and two blocks vs. Sacramento on 2/1 ... Scored a season-hightying 27 points (2nd time) to go along with 11 rebounds and four assists at San Antonio on 1/31 ... Pitched in 20 points (10-16 FG) and 14 rebounds in a career-high-tying 47 minutes vs. New Orleans (2nd time) ... Finished with 20 points, 10 rebounds and a season-high-tying five assists (2nd time) at Sacramento on 1/9 ... Totaled 27 points (11-18 FG, 5-5 FT) and 13 rebounds vs. Golden State on 1/5 ... Scored his 8,000th career point vs. Atlanta on 12/23 ... Recorded 16 points and 14 rebounds vs. Minnesota on 11/29 ... Grabbed his 4,000th career rebound vs. Minnesota on 11/29 ... Blocked a season-high four shots vs. Chicago on 11/21 ... Missed 20 games (2/9-2/11, 3/5-4/8) due to left knee patella tendinitis (Inactive 13 times) ... Also missed one game (2/26) due to a left knee contusion, two games (12/8-12/10) due to a dislocated left little finger (Inactive once) and one game (11/7) due to a left fibula contusion. 2008-09 (Denver): Played in 66 games, starting each one ... Averaged 11.7 points, 6.0 rebounds, 1.45 steals and 1.12 blocks in 32.0 minutes ... Scored in double figures 43 times, including five games of 20+ ... Grabbed 10+ rebounds seven times and registered five double-doubles ... Led the Nuggets in scoring five times and in rebounding 10 times ... Recorded 24 points and a career-high seven steals in a season-high 41 minutes vs. Phoenix on 1/15 ... Scored 25 points vs. Indiana on 1/5 ... Dished out a season-high six assists at Dallas on 12/15 ... Played his 500th career game vs. San Antonio on 12/4 ... Blocked a season-high five shots vs. New Orleans on 11/27 ... Scored a season-high 26 points (1010 FG) vs. Chicago on 11/23 ... Was a perfect 10-10 FG vs. Chicago on 11/23 ... Scored his 7,000th career point at L.A. Clippers on 10/31 ... Missed four games (4/3-4/9) due to a left rib cartilage strain ... Missed five games (3/5-3/8 and 3/11-3/14) due to a low back strain ... Missed one game (2/22) due to back spasms ... Missed two games (2/3-2/4) due to tonsillitis/strep throat ... Missed four games (11/9-11/11 and 12/6-12/10) due to a left wrist sprain ... 2007-08 (Denver): Appeared in 71 games (his most with the Nuggest), averaging 12.4

points, 6.5 rebounds, 1.3 assists, 1.24 steals and 1.20 blocks in 30.4 minutes ... Ranked 11th in the NBA in FG percentage (a career-high .538), 30th in steals and 29th in blocks ... Recorded 10 double-doubles ... Led the Nuggets in scoring twice and in rebounding five times ... Scored in double figures 43 times and grabbed 10⁺ rebounds 11 times ... Served one-game NBA suspensions for flagrant fouls vs. Sacramento on 4/5 and at San Antonio on 12/15 ...

#4 KENYON MARTIN

CONT.

Missed three games due to a staph infection, four games due to a right hamstring strain, one game due to a right knee bone bruise and one game for scheduled rest ... 2006-07 Denver): Underwent successful microfracture surgery on his right knee on 11/15 and missed the final 80 games ... Did not dress due to right knee inflammation vs. New York on 11/8 ... 2005-06 (Denver): Played in 56 games, starting 49 times ... Averaged 12.9 points and 6.3 rebounds in 27.6 minutes ... Shot a career-high .712 from the free-throw line ... Scored in double figures 39 times, including nine games of 20+ and one of 30+ ... Grabbed 10 rebounds or more seven times and posted seven double-doubles ... Led the Nuggets in scoring four times and in rebounding 12 times ... Missed 25 games due to injury – 16 due to left knee tendinitis; six due to a left knee contusion; one due to a low back strain; two with a right quadriceps contusion ... Did not play the last game at Seattle on 4/19 ... Had microfracture surgery on his left knee in May 2005 ... 2004-05 (Denver): Averaged 15.5 points, 7.3 rebounds, 2.4 assists, 1.43 steals and 1.11 blocks in 32.5 minutes in 70 games ... Started 67 times ... Ranked 26th in the NBA in field goal percentage (.490), 35th in blocks, tied for 33rd in steals and tied for 30th in rebounding ... Scored in double figures 61 times with 17 games of 20+ ... Grabbed at least 10 rebounds 20 times and posted 20 double-doubles ... Led the Nuggets in scoring 12 times, in rebounding 26 times and assists eight times ... Missed 12 games due to injury: one due to left knee chondromalacia, five due to a chest contusion/sternum rib cartilage strain, three due to left knee patella tendinitis, two due to a back strain and one due to strep throat ... Had six double-doubles with 20+ points and 10+ rebounds ... Tri-captain ... 2003-04 (New Jersey): Averaged 16.7 points and 9.5 rebounds, 1.26 blocks in 65 games ... Tied his career-high with 16.7 points, and set a career-high with 9.5 rebounds, while shooting .488 from the floor ... Named to the 2004 NBA Eastern Conference All-Star Team ... In the All-Star Game, finished second on the East with 17 points, while recording seven rebounds and three assists ... Ranked 20th in the NBA with 27 double-doubles ... Missed a total of 17 games - 15 due to injury (nine games due to left knee tendinitis and six games with a sprained left ankle) ... Missed two games due to an NBA suspension ... Led the Nets a team-high 22 times in scoring, 39 times in rebounding and 34 times in blocked shots ... Scored in double figures in 55 games, including 25 with 20 or more ... Grabbed at least 10 rebounds in 29 games, including two of 20+ ... Named Eastern Conference Player of the Month for February ... Averaged 18.5 points, 10.7 rebounds, 2.8 assists and 1.62 blocks over 36.8 minutes while leading the Nets to an NBA-best 11-2 record in the month ... For the first time in his career, was named the NBA Eastern Conference Player of the Week for the week ending 2/8 ... Led the Nets to a perfect 4-0 record for the week, averaging 21.0 points and 12.0 rebounds, recording three double-doubles ... Had 20 points, while tying a careerhigh with 21 rebounds vs. Milwaukee on 12/5 ... Had 20 rebounds against the Lakers on 3/7 ... 2002-03 (New Jersey): Averaged a career-high 16.7 points, 8.3 rebounds, 1.27 steals, while shooting .470 from the floor in a career-high 77 games played ... Ranked 16th in the NBA in rebounds (8.3 rpg) and 28th in FG percentage (.470) ... Missed a total of five games (one due to a sore left knee, three due to a sprained right knee and one due to personal reasons) ... Led team in rebounds and blocks, while ranking second in scoring ... Led the team 20 times in scoring and a team-high 38 times in rebounding ... Also recorded 24 double-doubles, while scoring in double figures in a team-high 70 games, including 20 games of 20+ points ... Recorded a double-double in four straight games from 1/29-2/3 (26.5 points and 15.3 rebounds) ... 2001-02 (New Jersey): Averaged a team-high 14.9 points, a team-high 1.66 blocks, 5.3 rebounds and 1.30 steals in 73 games ... Ranked 19th in the NBA in blocked shots (1.66) ... Led team in scoring 15 times, rebounding seven times, steals 13 times and a team-high 38 times in blocks ... Recorded 44 games in which he scored 10+ points, 13 games in which he scored 20+ points and one game of 30+ points ... Notched two double-doubles ... Missed a total of nine games ... Missed one game due to a bruised right forearm, seven due to NBA suspensions and one due to personal reasons ... 2000-01 (New Jersey): Averaged 12.0 points, a team-high 7.4 rebounds and a team-high 1.66 blocks ... Named to the NBA All-Rookie First Team ... Finished the season ranked second among NBA rookies in scoring (12.0) and rebounding (7.4), and led all rookies in blocks per game (1.66) and steals per game (1.18) ... Had 10 double-doubles ... Named NBA Rookie of the Month for November and Co-Rookie of the Month for March ... Suffered a fractured right fibula in the third quarter vs. Boston on 3/22, ending his season with 12 games remaining ... Scored at least 20 points eight times ... Led the team in rebounding in 24 games and in blocks on 34 occasions ... Recorded his first career triple-double with 18 points, a season-high tying 15 rebounds and a career-high 11 assists vs. Milwaukee on 3/5 ... Missed two games due to a sprained left ankle one game due to the flu.

PLAYOFFS:

Has 18 career double-doubles during the postseason (two with Denver) ... Left New Jersey ranked first all-time in Nets playoff history in rebounds (424), blocks (70), total rebounds (424), field goals made (359), and free throws attempted (288), while ranking second in minutes (1935), points (924), field goals attempted (785), free throws made (203) and assists (126) and tied for third in games played (51) ... **2010 (Denver):** Started all six games of Denver's first-round series against Utah, averaging 10.0 points, 8.3 rebounds, 1.50 steals and 1.17 blocks in 34.2 minutes ... Grabbed 12 rebounds in Game 1 and 13 in Game 3 ... Scored 18 points and grabbed nine rebounds in Game 5 ... **2009 (Denver):** Helped lead the Nuggets to the Western Conference Finals (WCF), averaging 10.9 points, 5.9 rebounds, 2.1 assists and 33.6 minutes in 16 games (all starts) ... Registered 13 points and 15 rebounds during Game 4 of the WCF vs. L.A. Lakers on 5/25 ... Scored 15 points to go along with eight rebounds in Game 1 of the WCF at L.A. Lakers on 5/19 ... Posted 15 points, four assists and four steals in Game 5 of the West Semifinals vs. Dallas on 5/13 ... Tallied 15 points (7-9 FG), seven rebounds and three blocks during Game 5 of the first

round vs. New Orleans on 4/29 ... Recorded 12 points and 10 rebounds in Game 3 of the first round at New Orleans on 4/25 ... Dished out a playoff career-high six assists during Game 2 of the first round vs. New Orleans on 4/22 ... **2008 (Denver):** Started all four games against the

L.A. Lakers ... Averaged 8.8 points and 6.3 rebounds in 29.5 minutes ... 2007 (Denver): Was inactive for the playoffs following knee surgery in November ... 2006 (Denver): Played in the first two games (35 minutes) against the Clippers, but was suspended by the team for the remaining three games ... 2005 (Denver): Averaged 12.4 points, 5.6 rebounds, 1.00 steals and 1.00 blocks in 32.8 minutes in five games vs. San Antonio ... 2004 (New Jersey): Averaged 19.1 points, 11.0 rebounds and 1.27 blocks in 11 games ... Recorded six double-doubles and scored 20 or more points in three games, including one 30-point game ... Recorded a playoff career-high 36 points and 13 rebounds at New York on 4/25 ... Scored 22 points and recorded a new playoff career-high with 16 rebounds in Game 2 vs. New York on 4/20 ... 2003 (New Jersey): Averaged 18.9 points and a team-high 9.4 rebounds, while shooting .453 from the field in 20 games as the Nets reached the NBA Finals for the second-straight season ... Recorded seven double-doubles and scored 20 or more points in 11 games, including one 30-point game ... Posted a team-high 30 points, six rebounds and five assists in Game 4 at Milwaukee ...

#4 KENYON MARTIN



Recorded second straight double-double, finishing with team-highs of 22 points and 12 rebounds vs. Milwaukee in Game 2 ... 2003 NBA Finals: Averaged 14.7 points and team-highs of 10.0 rebounds and 2.33 blocks ... Tallied team-highs of 20 points and 13 rebounds in Game 4 ... Tallied teamhighs of 21 points and 12 rebounds in 33 minutes in Game 1 ... 2002 (New Jersey): Averaged 16.8 points, 5.8 rebounds, 1.20 steals and 1.25 blocks in 20 postseason games ... Posted 29 points on 12-23 shooting from the floor, eight rebounds, four assists and two steals in a Nets all-time playoff-high 56 minutes in Game 5 vs. Indiana ... 2002 NBA Finals: Averaged a team-high 22.0 points, 6.5 rebounds, 1.50 steals and 1.00 blocks ... Averaged 30.5 points in the last two games of the NBA Finals ... Scored in double figures in 17 playoff games, including five 20+ scoring efforts ... Scored 35 points (15-28 FG) while pulling down a team-high 11 rebounds in Game 4.

Kenyon Martin / Denver Nuggets DATE TM @ OPP WL O P G GS	MIN	FG	FGA	FG%	FG3 I	G3A	FG3%	FT	FTA	FT%	OREB	DREB	REB	AST	PF	DQ	STL	то	BLK	PTS	PPG
10/27/2010 DEN V UTA W INA 10/29/2010 DEN @ NO .L - INA 10/30/2010 DEN @ HOU W INA																					
11/03/2010 DEN V DAL .L - INA 11/03/2010 DEN V DAL .L - INA 11/05/2010 DEN V LAC W INA																					
11/06/2010 DEN @ DAL W INA 11/06/2010 DEN @ DAL W INA 11/08/2010 DEN @ CHI .L - INA																					
11/09/2010 DEN @ CHI .L - INA 11/09/2010 DEN @ IND .L - INA 11/11/2010 DEN v LAL W INA																					
11/11/2010 DEN V LAL W INA 11/15/2010 DEN @ PHO .L - INA 11/16/2010 DEN V NY W INA																					
11/10/2010 DEN V NI W INA 11/18/2010 DEN @ POR .L - INA 11/20/2010 DEN V NJ W INA																					
11/22/2010 DEN @ GS W INA																					
11/26/2010 DEN v CHI W INA 11/28/2010 DEN v PHO W INA 12/01/2010 DEN v MIL W INA																					
12/03/2010 DEN v LAC W INA																					
12/05/2010 DEN V MEM W INA 12/07/2010 DEN @ CHA .L - INA																					
12/08/2010 DEN @ BOS .L - INA 12/10/2010 DEN @ TOR W INA																					
12/12/2010 DEN @ NY .L - INA 12/14/2010 DEN V ORL W INA 12/16/2010 DEN V ORL W INA																					
12/16/2010 DEN V SA .L - INA 12/18/2010 DEN V MIN W INA	17	4	~	000	0	0		0	0		0	-	-	0	0	0	1	0	1	0	0.0
12/22/2010 DEN @ SA .L - F 1 1 12/25/2010 DEN @ OKC .L - F 2 2	17 21	4	5	.800	0	0		0 2	0 4	.500	0 2	5 2	5	0 1	2	0	1 0	0	1 0	8 10	8.0 9.0
12/26/2010 DEN V PHI .L - F 3 3 12/28/2010 DEN V POR W F 4 4	19 16	0 5	6 5	.000 1.000	0	1 0	.000	0	0 0		1 0	5 3	6 3	1 3	4	0 0	0	0 1	1 1	0 10	6.0 7.0
12/29/2010 DEN @ MIN W DNP 01/01/2011 DEN V SAC W F 5 5	15	1	4	.250	0	0		0	0		0	5	5	1	2	0	0	0	2	2	6.0
01/03/2011 DEN v HOU W F 6 6 01/05/2011 DEN @ LAC .L - F 7 7	21 16	5 0	8 3	.625 .000	0 0	0		1 0	3 0	.333	1 1	5 2	6 3	3 1	3 1	0 0	1 0	0 0	1 0	11 0	6.8 5.9
01/06/2011 DEN @ SAC .L - INA 01/09/2011 DEN v NO .L - INA 01/11/2011 DEN v DNO N - E 0 0	2.0	2	~	600	0	1	000	0	0		1	1	0	4	0	0	0	1	1	c	F 0
01/11/2011 DEN V PHO W F 8 8 01/13/2011 DEN V MIA W F 9 9	20 18	3 3	5 5	.600 .600	0 0	1 0	.000	0 0	0 0		1 1	1 4	2 5	4 2	2 1	0 0	0 1	1 0	1 1	6 6	5.9 5.9
01/15/2011 DEN V CLE W INA 01/16/2011 DEN @ SA .L - F 10 10 01/10/2011 DEN W OKC W F 11 11	20	3	5	.600	0	0		0	2	.000	2	3	5	2	4	0	0	0	0	6 7	5.9
01/19/2011 DEN V OKC W F 11 11 01/21/2011 DEN V LAL .L - F 12 12	24 22	3	9 3	.333	0	0		1	2	.500	3	8	11 2	3	2	0	0	0 3	1 0	2	6.0 5.7
01/23/2011 DEN V IND W F 13 13 01/25/2011 DEN @ WAS W F 14 14	25 25	2 2	5 2	.400 1.000	0	0 0		0	0 0		1 0	3	4 3	2 1	3 2	0 0	2 1	2 1	2 1	4 4	5.5 5.4
01/26/2011 DEN @ DET W DNP 01/28/2011 DEN @ CLE W F 15 15 01/20/2011 DEN @ DUL L INA	29	4	6	.667	0	0		0	2	.000	0	9	9	3	6	1	1	1	1	8	5.6
01/30/2011 DEN @ PHI .L - INA 01/31/2011 DEN @ NJ .L - F 16 16 02/02/2011 DEN W DOD W F 17 17	32	2	5 8	.400	0	0		1	2 0	.500	1	5	6	2	4	0	1	0	1	5 11	5.6
02/02/2011 DEN V POR W F 17 17 02/04/2011 DEN V UTA .L - F 18 18	28 28	5 2 3	8 4 8	.625 .500 .375	1 0	0	1.000	0 1 1	2	.500	0 2	7	8 9 6	2 4	1	0	0	2	0 1 0	11 5 7	5.9 5.8 5.9
02/05/2011 DEN @ MIN W F 19 19 02/07/2011 DEN v HOU .L - F 20 20 02/09/2011 DEN @ GS .L - F 21 21	23 22 23	3	8 7	.375 .375 .429	0 0 0	1 0 0	.000	1 0 3	2	.500 .000 1.000	0 1 0	6 4 0	6 5 0	4 0 4	4 3 2	0	0 0 1	1 2 4	0 1 0	7 6 9	5.9 5.9 6.0
02/10/2011 DEN @ GS .L - F 21 21 02/10/2011 DEN v DAL W F 22 22 02/13/2011 DEN @ MEM .L - F 23 23	23 28 31	2 6	5 9	.429	0	0		2		.500	0	53	5 5	4 4 3	2 2 5	0	1	4 0 1	1 1	9 6 12	6.0 6.3
02/13/2011 DEN @ MEH .L - F 23 23 02/14/2011 DEN @ HOU .L - F 24 24 02/16/2011 DEN @ MIL W F 25 25	19 35	1 4	2	.500	0	0		0	2	.000	1 2	6 7	7	1 7	4	0	1	0	2	2 11	6.1 6.3
02/22/2011 DEN V MEM W F 25 25 02/22/2011 DEN V MEM W F 26 26 02/24/2011 DEN V BOS W F 27 27	25 26	4 2 8	5 13	.400	0 1	0	1.000	1 1	2	.500	0	2	2 10	5	4	0	3	2	1 0	5 18	6.3 6.7
02/25/2011 DEN V BOS W F 27 27 02/25/2011 DEN @ POR .L 1 INA 02/28/2011 DEN V ATL W F 28 28	33	6	11	.545	1	0		2		.286	2	9	11	1	2	0	1	1	0	14	7.0
03/02/2011 DEN V CHA W F 29 29 03/03/2011 DEN @ UTA W F 30 30	26 32	4 5	8	.500	0	2 0	.000	2 1	2	1.000	0 4	8	8	3	2	0	1	1	0 1	10 11	7.1 7.2
03/05/2011 DEN @ DIA W. F 30 30 03/05/2011 DEN @ LAC .L - F 31 31 03/10/2011 DEN @ PHO W F 32 32	26 26	5 4	11	.455	0	0		1		1.000	2	1 5	3 7	3	6	1 0	1 0	3	0	11 8	7.3
03/12/2011 DEN & DET W F 33 33 03/14/2011 DEN @ NO W F 34 34	27 29	4	, 7 9	.571	0	1 1	.000	1 0	2	.500	1 2	3 7	4 9	6 4	1 3	0	1 4	1 1	1 1	9 10	7.4 7.5
03/16/2011 DEN @ ATL W F 35 35 03/18/2011 DEN @ ORL .L - F 36 36	34 33	5 4	8 7	.625	0	0		2 0	3 1	.667	0	, 7 10	7 10	1	5 2	0	0	0	0	12	7.6 7.6
03/19/2011 DEN @ MIA .L - F 37 37 03/21/2011 DEN V TOR W F 38 38	36 27	2	5 13	.400	0	0		2 1	2	1.000	2 1	6	8	1 4	3	0	1 2	2	0	6 11	7.6 7.7
03/23/2011 DEN V SA W F 39 39 03/25/2011 DEN V WAS W F 40 40	29 20	4 3	10	.400	0	0		3	4	.750	2	6	8	0	4	0	1	2	1	11 8	7.7 7.8
03/30/2011 DEN V SAC W F 41 41 04/01/2011 DEN @ SAC W F 42 42	6 30	0 7	1 11	.000	0	0		0	0		0 1	2 3	2 4	0	0	0	0	2	0	0 14	7.6
04/03/2011 DEN @ LAL W F 43 43 04/05/2011 DEN v OKC .L - F 44 44	34 35	8 6	15 9	.533	0	0		2 2	2	1.000	3	5 5	8	1 2	4	0	0	1 2	1 1	18 14	8.0 8.1
04/06/2011 DEN © OKC .L - F 44 44 04/06/2011 DEN @ DAL W F 45 45 04/08/2011 DEN @ OKC .L - F 46 46	36 31	9 7	15 15	.600	0	0		0	0		2 3 6	3	6 13	1 1	4 2 1	0	2 3 1	2 1	0	14 18 14	8.3 8.4
04/09/2011 DEN v MIN W F 47 47 04/11/2011 DEN v GS W F 48 48	24 32	, 5 6	7 13	.714	0	0		2 2	2	1.000	5 2	3 5	8	0	2	0	0	1	0 1	12 14	8.5
04/13/2011 DEN @ UTA .L - INA TOTALS 48 48				.511	2	9	. 222	42		.583				109		2	43	59	35	414	8.6

#25 TIMOFEY MOZGOV

\sim	EN	2	D
		קעו	

Height / Weig	ght: 7-1 / 250
NBA Experie	ence: 1 st season
Birthdate:	7/16/86 in St. Petersburg, Russia
Drafted:	Not drafted by an NBA franchise.
How Acquire	ed: By trade from New York in 13-player, three-team deal on 2/22/11.
Contract Stat	tus: Signed through the 2012-13 season.

2010-11:

(TOT)	PPG: 3.6	RPG: 2.7	MPG: 11.6
(DEN)	PPG: 2.5	RPG: 1.5	MPG: 6.0

Appeared in 45 games (14 starts), averaging 3.6 points and 2.7 rebounds in 11.6 minutes during his rookie season ... In 11 games with the Nuggets, averaged 2.5 points and 1.5 rebounds in 6.0 minutes ... Tallied five points and six rebounds in 15 minutes at L.A. Lakers on 4/3 ... Posted two points and one rebound in three minutes at Sacramento on 4/1 ... Scored five points in 10 minutes vs. Toronto on 3/21 ... Collected four rebounds in six minutes vs. Detroit on 3/12 ... Totaled six points in five minutes at Phoenix on 3/10 ... Made his Nuggets debut vs. Charlotte on 3/2, finishing with six points and four rebounds in 10 minutes vs. Charlotte on 3/2 ... Acquired from New York on 2/22 as a part of a 13-player trade involving Denver, New York and Minnesota ... Appeared in 34 games (14 starts) with the Knicks this season, averaging 4.0 ppg, 3.1 rpg and 0.68 bpg in 13.5 mpg ... While with the Knicks, he scored 10+ points twice, grabbed 10+ rebounds twice and notched one double-double ... Scored four points in 14 minutes vs. LA. Lakers on 2/11 ... Finished with 18 points (8-9 FG) and six rebounds vs. L.A. Clippers on 2/9 ... Tallied a career-high-tying three blocks (3rd time) vs. Philadelphia on 2/6 ... Recorded his first career double-double with a career-high 23 points and a career-high 14 rebounds vs. Detroit on 1/30. Inactive 4/6-4/13 due to sprained left knee and ankle.

PROFESSIONAL EXPERIENCE:

Played professionally for six years in his native Russia ... Averaged 7.5 points and 4.8 rebounds over 18.9 minutes in 32 games with BC Khimki in 2009-10 ... Had 16 double-figure scoring games and two double-figure rebounding games ... Scored a season-high 22 points vs. Spartak SP on 5/17/10 ... Averaged 6.0 points and 4.1 rebounds over 13.1 minutes in 16 Euroleague games ... Signed with BC Khimki as a 20 year-old prior to 2006-07 season ... Averaged 1.3 points in 13 games in 2006-07 and 7.7 points and 4.1 rebounds in 2008-09 ... Began pro career with LenVo St. Petersburg in 2004-05 ... Joined CSK VVS-2 Samara in 2005-06 ... Recorded 11.0 points, 4.6 rebounds and 1.3 blocks over 23.0 minutes for Russian National Team in 2009 European Championships...Full name is Timofey Pavlovich Mozgov.

Timofey Mozgov / Denver Nuggets (G																				
DATE TM @ OPP WL O P G GS 10/27/2010 NY @ TOR W C 1 1	MIN E	G FGA 0 1		FG3 1 0	FG3A 0	FG3%	FT 0	FTA 0	FT%	OREB DRE	2B RE 3	ЕВ 2 3	AST 0	PF 4	DQ 0	STL O	то 1	BLK 0	PTS 0	PPG 0.0
10/29/2010 NY @ BOS .L - C 2 2	17	1 3		0	0		1	2	.500	1	1	2	0	4	0	1	2	1	3	1.5
10/30/2010 NY v POR .L - C 3 3	16	1 3		Ō	Õ		0	ō		1	3	4	1	4	Ō	0	2	1	2	1.7
11/04/2010 NY @ CHI W C 4 4	10	0 0		0	0		1	2	.500	0	1	1	1	1	0	0	1	1	1	1.5
11/05/2010 NY v WAS W C 5 5	14	3 4	.750	0	0		0	2	.000	0	0	0	2	1	0	3	4	1	6	2.4
11/07/2010 NY V PHI .L - C 6 6 11/09/2010 NY @ MIL .L - C 7 7	15 23	4 6 3 8	.667 .375	0	0		1 1	2	.500	0 2	0 3	0 5	0 1	2 5	0	1	3 0	0	9 7	3.5 4.0
11/10/2010 NY V GS .L 8 7	23	0 0	.575	0	0		2		1.000	0	0	0	Ŭ,	3	0	0	0	0	2	3.8
11/12/2010 NY @ MIN .L 9 7	17	0 2	.000	0	0		0	0		2	3	5	1	1	0	2	1	1	0	3.3
11/14/2010 NY v HOU .L - C 10 8	17	2 3		0	0		0	0		2	3	5	0	2	0	0	1	2	4	3.4
11/16/2010 NY @ DEN .L - C 11 9 11/17/2010 NY @ SAC W 12 9	12	0 2 0	.000	0	0		0	0		0 1	2 0	2 1	0	4 0	0 0	0	1 2	1 0	0	3.1 2.8
11/17/2010 NY @ SAC W 12 9 11/19/2010 NY @ GS W DNP	6	0 0		0	0		0	0		1	0	T	0	0	0	0	2	0	0	2.0
11/20/2010 NY @ LAC W 13 9	14	0 2	.000	0	0		3	4	.750	2	3	5	1	4	0	0	1	1	3	2.8
11/23/2010 NY v CHA W 14 9	10	1 2		0	0		0	0		0	1	1	0	0	0	0	1	0	2	2.8
11/24/2010 NY @ CHA W 15 9	11	0 2		0	0		0	0		0	2	2	1	2	0	0	0	3	0	2.6
11/27/2010 NY V ATL .L 16 9 11/28/2010 NY @ DET W. 2 - 17 9	14 8	2 3 0 1		0	0		1	2 0	.500	2 1	4 1	6 2	0 1	4 3	0	0 1	0 3	3 0	5 0	2.8 2.6
11/20/2010 NI @ DEI W. 2 - 17 9 11/30/2010 NY V NJ W 18 9	9	1 3		0	0		0	0		1	0	1	1	4	0	0	1	0	2	2.6
12/03/2010 NY @ NO W 19 9	4	0 3		0	õ		Õ	Õ		0	1	1	0	0	0	1	0	Ō	0	2.4
12/05/2010 NY @ TOR W 20 9	10	1 2		0	0		4	5	.800	1	1	2	0	2	0	0	1	0	6	2.6
12/06/2010 NY v MIN W 21 9	5	0 1	.000	0	0		1	2	.500	0	0	0	1	1	0	0	0	0	1	2.5
12/08/2010 NY v TOR W DNP 12/10/2010 NY @ WAS W 22 9	4	0 0		0	0		2	2	1.000	0	1	1	0	1	0	0	0	0	2	2.5
12/10/2010 NI @ WAS W 22 9 12/12/2010 NY v DEN W DNP	4	0 0		0	0		2	2	1.000	0	1	Ŧ	0	T	0	0	0	0	2	2.5
12/15/2010 NY v BOS .L - DNP																				
12/17/2010 NY v MIA .L 23 9	3	0 1	.000	0	0		0	0		0	0	0	0	0	0	1	0	0	0	2.4
12/18/2010 NY @ CLE .L 1 DNP		1 2	222	0	0		0	0		0	0	0	0	1	0	0	1	0	0	0.4
12/22/2010 NY V OKC W 24 9 12/25/2010 NY V CHI W DNP	4	1 3	.333	0	0		0	0		0	0	0	0	1	0	0	1	0	2	2.4
12/28/2010 NY @ MIA .L - DNP																				
12/30/2010 NY @ ORL .L - DNP																				
01/02/2011 NY v IND W DNP																				
01/04/2011 NY v SA W DNP 01/07/2011 NY @ PHO W 25 9	4	1 0	FOO	0	0		0	0		1	0	1	0	1	0	0	0	0	2	2 4
01/09/2011 NY @ LAL .L 26 9		1 2 1 2		0	0		0	0		1 0	2	1 2	0	1 0	0	0	0	0	2 2	2.4 2.3
01/11/2011 NY @ POR W DNP	-			-	-		-	-		-	-	-			-	-	-	-	_	
01/12/2011 NY @ UTA .L - DNP																				
01/14/2011 NY v SAC .L - DNP																				
01/17/2011 NY v PHO .L - DNP 01/19/2011 NY @ HOU .L - DNP																				
01/21/2011 NY @ SA .L - DNP																				
01/22/2011 NY @ OKC .L - DNP																				
01/24/2011 NY v WAS W DNP																				
01/27/2011 NY V MIA W DNP 01/28/2011 NY @ ATL .L - DNP																				
01/30/2011 NY V DET W 27 9	40	9 15	.600	0	0		5	6	.833	5	9 1	14	1	4	0	0	2	0	23	3.1
02/02/2011 NY v DAL .L 28 9	16	2 4		0	0		0	0		0	1	1	0	1	0	0	1	0	4	3.1
02/04/2011 NY @ PHI .L 29 9	22	3 4	.750	0	0		3	4	.750	5	2	7	0	3	0	0	0	2	9	3.3
02/06/2011 NY v PHI W C 30 10 02/09/2011 NY v LAC .L - C 31 11	30 26	1 3 8 9		0	0 0		1 2	2	.500	2 3	6 3	8 6	0	6 1	1 0	0 1	1 0	3 1	3 18	3.3 3.8
02/11/2011 NY v LAL .L - C 32 12	29	3 9		0	0		1	2	.500	7		11	1	4	0	1	1	0	10	3.9
02/12/2011 NY @ NJ W C 33 13	20	2 6		0	0		2		1.000	1	3	4	1	5	0	1	1	1	6	4.0
02/16/2011 NY v ATL W C 34 14	14	2 3	.667	0	0		0	0		1	0	1	1	1	0	0	0	1	4	4.0
02/24/2011 DEN v BOS W DNP 02/25/2011 DEN @ POR .L 1 DNP																				
02/28/2011 DEN V ATL W DNP																				
03/02/2011 DEN v CHA W 35 14	10	2 3	.667	0	0		2	2	1.000	1	3	4	0	1	0	0	1	1	6	4.0
03/03/2011 DEN @ UTA W DNP																				
03/05/2011 DEN @ LAC .L 36 14 03/10/2011 DEN @ PHO W 37 14			1.000	0	0		0 2	0 3	.667	0	0 1	0 1	0	1 1	0 0	0 0	0 1	0	2 6	4.0 4.0
03/12/2011 DEN V DET W 38 14	6	0 2		0	0		0	0	.007	3	1	4	0	0	0	0	0	0 0	0	3.9
03/14/2011 DEN @ NO W DNP																				
03/16/2011 DEN @ ATL W 39 14	1	0 0		0	0		0	0		0	0	0	0	0	0	0	0	0	0	3.8
03/18/2011 DEN @ ORL .L - DNP 03/19/2011 DEN @ MIA .L - 40 14	4	0 0		0	0		0	0		0	0	0	0	1	0	0	0	0	0	3.7
03/21/2011 DEN V TOR W 41 14	10	2 4		õ	Ő		1	2	.500	0	1	1	Ő	Ō	0	1	1	Ő	5	3.8
03/23/2011 DEN v SA W DNP																				
03/25/2011 DEN V WAS W 42 14 03/30/2011 DEN V SAC W DNP	7	1 2	.500	0	0		0	0		0	0	0	0	2	0	0	0	1	2	3.7
03/30/2011 DEN V SAC W DNP 04/01/2011 DEN @ SAC W 43 14	3	1 1	1.000	0	0		0	0		0	1	1	0	1	0	0	0	0	2	3.7
04/03/2011 DEN @ LAL W 44 14	15	2 4	.500	0	0		1	1	1.000	1	5	6	0	1	0	0	0	0	5	3.7
04/05/2011 DEN v OKC .L 45 14	1	0 0		0	0		0	0		0	0	0	0	0	0	0	0	0	0	3.6
04/06/2011 DEN @ DAL W INA 04/08/2011 DEN @ OKC .L - INA																				
04/09/2011 DEN V MIN W INA																				
04/11/2011 DEN v GS W INA																				
04/13/2011 DEN @ UTA .L - DNP TOTALS 45 14	E24 4	3 133	474	0	•		27	FO	71.0	46 .	75 1/	21	1 5	04	1	15	35	25	163	3.6
TOTALS 45 14	524 6	5 133	.4/4	U	0		10	52	. /12		, 5 14	<u>-</u> -	13	04	Ŧ	10	22	20	163	3.0

#31 NENÊ

FORWARD/CENTER

Height / Weight: NBA Experience: Birthdate:	6-11 / 250 8 th season
High School: Drafted:	9/13/82 in Sao Carlos, Brazil Instituto Alvaro Guiao (Sao Carlos, Brazil) In the first round, No. 7 overall, by New York in 2002.
How Acquired:	By trade from New York along with Marcus Camby and Mark Jackson, in exchange for Antonio McDyess, the draft rights to Frank Williams and a 2003 second round draft choice on 6/26/02.
Contract Status:	Signed through the 2011-12 season.

2010-11:

PPG: 14.5	RPG: 7.6	APG: 2.0	SPG: 1.12	BPG: .97
10+PTS: 64	20+PTS: 13	10+REBS: 17	10/10:13	

Appeared in 75 games (starting all 75), averaging 14.5 points, 7.6 rebounds, 2.0 assists and 1.12 steals while shooting an NBA-leading .615 from the field in 30.5 minutes ... Registered 12 points, a season-high 15 rebounds, three blocks and three steals in 30 minutes vs. Sacramento on 3/30 ... Totaled 18 points and seven rebounds in 24 minutes vs. Toronto on 3/21 ... Moved into 9th on the Nuggets all-time blocks list past Danny Schayes (470) at Miami on 3/19 ... Posted 20 points, seven rebounds and a season-high four blocks in 36 minutes at Atlanta on 3/16 ... Recorded his 12th double-double of the season (86th of his career) with 18 points and 11 rebounds vs. Detroit on 3/12 ... Moved into 6th on the Nuggets all-time steals list past Carmelo Anthony (634) at Phoenix on 3/10 ... Totaled 25 points (11-14 FG), 14 rebounds and two blocks in 31 minutes at L.A. Clippers on 3/5 ... Set a number of milestones at L.A. Clippers on 3/5: moved into 9th on the Nuggets all-time rebounds list past T.R. Dunn (3496), 10th on the Nuggets all-time rebounds list past Dave Robisch (3493), 10th on the Nuggets all-time blocks list past David Thomson (463), 7th on the Nuggets all-time steals list past Reggie Williams (632) ... Moved into 10th on the Nuggets all-time games played list past David Thompson (498) at Golden State on 2/9 and 9th past Dave Robisch (500) at Memphis on 2/13 ... Scored a career-high-tying 28 points (2nd time) to go along with three blocks vs. Utah on 2/4 ... Notched 21 points (8-9 FG) and nine rebounds at Washington on 1/25 ... Scored his 6,000th career point at Washington on 1/25 ... Shot .500+ FG in 22 straight games (12/5/10-1/19/11) to mark a new career-long streak of consecutive .500+ shooting games ... Scored 10+ points in 14 straight games (12/22/10-1/19/11) to mark a new careerlong streak of consecutive double-digit scoring games ... Collected a season-high five steals at San Antonio on 1/16 ... Posted 21 points and 12 rebounds at Oklahoma City on 12/25 ... Registered 27 points (10-13 FG), 11 rebounds and a season-high six assists vs. Memphis on 12/5 ... Totaled 22 points (12-15 FT) vs. New Jersey on 11/20, while his 12 FT makes tied a career-high (2nd time) and his 15 FT attempts set a new career-high ... Missed a total of six games due to a variety of sinus infection, lower back/right hamstring strain, and calf strain, and a left adductor (groin) strain (never more than three straight).

CAREER:

Honors: NBA All-Rookie First Team (2002-03) ... International Experience: Attended training camp with the Brazilian national team in 2010 but did not make the final roster for the FIBA World Championships because of a right calf injury ... Averaged 8.4 points (.569 FG) and 6.3 rebounds in 21.4 minutes in nine contests for Brazil at the 2007 FIBA Americas Olympic qualifying tournament ... Played for Brazil in the 2001 Goodwill Games in Australia ... Against the gold-medal-winning USA Basketball Team, collected eight points, seven rebounds and five blocked shots in 18 minutes as Brazil lost in overtime, 106-98 ... Helped Brazil secure the bronze medal ... NBA: Has posted 74 career double-doubles ... Has the second-best career field goal percentage in Nuggets history (.554) ... 2009-10 (Denver): Played and started all 82 games for the first time in his career and averaged 13.8 points, 7.6 rebounds, a career-high 2.5 assists, 1.40 steals and 1.00 bpg in a career-high 33.6 minutes ... Ranked third in the NBA in FG percentage (.587), 26th in rebounds (7.6), 19th in steals (1.40) and 35th in blocks (1.00) ... Additionally, he ranked ninth among NBA leaders in steal-to-turnover ratio (0.92-to-1) ... Led all centers in steals per game (1.40) and ranked second among centers in assists (2.5) ... Scored in double figures 63 times, including 12 games of 20+ points ... Grabbed double-digit rebounds 22 times and posted 14 double-doubles ... Led the Nuggets in scoring four times, rebounding 26 times and assists six times ... Grabbed his 3,000th career rebound vs. Milwaukee on 3/20 ... Registered 20 points (8-12 FG), six rebounds, five assists, five steals and three blocks vs. New Orleans on 3/18 ... Recorded 17 points (7-8 FT) and 12 rebounds at New Orleans on 3/12 ... Played a season-high 43 minutes vs. Sacramento on 2/1 ... Recorded 19 points (6-8 FG) and 12 rebounds at Golden State on 1/20 ... Scored 20+ points in three-straight games from 12/28/09-1/3/10, marking the first time of his career that he has scored 20+ three games in a row ... Registered 24 points, a season-high 15 rebounds and four assists vs. Philadelphia on 1/3 ... Posted 22 points (9-13 FG) and a career-high-tying six steals (2nd time) at Utah on 1/2 ... Scored a season-high 25 points (8-11 FG, 9-14 FT) at Sacramento on 12/28 ... Registered 20 points, 10 rebounds, five assists, four steals and four blocks vs. Toronto on 11/17 became the first player in Nuggets NBA history to reach those levels in those five categories in the same game ... Posted 16 points (8-11 FT) and 13 rebounds at Indiana on 11/3. 2008-09 (Denver): Made a triumphant return from a bout with testicular cancer to post a career year ... Appeared in 77 games (76 starts) and averaged career highs of 14.6 points, 7.8 rebounds and 1.31 blocks, in addition to 1.23 steals in 32.6 minutes ... Finished fifth in voting for the 2008-09 NBA Most Improved Player award ... Ranked second in the NBA in FG percentage (.604/428-709), the best single-season mark in franchise history ... Also shot a career-best .723 from the free-throw line ... Tied for 22nd in rebounding, tied for 25th in steals and 17th in blocks ... Scored in double figures 67 times, including 12 games of 20+ points ... Grabbed double-digit rebounds 21 times and posted 20 double-doubles (28th-most in NBA) ... Led the Nuggets in scoring six times and in rebounding 30 times ... Registered 17 points, 10 rebounds and a season-hightying five steals (3rd time) vs. L.A. Clippers 3/14 ... Dished out a season-high five assists vs. Portland on 3/5 ... Scored his 4,000th career point at Detroit on 3/3 ... Blocked a career-high five shots vs. San Antonio on 2/3 ... By making his first eight field goals vs. Charlotte on 1/30, he connected on 21-

#31 NENÊ

CONT.

straight FG makes at the Pepsi Center (last FG vs. Sacramento on 1/20, 12-12 FG vs. Utah on 1/25 and his first eight FGs on 1/30) ... Posted a careerhigh-tying 28 points (2nd time) on 12-12 FG shooting vs. Utah on 1/25, tying the Nuggets team record for the most makes without a miss (Bobby Jones also went 12-12 FG vs. Golden State on 3/15/78) ... Posted 27 points (10-11 FG), 14 rebounds and four assists at Oklahoma City on 1/2 ... Connected on his first career three-point field goal at Toronto on 12/31 ... Registered four-straight double-doubles from 12/20-12/26 to mark a new career best for consecutive double-doubles ... Pulled down a season-high-tying 15 rebounds (2nd time) to go along with 20 points at Phoenix on 12/20 ... Missed two games (2/23-2/25) due to a right knee bone bruise ... Missed two games (3/25-3/27) while serving an NBA suspension ... Missed one game (12/29) due to a cervical strain ... 2007-08 (Denver): Played in just 16 games, averaging 5.3 points and 5.4 rebounds in 16.6 minutes ... Missed 37 games after a bout with testicular cancer (1/11-3/24) ... Missed the last six games due to a right groin strain ... Suffered a torn ulner collateral ligament in his left thumb against Boston on 11/7 and missed the next 22 games ... 2006-07 (Denver): Averaged 12.2 points and 7.0 rebounds in 64 games (42 starts) ... Shot .570 (294-516) from the field ... Led the Nuggets in rebounding 15 times ... Missed four games due to right knee inflammation ... Served an NBA Suspension vs. Washington on 12/18 ... Inactive for 12 games due to a right knee contusion ... 2005-06 (Denver): Missed 81 games after suffering a torn ACL in his right knee after just three minutes of action against the Spurs on opening night (11/1) ... Had successful surgery on 11/21 ... 2004-05 (Denver): Played in 55 games (18 starts), averaging 9.6 points and 5.9 rebounds in 23.9 minutes ... Averaged 12.7 points, 6.9 rebounds, 2.2 assists and 1.05 steals in 28.9 minutes, while shooting .570 (94-165) from the field as a starter ... Scored in double figures 24 times, including three games of 20+ ... Pulled down 10+ rebounds eight times and recorded seven double-doubles ... Led the Nuggets in rebounding nine times ... Grabbed his 1,000th career rebound at LA Lakers on 11/2 ... Missed 27 games - 13 due to a sprained medial collateral ligament in his left knee, two due to a right hip contusion, eight due to a strained left hamstring and four due to an NBA suspension ... 2003-04 (Denver): Played and started in 77 games ... Averaged 11.8 points and 6.5 rebounds ... Also averaged 1.51 spg in 32.5 mpg ... Ranked fourth in the NBA in FG percentage (.530) ... Scored in double figures in 53 games, including six with 20 or more ... Grabbed at least 10 rebounds in 12 games and posted 12 double-doubles ... Missed five games due to a strained left groin ... 2002-03 (Denver): Averaged 10.5 points, 6.1 rebounds and a team-high 1.59 steals in 80 games ... Started 53 times, averaging 11.8 points, 6.7 rebounds and 1.60 steals ... Was named to the NBA's All-Rookie First Team ... Scored in double figures 44 times with six games of at least 20 ... Grabbed at least 10 rebounds 13 times and posted nine double-doubles ... Ranked second on the team in scoring and third in rebounding ... Ranked sixth in the NBA in field goal percentage (.519) and 20th in steals ... Set a Nuggets rookie record for FG percentage ... Missed two games due to injury (one due to left low back strain and one due to a strained neck) ... Played in the got milk? Rookie Challenge at All-Star Weekend in Atlanta ... 2001-02 (Brazil): Through the first 15 games of the 2001-02 season, averaged 13.2 points, 10.1 rebounds and 1.7 blocks in 30.0 minutes ... 2000-01 (Brazil): Played for Vasco da Gama and averaged 7.9 points and 5.9 rebounds in only 20 minutes.

PLAYOFFS:

Has appeared in 39 career playoff games (31 starts), all with Denver ... Has posted four career double-doubles in the postseason ... 2010 (Denver): Played and started in five games against Utah in the first round, averaging 11.4 points and 5.8 rebounds in 33.8 minutes ... Made 14-20 FG in first two games combined but attempted only nine FG in other three games ... Shot 18-29 overall from the field (.621) ... Scored 19 points and grabbed six rebounds in Game 1 ... Finished with 18 points and six rebounds in a playoff career-high 42 minutes in Game 2 ... Posted a double-double with 11 points and 10 rebounds in Game 4 ... Sprained his left knee in the second quarter of Game 5 and missed the final game of the series ... 2009 (Denver): Helped lift the Nuggets to the Western Conference Finals (WCF), averaging 11.5 points, 7.5 rebounds, 2.6 assists and 32.8 minutes in 16 games (all starts) ... Recorded 14 points, 13 rebounds and a playoff career-high-tying six assists (2nd time) in Game 4 of the WCF vs. L.A. Lakers on 5/25 ... Blocked a postseason career-high three shots in Game 4 of the West Semifinals at Dallas on 5/11 ... Posted 20+ for the first time in the postseason in consecutive games to open the Western Semis against Dallas, notching 24 points (9-13 FG) in Game 1 on 5/3 and a playoff career-high 25 points (8-12 FG) and eight rebounds in Game 2 on 5/5 ... Collected a postseason career-high three steals in Game 3 of the first round at New Orleans on 4/25 ... Registered 12 points and a playoff career-high 14 rebounds during Game 1 of the first round vs. New Orleans on 4/19 ... 2008 (Denver): Appeared in three of Denver's four playoff games, averaging 4.3 points and 2.3 rebounds in 10.0 minutes ... 2007 (Denver): Played and started all five games vs. San Antonio ... Averaged 15.2 ppg, 7.8 rpg and 2.4 apg in 35.8 mpg ... Shot .585 (31-53) from the field ... Had one double-double (13 points and playoff-career-best 12 rebounds in Game 1) ... Scored a playoff-career-high 18 points twice (Games 3 and 4) ... 2006 (Denver): Did not play due to injury ... 2005 (Denver): Appeared in all five playoff games vs. San Antonio, averaging 6.6 points and 5.0 rebounds in 20.2 minutes ... 2004 (Denver): Started all five playoff games vs. Minnesota, averaging 7.8 points, 5.0 rebounds, 3.0 assists and 1.00 steals in 26.4 minutes.

Nene / Denver Nuggets DATE TM @ OPP WL O P G GS 10/27/2010 DEN v. UTA W. - C 1 1 10/29/2010 DEN @ NO .L - C 2 2	MIN 23 37	FG 5 3	8 5	FG% .625 .600	0 0	FG3A 0 0		FT 3 0	FTA 5 0	.600	OREB 0 0	4 4	REB 4 4	AST 1 3	PF 3 3	DQ 0 0	STL 0 1	1 1	BLK 1 1	PTS 13 6	PPG 13.0 9.5
10/30/2010 DEN @ HOU W C 3 3 11/03/2010 DEN v DAL .L - DNP 11/05/2010 DEN v LAC W DNP	34	4	9	.444	1	1	1.000	3	4	.750	4	8	12	0	2	0	1	1	0	12	10.3
11/06/2010 DEN @ DAL W DNP 11/08/2010 DEN @ CHI .L - C 4 4 11/09/2010 DEN @ IND .L - C 5 5	27 19	3 4	4	.750	0	0		2 5		.500	0 4	7	7	3 2	1 3	0	1 0	1 2	3 0	8 13	9.8 10.4
11/11/2010 DEN V LAL W C 6 6 11/15/2010 DEN @ PHO .L - C 7 7 11/16/2010 DEN V NY W C 8 8	31 30 30	7 6 7	13 9 9	.538 .667 .778	0 0 0	0 0 0		4 2 3		1.000 .500 .750	1 1 2	4 2 3	5 3 5	3 1 3	5 3 4	0 0 0	1 0 0	1 2 1	1 1 0	18 14	11.7 12.0 12.6
11/18/2010 DEN @ POR .L - C 9 9 11/20/2010 DEN v NJ W C 10 10	40 33	3 5	8 11	.375 .455	0 0	0		6 12	7 15	.857 .800	1 2	6 6	7 8	2 1	4 2	0 0	0 1	2 0	2 0	12 22	12.6 13.5
11/22/2010 DEN @ GS W C 11 11 11/26/2010 DEN v CHI W C 12 12 11/28/2010 DEN v PHO W C 13 13	30 26 33	2 8 5	3 9 9	.667 .889 .556	0 0 0	0 0 0		2 2 2	2 : 4	1.000 1.000 .500	1 2 2	8 5 7	9 7 9	3 2 4	1 4 5	0 0 0	0 0 0	4 2 2	0 2 1	18 12	12.8 13.3 13.2
12/01/2010 DEN v MIL W C 14 14 12/03/2010 DEN v LAC W C 15 15 12/05/2010 DEN v MEM W C 16 16	29 26 37	8 3 10	9 7 13	.889 .429 .769	0 0 0	0 0 0		8 5 7	8	.800 .833 .875	1 1 4	8 6 7	9 7 11	1 2 6	5 6 1	0 1 0	2 1 2	4 1 1	1 2 2	11	13.9 13.7 14.6
12/07/2010 DEN @ CHA .L - C 17 17 12/08/2010 DEN @ BOS .L - C 18 18 12/10/2010 DEN @ TOR W C 19 19	36 35 34	4 3 9	6 6 12	.667 .500 .750	0 0 0	0 0 0		4 6 8	5 8 9	.800 .750 .889	2 1 0	5 5 6	7 6 6	3 2 2	3 5 2	0 0 0	1 3 1	1 3 2	0 0 1	12	14.4 14.3 14.9
12/12/2010 DEN @ NY .L - C 20 20 12/14/2010 DEN v ORL W C 21 21 12/16/2010 DEN v SA .L - C 22 22	36 34 35	9 4 7	13 7 14	.692 .571 .500	0 0 0	1 0 0	.000	8 2 5		.800 1.000 .833	2 3 1	6 7 4	8 10 5	1 2 2	3 1 6	0 0 1	1 1 0	1 3 1	2 0 0	10	15.5 15.2 15.4
12/18/2010 DEN v MIN W C 23 23 12/22/2010 DEN @ SA .L - C 24 24 12/25/2010 DEN @ OKC .L - C 25 25	25 31 36	2 4 8	4 7 13	.500 .571 .615	0 0 0	0 0 0		2 5 5		1.000 .625 .714	0 4 3	6 1 9	6 5 12	2 4 3	6 1 2	1 0 0	2 2 0	2 1 1	0 0 1	6 13	15.0 14.9 15.1
12/26/2010 DEN v PHI .L - C 26 26 12/28/2010 DEN v POR W C 27 27 12/29/2010 DEN @ MIN W DNP	36 27	4 6	6 7	.667	0	0		5 5	5	1.000	2 1	7 6	9 7	0 1	3 2	0	0 1	3 1	2 1	13	15.0
01/01/2011 DEN v SAC W C 28 28 01/03/2011 DEN v HOU W C 29 29 01/05/2011 DEN @ LAC .L - C 30 30	33 35 32	6 5 6	8 9 11	.750 .556 .545	0 0 0	0 0 0		4 6 0	7 7 1	.571 .857 .000	3 3 1	11 8 8	14 11 9	3 2 3	5 3 4	0 0 0	2 0 1	2 4 2	1 1 0	16	15.1 15.2 15.1
01/06/2011 DEN @ SAC .L - C 31 31 01/09/2011 DEN v NO .L - C 32 32	33 28	6 5 5	9 8 7	.667 .625	0 0 0	0 0 0		5 2	6 6	.833 .333	1 1	7 5	8 6	3 2 1	3 3	0 0 0	0 2 0	2 2	3 0 0	17 12	15.1 15.0
01/11/2011 DEN v PHO W C 33 33 01/13/2011 DEN v MIA W C 34 34 01/15/2011 DEN v CLE W C 35 35	26 26 19	6 8	7 10	.714	0	0		1 5 6	8	.333 1.000 .750	2 1 1	2 8 6	4 9 7	0 1	2 2 5	0	1 3	4 1 2	0 1	17 22	14.9 15.0 15.2
01/16/2011 DEN @ SA .L - C 36 36 01/19/2011 DEN v OKC W C 37 37 01/21/2011 DEN v LAL .L - C 38 38	34 34 35	6 7 3	10 8 7	.600 .875 .429	0 0 0	1 0 0	.000	5 2 3	5 6	.833 .400 .500	1 3 3	6 3 4	7 6 7	4 2 3	2 5 3	0 0 0	5 0 1	2 1 2	0 1 0	16 9	15.2 15.2 15.1
01/23/2011 DEN v IND W C 39 39 01/25/2011 DEN @ WAS W C 40 40 01/26/2011 DEN @ DET W INA	27 27	7 8	11 9	.636 .889	0 0	0 0		1 5	7	1.000 .714	2 2	8 7	10 9	2 1	6 2	1 0	4 0	1 2	0 1	21	15.1 15.2
01/28/2011 DEN @ CLE W C 41 41 01/30/2011 DEN @ PHI .L - C 42 42 01/31/2011 DEN @ NJ .L - C 43 43	9 33 36	2 5 6	3 9 12	.667 .556 .500	0 0 0	0 0 0		3 2 4	2 : 5	.600 1.000 .800	2 3 0	1 3 3	3 6 3	0 3 1	1 3 2	0 0 0	1 0 2	0 2 2	0 0 0	12 16	15.0 15.0 15.0
02/02/2011 DEN v POR W C 44 44 02/04/2011 DEN v UTA .L - C 45 45 02/05/2011 DEN @ MIN W C 46 46	32 35 32	9 10 6	13 12 11	.692 .833 .545	0 0 0	0 0 0		4 8 0		.800 1.000 .000	3 4 1	7 1 5	10 5 6	3 1 4	1 3 4	0 0 0	1 0 0	3 2 2	1 3 1	28	15.1 15.4 15.3
02/07/2011 DEN v HOU .L - INA 02/09/2011 DEN @ GS .L - C 47 47 02/10/2011 DEN v DAL W C 48 48	32 27	6 2	7 8	.857	0	0		5	4	1.000	1 3	5	6 7	4	0 5	0	2 1	1 0	1 2	7	15.4
02/13/2011 DEN @ MEM .L - C 49 49 02/14/2011 DEN @ HOU .L - C 50 50 02/16/2011 DEN @ MIL W C 51 51	34 28 26	6 5 4	10 10 6	.600 .500 .667	0 0 0	0 0 0		2 2 2	4 2	1.000 .500 1.000	1 3 1	2 6 4	3 9 5	0 0 0	4 2 5	0 0 0	0 1 0	1 1 2	1 3 1	12 10	15.2 15.1 15.0
02/22/2011 DEN V MEM W C 52 52 02/24/2011 DEN V BOS W C 53 53 02/25/2011 DEN @ POR .L 1 C 54 54	28 32 40	5 5 3	10 9 6	.500 .556 .500	0 0 0	1 0 0	.000	5 2 6	3 9	.714 .667 .667	2 2 2	4 8 9	6 10 11	3 1 2	6 5 5	1 0 0	1 0 2	1 4 0	2 2 0	12 12	15.0 15.0 14.9
02/28/2011 DEN v ATL W C 55 55 03/02/2011 DEN v CHA W C 56 56 03/03/2011 DEN @ UTA W C 57 57	35 24 34	6 6 5	13 9 12	.462 .667 .417	0 0 0	0 0 0		1 2 3	4 5	1.000 .500 .600	1 1 1	4 7 7	5 8 8	0 1 3	4 3 5	0 0 0	2 0 4	2 2 3	1 1 1	14 13	14.9 14.9 14.8
03/05/2011 DEN @ LAC .L - C 58 58 03/10/2011 DEN @ PHO W C 59 59 03/12/2011 DEN v DET W C 60 60	31 26 26	11 9 6	14 12 8	.786 .750 .750	0 0 0	0 1 0	.000	3 4 6	5 7 8	.600 .571 .750	5 2 1	9 5 10	14 7 11	2 1 2	3 1 0	0 0 0	1 3 1	3 1 0	2 0 1	22 18	15.0 15.1 15.2
03/14/2011 DEN @ NO W C 61 61 03/16/2011 DEN @ ATL W C 62 62 03/18/2011 DEN @ ORL .L - C 63 63	32 36 33	4 6 3	7 12 8	.571 .500 .375	0 0 0	0 0 0		1 8 8	9 8 :	1.000 .889 1.000	6 1 4	7 6 5	13 7 9	1 2 1	3 2 4	0 0 0	0 0 1	4 2 1	1 4 0	20 14	15.1 15.1 15.1
03/19/2011 DEN @ MIA .L - C 64 64 03/21/2011 DEN v TOR W C 65 65 03/23/2011 DEN v SA W C 66 66	29 24 33	3 7 2	8 9 3	.375 .778 .667	0 0 0	0 0 0		4 4 4	5 8	.500 .800 .500	0 1 2	2 6 8	2 7 10	2 1 2	4 3 4	0 0 0	2 1 3	0 5 0	1 1 0	18 8	15.0 15.1 15.0
03/25/2011 DEN v WAS W C 67 67 03/30/2011 DEN v SAC W C 68 68 04/01/2011 DEN @ SAC W C 69 69	23 30 34	3 5 4	5 9 9	.600 .556 .444	0 0 0	0 0 0		4 2 4	5 6 6	.800 .333 .667	2 5 3	4 10 9	6 15 12	0 3 6	1 4 4	0 0 0	1 3 1	3 3 1	0 3 0	12 12	14.9 14.9 14.8
04/03/2011 DEN @ LAL W C 70 70 04/05/2011 DEN v OKC .L - C 71 71 04/06/2011 DEN @ DAL W C 72 72	33 35 36	5 3 4	8 10 9	.625 .300 .444	0 0 0	0 0 0		2 1 1	5 4 2	.400 .250 .500	0 3 5	7 5 10	7 8 15	3 3 1	3 2 5	0 0 0	3 0 0	2 2 1	1 2 1	7 9	14.8 14.7 14.6
04/08/2011 DEN @ OKC .L - C 73 73 04/09/2011 DEN v MIN W C 74 74 04/11/2011 DEN v GS W C 75 75	35 27 16	6 5 4	9 5 7	.667 1.000 .571	0 0 0	0 0 0		6 0 4	9 8 6	.667 .000 .667	5 0 0	4 5 2	9 5 2	1 4 0	1 3 2	0 0 0	0 4 2	3 2 1	1 1 2	10	14.6 14.6 14.5
04/13/2011 DEN @ UTA .L - INA TOTALS 75 75	2291	402	654	.615	1	5	.200	286	402	.711	145	426	571	149	238	5	84	134	73	1091	14.5

#5 J.R. SMITH

GUARD

Height / Weight:	6-6 / 220
NBA Experience:	7 th season
Birthdate:	9/9/85 in Freehold, NJ
High School:	St. Benedict's Prep (Newark, NJ)
Drafted:	In the first round, No. 18 overall, by New Orleans in 2004.
How Acquired:	By trade from Chicago in exchange for Howard Eisley and two second round draft picks on 7/20/06.
Contract Status:	Signed through the 2010-11 season.

2010-11:

PPG: 12.3	RPG: 4.1	APG: 2.2	SPG: 1.16
10+PTS: 50	20+PTS: 11	MPG: 24.9	

Appeared in 79 games (starting six), averaging 12.3 points, 4.1 rebounds, and 2.2 assists in 24.9 minutes ... Posted 22 points and five rebounds in 31 minutes vs. Golden State on 4/11 ... Tallied 18 points and eight rebounds in 32 minutes vs. Minnesota on 4/9 ... Collected 23 points and five rebounds in 29 minutes at Dallas on 4/6 ... Recorded 10 points, three rebounds and three steals in 20 minutes at Sacramento on 4/1 ... Totaled 17 points, five rebounds and four assists in 31 minutes vs. Sacramento on 3/30 ... Registered 14 points and six assists in 31 minutes vs. Washington on 3/25 ... Tallied 18 points in 20 minutes vs. San Antonio on 3/23 ... Recorded 13 points, 10 rebounds and eight assists in 31 minutes vs. Toronto on 3/21 ... Posted 27 points and three rebounds in 31 minutes at Miami on 3/19 ... Totaled 18 points and hit five threes in 26 minutes at New Orleans on 3/14 ... Scored a season-high 31 points, while making a season-high nine three-pointers in 30 minutes vs. Detroit on 3/12 ... Totaled 14 points, six rebounds and five assists in 26 minutes vs. Charlotte on 3/2 ... Scored his 6,000th career point vs. Charlotte on 3/2 ... Pitched in 19 points (6-10 FG), seven rebounds, three assists and a seasonhigh-tying two blocks in 25 minutes vs. Atlanta on 2/28 ... Finished with 26 points (6-11 3FG), eight rebounds, five assists and two steals in a season-high 42 minutes vs. Memphis on 2/22 ... Notched 16 points, seven rebounds, six assists and two steals at Golden State on 2/9 ... Posted 23 points, nine rebounds and three steals at Philadelphia on 1/30 ... DNP-CD at Washington on 1/25 (third this season) ... Posted 28 points (10-17 FG, 8-14 3FG) and seven rebounds vs. Miami on 1/13 ... Connected on his 700th 3FG make as a Nugget vs. Miami on 1/13 ... Scored 17 points (7-12 FG, 3-5 3FG) vs. Sacramento on 1/1 ... Collected a career-high 11 rebounds vs. Philadelphia on 12/26 ... Posted 30 points (8-15 FG, 6-11 3FG, 8-11 FT) and eight rebounds vs. Phoenix on 11/28 ... His 30 points vs. Phoenix on 11/28 marked his seventh 30+ scoring effort as a Nuggets reserve, setting a new team record for 30-point performances off the bench (previous record was six, held by Kiki Vandeweghe) ... His 11 FT attempts vs. Phoenix on 11/28 tied a career-high (3rd time) ... Collected a career-high-tying five steals (2nd time) at Dallas on 11/6.

CAREER:

Honors: Western Conference Rookie of the Month (January, February, March, 2005) ... NBA: Has scored in double figures 244 times, including 74 20+ games and 11 30+ games and four 40+ games ... Has three career double-doubles and five games of 10+ rebounds ... Denver's all-time leader in threepoint field goals made with 644 ... Ranks third on the Nuggets all-time three-point field goal percentage list (.381/644-1,698) ... 2009-10 (Denver): Appeared in 75 games (all as a reserve), averaging a career-high 15.4 points to go along with 3.1 rebounds, 2.4 assists and a career-high 1.32 steals in a career-high-tying 27.7 minutes ... Scored double-digits 61 times on the season, including 18 20-point games, two 30-point games and one 40-point performance ... Led the Nuggets in scoring seven times and assists eight times ... Ranked 25th in the NBA in steals (1.32) and 12th in steals per 48 minutes (2.29) ... Also ranked ninth in 3FG makes (158), third in 3FG attempts (467) and 22nd in points per 48 minutes (26.7) among NBA leaders ... Became the Nuggets all-time leader in 3FG makes vs. L.A. Lakers on 4/8, moving ahead of Michael Adams (630) - now has 644 3FG makes as a Nugget ... Registered his fourth career 40-point game with a season-high 41 points (15-25 FG, 10-17 3FG) in 30 minutes vs. Atlanta on 12/23 ... Shot 10-17 (.588) 3FG vs. Atlanta on 12/23, marking the second-most 3FG makes by a Nuggets player - also made a team record 11 vs. Sacramento on 4/13/09 - and becoming the first player in NBA history to have made 10+ threes on multiple occasions ... Missed seven games (10/28-11/7) while serving an NBAmandated suspension. 2008-09 (Denver): Played in a career-high 81 games (18 starts), averaging career-highs of 15.2 points, 3.7 rebounds and 2.8 assists in 27.7 minutes ... Finished second in voting for the 2008-09 NBA Sixth Man of the Year award ... Reached double-digits in 61 contests (a career-best 21-straight from 3/3 - 4/13), including 18 games of 20+, four of 30+ and two of 40+ ... Led the Nuggets in scoring 15 times, assists nine times and rebounding three times ... Ranked 26th in the NBA in points per 48 minutes (26.4) ... Had two double-digit rebound games and two double-doubles ... Made a career-high 180 three-pointers, the fourth-most in the NBA and the second-most in a single season in team history ... Made at least seven treys in three of his last four home games ... Erupted for his third career 40-point effort with a career-high 45 points (13-22 FG, 11-18 3FG) to go along with four rebounds in 30 minutes vs. Sacramento on 4/13 ... Broke his own franchise record for points by a reserve ... Shot 11-18 3FG vs. Sacramento on 4/13, setting new career-highs for both makes and attempts, while also setting a Nuggets team record for 3FG makes ... His 11 3FG makes vs. Sacramento tied the third-most makes ever recorded in a game in NBA history (one of only four players to have made 11+ threes in a game) ... Posted 34 points (12-20 FG, 7-14 3FG) vs. L.A. Clippers on 4/4 ... Poured in 40 points (15-23 FG) vs. Washington on 3/20 ... Posted his second double-double of the season (second as a Nugget, third of his career) with 15 points and a career-high-tying 10 rebounds (3rd time) vs. San Antonio on 12/4 ... Scored his 3,000th career point vs. Memphis on 11/9 ... Notched 17 points and 10 rebounds at L.A. Clippers on 10/31 ... DNP-CD at L.A. Clippers on 11/26

... 2007-08 (Denver): Appeared in 74 games, averaging 12.4 points, 2.1 rebounds and 1.7 assists in 19.2 minutes ... Set career-highs for field goal percentage (.461) and 3FG percentage (.403) ... Ranked first in the NBA in three-point field goals made per 48 minutes (5.3) and seventh in points per 48 minutes (30.6) ... Finished sixth in voting for the NBA's Sixth Man of the Year Award ... His 13 20-point performances were the most by any player in

#5 J.R. SMITH

CONT.

the NBA to not record a start ... 157 treys were the fifth-most in a single-season in Nuggets history ... Made six or more three-pointers seven times, which were the second-most 6+ 3FG outings in the entire NBA (Peja Stojakovic, 8) ... Connected on seven three-pointers in the fourth quarter at Memphis on 3/24, marking the second time this season he has tied the Nuggets team record for 3FG makes in a single quarter (also, fourth quarter at Chicago on 2/22) ... DNP-CD five times ... Suspended for the first three games of the regular season for conduct detrimental to the team ... 2006-07 (Denver): Averaged 13.0 points and 2.3 rebounds in 63 games (24 starts) ... Led the Nuggets in scoring eight times ... Tied for sixth in the NBA in three-point field goal makes per game (2.4), ranked seventh in 3FG attempts per game (6.1) and tied for 27th in three-point field goal percentage (.390) ... DNP-CD twice ... Missed eight of nine games from 2/23-3/11 while recovering from arthroscopic surgery on his left knee to repair a torn lateral meniscus suffered at San Antonio on 2/20 ... Served a 10-game NBA suspension from 12/18–1/8 ... 2005-06 (New Orleans/Oklahoma City): Averaged 7.7 points, 2.0 rebounds and 1.1 assists in 55 games ... Led team in scoring three times and in rebounds and assists once each ... Scored 10+ points on 21 occasions and had two 20+ point nights ... Had one double-double ... Started first 24 games of the season (25 total starts) and averaged 12.5 points, 3.3 rebounds and 2.0 assists ... Spent seven games on the Inactive List, four between 11/15 and 11/19 with a sprained left ankle ... DNP-CD 20 times ... 2004-05 (New Orleans): Named the got milk? Western Conference Rookie of the Month for January after averaging 8.4 points, 2.2 rebounds and 2.2 assists in 16 games, in February after averaging 14.6 points, 2.3 assists and 1.8 rebounds in 12 games, and in March after averaging 16.4 points, 2.8 rebounds and 2.2 assists in 14 games ... Finished fifth in scoring, third in three-point field goals made, second in three-point field goals attempted and ninth in three-point percentage among rookies (tops in scoring among Western Conference rookies) ... Led or tied for the team lead in scoring 17 times and in assists four times ... Scored in double figures 33 times and scored 20 or more 12 times ... Averaged 17.4 points and 2.7 assists over the last 23 games of the season ... Finished third in the 2005 Sprite Rising Stars Slam Dunk Contest at All-Star Weekend ... Missed the game 11/26 at Phoenix due to personal reasons ... DNP-CD five times.

PLAYOFFS:

Has appeared in 30 career playoff games, all with Denver ... **2010 (Denver):** Played in all six games against Utah in the first round, averaging 11.2 points and 3.8 rebounds in 26.5 minutes ... Scored 20 points (4-10 3FG) and grabbed six rebounds in Game 1 ... Finished with 10 points and set playoff career-highs with seven rebounds and 34 minutes in Game 4 ... Scored 17 points (5-9 FG, 4-5 3FG) in Game 5 ... **2009 (Denver):** Helped lead the Nuggets to the Western Conference Finals (WCF), averaging 14.9 points, 3.3 rebounds and 2.8 assists in 27.2 minutes in 16 games (all as a reserve) ... Scored 24 points during Game 6 of the WCF vs. L.A. Lakers on 5/29 ... Totaled 24 points (4-9 3FG), four assists and two steals in Game 4 of the WCF vs. L.A. Lakers on 5/25 ... Averaged 16.6 points in six games against Dallas during the Western Conference Semifinals ... Finished with 18 points (4-10 3FG), five rebounds and a playoff career-high-tying six assists in Game 5 of the Western Semis vs. Dallas on 5/13 ... **2008 (Denver):** Played in all four games against the Lakers ... Averaged 18.3 points (third-best on the team) in 27.0 minutes ... Scored a career-playoff-high 26 points in Game 4 ... **2007:** Appeared in four of Denver's five playoff games vs. San Antonio, averaging 4.5 points and 2.3 rebounds in 11.8 minutes.

J.R. Smith / Denver Nuggets																					
DATE TM @ OPP WL O P G GS 10/27/2010 DEN V UTA W 1 0	MIN 23	FG	FGA 7	FG% .143	FG3	FG3A 4	FG3% .250	FT 1	FTA 2	FT % .500	OREB 0	DREB 3	REB 3	AST 0	PF 1	DQ 0	STL 1	TO 0	BLK 0	PTS 4	PPG 4.0
10/29/2010 DEN @ NO .L 2 0	23	3	8	.375	1		1.000	5	6	.833	1	2	3	2	2	0	1	3	0	12	4.0 8.0
10/30/2010 DEN @ HOU W 3 0	17	4	8	.500	1	4	.250	1		1.000	0	2	2	0	4	0	1	1	0	10	8.7
11/03/2010 DEN v DAL .L 4 0 11/05/2010 DEN v LAC W 5 0	17 26	2 4	8 9	.250	1	4	.250 .333	0 1	0	1.000	1 1	2 2	3	2 2	0 3	0 0	1 1	1 0	0	5 10	7.8 8.2
11/06/2010 DEN @ DAL W 6 0	34	4	10	.400	1		1.000	2	3	.667	1	5	6	5	1	0	5	0	0	11	8.7
11/08/2010 DEN @ CHI .L 7 0	18	3	7	.429	2	3	.667	2		.400	0	4	4	1	4	0	1	1	0	10	8.9
11/09/2010 DEN @ IND .L 8 0 11/11/2010 DEN v LAL W 9 0	23 26	3 4	13 6	.231 .667	1 2	3 4	.333 .500	4		1.000	1 0	2 5	3 5	4	2 2	0	1	0 2	0	11 13	9.1 9.6
11/15/2010 DEN @ PHO .L - DNP																					
11/16/2010 DEN v NY W 10 0 11/18/2010 DEN @ POR .L - DNP	1	0	0		0	0		0	0		0	0	0	0	1	0	0	0	0	0	8.6
11/20/2010 DEN V NJ W 11 0	19	5	9	.556	1	2	.500	0	1	.000	0	1	1	3	0	0	0	1	0	11	8.8
11/22/2010 DEN @ GS W 12 0	16	1	7	.143	0	2	.000	2		1.000	1	2	3	1	3	0	0	0	0	4	8.4
11/26/2010 DEN v CHI W 13 0 11/28/2010 DEN v PHO W 14 0	28 30	3 8	9 15	.333	0 6	2 11	.000	3 8	4 11	.750	1 2	8 6	9 8	2 2	3 5	0 0	0 2	0 1	0	9 30	8.5 10.0
12/01/2010 DEN V MIL W 15 0	32	8	16	.500	2	6	.333	2	3	.667	1	9	10	1	4	0	2	2	Ő	20	10.7
12/03/2010 DEN v LAC W 16 0 12/05/2010 DEN v MEM W 17 0	25 19	6 1	10 8	.600	3 0	5 2	.600	6 3	7	.857	1 0	3 3	4 3	1 1	3 2	0 0	0 1	5 2	0	21 5	11.3 10.9
12/05/2010 DEN v MEM W 17 0 12/07/2010 DEN @ CHA .L 18 0	24	5	9	.556	4	6	.667	0	0		1	2	3	0	3	0	2	4	0	14	11.1
12/08/2010 DEN @ BOS .L 19 0	26	7	18	.389	2	4	.500	0	0		1	4	5	0	3	0	1	2	0	16	11.4
12/10/2010 DEN @ TOR W 20 0 12/12/2010 DEN @ NY .L 21 0	28 22	3 2	8 8	.375 .250	2 1	6 2	.333 .500	3 2	3	1.000	1	2 4	3 5	4 2	0 2	0 0	2 1	1 0	0 0	11 7	11.4 11.1
12/14/2010 DEN V ORL W 22 0	21	6	13	.462	2	4	.500	2	3	.667	1	1	2	2	2	0	1	1	Ő	16	11.4
12/16/2010 DEN v SA .L 23 0 12/18/2010 DEN v MIN W 24 0	25 28	3 5	6	.500	0	1 7	.000	6	7 7	.857	0	3 3	3	1 3	0 3	0 0	0	3	0	12 18	11.4
12/18/2010 DEN 0 MIN W 24 0 12/22/2010 DEN 0 SA .L - F 25 1	20	8	11 18	.455	2 4	10	.286	6 2		.857	1	6	4 7	3	4	0	1 2	2 2	1	22	11.7 12.1
12/25/2010 DEN @ OKC .L - F 26 2	28	1	4	.250	0	2	.000	4		1.000	0	3	3	0	5	0	1	2	0	6	11.8
12/26/2010 DEN v PHI .L - F 27 3 12/28/2010 DEN v POR W F 28 4	37 37	4 6	14 15	.286	1 3	9 6	.111	0 2	0 4	.500	2 0	9 2	11 2	3 3	2 1	0 0	2 1	1 1	1 0	9 17	11.7 11.9
12/29/2010 DEN @ MIN W F 29 5	31	4	16	.250	0	5	.000	4	6	.667	1	2	3	5	1	0	3	0	0	12	11.9
01/01/2011 DEN v SAC W 30 5	26	7	12	.583	3	5	.600	0	1	.000	1	3	4	3	2	0	2	2	1	17	12.1
01/03/2011 DEN v HOU W 31 5 01/05/2011 DEN @ LAC .L 32 5	20 30	1 2	8 7	.125 .286	0 1	2 3	.000	0 4	0 4	1.000	1 0	1 7	2 7	2 4	0 1	0 0	0 1	0	1 2	2 9	11.8 11.7
01/06/2011 DEN @ SAC .L 33 5	12	1	5	.200	0	2	.000	0	0		0	1	1	0	2	0	0	2	0	2	11.4
01/09/2011 DEN v NO .L 34 5 01/11/2011 DEN v PHO W 35 5	32 22	3 5	9 6	.333	0	3 1	.000	3 5	6 5	.500	1 0	5 3	6 3	4 2	1 3	0	1 0	2 1	0	9 15	11.3 11.4
01/11/2011 DEN V PHO W 35 5 01/13/2011 DEN V MIA W 36 5	22	10	17	.588	8	14	.571	0	0		0	5	7	2	4	0	1	2	0	28	11.4
01/15/2011 DEN v CLE W 37 5	21	6	10	.600	1	3	.333	0	0		1	1	2	5	2	0	0	1	1	13	11.9
01/16/2011 DEN @ SA .L 38 5 01/19/2011 DEN v OKC W 39 5	27 23	5 1	10 6	.500	1 0	2 1	.500	1 6	2	.500	1 0	5 2	6 2	4	4 2	0 0	4 2	1 1	0 1	12 8	11.9 11.8
01/21/2011 DEN v LAL .L 40 5	15	2	6	.333	0	1	.000	1		1.000	0	1	1	0	2	0	1	0	0	5	11.7
01/23/2011 DEN v IND W 41 5 01/25/2011 DEN @ WAS W DNP	25	4	9	.444	0	2	.000	0	1	.000	1	1	2	2	1	0	2	3	0	8	11.6
01/26/2011 DEN @ DET W 42 5	22	4	8	.500	0	2	.000	0	2	.000	0	3	3	1	2	0	0	0	0	8	11.5
01/28/2011 DEN @ CLE W 43 5		4	8	.500	2	3	.667	0	0		0	1	1	0	1	0	1	0	1		11.4
01/30/2011 DEN @ PHI .L 44 5 01/31/2011 DEN @ NJ .L 45 5	31 25	9 4	17 6	.529	0	1 2	.000	5 2	6 4	.833	1 0	8 0	9 0	1 2	3 4	0	3 0	2 0	0	23 10	11.7 11.7
02/02/2011 DEN V POR W 46 5	27	5	9	.556	1	3	.333	5	6	.833	1	2	3	2	2	Ő	2	2	0	16	11.8
02/04/2011 DEN V UTA .L 47 5	20	2	6	.333	0	2	.000	1	2	.500	0	4	4	3	4	0	2	2	0	5	11.6
02/05/2011 DEN @ MIN W 48 5 02/07/2011 DEN v HOU .L 49 5	27 34	6 2	11 9	.545	1 0	4 2	.250	1 3	5	1.000	0 1	7 5	7 6	2 3	1 3	0 0	3 1	1 2	0	14 7	11.7 11.6
02/09/2011 DEN @ GS .L 50 5	27	7	12	.583	1	5	.200	1	2	.500	0	7	7	6	1	0	2	1	0	16	11.7
02/10/2011 DEN v DAL W 51 5 02/13/2011 DEN @ MEM .L 52 5	13 23	0 6	0 7	.857	0	0		0 2	0	1.000	0 0	0 1	0 1	1 2	0 3	0	0 2	2 0	0 1	0 14	11.4 11.5
02/14/2011 DEN @ HOU .L 53 5	23	2	8	.250	0	1	.000	2		1.000	1	4	5	2	2	0	1	Ő	Ū.	6	11.4
02/16/2011 DEN @ MIL W 54 5	23	1	5	.200	0	1	.000	1		.500	0	3	3	0	2	0	0 2	1 2	0	3	11.2
02/22/2011 DEN v MEM W F 55 6 02/24/2011 DEN v BOS W 56 6	42 26	9 5	22 9	.409 .556	6 1	11 2	.545 .500	2 1	2	1.000	1 0	8	8 8	5 1	3 2	0 0	2	2	1	26	11.5 11.5
02/25/2011 DEN @ POR .L 1 - 57 6	19	3	8	.375	0	1	.000	2		1.000	1	5	6	1	3	0	2	1	0	8	11.4
02/28/2011 DEN v ATL W 58 6 03/02/2011 DEN v CHA W 59 6	25 26	6 5	10 8	.600	2 3	4 5	.500 .600	5 1	6 1	.833	0	7 6	7 6	3 5	1 3	0 0	0 1	1 2	2 0	19 14	11.6 11.6
03/03/2011 DEN @ UTA W 60 6	17	2	5	.400	0	1	.000	4	6	.667	0	2	2	2	3	0	1	2	0	8	11.6
03/05/2011 DEN @ LAC .L 61 6		2	11	.182 .308	0	2	.000	1	3	.333	2	4 3	6	0 3	3	0	1 2	1	0	5	11.4
03/10/2011 DEN @ PHO W 62 6 03/12/2011 DEN v DET W 63 6	24 30	4 11	13 22	.308	3 9	8 16	.375 .563	1 0	2 0	.500	1 1	3	4	3	2 0	0 0	2	1 1	0 0	12 31	11.5 11.8
03/14/2011 DEN @ NO W 64 6		5	12	.417	5	8	.625	3	4	.750	0	3	3	0	2	0	2	2	0		11.9
03/16/2011 DEN @ ATL W 65 6 03/18/2011 DEN @ ORL .L 66 6	21 16	6 1	10 5	.600 .200	3 1	5 4	.600 .250	0	0		0	2 1	2 1	2 0	0 2	0	0 1	1 0	0		11.9 11.8
03/19/2011 DEN @ MIA .L 67 6		11	19	.579	4	9	.444	1	2	.500	0	3	3	0	1	0	Û	Ő	0		12.0
03/21/2011 DEN V TOR W 68 6		4	11	.364	2	8	.250	3	5	.600	1	9	10	8	4	0	1	2	0		12.0
03/23/2011 DEN v SA W 69 6 03/25/2011 DEN v WAS W 70 6	20 31	6 5	9 11	.667 .455	2 3	3 5	.667 .600	4 1	4 2	1.000	0 2	1 1	1 3	0 6	3 2	0 0	1 0	2 1	0 1		12.1 12.1
03/30/2011 DEN v SAC W 71 6	31	8	11	.727	1	3	.333	0	0		0	5	5	4	3	0	2	2	0	17	12.2
04/01/2011 DEN @ SAC W 72 6 04/03/2011 DEN @ LAL W 73 6	20 16	3 2	7 8	.429 .250	1 0	3 1	.333	3 0	4 0	.750	1 0	2 1	3 1	1 2	3 5	0 0	3 2	3 0	0 0	10 4	12.2 12.1
04/03/2011 DEN @ LAL W 73 6 04/05/2011 DEN v OKC .L 74 6		2	8 7	.429	0	1	.000	0	0		0	1 4	1 4	2	5 1	0	2	0	0		12.1
04/06/2011 DEN @ DAL W 75 6		9	14	.643	3	5	.600	2		1.000	1	4	5	3	1	0	0	0	1		12.1
04/08/2011 DEN @ OKC .L 76 6 04/09/2011 DEN v MIN W 77 6	26 32	1 6	6 16	.167 .375	1 6	3 13	.333 .462	3 0	6 0	.500	0 1	1 7	1 8	3 3	3 0	0 0	0 1	2 1	0 0		12.0 12.1
04/11/2011 DEN v GS W 78 6	31	6	17	.353	4	9	.444	6	8	.750	0	5	5	3	3	0	0	0	1	22	12.2
04/13/2011 DEN @ UTA .L 79 6 TOTALS 79 6		5 341	12 784	.417	1 124	4 318	.250	3 163	4 221	.750	2 45	1 277	3 322	3 175	2 173	0 0	2 92	6 100	0 16		12.3
TOTALS 79 6	1968	341	784	.435	124	210	. 390	100	221	.738	45	211	522	1/5	112	0	92	100	τ0	209	12.3

NUGGETS STATISTICS

Through April 13 (50-32)

DENVER NUGGETS

		-F1	ELD GO	ALS-	-3-1	POINT	FG	-FREE	THROWS-	R	EBOUN	DS								
PLAYER	G GS MI	N FG	FGA	PCT	FG	FGA	PCT	FT F	А РСТ	OFF	DEF	TOT	AST	PF	DQ	STL	то	BLK	PTS	AVG
Anthony	50 50 177	4 437	967	.452	42	126	.333	343 43	.7 .823	77	305	382	140	134	2	43	142	31	1259	25.2
Billups	51 51 164	6 235	536	.438	105	238	.441	265 28	.923	12	113	125	271	94	0	52	129	12	840	16.5
Gallinari (TOT)	62 60 210	4 265	640	.414	103	293	.352	337 3		59	246	305	104	144	0	51	83	27	970	15.6
Gallinari (DEN)	14 12 43	3 54	131	.412	20		.370	78 10		11	65	76	22	27	0	13	25	9	206	14.7
Felton (TOT)	75 54 273		1005	.425			.353	194 24		48	221	269	625	150	0	125	221	11	1164	15.5
Felton (DEN)	21 0 66		204	.431			.459		.617	8	67	75	137	37	0	28	45	0	241	11.5
Chandler (TOT)	72 49 240		953	.450			.350	130 1		75	333	408	120	199	2	48	104	94	1100	15.3
Chandler (DEN)	21 19 64		241	.419			.347		2 .810	13	92	105	34	47	0	14	37	24	262	12.5
Nene	75 75 229		654	.615	1		.200	286 40		145	426	571	149	238	5	84	134	73	1091	14.5
Afflalo	69 69 232		627	.498			.423	138 1		45	206	251	168	153	2	34	71	31	867	12.6
Smith	79 6 196		784	.435			.390	163 22		45	277	322	175	173	0	92	100	16	969	12.3
Lawson	80 31 210		688	.503			.404	172 22		67	142	209	377	133	1	80	137	4	933	11.7
Harrington	73 3 166		675	.416			.357	86 11		76	256	332	101	202	4	39	106	10	765	10.5
Martin	48 48 123		362	.511	2		.222		2.583	67	230	297	109	136	2	43	59	35	414	8.6
Andersen	45 0 73		137	.599	0		.000	86 13		75	144	219	20	79	1	23	25	58	250	5.6
Forbes	63 11 79		273	.454	19		.328		.678	28	88	116	49	77	0	23	46	6	326	5.2
Williams	42 32 71		181	.453	0	0			6.739	74	149	223	19	92	0	18	37	22	198	4.7
Mozgov (TOT)	45 14 52		133	.474	0	0			.712	46	75	121	15	84	1	15	35	25	163	3.6
Mozgov (DEN)	11 0 6		21	.524	0	0		6	8.750	5	12	17	0 7	8	0	1	3	2 25	28	2.5
Koufos (TOT)	50 2 43		150	.453	0	2	.000		3.558	57	73	130		59	0	10	31		160	3.2
Koufos (DEN)	11 1 9		42	.500	0	0			.9 .632	15	18	33	0	9	0	2	6	5	54	4.9
Balkman	5 0 4		9	.556	0	0		3 13 2	4 .750	1 27	3	4 74	2	11	0	3 4	0	2	13	2.6
Ely	30 2 36 14 0 15		51 30	.549	4	12	.333	2	1 .619 2 1.000	27	47 12	12	14 26	50 19	1 0	4 9	14 14	11 1	69 26	2.3 1.9
Carter					-			-		-						2		-		
NUGGETS	82 - 1970 82 - 1970		6613 6876		662 1 576 1			L859 242 L539 203			2652 2525				18 7		1157 1127	352 488		107.5 102.7
OPPONENTS	82 - 1970	2 3123	68/6	.459	5/6 .	10/5	.344	1539 20.	./50	864	2525	3389	1820	1864	'	911	1127	488	8421	102.7
	SING	LE-GAME	E HIGHS				AVI	ERAGE PI	RGAME			c	AREEF	R HIGH	ıs (C	=SET,	T=T1	ED TH	IS SEA	SON) -
PLAYER				PTS	MIN	REB	AST	r sti	то	BLK	PT	s	FG	FGA	FT	FI	'A F	REB	IS SEA AST	PTS
PLAYER Anthony	MIN REB . 44 22	AST ST 8 4	TO BL 6 3	PTS 50	MIN 35.5	REB 7.6	AS 2.8	r sr 3 0.8	TO	BLK 0.62	25.	s 2	FG 19	FGA 35	FT 19	F1 2	'A F	22C	AST 11	PTS 50T
PLAYER Anthony Billups	MIN REB . 44 22 39 5	AST ST 8 4 13 4	TO BL 6 3 7 1	PTS 50 36	MIN 35.5 32.3	REB 7.6 2.5	AS1 2.8 5.3	r sr 3 0.80 3 1.02	TO 2.8 2.5	BLK 0.62 0.24	25. 16.	s 2 5	FG 19 13	FGA 35 25	FT 19 18	F1 2 2	'A F 24 20	22C 12	AST 11 19	PTS 50T 39
PLAYER Anthony Billups Gallinari (TOT)	MIN REB . 44 22 39 5 52 13	AST ST 8 4 13 4 5 4	TO BL 6 3 7 1 5 3	PTS 50 36 31	MIN 35.5 32.3 33.9	REB 7.6 2.5 4.9	AS1 2.8 5.3 1.7	F ST 3 0.80 3 1.02 7 0.82	TO 2.8 2.5 1.3	BLK 0.62 0.24 0.44	25. 16. 15.	s 2 5 6	FG 19	FGA 35	FT 19	F1 2 2	'A F	22C	AST 11	PTS 50T
PLAYER Anthony Billups	MIN REB 44 22 39 5 52 13 42 9	AST ST 8 4 13 4 5 4 3 3	TO BL 6 3 7 1 5 3 4 3	PTS 50 36 31 30	MIN 35.5 32.3 33.9 30.9	REB 7.6 2.5 4.9 5.4	AST 2.8 5.3 1.7 1.6	r sr 3 0.8 3 1.02 7 0.82 5 0.93	TO 2.8 2.5 1.3 1.8	BLK 0.62 0.24	25. 16. 15. 14.	s 2 5 6 7	FG 19 13	FGA 35 25 22	FT 19 18	F1 2 2	'A F 24 20	22C 12	AST 11 19	PTS 50T 39 31T
PLAYER Anthony Billups Gallinari (TOT) Gallinari (DEN) Felton (TOT)	MIN REB 44 22 39 5 52 13 42 9 53 10	AST ST 8 4 13 4 5 4 3 3 17 7	TO BL 6 3 7 1 5 3 4 3 6 1	PTS 50 36 31 30 35	MIN 35.5 32.3 33.9 30.9 36.5	REB 7.6 2.5 4.9 5.4 3.6	AS1 2.8 5.3 1.5 1.6 8.3	r sr 3 0.89 3 1.02 7 0.82 5 0.93 3 1.67	TO 2.8 2.5 1.3 1.8 2.9	BLK 0.62 0.24 0.44 0.64 0.15	25. 16. 15. 14. 15.	s 2 5 6 7 5	FG 19 13	FGA 35 25	FT 19 18	F1 2 2 C 1	'A F 24 20	22C 12	AST 11 19	PTS 50T 39
PLAYER Anthony Billups Gallinari (TOT) Gallinari (DEN) Felton (TOT) Felton (DEN)	MIN REB 44 22 39 5 52 13 42 9 53 10 42 7	AST ST 8 4 13 4 5 4 3 3 17 7 14 4	TO BL 6 3 7 1 5 3 4 3 6 1 5 0	PTS 50 36 31 30 35 22	MIN 35.5 32.3 33.9 30.9 36.5 31.6	REB 7.6 2.5 4.9 5.4 3.6 3.6	AS1 2.8 5.3 1.7 1.6 8.3 6.5	ST 3 0.80 3 1.02 7 0.82 5 0.93 3 1.67 5 1.33	TO 2.8 2.5 1.3 1.8 2.9 2.1	BLK 0.62 0.24 0.44 0.64 0.15 0.00	25. 16. 15. 14. 15. 11.	s 2 5 6 7 5 5	FG 19 13 10 13T	FGA 35 25 22 24	FT 19 18 16 13	FT 2 2 C 1 1	PA F 24 20 .7C .6	22C 12 13C	AST 11 19 8 19	PTS 50T 39 31T 35C
PLAYER Anthony Billups Gallinari (TOT) Gallinari (DEN) Felton (TOT) Felton (DEN) Chandler (TOT)	MIN REB. 44 22 39 5 52 13 42 9 53 10 42 7 45 16	AST ST 8 4 13 4 5 4 3 3 17 7 14 4 7 3	TO BL 6 3 7 1 5 3 4 3 6 1 5 0 6 6	PTS 50 36 31 30 35 22 31	MIN 35.5 32.3 33.9 30.9 36.5 31.6 33.3	REB 7.6 2.5 4.9 5.4 3.6 3.6 5.7	AST 2.8 5.3 1.7 1.6 8.3 6.5	T ST1 3 0.81 3 1.02 7 0.82 5 0.93 3 1.67 5 1.33 7 0.67	TO 2.8 2.5 1.3 1.8 2.9 2.1 1.4	BLK 0.62 0.24 0.44 0.64 0.15 0.00 1.31	25. 16. 15. 14. 15. 11. 15.	s 2 5 6 7 5 5 3	FG 19 13 10	FGA 35 25 22	FT 19 18 16	FT 2 2 C 1 1	24 20 .7C	22C 12 13C	AST 11 19 8	PTS 50T 39 31T
PLAYER Anthony Billups Gallinari (TOT) Gallinari (DEN) Felton (TOT) Felton (DEN) Chandler (TOT) Chandler (DEN)	MIN REB 44 22 39 5 52 13 42 9 53 10 42 7 45 16 41 10	AST ST 8 4 13 4 5 4 3 3 17 7 14 4 7 3 3 3	TO BL 6 3 7 1 5 3 4 3 6 1 5 0 6 6 6 6	PTS 50 36 31 30 35 22 31 27	MIN 35.5 32.3 33.9 30.9 36.5 31.6 33.3 30.6	REB 7.6 2.5 4.9 5.4 3.6 3.6 5.7 5.0	AST 2.8 5.3 1.6 8.3 6.5 1.6	r stri 3 0.8 3 1.02 7 0.82 5 0.93 3 1.67 5 1.33 7 0.67 5 1.33 7 0.67 5 0.67	TO 2.8 2.5 1.3 1.8 2.9 2.1 1.4 1.8	BLK 0.62 0.24 0.44 0.64 0.15 0.00 1.31 1.14	PT 25. 16. 15. 14. 15. 11. 15. 12.	S 2 5 6 7 5 5 3 5 5	FG 19 13 10 13T 15	FGA 35 25 22 24 23	FT 19 18 16 13 11	F1 2 2 C 1 1	2A 20 .7C .6 .2	22C 12 13C 11	AST 11 19 8 19 7C	PTS 50T 39 31T 35C 35
PLAYER Anthony Billups Gallinari (TOT) Gallinari (DEN) Felton (TOT) Felton (DEN) Chandler (TOT) Chandler (DEN) Nene	MIN REB 44 22 39 5 52 13 42 9 53 10 42 7 45 16 41 10 40 15	AST ST 8 4 13 4 5 4 3 3 17 7 14 4 7 3 3 3 6 5	TO BL 6 3 7 1 5 3 4 3 6 1 5 0 6 6 6 6 5 4	PTS 50 36 31 30 35 22 31 27 28	MIN 35.5 32.3 33.9 30.9 36.5 31.6 33.3 30.6 30.5	REB 7.6 2.5 4.9 5.4 3.6 3.6 5.7 5.0 7.6	AST 2.8 5.3 1.6 8.3 6.5 1.6 2.0	T STI 3 0.8 3 1.02 7 0.82 5 0.93 3 1.67 5 1.32 7 0.67 5 1.32 7 0.67 5 1.32 7 0.67 5 1.32 7 0.67 5 1.32 7 0.67 5 0.12	TO 5 2.8 2 2.5 2 1.3 8 1.8 2 2.9 3 2.1 1.4 1.8 2 1.8	BLK 0.62 0.24 0.44 0.64 0.15 0.00 1.31 1.14 0.97	25. 16. 15. 14. 15. 11. 15. 12. 14.	S 2 5 6 7 5 5 3 5 5 5	FG 19 13 10 13T 15 12	FGA 35 25 22 24 23 19	FT 19 18 16 13 11	FT 2 2 C 1 1 1 T 1	24 20 .7C .6 .2	22C 12 13C 11 17	AST 11 19 8 19 7C 8	PTS 50T 39 31T 35C 35 28T
PLAYER Anthony Billups Gallinari (TOT) Gallinari (DEN) Felton (TOT) Felton (DEN) Chandler (TOT) Chandler (DEN) Nene Afflalo	MIN REB 44 22 39 5 52 13 42 9 53 10 42 7 45 16 41 10 40 15 41 11	AST ST 8 4 13 4 5 4 3 3 17 7 14 4 7 3 3 3 6 5 5 3	TO BL 6 3 7 1 5 3 4 3 6 1 5 0 6 6 6 6 5 4 5 3	PTS 50 36 31 30 35 22 31 27 28 31	MIN 35.5 32.3 33.9 30.9 36.5 31.6 33.3 30.6 30.5 33.7	REB 7.6 2.5 4.9 5.4 3.6 3.6 5.7 5.0 7.6 3.6	AST 2.8 5.3 1.7 1.6 8.3 6.5 1.6 2.0 2.4	T STI 3 0.8 3 1.02 7 0.82 5 0.93 3 1.67 5 1.33 7 0.67 5 0.67 6 0.67 0 1.12 4 0.49	TO 5 2.8 2 2.5 2 1.3 3 1.8 2 2.9 3 2.1 1.4 1.8 2 1.8 2 1.8 2 1.8 1.0	BLK 0.62 0.24 0.44 0.64 0.15 0.00 1.31 1.14 0.97 0.45	PT 25. 16. 15. 14. 15. 11. 15. 12. 14. 12.	S 2 5 6 7 5 5 3 5 5 5 6	FG 19 13 10 13T 15 12 11C	FGA 35 25 22 24 23 19 17C	FT 19 18 16 13 11 12 8	FT 2 2 2 2 2 1 1 1 1 T 1	24 20 .7C .66 .2 .5C 8T	REB 22C 12 13C 11 17 17 13	AST 11 19 8 19 7C 8 7	PTS 50T 39 31T 35C 35 28T 31C
PLAYER Anthony Billups Gallinari (TOT) Gallinari (DEN) Felton (TOT) Felton (DEN) Chandler (TOT) Chandler (DEN) Nene Afflalo Smith	MIN REB 44 22 39 5 52 13 42 9 53 10 42 7 45 16 41 10 40 15 41 11 42 11	AST ST 8 4 13 4 5 4 3 3 17 7 14 4 7 3 3 3 6 5 5 3 8 5	TO BL 6 3 7 1 5 3 4 3 6 1 5 0 6 6 5 4 5 3 6 2	PTS 50 36 31 30 35 22 31 27 28 31 31 31	MIN 35.5 32.3 33.9 30.9 36.5 31.6 33.3 30.6 30.5 33.7 24.9	REB 7.6 2.5 4.9 5.4 3.6 3.6 5.7 5.0 7.6 3.6 4.1	AST 2.8 5.3 1.7 1.6 8.3 6.5 1.7 1.6 2.0 2.4 2.2	T STI 3 0.8 3 1.02 7 0.82 5 0.93 3 1.67 5 1.33 7 0.67 5 0.67 6 0.67 0 1.12 4 0.49 2 1.16	TO 5 2.8 2 .5 1.3 5 2.9 2.1 1.4 1.4 1.8 1.8 1.8 1.8 1.8 1.8 1.8 1.3 1.4 1.4 1.8 1.8 1.3 1.4 1.8 1.3 1.4 1.8 1.3 1.4 1.5 1.3 1.4 1.5 1.3 1.4 1.5 1.4 1.5 1.5 1.5 1.5 1.5 1.5 1.5 1.5	BLK 0.62 0.24 0.44 0.64 0.15 0.00 1.31 1.14 0.97 0.45 0.20	PT 25. 16. 15. 14. 15. 11. 15. 12. 14. 12. 12. 12.	S 2 5 6 7 5 5 3 5 5 6 3	FG 19 13 10 13T 15 12 11C 15	FGA 35 25 22 24 23 19 17C 27	FT 19 18 16 13 11 12 8 10	FT 2 2 C 1 1 1 T 1 1	24 20 .7C .66 .2 .5C .8T .1T	REB 22C 12 13C 11 17 17 13 11C	AST 11 19 8 19 7c 8 7 8T	PTS 50T 39 31T 35C 35 28T 31C 45
PLAYER Anthony Billups Gallinari (TOT) Gallinari (DEN) Felton (TOT) Felton (DEN) Chandler (TOT) Chandler (DEN) Nene Afflalo Smith Lawson	MIN REB 44 22 39 5 52 13 42 9 53 10 42 7 45 16 41 10 40 15 41 11 42 11 44 7	AST ST 8 4 13 4 5 4 3 3 17 7 14 4 7 3 6 5 5 3 8 5 11 6	TO BL 6 3 7 1 5 3 4 3 6 1 5 0 6 6 6 6 5 4 5 3 6 2 6 1	PTS 50 36 31 30 35 22 31 27 28 31 31 31 37	MIN 35.5 32.3 33.9 30.9 36.5 31.6 33.3 30.6 30.5 33.7 24.9 26.3	REB 7.6 2.5 4.9 5.4 3.6 5.7 5.0 7.6 3.6 4.1 2.6	AST 2.8 5.3 1.6 8.3 6.5 1.6 2.0 2.4 2.2 4.5	r string 3 0.89 3 1.02 7 0.82 5 0.92 3 1.67 5 1.33 7 0.66 5 0.67 6 0.67 0 1.12 4 0.42 2 1.10 7 1.00	TO 5 2.8 2.5 1.3 2.9 2.1 1.4 1.8 1.8 2.9 3 2.1 1.4 1.8 1.8 1.8 2.9 3 2.1 1.4 1.8 1.8 1.8 1.3 1.7 1.7 1.7 1.7 1.7 1.7 1.7 1.7	BLK 0.62 0.24 0.44 0.64 0.15 0.00 1.31 1.14 0.97 0.45 0.20 0.05	PT 25. 16. 15. 14. 15. 11. 15. 12. 14. 12. 12. 12. 11.	S 2 5 6 7 5 5 3 5 5 6 3 7	FG 19 13 10 13T 15 12 11C 15 11C	FGA 35 25 22 24 23 19 17C 27 18C	FT 19 18 16 13 11 12 8 10 8	FT 2 2 C 1 1 1 T 1 T 1	24 20 .7C .6 .2 .5C 8T .1T .1	EB 22C 12 13C 11 17 17 13 11C 7C	AST 11 19 8 19 7C 8 7 8T 11C	PTS 50T 39 31T 35C 35 28T 31C 45 37C
PLAYER Anthony Billups Gallinari (TOT) Gallinari (DEN) Felton (TOT) Felton (DEN) Chandler (TOT) Chandler (DEN) Nene Afflalo Smith Lawson Harrington	MIN REB 44 22 39 5 52 13 42 9 53 10 42 7 45 16 41 10 40 15 41 11 42 11 44 7 38 10	AST ST 8 4 13 4 5 4 3 3 17 7 14 4 7 3 6 5 5 3 6 5 11 6 6 3	TO BL. 6 3 7 1 5 3 4 3 6 1 5 0 6 6 5 4 5 0 6 6 5 4 5 3 6 2 6 1 6 2 6 1 6 2	PTS 50 36 31 30 35 22 31 27 28 31 31 31 37 31	MIN 35.5 32.3 33.9 30.9 36.5 31.6 33.3 30.6 30.5 33.7 24.9 26.3 22.8	REB 7.6 2.5 4.9 5.4 3.6 3.6 5.7 5.0 7.6 3.6 4.1 2.6 4.5	AST 2.8 5.3 1.7 1.6 8.3 6.5 1.7 2.0 2.4 2.2 4.7	r stri 3 0.89 3 1.02 5 0.93 5 1.63 5 1.63 7 0.66 5 0.67 6 0.67 1.12 1.12 4 0.42 7 1.00 4 0.53	TO 5 2.8 2.5 1.3 1.8 2.9 2.1 1.4 1.8 1.8 1.8 1.8 1.8 1.3 1.7 1.5	BLK 0.62 0.24 0.44 0.15 0.00 1.31 1.14 0.97 0.45 0.20 0.05 0.14	PT 25. 16. 15. 14. 15. 11. 15. 12. 14. 12. 12. 12. 11.	S 2 5 6 7 5 5 3 5 5 6 3 7 5	FG 19 13 10 13T 15 12 11C 15 11C 17	FGA 35 25 22 24 23 19 17C 27 18C 28	FT 19 18 16 13 11 12 8 10 8 10 8	FT 2 2 C 1 1 1 T 1 T 1 T 1 T 1	PA F 24 20 .7C .6 .2 .5C 8T .1T .1 .6	REB 22C 12 13C 11 17 17 13 11C 7C 18	AST 11 19 8 19 7C 8 7 8T 11C 9	PTS 50T 39 31T 35C 35 28T 31C 45 37C 42
PLAYER Anthony Billups Gallinari (TOT) Gallinari (DEN) Felton (TOT) Felton (DEN) Chandler (TOT) Chandler (DEN) Nene Afflalo Smith Lawson Harrington Martin	MIN REB 44 22 39 5 52 13 42 9 53 10 42 7 45 16 41 10 40 15 41 11 42 11 42 11 44 7 38 10 36 13	AST ST 8 4 13 4 5 4 3 3 17 7 14 4 7 3 3 3 6 5 5 3 8 5 11 6 6 3 7 4	TO BL. 6 3 7 1 5 3 4 3 6 1 5 0 6 6 6 6 5 4 5 3 6 1 6 2 4 5	PTS 50 36 31 30 35 22 31 27 28 31 31 37 31 18	MIN 35.5 32.3 33.9 30.9 36.5 31.6 33.3 30.6 30.5 33.7 24.9 26.3 22.8 25.7	REB 7.6 2.5 4.9 5.4 3.6 5.7 5.0 7.6 3.6 4.1 2.6 4.5 6.2	AST 2.8 5.3 1.6 8.3 6.5 1.6 2.0 2.2 4.7 1.4 2.3	r STT 8 0.883 1.007 0.885 0.933 1.665 1.333 1.665 0.935 1.665 0.9355 0.9355 0.9355 0.9355 0.9355 0.	TO 5 2.8 2 2.5 1 1.3 1.8 2 2.9 3 2.1 1.4 2 .9 3 2.1 1.4 1.8 1.8 1.8 2.9 3 2.1 1.4 1.8 1.8 1.8 1.8 1.8 1.8 1.8 1.3 1.5 1.3 1.5 1.3 1.5 1.3 1.5 1.5 1.5 1.5 1.5 1.5 1.5 1.5	BLK 0.62 0.24 0.44 0.15 0.00 1.31 1.14 0.97 0.45 0.20 0.05 0.14 0.73	PT 25. 16. 15. 14. 15. 11. 15. 12. 14. 12. 12. 12. 10. 8.	S 2567553563756	FG 19 13 10 13T 15 12 11C 15 11C 17 14	FGA 35 25 22 24 23 19 17C 27 18C 28 26	FT 19 18 16 13 11 12 8 10 8 10 8 15 12	FT 2 2 2 C 1 1 T 1 T 1 T 1 T 1 1 1	PA F 24 20 .7C .6 .2 .5C 8T 1T 1 .6 .7	REB 22C 12 13C 11 17 17 13 11C 7C 18 21	AST 11 19 8 19 7C 8 7 8T 11C 9 11	PTS 50T 39 31T 35C 35 28T 31C 45 37C 42 35
PLAYER Anthony Billups Gallinari (TOT) Gallinari (DEN) Felton (TOT) Felton (DEN) Chandler (TOT) Chandler (DEN) Nene Afflalo Smith Lawson Harrington Martin Andersen	MIN REB 44 22 39 5 52 13 42 9 53 10 42 7 45 16 41 10 40 15 41 11 42 11 44 7 38 10 36 13 30 12	AST ST 8 4 13 4 5 4 3 3 17 7 14 4 7 3 3 3 6 5 5 3 8 5 11 6 6 3 7 4 3 2	TO BL. 6 3 7 1 5 3 4 3 6 1 5 0 6 6 6 6 5 4 5 3 6 2 6 2 6 2 6 2 6 2 6 2 6 2 6 2	PTS 50 36 31 30 35 22 31 27 28 31 31 37 31 18 17	MIN 35.5 32.3 33.9 30.9 36.5 31.6 33.3 30.6 30.5 33.7 24.9 26.3 22.8 25.7 16.3	REB 7.6 2.5 4.9 5.4 3.6 5.7 5.0 7.6 3.6 4.1 2.6 4.2 5.2 4.9	AST 2.8 5.3 1.6 8.3 6.5 1.6 2.0 2.4 2.3 4.7 1.4 2.3 0.4	r STT 8 0.83 0.83 1.00 7 0.83 5 0.39 65 1.33 7 0.665 0.132 1.16 5 1.32 7 0.665 0.114 0.44 2 1.110 1 0.053 8 0.994 4 0.554	TO 5 2.8 2 2.5 1.3 1.3 2.9 2.1 1.4 1.8 2.9 2.1 1.4 1.8 1.8 1.0 5 1.3 1.7 1.5 1.5 1.5 1.5 1.3 1.4 1.4 1.4 1.4 1.4 1.4 1.4 1.4	BLK 0.62 0.24 0.44 0.15 0.00 1.31 1.14 0.97 0.45 0.20 0.05 0.14 0.73 1.29	PT 25. 16. 15. 14. 15. 11. 15. 12. 14. 12. 12. 11. 10. 8. 5.	S 256755355637566	FG 19 13 10 13T 15 12 11C 15 11C 17 14 8	FGA 35 25 22 24 23 19 17C 27 18C 28 26 14	FT 19 18 16 13 11 12 8 10 8 15 12 9	FT 2 2 2 C 1 1 T 1 T 1 T 1 T 1 T 1 T 1	PA F 24 20 .7C .6 .2 .5C 8T 1T 1 .6 .7 .2T	REB 22C 12 13C 11 17 17 17 13 11C 7C 18 21 18 21 18	AST 11 19 8 19 7C 8 7 8T 11C 9 11 4	PTS 50T 39 31T 35C 35 28T 31C 45 37C 45 37C 45 37C 18
PLAYER Anthony Billups Gallinari (TOT) Gallinari (DEN) Felton (TOT) Felton (DEN) Chandler (TOT) Chandler (DEN) Nene Afflalo Smith Lawson Harrington Martin Andersen Forbes	$\begin{array}{cccc} \textbf{MIN} & \textbf{REB} & .\\ 44 & 22 \\ 39 & 5 \\ 52 & 13 \\ 42 & 9 \\ 53 & 10 \\ 42 & 7 \\ 45 & 16 \\ 41 & 10 \\ 40 & 15 \\ 41 & 11 \\ 42 & 11 \\ 44 & 7 \\ 38 & 10 \\ 36 & 13 \\ 30 & 12 \\ 42 & 9 \end{array}$	AST ST 8 4 13 4 5 4 3 3 17 7 14 4 7 3 3 3 6 5 3 3 6 5 3 8 5 11 6 6 3 7 4 3 2 4 4 4 7 4 3 4 5 4 5 4 6 5 7 5 8 5 11 6 6 6 3 7 7 4 4 7 7 3 8 5 1 5 1 6 1 6 1 6 1 6 1 6 1 6 1 6 1 6	TO BL. 6 3 7 1 5 3 4 3 5 0 6 1 5 0 6 6 6 4 5 3 6 1 6 2 6 1 6 2 6 2 6 1 2 6 3 1	PTS 50 36 31 30 35 22 31 27 28 31 31 31 37 31 18 17 19	MIN 35.5 32.3 33.9 30.9 36.5 31.6 33.3 30.6 30.5 33.7 24.9 26.3 22.8 25.7 16.3 12.6	REB 7.6 2.5 4.9 5.4 3.6 5.0 7.6 3.6 4.1 2.6 4.5 6.2 4.9 1.8	AST 2.8 5.3 1.7 1.6 8.3 6.5 1.7 2.0 2.4 2.2 4.7 1.4 2.3 0.4 0.8	r STT 8 0.883 1.007 0.833 7 0.665 0.993 1.665 1.337 0.665 0.001 1.114 0.114 0.442 1.107 1.005 8 0.994 0.33 0.33	TO 5 2.8 2.5 1.3 2.1 3 2.9 2.1 1.4 1.8 2.10 1.4 1.8 1.0 5 1.3 9 2.1 1.4 1.8 1.3 1.7 1.3 1.7 3 1.7 3 1.5 0.6 0.7	BLK 0.62 0.24 0.64 0.15 0.00 1.31 1.14 0.97 0.45 0.20 0.05 0.14 0.73 1.29 0.10	PT 25. 16. 15. 14. 15. 11. 15. 12. 14. 12. 12. 10. 8. 5.	S 2567553556375662	FG 19 13 10 13T 15 12 11C 15 11C 17 14 8 8C	FGA 35 25 22 24 23 19 17C 27 18C 28 26 14 15C	FT 19 18 16 13 11 12 8 10 8 15 12 9 6	FT 2 22 C 1 1 T 1 T 1 T 1 T 1 T 1 C	PA F 24 20 .7C .6 .2 .2 .5C 8T .1T .1 .6 .7 .2T .6C	EEB 22C 12 13C 11 17 17 13 11C 7C 18 21 18 9C	AST 11 19 8 19 7C 8 7 8T 11C 9 11 4 4C	PTS 50T 39 31T 35C 28T 31C 45 37C 42 35 18 19C
PLAYER Anthony Billups Gallinari (TOT) Gallinari (DEN) Felton (TOT) Felton (DEN) Chandler (DEN) Chandler (DEN) Nene Afflalo Smith Lawson Harrington Martin Andersen Forbes Williams	MIN REB 44 22 39 5 52 13 42 9 53 10 42 7 45 16 41 10 40 15 41 11 44 7 38 10 36 13 30 12 42 9 33 16	AST ST 8 4 13 4 5 4 3 3 17 7 14 4 7 3 3 3 6 5 5 3 8 5 11 6 6 3 7 4 3 2 4 4 2 4	TO BL 6 3 7 1 5 3 6 1 5 0 6 1 5 4 5 0 6 6 5 4 5 3 6 1 6 2 4 5 2 6 3 1 4 3	PTS 50 36 31 30 35 22 31 27 28 31 31 37 31 18 17 19 14	MIN 35.5 32.3 33.9 30.9 36.5 31.6 30.5 33.7 24.9 26.3 22.8 25.7 16.3 12.6 17.0	REB 7.6 2.5 4.9 5.4 3.6 5.7 5.0 7.6 3.6 4.1 2.6 4.5 6.2 4.9 9.8 8 5.3	AST 2.8 5.3 1.6 8.3 6.5 1.6 2.0 2.4 2.2 4.7 1.4 2.0 2.4 2.0 2.4 2.0 2.4 2.0 2.4 0.8 0.5	r STI 3 0.83 3 1.00 7 0.885 5 0.993 3 1.665 5 0.665 0 1.11 4 0.422 2 1.111 7 1.000 4 0.533 3 0.333 4 0.533 3 0.333 5 0.44	TO 5 2.8 2.5 1.3 1.8 2.9 2.1 1.4 1.8 1.0 1.4 1.8 1.3 1.5 1.3 1.5 0.6 1.3 1.5 1.2 0.6 0.7 3 0.9	BLK 0.62 0.24 0.44 0.64 0.15 0.00 1.31 1.14 0.97 0.45 0.20 0.05 0.14 0.73 1.29 0.10 0.52	PT 25. 16. 15. 14. 15. 11. 15. 12. 14. 12. 14. 12. 12. 11. 10. 8. 5. 4.	S 25675535563756627	FG 19 13 10 13T 15 12 11C 15 11C 17 14 8 8C 9	FGA 35 25 22 24 23 19 17C 27 18C 28 26 14 15C 13	FT 19 18 16 13 11 12 8 10 8 15 12 9 6 8	FT 2 22 C 1 1 T 1 T 1 T 1 T 1 T 1 C 1	PA F 24 20 2.7 C 3.6	EEB 22C 12 13C 11 17 17 13 11C 7C 18 21 18 9C 17	AST 11 19 8 19 7C 8 7 8T 11C 9 11 4 4C 7	PTS 50T 39 31T 35C 35 28T 31C 45 37C 42 35 18 19C 21
PLAYER Anthony Billups Gallinari (TOT) Gallinari (DEN) Felton (TOT) Felton (DEN) Chandler (DEN) Nene Afflalo Smith Lawson Harrington Martin Andersen Forbes Williams Mozgov (TOT)	MIN REB 44 22 39 5 52 13 42 9 53 10 42 7 45 16 41 10 40 15 41 11 42 11 42 11 42 11 44 7 38 10 36 13 30 12 42 9 33 16 40 14	AST ST 8 4 13 4 5 4 3 3 17 7 14 4 7 3 3 3 6 5 5 3 8 5 11 6 6 3 7 4 3 2 4 4 2 4 4 2 3	TO BL 6 3 7 1 5 3 6 1 5 0 6 1 5 0 6 6 5 4 5 3 6 2 6 2 4 5 2 6 3 1 4 5 2 6 3 3 4 3	PTS 50 36 31 30 35 22 31 27 28 31 37 31 18 17 19 14 23	MIN 35.5 32.3 33.9 30.9 31.6 33.3 30.6 30.5 33.7 24.9 26.3 22.8 25.7 16.3 12.6 17.0 11.6	REB 7.6 2.5 4.9 5.4 3.6 5.7 5.0 7.6 3.6 4.5 6.2 4.5 6.2 4.9 1.8 5.3 2.7	AST 2.8 5.3 1.6 8.3 1.6 2.0 2.4 2.2 2.4 1.4 2.3 0.4 0.8 0.5 0.3	r STT 3 0.83 3 1.007 0.83 1.007 0.85 0.933 1.665 1.335 5 0.690 0.1.11 0.44 1.107 1.0014 0.44 0.453 0.94 0.533 0.33 0.333 0.33 0.33	TO 5 2.8 2.5 1.3 1.8 2.9 2.1 1.4 1.8 1.8 2.1 1.4 1.8 1.8 1.8 1.8 1.10 1.5 1.2 0.6 0.7 0.7 0.8 0.8	BLK 0.62 0.24 0.44 0.64 0.64 0.00 1.31 1.14 0.97 0.45 0.20 0.05 0.14 0.73 1.29 0.10 0.52 0.56	PT 25. 16. 15. 14. 15. 11. 15. 12. 14. 12. 12. 11. 10. 8. 5. 5. 4. 3.	S 256755355637566276	FG 19 13 10 13T 15 12 11C 15 11C 17 14 8 8C	FGA 35 25 22 24 23 19 17C 27 18C 28 26 14 15C	FT 19 18 16 13 11 12 8 10 8 15 12 9 6	FT 2 22 C 1 1 T 1 T 1 T 1 T 1 T 1 C 1	PA F 24 20 .7C .6 .2 .2 .5C 8T .1T .1 .6 .7 .2T .6C	EEB 22C 12 13C 11 17 17 13 11C 7C 18 21 18 9C	AST 11 19 8 19 7C 8 7 8T 11C 9 11 4 4C	PTS 50T 39 31T 35C 28T 31C 45 37C 42 35 18 19C
PLAYER Anthony Billups Gallinari (TOT) Gallinari (DEN) Felton (TOT) Felton (DEN) Chandler (TOT) Chandler (DEN) Nene Afflalo Smith Lawson Harrington Martin Andersen Forbes Williams Mozgov (TOT) Mozgov (DEN)	MIN REB 44 22 39 5 52 13 42 9 53 10 42 7 45 16 41 11 42 11 42 11 43 10 36 13 30 12 42 9 33 16 40 14 15 6	AST ST 8 4 13 4 5 4 3 3 17 7 14 4 7 3 3 3 6 5 5 3 8 5 11 6 6 3 7 4 3 2 4 4 2 4 2 4 2 4 0 1 1	TO BL 6 3 7 1 5 3 4 3 6 1 5 0 6 6 6 4 5 3 6 2 6 1 2 6 3 1 4 3 1 1	PTS 50 36 31 30 35 22 31 27 28 31 31 31 37 31 18 17 19 14 23 6	MIN 35.5 32.3 33.9 30.9 36.6 31.6 33.3 30.6 30.5 33.7 24.9 26.3 22.8 25.7 16.3 12.6 17.0 11.6 6.0	REB 7.6 2.5 4.9 5.4 3.6 5.7 5.0 7.6 3.6 4.1 2.6 4.2 4.9 1.8 5.3 2.7 1.5	AST 2.8 5.3 1.7 1.6 8.5 1.7 1.6 2.0 2.4 2.0 2.4 2.3 0.4 0.4 0.4 0.5 0.3 0.0	r STT 3 0.83 3 1.00 5 0.93 5 1.33 5 1.66 5 1.33 5 0.66 1.11 0.44 2 1.11 4 0.453 0.53 0.335 3 0.335 3 0.335 3 0.335 3 0.335	TO 5 2.8 2.5 1.3 1.8 2.9 2.1 1.4 1.8 1.8 2.9 2.1 1.4 1.8 1.5 1.5 1.5 1.2 0.6 0.7 9 0.8 9 0.3	BLK 0.62 0.24 0.44 0.64 0.00 1.31 1.14 0.97 0.45 0.20 0.05 0.14 0.73 1.29 0.10 0.56 0.18	PT 25. 16. 15. 14. 15. 11. 15. 12. 14. 12. 12. 14. 12. 12. 11. 10. 8. 5. 5. 5. 5. 4. 4. 3. 2.	S 2567553556375662765	FG 19 13 10 13T 15 12 11C 15 11C 17 14 8 8C 9 9C	FGA 35 25 22 24 23 19 17C 27 18C 28 26 14 15C 13 15C	FT 19 18 16 13 11 12 8 10 8 10 8 15 12 12 9 9 6 8 5	FT 2 2 2 1 1 1 1 1 1 1 1 1 1 1 1 1 1 1 1 1	PA F 24 20 .7C .6 .2 .5C 8T .1 1 .6 .7 .2T .6C .1 .6C	EB 22C 12 13C 11 17 17 17 13 11C 7C 18 21 18 9C 17 14C	AST 11 19 8 7 8 7 8 7 8 7 8 7 11 4 4 7 2 2 2 2	PTS 50T 39 31T 35C 35 28T 31C 45 37C 42 35 18 19C 21 23C
PLAYER Anthony Billups Gallinari (TOT) Gallinari (DEN) Felton (TOT) Felton (DEN) Chandler (TOT) Chandler (DEN) Nene Afflalo Smith Lawson Harrington Martin Andersen Forbes Williams Mozgov (TOT) Mozgov (DEN) Koufos (TOT)	$\begin{array}{cccccccccccccccccccccccccccccccccccc$	AST ST 8 4 13 4 5 4 3 3 17 7 14 4 7 3 3 3 6 5 5 3 8 5 11 6 6 3 7 4 3 2 4 4 2 4 2 4 2 3 0 1 1 2	TO BL 6 3 7 1 5 3 4 3 6 1 5 0 6 6 5 3 6 1 5 3 6 2 6 1 6 2 6 1 6 2 6 1 4 3 4 3 1 1 4 3	PTS 50 36 31 30 35 22 31 27 28 31 31 31 31 18 17 19 14 23 6 18	MIN 35.5 32.3 33.9 36.5 31.6 33.3 30.6 33.7 24.9 26.3 22.8 25.7 16.3 12.6 17.0 11.6 0 8.7	REB 7.6 2.5 4.9 5.4 3.6 5.7 5.0 7.6 3.6 4.1 2.6 4.5 6.2 4.9 1.8 5.3 2.7 2.6	AST 2.8 5.3 1.7 1.6 8.3 6.5 1.7 1.6 2.4 2.2 4.7 1.4 2.2 4.7 1.4 2.0 4.7 1.4 2.0 4.7 1.4 2.0 2.4 2.0 2.4 2.0 2.4 2.0 2.4 2.0 2.4 2.0 2.4 2.4 2.0 2.4 2.4 2.4 2.4 2.4 2.4 2.4 2.4 2.4 2.4	r STT 8 0.83 1.007 0.83 7 0.63 5 1.33 7 0.665 0.137 0.61 0.141 0.44 2 1.11 7 1.053 8 0.943 9 0.335 0.335 0.433 0.0201 0.214	TO 5 2.8 2.5 1.3 2.9 2.1 1.4 1.8 2.9 2.1 1.4 1.8 1.3 1.7 1.3 1.3 1.4 1.8 1.0 1.3 1.10 1.3 1.10 1.3 1.3 1.7 1.5 1.2 0.66 0.7 0.8 0.3 0.6 0.3 0.6 0.3	BLK 0.62 0.24 0.44 0.15 0.00 1.31 1.14 0.95 0.20 0.05 0.14 0.73 1.29 0.10 0.52 0.18 0.18 0.50	PT 25. 16. 15. 15. 15. 15. 15. 15. 12. 12. 12. 12. 12. 10. 5. 5. 4. 3. 2. 3.	S 25675535563756627652	FG 19 13 10 13T 15 12 11C 15 11C 17 14 8 8C 9	FGA 35 25 22 24 23 19 17C 27 18C 28 26 14 15C 13	FT 19 18 16 13 11 12 8 10 8 15 12 9 6 8	FT 2 2 2 1 1 1 1 1 1 1 1 1 1 1 1 1 1 1 1 1	PA F 24 20 2.7 C 3.6	EEB 22C 12 13C 11 17 17 13 11C 7C 18 21 18 9C 17	AST 11 19 8 19 7C 8 7 8T 11C 9 11 4 4C 7	PTS 50T 39 31T 35C 35 28T 31C 45 37C 42 35 18 19C 21
PLAYER Anthony Billups Gallinari (TOT) Gallinari (TOT) Felton (TOT) Felton (TOT) Chandler (TOT) Chandler (DEN) Nene Afflalo Smith Lawson Harrington Martin Andersen Forbes Williams Mozgov (TOT) Mozgov (DEN) Koufos (TOT)	MIN REB 44 22 39 5 52 13 42 9 53 10 42 7 45 16 41 10 40 15 41 11 42 11 44 7 38 10 36 13 30 12 42 9 33 16 40 14 15 6 27 11 27 9	AST ST 8 4 13 4 5 4 3 3 17 7 14 4 7 3 3 3 6 5 5 3 8 5 11 6 6 3 7 4 3 2 4 4 2 4 2 3 0 1 1 2 0 1	TO BL 6 3 7 1 5 3 6 1 5 0 6 1 5 0 6 6 5 4 5 0 6 2 6 1 6 2 4 3 2 6 3 1 4 3 4 3 4 3 4 2	PTS 50 36 31 30 35 22 31 27 28 31 31 31 18 17 19 14 23 6 18 18	MIN 35.5 32.3 33.9 30.9 36.5 31.6 33.3 30.6 33.3 22.8 25.7 24.9 26.3 22.8 25.7 16.3 12.6 17.0 11.6 6.7 8.9	REB 7.6 2.5 4.9 5.4 3.6 5.7 5.0 7.6 3.6 4.1 2.6 4.5 6.2 4.9 1.5 2.7 1.5 3.0 3.0	AST 2.8 5.3 1.6 8.3 6.5 1.7 2.0 2.0 2.0 2.0 2.0 2.0 2.0 2.0 2.0 2.0	r STT 3 0.83 3 1.00 7 0.885 5 0.99 3 1.665 5 1.33 7 0.665 0 1.11 4 0.422 2 1.114 7 1.0014 0.533 0.330 3 0.335 0.433 0.335 0 0.014	TO 5 2.8 2.5 1.3 1.8 2.9 2.1 1.4 1.8 1.0 1.4 1.8 1.3 1.5 1.3 1.3 1.4 1.8 1.00 0.3 0.6 0.3 0.6 0.5	BLK 0.62 0.24 0.44 0.15 0.00 1.31 1.14 0.97 0.45 0.20 0.05 0.14 0.75 0.10 0.52 0.10 0.52 0.56 0.150 0.45	PT 25. 16. 15. 14. 15. 11. 15. 12. 14. 12. 12. 12. 11. 10. 8. 5. 5. 4. 3. 2. 3. 4. 3. 3. 4. 3. 3. 4. 3. 3. 3. 4. 3. 3. 3. 3. 3. 3. 3. 3. 3. 3. 3. 3. 3.	S 2 5 6 7 5 5 3 5 5 6 3 7 5 6 6 2 7 6 5 2 9	FG 19 13 10 13T 15 12 11C 15 11C 15 11C 17 14 8 8C 9 9C 8	FGA 35 25 22 24 23 19 17C 27 18C 28 26 14 15C 13 15C 11T	FT 19 18 16 13 11 12 8 8 10 8 8 5 5 5 6 6	FT 2 2 2 1 1 1 T 1 T 1 T 1 T 1 T 1 C 1 C 1 C C	PA F 24 20 .7C .6 .2 .2 .5 .5 .2 .2 .2 .2 .7 .2 T .2 .7 .7 .7 .7 .7 .7 .7 .7 .7 .7 .7 .7 .7	EB 22C 12 13C 11 17 17 13 11C 7C 18 21 18 21 18 9C 17 14C 11C	AST 11 19 8 7 7 8 7 8 7 8 7 11 9 11 4 4 7 2 2	PTS 50T 39 31T 35C 35 28T 31C 45 37C 42 35 18 19C 21 23C 18T
PLAYER Anthony Billups Gallinari (TOT) Gallinari (DEN) Felton (TOT) Felton (DEN) Chandler (DEN) Nene Afflalo Smith Lawson Harrington Martin Andersen Forbes Williams Mozgov (TOT) Mozgov (DEN) Koufos (DEN) Balkman	MIN REB 44 22 39 5 52 13 42 9 53 10 42 7 45 16 41 11 42 11 44 7 38 10 36 13 30 12 42 9 33 16 40 14 15 6 27 11 15 6 27 12 39 12	AST ST 8 4 13 4 5 4 3 3 17 7 14 4 7 3 3 3 6 5 5 3 8 5 11 6 6 3 7 4 3 2 4 4 2 4 4 2 3 0 1 1 2 0 1 1 2	TO BL 6 3 7 1 5 3 6 1 5 0 6 1 5 0 6 6 5 4 5 3 6 2 6 2 4 5 2 6 3 1 4 3 1 1 4 2 0 1	PTS 50 36 31 30 35 22 31 27 28 31 31 31 31 18 17 19 14 23 6 18 10	MIN 35.5 32.3 33.9 36.5 31.6 33.3 30.6 30.5 33.7 24.9 26.3 22.8 25.7 16.3 12.6 17.0 11.6 6.0 8.7 8.8	REB 7.62549 5.49 5.63657 5.07 7.663641 2.6346 4.51245 4.5245 2.77 1.5526 2.6030.8	AST 2.8 5.3 1.6 8.3 6.5 1.6 2.0 2.4 2.2 2.4 2.3 0.4 0.4 0.4 0.4 0.5 0.3 0.0 0.0 0.0 0.0 0.0	r STT 3 0.83 3 1.007 0.83 1.007 0.85 0.93 1.655 1.337 5 0.61 0.111 0.44 1.014 0.44 1.014 0.44 1.014 0.44 1.014 0.433 0.33 0.330 0.0014 0.220 0.014 0.221	TO 5 2.8 2.5 1.3 1.8 2.9 2.1 1.4 1.8 1.8 1.8 1.8 1.10 1.4 1.8 1.8 1.10 1.5 1.2 0.6 0.7 0.9 0.8 0.3 0.3 0.5 0.00 0.5	BLK 0.62 0.24 0.64 0.64 0.15 0.00 1.31 1.14 0.97 0.45 0.20 0.05 0.14 0.73 1.29 0.10 0.52 0.56 0.18 0.50 0.40	PT 25. 16. 15. 14. 15. 14. 15. 14. 15. 14. 12. 14. 12. 12. 14. 12. 12. 14. 12. 12. 14. 12. 12. 14. 10. 10. 8. 5. 5. 5. 5. 5. 4. 3. 3. 2. 3. 3. 4. 2. 2. 3. 3. 4. 2. 3. 3. 4. 2. 3. 3. 3. 3. 3. 3. 3. 3. 3. 3. 3. 3. 3.	S 2 5 6 7 5 5 3 5 5 6 3 7 5 6 6 2 7 6 5 2 9 6	FG 19 13 10 13T 15 12 11C 15 11C 17 14 8 8 9 9C 8 10	FGA 35 25 22 24 23 19 17C 27 18C 28 26 14 15C 13 15C 11T 14	FTT 19918 16 13 11 12 8 8 10 8 8 15 12 9 6 6 8 8 5 5 7 7	FT 2 2 2 2 2 1 1 1 1 1 1 1 1 1 1 1 1 1 1 1	PA F 24 .0 .7C .6 .2 .5C .8T .1 .6 .7 .1 .6 .7 .2 .6 .7 .1 .6 .7 .2 .6 .7 .0 .0	EB 22C 12 13C 11 17 17 13 11C 7C 18 21 18 9C 17 14C 11C 16	AST 11 19 7C 8 7 87 11C 9 11 4 4C 7 2C 2 4	PTS 50T 39 31T 35C 35 28T 31C 45 37C 42 35 18 19C 21 23C 18T 22
PLAYER Anthony Billups Gallinari (TOT) Gallinari (DEN) Felton (TOT) Felton (DEN) Chandler (TOT) Chandler (DEN) Nene Afflalo Smith Lawson Harrington Martin Andersen Forbes Williams Mozgov (TOT) Mozgov (DEN) Koufos (TOT) Koufos (TOT) Koufos (DEN) Balkman Ely	MIN REB 44 22 39 5 52 13 42 9 53 10 42 7 45 16 41 11 42 11 42 11 42 11 42 11 42 11 42 11 42 11 42 11 42 11 42 11 42 11 42 11 42 11 42 11 42 13 30 12 42 9 3 16 40 14 15 6 27 19 19 2 30 8	AST ST 8 4 13 4 5 4 3 3 17 7 14 4 7 3 3 3 5 5 3 3 6 5 5 3 8 5 11 6 3 3 7 4 3 2 4 4 2 4 4 2 3 0 1 1 2 2 1 2 2 1	TO BL 6 3 7 1 5 3 6 1 5 0 6 1 5 3 6 1 5 3 6 2 6 2 4 5 3 1 4 3 1 1 4 2 0 1 3 3	PTS 50 36 31 30 35 22 31 27 28 31 31 31 31 18 17 19 14 23 6 18 18 18 19 14 23 6 18 10 10 10 10 10 10 10 10 10 10	MIN 35.5 32.3 33.9 36.5 31.6 33.3 30.6 30.5 33.7 24.9 26.3 22.8 25.7 16.3 12.6 17.6 17.6 6.0 8.7 8.9 8.8 12.2	REB 7.6 2.5 4.9 5.4 3.6 5.7 5.0 7.6 3.6 4.1 2.6 4.9 1.8 5.2 7 1.5 2.6 3.0 0 2.5	AST 2.8 5.3 1.7 1.6 8.3 6.5 1.7 1.6 2.6 2.4 2.2 2.4 2.2 4.7 1.4 2.3 0.4 0.5 0.0 0.0 0.0 0.0	r STT 3 0.83 3 1.00 5 0.93 5 1.33 5 0.61 5 1.33 6 1.66 5 1.33 7 0.66 0 1.11 4 0.49 2 1.100 4 0.55 3 0.33 5 0.43 0 0.001 1 0.22 1 0.001 4 0.202 0 0.001 1 0.22 1 0.001 1 0.22 1 0.22 1 0.22 1 0.22 1 0.22 1 0.22	TO 5 2.8 2.5 1.3 1.8 2.9 2.1 1.4 1.8 1.8 2.1 1.4 1.8 1.8 1.9 2.1 1.4 1.8 1.5 1.2 0.6 0.7 0.9 0.8 0.3 0.6 0.5 0.00 0.5 0.00	BLK 0.62 0.24 0.64 0.64 0.15 0.00 1.31 1.14 0.97 0.45 0.20 0.05 0.14 0.73 1.29 0.10 0.56 0.18 0.50 0.45 0.45 0.37	PT 25. 16. 15. 14. 15. 11. 15. 12. 12. 12. 12. 12. 11. 10. 8. 5. 5. 4. 3. 2. 3. 2. 2.	S 2 5 6 7 5 5 3 5 5 6 3 7 5 6 6 2 7 6 5 2 9 6 3	FG 19 13 10 13T 15 12 11C 15 11C 17 14 8 8C 9 9C 8 10 11	FGA 35 25 22 24 23 19 17C 27 18C 28 26 14 15C 13 15C 11T 14 19	FT 19 19 18 16 13 11 12 8 10 8 15 12 12 9 9 6 8 8 5 5 7 7 8	FT 2 2 2 2 2 2 2 1 1 1 1 1 1 1 1 1 1 1 1 1	XA F 4:4 .0 .7c .6 .2 .5c .8T .11 .6 .7 .7 .6c .11 .6c .7 .7 .6c .1 .7 .0 .2 .2	EB 22C 12 13C 11 17 17 13 11C 7C 18 21 18 9C 17 14C 11C 16 17	AST 11 19 8 7 8 7 8 7 8 7 8 7 11 4 4 7 2 2 4 5	PTS 50T 39 31T 35C 35 28T 31C 45 37C 42 35 18 19C 21 23C 18T 22 23
PLAYER Anthony Billups Gallinari (TOT) Gallinari (DEN) Felton (TOT) Felton (DEN) Chandler (TOT) Chandler (DEN) Nene Afflalo Smith Lawson Harrington Martin Andersen Forbes Williams Mozgov (TOT) Mozgov (DEN) Koufos (TOT) Koufos (DEN) Balkman Ely Carter	MIN REB 44 22 39 5 52 13 42 9 53 10 42 7 45 16 41 10 40 15 41 11 42 11 44 7 38 10 36 13 30 12 42 9 33 16 27 11 27 9 19 2 30 8 16 3	AST ST 8 4 13 4 5 4 3 3 17 7 14 4 7 3 3 3 6 5 5 3 8 5 5 3 8 5 5 3 8 5 11 6 6 3 4 3 2 4 4 2 4 2 4 2 4 2 4 2 4 2 1 1 2 0 1 1 2 0 1 1 2 1 4 3 3 3 5 5 5 3 8 5 5 3 8 5 5 1 6 6 7 1 4 2 4 3 3 3 5 5 5 3 8 5 5 1 1 6 7 1 4 2 4 3 3 3 5 5 5 3 8 5 5 1 1 6 7 1 4 2 4 3 3 3 5 5 5 3 8 5 5 1 1 6 7 7 1 4 4 3 2 4 4 3 2 4 4 2 4 2 4 2 4 2 4 2 4 2 4 2	TO BL. 6 3 7 1 5 3 4 3 4 1 5 0 6 1 5 0 6 1 5 3 6 2 6 1 2 6 3 1 4 3 1 1 4 3 4 2 0 1 3 3	PTS 50 36 31 30 35 22 31 27 28 31 31 37 31 18 17 19 14 23 6 18 18 10 10 6 10 6	MIN 35.5 32.3 33.9 36.5 31.6 33.3 30.6 33.7 24.9 26.3 22.8 25.7 16.3 12.6 17.0 11.6 6.0 8.7 8.9 8.8 12.2 9	REB 7.6 2.5 4.9 5.4 3.6 5.7 5.0 7.6 3.6 4.1 2.6 4.2 4.9 1.8 5.3 2.6 3.0 0.8 2.6 3.0 0.8 2.6 3.0 0.8 2.5 5.7 5.7 5.7 5.0 5.7 5.7 5.0 5.7 5.0 5.7 5.0 5.7 5.0 5.7 5.0 5.7 5.0 5.7 5.0 5.7 5.0 5.7 5.0 5.7 5.0 5.7 5.0 5.0 5.7 5.0 5.0 5.7 5.0 5.0 5.0 5.0 5.0 5.0 5.0 5.0 5.0 5.0	AST 2.8 5.3 1.7 1.6 8.3 6.5 1.7 1.6 2.4 2.2 4.7 1.4 2.2 0.4 0.8 0.5 0.0 0.0 0.1 0.0 0.5 1.5	r STT 3 0.83 3 1.02 5 0.93 65 1.33 7 0.66 0 1.16 5 0.93 1.66 0.66 0 1.11 4 0.44 2 1.11 4 0.53 3 0.33 4 0.53 5 0.43 5 0.43 0 0.020 0 0.014 4 0.66 5 0.164	TO 5 2.8 2.5 1.3 2.9 2.1 1.4 2.9 2.1 1.4 1.8 1.0 5 1.3 1.4 1.8 1.5 1.2 0.6 0.7 0.8 0.3 0.6 0.5 0.00 0.5 1.0 0.5	BLK 0.62 0.24 0.44 0.15 0.00 1.31 1.14 0.45 0.20 0.05 0.14 0.73 1.29 0.10 0.52 0.50 0.18 0.45 0.45 0.45 0.45 0.45 0.45 0.45 0.45	PT 25. 16. 15. 15. 15. 11. 15. 12. 12. 12. 12. 12. 12. 12. 12. 12. 12	S 2 5 6 7 5 5 3 5 5 6 3 7 5 6 6 2 7 6 5 2 9 6 3 9	FG 19 13 10 13T 15 12 11C 15 11C 15 11C 17 14 8 8C 9 9C 8 10 11 9	FGA 35 25 22 24 23 19 17C 27 18C 28 26 14 15C 13 15C 11T 14 19 16	FT 19 19 18 16 13 11 12 8 8 15 12 12 9 6 6 8 8 5 5 6 7 7 8 8 8 8 8 8	FT 2 2 2 2 2 2 1 1 1 1 1 1 1 1 1 1 1 1 1 1	 Particular Particular	EB 22C 12 13C 11 17 17 13 11C 7C 18 21 18 9C 17 14C 11C 16 17 9	AST 11 19 8 19 7C 8 7 8T 11C 9 11 4 4C 7 2C 2 4 5 15	PTS 50T 39 31T 35C 28T 31C 45 37C 42 35 18 19C 21 23C 18T 22 23 21
PLAYER Anthony Billups Gallinari (TOT) Gallinari (DEN) Felton (TOT) Felton (DEN) Chandler (TOT) Chandler (DEN) Nene Afflalo Smith Lawson Harrington Martin Andersen Forbes Williams Mozgov (TOT) Mozgov (DEN) Koufos (TOT) Koufos (TOT) Koufos (DEN) Balkman Ely	MIN REB 44 22 39 5 52 13 42 9 53 10 42 7 45 16 41 11 42 11 42 11 42 11 42 11 42 11 42 11 42 11 42 11 42 11 42 11 42 11 42 11 42 11 42 11 42 13 30 12 42 9 3 16 40 14 15 6 27 19 19 2 30 8	AST ST 8 4 13 4 5 4 3 3 17 7 14 4 7 3 3 3 6 5 5 3 8 5 11 6 6 3 7 4 3 2 4 4 2 3 0 1 1 2 2 4 2 4 2 3 0 1 1 2 2 1 4 3 3 3 3 5 1 2 1 2 1 2 1 2 1 2 1 2 1 2 1 2	TO BL 6 3 7 1 5 3 6 1 5 0 6 1 5 3 6 1 5 3 6 2 6 2 4 5 3 1 4 3 1 1 4 2 0 1 3 3	PTS 50 36 31 30 35 22 31 27 28 31 31 18 17 19 14 23 6 18 18 10 6 18 18 18 10 10 10 10 10 10 10 10 10 10	MIN 35.5 32.3 33.9 36.5 31.6 33.3 30.6 30.5 33.7 24.9 26.3 22.8 25.7 16.3 12.6 17.6 17.6 6.0 8.7 8.9 8.8 12.2	REB 7.6 2.5 4.9 5.4 3.6 5.7 5.0 7.6 3.6 4.1 2.6 4.9 1.8 5.2 7 1.5 2.6 3.0 0 2.5	AST 2.8 5.3 1.7 1.6 8.3 6.5 1.7 1.6 2.6 2.4 2.2 2.4 2.2 4.7 1.4 2.3 0.4 0.5 0.0 0.0 0.0 0.0	r STT 3 0.83 1.007 0.885 5 0.993 1.665 1.635 7 0.861 1.007 0.665 0.111 1.014 2 1.114 4 0.422 4 0.533 3 0.335 0.433 0.335 0.000 0.114 4 0.665 0.114 0.615 0.114 0.615 0.114 0.615 0.114 0.615 0.114 0.615	TO 5 2.8 2.5 1.3 1.8 2.9 2.1 1.4 1.8 1.0 1.3 1.3 1.4 1.8 1.5 1.3 1.6 0.6 0.7 0.6 0.8 0.3 0.6 0.5 0.05 0.05 0.5 0.05 1.0 1.4	BLK 0.62 0.24 0.44 0.15 0.00 1.31 1.14 0.95 0.20 0.05 0.14 0.70 0.52 0.10 0.52 0.10 0.52 0.18 0.45 0.45 0.45 0.45 0.45 0.45 0.45 0.45	PT 25. 16. 15. 15. 15. 11. 15. 12. 12. 12. 12. 12. 12. 12. 12. 12. 12	S 2 5 6 7 5 5 3 5 5 6 3 7 5 6 6 2 7 6 5 2 9 6 3 9 5	FG 19 13 10 13T 15 12 11C 15 11C 17 14 8 8C 9 9C 8 10 11	FGA 35 25 22 24 23 19 17C 27 18C 28 26 14 15C 13 15C 11T 14 19	FT 19 19 18 16 13 11 12 8 10 8 15 12 12 9 9 6 8 8 5 5 7 7 8	FT 2 2 2 2 1 1 1 1 1 1 1 1 1 1 1 1 1	XA F 4:4 .0 .7c .6 .2 .5c .8T .11 .6 .7 .7 .6c .11 .6c .7 .7 .6c .1 .7 .0 .2 .2	EB 22C 12 13C 11 17 17 13 11C 7C 18 21 18 9C 17 14C 11C 16 17	AST 11 19 8 19 7C 8 7 8 7 8 7 11C 9 11 4 4C 7 2C 2 4 5 52	PTS 50T 39 31T 35C 35 28T 31C 45 37C 42 35 18 19C 21 23C 18T 22 23

INCLUDES GAMES OF WEDNESDAY, APRIL 13, 2011 DENVER NUGGETS / MISCELLANEOUS STATISTICS

 --- RECORD
 HOME
 ROAD
 OT

 OVERALL
 50-32
 33-8
 17-24
 0-1
 Head Coach:
 George Karl

 Atlantic
 5-5
 4-1
 1-4
 Overall:
 23 Years
 1036 Won
 703 Lost
 .596 Pct.

 Central
 8-2
 5-0
 3-2
 W/Club:
 7 Years
 328 Won
 204 Lost
 .617 Pct.

 Southeast
 7-3
 5-0
 2-3

 V/Club:
 7 Years
 328 Won
 204 Lost
 .617 Pct.

 Southwest
 9-9
 5-4
 4-5

 </

TEAM WINNING & LOSING STREAKS:

 ---- OVERALL
 HOME
 ROAD

 ---- Loss- 1
 Win - 2
 Loss- 2

 Long:Win - 7
 Win - 10
 Win - 3

 ---- Loss- 3
 Loss- 2
 Loss- 4

 Last:Win -04/11 vsGS 134-111
 Win -04/11 vsGS 134-111
 Win -04/06 @ DAL 104-96

 ---- Loss-04/13 @ UTA 103-107
 Loss-04/05 vsOKC 94-101
 Loss-04/13 @ UTA 103-107

	WON 1	LOST	OFFENSE	VsOPP	HOME A	TENDANCE
Oct.	2	1				
Nov.	8	5	100+ 44-14	If Opp W/L to date:	41	Games
Dec.	8	7	100< 6-18	.500+ 21-19	692 , 968	Total
Jan.	10	7	Defense	.500- 28-13	16,902	Average
Feb.	7	6	100+ 26-27		19,308	High
Mar.	10	3	100< 24- 5		12	Sellouts
Apr.	5	3				

After 82 games last season: W 53 L 29

 MARGINS
 1
 2
 3
 4
 5
 6
 7
 8
 9
 10
 11
 12
 13
 14
 15
 16
 17
 18
 19
 20
 21
 22
 23

 Won By:
 3
 3
 1
 1
 4
 2
 4
 1
 2
 1
 4
 1
 2
 2
 2
 1
 1
 1

 Lost By:
 3
 3
 2
 2
 2
 5
 2
 2
 1
 1
 1
 2
 1
 2
 1
 1
 1
 1
 1
 1
 1
 1
 1
 1
 1
 1
 1
 1
 1
 1
 1
 1
 1
 1
 1
 1
 1
 1
 1
 1
 1
 1
 1
 1
 1
 1
 1
 1
 1
 1
 1
 1
 1
 1
 1
 1
 1
 1
 1
 1
 1
 1
 1
 1
 1
 1
 1
 1
 1
 1
 1

At Start Of:	OVERAL	L HOME	ROAD	FG%	OVERALL	HOME	ROAD
2nd- Ahead:	30-17	18- 6	12-11	-44%	4-19	2- 4	2-15
-Behind:	18-14	13- 2	5-12	45-49%	25- 6	16- 4	9-2
- Tied:	2- 1	2- 0	0- 1	50-54%	16- 6	11- 0	5- 6
3rd- Ahead:	35- 8	23- 4	12- 4	55-59%	4- 1	3- 0	1- 1
-Behind:	12-24	7- 4	5-20	+60%	1- 0	1- 0	0-0
- Tied:	3- 0	3- 0	0- 0				
4th- Ahead:	39- 7	27- 1	12- 6				

-Behind: 7-24 5- 7 2-17 - Tied: 4-1 1-0 3-1

DENVER NUGGETS	m a an (0an			- + - 1	Tich Granian	Tich Debounds	Wish Basista	Orania and Arabian	34444
Date Opponent Oct 27 UTAH	Team/Opp W110- 88	1-0	Road To	1-0	High Scoring Anthony-23	High Rebounds Williams-16	High Assists Billups-8	Opponent Scoring Williams-17	Atten. 19 , 155
Oct 29 @New Orleans	L 95-101	1-0	0-1	1-1	Anthony-24	Williams-13	Billups-5	Paul-18	12,474
Oct 30 @Houston Nov 3 DALLAS	W107- 94 L101-102	1-0 1-1	1-1 1-1	2-1 2-2	Harrington-28 Anthony-20	Nene -12	Anthony-4 Lawson-9	Scola-28 Nowitzki-35	18,161 14,159
Nov 5 L.A. CLIPPERS		2-1	1-1	3-2	Anthony-30	Anthony-15 Ely-8	Billups-7	Griffin-26	15,559
Nov 6 @Dallas	W103- 92	2-1	2-1	4-2	Anthony-27	Harrington-8 Harrington-8	Lawson-5 Smith-5	Terry-26	19,948
Nov 8 @Chicago	L 92- 94	2-1 2-1	2-2 2-3	4-3 4-4	Anthony-32 Lawson-19	Anthony-8 Nene -6	Billups-4 Afflalo-4	Rose-18	21,355
Nov 9 @Indiana	L113-144						Smith-4	Dunleavy-31	11,122
Nov 11 L.A. LAKERS	W118-112	3-1	2-3	5-4	Anthony-32	Anthony-13	Lawson-5	Bryant-34	19,155
Nov 15 @Phoenix Nov 16 NEW YORK	L 94-100 W120-118	3-1 4-1	2-4 2-4	5-5 6-5	Anthony-20 Anthony-26	Anthony-22 Anthony-9	Harrington-4 Billups-8	Warrick-21 Stoudemire-24	17,744 15,190
NOV 16 NEW IORK	W120-110	4-1	2-4	0-0	Antinony=20	Forbes-9	BIIIups=o	Scoudemire=24	13,190
Nov 18 @Portland	L 83- 86	4-1	2-5	6-6	Anthony-18	Afflalo-11	Billups-5 Lawson-5	Aldridge-24	20,532
Nov 20 NEW JERSEY	W107-103	5-1	2-5	7-6	Anthony-28	Anthony-8 Nene -8	Billups-7	Lopez-20	16,396
Nov 22 @Golden State	W106- 89	5-1	3-5	8-6	Anthony-39	Anthony-9	Anthony-5	Ellis-20	18,023
						Nene -9 Afflalo-9	Lawson-5		
Nov 26 CHICAGO	W 98- 97	6-1	3-5	9-6	Anthony-22	Smith-9	Anthony-8	Watson-33	19,155
Nov 28 PHOENIX	W138-133	7-1	3-5	10-6	Smith-30	Nene -9	Billups-8	Richardson-39	15,482
Dec 1 MILWAUKEE	W105- 94	8-1	3-5	11-6	Nene -24	Smith-10	Billups-9	Salmons-21	14,221
Dec 3 L.A. CLIPPERS		9-1	3-5	12-6	Anthony-26	Nene -7	Billups-5	Gordon-24	15,829
Dec 5 MEMPHIS	W108-107	10-1	3-5	13-6	Nene -27	Nene -11	Nene -6 Lawson-6	Gay-24	15,017
Dec 7 @Charlotte	L 98-100	10-1	3-6	13-7	Billups-25	Anthony-7	Billups-5	Jackson-23	15,737
Dec 8 @Boston	L 89-105	10-1	3-7	13-8	Lawson-24	Nene -7 Harrington-8	Lawson-5 Billups-7	Allen-28	18,624
							Lawson-7		
Dec 10 @Toronto	W123-116	10-1		14-8	Harrington-31	Williams-7	Billups-8	Kleiza-26	14,714
Dec 12 @New York	L125-129	10-1 11-1		14-9 15-9	Anthony-31	Anthony-13	Billups-6	Stoudemire-30	19,387
Dec 14 ORLANDO Dec 16 SAN ANTONIO	W111- 94 L112-113	11-1			Anthony-35 Anthony-31	Anthony-11 Anthony-9	Lawson-6 Lawson-7	Redick-29 Duncan-28	16,247 16,190
Dec 18 MINNESOTA	W115-113	12-2	4-8		Anthony-24	Anthony-7	Lawson-9	Love-43	15,409
Dec 22 @San Antonio	L103-109	12-2	4-9	16-11	Lawson-22 Smith-22	Afflalo-10	Billups-7	Ginobili-22 Neal-22	18,581
Dec 25 @Oklahoma Cit	L106-114	12-2	4-10	16-12	Billups-30	Nene -12	Lawson-5	Durant-44	18,203
Dec 26 PHILADELPHIA	L 89- 95	12-3	4-10	16-13	Billups-24	Andersen-11 Smith-11	Billups-4 Lawson-4	Holiday-22	19,155
Dec 28 PORTLAND	W 95- 77	13-3	4-10		Billups-18	Andersen-12	Billups-9	Aldridge-18	17,388
Dec 29 @Minnesota	W119-113	13-3	5-10	18-13	Billups-36	Andersen-7	Billups-5	Beasley-33	17,093
							Lawson-5 Smith-5		
Jan 1 SACRAMENTO	W104- 86	14-3	5-10	19-13	Billups-22	Nene -14	Billups-5	Thompson-17	17,466
Jan 3 HOUSTON	W113-106	15-3	5-10		Anthony-33	Anthony-11 Nene -11	Anthony-5	Scola-24	17,136
Jan 5 @L.A. Clipper	L 93-106	15-3	5-11	20-14	Anthony-31	Anthony-9 Nene -9	Smith-4	Gordon-28	17,540
Jan 6 @Sacramento	L102-122	15-3	5-12	20-15	Anthony-26	Nene -8	Nene -3	Evans-27	13,184
Jan 9 NEW ORLEANS	L 87- 96	15-4	5-12	20-16	Harrington-20	Harrington-7	Lawson-3 Anthony-4	Paul-20	16,283
Jan 11 PHOENIX	W132- 98	16-4	5-12	21-16	Afflalo-31	Anthony-10	Smith-4 Billups-7	Nash-15	14,874
 Jan 13 MIAMI	W130-102	17-4	5-12	22-16	Smith-28	Nene -9	Billups-13	Carter-15 Bosh-24	19,155
Jan 15 CLEVELAND	W127- 99		5-12			Williams-11	Billups-8	Sessions-21	17,668
Jan 16 @San Antonio	L 97-110	18-4	5-13	23-17	Harrington-18	Nene -7	Billups-4	Parker-30	18,581
							Nene -4		
Jan 19 OKLAHOMA CITY	W112-107	10-1	5-13	24-17	Anthony-35	Martin-11	Smith-4 Billups-6	Westbrook-28	16,872
Jan 21 L.A. LAKERS	L 97-107				Anthony-23	Nene -7	Anthony-5	Gasol-19	19,155
								Artest-19	
Jan 23 INDIANA	W121-107		5-13		Anthony-36	Nene -10	Billups-6 Billups-6	Hansbrough-27	17,047
Jan 25 @Washington Jan 26 @Detroit	W120-109 W109-100		6-13 7-13		Anthony-23 Billups-26	Nene -9 Anthony-10	Anthony-7	Young-26 Bynum-19	16,121 16,212
Jan 28 @Cleveland	W117-103				Anthony-33	Martin-9	Anthony-5	Hickson-24	19,642
							Lawson-5		- , -
Jan 30 @Philadelphia					Billups-27	Smith-9	Billups-5	Iguodala-24	15,612
Jan 31 @New Jersey	L 99-115				Anthony-37	Anthony-9	Billups-5	Lopez-27	14,039
Feb 2 PORTLAND Feb 4 UTAH	W109- 90 L106-113				Nene -22 Anthony-31	Nene -10 Afflalo-10	Billups-5 Billups-5	Matthews-19 Jefferson-28	15,258 19,155
Feb 5 @Minnesota	W113-100				Anthony-25	Harrington-7	Billups-13	Beasley-23	15,389
					-	Smith-7	-	-	
Feb 7 HOUSTON Feb 9 @Golden State	L103-108 L114-116				Anthony-50 Anthony-29	Anthony-11 Harrington-8	Lawson-5 Lawson-6	Martin-37 Ellis-37	14,595 18,430
Feb 10 DALLAS	W121-120				Anthony-42	Anthony-7	Smith-6 Billups-9	Terry-25	12,673
					-	Nene -7	-	-	
Feb 13 @Memphis	L108-116	22-7	9-17	31-24	Anthony-28	Anthony-5 Andersen-5 Martin-5	Billups-7	Arthur-24	15,398
Feb 14 @Houston	L102-121	22-7	9-18	31-25	Afflalo-17	Nene -9	Billups-3	Lee-22	16,450
Feb 16 @Milwaukee	W 94- 87	22-7	10-18	32-25	Anthony-38	Anthony-12	Anthony-3 Martin-7	Salmons-33	16,033

DENVER NUGGETS								
Date Opponent	Team/Opp			High Scoring	High Rebounds	High Assists	Opponent Scoring	Atten.
Feb 22 MEMPHIS	W120-107	23-7	10-18 33-25	Smith-26	Smith-8	Lawson-7	Allen-26	14,638
Feb 24 BOSTON	W 89- 75	24-7	10-18 34-25	Martin-18	Nene -10	Lawson-10	Pierce-17	18,524
					Martin-10			
Feb 25 @Portland	L106-107(OT)	24-7	10-19 34-26	Gallinari-30	Nene -11	Felton-6	Aldridge-24	20,659
						Lawson-6		
Feb 28 ATLANTA	W100- 90		10-19 35-26		Martin-11	Felton-7	Johnson-22	16,163
Mar 2 CHARLOTTE	W120- 80	26-7	10-19 36-26	Chandler-16	Nene -8	Lawson-10	Carroll-19	14,255
					Martin-8			
Mar 3 @Utah	W103-101	26-7	11-19 37-26	Lawson-23	Nene -8	Felton-5	Miles-22	19,524
					Martin-8	Lawson-5		
Mar 5 @L.A. Clipper			11-20 37-27		Nene -14	Lawson-8	Bledsoe-20	19,060
Mar 10 @Phoenix	W116- 97		12-20 38-27		Forbes-9	Lawson-11	Gortat-14	17,465
Mar 12 DETROIT	W131-101		12-20 39-27		Nene -11	Lawson-11	Wilcox-21	19,155
Mar 14 @New Orleans			13-20 40-27		Nene -13	Felton-12	Paul-27	11,782
Mar 16 @Atlanta	W102- 87		14-20 41-27		Chandler-10	Lawson-10	Pachulia-19	14,669
Mar 18 @Orlando	L 82- 85			Chandler-20	Martin-10	Felton-7	Howard-16	19,113
Mar 19 @Miami	L 98-103		14-22 41-29		Martin-8	Lawson-6	James-33	19,600
Mar 21 TORONTO	W123- 90	28-7	14-22 42-29	Lawson-23	Smith-10	Lawson-8	Bargnani-20	16,258
						Smith-8		
Mar 23 SAN ANTONIO	W115-112			Harrington-27	Nene -10	Felton-8	Neal-25	19,155
Mar 25 WASHINGTON	W114- 94			Tied with-17	Andersen-11	Felton-8	Crawford-19	19,308
Mar 30 SACRAMENTO	W104- 90		14-22 45-29		Nene -15	Felton-7	Thornton-27	17,955
Apr 1 @Sacramento	W 99- 90		15-22 46-29		Nene -12	Nene -6	Garcia-17	15,871
Apr 3 @L.A. Lakers	W 95- 90			Gallinari-22	Martin-8	Lawson-8	Bryant-28	18,997
Apr 5 OKLAHOMA CITY			16-22 47-30		Nene -8	Lawson-5	Durant-32	18,203
Apr 6 @Dallas	W104- 96		17-22 48-30		Nene -15	Lawson-8	Marion-21	20,364
Apr 8 @Oklahoma Cit			17-23 48-31		Martin-13	Lawson-6	Durant-28	18,203
Apr 9 MINNESOTA	W130-106	32-8	17-23 49-31	Lawson-37	Smith-8 Martin-8	Felton-14	Hayward-15 Webster-15	19,155
Apr 11 GOLDEN STATE	W134-111	33-8	17-23 50-31	Smith-22	Andersen-12	Felton-10	Curry-27	19,155
							D. Wright-27	
Apr 13 @Utah	L103-107	33-8	17-24 50-32	Chandler-27	Andersen-10	Tied with-3	Hayward-34	19,051

Team Totals / Denver Nuggets																				
DATE TM @ OPP WL O G	MIN	FG	FGA	FG%	FG3	FG3A	FG3%	FT	FTA	FT%	OREB	DREB	REB	AST	PF	DQ	STL	то	BLK	PTS PPG
10/27/2010 DEN v UTA W 1 10/29/2010 DEN @ NO .L - 2	240 240	35 35	80 72	.438	6 6	20 15	.300	34 19	41 25	.829 .760	12 11	34 26	46 37	23 19	31 22	1 0	9 9	16 20	2 2	110 110.0 95 102.5
10/30/2010 DEN @ HOU W 3	240	34	90	.378	10	27	.370	29	33	.879	13	35	48	16	24	0	9	12	4	107 104.0
11/03/2010 DEN v DAL .L - 4	240	41	89 83	.461 .518	10	28 21	.357 .238	9 20	12 22	.750	13	26 29	39 37	25	21 17	0 0	7	12 9	3 3	101 103.3
11/05/2010 DEN v LAC W 5 11/06/2010 DEN @ DAL W 6	240 240	43 37	82	.451	5 13	21	.230	16	22	.909	8 9	29	38	26 21	17	0	6 16	12	2	111 104.8 103 104.5
11/08/2010 DEN @ CHI .L - 7	240	34	78	.436	7	18	.389	17	24	.708	6	38	44	15	21	1	8	18	7	92 102.7
11/09/2010 DEN @ IND .L - 8 11/11/2010 DEN v LAL W 9	240 240	39 43	90 88	.433	8 7	17 25	.471	27 25	30 31	.900 .806	13 11	19 32	32 43	22 25	20 20	0 0	9 5	10 11	4 5	113 104.0 118 105.6
11/15/2010 DEN @ PHO .L - 10	240	37	89	.416	3	17	.176	17	25	.680	11	41	52	12	20	0	4	16	1	94 104.4
11/16/2010 DEN v NY W 11 11/18/2010 DEN @ POR .L - 12	240 240	42 25	86 65	.488	5 10	14 26	.357 .385	31 23	47 28	.660 .821	10 7	34 28	44 35	23 18	26 26	1 1	4	14 18	2 5	120 105.8 83 103.9
11/20/2010 DEN v NJ W 13	240	38	80	.475	7	13	.538	24	32	.750	9	33	42	24	20	0	3	7	3	107 104.2
11/22/2010 DEN @ GS W 14 11/26/2010 DEN v CHI W 15	240 240	35 36	75 77	.467	12 6	21 18	.571	24 20	26 25	.923 .800	10 6	37 35	47 41	24 23	20 27	0 1	6 4	17 20	2 7	106 104.3 98 103.9
11/28/2010 DEN V PHO W 16	240	43	83	.518	16	30	.533	36	52	.692	15	34	49	28	26	0	5	10	7	138 106.0
12/01/2010 DEN v MIL W 17 12/03/2010 DEN v LAC W 18	240 240	34 27	75 67	.453	6 10	21 24	.286 .417	31 45	41 59	.756 .763	7 10	38 32	45 42	19 17	23 23	0 1	5 11	16 19	6 11	105 105.9 109 106.1
12/05/2010 DEN V HAC W 18 12/05/2010 DEN V MEM W 19	240	39	86	.403	5	24	.250	25	33	.758	14	28	42	23	19	0	9	14	5	108 106.2
12/07/2010 DEN @ CHA .L - 20	240	31	73 78	.425	11	26 19	.423	25	32 25	.781	6 5	25	31 34	17 18	20	0	11 13	16 18	5	98 105.8
12/08/2010 DEN @ BOS .L - 21 12/10/2010 DEN @ TOR W 22	240 240	33 43	76	.423 .566	6 12	26	.316 .462	17 25	25 28	.680 .893	с 8	29 30	34	27	28 16	0	13	22	1 3	89 105.0 123 105.8
12/12/2010 DEN @ NY .L - 23	240	42	83	.506	7	21	.333	34	40	.850	14	29	43	20	19	0	3	11	4	125 106.7
12/14/2010 DEN v ORL W 24 12/16/2010 DEN v SA .L - 25	240 240	43 39	80 81	.538 .481	11 7	26 14	.423	14 27	19 35	.737	7 7	33 29	40 36	24 20	15 23	0 1	5 1	15 9	2 1	111 106.8 112 107.0
12/18/2010 DEN v MIN W 26	240	39	86	.453	10	27	.370	27	33	.818	7	28	35	25	26	1	7	12	4	115 107.3
12/22/2010 DEN @ SA .L - 27 12/25/2010 DEN @ OKC .L - 28	240 240	35 37	78 70	.449 .529	8 8	25 17	.320 .471	25 24	29 30	.862 .800	13 5	30 30	43 35	22 15	18 25	0	10 5	13 18	3 1	103 107.2 106 107.1
12/26/2010 DEN v PHI .L - 29	240	30	75	.400	8	27	.296	21	23	.913	9	39	48	12	22	0	4	14	5	89 106.5
12/28/2010 DEN v POR W 30 12/29/2010 DEN @ MIN W 31	240 240	34 39	75 85	.453 .459	6 8	16 22	.375 .364	21 33	26 43	.808	10 13	35 21	45 34	22 25	15 21	0 0	6 13	15 13	6 4	95 106.1 119 106.5
01/01/2011 DEN V SAC W 32	240	39	85	.459	6	14	.429	20	26	.769	13	45	58	22	18	0	10	21	7	104 106.5
01/03/2011 DEN v HOU W 33 01/05/2011 DEN @ LAC .L - 34	240 240	38 30	81 80	.469 .375	3 8	8 19	.375 .421	34 25	40 31	.850 .806	12 10	38 33	50 43	20 16	22 24	0 0	6 7	12 14	7 2	113 106.7 93 106.3
01/06/2011 DEN @ SAC .L - 35	240	36	71	.507	4	16	.250	26	30	.867	8	22	30	12	30	0	0	23	5	102 106.1
01/09/2011 DEN v NO .L - 36 01/11/2011 DEN v PHO W 37	240	30	74 79	.405	5 7	21 17	.238	22 37	33	.667 .860	8 9	25 38	33 47	18 30	20 27	0	5	9	4	87 105.6
01/13/2011 DEN V PHO W 37 01/13/2011 DEN V MIA W 38	240 240	44 49	92	.533	15	31	.412 .484	17	43 22	.000	12	38	50	31	18	1 0	4 8	14 9	6 3	132 106.3 130 106.9
01/15/2011 DEN v CLE W 39	240	49	84	.583	13	21	.619	16	22	.727	7	42	49	30	25	0	13	18	7	127 107.5
01/16/2011 DEN @ SA .L - 40 01/19/2011 DEN v OKC W 41	240 240	37 42	86 82	.430 .512	6 4	16 16	.375 .250	17 24	24 33	.708 .727	7 12	31 27	38 39	21 22	27 22	0 0	15 7	10 8	5 5	97 107.2 112 107.3
01/21/2011 DEN v LAL .L - 42	240	37	78	.474	7	21	.333	16	20	.800	6	21	27	23	15	0	7	9	1	97 107.1
01/23/2011 DEN v IND W 43 01/25/2011 DEN @ WAS W 44	240 240	47 41	92 81	.511 .506	11 12	20 23	.550 .522	16 26	21 32	.762 .813	11 7	33 32	44 39	28 23	22 21	1 0	11 6	10 15	5 2	121 107.4 120 107.7
01/26/2011 DEN @ DET W 45	240	38	80	.475	11	27	.407	22	27	.815	6	31	37	20	18	0	3	10	1	109 107.7
01/28/2011 DEN @ CLE W 46 01/30/2011 DEN @ PHI .L - 47	240 240	41 34	86 74	.477 .459	10 10	23 19	.435 .526	25 21	35 24	.714	13 10	34 28	47 38	23 16	23 15	1 0	6 5	10 17	4 0	117 107.9 99 107.7
01/31/2011 DEN @ NJ .L - 48	240	33	65	.508	7	20	.350	26	33	.788	3	24	27	20	21	0	5	16	3	99 107.5
02/02/2011 DEN v POR W 49 02/04/2011 DEN v UTA .L - 50	240 240	40 35	77 80	.519	8 4	20 20	.400	21 32	26 36	.808 .889	10 11	38 31	48 42	19 18	18 22	0 0	8 8	14 13	1 4	109 107.6 106 107.5
02/05/2011 DEN @ MIN W 51	240	43	79	.544	11	27	.407	16	22	.727	5	41	46	30	22	0	4	16	2	113 107.6
02/07/2011 DEN v HOU .L - 52 02/09/2011 DEN @ GS .L - 53	240 240	35 44	77 83	.455 .530	3 10	13 24	.231 .417	30 16	43 22	.698 .727	10 12	37 30	47 42	14 28	31 9	1 0	2 11	21 18	7 3	103 107.6 114 107.7
02/10/2011 DEN v DAL W 54	240	44	84	.524	15	31	.484	18	24	.750	10	26	36	25	25	2	8	12	5	121 107.9
02/13/2011 DEN @ MEM .L - 55 02/14/2011 DEN @ HOU .L - 56	240 240	44 32	80 78	.550	5 5	16 20	.313	15 33	21 44	.714	7 13	22 26	29 39	21 15	27 18	0 0	4 5	15 12	5 7	108 107.9 102 107.8
02/16/2011 DEN @ MIL W 57	240	35	76	.461	3	11	.273	21	25	.840	3	41	44	15	22	0	5	12	7	94 107.6
02/22/2011 DEN v MEM W 58 02/24/2011 DEN v BOS W 59	240 240	41 34	83 75	.494 .453	12 5	28 15	.429 .333	26 16	36 23	.722 .696	10 7	26 45	36 52	28 22	25 17	2 0	13 6	14 17	5 9	120 107.8 89 107.5
02/25/2011 DEN @ POR .L 1 60	265	36	86	.419	6	21	.286	28	35	.800	6	41	47	21	24	0	7	9	4	106 107.5
02/28/2011 DEN v ATL W 61 03/02/2011 DEN v CHA W 62	240 240	40 45	82 74	.488 .608	3 8	14 21	.214 .381	17 22	24 27	.708 .815	7 5	37 44	44 49	22 34	15 19	0 0	6 8	6 16	5 5	100 107.3 120 107.5
03/03/2011 DEN @ UTA W 63	240	37	78	.474	6	17	.353	23	33	.697	12	27	39	20	21	0	12	14	3	103 107.5
03/05/2011 DEN @ LAC .L - 64 03/10/2011 DEN @ PHO W 65	240 240	40 46	102 89	.392 .517	3 7	14 20	.214 .350	11 17	18 26	.611 .654	24 13	32 38	56 51	21 28	23 22	1 0	6 15	16 19	4 4	94 107.3 116 107.4
03/12/2011 DEN v DET W 66	240	46	82	.561	18	37	.486	21	29	.724	11	33	44	33	8	0	10	11	3	131 107.7
03/14/2011 DEN @ NO W 67 03/16/2011 DEN @ ATL W 68	240 240	40 39	75 73	.533 .534	17 7	29 14	.586 .500	17 17	22 24	.773	10 7	33 36	43 43	29 26	19 16	0 0	9 4	22 12	5 6	114 107.8 102 107.8
03/18/2011 DEN @ ORL .L - 69	240	28	78	.359	6	23	.261	20	24	.833	12	35	47	19	22	0	9	16	3	82 107.4
03/19/2011 DEN @ MIA .L - 70 03/21/2011 DEN v TOR W 71	240 240	34 43	78 90	.436 .478	10 7	24 23	.417 .304	20 30	28 37	.714	4 13	27 39	31 52	14 31	19 18	0 0	8 9	10 16	2 10	98 107.2 123 107.5
03/23/2011 DEN v SA W 72	240	39	77	.506	12	21	.571	25	39	.641	8	34	42	22	21	0	8	7	8	115 107.6
03/25/2011 DEN v WAS W 73 03/30/2011 DEN v SAC W 74	240 240	42 38	85 81	.494 .469	11 6	26 22	.423 .273	19 22	24 32	.792 .688	15 11	30 32	45 43	29 21	18 15	0 0	10 11	15 15	8 7	114 107.7 104 107.6
04/01/2011 DEN @ SAC W 75	240	39	80	.488	4	14	.286	17	22	.773	7	38	45	23	24	0	9	18	5	99 107.5
04/03/2011 DEN @ LAL W 76 04/05/2011 DEN v OKC .L - 77	240 240	36 36	82 82	.439 .439	7 5	17 12	.412 .417	16 17	28 26	.571 .654	11 5	33 36	44 41	24 17	23 26	0 0	13 3	17 12	3 6	95 107.3 94 107.2
04/06/2011 DEN @ DAL W 78	240	41	86	.477	8	23	.348	14	18	.778	12	28	40	23	17	0	9	14	4	104 107.1
04/08/2011 DEN @ OKC .L - 79 04/09/2011 DEN v MIN W 80	240 240	31 46	77 88	.403 .523	5 19	18 38	.278 .500	22 19	30 34	.733	17 12	23 37	40 49	15 35	19 19	1 0	6 8	19 13	3 1	89 106.9 130 107.2
04/11/2011 DEN v GS W 81	240	50	94	.532	10	23	.435	24	35	.686	10	39	49	31	18	0	8	8	8	134 107.5
04/13/2011 DEN @ UTA .L - 82 TOTALS 82 :	240 19705	39 3145	77 6613	.506 . 476	3 662	14 1704	.214 .388	22 1859	26 2429	.846 . 765	8 791	29 2652	37 3443	15 1813	18 1719	0 18	7 605 1	16 1 57	3 352	103 107.5 8811 107.5
02 .																-•				

Opponent Totals / Denver Nuggets																	
DATE TM @ OPP WL O G MIN	FG FG	FG%	FG3 FG3A	FG3%	FT	FTA	FT%	OREB I	DREB	REB	AST	PF	DQ	STL	то	BLK	PTS PPG
10/27/2010 DEN v UTA W 1 240	27 70		3 13	.231	31	43	.721	11	33	44	21	30	0	7	22	4	88 88.0
10/29/2010 DEN @ NO .L - 2 240	38 77	.494	6 17	.353	19	24	.792	11	24	35	23	22	0	11	15	8	101 94.5
10/30/2010 DEN @ HOU W 3 240	37 81		3 19	.158	17	21	.810	9	35	44	19	26	1	4	19	7	94 94.3
11/03/2010 DEN v DAL .L - 4 240	39 84		7 15	.467	17	19	.895	12	33	45	22	17	0	6	14	5	102 96.3
11/05/2010 DEN v LAC W 5 240	43 86		2 15	.133	16	25	.640	11	30	41	28	16	0	6	12	2	104 97.8
11/06/2010 DEN @ DAL W 6 240 11/08/2010 DEN @ CHI .L - 7 240	34 76 34 82		4 15 5 13	.267 .385	20 21	26 33	.769 .636	11 8	35 39	46 47	12 20	16 19	0 0	7 6	21 15	5 12	92 96.8 94 96.4
11/08/2010 DEN @ CHI .L - 7 240 11/09/2010 DEN @ IND .L - 8 240	56 87		16 30	.533	16	21	.030	10	35	45	37	20	0	7	14	12	144 102.4
11/11/2010 DEN v LAL W 9 240	40 98		9 29	.310	23	30	.767	18	32	50	19	25	0	8	10	6	112 103.4
11/15/2010 DEN @ PHO .L - 10 240	38 89		4 20	.200	20	25	.800	9	34	43	17	22	Õ	4	10	8	100 103.1
11/16/2010 DEN v NY W 11 240	43 98	.439	9 31	.290	23	33	.697	15	36	51	24	33	1	4	11	12	118 104.5
11/18/2010 DEN @ POR .L - 12 240	34 85		7 22	.318	11	22	.500	16	32	48	18	20	0	6	12	7	86 102.9
11/20/2010 DEN v NJ W 13 240	36 89		6 19	.316	25	31	.806	13	32	45	16	23	0	5	7	3	103 102.9
11/22/2010 DEN @ GS W 14 240	35 81		6 26	.231	13	16	.813	10	28	38	16	21	0	9 8	10	5 5	89 101.9
11/26/2010 DEN v CHI W 15 240 11/28/2010 DEN v PHO W 16 240	33 83 52 102		4 20 13 32	.200	27 16	35 24	.771	11 13	31 29	42 42	14 34	20 31	0 1	8	12 6	5	97 101.6 133 103.6
12/01/2010 DEN V MIL W 17 240	32 80		7 22	.318	23	32	.719	8	29	37	22	28	0 0	8	14	11	94 103.0
12/03/2010 DEN v LAC W 18 240	39 90		6 20	.300	20	29	.690	13	33	46	25	37	Õ	13	17	3	104 103.1
12/05/2010 DEN v MEM W 19 240	45 86	.523	6 15	.400	11	17	.647	8	29	37	23	29	0	7	17	9	107 103.3
12/07/2010 DEN @ CHA .L - 20 240	39 78		9 20	.450	13	20	.650	8	29	37	22	23	0	8	18	5	100 103.1
12/08/2010 DEN @ BOS .L - 21 240	38 68		4 15	.267	25	36	.694	4	38	42	26	17	0	8	19	10	105 103.2
12/10/2010 DEN @ TOR W 22 240	46 90		10 25	.400	14	19	.737	13	21	34	20	21	0	9	13	2	116 103.8
12/12/2010 DEN @ NY .L - 23 240 12/14/2010 DEN v ORL W 24 240	46 88 34 78		13 30 10 27	.433	24 16	26 20	.923	8 7	25 27	33 34	30 20	23 23	0 0	6 7	6 13	7 6	129 104.9 94 104.4
12/14/2010 DEN V OKL W 24 240 12/16/2010 DEN V SA .L - 25 240	43 83		9 26	.346	18	25	.720	8	34	42	26	29	0	4	9	7	113 104.8
12/18/2010 DEN V MIN W 26 240	39 84		6 22	.273	29	35	.829	12	37	49	24	23	0	6	17	9	113 105.1
12/22/2010 DEN @ SA .L - 27 240	40 76		14 28	.500	15	24	.625	11	29	40	26	19	Õ	5	13	4	109 105.2
12/25/2010 DEN @ OKC .L - 28 240	40 81	.494	6 17	.353	28	35	.800	9	27	36	22	21	0	10	9	8	114 105.5
12/26/2010 DEN v PHI .L - 29 240	36 91		3 14	.214	20	32	.625	17	32	49	18	19	0	11	7	6	95 105.2
12/28/2010 DEN v POR W 30 240	32 80		6 13	.462	7	8	.875	11	27	38	17	20	0	9	18	10	77 104.2
12/29/2010 DEN @ MIN W 31 240 01/01/2011 DEN v SAC W 32 240	42 86 38 90		7 17 4 15	.412	22 6	25 15	.880	13 7	29 28	42 35	29 23	26 22	0	6 15	19 14	6 7	113 104.5 86 103.9
01/01/2011 DEN v SAC W 32 240 01/03/2011 DEN v HOU W 33 240	39 91		13 30	.433	15	21	.400	12	20 30	42	23	22	0	15	14	8	106 103.9
01/05/2011 DEN @ LAC .L - 34 240	39 91		10 27	.370	18	27	.667	19	38	57	23	23	Ő	5	12	9	106 104.1
01/06/2011 DEN @ SAC .L - 35 240	44 78		9 18	.500	25	30	.833	7	26	33	19	25	Õ	11	16	4	122 104.6
01/09/2011 DEN v NO .L - 36 240	35 74	.473	6 15	.400	20	21	.952	7	38	45	18	26	0	2	15	4	96 104.3
01/11/2011 DEN v PHO W 37 240	32 87		7 22	.318	27	37	.730	16	24	40	16	32	0	4	14	4	98 104.2
01/13/2011 DEN v MIA W 38 240	41 89		10 23	.435	10	18	.556	12	29	41	23	15	0	3	16	5	102 104.1
01/15/2011 DEN V CLE W 39 240	37 98 35 68		4 19 11 22	.211	21	28	.750 .784	18	29	47 47	21	17	0	10 7	14 20	5	99 104.0
01/16/2011 DEN @ SA .L - 40 240 01/19/2011 DEN v OKC W 41 240	40 83		11 22 3 15	.200	29 24	37 29	. / 64	4 14	43 32	47	24 22	19 25	0 0	5	11	5 4	110 104.1 107 104.2
01/21/2011 DEN V CAC W. 41 240 01/21/2011 DEN V LAL .L - 42 240	47 88		4 16	.250	24	14	.643	15	32	47	24	20	0	3	9	4	107 104.2
01/23/2011 DEN V IND W 43 240	37 87		9 21	.429	24	29	.828	12	30	42	25	22	Ő	5	14	1	107 104.3
01/25/2011 DEN @ WAS W 44 240	42 82	.512	2 13	.154	23	27	.852	7	29	36	23	23	0	9	13	9	109 104.4
01/26/2011 DEN @ DET W 45 240	35 79		5 15	.333	25	32	.781	13	30	43	19	28	0	4	10	6	100 104.3
01/28/2011 DEN @ CLE W 46 240	40 88		8 26	.308	15	23	.652	11	34	45	27	27	0	4	13	6	103 104.3
01/30/2011 DEN @ PHI .L - 47 240	43 78		6 16	.375	18	22	.818	8	27	35	31	21	0	9	11	5	110 104.4
01/31/2011 DEN @ NJ .L - 48 240 02/02/2011 DEN v POR W 49 240	42 79 32 75		9 15 9 17	.600	22 17	26 24	.846 .708	12 7	26 26	38 33	30 26	23 19	0	11 7	12 16	2 8	115 104.6 90 104.3
02/02/2011 DEN V TOR W. 19 210 02/04/2011 DEN V UTA .L - 50 240	44 95		8 26	.308	17	18	.944	12	31	43	29	26	0	5	11	10	113 104.5
02/05/2011 DEN @ MIN W 51 240	37 95		7 27	.259	19	26	.731	14	31	45	23	20	Õ	6	8	5	100 104.4
02/07/2011 DEN v HOU .L - 52 240	36 83	.434	9 22	.409	27	35	.771	6	31	37	27	30	0	11	13	2	108 104.5
02/09/2011 DEN @ GS .L - 53 240	47 92		14 28	.500	8	12	.667	12	30	42	30	21	0	12	14	2	116 104.7
02/10/2011 DEN v DAL W 54 240	45 84		11 25	.440	19	25	.760	11	28	39	21	18	0	8	11	3	120 105.0
02/13/2011 DEN @ MEM .L - 55 240 02/14/2011 DEN @ HOU .L - 56 240	44 79 44 89		2 6 14 32	.333	26 19	32 22	.813 .864	10 10	31 36	41 46	19 31	17 27	0 1	11 9	13 10	2 7	116 105.2 121 105.5
02/14/2011 DEN @ HOU .L - 56 240 02/16/2011 DEN @ MIL W 57 240	31 80		3 23	.430	22	22	.786	10	37	40	14	18	0	9	8	9	87 105.2
02/22/2011 DEN V MEM W 58 240	42 78		4 10	.400	19	31	.613	12	24	36	22	31	2	, 9	21	4	107 105.2
02/24/2011 DEN v BOS W 59 240	30 71		3 17	.176	12	15	.800	3	35	38	18	20	0	14	13	8	75 104.7
02/25/2011 DEN @ POR .L 1 60 265	40 92	.435	10 23	.435	17	21	.810	8	43	51	20	25	0	5	11	6	107 104.7
02/28/2011 DEN v ATL W 61 240	34 85		2 19	.105	20	25	.800	10	33	43	15	17	0	3	9	7	90 104.5
03/02/2011 DEN v CHA W 62 240	29 79		4 17	.235	18	23	.783	6	22	28	20	25	0	6	13	1	80 104.1
03/03/2011 DEN @ UTA W 63 240 03/05/2011 DEN @ LAC .L - 64 240	43 83 35 74		5 13 8 19	.385	10 22	12 27	.833 .815	8 6	25 31	33 37	25 25	23 16	0 0	8 11	17 20	10 11	101 104.0 100 104.0
03/05/2011 DEN @ LAC .L - 64 240 03/10/2011 DEN @ PHO W 65 240	35 74		8 19 5 22	.421	22 18		.815	6 13	31 29	37 42	25 26	16 20	0	10	20	11 4	97 103.9
03/12/2011 DEN V DET W 66 240	44 88		6 16	.375	7		1.000	8	25	33	24	20	0	7	13	1	101 103.8
03/14/2011 DEN @ NO W 67 240	40 85		10 22	.455	13	17	.765	10	21	31	22	17	0	13	15	3	103 103.8
03/16/2011 DEN @ ATL W 68 240	34 82		5 19	.263	14	18	.778	8	27	35	24	18	0	6	10	6	87 103.6
03/18/2011 DEN @ ORL .L - 69 240	28 75		9 25	.360	20	31	.645	14	37	51	17	23	0	10	18	10	85 103.3
03/19/2011 DEN @ MIA .L - 70 240	36 71		6 20	.300	25	29	.862	4	34	38	15	22	0	6	12	11	103 103.3
03/21/2011 DEN V TOR W 71 240 03/23/2011 DEN V SA W 72 240	35 81 38 88		6 18 13 32	.333	14 23	18 26	.778	12	33 33	41 45	20 19	29 25	0 1	8 5	23 8	5 6	90 103.1 112 103.2
03/23/2011 DEN v SA W 72 240 03/25/2011 DEN v WAS W 73 240	38 88		13 32 3 11	.406	23 17	26 21	.885	12 18	33 28	45 46	19	25 21	1	5	8 14	6 6	94 103.2
03/30/2011 DEN V WAS W 73 240	36 79		6 21	.275	12	16	.750	10	28	35	25	24	0	7	20	4	90 102.9
04/01/2011 DEN @ SAC W 75 240	33 83		2 21	.095	22	34	.647	12	29	41	19	17	0	12	16	4	90 102.7
04/03/2011 DEN @ LAL W 76 240	36 84		4 18	.222	14	20	.700	12	33	45	20	24	0	9	20	6	90 102.6
04/05/2011 DEN v OKC .L - 77 240	35 79		4 18	.222	27	35	.771	8	42	50	16	26	0	7	12	5	101 102.6
04/06/2011 DEN @ DAL W 78 240	39 80		5 22	.227	13	20	.650	15	30	45	20	18	0	9	17	9	96 102.5
04/08/2011 DEN @ OKC .L - 79 240	38 82		7 19	.368	21	29	.724	19	27	46	23	24	0	11	14	4	104 102.5
04/09/2011 DEN v MIN W 80 240 04/11/2011 DEN v GS W 81 240	39 85 40 90		11 32 13 25	.344	17 18	20 21	.850 .857	7 9	31 28	38 37	22 20	24 24	0 0	5 5	15 12	6 6	106 102.5 111 102.6
04/13/2011 DEN 0 UTA .L - 82 240	39 71		8 15	.533	21	26	.808	10	27	37	25	24	0	11	16	5	107 102.7
	3153 6876		576 1675		1539		.756		2525				7	611 1		488	8421 102.7

2010-11 NUGGETS BREAKDOWN

	OVERALL	HOME	ROAD	ОТ
	50-31	33-8	17-23	0-1
NORTHWEST	9-6	6-2	3-4	0-1
PACIFIC	12-6	8-1	4-5	
SOUTHWEST	7-3	5-0	2-3	
SOUTHEAST	9-9	5-4	4-5	
CENTRAL	8-2	5-0	3-2	
ATLANTIC	5-5	4-1	1-4	

WESTERN CONFERENCE (30-21)

Northwest	Home	Road	Total	Pacific	Home	Road	Total	Southwest	Home	Road	Total
MIN	2-0	2-0	4-0	GS	1-0	1-1	2-1	DAL	1-1	2-0	3-1
OKC	1-1	0-2	1-3	LAC	2-0	0-2	2-2	HOU	1-1	1-1	2-2
POR	2-0	0-2	2-2	LAL	1-1	1-0	2-1	MEM	2-0	0-1	2-1
UTA	1-1	1-1	2-2	PHX	2-0	1-1	3-1	NOH	0-1	1-1	1-2
				SAC	2-0	1-1	3-1	SA	1-1	0-2	1-3
TOTAL	6-2	3-4	9-6		8-1	4-5	12-6		6-4	4-5	10-9

EASTERN CONFERENCE (20-10)

Atlantic	Home	Road	Total	Central	Home	Road	Total	Southeast	Home	Road	Total
BOS	1-0	0-1	1-1	CHI	1-0	0-1	1-1	ATL	1-0	1-0	2-0
NJ	1-0	1-0	2-0	CLE	1-0	1-0	2-0	СНА	1-0	0-1	1-1
NY	1-0	0-1	1-1	DET	1-0	1-0	2-0	MIA	1-0	0-1	1-1
PHI	0-1	0-1	0-2	IND	1-0	0-1	1-1	ORL	1-0	0-1	1-1
TOR	1-0	1-0	2-0	MIL	1-0	1-0	2-0	WAS	1-0	1-0	2-0
TOTAL	4-1	2-3	6-4		5-0	3-2	8-2		5-0	2-3	7-3

		N	UGGETS RE	CORD BY MO	ONTH		
	OCT.	NOV.	DEC.	JAN.	FEB.	MAR.	APR.
Home	1-0	6-1	6-2	7-2	5-2	6-0	2-1
Road	1-1	2-4	2-5	3-5	2-4	4-3	3-1
Total	2-1	8-5	8-7	10-7	7-6	10-3	5-2

Most Games Over .500: 19 (50-31) Most Games Under .500: 0 Longest Winning Streak: 7 (11/20-12/5) Home: 10 (twice, most recent 2/10-3/30) Road: 3 (three times, most recently 3/10-3/13) Longest Losing Streak: 3 (twice, most recently 1/5-1/9) Home: 2 (2/4-2/7) Road: 4 (11/8-11/18)

Largest Margin of Victory: 40 (120-80) vs. Charlotte, 3/2

Largest Margin of Defeat: 31 (144-113) at Indiana, 11/9

MISCELLANEOUS STATS

	PTS	REBS	ASTS
Afflalo	2	4	1
Andersen	1	7	0
Anthony	34	21	9
Balkman	0	0	0
Billups	8	0	34
Carter	0	0	0
Chandler	3	1	1
Ely	0	1	0
Felton	1	0	10
Forbes	0	2	1
Gallinari	4	0	0
Harrington	6	6	2
Koufos	0	0	0
Lawson	10	0	34
Martin	1	12	1
Mozgov	0	0	0
Nene	7	33	4
Smith	9	8	9
Williams	0	4	0

GAME LEADERS DOUBLE-FIGURE GAMES

	10+ PTS	20+ PTS	30+ PTS	40+ PTS	10+ REBS	10+ ASTS	10P / 10R	10P / 10A	20P / 10R	20P / 10A	30P / 10
Afflalo	45	10	1	0	3	0	3	0	0	0	0
Andersen	8	0	0	0	6	0	2	0	0	0	0
Anthony	48	38	17	2 *	12 ^	0	12	0	11#	0	6
Balkman	1	0	0	0	0	0	0	0	0	0	0
Billups	43	17	3	0	0	2	0	1	0	1	0
Carter	0	0	0	0	0	0	0	0	0	0	0
Chandler	13	4	0	0	1	0	1	0	0	0	0
Ely	1	0	0	0	0	0	0	0	0	0	0
Felton	12	1	0	0	0	3	0	3	0	1	0
Forbes	12	0	0	0	0	0	0	0	0	0	0
Gallinari	10	3	1	0	0	0	0	0	0	0	0
Harrington	37	6	1	0	1	0	1	0	1	0	0
Koufos	3	0	0	0	0	0	0	0	0	0	0
Lawson	44	11	1	0	0	6	0	4	0	2	0
Martin	22	0	0	0	5	0	3	0	0	0	0
Mozgov	0	0	0	0	0	0	0	0	0	0	0
Nene	62	13	0	0	17	0	14	0	4	0	0
Smith	49	10	2	0	3	0	2	0	1	0	0
Williams	4	0	0	0	3	0	0	0	0	0	0

(Including Ties)

^ indicates 20+REBS (1)

indicates 20+PTS/20+REBS (1) * indicates 50+PTS (1)

STARTING	LINEUPS – 1	9 (Most Re	cent Listed F	irst)	
GUARD (1)	GUARD (2)	FORWARD (3)	FORWARD (4)	CENTER (5)	W-L
Lawson	Forbes	Chandler	Harrington	Koufos	0-1
Lawson	Forbes	Afflalo	Martin	Nene	6-0
Lawson	Forbes	Gallinari	Martin	Nene	5-0
Lawson	Chandler	Gallinari	Martin	Nene	5-2
Lawson	Afflalo	Gallinari	Martin	Nene	2-0
Lawson	Afflalo	Chandler	Martin	Nene	4-3
Lawson	Afflalo	Chandler	Gallinari	Nene	0-1
Lawson	Afflalo	Smith	Martin	Nene	1-0
Billups	Afflalo	Anthony	Martin	Nene	12-7
Lawson	Afflalo	Anthony	Martin	Nene	0-1
Billups	Afflalo	Anthony	Martin	Harrington	0-1
Billups	Afflalo	Anthony	Williams	Nene	10-10
Billups	Afflalo	Anthony	Harrington	Williams	1-0
Billups	Afflalo	Smith	Williams	Ely	1-0
Billups	Afflalo	Smith	Martin	Nene	1-3
Lawson	Afflalo	Anthony	Williams	Nene	4-1
Billups	Afflalo	Forbes	Williams	Nene	1-1
Billups	Afflalo	Forbes	Anthony	Williams	1-1
Billups	Afflalo	Anthony	Ely	Williams	1-0

W-L AS S	STARTER	S
PLAYER	W-L	PCT.
Afflalo	40-29	.579
Anthony	29-21	.580
Billups	28-23	.549
Chandler	11-7	.611
Ely	2-0	1.000
Forbes	8-3	.727
Gallinari	9-3	.750
Harrington	1-2	.333
Koufos	0-1	.000
Lawson	22-9	.710
Martin	31-17	.646
Nene	46-29	.613
Smith	3-3	.500
Williams	19-13	.594

SUNDRY STATISTICS								
	NUGGETS	AVG.	HIGH	OPPONENTS	AVG.	HIGH		
POINTS IN THE PAINT	3666	44.7	76 vs. Golden State, 4/11	3352	40.9	60 (2) by Phoenix, 11/28		
2ND CHANCE POINTS	1044	12.7	30 at L.A. Clippers, 3/5	1077	13.1	29 by L.A. Lakers, 11/11		
FAST BREAK POINTS	1170	14.3	33 at Phoenix, 3/10	982	12.0	32 at Washington, 1/25		
BENCH POINTS	3051	37.2	70 vs. Phoenix, 11/28	2787	34.0	72 by Dallas, 2/10		
IND. HIGH OFF BENCH	31		J.R. Smith vs. Detroit, 3/12	29		J.J. Redick, Orlando, 12/14		
			Al Harrington at Toronto, 12/10					
POINTS OFF TURNOVERS	1333	16.3	32 at Phoenix, 3/10	1282	15.6	28 at New Orleans, 10/29		

QUARTER-BY-QUARTER SCORING								
	NUGGETS	AVG.	HIGH	OPPONENTS	AVG.	HIGH		
FIRST QUARTER	2140	26.1	39 at Toronto, 12/10	2023	24.7	35 (2) at New York, 12/12		
SECOND QUARTER	2311	28.2	46 vs. Cleveland, 1/15	2212	27.0	40 at Sacramento, 1/6		
FIRST HALF	4451	54.3	80 vs. Cleveland, 1/15	4235	51.6	70 at Golden State, 2/9		
THIRD QUARTER	2174	26.5	41 vs. Memphis, 2/22	2067	25.2	54 at Indiana, 11/9		
FOURTH QUARTER	2177	26.5	38 vs. Detroit, 3/12	2109	25.7	44 by Phoenix, 11/28		
SECOND HALF	4351	53.1	70 (2) vs. Miami, 1/13	4176	50.9	85 at Indiana, 11/9		
OVERTIME	9	4.5	9 at Portland, 2/25	10	5.0	10 at Portland, 2/25		
TOTAL	8811	107.5	138 vs. Phoenix, 11/28	8421	102.7	144 at Indiana, 11/9		

MISCELLANEOUS STATS

NUGGETS BY THE NUMBERS

WHEN DENVER	OVERALL	HOME	ROAD
Scores 110+ pts	29-4	22-1	7-3
Scores 100+ pts	42-14	29-4	13-10
Scores 90-99 pts	5-12	2-2	3-10
Scores 80-89 pts	1-6	1-2	0-4
Scores 79 pts or less	0-0	0-0	0-0
Gives up 100+ pts	25-28	18-6	7-22
Gives up 90-99 pts	16-3	11-2	5-1
Gives up 80-89 pts	6-2	3-0	3-2
Gives up 79 pts or less	2-0	2-0	0-0

AHEAD / BEHIND	OVERALL	HOME	ROAD
Lead at halftime	35-8	23-4	12-4
Trail at halftime	12-24	8-4	4-20
Tied at halftime	3-0	3-0	0-0
Lead after 3rd quarter	39-7	27-1	12-6
Trail after 3rd quarter	7-24	5-7	2-17
Tied after 3rd quarter	4-1	1-0	3-1
SPECIAL OCCASION	OVERALL	HOME	ROAD
National TV (ESPN/TNT)	9-9	6-3	3-6
In alternate jerseys	5-6	0-0	5-6

	OVERALL	HOME	DOAD
WHEN DENVER	OVERALL	HOME	ROAD
Shoots .500+ FG	21-7	15-0	6-7
Shoots below .500 FG	29-24	18-8	11-16
Shoots below .400 FG	1-4	0-0	1-4
Holds opponent to under .400 FG	9-2	6-1	3-1
Outshoots opponent	40-6	28-2	12-4
Is outshot by opponent	10-26	5-6	5-20
Outrebounds opponent	33-7	21-1	12-6
Is outrebounded	16-23	11-7	5-16
Is tied in rebounds	1-2	1-0	0-2
SCHEDULE BREAKDOWN	OVERALL	HOME	ROAD
First half of a back-to-back set	6-13	5-2	1-11
Second half of a back-to-back set	10-9	3-1	7-8
Have one day between games	31-14	21-4	9-10
Have 2+ days between games	8-6	7-2	1-4

Thave Z - days between games	0-0	1-2	1-4
PLAYER PERFORMANCES	OVERALL	HOME	ROAD
A Nugget scores 30+ pts	16-9	11-3	5-6
An opposing player scores 30+ pts	6-10	4-3	2-7
All 5 Denver starters score 10+ pts	5-0	4-0	1-0
Multiple bench players score 10+	36-12	26-1	10-11

WEEKDAYS	OVERALL	HOME	ROAD
On Monday	6-5	4-1	2-4
On Tuesday	6-3	5-1	1-2
On Wednesday	12-6	7-1	5-5
On Thursday	6-3	4-1	2-2
On Friday	7-6	4-2	3-4
On Saturday	9-3	6-0	3-3
On Sunday	4-6	3-2	1-4
BY DIVISION	OVERALL	HOME	ROAD
Northwest Division	9-7	6-2	3-5
Southwest Division	9-9	5-4	4-5
Pacific Division	12-6	8-1	4-5
Central Division	8-2	5-0	3-2
Southeast Division	7-3	5-0	2-3
Atlantic Division	5-5	4-1	1-4
GAMES DECIDED	OVERALL	HOME	ROAD
By 20 points or more	10-2	10-0	0-2
By 10 – 19 points	19-8	10-1	9-7
By 4 – 9 points	14-14	7-5	7-9
By 3 points or less	7-8	6-2	1-6

BA	ACK-TO-	BAC	KS			
	OPPONENT	W/L	SCORE	DATE	W/L	SCORE
1	10/29 @ NO	L	95-101	10/30 @ HOU	W	107-94
2	11/5 vs. LAC	W	111-104	11/6 @ DAL	W	103-92
3	11/8 @ CHI	L	92-94	11/9 @ IND	L	113-144
4	11/15 @ PHX	L	94-100	11/16 vs. NY	W	120-118
5	12/7 @ CHA	L	98-100	12/8 @ BOS	L	89-105
6	12/25 @ OKC	L	106-114	12/26 vs. PHI	L	89-95
7	12/28 vs. POR	W	95-77	12/29 @ MIN	W	119-113
8	1/5 @ LAC	L	93-106	1/6 @ SAC	L	102-122
9	1/15 vs. CLE	W	127-99	1/16 @ SA	L	97-110
10	1/25 @ WAS	W	120-109	1/26 @ DET	W	109-100
11	1/30 @ PHI	L	99-110	1/31 @ NJ	L	99-115
12	2/4 vs. UTA	L	106-113	2/5 @ MIN	W	113-100
13	2/9 @ GS	L	114-116	2/10 vs. DAL	W	121-120
14	2/13 @ MEM	L	108-116	2/14 @ HOU	L	102-121
15	2/24 vs.BOS	W	89-75	2/25 @ POR	L	106-107 OT
16	3/2 vs. CHA	W	120-80	3/3 @ UTA	W	103-101
17	3/18 @ ORL	Ĺ	82-85	3/19 @ MIA	L	98-103
18	4/5 vs. OKC	Ĺ	94-101	4/6 @ DAL	W	104-96
19	4/8 @ OKC	Ĺ	89-104	4/9 vs. MIN	W	130-106
	1ST GAME RE	CORD:	6-13	2ND GAME RE	CORD:	10-9

PLAYER	INJURY / ILLNESS / SUSPENSION	GAMES MISSED	W/L
A. Afflalo	Left Hamstring Strain	10 (3/21-3/30; 4/3 – 4/9; 4/13)	7-3
	Left Hamstring Strain	3 (3/10 - 3/14)	3-0
	TOTAL	13	10-3
C. Andersen	Sprained Right Ankle	5 (4/3 – 4/9)	3-2
	Resting Right Knee / Left Lower Back	11 (1/9; 1/13 – 1/28; 1/31)	7-4
	Left Lower Back Transverse Process Fracture	8 (12/5 – 12/22)	4-4
	Right Knee Patella Tendon Surgery	13 (10/27 – 11/20)	7-6
	TOTAL	37	20-17
C. Anthony	Inactive – Personal Reasons	5 (12/22 – 12/29)	2-3
	Right Knee Patella Tendinitis	2 (12/8 – 12/10)	1-1
	TOTAL	7	3-4
C. Billups	Left Knee Strain	1 (2/9)	0-1
	Torn Ligament, Right Wrist	5 (11/22 – 11/26; 12/14 – 12/22)	4-1
	TOTAL	6	4-2
A. Carter	Not With Team (Pending Trade)	1 (2/22)	1-0
W. Chandler	Left Ankle Sprain	3 (3/25; 4/9 - present)	3-0
M. Ely	Right Ankle Sprain	5 (2/25 – 3/5)	3-2
	Fractured Tooth/Root Canal	1 (12/3)	1-0
	TOTAL	6	4-2
R. Felton	Precautionary	1 (4/13)	0-1
	Left Ankle Sprain	2 (3/19 – 3/21)	1-1
	TOTAL	3	1-2
D. Gallinari	Sprained Right Ankle	2 (4/11 – 4/13)	1-1
	Left Big Toe Fracture	8 (2/28 – 3/16)	7-1
	TOTAL	10	8-2
A. Harrington	Right Achilles Tendon Strain	2 (3/18; 4/11)	1-1
	Left Plantar Fascia Strain	2 (1/30 – 1/31)	0-2
	Dislocated Right Thumb	4 (12/28 – 1/3)	4-0
T. I	TOTAL	8	5-3
T. Lawson K. Martin	Left Knee Strain	2 (1/9; 2/5)	<u>1-1</u> 0-1
K. Martin	Precautionary Sinus Infection	1 (4/13)	0-1
	Scheduled Rest (Left Knee)	1 (2/25) 6 (12/29, 1/6 – 1/9; 1/15; 1/26; 1/30)	3-3
	Left Knee Patella Tendon Surgery	26 (12/29, 1/6 – 1/9, 1/15, 1/26, 1/30) 26 (10/27 – 12/22)	
	TOTAL	34	19-15
T. Mozgov	Left Knee Sprain, Left Ankle Sprain	5 (4/6 - present)	3-2
Nene	Precautionary	1 (4/13)	0-1
1010	Sinus Infection / Chest Congestion	1 (2/7)	0-1
	Right Calf Strain	1 (1/26)	1-0
	Low Back / Right Hamstring Strain	1 (12/29)	1-0
	Left Adductor (Groin) Strain	3 (11/3 – 11/6)	2-1
	TOTAL	7	4-3

MISCELLANEOUS STATS

NUGGETS TEAM SEASON HIGHS & LOWS

OPPONENTS TEAM SEASON HIGHS & LOWS

	HIGH	LOW			
POINTS	138 vs. Phoenix, 11/28	82 at Orlando, 3/18			
POINTS, 1ST HALF	80 vs. Cleveland, 1/15	37 vs. Boston, 2/24			
POINTS, 2ND HALF	80 vs. Golden State, 4/11	36 at Phoenix, 11/15			
POINTS, QUARTER	46 vs. Cleveland, 1/15 (2 nd Qtr)	12 at Portland, 11/18 (4th Qtr)			
FG MADE	50 vs. Golden State, 4/11	25 at Portland, 11/18			
FG ATTEMPTED	102 at L.A. Clippers, 3/5	65 (2) at New Jersey, 1/31			
FG PERCENTAGE	.608 (45-74) vs. Charlotte, 3/2	.359 (28-78) at Orlando, 3/18			
3FG MADE	19 vs. Minnesota, 4/9	3 (7) at Utah, 4/13			
3FG ATTEMPTED	38 vs. Minnesota, 4/9	8 vs. Houston, 1/3			
3FG PERCENTAGE	.619 (13-21) (2) vs. Cleveland, 1/15	.176 (3-17) at Phoenix, 11/15			
FT MADE	45 vs. L.A. Clippers, 12/3 *	9 vs. Dallas, 11/3			
FT ATTEMPTED	59 vs. L.A. Clippers, 12/3 *	12 vs. Dallas, 11/3			
FT PERCENTAGE	.923 (24-26) at Golden State, 11/22	.559 (19-34) vs. Minnesota, 4/9			
TOTAL REBOUNDS	58 vs. Sacramento, 1/1	27 (2) at New Jersey, 1/31			
OFF. REBOUNDS	24 at L.A. Clippers, 3/5	3 (2) at Milwaukee, 2/16			
DEF. REBOUNDS	45 (2) vs. Boston, 2/24	19 at Indiana, 11/9			
1001070	05 11 1 10	10.00 10 1.10			
ASSISTS	35 vs. Minnesota, 4/9	12 (3) at Sacramento, 1/6			
STEALS	16 at Dallas, 11/6	0 at Sacramento, 1/6			
TURNOVERS	23 at Sacramento, 1/6	6 vs. Atlanta, 2/28			
BLOCKS	11 vs. L.A. Clippers, 12/3	0 at Philadelphia, 1/30			
FOULS	31 (2) vs. Houston, 2/7	8 vs. Detroit, 3/12			
MARGIN OF WIN	40 (120-80) vs. Charlotte, 3/2				
* Indicates NBA sin	gle-game season highs and lows.				

	HIGH	LOW
POINTS	144 at Indiana, 11/9 *	75 by Boston, 2/24
POINTS, 1ST HALF	70 at Golden State, 2/9	36 by Boston, 2/24
POINTS, 2ND HALF	85 at Indiana, 11/9	34 by Charlotte, 3/2
POINTS, QUARTER	54 at Indiana, 11/9 (3rd Qtr)	13 (5) by Charlotte, 3/2 (4th Qtr)
FG MADE	56 at Indiana, 11/9 *	27 by Utah, 10/27
FG ATTEMPTED	102 by Phoenix, 11/28 *	68 (2) at San Antonio, 1/16
FG PERCENTAGE	.644 (56-87) at Indiana, 11/9	.367 (29-79) by Charlotte, 3/2
3FG MADE	16 at Indiana, 11/9	2 (5) by Sacramento, 4/1
3FG ATTEMPTED	32 (3) vs. San Antonio, 3/23	6 at Memphis, 2/13
3FG PERCENTAGE	.600 (9-15) at New Jersey, 1/31	.105 (2-19) by Atlanta, 2/28
FT MADE	31 by Utah, 10/27	6 by Sacramento, 1/1
FT ATTEMPTED	43 by Utah, 10/27	7 vs. Detroit, 3/12
FT PERCENTAGE	1.000 (7-7) by Detroit, 3/12	.400 (6-15) by Sacramento, 1/1
TOTAL REBOUNDS	57 at L.A. Clippers, 1/5	28 by Charlotte, 3/2
OFF. REBOUNDS	19 at L.A. Clippers, 1/5	3 (2) by Boston, 2/24
DEF. REBOUNDS	43 at Portland, 2/25 (OT)	21 at New Orleans, 3/14
	43 at San Antonio, 1/16	21 at Toronto, 12/10
ASSISTS	37 at Indiana, 11/9 *	12 at Dallas, 11/6
STEALS	15 by Sacramento, 1/1	2 by New Orleans, 1/9
TURNOVERS	22 by Utah, 10/27	6 (2) at New York, 12/12
BLOCKS	12 (2) by New York, 11/16	1 (3) by Detroit, 3/12
FOULS	37 by L.A. Clippers, 12/3 *	15 by Miami, 1/13
MARGIN OF WIN	31 at Indiana, 11/9 (144-113)	

* Indicates NBA single-game season highs and low

LARGEST DEFICIT OVERCOME TO WIN:	14 (3) last vs. San Antonio, 3/23	LARGEST LEAD BLOWN IN LOSS:	17 at Memphis, 2/13
LARGEST DEFICIT ENTERING THE 4TH QTR OVERCOME TO WIN:	8 vs. L.A. Lakers, 11/11 (93-85)	LARGEST LEAD ENTERING THE 4TH QTR BLOWN IN LOSS:	9 at San Antonio, 12/22 (89-80)
LARGEST HALFTIME DEFICIT OVERCOME TO WIN:	10 vs. Sacramento, 3/30 (51-41)	LARGEST HALFTIME LEAD BLOWN IN LOSS:	12 (2) at Memphis, 2/13 (67-55)

NUGGETS INDIVIDUAL SEASON HIGHS

	SEASON-HIGH, PLAYER, DATE
POINTS	50, Carmelo Anthony vs. Houston, 2/7
POINTS – HALF	30, Carmelo Anthony vs. Houston, 2/7 (2 nd Half)
POINTS – QUARTER	24, Ty Lawson vs. Minnesota, 4/9 (3rd Qtr)
FIELD GOALS MADE	17, Carmelo Anthony vs. Dallas, 2/10
FIELD GOALS ATTEMPTED	30, Carmelo Anthony at Milwaukee, 2/16
3-PT FIELD GOALS MADE	10, Ty Lawson vs. Minnesota, 4/9
3-PT FIELD GOALS ATTEMPTED	16, J.R. Smith vs. Detroit, 3/12 *
FREE THROWS MADE	17, Carmelo Anthony (2) last vs. Utah, 2/4 *
FREE THROWS ATTEMPTED	18, Carmelo Anthony (4) last vs. Houston, 2/7
TOTAL REBOUNDS	22, Carmelo Anthony at Phoenix, 11/15
OFFENSIVE REBOUNDS	7, Shelden Williams (2) vs. Phoenix, 11/28
	7, Carmelo Anthony at Phoenix, 11/15
DEFENSIVE REBOUNDS	15, Carmelo Anthony at Phoenix, 11/15
ASSISTS	14, Raymond Felton vs. Minnesota, 4/9
BLOCKED SHOTS	6, Wilson Chandler vs. San Antonio, 3/23
	6, Chris Andersen vs. L.A. Clippers, 12/3
STEALS	6, Ty Lawson vs. Memphis, 2/22
TURNOVERS	7, Chauncey Billups at New Jersey, 1/31
MINUTES	44:09, Carmelo Anthony at Milwaukee, 2/16

OPPONENTS INDIVIDUAL SEASON HIGHS					
	SEASON-HIGH, PLAYER, DATE				
POINTS	44, Kevin Durant at Oklahoma City, 12/25				
POINTS – HALF	30, Kevin Martin, Houston, 2/7 (2 nd Half)				
POINTS – QUARTER	24, Mike Dunleavy at Indiana, 11/9 (3rd Qtr)				
FIELD GOALS MADE	16, Monta Ellis at Golden State, 2/9				
FIELD GOALS ATTEMPTED	32, Kobe Bryant, L.A. Lakers, 11/11				
3-PT FIELD GOALS MADE	7, Jason Richardson, Phoenix, 11/28				
3-PT FIELD GOALS ATTEMPTED	12, Manu Ginobili, San Antonio, 3/23				
FREE THROWS MADE	12, Russell Westbrook, Oklahoma City, 1/19				
	12, Kevin Durant at Oklahoma City, 12/25				
FREE THROWS ATTEMPTED	15, Kevin Durant at Oklahoma City, 12/25				
TOTAL REBOUNDS	20, Andrew Bogut at Milwaukee, 2/16				
	20, DeAndre Jordan at L.A. Clippers, 1/5				
	20, Pau Gasol, L.A. Lakers, 11/11				
OFFENSIVE REBOUNDS	9, DeAndre Jordan at L.A. Clippers, 1/5				
DEFENSIVE REBOUNDS	19, Andrew Bogut at Miwlaukee, 2/16				
ASSISTS	18, Devin Harris at New Jersey, 1/31				
BLOCKED SHOTS	8, Larry Sanders, Milwaukee, 12/1 *				
STEALS	7, Chris Paul at New Orleans, 3/14				
	7, Eric Bledsoe at L.A. Clippers, 3/5				
TURNOVERS	7, Dirk Nowitzki at Dallas, 11/6				
MINUTES	50:55, LaMarcus Aldridge at Portland, 2/25 (OT)				
	44:53, Raymond Felton at New York, 12/12				

* Indicates NBA single-game season highs and lows.

WHERE THE NUGGETS RANKED IN 2010-11

AMONG LEAGU	E LEADERS		
PLAYER	CATEGORY	RANK	AVG / PCT
ARRON AFFLALO	3FG Percentage	T-8 th	.423
	FT Percentage	T-31st	.847
	FG Percentage	35th	.498
WILSON CHANDLER	Blocks	T-19th	1.31
RAYMOND FELTON	Assists	T-6th	8.3
	Steals	8th	1.67
	Minutes	21st	36.5
DANILO GALLINARI	FT Percentage	T-18th	.862
TY LAWSON	3FG Percentage	24th	.404
	FG Percentage	T-27th	.503
	Assists	T-31st	4.7
	Assists-to-Turnover Ratio	15th	2.73-to-1
NENE	FG Percentage	1st	.615
	Rebounds	T-28th	7.6
	Blocks	T-32nd	0.97
J.R. SMITH	Steals	T-32nd	1.16
	Total 3FG Makes	26th	124
	Total 3FG Attempts	38th	314

DENVER NUGGETS

Page	1
------	---

PLAYER	MINUTES	FIELD GOALS	FREE THROWS		REBOUNDS - DEFENSIVE	TOTAL	ASSISTS	STEALS	TURNOVERS	BLOCKED SHOTS	POINTS
ARRON AFFLALO	41 (4) FEB. 22 vs Mem.	11C JAN. 11 vs Phoe.	7 (2) JAN. 11 vs Phoe.	3 (2) FEB. 2 vs Port.	10 NOV. 18 at Port.	11 NOV. 18 at Port.	5 (5) FEB. 28 vs Atl.	3 DEC. 28 vs Port.	5T NOV. 22 at G.S.	3C DEC. 7 at Cha.	31C JAN. 11 vs Phoe.
CHRIS ANDERSEN	30 DEC. 29 at Minn.	7 MAR. 25 vs Wash.	9T FEB. 22 vs Mem.	5 DEC. 22 at S.A.	10 DEC. 26 vs Phil.	12 (2) APR. 11 vs G.S.	3 JAN. 1 vs Sac.	2 (4) APR. 13 at Utah	2 (6) MAR. 10 at Phoe.	6 DEC. 3 vs LA-C	17 MAR. 25 vs Wash.
CARMELO ANTHONY	44 FEB. 16 at Milw.	17 FEB. 10 vs Dall.	17 (2) FEB. 4 vs Utah	7 NOV. 15 at Phoe.	15C NOV. 15 at Phoe.	22C NOV. 15 at Phoe.	8 NOV. 26 vs Chi.	4 (2) NOV. 8 at Chi.	6 (4) JAN. 30 at Phil.	3 (2) FEB. 7 vs Hou.	50T FEB. 7 vs Hou.
RENALDO BALKMAN	19 DEC. 29 at Minn.	4 DEC. 29 at Minn.	2 DEC. 29 at Minn.	1 DEC. 29 at Minn.	2 JAN. 15 vs Clev.	2 JAN. 15 vs Clev.	1 (2) DEC. 29 at Minn.	2 NOV. 9 at Ind.	0	1 (2) JAN. 15 vs Clev.	10 DEC. 29 at Minn.
CHAUNCEY BILLUPS	39 (3) FEB. 10 vs Dall.	10 (2) FEB. 10 vs Dall.	12 (2) DEC. 29 at Minn.	2 (2) FEB. 14 at Hou.	5 (2) FEB. 5 at Minn.	5 (4) FEB. 10 vs Dall.	13 (2) FEB. 5 at Minn.	4 DEC. 7 at Cha.	7 JAN. 31 at N.J.	1 (12) FEB. 14 at Hou.	36 DEC. 29 at Minn.
ANTHONY CARTER	16 JAN. 9 vs N.O.	2 (3) JAN. 9 vs N.O.	2 NOV. 26 vs Chi.	0	3 (2) JAN. 23 vs Ind.	3 (2) JAN. 23 vs Ind.	4 DEC. 14 vs Orl.	3 NOV. 22 at G.S.	3 FEB. 5 at Minn.	1 JAN. 11 vs Phoe.	6 JAN. 9 vs N.O.
WILSON CHANDLER N.YDen.	45 DEC. 30 at Orl.	13 JAN. 4 vs S.A.	8 NOV. 30 vs N.J.	6C OCT. 30 vs Port.	10 (4) MAR. 16 at Atl.	16 OCT. 30 vs Port.	7C NOV. 12 at Minn.	3T(2) MAR. 2 vs Cha.	6T MAR. 18 at Orl.	6C MAR. 23 vs S.A.	31 JAN. 4 vs S.A.
WILSON CHANDLER Den.	41 APR. 13 at Utah	10 APR. 13 at Utah	6 APR. 13 at Utah	3 MAR. 5 at LA-C	10 MAR. 16 at Atl.	10 MAR. 16 at Atl.	3 (2) APR. 13 at Utah	3T MAR. 2 vs Cha.	6T MAR. 18 at Orl.	6C MAR. 23 vs S.A.	27 APR. 13 at Utah
MELVIN ELY 	30 NOV. 5 vs LA-C	4 (2) JAN. 13 vs Miami	2 (4) APR. 13 at Utah	5 DEC. 29 at Minn.	8 NOV. 5 vs LA-C	8 NOV. 5 vs LA-C	2 (2) DEC. 29 at Minn.	1 (4) JAN. 16 at S.A.	3 (2) JAN. 25 at Wash.	3 JAN. 15 vs Clev.	10 JAN. 13 vs Miami
RAYMOND FELTON N.YDen.	53 NOV. 28 at Det.	13T NOV. 19 at G.S.	10 (2) JAN. 12 at Utah	4 NOV. 16 at Den.	8 JAN. 7 at Phoe.	10 JAN. 7 at Phoe.	17 DEC. 12 vs Den.	7T NOV. 20 at LA-C	6 (5) FEB. 12 at N.J.	1 (11) FEB. 16 vs Atl.	35C NOV. 19 at G.S.
RAYMOND FELTON Den.	42 MAR. 14 at N.O.	8 MAR. 5 at LA-C	7 APR. 1 at Sac.	3 MAR. 5 at LA-C	6 (2) APR. 5 vs OKC.	7 MAR. 5 at LA-C	14 APR. 9 vs Minn.	4 APR. 6 at Dall.	5 APR. 1 at Sac.	0	22 MAR. 14 at N.O.
GARY FORBES	42C APR. 13 at Utah	8C NOV. 16 VS N.Y.	6C APR. 9 vs Minn.	5C NOV. 16 vs N.Y.	8C MAR. 10 at Phoe.	9C(2) MAR. 10 at Phoe.	4C APR. 9 vs Minn.	4C JAN. 15 vs Clev.	3C(4) APR. 13 at Utah	1C(6) APR. 13 at Utah	19C NOV. 16 vs N.Y.
DANILO GALLINARI N.YDen.	52C NOV. 28 at Det.	8 (2) DEC. 17 vs Miami	16C NOV. 17 at Sac.	3T(7) APR. 8 at OKC.	11C FEB. 4 at Phil.	13C FEB. 4 at Phil.	5 (3) FEB. 6 vs Phil.	4T NOV. 20 at LA-C	5C DEC. 25 vs Chi.	3 FEB. 24 vs Bos.	31T NOV. 20 at LA-C
DANILO GALLINARI Den.	42 FEB. 25 at Port.	7 (2) APR. 3 at LA-L	15 FEB. 25 at Port.	3T(2) APR. 8 at OKC.	8 MAR. 30 vs Sac.	9 (3) APR. 8 at OKC.	3 (2) APR. 3 at LA-L	3 (2) APR. 3 at LA-L	4 APR. 1 at Sac.	3 FEB. 24 vs Bos.	30 FEB. 25 at Port.
AL HARRINGTON	38 JAN. 26 at Det.	12 DEC. 10 at Tor.	6 (3) APR. 13 at Utah	6 FEB. 9 at G.S.	9 FEB. 2 vs Port.	10 OCT. 30 at Hou.	6 MAR. 21 vs Tor.	3 NOV. 3 vs Dall.	6 (3) DEC. 25 at OKC.	2 NOV. 20 vs N.J.	31 DEC. 10 at Tor.
NENE 	40 (2) FEB. 25 at Port.	11 MAR. 5 at LA-C	12T NOV. 20 vs N.J.	6 MAR. 14 at N.O.	11T JAN. 1 vs Sac.	15 (2) APR. 6 at Dall.	6 (2) APR. 1 at Sac.	5 JAN. 16 at S.A.	5 MAR. 21 vs Tor.	4 MAR. 16 at Atl.	28T FEB. 4 vs Utah
KOSTA KOUFOS MinDen.	27 APR. 13 at Utah	7 APR. 13 at Utah	6C APR. 11 vs G.S.	7C DEC. 17 at Port.	9C DEC. 18 at Den.	11C DEC. 17 at Port.	1 (7) JAN. 5 vs Cha.	2T DEC. 20 at LA-C	4T APR. 13 at Utah	3 (2) FEB. 11 at Ind.	18T APR. 11 vs G.S.
KOSTA KOUFOS Den.	27 APR. 13 at Utah	7 APR. 13 at Utah	6C APR. 11 vs G.S.	4 APR. 13 at Utah	6 APR. 11 vs G.S.	9 APR. 11 vs G.S.	0	1 (2) APR. 11 vs G.S.	4T APR. 13 at Utah	2 (2) MAR. 21 vs Tor.	18T APR. 11 vs G.S.
TY LAWSON	44C MAR. 19 at Miami	11C APR. 9 vs Minn.	8T APR. 5 vs OKC.	3T(5) MAR. 23 vs S.A.	6C(2) FEB. 9 at G.S.	7C(3) APR. 9 vs Minn.	11C(2) MAR. 12 vs Det.	6C FEB. 22 vs Mem.	6C APR. 8 at OKC.	1T(4) APR. 6 at Dall.	37C APR. 9 vs Minn.
KENYON MARTIN	36 (2) APR. 6 at Dall.	9 APR. 6 at Dall.	3 (3) MAR. 23 vs S.A.	6 APR. 8 at OKC.	10 MAR. 18 at Orl.	13 APR. 8 at OKC.	7 FEB. 16 at Milw.	4 MAR. 14 at N.O.	4 (2) MAR. 25 vs Wash.	5 FEB. 16 at Milw.	18 (3) APR. 6 at Dall.
TIMOFEY MOZGOV N.YDen.	40C JAN. 30 vs Det.	9C JAN. 30 vs Det.	5C JAN. 30 vs Det.	7C FEB. 11 vs LA-L	9C JAN. 30 vs Det.	14C JAN. 30 vs Det.	2C NOV. 5 vs Wash.	3C NOV. 5 vs Wash.	4C NOV. 5 vs Wash.	3C(3) FEB. 6 vs Phil.	23C JAN. 30 vs Det.
TIMOFEY MOZGOV Den.	15 APR. 3 at LA-L	2 (4) APR. 3 at LA-L	2 (2) MAR. 10 at Phoe.	3 MAR. 12 vs Det.	5 APR. 3 at LA-L	6 APR. 3 at LA-L	0	1 MAR. 21 vs Tor.	1 (3) MAR. 21 vs Tor.	1 (2) MAR. 25 vs Wash.	6 (2) MAR. 10 at Phoe.

Through games of April 13 2010-2011 HIGH GAMES

DENVER NUGGETS

PLAYER J.R. SMITH	MINUTES 42 FEB. 22 vs Mem.	FIELD GOALS 11 (2) MAR. 19 at Miami	FREE THROWS 8 NOV. 28 vs Phoe.		REBOUNDS - DEFENSIVE 9 (3) MAR. 21 vs Tor.	TOTAL 11C DEC. 26 vs Phil.	ASSISTS 8T MAR. 21 vs Tor.	STEALS 5T NOV. 6 at Dall.	TURNOVERS 6T APR. 13 at Utah	BLOCKED SHOTS 2 (2) FEB. 28 vs Atl.	POINTS 31 MAR. 12 vs Det.
SHELDEN WILLIAMS	33 (2) NOV. 16 vs N.Y.	4 (9) JAN. 26 at Det.	6 NOV. 28 vs Phoe.	7 (2) NOV. 28 vs Phoe.	9 (2) OCT. 29 at N.O.	16 OCT. 27 vs Utah	2 (3) JAN. 15 vs Clev.	4T DEC. 29 at Minn.	4 (2) OCT. 29 at N.O.	3T NOV. 18 at Port.	14 NOV. 28 vs Phoe.
NUGGETS High Games	265 FEB. 25 at Port.	50 APR. 11 vs G.S.	45 DEC. 3 vs LA-C	24 MAR. 5 at LA-C	45 (2) FEB. 24 vs Bos.	58 JAN. 1 vs Sac.	35 APR. 9 vs Minn.	16 NOV. 6 at Dall.	23 JAN. 6 at Sac.	11 DEC. 3 vs LA-C	138 NOV. 28 vs Phoe.
NUGGETS Low Games	240 (81) APR. 13 at Utah	25 NOV. 18 at Port.	9 NOV. 3 vs Dall.	3 (2) FEB. 16 at Milw.	19 NOV. 9 at Ind.	27 (2) JAN. 31 at N.J.	12 (3) JAN. 6 at Sac.	0 JAN. 6 at Sac.	6 FEB. 28 vs Atl.	0 JAN. 30 at Phil.	82 MAR. 18 at Orl.
OPPONENTS High Games	265 FEB. 25 at Port.	56 NOV. 9 at Ind.	31 OCT. 27 vs Utah	19 (2) APR. 8 at OKC.	43 (2) FEB. 25 at Port.	57 JAN. 5 at LA-C	37 NOV. 9 at Ind.	15 JAN. 1 vs Sac.	23 MAR. 21 vs Tor.	12 (2) NOV. 16 VS N.Y.	144 NOV. 9 at Ind.
OPPONENTS Low Games	240 (81) APR. 13 at Utah	27 OCT. 27 vs Utah	6 JAN. 1 vs Sac.	3 (2) FEB. 24 vs Bos.	21 (2) MAR. 14 at N.O.	28 MAR. 2 vs Cha.	12 NOV. 6 at Dall.	2 JAN. 9 vs N.O.	6 (2) DEC. 12 at N.Y.	1 (3) MAR. 12 vs Det.	75 FEB. 24 vs Bos.

"C" indicates a new career-high, "T" a tied career-high. Numbers in parentheses indicate the number of games in which a player or team has reached a given total (if more than one).Through umber of games in which a player or team has reached a given total (if more than one).

NBA STATISTICS

NBA EASTERN CONFERENCE

SOUTHWEST DIVISION ATLANTIC DIVISION -----W L PCT GB HOME ROAD LAST-10 STREAK 56 26 .683 33 8 23-18 5-5 42 40 .512 14 23-18 19-22 7-3 Boston 33-823-185-5 Won 1 New York Lost 2 D 41 41 .500 15 26-15 15-26 4-6 24 58 .293 32 19-22 5-36 1-9 22 60 .268 34 16-25 6-35 2-8 Philadelphia Lost 2 N New Jersey Lost 5 Μ Toronto Lost 2 Н CENTRAL DIVISION ľ -----**W L PCT GB** 62 20 .756 -HOME ROAD LAST-10 STREAK Chicago 36-526-159-1 Won 9 Ok 37 45 .451 25 24-17 13-28 5-5 Lost 2 35 47 .427 27 22-19 13-28 6-4 Won 3 30 52 .366 32 21-20 9-32 5-5 Won 1 19 63 .232 43 12-29 7-34 5-5 Won 2 Indiana De Milwaukee Pc Detroit Ut. Cleveland _____ SOUTHEAST DIVISION ----W L PCT GB HOME ROAD LAST-10 STREAK 58 24 .707 - 30-11 28-13 8-2 Won 4 52 30 .634 6 29-12 23-18 6-4 Won 2 -Miami

44 38 .537 14

34 48 .415 24 23 59 .280 35

24-17 20-21 4-6 Lost 6 21-20 13-28 4-6 Won 2 20-21 3-38 6-4 Lost 1

Atlanta	
Charlotte	
Washington	

Orlando

NBA WESTERN CONFERENCE

SOUTHWEST DIVISION									
	W	L	PCT	GB	HOME	ROAD	LAST-1	LO STRE	AK
San Antonio	61	21	.744	-	36- 5	25-16	4-6	Lost	2
Dallas	57	25	.695	4	29-12	28-13	6-4	Won	4
New Orleans	46	36	.561	15	28-13	18-23	5-5	Lost	3
Memphis	46	36	.561	15	30-11	16-25	6-4	Lost	2
Houston	43	39	.524	18	25-16	18-23	5-5	Won	1
NORTHWEST DIVISION									

	W	L	PCT	GB	HOME	ROAD	LAST-1	0 STRE	AK
klahoma City	55	27	.671	-	30-11	25-16	7-3	Lost	1
enver	50	32	.610	5	33- 8	17-24	7-3	Lost	1
ortland	48	34	.585	7	30-11	18-23	6-4	Lost	1
Itah	39	43	.476	16	21-20	18-23	3-7	Won	2
linnesota	17	65	207	38	12-29	5-36	0-10	Lost	15

23-18 17-24 4-6

26-15 10-31 6-4

23-18 9-32 4-6

11-30 13-28 4-6 Lost 2

2

Won 2

Won 1

Won

Phoenix

Golden State

Sacramento

L.A. Clippers

Minnesota 17 65 .207 38 12-29 5-36 0-10 Lost 15 PACIFIC DIVISION W L PCT GB HOME ROAD LAST-10 STREAK L.A. Lakers 57 25 .695 30-11 27-14 5-5 Won _

40 42 .488 17

36 46 .439 21

32 50 .390 25 24 58 .293 33

SCORING AVERAGE	G	FG FT	PTS	AVG	REBOUNDS PER GAME	G	OFF	DEF	тот	AVG	ASSISTS PER GAME	G	AST	AVG
Durant, OKC.	78	711 594			Love, Min.	73	330		1112		Nash, Pho.	75		11.4
James, Mia.	79	758 503			Howard, Orl.	78	309		1098		Rondo, Bos.	68		11.2
Anthony, DenN.Y.	77	684 507			Randolph, Mem.	75	326	588		12.2	D. Williams, Utah-N.			10.3
Wade, Mia.	76	692 494			Griffin, LA-C	82	270	719		12.1	Paul, N.O.	80	782	
Bryant, LA-L	82	740 483	2078	25.3	Humphries, N.J.	74	225	546	771	10.4	Calderon, Tor.	68	605	
Stoudemire, N.Y.	78	744 473			Gasol, LA-L	82	268	568		10.2	Felton, N.YDen. (T6) 75	625	8.3
Rose, Chi.	81	711 476	2026	25.0	Lee, G.S.	73	217	497	714	9.8	Wall, Was.	69	574	8.3
Ellis, G.S.	80	726 340	1929	24.1	Jefferson, Utah	82	235	559	794	9.7	Kidd, Dal.	80	655	8.2
Martin, Hou.	80	553 594	1876	23.5	Okafor, N.O.	72	230	454	684	9.5	Westbrook, OKC.	82	670	8.2
Nowitzki, Dal.	73	610 395	1681	23.0	Chandler, Dal.	74	206	486	692	9.4	Rose, Chi.	81	623	7.7
Howard, Orl.	78	619 546	1784	22.9	Horford, Atl.	77	182	536	718	9.3	Harris, N.JUtah	71	503	7.1
Griffin, LA-C	82	696 446	1845	22.5	Duncan, S.A.	76	169	509	678	8.9	James, Mia.	79	554	7.0
Westbrook, OKC.	82	614 531	1793	21.9	Garnett, Bos.	71	83	548	631	8.9	Miller, Por.	81	566	7.0
Aldridge, Por.	81	707 351	1769	21.8	Aldridge, Por.	81	278	431	709	8.8	Lowry, Hou.	75	500	6.7
Bargnani, Tor.	66	525 287	1414	21.4	Hickson, Cle.	80	217	478	695	8.7	Parker, S.A.	78	513	6.6
Granger, Ind.	79	535 395	1622	20.5	Odom, LA-L	82	175	535	710	8.7	Conley, Mem.	81	528	6.5
Lopez, N.J.	82	644 385	1673	20.4	Cousins, Sac.	81	217	482	699	8.6	Holiday, Phi.	82	531	6.5
Love, Min.	73	482 424	1476	20.2	Smith, Atl.	77	134	523	657	8.5	Iguodala, Phi.	67	422	6.3
Randolph, Mem.	75	598 300	1504	20.1	Brand, Phi.	81	237	439	676	8.3	Augustin, Cha.	82	498	6.1
Beasley, Min.	73	561 219	1401	19.2	Bosh, Mia.	77	141	500	641	8.3	Nelson, Orl.	76	456	6.0
Pierce, Bos.	80	507 386	1511	18.9	Dalembert, Sac.	80	212	445	657	8.2	Curry, G.S.	74	432	5.8
West, N.O.	70	528 264	1322	18.9	Scola, Hou.	74	147	459	606	8.2	Ellis, G.S.	80	450	5.6
Gasol, LA-L	82	593 354	1541	18.8	Stoudemire, N.Y.	78	198	438	636	8.2	Ridnour, Min.	71	384	5.4
Bosh, Mia.	77	524 384	1438	18.7	Hayes, Hou.	74	219	380	599	8.1	Billups, DenN.Y.	72	387	5.4
Jefferson, Utah	82	654 220	1528	18.6	McGee, Was.	79	223	411	634	8.0	Sessions, Cle.	81	419	5.2
Curry, G.S.	74	505 212	1373	18.6	Wallace, ChaPor.	71	111	458	569	8.0	Stuckey, Det.	70	361	5.2
Scola, Hou.	74	569 214	1352	18.3	Gortat, OrlPho.	80	148	483	631	7.9	Collison, Ind.	79	403	5.1
Johnson, Atl.	72	514 195	1312	18.2	Millsap, Utah	76	164	415	579	7.6	Farmar, N.J.	73	368	5.0
Parker, S.A.	78	555 233	1368	17.5	Nene, Den. (T28)	75	145	426	571	7.6	Ginobili, S.A.	80	393	4.9
Deng, Chi.	82	531 253	1430	17.4	Ibaka, OKC.	82	214	408	622	7.6	Udrih, Sac.	79	386	4.9
Ginobili, S.A.	80	441 357	1393	17.4	West, N.O.	70	155	374	529	7.6	Bryant, LA-L	82	388	4.7
Millsap, Utah	76	525 256	1315	17.3	Hibbert, Ind.	81	182	428	610	7.5	Lawson, Den.(T31)	80	377	4.7
DeRozan, Tor.	82	539 327	1410	17.2	Monroe, Det.	80	248	353	601	7.5	Johnson, Atl.	72	338	4.7
Billups, DenN.Y.	72	339 384	1208	16.8	James, Mia.	79	80	510	590	7.5	Wade, Mia.	76	346	4.6
Smith, Atl.	77	497 229	1274	16.5	Anthony, DenN.Y.	77	118	445	563	7.3	Turkoglu, PhoOrl.	81	343	4.2
Allen, Bos.	80	480 193	1321	16.5	Jordan, LA-C	80	207	368	575	7.2	Diaw, Cha.	82	337	4.1
Lee, G.S.	73	496 210	1203	16.5	Nowitzki, Dal.	73	50	463	513	7.0	Terry, Dal.	82	334	4.1
D. Wright, G.S.	82	485 180	1344	16.4	Gasol, Mem.	81	154	415	569	7.0	Hinrich, WasAtl.	72	288	4.0
Matthews, Por.	82	440 266	1300	15.9	Blair, S.A.	81	215	350	565	7.0	Arenas, WasOrl.	70	274	3.9
Paul, N.O.	80	430 337	1268	15.9	Marion, Dal.	80	168	383	551	6.9	Barea, Dal.	81	317	3.9

INCLUDES GAMES OF WEDNESDAY, APRIL 13, 2011

FIELD GOAL PCT.	FG FGA PCT	3-PT FIELD GOAL PCT.	3FG 3GA	PCT	FREE THROW PCT.	FT FTA	PCT
Nene, Den.(1)	402 654 .615	Bonner, S.A.	105 230	.457	Curry, G.S.	212 227	.934
Howard, Orl.	619 1044 .593	Allen, Bos.	168 378	.444	Billups, DenN.Y.	384 419	.916
Okafor, N.O.	300 524 .573	Curry, G.S.	151 342	.442	Nash, Pho.	227 249	.912
Gortat, OrlPho.	338 603 .561	Ridnour, Min.	81 184	.440	Augustin, Cha.	269 297	.906
Horford, Atl.	513 921 .557	Jefferson, S.A.	135 307	.440	Meeks, Phi.	152 170	.894
Monroe, Det.	303 550 .551	Bibby, AtlWasMia	153 348	.440	Foye, LA-C	133 149	.893
McGee, Was.	332 604 .550	Jones, Mia.	123 287	.429	Nowitzki, Dal.	395 443	.892
Ibaka, OKC.	335 617 .543	Afflalo, Den.(T8)	105 248	.423	Martin, Hou.	594 669	.888
Young, Phi.	458 847 .541	Williams, G.S.	102 241	.423	Allen, Bos.	193 219	.881
Millsap, Utah	525 988 .531	Morrow, N.J.	110 260	.423	Durant, OKC.	594 675	.880
Odom, LA-L	473 893 .530	Cook, OKC.	65 154	.422	Paul, N.O.	337 384	.878
Gasol, LA-L	593 1120 .529	Stojakovic, ALL tota	57 136	.419	Ginobili, S.A.	357 410	.871
Garnett, Bos.	434 822 .528	Neal, S.A.	129 308	.419	Collison, Ind.	202 232	.871
Gasol, Mem.	364 691 .527	Love, Min.	88 211	.417	Stuckey, Det.	330 381	.866
Humphries, N.J.	307 583 .527	Rush, Ind.	93 223	.417	Udrih, Sac.	197 228	.864
Marion, Dal.	434 834 .520	Webster, Min.	55 132	.417	Fernandez, Por.	126 146	.863
Parker, S.A.	555 1069 .519	Korver, Chi.	120 289	.415	Hill, S.A.	233 270	.863
Nowitzki, Dal.	610 1179 .517	Dudley, Pho.	105 253	.415	Gallinari,NY-Den.(T18)) 337 391	.862
Bass, Orl.	332 645 .515	Belinelli, N.O.	134 324	.414	Garnett, Bos.	187 217	.862
Brand, Phi.	502 981 .512	Turkoglu, PhoOrl.	127 310	.410	Pierce, Bos.	386 449	.860
James, Mia.	758 1485 .510	Lee, Hou.	71 174	.408	Rose, Chi.	476 555	.858
Boozer, Chi.	431 845 .510	Matthews, Por.	154 378	.407	Ja. Crawford, Atl.	222 260	.854
West, N.O.	528 1040 .508	Radmanovic, G.S.	70 173	.405	Williams, CleLA-C	151 177	.853
Lee, G.S.	496 978 .507	Lawson, Den.(24)	69 171	.404	Miller, Por.	249 292	.853
Griffin, LA-C	696 1376 .506	Gibson, Cle.	118 293	.403	Jack, TorN.O.	182 214	.850
Scola, Hou.	569 1129 .504	Gordon, Det.	107 266	.402	Terry, Dal.	182 214	.850
Randolph, Mem.	598 1188 .503	Billups, DenN.Y.	146 363	.402	Gordon, Det.	136 160	.850
Lawson, Den. (T27)	346 688 .503	Dunleavy, Ind.	102 254	.402	Love, Min.	424 499	.850
Landry, SacN.O.	345 687 .502	Daye, Det.	69 172	.401	R. Hamilton, Det.	146 172	.849
Stoudemire, N.Y.	744 1482 .502	Sha. Williams, N.Y.	85 212	.401	Granger, Ind.	395 466	.848
Duncan, S.A.	419 838 .500	Nelson, Orl.	119 297	.401	Barea, Dal.	133 157	.847
Udrih, Sac.	412 824 .500	Hinrich, WasAtl.	75 188	.399	Afflalo, Den.(T31)	138 163	.847
Wade, Mia.	692 1384 .500	Redick, Orl.	87 219	.397	Williams, Atl.	147 174	.845
Aldridge, Por.	707 1415 .500	Meeks, Phi.	138 348	.397	D. Williams, Utah-N.	348 412	.845
Afflalo, Den.(35)	312 627 .498	Fisher, LA-L	63 159	.396	Matthews, Por.	266 315	.844
Arthur, Mem.	310 624 .497	Gay, Mem.	57 144	.396	Harden, OKC.	289 343	.843
Pierce, Bos.	507 1021 .497	Nash, Pho.	81 205	.395	Westbrook, OKC.	531 631	.842
Bosh, Mia.	524 1056 .496	J. Richardson, Pho	189 479	.395	Batum, Por.	138 164	.841
Jefferson, Utah	654 1319 .496	Anderson, Orl.	134 341	.393	Anthony, DenN.Y.	507 605	.838
Bogut, Mil.	367 742 .495	Nowitzki, Dal.	66 168	.393	Maggette, Mil.	271 325	.834

STEALS PER GAME	G	STL AVG	BLOCKS PER GAME	G BLK AVG	MINUTES PER GAME	G MIN AVG
Paul, N.O.	80	188 2.35	Bogut, Mil.	65 168 2.58	Ellis, G.S.	80 3227 40.3
Rondo, Bos.	68	153 2.25	McGee, Was.	79 193 2.44	Gay, Mem.	54 2152 39.9
Ellis, G.S.	80	168 2.10	Ibaka, OKC.	82 198 2.41	Aldridge, Por.	81 3211 39.6
Westbrook, OKC.	82	155 1.89	Howard, Orl.	78 186 2.38	Deng, Chi.	82 3208 39.1
Allen, Mem.	72	129 1.79	Milicic, Min.	69 140 2.03	Durant, OKC.	78 3038 38.9
Conley, Mem.	81	144 1.78	Bynum, LA-L	54 106 1.96	James, Mia.	79 3063 38.8
Kidd, Dal.	80	134 1.68	Stoudemire, N.Y.	78 150 1.92	D. Wright, G.S.	82 3147 38.4
Felton, N.YDen.(8)	75	125 1.67	Duncan, S.A.	76 146 1.92	Griffin, LA-C	82 3112 38.0
Ariza, N.O.	75	120 1.60	Jefferson, Utah	82 153 1.87	Wallace, ChaPor.	71 2693 37.9
James, Mia.	79	124 1.57	Jordan, LA-C	80 142 1.78	D. Williams, Utah-N.J.	65 2465 37.9
Ginobili, S.A.	80	123 1.54	Okafor, N.O.	72 127 1.76	Wall, Was.	69 2606 37.8
Artest, LA-L	82	124 1.51	Hibbert, Ind.	81 142 1.75	Gordon, LA-C	56 2112 37.7
D. Wright, G.S.	82	124 1.51	Gasol, Mem.	81 136 1.68	Howard, Orl.	78 2935 37.6
Wallace, ChaPor.	71	105 1.48	Gasol, LA-L	82 130 1.59	Rose, Chi.	81 3026 37.4
Curry, G.S.	74	109 1.47	Smith, Atl.	77 120 1.56	Rondo, Bos.	68 2527 37.2
Holiday, Phi.	82	120 1.46	Lopez, N.J.	82 120 1.46	Wade, Mia.	76 2823 37.1
Wade, Mia.	76	111 1.46	Dalembert, Sac.	80 116 1.45	Gasol, LA-L	82 3037 37.0
Miller, Por.	81	114 1.41	Gibson, Chi.	80 106 1.33	Evans, Sac.	57 2107 37.0
Howard, Orl.	78	107 1.37	Brand, Phi.	81 106 1.31	Iguodala, Phi.	67 2469 36.9
Lowry, Hou.	75	102 1.36	Chandler, N.YDen. (T19)		Stoudemire, N.Y.	78 2870 36.8
Millsap, Utah	76	103 1.36	Anthony, Mia.	75 93 1.24	Felton, N.YDen.(21)	75 2737 36.5
Garnett, Bos.	71	95 1.34	A. Johnson, Tor.	72 88 1.22	Randolph, Mem.	75 2724 36.3
Brewer, Chi.	81	106 1.31	Aldridge, Por.	81 94 1.16	Bosh, Mia.	77 2795 36.3
Smith, Atl.	77	99 1.29	Wade, Mia.	76 87 1.14	Allen, Bos.	80 2890 36.1
Ridnour, Min.	71	89 1.25	Gortat, OrlPho.	80 91 1.14	Lee, G.S.	73 2634 36.1
Matthews, Por.	82	102 1.24	Chandler, Dal.	74 80 1.08	Paul, N.O.	80 2880 36.0
Sefolosha, OKC.	79	97 1.23	Humphries, N.J.	74 80 1.08	Jackson, Cha.	67 2405 35.9
Bryant, LA-L	82	99 1.21	Horford, Atl.	77 80 1.04	Jefferson, Utah	82 2940 35.9
Fisher, LA-L	82	99 1.21	Haywood, Dal.	72 74 1.03	Love, Min.	73 2611 35.8
Udrih, Sac.	79	94 1.19	Frye, Pho.	77 79 1.03	Anthony, DenN.Y.	77 2751 35.7
Blair, S.A.	81	95 1.17	Battier, HouMem.	82 81 0.99	Bargnani, Tor.	66 2353 35.7
Smith, Den.(T32)	79	92 1.16	Durant, OKC.	78 76 0.97	Johnson, Atl.	72 2554 35.5
Monroe, Det.	80	93 1.16	Nene, Den.(T32)	75 73 0.97	Conley, Mem.	81 2872 35.5
J. Richardson, Phorl.	80	93 1.16	Millsap, Utah	76 69 0.91	Holiday, Phi.	82 2901 35.4
Parker, S.A.	78	90 1.15	Wallace, ChaPor.	71 63 0.89	Bogut, Mil.	65 2297 35.3
Bledsoe, LA-C	81	92 1.14	West, N.O.	70 62 0.89	Lopez, N.J.	82 2889 35.2
Brand, Phi.	81	92 1.14	Hawes, Phi.	81 71 0.88	Horford, Atl.	77 2704 35.1
Terry, Dal.	82	93 1.13	Favors, N.JUtah	78 68 0.87	West, N.O.	70 2451 35.0
Durant, OKC.	78	88 1.13	Cousins, Sac.	81 68 0.84	Salmons, Mil.	73 2554 35.0
Granger, Ind.	79	89 1.13	Ilgauskas, Mia.	72 58 0.81	Granger, Ind.	79 2763 35.0

INCLUDES GAMES OF WEDNESDAY, APRIL 13, 2011

TEAMS' STATISTICS, RANK WITHIN LEAGUE

	ATL	BOS	CHA	CHI	CLE	DAL	DEN	DET	GS	HOU	IND	LAC	LAL	MEM	MIA	MIL	MIN	NJ	NO	ΝY	OKC	ORL	PHI	PHO	POR	SAC	SA	TOR	UTA	WAS
Points/game	26	23	29	20	25	11	1	22	7	3	13	19	9	12	8	30	10	28	27	2	5	16	18	4	24	15	6	17	14	21
FG pct.	12	1	22	13	29	5	3	17	14	21	26	20	11	6	2	30	27	28	18	19	10	16	15	7	24	23	4	8	9	25
FT pct.	6	11	21	26	24	8	16	27	17	4	5	29	7	23	12	20	13	19	15	2	1	30	10	18	3	28	14	22	9	25
3-pt FG pct.	18	12	29	13	23	11	3	6	2	9	16	25	17	27	7	24	5	22	14	8	19	10	15	4	21	26	1	30	20	28
Off. Reb./gm	29	30	21	7	19	28	26	12	10t	9	13	10t	5	6	27	18	1	14	24	22	15	17	20	25	4	2	23	8	16	3
Def. Reb./gm	20	13	22	4	21	6	5	29	26	12	3	15	7	24	2	16	11	23	19	18	8	1	10	17	30	14	9	27	28	25
Rebounds/game	28	29	24t	2	22	14	11	30	19	7	5	9t	3	16	9t	18	1	17	24t	20	8	6	13	23	27	4	12	21	26	15
Assists/game	12	4t	18	9	20	2	10t	17	7	1	28	10t	13	21t	26	30	25	19	21t	15	24	27	6	3	16	23	8	14	4t	29
Steals/game	29	3	28	17t	26t	23	13	16	2	21t	20	19	14t	1	26t	11	17t	30	9	8	6	24	10	25	5	12	14t	21t	7	4
Turnovers/gm	9	22	21	17	18	12t	16	2	23	8	27	29	5	12t	11	7	30	14	3	10	15	25	1	19	4	28	6	24	20	26
Blocks/gm	28t	27	8	5	28t	24t	24t	30	12	19	6	13	10t	7	9	14	10t	16t	20	4	2	16t	23	22	21	15	18	26	3	1
Pers.Fouls/gm	1	15	8	9	12	4	18t	7	24	11	22	20	2	17	14	16	27	25t	18t	21	28	10	6	13	5	23	3	25t	30	29
DQ/game	4	25	12t	22t	8t	6t	28t	12t	26t	17t	12t	17t	5	8t	1t	24	28t	3	8t	22t	28t	20t	15t	8t	15t	26t	1t	6t	20t	17t

OPPONENTS' STATISTICS, RANK WITHIN LEAGUE

	ATL	BOS	CHA	CHI	CLE	DAL	DEN	DET	GS	HOU	IND	LAC	LAL	MEM	MIA	MIL	MIN	NJ	NO	ΝY	OKC	ORL	PHI	PHO	POR	SAC	SA	TOR	UTA	WAS
Points/game	9	1	11	2	23	10	21	16	27	22	17	20	8	13	6	3	30	15	5	28	18	4	12	29	7	25	14	26	19	24
FG pct.	18	3	10	1	27	8	16	30	21	22	7	11	5	14	2	6	23	19	13	26	15	4	9	25	20	28	12	29	17	24
FT pct.	25	9	29	15	10	5	8	17	26	30	4	23	16	11	3	21	28	6	22	14	2	1	24	7	19	13	18	20	27	12
3-pt FG pct.	4	5	16	1	30	7	8	14	13	15	17	20	3	24	9	2	27	19	12	25	18	10	6	21	23	11	22	28	29	26
Off. Reb./gm	6	8	2	4	17	14	9t	11	30	25	23	21	29	18	9t	5	20	7	1	26	24	3	15	27	12t	12t	16	19	22	28
Def. Reb./gm	16	4t	10	1	30	14	19	15	26	20	25	8	7	4t	2	27	22	21	12t	28	6	11	24	29	3	18	17	12t	9	23
Rebounds/game	10t	4	5	1	26	13	18	12	30	24	25	9	19	8	2	21	23	20	3	28	10t	7	22	29	6	16	17	15	14	27
Assists/game	16	1	18	2	28	10	20	27	29	12	7	22t	22t	14	5	6	30	21	15	8	13	4	17	25	3	19	9	24	11	26
Steals/game	3	9t	16	7t	22	23	19	7t	29	15	21	27	12	20	9t	2	30	4	1	13	14	17	11	26	5	28	6	25	18	24
Turnovers/gm	29	5	27	15	25	24	20	14	2	21t	17	21t	23	1	28	7	12	30	10	6	16	19	13	11	4	8	26	18	9	3
Blocks/gm	5	10	29	26	28	2	27	15	6	22	25	18	11	30	1	16	21	13	17	9	7t	3	14	7t	4	24	12	23	19	20
Pers.Fouls/gm	29	22	13	24	10	23	1	27	30	8t	7	2	18	8t	5	19	15	25	20	16	6	4	28	12	11	14	17	26	3	21
DQ/game	27t	30	27t	18t	22t	4t	22t	22t	11t	18t	18t	1t	26	9t	4t	22t	11t	18t	27t	6t	13t	3	13t	6t	6t	13t	9t	13t	1t	13t

COMBINATION TEAM/OPPONENT STATISTICS, RANK WITHIN LEAGUE

Pts/game/diff. 16 6 24 2 30 8 7 23 21 11 19 22 3 10 1 17 28 26 14 15 9 5 13 18 12 25 4 27 20 29 Off. Reb. Pct. 29 30 18 4 25 26 27 12 14 11 17 7 5 6 19 22 2 15 20 24 10 16 23 28 3 1 21 8 13 9 Def. Reb. Pct. 11 9 6 3 18 7 5 23 30 20 15 19 22 21 4 8 16 14 2 26 17 1 12 28 24 13 10 25 27 29 Total Reb. Pct. 25 29 11 1 26 22 20 19 28 15 16 5 6 8 12 18 3 13 9 27 10 4 21 30 7 2 17 14 23 24

ROOKIE LEADERS / INCLUDES GAMES OF WEDNESDAY, APRIL 13, 2011

SCORING AVERAGE	G FG FT PTS 82 696 446 1845				PER GAME G		AVG
Griffin, LA-C	82 696 446 1845 69 398 301 1131		82 270 719 81 217 482				8.3 3.8
Wall, Was.							3.8 3.6
Cousins, Sac.		14.1 Monroe, Det. 11.7 Davis, Tor.	80 248 353 65 168 294		d, AtlWas. 42		3.0 2.8
Crawford, AtlWas.	42 192 73 490 80 285 84 783	· · · · · · ·	82 105 416				2.8 2.6
Neal, S.A. Fields, N.Y.	80 285 84 783						2.0 2.5
,			69 35 282				2.2
Monroe, Det.	80 303 145 751 79 271 64 709		37 75 83		,		2.2
Johnson, Min. George, Ind.	61 179 77 476		78 42 264				2.0 1.9
Samuels, Cle.	37 110 68 288	7.8 Turner, Phi. 7.8 Booker, Was.	65 98 153	,	, Min. 79		1.9
Davis, Tor.	65 215 71 501	7.7 Patterson, Hou.			HouMem. 43		1.9 1.8
	78 225 101 565		. 52 86 114 82 112 194				1.8 1.6
Turner, Phi.	44 130 18 303		61 37 187				1.6 1.6
Eyenga, Cle.	78 215 103 533						1.0 1.3
Favors, N.JUtah							
Bledsoe, LA-C	81 206 99 543		81 75 192				1.2
Patterson, Hou.	52 149 30 328		58 80 101		son, Por. 38		1.2
Harris, Cle.	54 108 71 321	· · · · · · · · · · · · · · · · · · ·	79 51 189		•	81 1	1.1 1.1
Aminu, LA-C	81 160 92 457		65 90 103			•• =	
Pekovic, Min.	65 136 87 359		60 59 119	· · · · · · · · · · · · · · · · · · ·		35 0	
Hayward, Utah	72 142 69 388	5.4 Harangody, Bos.	Cle. 49 40 103	143 2.9 Patters	on, Hou. 52	41 0	0.8
FIELD GOAL PCT.	FG FGA PCT	3-PT FIELD GOAL PCT.	3FG 3GA PCT	FREE THROW PCT.	FT FTA PCT		
Davis, Tor.	215 373 .576	Neal, S.A.	129 308 .419	Crawford, AtlWas.	73 84 .869		
Monroe, Det.	303 550 .551	Fields, N.Y.	86 219 .393	Turner, Phi.	101 125 .808		
Favors, N.JUtah	215 416 .517	Johnson, Min.	103 289 .356	Neal, S.A.	84 104 .808		
Griffin, LA-C	696 1376 .506	Aminu, LA-C	45 143 .315	Aminu, LA-C	92 119 .773		
Fields, N.Y.	299 602 .497	George, Ind.	41 138 .297	Fields, N.Y.	113 147 .769		
George, Ind.	179 395 .453			Wall, Was.	301 393 .766		
Neal, S.A.	285 632 .451			Harris, Cle.	71 93 .763		
Cousins, Sac.	432 1004 .430			Pekovic, Min.	87 114 .763		
Turner, Phi.	225 529 .425			George, Ind.	77 101 .762		
Bledsoe, LA-C	206 486 .424			Bledsoe, LA-C	99 133 .744		
STEALS PER GAME	G STL AVG	BLOCKS PER GAME	G BLK AVG	MINUTES PER GAME	G MIN AVG		
Wall, Was.	69 121 1.75	Udoh, G.S.	58 86 1.48	Griffin, LA-C	82 3112 38.0		
Monroe, Det.	80 93 1.16		60 72 1.20	Wall, Was.	69 2606 37.8		
Bledsoe, LA-C	81 92 1.14	Davis, Tor.	65 67 1.03	Fields, N.Y.	82 2541 31.0		
Cousins, Sac.	81 85 1.05	Favors, N.JUtah	78 68 0.87	Cousins, Sac.	81 2310 28.5		
George, Ind.	61 62 1.02	Cousins, Sac.	81 68 0.84	Monroe, Det.	80 2222 27.8		
Fields, N.Y.	82 80 0.98	Patterson, Hou.	52 37 0.71	Johnson, Min.			
Crawford, AtlWas.	42 39 0.93	Johnson, Min.	79 54 0.68	Davis, Tor.	65 1602 24.6		
Eyenga, Cle.	44 34 0.77	Asik, Chi.	82 56 0.68	Crawford, AtlWas.			
Griffin, LA-C	82 63 0.77		65 42 0.65	Turner, Phi.	78 1797 23.0		
Johnson, Min.	79 58 0.73	Eyenga, Cle.	44 28 0.64	Bledsoe, LA-C	81 1841 22.7		
	,5 55 0.75	Lychiga, eic.	11 20 0.01	2100000, ht c	01 1011 22.1		

		FIELD GOALS	3-PT. F.G.'S	FREE THROWS	REBOUNDS	MISCELLANEOUS	SCORING
TEAM	G	MADE ATT. PCT.	MADE ATT. PCT.	MADE ATT. PCT.	OFF. DEF. TOT.	AST PF DQ STL TO	BLK PTS AVG.
Den.	82	3145 6613 .476	662 1704 .388	1859 2429 .765	791 2652 3443	1813 1719 18 605 1157	352 8811 107.5
N.Y.	82	3140 6867 .457	765 2081 .368	1689 2087 .809	847 2470 3317	1757 1743 13 625 1123	475 8734 106.5
Hou.	82	3170 6975 .454	677 1843 .367	1668 2083 .801	962 2549 3511	1955 1641 11 581 1110	371 8685 105.9
Phoe.	82	3219 6844 .470	701 1857 .377	1472 1939 .759	821 2478 3299	1945 1666 8 545 1169	357 8611 105.0
OKC.	82	3066 6609 .464	487 1403 .347	1977 2401 .823	903 2604 3507	1672 1836 18 654 1156	487 8596 104.8
S.A.	82	3148 6628 .475	685 1727 .397	1521 1984 .767	829 2603 3432	1836 1556 2 602 1101	372 8502 103.7
G.S.	82	3251 7047 .461	685 1749 . 392	1290 1695 .761	955 2370 3325	1847 1806 16 737 1198	406 8477 103.4
Miami	82	3031 6301 .481	547 1479 .370	1760 2288 .769	790 2666 3456	1639 1674 2 544 1142	430 8369 102.1
LA-L	82	3128 6757 .463	524 1487 .352	1541 1979 .779	989 2616 3605	1801 1555 6 602 1073	422 8321 101.5
Minn.	82	3090 7014 .441	589 1565 .376	1519 1977 .768	1085 2556 3641	1650 1825 18 592 1398	422 8288 101.1
Dall.	82	3069 6463 .475	645 1768 .365	1437 1850 .777	780 2618 3398	1954 1575 7 557 1145	352 8220 100.2
Mem.	82	3200 6801 .471	309 926 .334	1486 1981 .750	970 2391 3361	1691 1705 8 771 1145	441 8195 99.9
Ind.	82	3003 6787 .442	585 1653 .354	1592 2035 .782	914 2657 3571	1611 1782 9 584 1262	456 8183 99.8
Utah	82	3064 6590 .465	435 1256 .346	1590 2061 .771	898 2338 3236	1921 1865 12 629 1175	484 8153 99.4
Sac.	82	3134 6979 .449	428 1277 .335	1455 1981 .734	1071 2526 3597	1675 1805 16 608 1324	391 8151 99.4
Orl.	82	2956 6411 .461	770 2103 .366	1453 2101 .692	864 2679 3543	1636 1640 12 548 1224	384 8135 99.2
Tor.	82	3144 6755 .465	345 1091 .316	1491 1976 .755	963 2343 3306	1795 1807 7 581 1206	350 8124 99.1
Phil.	82	3125 6776 .461	443 1248 .355	1426 1851 .770	850 2578 3428	1861 1592 10 621 1063	355 8119 99.0
LA-C	82	3015 6594 .457	513 1519 .338	1546 2187 .707	955 2501 3456	1813 1733 11 585 1343	402 8089 98.6
Chi.	82	3042 6587 .462	511 1415 .361	1492 2008 .743	967 2654 3621	1827 1639 13 592 1161	468 8087 98.6
Wash.	82	3048 6888 .443	392 1182 .332	1489 1999 .745	1013 2374 3387	1592 1850 11 665 1258	502 7977 97.3
Det.	82	3056 6647 .460	472 1256 .376	1367 1854 .737	931 2236 3167	1730 1629 9 595 1067	328 7951 97.0
Bos.	82	3023 6219 .486	408 1119 .365	1459 1895 .770	639 2542 3181	1921 1678 15 676 1195	344 7913 96.5
Port.	82	2951 6599 .447	518 1503 .345	1476 1835 .804	996 2230 3226	1736 1585 10 660 1070	358 7896 96.3
Clev.	82	2886 6647 .434	509 1489 .342	1546 2075 .745	856 2449 3305	1720 1648 8 544 1166	341 7827 95.5
Atl.	82	2971 6429 .462	502 1427 .352	1346 1728 .779	762 2460 3222	1802 1554 4 497 1118	341 7790 95.0
N.O.	82	2944 6416 .459	444 1232 .360	1452 1897 .765	824 2468 3292	1691 1719 8 624 1069	359 7784 94.9
N.J.	82	2918 6638 .440	459 1337 .343	1427 1881 .759	909 2440 3349	1723 1807 3 458 1152	384 7722 94.2
Cha.	82	2873 6365 .451	393 1203 .327	1511 1999 .756	848 2444 3292	1728 1637 9 524 1192	433 7650 93.3
Milw.	82	2814 6544 .430	483 1414 .342	1423 1881 .757	862 2480 3342	1545 1682 14 617 1103	399 7534 91.9

OPPONENTS' STATISTICS / INCLUDES GAMES OF WEDNESDAY, APRIL 13, 2011

	FIELD GOALS	3-PT. F.G.'S	FREE THROWS	REBOUNDS	MISCELLANEOUS	SCORING
TEAM	MADE ATT. PCT.	MADE ATT. PCT.	MADE ATT. PCT.	OFF. DEF. TOT.	AST PF DQ STL TO BL	K PTS AVG. DIFF.
Bos.	2768 6371 .434	443 1304 .340	1494 1975 .756	862 2387 3249	1533 1659 4 574 1262 364	4 7473 91.1 +5.4
Chi.	2805 6523 .430	427 1308 .326	1450 1898 .764	828 2322 3150	1556 1645 8 568 1159 47	7 7487 91.3 +7.3
Milw.	2834 6342 .447	437 1309 .334	1498 1946 .770	836 2629 3465	1657 1694 7 507 1245 392	2 7603 92.7 -0.8
Orl.	2865 6569 .436	516 1476 .350	1441 1940 .743	805 2450 3255	1646 1791 17 606 1136 310	0 7687 93.7 +5.5
N.O.	2882 6306 .457	557 1562 .357	1390 1805 .770	769 2457 3226	1739 1674 5 497 1192 39	6 7711 94.0 +0.9
Miami	2869 6614 .434	546 1584 .345	1473 1980 .744	864 2349 3213	1651 1788 16 574 1081 24	6 7757 94.6 +7.5
Port.	2904 6218 .467	529 1440 .367	1434 1869 .767	868 2385 3253	1573 1743 15 566 1286 339	9 7771 94.8 +1.5
LA-L	3008 6888 .437	558 1668 .335	1246 1628 .765	1002 2399 3401	1827 1700 6 585 1116 372	2 7820 95.4 +6.1
Atl.	3009 6537 .460	459 1358 .338	1380 1782 .774	839 2488 3327	1751 1517 5 548 1026 348	
Dall.	2996 6656 .450	508 1480 .343	1373 1830 .750	880 2459 3339	1689 1650 16 623 1114 303	
Cha.	2956 6492 .455	577 1609 .359	1489 1908 .780	804 2446 3250	1777 1730 5 601 1082 490	
Phil.	2996 6638 .451	468 1375 .340	1536 1987 .773	881 2608 3489	1762 1544 9 583 1168 370	
Mem.	2967 6489 .457	587 1592 .369	1482 1948 .761	905 2387 3292	1724 1754 12 613 1367 50	
S.A.	3127 6860 .456	479 1305 .367	1301 1698 .766	884 2494 3378	1685 1701 12 567 1095 374	
N.J.	3069 6602 .465	507 1393 .364	1589 2115 .751	849 2575 3424	1824 1638 8 561 1010 37	
Det.	3110 6405 .486	523 1461 .358	1503 1962 .766	866 2470 3336	1910 1545 7 568 1160 383	
Ind.	3071 6837 .449	511 1423 .359	1618 2157 .750	931 2618 3549	1670 1758 8 615 1143 46	
OKC.	3123 6823 .458	482 1335 .361	1557 2093 .744	932 2395 3327	1712 1767 9 587 1152 35	
Utah	2967 6460 .459	592 1573 .376	1777 2285 .778	925 2426 3351	1700 1802 19 609 1199 413	
LA-C	3046 6688 .455	584 1598 .365	1670 2167 .771	914 2410 3324	1827 1811 19 659 1125 404	
Den.	3153 6876 .459	576 1675 .344	1539 2036 .756	864 2525 3389	1820 1864 7 611 1127 488	
Hou.	3266 6979 .468	448 1250 .358	1526 1954 .781	955 2552 3507	1707 1754 8 588 1125 449	
Clev.	3232 6804 .475	664 1614 .411	1438 1894 .759	894 2676 3570	1984 1747 7 619 1111 48	
Wash.	3174 6741 .471	560 1500 .373	1676 2202 .761	994 2607 3601	1898 1662 9 624 1293 413	
Sac.	3260 6826 .478	480 1353 .355	1589 2085 .762	868 2508 3376	1779 1723 9 666 1204 464	
Tor.	3213 6668 .482	541 1438 .376	1672 2175 .769	912 2457 3369	1854 1620 9 625 1141 450	
G.S.	3173 6788 .467	567 1586 .358	1755 2262 .776	1051 2623 3674	2029 1512 11 672 1324 352	
N.Y.	3242 6870 .472	536 1442 .372	1650 2165 .762	964 2646 3610	1682 1703 15 586 1250 360	
Phoe.	3309 7018 .472	585 1595 .367	1481 1964 .754	985 2647 3632	1890 1740 15 644 1189 350	
Minn.	3230 6902 .468	639 1707 .374	1733 2227 .778	913 2577 3490	2031 1717 11 777 1183 44	7 8832 107.7 -6.6

AVG.'S	3054 6660 .4	159 530 1477 .358	1525 1998 .763	895 2499 3394	1763 1698 10	601 1169	399 8163	99.6
	91624	44313	45760	74972	52887 308	35065	244894	
	199790	15886	59937	26844 101816	50953	18023 1	L1966	

TEAMS' STATISTICS (PER GAME) / INCLUDES GAMES OF WEDNESDAY, APRIL 13, 2011

		FIELD GOALS		3-PT. F.G.'S	FREE THROWS	REBOUNDS	MISCELLANEOUS
TEAM	G	MADE	ATT PCT	MADE ATT PCT	MADE ATT PCT	OFF DEF TOT	AST PF DQ STL TO BLK PTS
Atl.	82	36.23	78.40 .462	6.12 17.40 .352	16.41 21.07 .779	9.29 30.00 39.29	21.98 18.95 0.05 6.06 13.63 4.16 95.0
Bos.	82	36.87	75.84 .486	4.98 13.65 .365	17.79 23.11 .770	7.79 31.00 38.79	23.43 20.46 0.18 8.24 14.57 4.20 96.5
Cha.	82	35.04	77.62 .451	4.79 14.67 .327	18.43 24.38 .756	10.34 29.80 40.15	21.07 19.96 0.11 6.39 14.54 5.28 93.3
Chi.	82	37.10	80.33 .462	6.23 17.26 .361	18.20 24.49 .743	11.79 32.37 44.16	22.28 19.99 0.16 7.22 14.16 5.71 98.6
Clev.	82	35.20	81.06 .434	6.21 18.16 .342	18.85 25.30 .745	10.44 29.87 40.30	20.98 20.10 0.10 6.63 14.22 4.16 95.5
Dall.	82	37.43	78.82 .475	7.87 21.56 .365	17.52 22.56 .777	9.51 31.93 41.44	23.83 19.21 0.09 6.79 13.96 4.29 100.2
Den.	82	38.35	80.65 .476	8.07 20.78 .388	22.67 29.62 .765	9.65 32.34 41.99	22.11 20.96 0.22 7.38 14.11 4.29 107.5
Det.	82	37.27	81.06 .460	5.76 15.32 .376	16.67 22.61 .737	11.35 27.27 38.62	21.10 19.87 0.11 7.26 13.01 4.00 97.0
G.S.	82	39.65	85.94 .461	8.35 21.33 .392	15.73 20.67 .761	11.65 28.90 40.55	22.52 22.02 0.20 8.99 14.61 4.95 103.4
Hou.	82	38.66	85.06 .454	8.26 22.48 .367	20.34 25.40 .801	11.73 31.09 42.82	23.84 20.01 0.13 7.09 13.54 4.52 105.9
Ind.	82	36.62	82.77 .442	7.13 20.16 .354	19.41 24.82 .782	11.15 32.40 43.55	19.65 21.73 0.11 7.12 15.39 5.56 99.8
LA-C	82	36.77	80.41 .457	6.26 18.52 .338	18.85 26.67 .707	11.65 30.50 42.15	22.11 21.13 0.13 7.13 16.38 4.90 98.6
LA-L	82	38.15	82.40 .463	6.39 18.13 .352	18.79 24.13 .779	12.06 31.90 43.96	21.96 18.96 0.07 7.34 13.09 5.15 101.5
Mem.	82	39.02	82.94 .471	3.77 11.29 .334	18.12 24.16 .750	11.83 29.16 40.99	20.62 20.79 0.10 9.40 13.96 5.38 99.9
Miami	82	36.96	76.84 .481	6.67 18.04 .370	21.46 27.90 .769	9.63 32.51 42.15	19.99 20.41 0.02 6.63 13.93 5.24 102.1
Milw.	82	34.32	79.80 .430	5.89 17.24 .342	17.35 22.94 .757	10.51 30.24 40.76	18.84 20.51 0.17 7.52 13.45 4.87 91.9
Minn.	82	37.68	85.54 .441	7.18 19.09 .376	18.52 24.11 .768	13.23 31.17 44.40	20.12 22.26 0.22 7.22 17.05 5.15 101.1
N.J.	82	35.59	80.95 .440	5.60 16.30 .343	17.40 22.94 .759	11.09 29.76 40.84	21.01 22.04 0.04 5.59 14.05 4.68 94.2
N.O.	82	35.90	78.24 .459	5.41 15.02 .360	17.71 23.13 .765	10.05 30.10 40.15	20.62 20.96 0.10 7.61 13.04 4.38 94.9
N.Y.	82	38.29	83.74 .457	9.33 25.38 .368	20.60 25.45 .809	10.33 30.12 40.45	21.43 21.26 0.16 7.62 13.70 5.79 106.5
OKC.	82	37.39	80.60 .464	5.94 17.11 .347	24.11 29.28 .823	11.01 31.76 42.77	20.39 22.39 0.22 7.98 14.10 5.94 104.8
Orl.	82	36.05	78.18 .461	9.39 25.65 .366	17.72 25.62 .692	10.54 32.67 43.21	19.95 20.00 0.15 6.68 14.93 4.68 99.2
Phil.	82	38.11	82.63 .461	5.40 15.22 .355	17.39 22.57 .770	10.37 31.44 41.80	22.70 19.41 0.12 7.57 12.96 4.33 99.0
Phoe.	82	39.26	83.46 .470	8.55 22.65 .377	17.95 23.65 .759	10.01 30.22 40.23	23.72 20.32 0.10 6.65 14.26 4.35 105.0
Port.	82	35.99	80.48 .447	6.32 18.33 .345	18.00 22.38 .804	12.15 27.20 39.34	21.17 19.33 0.12 8.05 13.05 4.37 96.3
Sac.	82	38.22	85.11 .449	5.22 15.57 .335	17.74 24.16 .734	13.06 30.80 43.87	20.43 22.01 0.20 7.41 16.15 4.77 99.4
S.A.	82	38.39	80.83 .475	8.35 21.06 .397	18.55 24.20 .767	10.11 31.74 41.85	22.39 18.98 0.02 7.34 13.43 4.54 103.7
Tor.	82	38.34	82.38 .465	4.21 13.30 .316	18.18 24.10 .755	11.74 28.57 40.32	21.89 22.04 0.09 7.09 14.71 4.27 99.1
Utah	82	37.37	80.37 .465	5.30 15.32 .346	19.39 25.13 .771	10.95 28.51 39.46	23.43 22.74 0.15 7.67 14.33 5.90 99.4
Wash.	82	37.17	84.00 .443	4.78 14.41 .332	18.16 24.38 .745	12.35 28.95 41.30	19.41 22.56 0.13 8.11 15.34 6.12 97.3

OPPONENTS' STATISTICS (PER GAME) / INCLUDES GAMES OF WEDNESDAY, APRIL 13, 2011

TEAM G MAD At1. 82 36.7 Bos. 82 33.7 Cha. 82 36.0 Chi. 82 34.2 Clev. 82 39.4 Dall. 82 36.5 Den. 82 38.4	0 79.72 .460 6 77.70 .434 5 79.17 .455	MADEATTPCT5.6016.56.3385.4015.90.340	MADE ATT PCT 16.83 21.73 .774	OFF DEF TOT	AST PF DQ	STL TO BLK PTS
Bos. 82 33.7 Cha. 82 36.0 Chi. 82 34.2 Clev. 82 39.4 Dall. 82 36.5 Den. 82 38.4	6 77.70 .434 5 79.17 .455	5.40 15.90 .340	16.83 21.73 .774			
Cha. 82 36.0 Chi. 82 34.2 Clev. 82 39.4 Dall. 82 36.5 Den. 82 38.4	5 79.17 .455			10.23 30.34 40.57	21.35 18.50 0.06	6.68 12.51 4.24 95.8
Chi. 82 34.2 Clev. 82 39.4 Dall. 82 36.5 Den. 82 38.4			18.22 24.09 .756	10.51 29.11 39.62	18.70 20.23 0.05	7.00 15.39 4.44 91.1
Clev. 82 39.4 Dall. 82 36.5 Den. 82 38.4	1 79.55 .430	7.04 19.62 .359	18.16 23.27 .780	9.80 29.83 39.63	21.67 21.10 0.06	7.33 13.20 6.05 97.3
Dall. 82 36.5 Den. 82 38.4		5.21 15.95 .326	17.68 23.15 .764	10.10 28.32 38.41	18.98 20.06 0.10	6.93 14.13 5.82 91.3
Den. 82 38.4	1 82.98 .475	8.10 19.68 .411	17.54 23.10 .759	10.90 32.63 43.54	24.20 21.30 0.09	7.55 13.55 5.96 104.5
	4 81.17 .450	6.20 18.05 .343	16.74 22.32 .750	10.73 29.99 40.72	20.60 20.12 0.20	7.60 13.59 3.70 96.0
	5 83.85 .459	7.02 20.43 .344	18.77 24.83 .756	10.54 30.79 41.33	22.20 22.73 0.09	7.45 13.74 5.95 102.7
Det. 82 37.9	3 78.11 .486	6.38 17.82 .358	18.33 23.93 .766	10.56 30.12 40.68	23.29 18.84 0.09	6.93 14.15 4.65 100.6
G.S. 82 38.7	0 82.78 .467	6.91 19.34 .358	21.40 27.59 .776	12.82 31.99 44.80	24.74 18.44 0.13	8.20 16.15 4.29 105.7
Hou. 82 39.8	3 85.11 .468	5.46 15.24 .358	18.61 23.83 .781	11.65 31.12 42.77	20.82 21.39 0.10	7.17 13.72 5.48 103.7
Ind. 82 37.4		6.23 17.35 .359	19.73 26.30 .750	11.35 31.93 43.28	20.37 21.44 0.10	7.50 13.94 5.70 100.9
LA-C 82 37.1	5 81.56 .455	7.12 19.49 .365	20.37 26.43 .771	11.15 29.39 40.54	22.28 22.09 0.23	8.04 13.72 4.93 101.8
LA-L 82 36.6		6.80 20.34 .335	15.20 19.85 .765	12.22 29.26 41.48	22.28 20.73 0.07	7.13 13.61 4.54 95.4
Mem. 82 36.1	8 79.13 .457	7.16 19.41 .369	18.07 23.76 .761	11.04 29.11 40.15	21.02 21.39 0.15	7.48 16.67 6.16 97.6
Miami 82 34.9	9 80.66 .434	6.66 19.32 .345	17.96 24.15 .744	10.54 28.65 39.18	20.13 21.80 0.20	7.00 13.18 3.00 94.6
Milw. 82 34.5		5.33 15.96 .334	18.27 23.73 .770	10.20 32.06 42.26	20.21 20.66 0.09	6.18 15.18 4.78 92.7
Minn. 82 39.3		7.79 20.82 .374	21.13 27.16 .778	11.13 31.43 42.56	24.77 20.94 0.13	9.48 14.43 5.45 107.7
N.J. 82 37.4		6.18 16.99 .364	19.38 25.79 .751	10.35 31.40 41.76	22.24 19.98 0.10	6.84 12.32 4.57 100.4
N.O. 82 35.1		6.79 19.05 .357	16.95 22.01 .770	9.38 29.96 39.34	21.21 20.41 0.06	6.06 14.54 4.83 94.0
N.Y. 82 39.5		6.54 17.59 .372	20.12 26.40 .762	11.76 32.27 44.02	20.51 20.77 0.18	7.15 15.24 4.39 105.7
OKC. 82 38.0		5.88 16.28 .361	18.99 25.52 .744	11.37 29.21 40.57	20.88 21.55 0.11	7.16 14.05 4.34 101.0
Orl. 82 34.9		6.29 18.00 .350	17.57 23.66 .743	9.82 29.88 39.70	20.07 21.84 0.21	7.39 13.85 3.78 93.7
Phil. 82 36.5		5.71 16.77 .340	18.73 24.23 .773	10.74 31.80 42.55	21.49 18.83 0.11	7.11 14.24 4.59 97.5
Phoe. 82 40.3		7.13 19.45 .367	18.06 23.95 .754	12.01 32.28 44.29	23.05 21.22 0.18	7.85 14.50 4.34 105.9
Port. 82 35.4		6.45 17.56 .367	17.49 22.79 .767	10.59 29.09 39.67	19.18 21.26 0.18	6.90 15.68 4.13 94.8
Sac. 82 39.7		5.85 16.50 .355	19.38 25.43 .762	10.59 30.59 41.17	21.70 21.01 0.11	8.12 14.68 5.66 104.7
S.A. 82 38.1		5.84 15.91 .367	15.87 20.71 .766	10.78 30.41 41.20	20.55 20.74 0.15	6.91 13.35 4.56 98.0
Tor. 82 39.1		6.60 17.54 .376	20.39 26.52 .769	11.12 29.96 41.09	22.61 19.76 0.11	7.62 13.91 5.56 105.4
Utah 82 36.1		7.22 19.18 .376	21.67 27.87 .778	11.28 29.59 40.87	20.73 21.98 0.23	7.43 14.62 5.01 101.3
Wash. 82 38.7	1 82.21 .471	6.83 18.29 .373	20.44 26.85 .761	12.12 31.79 43.91	23.15 20.27 0.11	7.61 15.77 5.04 104.7
ONE TEAM 37.2 BOTH TEAMS 74.4		6.46 18.01 .358 12.92 36.03 .358	18.60 24.36 .763 37.20 48.73 .763	10.91 30.48 41.39 21.82 60.95 82.78	21.50 20.71 0.13 43.00 41.43 0.25	7.33 14.25 4.86 99.6 14.65 28.51 9.73 199.1

Decided Decide														DECIDED		
	POINTS					OVERS	1	REBOUNI	c	BEI	LOW	OVERT	IME	3 P1	rs.	10 PTS.
	PE	R GAME	PERC	ENTAGE	PER	GAME	PEI	RCENTA	GES	100	PTS.	GAM	ES	OR LE	SS	OR MORE
TEAM	OWN	OPP.	OWN	OPP.	OWN	OPP.	OFF.	DEF.	TOT .	OWN	OPP.	W	L	W	L	W L
Atlanta	95.0	95.8	.462	.460	13.6	12.5	.234	.746	.490	53	48	1	1	7	1	21 21
Boston	96.5	91.1*	.486*	.434	14.6	15.4	.211	.747	.479	48	60	3	1	8	8	30 7
Charlotte	93.3	97.3	.451	.455	14.5	13.2	.257	.752	.505	59	51	3	2	11	7	9 2 4
Chicago	98.6	91.3	.462	.430*	14.2	14.1	.294	.762	.528*	52	65	3	2	9	5	31 5
Cleveland	95.5	104.5	.434	.475	14.2	13.5	.242	.733	.487	55	28	2	1	2	5	2 38
Dallas	100.2	96.0	.475	.450	14.0	13.6	.241	.748	.495	35	54	1	0	10	6	22 8
Denver	107.5*	102.7	.476	.459	14.1	13.7	.239	.754	.496	24	29	0	1	7	8	29 10
Detroit	97.0	100.6	.460	.486	13.0	14.1	.274	.721	.497	42	34	5	2	3	7	13 27
Golden State	103.4	105.7	.461	.467	14.6	16.1	.267	.693	.480	29	23	3	3	4	4	14 24
Houston	105.9	103.7	.454	.468	13.5	13.7	.274	.727	.501	28	29	2	6	7	8	21 11
Indiana	99.8	100.9	.442	.449	15.4	13.9	.259	.741	.500	40	37	1	3	7	6	19 28
L.A. Clippers	98.6	101.8	.457	.455	16.4	13.7	.284	.732	.508	45	34	1	4	4	5	9 2 4
L.A. Lakers	101.5	95.4	.463	.437	13.1	13.6	.292	.723	.507	37	57	4	0	4	4	30 9
Memphis	99.9	97.6	.471	.457	14.0	16.7*	.289	.725	.507	35	51	2	5	9 1	LO	23 12
Miami	102.1	94.6	.481	.434	13.9	13.2	.252	.755	.503	37	60	2	2	2	8	35 6
Milwaukee	91.9	92.7	.430	.447	13.5	15.2	.247	.748	.497	61	62	3	3	3	8	16 21
Minnesota	101.1	107.7	.441	.468	17.0	14.4	.296	.737	.517	37	20	0	4	3 1	LO	11 33
New Jersey	94.2	100.4	.440	.465	14.0	12.3	.261	.742	.501	58	40	5	4	7	7	4 34
New Orleans	94.9	94.0	.459	.457	13.0	14.5	.251	.762	.507	59	53	4	2	8	6	16 17
New York	106.5	105.7	.457	.472	13.7	15.2	.242	.719	.481	29	24	2	1	4	5	18 14
Oklahoma City	104.8	101.0	.464	.458	14.1	14.0	.274	.736	.505	28	36	8	2	10	5	22 8
Orlando	99.2	93.7	.461	.436	14.9	13.9	.261	.769*	.515	43	58	3	3	6	7	33 9
Philadelphia	99.0	97.5	.461	.451	13.0*	14.2	.246	.745	.496	41	51	2	8	3	8	26 13
Phoenix	105.0	105.9	.470	.472	14.3	14.5	.237	.716	.476	29	26	5	4	7	6	15 18
Portland	96.3	94.8	.447	.467	13.0	15.7	.295	.720	.507	46	55	2	3	7	4	19 15
Sacramento	99.4	104.7	.449	.478	16.1	14.7	.299*	.744	.522	40	26	1	6	8	8	7 23
San Antonio	103.7	98.0	.475	.456	13.4	13.4	.249	.746	.498	29	49	3	1	7	4	32 9
Toronto	99.1	105.4	.465	.482	14.7	13.9	.282	.720	.501	44	28	0	2	2	7	8 30
Utah	99.4	101.3	.465	.459	14.3	14.6	.270	.717	.493	40	38	5	2	6	4	16 24
Washington	97.3	104.7	.443	.471	15.3	15.8	.280	.705	.492	51	28	5	3	8	2	7 36
COMPOSITE; 2460 games	s 99	. 6	. 4	59	14	.3	.264	.736		1254	1254	8	1	183	3	558

```
* - League Leader
```

REBOUND PERCENTAGES DEF. - Percentage of a given team's missed shots which that team rebounds. DEF. - Percentage of opponents' missed shots which a given team rebounds. TOT. - Average of offensive and defensive rebound percentages.

INCLUDES GAMES OF WEDNESDAY, APRIL 13, 2011

A	TL			C HI		<u>D</u> AL	EN	G ET	S	I	ND T	L AC	AL M	M EM	IA M	M IL	IN N	N	O N		KC	P RL	HI	P HO	OR	S	A	U OR	TA	AG	W	L	ወርጥ	GB	LAST-10	Subr	AK
ATLA							L		1.	.00	-	110						0		-	0	111	-	110	0	110	-	010		110		-	101	02	1101 10	0110	
			2		2	0	1	3	2	0	3	1	1	1	З	3	2	З	1	Λ	1	2	З	1	2	2	2	З	2	2	56	26	.683	_	5-5	Won	1
NY		0	2	2	1	0	1	2	1	0	2	1	0	2		1	1		2		1	1		1	1		1		1				.512			Lost	
				2		-		1	1	2	2	2	0	0	0				1			1			1	1	1		1	-			.500			Lost	
NJ		1	1	1	3		1	2	1	0	0	2	0	2					1		0	Û		0	1	1	Ō		1				.293			Lost	_
TOR	_	-	0	1	2	1	0	1	0		1	1	0	0	0	0			1		2			0	0	1						60	.268			Lost	
	-	_	0	-	_	T	0	T	0	T	Ŧ	Ţ	0	0	0	0	Ŧ	2	Ŧ	0	2	2	2	0	0	T	0		0	2	22	00	.200	54	2-0	LOSC	2
CENT																																					
															3								1										.756				9
	1		4	1			1		1			1	1		1			3		2	0	0	2	0	1	1	0	2	0				.451			Lost	
MIL			2		3			1		1	2	1			1							1	2		0	1	0		0			47			6-4		3
	_	1	-	0	-	-	0		1	0	2	1	0	0		3	0		-	1	0	1	-	1	0	2	0	-	1	-		~ -	.366		5-5		1
CLE	0	1	1	0		0	0	2	0	0	0	1	1	1	1	1	0	1	0	3	0	0	2	0	0	1	0	1	0	2	19	63	.232	43	5-5	Won	2
SOUT	HEA	ST	DIV	ISI	ON																																
MIA	3	1	4	0	3	0	1	4	2	2	2	1	2	1		3	2	3	1	2	1	2	3	2	1	2	1	4	1	4	58	24	.707	_	8-2	Won	4
ORL	1	1	4	1	4	1	1	2	1	2	3	2	1	1	2	3	2	4	0	3	1		3	2	0	1	1	1	0	4	52	30	.634	6	6-4	Won	2
ATL		1	2	1	3	0	0	3	2	0	3	2	0	2	1	2	2	2	0	2	0	3	2	0	2	2	0	3	1	3	44	38	.537	14	4-6	Lost	6
CHA	2	2		2	2	0	1	2	1	1	0	0	1	1	0	1	2	3	0	1	0	0	1	2	1	2	0	4	0	2	34	48	.415	24	4-6	Won	2
WAS	1	2	2	0	2	0	0	1	0	1	1	0	0	1	0	1	1	2	0	0	0	0	2	0	1	1	0	2	2		23	59	.280	35	6-4	Lost	1
SOUT																																					
SA		0		1				2			2	2			1								1										.744			Lost	
	2	_	2	0	-		1	1	3	4	1	4	1	1	2	0		2		2	2	1	2	4	2		1		4				.695				4
NO	_	1	2	0	2	2	2	1	1	-	1	2	0	2	1						1	2	1		3		2		2	-			.561			Lost	
		1		0	1		1	2		1		2			1		4		2		3	1	2		1		2						.561			Lost	
HOU	2	2	1	0	2	0	2	2	3		2	3	1	3	0	1	3	2	1	2	1	0	0	1	1	3	1	1	2	1	43	39	.524	18	5-5	Won	1
NORT	HWE	ST	DIV	risi	ON																																
OKC	2	1	2	1	2	1	3	2	2	3	2	2	1	1	1	1	4	2	3	1		1	2	3	3	4	0	0	3	2	55	27	.671	-	7-3	Lost	1
DEN	2	1	1	1	2	3		2	2	2	1	2	2	2	1	2	4	1	1	1	1	1	0	3	2	3	1	2	2	2	50	32	.610	5	7-3	Lost	1
POR	0	0	1	1	2	2	2	2	1	2	1	3	1	2	1	2	4	1	1	1	1	2	1	3		2	3	2	3	1	48	34	.585	7	6-4	Lost	1
UTA	1	0	2	0	2	0	2	1	1	1	2	3	2	2	1	2	3	1	2	1	1	2	1	0	1	3	0	2		0	39	43	.476	16	3-7	Won	2
MIN	0	0	0	0	2	0	0	2	1	1	1	1	0	0	0	1		1	2	1	0	0	0	0	0	1	0	1	1	1	17	65	.207	38	0-10	Lost	15
PACI	FIC	DI	vis	ION	T																																
LAL	2	1	1	1	1	2	1	2	3	2	1	3		2	0	1	4	2	4	2	2	1	2	3	3	3	2	2	2	2	57	25	.695	-	5-5	Won	2
PHO			0	0	2	0	1	1	4	2	2		1	1	Ő	2	3	2	1		1		0		1		1		3				.488				2
GS	_	0	1	1	2	1	1			1	1	2	1	1		1	3	1	2	1	1	1		0	3	2	Ō	2	3			46	.439		6-4		1
	0	1	2	1	1	0	2	1	2	1	1		1	2	1	1	3	0	1	1	2	0	0	1	0	3	1	1	Ő			50	.390		4-6		1
	0	-	0		1	0	1	0	2		1	1	1			1			1				1				-						.293			Lost	-
0110	Ŭ	Ŭ	Ŭ	Ŭ	-	Ŭ	-	Ŭ	-	-	-	-	-	-	Ŭ	-	-	-	-	-	Ŭ	-	-	0	-		Ŭ	-	-	-		20	.200	00	. 0	_000	-

SINGLE-GAME HIGHS / PLAYERS

Minutes -- 57, Frye, PHO at LAL, 3/22 (3 OT) Minutes -- 48, (16 times, most recently) Williams, GS vs. POR, 4/13 Field Goals -- 19, Millsap, UTA at MIA, 11/9 (OT) Field Goals -- 19, Griffin, LAC vs. IND, 1/17 FG Attempts -- 33, Rose, CHI at PHO, 11/24 (2 OT) FG Attempts -- 33, Young, WAS at OKC, 1/28 (2 OT) FG Attempts -- 33, Bryant, LAL vs. IND, 11/28 3-Pt. Field Goals -- 10, Lawson, DEN vs. MIN, 4/9 3-Pt. FG Attempts -- 16, Smith, DEN vs. DET, 3/12 Free Throws -- 18, Rose, CHI at IND, 3/18 (OT) Free Throws -- 18, (4 times, most recently) Cousins, SAC vs. OKC, 4/11 FT Attempts -- 24, Howard, ORL at MIL, 3/16 (OT) FT Attempts -- 24, Howard, ORL vs. CLE, 11/26 Off. Rebounds -- 16, Blatche, WAS vs. CLE, 4/1 Def. Rebounds -- 20, Bogut, MIL vs. MIA, 1/7 (OT) Def. Rebounds -- 19, (4 times, most recently) Love, MIN at PHI, 3/4 Rebounds -- 31, Love, MIN vs. NY, 11/12 Assists -- 24, Rondo, BOS vs. NY, 10/29 Steals -- 9, Wall, WAS vs. PHI, 11/2 (OT) Steals -- 8, Rondo, BOS vs. MEM, 3/23 Turnovers -- 11, Stoudemire, NY at WAS, 12/10 Blocks -- 12, McGee, WAS at CHI, 3/15 Points -- 51, James, MIA at ORL, 2/3

INCLUDES GAMES OF WEDNESDAY, APRIL 13, 2011

SINGLE-GAME HIGHS AND LOWS / TEAMS

Field Goals -- 56, Indiana, vs. DEN, 11/9 Fewest Field Goals -- 21, Orlando, at MIA, 10/29 Fewest Field Goals -- 21, Cleveland, at POR, 3/17 FG Attempts -- 120, L.A. Lakers, vs. PHO, 3/22 (3 OT) FG Attempts -- 102, Phoenix, at DEN, 11/28 FG Attempts -- 102, Denver, at LAC, 3/5 Fewest FG Attempts -- 59, (3 times, most recently) Cleveland, at POR, 3/17 Field Goal Pct. -- .658, Boston, vs. WAS, 11/17 Lowest Field Goal Pct. -- .291, Atlanta, vs. NO, 1/21 3-Pt. Field Goals -- 22, Phoenix, at LAL, 11/14 3-Pt. FG Attempts -- 41, Phoenix, at LAL, 3/22 (3 OT) 3-Pt. FG Attempts -- 40, Phoenix, at LAL, 11/14 3-Pt. FG Pct. -- .833, Atlanta, vs. CHI, 3/22 Free Throws -- 45, Denver, vs. LAC, 12/3 Fewest Free Throws -- 3, Dallas, vs. SAC, 2/16 FT Attempts -- 59, Denver, vs. LAC, 12/3 Fewest FT Attempts -- 4, New Orleans, vs. LAL, 2/5Fewest FT Attempts -- 4, New York, at MEM, 3/9 Free Throw Pct. -- 1.000, (16 times, most recently) Milwaukee, at MIA, 4/6 Lowest Free Throw Pct. -- .357, Toronto, at MEM, 12/27 Off. Rebounds -- 27, Washington, vs. CLE, 4/1 Fewest Off. Rebounds -- 2, (8 times, most recently) Atlanta, at CLE, 3/27 Def. Rebounds -- 50, Minnesota, vs. IND, 3/9 Fewest Def. Rebounds -- 14, Chicago, vs. ORL, 12/1 Rebounds -- 66, Minnesota, vs. IND, 3/9 Fewest Rebounds -- 21, Chicago, vs. ORL, 12/1 Assists -- 40, Phoenix, vs. MIN, 4/11 (OT) Assists -- 37, (3 times, most recently) Utah, at DET, 2/26 Fewest Assists -- 4, New Orleans, at PHI, 12/12 Personal Fouls -- 37, L.A. Clippers, at DEN, 12/3 Personal Fouls -- 37, Washington, at NJ, 12/16 Fewest Personal Fouls -- 7, Chicago, vs. GS, 11/11 Fewest Personal Fouls -- 7, Orlando, vs. NJ, 3/25 Steals -- 22, Memphis, vs. MIN, 10/30 Turnovers -- 29, Minnesota, at MEM, 10/30 Turnovers -- 29, Charlotte, at WAS, 12/20 Fewest Turnovers -- 4, L.A. Lakers, at NO, 2/5 Blocks -- 15, Orlando, vs. MIN, 11/3 Points -- 144, Indiana, vs. DEN, 11/9 Fewest Points -- 56, Milwaukee, at BOS, 3/13

Assists Per Turnover				Steals Per Turnover
Name	AST	то	RATIO	Name
Houston	1955	1110	1.76	Memphis
Philadelphia	1861	1063	1.75	Portland
Dallas	1954	1145	1.71	Golden State
L.A. Lakers	1801	1073	1.68	Philadelphia
San Antonio	1836	1101	1.67	New Orleans
Phoenix	1945	1169	1.66	Oklahoma City
Utah		1175		Boston
Portland		1070		L.A. Lakers
Detroit		1067		Milwaukee
Atlanta		11118		Detroit
Boston			1.61	New York
New Orleans			1.58	San Antonio
Chicago		1161		Utah
Denver(T13)			1.57	Washington
New York			1.56	Houston
Golden State			1.54	Denver(T15)
New Jersey			1.50	Chicago
Toronto			1.49	Dallas
Memphis	1691	1145	1.48	Toronto
Cleveland	1720	1166	1.48	Miami
Charlotte	1728	1192	1.45	Cleveland
Oklahoma City	1672	1156	1.45	Phoenix
Miami	1639	1142	1.44	Indiana
Milwaukee			1.40	Sacramento
L.A. Clippers			1.35	Orlando
Orlando			1.34	Atlanta
Indiana			1.28	Charlotte
Washington				L.A. Clippers
2			1.27	
Sacramento			1.27	Minnesota
Minnesota	1650	1398	1.18	New Jersey
Assists Per Turnover				
Name	AST		RATIO	
Paul, N.O.	782		4.42	
Calderon, Tor.	605	148	4.09	
Kidd, Dal.	655	179	3.66	
Rondo, Bos.	760	234	3.25	
Nash, Pho.	855	265	3.23	
Augustin, Cha.	498	155	3.21	
Fisher, LA-L	224	70	3.20	
Lowry, Hou.	500			
Maynor, OKC.	238			
Iguodala, Phi.	422			
Conley, Mem.	528			
D. Williams, Utah-N.J.				
	566	197		
Miller, Por.			2.87 2.83	
Lawson, Den. (15)	377	137		
Douglas, N.Y.	244	89		
	000			
Udrih, Sac.	386	141	2.74	
Parker, Cle.	218	141 80	2.74 2.73	
			2.74 2.73	
Parker, Cle.	218	80	2.74 2.73 2.68	
Parker, Cle. Davis, LA-C-Cle. Dooling, Mil.	218 391	80 146	2.74 2.73 2.68	
Parker, Cle. Davis, LA-C-Cle.	218 391	80 146	2.74 2.73 2.68	
Parker, Cle. Davis, LA-C-Cle. Dooling, Mil.	218 391	80 146 91	2.74 2.73 2.68	
Parker, Cle. Davis, LA-C-Cle. Dooling, Mil. Steals Per Turnover	218 391 243	80 146 91	2.74 2.73 2.68 2.67 RATIO	
Parker, Cle. Davis, LA-C-Cle. Dooling, Mil. Steals Per Turnover Name	218 391 243 STL	80 146 91 TO	2.74 2.73 2.68 2.67 RATIO 1.93	
Parker, Cle. Davis, LA-C-Cle. Dooling, Mil. Steals Per Turnover Name Brewer, Chi.	218 391 243 STL 106	80 146 91 TO 55	2.74 2.73 2.68 2.67 RATIO 1.93 1.76	
Parker, Cle. Davis, LA-C-Cle. Dooling, Mil. Steals Per Turnover Name Brewer, Chi. Sefolosha, OKC. Allen, Mem.	218 391 243 STL 106 97	80 146 91 TO 55 55	2.74 2.73 2.68 2.67 RATIO 1.93 1.76 1.50	
Parker, Cle. Davis, LA-C-Cle. Dooling, Mil. Steals Per Turnover Name Brewer, Chi. Sefolosha, OKC. Allen, Mem. Fisher, LA-L	218 391 243 STL 106 97 129 99	80 146 91 TO 55 55 86 70	2.74 2.73 2.68 2.67 RATIO 1.93 1.76 1.50 1.41	
Parker, Cle. Davis, LA-C-Cle. Dooling, Mil. Steals Per Turnover Name Brewer, Chi. Sefolosha, OKC. Allen, Mem. Fisher, LA-L Artest, LA-L	218 391 243 STL 106 97 129 99 124	80 146 91 55 55 86 70 90	2.74 2.73 2.68 2.67 RATIO 1.93 1.76 1.50 1.41 1.38	
Parker, Cle. Davis, LA-C-Cle. Dooling, Mil. Steals Per Turnover Name Brewer, Chi. Sefolosha, OKC. Allen, Mem. Fisher, LA-L Artest, LA-L Brewer, MinN.YDal.	218 391 243 STL 106 97 129 99 124 100	80 146 91 TO 55 55 86 70 90 87	2.74 2.73 2.68 2.67 RATIO 1.93 1.76 1.50 1.41 1.38 1.15	
Parker, Cle. Davis, LA-C-Cle. Dooling, Mil. Steals Per Turnover Name Brewer, Chi. Sefolosha, OKC. Allen, Mem. Fisher, LA-L Artest, LA-L Brewer, MinN.YDal. Monroe, Det.	218 391 243 STL 106 97 129 99 124 100 93	80 146 91 55 55 86 70 90 87 81	2.74 2.73 2.68 2.67 RATIO 1.93 1.76 1.50 1.41 1.38 1.15 1.15	
Parker, Cle. Davis, LA-C-Cle. Dooling, Mil. Steals Per Turnover Name Brewer, Chi. Sefolosha, OKC. Allen, Mem. Fisher, LA-L Artest, LA-L Brewer, MinN.YDal. Monroe, Det. Dudley, Pho.	218 391 243 STL 106 97 129 99 124 100 93 87	80 146 91 555 55 86 70 90 87 81 77	2.74 2.73 2.68 2.67 RATIO 1.93 1.76 1.50 1.41 1.38 1.15 1.15 1.13	
Parker, Cle. Davis, LA-C-Cle. Dooling, Mil. Steals Per Turnover Name Brewer, Chi. Sefolosha, OKC. Allen, Mem. Fisher, LA-L Artest, LA-L Brewer, MinN.YDal. Monroe, Det. Dudley, Pho. Paul, N.O.	218 391 243 STL 106 97 129 99 124 100 93 87 188	80 146 91 55 55 86 70 90 87 81 77 177	2.74 2.73 2.68 2.67 RATIO 1.93 1.76 1.50 1.41 1.38 1.15 1.15 1.15 1.13 1.06	
Parker, Cle. Davis, LA-C-Cle. Dooling, Mil. Steals Per Turnover Name Brewer, Chi. Sefolosha, OKC. Allen, Mem. Fisher, LA-L Artest, LA-L Brewer, MinN.YDal. Monroe, Det. Dudley, Pho. Paul, N.O. Ariza, N.O.	218 391 243 STL 106 97 99 124 100 93 87 188 120	80 146 91 55 55 86 70 90 87 81 77 177 118	2.74 2.73 2.68 2.67 RATIO 1.93 1.76 1.50 1.41 1.38 1.15 1.15 1.13 1.06 1.02	
Parker, Cle. Davis, LA-C-Cle. Dooling, Mil. Steals Per Turnover Name Brewer, Chi. Sefolosha, OKC. Allen, Mem. Fisher, LA-L Artest, LA-L Brewer, MinN.YDal. Monroe, Det. Dudley, Pho. Paul, N.O. Ariza, N.O. Douglas, N.Y.	218 391 243 STL 106 97 99 924 100 93 87 188 120 89	80 146 91 TO 55 55 86 70 90 87 81 77 177 118 89	2.74 2.73 2.68 2.67 RATIO 1.93 1.76 1.50 1.41 1.38 1.15 1.15 1.13 1.06 1.02 1.00	
Parker, Cle. Davis, LA-C-Cle. Dooling, Mil. Steals Per Turnover Name Brewer, Chi. Sefolosha, OKC. Allen, Mem. Fisher, LA-L Artest, LA-L Brewer, MinN.YDal. Monroe, Det. Dudley, Pho. Paul, N.O. Ariza, N.O. Douglas, N.Y. Fernandez, Por.	218 391 243 STL 106 97 129 99 124 100 93 87 188 120 89 87	80 146 91 55 55 86 70 90 87 81 77 177 177 118 89 88	2.74 2.73 2.68 2.67 RATIO 1.93 1.76 1.50 1.41 1.38 1.15 1.15 1.15 1.13 1.06 1.02 1.00 0.99	
Parker, Cle. Davis, LA-C-Cle. Dooling, Mil. Steals Per Turnover Name Brewer, Chi. Sefolosha, OKC. Allen, Mem. Fisher, LA-L Artest, LA-L Brewer, MinN.YDal. Monroe, Det. Dudley, Pho. Paul, N.O. Ariza, N.O. Douglas, N.Y. Fernandez, Por. J. Richardson, PhoOrl	218 391 243 STL 106 97 129 99 124 100 93 87 188 120 89 87 . 93	80 146 91 55 55 86 70 90 87 81 77 177 118 89 88 95	2.74 2.73 2.68 2.67 RATIO 1.93 1.76 1.50 1.41 1.38 1.15 1.15 1.13 1.06 1.02 1.00 0.99 0.98	
Parker, Cle. Davis, LA-C-Cle. Dooling, Mil. Steals Per Turnover Name Brewer, Chi. Sefolosha, OKC. Allen, Mem. Fisher, LA-L Artest, LA-L Brewer, MinN.YDal. Monroe, Det. Dudley, Pho. Paul, N.O. Paul, N.O. Douglas, N.Y. Fernandez, Por. J. Richardson, PhoOrl D. Wright, G.S.	218 391 243 STL 106 97 129 99 124 100 93 87 188 120 89 87 93 124	80 146 91 TO 55 55 86 70 90 87 81 77 177 118 89 88 95 133	2.74 2.73 2.68 2.67 RATIO 1.93 1.76 1.50 1.41 1.38 1.15 1.15 1.15 1.13 1.06 1.02 1.00 0.99 0.98 0.93	
Parker, Cle. Davis, LA-C-Cle. Dooling, Mil. Steals Per Turnover Name Brewer, Chi. Sefolosha, OKC. Allen, Mem. Fisher, LA-L Artest, LA-L Brewer, MinN.YDal. Monroe, Det. Dudley, Pho. Paul, N.O. Ariza, N.O. Douglas, N.Y. Fernandez, Por. J. Richardson, PhoOrl D. Wright, G.S. Smith, Den.(15)	218 391 243 STL 106 97 129 99 124 100 93 87 188 120 89 87 . 93	80 146 91 TO 55 55 86 70 90 87 81 77 177 118 88 95 133 100	2.74 2.73 2.68 2.67 RATIO 1.93 1.76 1.50 1.41 1.38 1.15 1.15 1.15 1.13 1.06 1.02 1.00 0.99 0.98 0.93 0.92	
Parker, Cle. Davis, LA-C-Cle. Dooling, Mil. Steals Per Turnover Name Brewer, Chi. Sefolosha, OKC. Allen, Mem. Fisher, LA-L Artest, LA-L Brewer, MinN.YDal. Monroe, Det. Dudley, Pho. Paul, N.O. Paul, N.O. Douglas, N.Y. Fernandez, Por. J. Richardson, PhoOrl D. Wright, G.S.	218 391 243 STL 106 97 129 99 124 100 93 87 188 120 89 87 93 124	80 146 91 TO 55 55 86 70 90 87 81 77 177 118 88 95 133 100	2.74 2.73 2.68 2.67 RATIO 1.93 1.76 1.50 1.41 1.38 1.15 1.15 1.15 1.13 1.06 1.02 1.00 0.99 0.98 0.93	
Parker, Cle. Davis, LA-C-Cle. Dooling, Mil. Steals Per Turnover Name Brewer, Chi. Sefolosha, OKC. Allen, Mem. Fisher, LA-L Artest, LA-L Brewer, MinN.YDal. Monroe, Det. Dudley, Pho. Paul, N.O. Ariza, N.O. Douglas, N.Y. Fernandez, Por. J. Richardson, PhoOrl D. Wright, G.S. Smith, Den.(15) Brand, Phi. Young, Phi.	218 391 243 STL 106 97 129 99 124 100 93 87 188 120 89 87 93 124 92	80 146 91 TO 55 55 86 70 90 87 81 77 177 118 88 95 133 100	2.74 2.73 2.68 2.67 RATIO 1.93 1.76 1.50 1.41 1.38 1.15 1.15 1.15 1.13 1.06 1.02 1.00 0.99 0.98 0.93 0.92 0.91	
Parker, Cle. Davis, LA-C-Cle. Dooling, Mil. Steals Per Turnover Name Brewer, Chi. Sefolosha, OKC. Allen, Mem. Fisher, LA-L Artest, LA-L Brewer, MinN.YDal. Monroe, Det. Dudley, Pho. Paul, N.O. Ariza, N.O. Douglas, N.Y. Fernandez, Por. J. Richardson, PhoOrl D. Wright, G.S. Smith, Den.(15) Brand, Phi. Young, Phi.	218 391 243 STL 106 97 129 99 124 100 93 87 188 120 89 87 93 124 92	80 146 91 TO 55 55 86 70 90 87 81 77 177 118 89 88 95 133 100	2.74 2.73 2.68 2.67 RATIO 1.93 1.76 1.50 1.41 1.38 1.15 1.15 1.15 1.15 1.13 1.06 1.02 1.00 0.99 0.98 0.93 0.92 0.91 0.91	
Parker, Cle. Davis, LA-C-Cle. Dooling, Mil. Steals Per Turnover Name Brewer, Chi. Sefolosha, OKC. Allen, Mem. Fisher, LA-L Artest, LA-L Brewer, MinN.YDal. Monroe, Det. Dudley, Pho. Paul, N.O. Ariza, N.O. Douglas, N.Y. Fernandez, Por. J. Richardson, PhoOrl D. Wright, G.S. Smith, Den.(15) Brand, Phi.	218 391 243 STL 106 97 129 99 124 100 93 87 188 120 89 87 93 124 100 93 97 99 92 90	80 146 91 TO 55 55 86 70 90 87 87 87 87 177 118 89 88 95 133 100 101 99 106	2.74 2.73 2.68 2.67 RATIO 1.93 1.76 1.50 1.41 1.38 1.15 1.15 1.15 1.15 1.13 1.06 1.02 1.00 0.99 0.98 0.93 0.92 0.91 0.91	
Parker, Cle. Davis, LA-C-Cle. Dooling, Mil. Steals Per Turnover Name Brewer, Chi. Sefolosha, OKC. Allen, Mem. Fisher, LA-L Artest, LA-L Brewer, MinN.YDal. Monroe, Det. Dudley, Pho. Paul, N.O. Ariza, N.O. Douglas, N.Y. Fernandez, Por. J. Richardson, PhoOrl D. Wright, G.S. <u>Smith, Den.(15)</u> Brand, Phi. Young, Phi. Harden, OKC.	218 391 243 STL 106 97 129 99 124 100 93 87 188 120 89 87 93 124 100 93 92 90 92	80 146 91 TO 55 55 86 70 90 87 87 87 87 177 118 89 88 95 133 100 101 99 106	2.74 2.73 2.68 2.67 RATIO 1.93 1.76 1.50 1.41 1.38 1.15 1.15 1.15 1.13 1.06 1.02 1.00 0.99 0.98 0.93 0.92 0.91 0.91 0.87 0.84	

Name	STL	то	RATIO
Memphis	771	1145	0.67
Portland	660	1070	0.62
Golden State	737	1198	0.62
Philadelphia	621	1063	0.58
New Orleans	624	1069	0.58
Oklahoma City	654	1156	0.57
Boston	676	1195	0.57
L.A. Lakers	602	1073	0.56
Milwaukee	617	1103	0.56
Detroit	595	1067	0.56
New York	625	1123	0.56
San Antonio	602	1101	0.55
Utah	629	1175	0.54
Washington	665	1258	0.53
Houston	581	1110	0.52
Denver(T15)	605	1157	0.52
Chicago	592	1161	0.51
Dallas		1145	
Toronto	581	1206	0.48
Miami	544	1142	0.48
Cleveland	544	1166	0.47
Phoenix	545	1169	0.47
Indiana	584	1262	0.46
Sacramento	608	1324	0.46
Orlando	548	1224	0.45
Atlanta		1118	
Charlotte		1192	
L.A. Clippers	585	1343	0.44
Minnesota		1398	
New Jersey	458	1152	0.40

Points-in-the-Paint / Per Game / Points by Team

Team	InPaint	PerGame	PctofTot	TotPts	Games	Tot/Gm
Memphis	4214	51.390	51.422	8195	82	99.939
L.A. Clippers	3734	45.537	46.161	8089	82	98.646
Toronto	3702	45.146	45.569	8124	82	99.073
Sacramento	3696	45.073	45.344	8151	82	99.402
L.A. Lakers	3652	44.537	43.889	8321	82	101.476
Denver	3638	44.366	41.289	8811	82	107.451
Utah	3558	43.390	43.640	8153	82	99.427
Houston	3522	42.951	40.553	8685	82	105.915
Oklahoma City	3502	42.707	40.740	8596	82	104.829
Golden State	3494	42.610	41.217	8477	82	103.378
San Antonio	3472	42.341	40.837	8502	82	103.683
Chicago	3434	41.878	42.463	8087	82	98.622
Phoenix	3430	41.829	39.833	8611	82	105.012
Washington	3410	41.585	42.748	7977	82	97.280
Boston	3400	41.463	42.967	7913	82	96.500
Philadelphia	3390	41.341	41.754	8119	82	99.012
Charlotte	3370	41.098	44.052	7650	82	93.293
New York	3350	40.854	38.356	8734	82	106.512
Detroit	3332	40.634	41.907	7951	82	96.963
Portland	3328	40.585	42.148	7896	82	96.293
Minnesota	3326	40.561	40.130	8288	82	101.073
Cleveland	3310	40.366	42.290	7827	82	95.451
New Jersey	3196	38.976	41.388	7722	82	94.171
Indiana	3154	38.463	38.543	8183	82	99.793
Miami	3114	37.976	37.209	8369	82	102.061
New Orleans	3082	37.585	39.594	7784	82	94.927
Orlando	3054	37.244	37.541	8135	82	99.207
Dallas	3046	37.146	37.056	8220	82	100.244
Atlanta	3028	36.927	38.870	7790	82	95.000
Milwaukee	2926	35.683	38.837	7534	82	91.878
TOTALS	101864	41.408	41.595	244894	2460	99.55

INCLUDES GAMES OF WEDNESDAY, APRIL 13, 2011

Points-in-the-Paint / Per Game / Points by Opponents

Team	InPaint	PerGame	PctofTot	TotPts	Games	Tot/Gm
Orlando	2906	35.439	37.804	7687	82	93.744
Chicago	2968	36.195	39.642	7487	82	91.305
Boston	3032	36.976	40.573	7473	82	91.134
Milwaukee	3078	37.537	40.484	7603	82	92.720
New Orleans	3124	38.098	40.514	7711	82	94.037
Miami	3168	38.634	40.841	7757	82	94.598
Indiana	3196	38.976	38.641	8271	82	100.866
Charlotte	3266	39.829	40.938	7978	82	97.293
L.A. Lakers	3268	39.854	41.790	7820	82	95.366
Portland	3294	40.171	42.388	7771	82	94.768
Utah	3304	40.293	39.793	8303	82	101.256
Memphis	3308	40.341	41.334	8003	82	97.598
Atlanta	3322	40.512	42.281	7857	82	95.817
L.A. Clippers	3360	40.976	40.259	8346	82	101.780
Philadelphia	3362	41.000	42.046	7996	82	97.512
San Antonio	3378	41.195	42.046	8034	82	97.976
Denver	3380	41.220	40.138	8421	82	102.695
New Jersey	3400	41.463		8234	82	100.415
Minnesota	3424	41.756	38.768	8832	82	107.707
Dallas	3446	42.024		7873	82	96.012
Cleveland	3462	42.220		8566	82	104.463
Phoenix	3592	43.805	41.363	8684	82	105.902
Detroit	3604	43.951	43.706	8246	82	100.561
Washington	3614	44.073	42.102	8584	82	104.683
Oklahoma City	3680	44.878	44.418	8285	82	101.037
Golden State	3732	45.512	43.055	8668	82	105.707
Houston	3764	45.902	44.251	8506	82	103.732
New York	3772	46.000	43.506	8670	82	105.732
Sacramento	3772	46.000	43.917	8589	82	104.744
Toronto	3888	47.415	45.005	8639	82	105.354
TOTALS	305592	41.408	41.595	734682	7380	99.550

Fast-Break Points / Per Game / Points by Team

Team	Fast-Brk	PerGame	PctofTot	TotPts	Games	Tot/Gm
Golden State	1542	18.805	18.190	8477	82	103.378
Toronto	1475	17.988	18.156	8124	82	99.073
Philadelphia	1443	17.598	17.773	8119	82	99.012
Memphis	1358	16.561	16.571	8195	82	99.939
Washington	1351	16.476	16.936	7977	82	97.280
Oklahoma City	1325	16.159	15.414	8596	82	104.829
Sacramento	1256	15.317	15.409	8151	82	99.402
San Antonio	1254	15.293	14.749	8502	82	103.683
Houston	1232	15.024	14.185	8685	82	105.915
Dallas	1215	14.817	14.781	8220	82	100.244
L.A. Clippers	1199	14.622	14.823	8089	82	98.646
Atlanta	1170	14.268	15.019	7790	82	95.000
Miami	1167	14.232	13.944	8369	82	102.061
Cleveland	1159	14.134	14.808	7827	82	95.451
Denver	1154	14.073	13.097	8811	82	107.451
Utah	1147	13.988	14.068	8153	82	99.427
Indiana	1137	13.866	13.895	8183	82	99.793
Phoenix	1134	13.829	13.169	8611	82	105.012
Chicago	1108	13.512	13.701	8087	82	98.622
New York	1096	13.366	12.549	8734	82	106.512
Detroit	1076	13.122	13.533	7951	82	96.963
Boston	1027	12.524	12.979	7913	82	96.500
Charlotte	977	11.915	12.771	7650	82	93.293
Minnesota	977	11.915	11.788	8288	82	101.073
L.A. Lakers	948	11.561	11.393	8321	82	101.476
New Jersey	928	11.317	12.018	7722	82	94.171
New Orleans	921	11.232	11.832	7784	82	94.927
Orlando	917	11.183	11.272	8135	82	99.207
Portland	826	10.073	10.461	7896	82	96.293
Milwaukee	824	10.049	10.937	7534	82	91.878
TOTALS	34343	13.961	14.024	244894	2460	99.550

INCLUDES GAMES OF WEDNESDAY, APRIL 13, 2011

Fast-Break Points / Per Game / Points by Opponents

Team	Fast-Brk	PerGame	PctofTot	TotPts	Games	Tot/Gm
Orlando	874	10.659	11.370	7687	82	93.744
Boston	920	11.220	12.311	7473	82	91.134
Portland	936	11.415	12.045	7771	82	94.768
New Orleans	962	11.732	12.476	7711	82	94.037
Milwaukee	991	12.085	13.034	7603	82	92.720
Denver	998	12.171	11.851	8421	82	102.695
Oklahoma City	1011	12.329	12.203	8285	82	101.037
New York	1042	12.707	12.018	8670	82	105.732
Chicago	1066	13.000	14.238	7487	82	91.305
Miami	1068	13.024	13.768	7757	82	94.598
Utah	1071	13.061	12.899	8303	82	101.256
Indiana	1087	13.256	13.142	8271	82	100.866
New Jersey	1092	13.317	13.262	8234	82	100.415
Philadelphia	1093	13.329	13.669	7996	82	97.512
L.A. Lakers	1126	13.732	14.399	7820	82	95.366
Dallas	1142	13.927	14.505	7873	82	96.012
Phoenix	1150	14.024	13.243	8684	82	105.902
San Antonio	1151	14.037	14.327	8034	82	97.976
Atlanta	1160	14.146	14.764	7857	82	95.817
Cleveland	1166	14.220	13.612	8566	82	104.463
L.A. Clippers	1166	14.220	13.971	8346	82	101.780
Charlotte	1170	14.268	14.665	7978	82	97.293
Houston	1202	14.659	14.131	8506	82	103.732
Memphis	1232	15.024	15.394	8003	82	97.598
Detroit	1289	15.720	15.632	8246	82	100.561
Washington	1364	16.634	15.890	8584	82	104.683
Toronto	1369	16.695	15.847	8639	82	105.354
Minnesota	1401	17.085	15.863	8832	82	107.707
Sacramento	1460	17.805	16.998	8589	82	104.744
Golden State	1584	19.317	18.274	8668	82	105.707
TOTALS	103029	13.961	14.024	734682	7380	99.550

Second-Chance Points / Per Game / Points by Team

Team	2ndChance	PerGame	PctofTot	TotPts	Games	Tot/Gm
Minnesota	1325	16.159	15.987	8288	82	101.073
Sacramento	1275	15.549	15.642	8151	82	99.402
Chicago	1233	15.037	15.247	8087	82	98.622
L.A. Lakers	1227	14.963	14.746	8321	82	101.476
Memphis	1206	14.707	14.716	8195	82	99.939
Houston	1172	14.293	13.495	8685	82	105.915
Washington	1169	14.256	14.655	7977	82	97.280
Portland	1158	14.122	14.666	7896	82	96.293
L.A. Clippers	1152	14.049	14.242	8089	82	98.646
Detroit	1136	13.854	14.288	7951	82	96.963
Indiana	1115	13.598	13.626	8183	82	99.793
Oklahoma City	1096	13.366	12.750	8596	82	104.829
Utah	1090	13.293	13.369	8153	82	99.427
Golden State	1075	13.110	12.681	8477	82	103.378
Toronto	1067	13.012	13.134	8124	82	99.073
Cleveland	1063	12.963	13.581	7827	82	95.451
Orlando	1047	12.768	12.870	8135	82	99.207
New Jersey	1043	12.720	13.507	7722	82	94.171
Denver	1038	12.659	11.781	8811	82	107.451
New York	1020	12.439	11.678	8734	82	106.512
Charlotte	1016	12.390	13.281	7650	82	93.293
Phoenix	999	12.183	11.601	8611	82	105.012
Philadelphia	993	12.110	12.231	8119	82	99.012
New Orleans	987	12.037	12.680	7784	82	94.927
Milwaukee	980	11.951	13.008	7534	82	91.878
Miami	972	11.854	11.614	8369	82	102.061
Dallas	947	11.549	11.521	8220	82	100.244
San Antonio	938	11.439	11.033	8502	82	103.683
Atlanta	935	11.402	12.003	7790	82	95.000
Boston	783	9.549	9.895	7913	82	96.500
TOTALS	32257	13.113	13.172	244894	2460	99.550

INCLUDES GAMES OF WEDNESDAY, APRIL 13, 2011

Second-Chance Points / Per Game / Points by Opponents

Team	2ndChance	PerGame	PctofTot	TotPts	Games	Tot/Gm
New Orleans	860	10.488	11.153	7711	82	94.037
Orlando	942	11.488	12.254	7687	82	93.744
Chicago	972	11.854	12.983	7487	82	91.305
Milwaukee	974	11.878	12.811	7603	82	92.720
Philadelphia	1000	12.195	12.506	7996	82	97.512
Boston	1029	12.549	13.770	7473	82	91.134
Dallas	1033	12.598	13.121	7873	82	96.012
Memphis	1041	12.695	13.008	8003	82	97.598
Atlanta	1046	12.756	13.313	7857	82	95.817
Miami	1047	12.768	13.497	7757	82	94.598
Charlotte	1048	12.780	13.136	7978	82	97.293
Sacramento	1052	12.829	12.248	8589	82	104.744
Indiana	1058	12.902	12.792	8271	82	100.866
Utah	1059	12.915	12.754	8303	82	101.256
New Jersey	1067	13.012	12.958	8234	82	100.415
Cleveland	1080	13.171	12.608	8566	82	104.463
L.A. Clippers	1083	13.207	12.976	8346	82	101.780
Denver	1084	13.220	12.873	8421	82	102.695
San Antonio	1085	13.232	13.505	8034	82	97.976
Portland	1091	13.305	14.039	7771	82	94.768
L.A. Lakers	1134	13.829	14.501	7820	82	95.366
Toronto	1141	13.915	13.208	8639	82	105.354
Detroit	1142	13.927	13.849	8246	82	100.561
Washington	1151	14.037	13.409	8584	82	104.683
Phoenix	1153	14.061	13.277	8684	82	105.902
Minnesota	1166	14.220	13.202	8832	82	107.707
Houston	1171	14.280	13.767	8506	82	103.732
Oklahoma City	1177	14.354	14.206	8285	82	101.037
Golden State	1181	14.402	13.625	8668	82	105.707
New York	1190	14.512	13.725	8670	82	105.732
TOTALS	96771	13.113	13.172	734682	7380	99.550

Points off Turnovers / Per Game / Points by Team

Team	Pt-Off-TO	PerGame	PctofTot	TotPts	Games	Tot/Gm
Golden State	1606	19.585	18.945	8477	82	103.378
Memphis	1599	19.500	19.512	8195	82	99.939
New York	1459	17.793	16.705	8734	82	106.512
Portland	1429	17.427	18.098	7896	82	96.293
Houston	1400	17.073	16.120	8685	82	105.915
Sacramento	1394	17.000	17.102	8151	82	99.402
Washington	1393	16.988	17.463	7977	82	97.280
Oklahoma City	1389	16.939	16.159	8596	82	104.829
Milwaukee	1364	16.634	18.105	7534	82	91.878
Detroit	1350	16.463	16.979	7951	82	96.963
Philadelphia	1348	16.439	16.603	8119	82	99.012
New Orleans	1342	16.366	17.240	7784	82	94.927
Minnesota	1339	16.329	16.156	8288	82	101.073
L.A. Clippers	1336	16.293	16.516	8089	82	98.646
Denver	1333	16.256	15.129	8811	82	107.451
Boston	1325	16.159	16.745	7913	82	96.500
Miami	1317	16.061	15.737	8369	82	102.061
Utah	1306	15.927	16.019	8153	82	99.427
Chicago	1305	15.915	16.137	8087	82	98.622
Phoenix	1302	15.878	15.120	8611	82	105.012
San Antonio	1301	15.866	15.302	8502	82	103.683
Toronto	1299	15.841	15.990	8124	82	99.073
Indiana	1261	15.378	15.410	8183	82	99.793
Dallas	1252	15.268	15.231	8220	82	100.244
L.A. Lakers	1247	15.207	14.986	8321	82	101.476
Orlando	1238	15.098	15.218	8135	82	99.207
Charlotte	1213	14.793	15.856	7650	82	93.293
Atlanta	1168	14.244	14.994	7790	82	95.000
Cleveland	1156	14.098	14.769	7827	82	95.451
New Jersey	1095	13.354	14.180	7722	82	94.171
TOTALS	39866	16.206	16.279	244894	2460	99.550

INCLUDES GAMES OF WEDNESDAY, APRIL 13, 2011

Points off Turnovers / Per Game / Points by Opponents

Team	Pt-Off-TO	PerGame	PctofTot	TotPts	Games	Tot/Gm
New Orleans	1194	14.561	15.484	7711	82	94.037
L.A. Lakers	1203	14.671	15.384	7820	82	95.366
Philadelphia	1204	14.683	15.058	7996	82	97.512
Milwaukee	1216	14.829	15.994	7603	82	92.720
Portland	1226	14.951	15.777	7771	82	94.768
Boston	1236	15.073	16.540	7473	82	91.134
Houston	1246	15.195	14.648	8506	82	103.732
Atlanta	1249	15.232	15.897	7857	82	95.817
Memphis	1253	15.280	15.657	8003	82	97.598
San Antonio	1257	15.329	15.646	8034	82	97.976
Dallas	1260	15.366	16.004	7873	82	96.012
Chicago	1262	15.390	16.856	7487	82	91.305
Oklahoma City	1264	15.415	15.256	8285	82	101.037
Miami	1269	15.476	16.359	7757	82	94.598
Denver	1282	15.634	15.224	8421	82	102.695
Cleveland	1299	15.841	15.165	8566	82	104.463
New Jersey	1307	15.939	15.873	8234	82	100.415
New York	1317	16.061	15.190	8670	82	105.732
Detroit	1333	16.256	16.165	8246	82	100.561
Orlando	1354	16.512	17.614	7687	82	93.744
Charlotte	1357	16.549	17.009	7978	82	97.293
Utah	1363	16.622	16.416	8303	82	101.256
Phoenix	1379	16.817	15.880	8684	82	105.902
Indiana	1406	17.146	16.999	8271	82	100.866
Golden State	1440	17.561	16.613	8668	82	105.707
Toronto	1451	17.695	16.796	8639	82	105.354
Washington	1484	18.098	17.288	8584	82	104.683
Sacramento	1551	18.915	18.058	8589	82	104.744
L.A. Clippers	1564	19.073	18.740	8346	82	101.780
Minnesota	1640	20.000	18.569	8832	82	107.707
TOTALS	119598	16.206	16.279	734682	7380	99.550

INCLUDES GAMES OF WEDNESDAY, APRIL 13, 2011

		HOME ATTENI	DANCE		ROAD ATTENDANCE	
TEAM	G	ATT	AVG	G	ATT AVG	
Atlanta Hawks	41	641,596	15,649	41	695,258 16,958	
Boston Celtics	41	763 , 584	18,624	41	777,555 18,965	
Charlotte Bobcats	41	649,694	15,846	41	675,411 16,473	
Chicago Bulls	41	893,462	21,792	41	755,676 18,431	
Cleveland Cavaliers	41	824,595	20,112	41	664,201 16,200	
Dallas Mavericks	41	824,162	20,102	41	682,952 16,657	
Denver Nuggets	41	692,968	16,902	41	708,687 17,285	
Detroit Pistons	41	683,080	16,660	41	686,024 16,732	
Golden State Warriors	41	766,398	18,693	41	699,038 17,050	
Houston Rockets	41	663,839	16,191	41	694,684 16,944	
Indiana Pacers	41	555 , 077	13,538	41	690,605 16,844	
Los Angeles Clippers	41	727,462	17,743	41	722,179 17,614	
Los Angeles Lakers	41	778 , 877	18,997	41	782,589 19,088	
Memphis Grizzlies	41	600 , 687	14,651	41	674,096 16,441	
Miami Heat	41	810,930	19,779	41	797,331 19,447	
Milwaukee Bucks	41	631 , 910	15,412	41	693,384 16,912	
Minnesota Timberwolves	41	624 , 960	15,243	41	692,322 16,886	
New Jersey Nets	41	581 , 378	14,180	41	701,058 17,099	
New Orleans Hornets	41	603,088	14,709	41	704,368 17,180	
New York Knickerbockers	41	808,879	19,729	41	739,822 18,044	
Oklahoma City Thunder	41	744,068	18,148	41	728,751 17,774	
Orlando Magic	41	777 , 852	18,972	41	714,556 17,428	
Philadelphia 76ers	41	604,823	14,752	41	703,394 17,156	
Phoenix Suns	41	720,249	17 , 567	41	715,961 17,462	
Portland Trail Blazers	41	840,924	20,510	41	669,689 16,334	
Sacramento Kings	41	569,496	13,890	41	713,432 17,401	
San Antonio Spurs	41	750 , 879	18,314	41	712,972 17,390	
Toronto Raptors	41	679,208	16,566	41	691,090 16,856	
Utah Jazz	41	799 , 982	19,512	41	710,583 17,331	
Washington Wizards	41			41	704,905 17,193	
National Basketball Associati	.01230	21,302,573	17,319	1230	21,302,573 17,319	
TOTALS	1230	21,302,573	17,319	1230	21,302,573 17,319	

PLAYOFF OPPONENTS

Dallas Mavericks (57-25)



No.	Player	Pos.	Ht.	Wt.	School/Country	Exp.
11	Jose Barea	G	6-0	175	Northeastern	4
3	Rodrigue Beaubois	G	6-2	185	Guadeloupe	1
13	Corey Brewer	G/F	6-9	188	Florida	3
4	Caron Butler	F	6-7	228	Connecticut	8
35	Brian Cardinal	F	6-8	240	Purdue	10
6	Tyson Chandler	С	7-1	235	Dominguez HS (CA)	9
33	Brendan Haywood	С	7-0	263	North Carolina	9
20	Dominique Jones	G	6-5	215	South Florida	R
2	Jason Kidd	G	6-4	210	California	16
28	Ian Mahinmi	С	6-11	230	France	2
0	Shawn Marion	F	6-7	228	UNLV	11
41	Dirk Nowitzki	F	7-0	245	Germany	12
92	DeShawn Stevenson	G	6-5	218	Washington Union HS (CA)	10
16	Peja Stojakovic	F	6-10	229	Serbia	12
31	Jason Terry	G	6-2	180	Arizona	11

Head Coach: Rick Carlisle (Virginia); Assistant Coaches: Terry Stotts (Oklahoma), Dwane Casey (Kentucky), Darrell Armstrong (Fayetteville State), Monte Mathis (Toledo); Assistant Coach and Strength-and-Conditioning Coach: Robert Hackett (Wisconsin); Athletic Trainer: Casey Smith (Arizona State); Assistant Athletic Trainer: Dionne Calhoun (San Diego State).

Series Information

2010-11	All-Time	Playoffs
Overall: 3-1	Overall: 69-75	Overall: 6-5
Home: 1-1	Home: 45-28	Home: 4-2
Road: 2-0	Road: 24-47	Road: 2-3

Through April 13 (57-25)

DALLAS MAVERICKS

2010-2011 REGULAR SEASON STATISTICS

				_ 57	ELD GO	AT 9_	_3.	-POINT	FC	_ 51	ספים ייני	IROWS-	1	REBOUI									
PLAYER	G	35 M	IIN	FG	FGA	PCT	FG	FGA	PCT	FT	FTA	PCT	OFF	DEF	TOT	AST	PF	DQ	STL	то	BLK	PTS	AVG
Nowitzki			04	610	1179	.517	66	168	.393	395	443	.892	50	463	513	190	172	- 2	38	137	47	1681	23.0
Terry	82	10 25	64	492	1091	.451	127	351	.362	182	214	.850	24	129	153	334	140	0	93	167	13	1293	15.8
Butler	29	29 8	67	170	378	.450	28	65	.431	68	88	.773	22	96	118	46	59	0	28	49	8	436	15.0
Marion	80 3	27 22	253	434	834	.520	5	33	.152	126	164	.768	168	383	551	110	144	0	68	130	50	999	12.5
Chandler	74	74 20	59	266	407	.654	0	0		216	295	.732	206	486	692	32	240	4	36	88	80	748	10.1
Barea	81	2 16	69	285	649	.439	66	189	.349	133	157	.847	29	130	159	317	136	1	30	136	1	769	9.5
Stojakovic (TOT)	33	13 6	517	100	227	.441	57	136	.419	23	25	.920	14	61	75	29	24	0	13	17	2	280	8.5
Stojakovic (DAL)	25	13 5	06	79	184	.429	42	105	.400	15	16	.938	14	52	66	22	22	0	11	11	2	215	8.6
Beaubois	28 3	26 4	96	94	223	.422	25	83	.301	23	30	.767	7	45	52	64	76	0	20	47	8	236	8.4
Brewer (TOT)	69 3	24 15	i10	193	488	.395	30	112	.268	136	192	.708	57	118	175	89	159	1	100	87	16	552	8.0
Brewer (DAL)	13	2 1	48	25	51	.490	4	13	.308	15	21	.714	12	11	23	12	25	0	11	10	2	69	5.3
Kidd	80	80 26	53	215	596	.361	133	391	.340	67	77	.870	35	316	351	655	119	0	134	179	29	630	7.9
Stevenson	72	54 11	58	128	330	.388	94	249	.378	33	43	.767	20	86	106	77	71	0	21	44	5	383	5.3
Haywood	72	8 13	31	128	223	.574	0	1	.000	64	177	.362	129	247	376	19	146	0	16	51	74	320	4.4
Mahinmi	56	0 4	88	55	98	.561	0	2	.000	63	82	.768	43	77	120	8	105	2	14	25	15	173	3.1
Cardinal	56	4 6	518	43	100	.430	42	87	.483	17	18	.944	10	49	59	40	82	0	24	17	7	145	2.6
Jones	18	0 1	35	14	45	.311	0	4	.000	14	17	.824	6	19	25	19	7	0	5	10	3	42	2.3
MAVERICKS	82 ·	- 197	05	3069	6463	.475	645	1768	.365	1437	1850	.777	780	2618	3398	1954	1575	7	557	1145	352	8220	100.2
OPPONENTS	82 ·	- 197	05	2996	6656	.450	508	1480	.343	1373	1830	.750	880	2459	3339	1689	1650	16	623	1114	303	7873	96.0
																						TO 053	

		SINC	GLE-0	GAME	с ні	GHS	5			- AVER	AGE PER	GAME			-CAREE	R HIGHS	(C=S	SET, T=	TIED	THIS SE	ASON) -
PLAYER	MIN	REB	AST	ST	то	BL	PTS	MIN	REB	AST	STL	то	BLK	PTS	FG	FGA	FT	FTA	REB	AST	PTS
Nowitzki	42	15	7	3	7	5	42	34.3	7.0	2.6	0.52	1.9	0.64	23.0	17	34	21	22	23	12	53
Terry	40	6	11	5	6	2	30	31.3	1.9	4.1	1.13	2.0	0.16	15.8	16	34	13	17	10	16	46
Butler	39	10	4	3	4	2	30	29.9	4.1	1.6	0.97	1.7	0.28	15.0	15	27	15	17	16	12	40
Marion	38	13	5	4	5	3	25	28.2	6.9	1.4	0.85	1.6	0.63	12.5	16	30	11	13	24	8	44
Chandler	38	18	3	3	5	3	23	27.8	9.4	0.4	0.49	1.2	1.08	10.1	10T	17	14	16T	23	6	27
Barea	36	6	13	2	6	1	29	20.6	2.0	3.9	0.37	1.7	0.01	9.5	11C	21C	8C	10C	10	13C	29C
Stojakovic (TOT)	31	5	5	2	2	1	22	18.7	2.3	0.9	0.39	0.5	0.06	8.5	16	29	14	16	17	7	42
Stojakovic (DAL)	31	5	5	2	2	1	22	20.2	2.6	0.9	0.44	0.4	0.08	8.6							
Beaubois	37	6	6	4	5	2	18	17.7	1.9	2.3	0.71	1.7	0.29	8.4	15	22	4C	5C	8	6C	40
Brewer (TOT)	36	8	6	5	5	3	23	21.9	2.5	1.3	1.45	1.3	0.23	8.0	10	21	10	12	18	6Т	27
Brewer (DAL)	30	6	4	4	4	1	20	11.4	1.8	0.9	0.85	0.8	0.15	5.3							
Kidd	42	10	18	6	6	3	21	33.2	4.4	8.2	1.68	2.2	0.36	7.9	16	36	17	22	19	25	43
Stevenson	35	5	5	3	3	2	24	16.1	1.5	1.1	0.29	0.6	0.07	5.3	13	23	9	11	11	9	33
Haywood	39	19	2	3	3	6	12	18.5	5.2	0.3	0.22	0.7	1.03	4.4	10	16	9	12	20	5	25
Mahinmi	25	13	2	2	3	2	17	8.7	2.1	0.1	0.25	0.4	0.27	3.1	6T	9	8C	12	13C	2C	17C
Cardinal	34	7	3	3	2	1	12	11.0	1.1	0.7	0.43	0.3	0.13	2.6	10	20	12	14	14	7	32
Jones	21	6	3	2	3	2	13	7.5	1.4	1.1	0.28	0.6	0.17	2.3	6C	11C	5C	5C	6C	3C	13C
MAVERICKS	265	54	34	13	21	14	127	240.3	41.4	23.8	6.79	14.0	4.29	100.2	65	128	51	58	76	45	156
OPPONENTS	265	59	28	16	26	9	121	240.3	40.7	20.6	7.60	13.6	3.70	96.0	64	121	49	61	69	46	147

2010-11 DENVER NUGGETS VS. DALLAS MAVERICKS GAME SUMMARIES

	GAME #4: MAVERICKS 102, NUGGETS 101 – Pepsi Center, Denver, CO (11/3/10)										
	1 st	2 nd	3rd	4 th	OT	Final					
DAL	23	27	34	18		102					
DEN	27	25	28	21		101					

NOTABLES: Dallas shot just 1-6 (.167) 3FG in the opening quarter as Denver claimed an early 27-23 lead ... The Nuggets stretched their lead to as many as 10 (41-31) before the Mavs crept back to within two at the half (52-50) ... Dallas scored 34 points on 5-6 (.833) 3FG shooting in the third to take an 84-80 lead into the fourth ... Despite trailing by as many as seven (89-82), the Nuggets fought back to take a late lead (97-93 with 4:37 remaining) ... A Carmelo Anthony 22-foot game-winning jumper at the buzzer rimmed out ... Denver posted 25 assists and just 12 turnovers on the night ... The Nuggets only attempted 12 free throws (9-12) on the night ... Dallas outrebounded Denver 45-39.

GAME-CHANGERS: Carmelo Anthony recorded 20 points and 15 rebounds ... Arron Afflalo added 17 and five rebounds, while Al Harrington notched 16 points and three steals off the bench ... Dirk Nowitzki totaled 35 points and 12 rebounds to lead the Mavs.

	GAME #6: NUGGETS 103, MAVERICKS 92 – American Airlines Center, Dallas, TX (11/6/10)										
	1 st	2 nd	3 rd	4 th	OT	Final					
DEN	26	27	26	24		103					
DAL	24	28	27	13		92					

NOTABLES: Despite 23 points from Jason Terry (14) and Dirk Nowitzki (9) in the first quarter, Denver claimed a 26-24 lead after one ... Dallas erased a 10-point Nuggets lead (43-33) in the final 6:41 of the second to pull to within one at the half (53-52) ... The Nuggets shot 4-6 (.667) 3FG in the third and managed to tie the game at 79 entering the fourth after trailing by as many as six in the third ... Denver held the Mavs to 13 fourth quarter points and forced eight turnovers to steal the road win ... On the night, the Nuggets shot 13-21 (.619) 3FG ... Dallas posted 21 turnovers and 12 assists in the loss.

GAME-CHANGERS: The Nuggets were led by Carmelo Anthony (27 points) and Chauncey Billups (18 points) ... Denver's bench outscored that of Dallas 40-19 with Al Harrington (14 points, eight rebounds and four assists) leading the way in the win ... Dallas was paced by 26 and 23 points from Terry and Nowitzki, respectively.

GAME #54: NUGGETS 121, MAVERICKS 120 – Pepsi Center, Denver, CO (2/10/11)										
	1 st	2 nd	3 rd	4 th	OT	Final				
DAL	19	39	34	28		120				
DEN	33	26	29	33		121				

NOTABLES: The Nuggets jumped on the Mavericks early, outscoring Dallas 33-19 on .500 (12-24) FG shooting while leading by as many as 15 in the first period (31-16) ... After pushing its lead to 18 early in the second (39-21), Denver was outscored 37-20 the rest of the quarter as Dallas pulled to within one at the half (59-58) ... The Mavs shot .619 (13-21) FG in the third and used an 11-0 scoring run to open an 84-77 lead before claiming a 92-88 lead thru three ... Behind 19 points from Arron Afflalo in the fourth (including the game-winning jumper at the buzzer), Denver erased a nine-point deficit in the final 2:09 for the win ... The Nuggets shot .524 (44-84) FG and .484 (15-31) 3FG. **GAME-CHANGERS:** Carmelo Anthony poured in 42 points (17-25 FG, 5-7 3FG), while Chauncey Billups added 30 to go along with Afflalo's 24 ... Dallas' bench outscored the that of the Nuggets 72-12 behind 25 points from Jason Terry and 19 from Shawn Marion.

GAME #78: NUGGETS 104, MAVERICKS 96 – American Airlines Center, Dallas, TX (4/6/11)										
	1 st	2 nd	3rd	4 th	OT	Final				
DEN	23	30	19	32		104				
DAL	17	26	26	27		96				

NOTABLES: Denver rebounded from their loss the night before to beat the Mavericks 104-96 on Wednesday night ... The Nuggets held the Mavericks to 32% in the first quarter and took a six-point lead into the second ... Both teams shot well from the field in the second, with Denver shooting 57% and Dallas shooting 58%, but Denver was able to push their lead to 10 at the break ... The Nuggets then struggled shooting in the third, going 33% from the field and seeing their lead shrink to three ... The game stayed tight, with Dallas pulling even at 94 with 2:51 to play ... Denver then went on a 10-0 run to put the game out of reach.

GAME-CHANGERS: J.R. Smith scored a game-high 23 points, with Kenyon Martin adding 18 and Wilson Chandler putting in 16 ... Nene collected 15 boards to go with nine points ... Shawn Marion posted 21 points and Dirk Nowitzki had 20 for the Mavericks.

L.A. Lakers (57-25)

No.	Player	Pos.	Ht.	Wt.	School/Country	Exp.
15	Ron Artest	F	6-7	260	St. John's	11
9	Matt Barnes	F	6-7	226	UCLA	7
5	Steve Blake	G	6-3	172	Maryland	7
12	Shannon Brown	G	6-4	210	Michigan State	4
24	Kobe Bryant	G	6-6	205	Lower Merion HS (PA)	14
17	Andrew Bynum	С	7-0	285	St. Joseph HS (NJ)	5
45	Derrick Caracter	F	6-9	275	Texas-El Paso	R
3	Devin Ebanks	F	6-9	215	West Virginia	R
2	Derek Fisher	G	6-1	210	Arkansas-Little Rock	14
16	Pau Gasol	F/C	7-0	250	Spain	9
7	Lamar Odom	F	6-10	230	Rhode Island	11
50	Theo Ratliff	С	6-10	235	Wyoming	15
1	Joe Smith	F	6-10	225	Maryland	16
4	Luke Walton	F	6-8	235	Arizona	7

Head Coach: Phil Jackson (North Dakota); Assistant Coaches: Frank Hamblen (Syracuse), Brian Shaw (UC-Santa Barbara), Jim Cleamons (Ohio State), Chuck Person (Auburn); Athletic Trainer: Gary Vitti (Southern Connecticut St, Utah)

Series Information

2010-11	All-Time	Playoffs
Overall: 2-1	Overall: 51-95	Overall: 4-17
Home: 1-1	Home: 32-42	Home: 2-8
Road: 1-0	Road: 19-53	Road: 2-9

LOS ANGELES LAKERS

2010-2011 REGULAR SEASON STATISTICS

			-1	TEL	D GC	ALS-	-3-	POINT	FG	-FR	EE TH	IROWS-	F	EBOUN	IDS								
PLAYER	G GS	MIN	F F	; 1	FGA	PCT	FG	FGA	PCT	FT	FTA	PCT	OFF	DEF	TOT	AST	PF	DQ	STL	то	BLK	PTS	AVG
Bryant	82 82	2779	740) 1	639	.451	115	356	.323	483	583	.828	83	336	419	388	172	ō	99	243	12	2078	25.3
Gasol	82 82	3037	593	3 1	120	.529	1	3	.333	354	430	.823	268	568	836	273	203	2	48	142	130	1541	18.8
Odom	82 35	2639	473	3	893	.530	68	178	.382	166	246	.675	175	535	710	249	200	1	47	139	61	1180	14.4
Bynum	54 47	1500	23	, ,	413	.574	0	0		138	209	.660	170	338	508	73	140	1	19	74	106	612	11.3
Brown	82 0	1568	273	3	643	.425	74	212	.349	92	101	.911	35	122	157	96	124	0	67	75	16	712	8.7
Artest	82 82	2410	263		658	.397	83	233	.356	92	136	.676	100	167	267	175	181	1	124	90	36	697	8.5
Fisher	82 82	2297	20	5 .	529	.389	63	159	.396	83	103	.806	14	138	152	224	192	0	99	70	8	558	6.8
Barnes	53 0	1020	13	. :	279	.470	34	107	.318	60	77	.779	73	155	228	71	127	0	39	58	22	356	6.7
Blake	79 0	1581	11() (306	.359	73	193	.378	26	30	.867	19	137	156	170	99	0	40	73	3	319	4.0
Ebanks	20 0	118	2	-	51	.412	2	5	.400	18	23	.783	15	12	27	2	7	0	4	6	5	62	3.1
Caracter	41 0	215			66	.485	0	0		17	23	.739	19	24	43	7	47	1	4	19	10	81	2.0
Walton	54 0	484			116	.328	8	34	.235	7	10	.700	9	58	67	62	38	0	9	31	4	91	1.7
Smith (TOT)	16 3	69	-		16	.188	0	0		2	2	1.000	3	18	21	4	13	0	0	5	4	8	0.5
Smith (LAL)	12 0	44		2	12	.167	0	0		2	_		2	16	18	3	10	0	0	3	4	6	0.5
Ratliff	10 0	71	-		6	.167	0	0		0	2	.000	6	7	13	3	7	0	2	3	5	2	0.2
LAKERS		19830		-	757			1487		1541		.779				1801		6		1073	422	8321	101.5
OPPONENTS	82 -	19830	3008	6 6	888	.437	558	1668	.335	1246	1628	.765	1002	2399	3401	1827	1700	6	585	1116	372	7820	95.4
	:	SINGL	E-GAI	E H	IGHS	s			AV	ERAGE	PER	GAME -			(CAREEI	R HIGH	s (c	=SET,	T=T]	ED TH	IIS SEA	SON) -
PLAYER			E-GAN			9 PTS	 MIN	REI			PER STL	GAME - TO	BLK	 P1		CAREEI	R HIGH FGA	S (C FT	- /			IIS SEZ AST	SON)- PTS
PLAYER Bryant		REB A		то			 MIN 33.9		B AS	T			BLK 0.15		'S			•	FT				
	MIN	REB A	ST ST	то	BL	PTS		5.1	B AS	T 7 1	STL	то		25.	'S 3	FG	FGA	FT	FT 2	'A F	EB	AST	PTS
Bryant	MIN 1 48	REB A	ST S	TO 8 8 5	BL 1	PTS 42	33.9	5.1	B AS L 4. 2 3.	T 7 1 3 0	STL .21	TO 3.0	0.15	25. 18.	'S 3 8	FG 28	FGA 47	FT 23	FT 2 2	A F	2 EB 16	AST 15	PTS 81
Bryant Gasol	MIN 1 48 52	REB A 12 20	ST S 14 10	TO 8 8 8 5 6	BL 1 5	PTS 42 34	33.9 37.0	5.1 10.2	B AS L 4. 2 3. 7 3.	57 7 1 3 0 0 0	STL .21 .59	TO 3.0 1.7	0.15 1.59	25. 18. 14.	3 8 4	FG 28 17	FGA 47 28	FT 23 15	FT 2 2 2	A F 7	16 22	AST 15 12	PTS 81 44
Bryant Gasol Odom	MIN 1 48 52 55	REB A 12 20 20	ST S 14 10 7	TO 8 8 8 9 6 2 4	BL 1 5 4	PTS 42 34 29	33.9 37.0 32.2	5.1 10.2 8.7 9.4	B AS 1 4. 2 3. 7 3. 4 1. 9 1.	T 7 1 3 0 0 0 4 0	STL .21 .59 .57	TO 3.0 1.7 1.7	0.15 1.59 0.74	25. 18. 14. 11.	3 8 4 3	FG 28 17 13T	FGA 47 28 31	FT 23 15 14	FT 2 2 2 T 1	A F 7 0	22 22	AST 15 12 12	PTS 81 44 34
Bryant Gasol Odom Bynum	MIN 1 48 52 55 39	REB A 12 20 20 23 11 9	ST S 14 10 7 6	TO 8 3 5 6 2 4 3	BL 1 5 4 6	PTS 42 34 29 22	33.9 37.0 32.2 27.8 19.1 29.4	5.1 10.2 8.7 9.4 1.9	B AS 1 4. 2 3. 7 3. 4 1. 9 1. 3 2.	T 7 1 3 0 0 0 4 0 2 0 1 1	STL .21 .59 .57 .35 .82 .51	TO 3.0 1.7 1.7 1.4 0.9 1.1	0.15 1.59 0.74 1.96 0.20 0.44	25. 18. 14. 11. 8.	2 S 3 4 3 7 5	FG 28 17 13T 17 11 15	FGA 47 28 31 24 19 29	FT 23 15 14 8 7 15	FT 2 2 2 T 1 T 2 T 2 T	PA F 27 20 20 1 8 21	22 22 23C 11C 14	AST 15 12 12 6C	PTS 81 44 34 42 27 39
Bryant Gasol Odom Bynum Brown	MIN : 48 52 55 39 31	REB A 12 20 20 23 11	ST S 14 10 7 6 5	TO 8 8 6 9 6 9 4 3 4 3 4 4	BL 1 5 4 6	PTS 42 34 29 22 21 24 19	33.9 37.0 32.2 27.8 19.1	5.1 10.2 8.7 9.4	B AS 1 4. 2 3. 7 3. 1 1. 9 1. 8 2. 9 2.	T 7 1 3 0 0 0 4 0 2 0 1 1 7 1	STL .21 .59 .35 .82 .51 .21	TO 3.0 1.7 1.7 1.4 0.9	0.15 1.59 0.74 1.96 0.20	25. 18. 14. 11. 8.	2 S 3 4 3 7 5	FG 28 17 13T 17 11	FGA 47 28 31 24 19 29 23	FT 23 15 14 8 7	FT 2 2 2 7 1 T 2 1 1 2	PA F 20 20 1 8 21 6	22 22 23C 11C	AST 15 12 12 6C 6	PTS 81 44 34 42 27 39 29
Bryant Gasol Odom Bynum Brown Artest	MIN 1 48 52 55 39 31 48	REB A 12 20 20 23 11 9	ST S 14 10 7 6 2 5 4 7 8 8 6	TO B B C C C C C C C C	BL 1 5 4 6 2 4	PTS 42 34 29 22 21 24	33.9 37.0 32.2 27.8 19.1 29.4 28.0 19.2	5.1 10.2 8.7 9.4 1.9 3.3 1.9 4.3	B AS 1 4. 2 3. 7 3. 1 1. 2 2. 3 2. 3 2. 3 1. 3 2. 3 1.	T 7 1 3 0 0 0 4 0 2 0 1 1 7 1 3 0	STL .21 .59 .57 .35 .82 .51	TO 3.0 1.7 1.7 1.4 0.9 1.1	0.15 1.59 0.74 1.96 0.20 0.44	25. 18. 14. 11. 8. 8. 6.	S 3 4 3 7 5 8	FG 28 17 13T 17 11 15	FGA 47 28 31 24 19 29	FT 23 15 14 8 7 15 13 9	FT 2 2 2 2 7 1 T 1 1	PA F 20 20 1 8 21 6	22 22 23C 11C 14	AST 15 12 12 6C 6 11	PTS 81 44 34 42 27 39 29 36
Bryant Gasol Odom Bynum Brown Artest Fisher	MIN : 48 52 55 39 31 48 46 31 31	REB A 12 20 20 23 11 9 6 14 6	ST S 14 10 7 6 2 5 4 7 4 8 6 7 4 8 4 7 7 4 8 4 7 4 7 4 7 4 7 4 7 4 7 4 7 4 7 4 7 7 7 7 7 7 7 7 7 7 7 7 7	TO 8 5 6 4 4 4 4 4 4 5 5	BL 1 5 4 6 2 4 1 1 1	PTS 42 34 29 22 21 24 19 24 14	33.9 37.0 32.2 27.8 19.1 29.4 28.0	5.1 10.2 8.7 9.4 1.9 3.3 1.9 4.3 2.0	B AS 1 4. 2 3. 7 3. 4 1. 9 1. 10 2. 23 1. 24 2. 25 2. 26 2. 27 3.	T 7 1 3 0 0 0 4 0 2 0 1 1 7 1 3 0 2 0	STL .21 .59 .57 .35 .82 .51 .21 .74 .51	TO 3.0 1.7 1.7 1.4 0.9 1.1 0.9 1.1 0.9	0.15 1.59 0.74 1.96 0.20 0.44 0.10 0.42 0.04	25. 18. 14. 11. 8. 8. 6. 4.	2 S 3 4 3 7 5 8 7 0	FG 28 17 13T 17 11 15 11 13 9	FGA 47 28 31 24 19 29 23 28 20	FT 23 15 14 8 7 15 13 9 12	FT 2 2 2 2 7 1 T 1 1 1	PA F 77 10 11 8 11 6 2 3	EB 16 22 22 23C 11C 14 11 16 10	AST 15 12 12 6C 6 11 13	PTS 81 44 34 42 27 39 29 36 25
Bryant Gasol Odom Bynum Brown Artest Fisher Barnes Blake Ebanks	MIN : 48 52 55 39 31 48 46 31 31 15	REB A 12 20 20 23 11 9 6 14 6 5	ST ST 14 10 7 6 2 5 4 6 2 7 4 8 4 6 2 7 4 8 4 6 2 7 4 8 4 6 2 7 4 8 4 6 2 7 4 8 4 6 2 7 4 8 4 6 7 7 8 8 8 8 7 8 9 8 9 8 9 8 9 8 9 8 9 8	TO 8 8 5 6 4 4 4 4 4 4 5 2 2 2 2	BL 1 5 4 6 2 4 1 1 1 1	PTS 42 34 29 22 21 24 19 24 14 9	33.9 37.0 32.2 27.8 19.1 29.4 28.0 19.2 20.0 5.9	5.1 10.2 8.7 9.4 1.9 3.3 1.9 4.3 2.0 1.4	B AS 1 4. 2 3. 7 3. 4 1. 9 1. 9 2. 9 2. 9 2. 9 2. 9 2. 10 2. 11 0.	7 1 3 0 0 0 4 0 2 0 1 1 7 1 3 0 2 0 1 1 0 0 1 0 2 0 1 0	STL .21 .59 .57 .35 .82 .51 .21 .74 .51 .20	TO 3.0 1.7 1.7 1.4 0.9 1.1 0.9 1.1 0.9 0.3	0.15 1.59 0.74 1.96 0.20 0.44 0.10 0.42 0.04 0.25	25. 18. 14. 11. 8. 6. 6. 4. 3.	rs 3 8 4 3 7 5 8 7 0 1	FG 28 17 13T 17 11 15 11 13 9 4C	FGA 47 28 31 24 19 29 23 28 20 5C	FT 23 15 14 8 7 15 13 9 12 4	FT 2 2 2 2 7 1 T 1 1 1 C	PA F 77 00 00 1 8 1 6 2 3 4 C	EB 16 22 22 23C 11C 14 11 16 10 5C	AST 15 12 12 6C 6 11 13 11 18 1C	PTS 81 44 34 42 27 39 29 36 25 9C
Bryant Gasol Odom Bynum Brown Artest Fisher Barnes Blake	MIN : 48 52 55 39 31 48 46 31 31 15 21	REB A 12 20 20 23 11 9 6 14 6	ST ST 14 10 7 6 2 5 4 7 8 6 2 7 8 6 7 1 2 1	TO 8 8 5 6 4 4 4 4 4 4 5 2 5 5	BL 1 5 4 6 2 4 1 1 1	PTS 42 34 29 22 21 24 19 24 14	33.9 37.0 32.2 27.8 19.1 29.4 28.0 19.2 20.0 5.9 5.2	5.1 10.2 8.7 9.4 1.9 3.3 1.9 4.3 2.0 1.4 1.0	B AS 1 4. 2 3. 7 3. 4 1. 9 1. 9 2. 38 2. 39 2. 39 2. 30 2. 31 1. 90 2. 90 2. 90 2. 91 0. 92 0.	7 1 3 0 0 0 4 0 2 0 1 1 7 1 3 0 2 0 1 1 0 0 1 0 2 0 1 0	STL .21 .59 .57 .35 .82 .51 .21 .74 .51	TO 3.0 1.7 1.7 1.4 0.9 1.1 0.9 1.1 0.9	0.15 1.59 0.74 1.96 0.20 0.44 0.10 0.42 0.04 0.25 0.24	25. 18. 14. 11. 8. 8. 6. 4. 3. 2.	rs 3 8 4 3 7 5 8 7 0 1 0	FG 28 17 13T 17 11 15 11 13 9 4C 5C	FGA 47 28 31 24 19 29 23 28 20 5C 8C	FT 23 15 14 8 7 15 13 9 12 4 6	FT 2 2 2 2 7 1 T 1 1 1 C C	PA F 77 00 00 1 8 1 6 2 3 4 C 6C	EB 16 22 23C 11C 14 11 16 10 5C 5C	AST 15 12 12 6C 6 11 13 11 18	PTS 81 44 34 42 27 39 29 36 25 9C 10C
Bryant Gasol Odom Bynum Brown Artest Fisher Barnes Blake Ebanks Caracter Walton	MIN : 48 52 55 39 31 48 46 31 31 15 21 19	REB A 12 20 20 23 11 9 6 14 6 5 5 4	ST S. 14 10 7 6 2 5 4 7 4 2 1 2 4 2 5 4 2 5 4 2 5 4 5 5 5 5 5 5 5 5 5 5 5 5 5	TO 8 8 6 4 4 4 4 4 4 5 2 5 2 4 5 2 4 5 5 4 5 5 4 5 5 5 5 5 5 5 5 5 5 5 5 5	BL 1 5 4 6 2 4 1 1 1 2 1 1 2 1	PTS 42 34 29 22 21 24 19 24 14 9 10 9	33.9 37.0 32.2 27.8 19.1 29.4 28.0 19.2 20.0 5.9 5.2 9.0	5.1 10.2 8.7 9.4 1.9 3.3 1.9 4.3 2.0 1.4 1.0 1.2	B AS 1 4. 2 3. 7 3. 4 1. 9 1. 9 2. 3 2. 3 1. 9 2. 10 2. 14 0. 15 2. 16 0. 17 0. 18 2. 19 2. 10 0. 12 1.	7 1 3 0 0 0 4 0 2 0 1 1 7 1 3 0 2 0 1 1 3 0 2 0 1 0 2 0 1 0 2 0 1 0	STL .21 .59 .57 .35 .82 .51 .21 .74 .51 .20 .10 .17	TO 3.0 1.7 1.7 1.4 0.9 1.1 0.9 1.1 0.9 0.3 0.5 0.6	0.15 1.59 0.74 1.96 0.20 0.44 0.10 0.42 0.04 0.25 0.24 0.07	25. 18. 14. 11. 8. 8. 6. 4. 3. 2. 1.	rs 3 8 4 3 7 5 8 7 0 1 0 7	FG 28 17 13T 17 11 15 11 13 9 4C 5C 10	FGA 47 28 31 24 19 29 23 28 20 5C 8C 17	FT 23 15 14 8 7 15 13 9 12 4 6 7	FT 2 2 2 T 1 T T 1 1 C C	PA F 7 0 1 8 1 6 2 3 4 C 6 C 9	EB 16 22 23C 11C 14 11 16 10 5C 5C 12	AST 15 12 12 6C 6 11 13 11 18 1C 1C 11	PTS 81 44 34 42 27 39 29 36 25 9C 10C 25
Bryant Gasol Odom Bynum Brown Artest Fisher Barnes Blake Ebanks Caracter Walton Smith (TOT)	MTN : 48 52 39 31 48 46 31 31 15 21 19 10	REB A 12 20 20 23 11 9 6 14 6 5 5 4 4	ST S 14 10 7 4 5 4 6 2 7 4 1 1 1 1 1 1 1 1 1 1 1 1 1	TO 8 8 6 4 4 4 4 4 4 5 2 4 4 5 2 4 4 4 5 2 4 4 4 4 5 5 4 4 4 4 5 5 4 4 4 4 4 5 5 6 6 6 7 6 6 7 6 7 6 7 6 7 7 7 7 7 7 7 7 7 7 7 7 7	BL 1 5 4 6 2 4 1 1 1 2 1 3	PTS 42 34 29 22 21 24 19 24 14 9 10 9 2	33.9 37.0 32.2 27.8 19.1 29.4 28.0 19.2 20.0 5.9 5.2 9.0 4.3	5.1 10.2 8.7 9.2 1.9 3.3 1.9 4.3 2.0 1.4 1.0 1.2 1.3	B AS 2 3. 7 3. 4 1. 9 1. 83 2. 93 1. 93 1. 94 0. 95 2. 96 2. 97 3. 98 1. 99 2. 90 2. 91 0. 92 1. 93 0.	7 1 3 0 0 0 4 0 2 0 1 1 7 1 3 0 2 0 1 1 7 1 3 0 2 0 1 0 2 0 1 0 3 0	STL .21 .59 .57 .35 .82 .51 .21 .74 .51 .20 .10 .17 .00	TO 3.0 1.7 1.7 1.4 0.9 1.1 0.9 1.1 0.9 0.3 0.5 0.6 0.3	0.15 1.59 0.74 1.96 0.20 0.44 0.10 0.42 0.04 0.25 0.24 0.07 0.25	25. 18. 14. 11. 8. 6. 6. 4. 3. 2. 1. 0.	rs 3 8 4 3 7 5 8 7 0 1 0 7 5	FG 28 17 13T 17 11 15 11 13 9 4C 5C	FGA 47 28 31 24 19 29 23 28 20 5C 8C	FT 23 15 14 8 7 15 13 9 12 4 6	FT 2 2 2 T 1 T T 1 1 C C	PA F 77 00 00 1 8 1 6 2 3 4 C 6C	EB 16 22 23C 11C 14 11 16 10 5C 5C	AST 15 12 12 6C 6 11 13 11 18 1C 1C	PTS 81 44 34 42 27 39 29 36 25 9C 10C
Bryant Gasol Odom Bynum Brown Artest Fisher Barnes Blake Ebanks Caracter Walton Smith (TOT) Smith (LAL)	MIN : 48 52 55 39 31 48 46 31 31 15 21 19 10 6	REB A 12 20 20 23 11 9 6 14 6 5 4 4 4 4	ST S 14 10 7 6 2 5 4 6 2 7 4 1 1 1 1 1 1 1 1 1 1 1 1 1	TO 8 5 6 4 4 4 4 4 4 5 2 4 4 4 5 2 4 4 4 5 5 4 4 4 4 5 5 6 4 4 4 4 5 5 6 6 7 1 6 6 7 1 6 6 7 1 6 7 1 6 7 1 6 7 1 6 7 1 6 7 1 6 7 1 1 1 1 1 1 1 1 1 1 1 1 1	BL 1 5 4 6 2 4 1 1 1 2 1 3 3	PTS 42 34 29 22 21 24 19 24 14 9 10 9 2 2	33.9 37.0 32.2 27.8 19.1 29.4 28.0 19.2 20.0 5.9 5.2 9.0 4.3 3.7	5.1 10.2 8.7 9.4 1.9 3.3 1.9 4.3 2.0 1.4 1.0 1.2 1.3 1.5	B AS 1 4. 2 3. 7 3. 4 1. 3 2. 3 2. 3 1. 3 2. 3 1. 0 2. 1 0. 0 0. 0 0. 0 0. 5 0.	7 1 3 0 0 0 4 0 2 0 1 1 7 1 3 0 2 0 1 0 2 0 1 0 2 0 1 0 2 0 1 0 3 0 3 0	STL .21 .59 .57 .35 .82 .51 .21 .74 .51 .20 .10 .17 .00 .00	TO 3.0 1.7 1.7 1.4 0.9 1.1 0.9 1.1 0.9 0.3 0.5 0.6 0.3 0.3	0.15 1.59 0.74 1.96 0.20 0.44 0.10 0.42 0.04 0.25 0.24 0.07 0.25 0.33	25. 18. 14. 11. 8. 6. 6. 4. 3. 2. 1. 0.	S 3 4 3 7 5 8 7 0 1 0 7 5 5 5	FG 28 17 13T 17 11 15 11 13 9 4C 5C 10 16	FGA 47 28 31 24 19 29 23 28 20 5C 8C 17 28	FT 23 15 14 8 7 15 13 9 12 4 6 7 13	FT 2 22 22 T 1 T 2 1 1 C C	PA F 77 10 10 1 8 1 6 2 3 4C 6C 9 5	EB 16 22 23C 11C 14 11 16 10 5C 5C 12 20	AST 15 12 12 6C 6 11 13 11 18 1C 1C 11 6	PTS 81 44 34 42 27 39 29 36 25 9C 10C 25 38
Bryant Gasol Odom Bynum Brown Artest Fisher Barnes Blake Ebanks Caracter Walton Smith (TOT) Smith (LAL) Ratliff	MIN : 48 52 55 39 31 48 46 31 15 21 19 10 0 6 17	REB A 12 20 20 23 11 9 6 14 6 5 5 4 4 4 4 4	ST S 14 10 7 6 2 5 4 1 2 1 2 1 2 1 2 1 2 1 4 2 1 1 1 2 1 1 1 1 1 1 1 1 1 1 1 1 1	TO 8 5 6 4 3 4 4 4 4 5 2 4 4 4 4 5 2 5 4 1 1 2 2 2 2 2 2 4 1 2 2 4 2 2 2 4 2 4	BL 1 5 4 6 2 4 1 1 1 1 2 1 3 3 2	PTS 42 34 29 22 21 24 19 24 14 9 10 9 2 2 2 2	33.9 37.0 32.2 27.8 19.1 29.4 28.0 19.2 20.0 5.9 5.2 9.0 4.3 3.7 7.1	5.1 10.2 8.7 9.4 1.9 4.3 2.0 1.4 1.0 1.4 1.0 1.4 1.0 1.4 1.5 1.3	B AS 1 4 2 3 7 3 4 1 9 2 9 2 9 2 9 2 9 2 9 2 9 2 9 2 9 0 9 0 9 2 9 0 9 0 9 0 9 0 9 0 9 0 9 0 9 0 9 0 9 0 9 0 9 0 9 0	7 1 3 0 0 0 4 0 2 0 1 1 7 1 3 0 2 0 1 0 2 0 1 0 2 0 1 0 3 0 3 0 3 0 3 0	STL .21 .59 .57 .35 .82 .51 .21 .74 .51 .20 .10 .17 .00 .00 .20	TO 3.0 1.7 1.7 1.4 0.9 1.1 0.9 1.1 0.9 0.3 0.5 0.6 0.3 0.3 0.3	0.15 1.59 0.74 1.96 0.20 0.44 0.10 0.42 0.04 0.25 0.24 0.07 0.25 0.33 0.50	25. 18. 14. 11. 8. 8. 6. 6. 4. 3. 2. 1. 0. 0. 0.	S 3 4 3 7 5 8 7 0 1 0 7 5 5 2	FG 28 17 13T 17 11 15 11 13 9 4C 5C 10 16 12	FGA 47 28 31 24 19 29 23 28 20 5C 8C 17 28 18	FT 23 15 14 8 7 15 13 9 12 4 6 7 13 12	FT 2 22 22 T 1 T 2 1 1 1 C C 1	PA F 77 10 10 1 8 1 6 2 3 4 C 6 9 5 4	REB 16 22 22 23C 11C 14 11 16 10 5C 5C 12 20 17	AST 15 12 12 6C 6 11 13 11 18 1C 11 6 5	PTS 81 44 34 42 27 39 29 36 25 9C 10C 25 38 27
Bryant Gasol Odom Bynum Brown Artest Fisher Barnes Blake Ebanks Caracter Walton Smith (TOT) Smith (LAL)	MIN : 48 52 55 39 31 48 46 31 31 15 21 19 10 6	REB A 12 20 20 23 11 9 6 14 6 5 5 4 4 4 4 4 6 1	ST S 14 10 7 6 2 5 4 6 2 7 4 1 1 1 1 1 1 1 1 1 1 1 1 1	TO 8 5 6 4 4 4 4 5 2 4 4 4 5 2 4 4 5 2 4 5 2 4 5 2 4 4 5 2 4 4 5 2 4 4 5 2 4 4 5 2 4 2 2 2 2 3 4 4 4 4 5 6 7 1 2 2	BL 1 5 4 6 2 4 1 1 1 2 1 3 3 2 13	PTS 42 34 29 22 21 24 19 24 14 9 10 9 2 2 2 139 2	33.9 37.0 32.2 27.8 19.1 29.4 28.0 19.2 20.0 5.9 5.2 9.0 4.3 3.7	5.1 10.2 8.7 9.4 1.9 3.3 1.9 4.3 2.0 1.4 1.0 1.4 1.0 1.3 1.5 1.3 44.0	B AS 1 4 2 3 7 3 4 1 3 2 4 1 3 2 3 1 3 2 4 0 0 2 4 0 0 0 2 1 3 0 5 0 3 0 2 2	7 1 3 0 0 0 4 0 2 0 1 1 7 1 3 0 2 0 1 0 2 0 1 0 2 0 1 0 3 0 3 0 3 0 3 0 0 7	STL .21 .59 .57 .35 .82 .51 .21 .74 .51 .20 .10 .17 .00 .00 .20 . 34	TO 3.0 1.7 1.7 1.4 0.9 1.1 0.9 1.1 0.9 0.3 0.5 0.6 0.3 0.3	0.15 1.59 0.74 1.96 0.20 0.44 0.10 0.42 0.04 0.25 0.24 0.07 0.25 0.33	25. 18. 14. 11. 8. 8. 6. 6. 4. 3. 2. 1. 0. 0. 0. 0. 101.	S 3 8 4 3 7 5 8 7 0 1 0 7 5 5 2 5 2 5	FG 28 17 13T 17 11 15 11 13 9 4C 5C 10 16	FGA 47 28 31 24 19 29 23 28 20 5C 8C 17 28	FT 23 15 14 8 7 15 13 9 12 4 6 7 13	FT 2 2 2 2 7 1 7 1 1 1 1 1 2 0 1 1 6 6	PA F 7 0 1 8 1 6 2 3 4 C 6 C 9 5 5 4 C 7 1 8 1 6 2 3 4 C 9 5 5 4 1 8 7 7 7 7 7 7 7 7 7 7 7 7 7 7 7 7 7 7	EB 16 22 23C 11C 14 11 16 10 5C 5C 12 20	AST 15 12 12 6C 6 11 13 11 18 1C 1C 11 6	PTS 81 44 34 42 27 39 29 36 25 9C 10C 25 38

2010-11 DENVER NUGGETS VS. LOS ANGELES LAKERS GAME SUMMARIES

GAME #9: NUGGETS 118, LAKERS 112 – Pepsi Center, Denver, CO (11/11/10)										
	1 st	2 nd	3 rd	4 th	OT	Final				
LAL	26	38	29	19		112				
DEN	24	35	26	33		118				

NOTABLES: Neither team started the game overly hot as Denver outshot the Lakers .370 (10-27) to .364 (8-22) FG, however L.A. took an early 26-24 lead thru one ... Both teams warmed up in the second with a combined 73 points scored as the Lakers claimed a 64-59 halftime lead ... Los Angeles opened the third on a 13-4 scoring run to jump out to a 14-point advantage (77-63) before holding on by eight heading into the fourth (93-85) ... Denver used separate scoring runs of 16-0 and 11-0 in the fourth to solidify the comeback win ... Denver was outrebounded 50-43 but outscored L.A. 54-46 in the paint.

GAME-CHANGERS: Carmelo Anthony fueled the Nuggets late-game surge with 17 of his 32 points coming in the second half ... Nene also pitched in a season-high 18, while Ty Lawson added 17 off the bench ... Kobe Bryant notched 34 points and five assists for the Lakers to go along with the 17 points and 20 rebounds posted by Pau Gasol.

GAME #42: LAKERS 107, NUGGETS 97 – Pepsi Center, Denver, CO (1/21/11)											
	1 st	2 nd	3 rd	4 th	OT	Final					
LAL	22	27	33	25		107					
DEN	25	27	20	25		97					

NOTABLES: Neither team shot the ball very well in the opening period, with Denver shooting .375 (9-24) FG to the Lakers' .391 (9-23) FG while taking an early 25-22 lead ... Things heated up in the second with a combined 25-45 (.556) FG being shot as the Nuggets maintained their three-point advantage heading into the half (52-49) ... Using a 14-5 scoring run late in the third, Los Angeles jumped ahead by 10 entering the fourth quarter (82-72) ... Despite shooting .556 (10-18) FG in the quarter, the closest Denver could get in the fourth was nine (86-77) ... Only 18 turnovers were committed on the night (nine apiece) ... The Lakers outrebounded the Nuggets 47-27 in the win. **GAME-CHANGERS:** The Nuggets were led by Carmelo Anthony (23 points) and Arron Afflalo (22) ... Ty Lawson also added 15 points off the bench in the loss ... Pau Gasol (19 points and 13 boards) and Lamar Odom (18 and 10) both had double-doubles for LA.

	GAME #76: NUGGETS 95, LAKERS 90 – STAPLES Center, Los Angeles, CA (4/3/11)										
	1 st	2 nd	3 rd	4 th	OT	Final					
DEN	21	19	29	26		95					
LAL	20	27	22	21		90					

NOTABLES: Denver has now won six straight games overall and finished their season-series with the Lakers with a 2-1 advantage ... Both teams struggled from the floor in the first quarter, with the Lakers shooting 36% and the Nuggets shooting 35% ... The Lakers went on a run late in the second quarter to take a seven-point lead into the break ... The Nuggets shot 65% from the field in the third quarter while outscoring the Lakers 29-22 to even the score heading into the fourth ... Denver continued their hot shooting, going 56% in the fourth compared to 43% for the Lakers ... Denver held a three-point lead with 11.3 seconds to go when Kenyon Martin tipped in a missed Nene free throw to seal the game.

GAME-CHANGERS: Danillo Gallinari led the Nuggets with 22 points, while Kenyon Martin added 18 points and eight rebounds ... Raymond Felton put in 16 points five rebounds and four assists ... Kobe Bryant led all scorers with 28 points.

Memphis Grizzlies (46-36)



No.	Player	Pos.	Ht.	Wt.	School/Country	Exp.
9	Tony Allen	G	6-4	213	Oklahoma State	6
00	Darrell Arthur	F	6-9	235	Kansas	2
31	Shane Battier	F	6-8	220	Duke	9
11	Mike Conley	G	6-1	185	Ohio State	3
33	Marc Gasol	С	7-1	265	Spain	2
22	Rudy Gay	F	6-8	230	Connecticut	4
15	Hamed Haddadi	С	7-2	265	Iran	2
13	Xavier Henry	G	6-6	220	Kansas	R
32	O.J. Mayo	G	6-4	210	USC	2
44	Leon Powe	F	6-8	240	California	4
50	Zach Randolph	F	6-9	260	Michigan State	9
5	Ishmael Smith	G	6-0	175	Wake Forest	R
21	Greivis Vasquez	G	6-6	211	Maryland	R
3	Jason Williams	G	6-1	180	Florida	1
4	Sam Young	F	6-6	220	Pittsburgh	1

Head Coach: Lionel Hollins (Arizona State); Assistant Coaches: Johnny Davis (Dayton), Henry Bibby (UCLA) David Joerger (Moorhead State), Barry Hecker (Frostburg State), Damon Stoudamire (Arizona); Athletic Trainer: Drew Graham (Ohio State); Assistant Athletic Trainer: Jim Scholler (Michigan).

Series Information

Overall: 2-1 Overall: 43-18 Overall: 0-0 Home: 2-0 Home: 28-3 Home: 0-0 Road: 0-1 Road: 15-15 Road: 0-0 Through April 13 (46-36) Extension of the second state of the second sta			2	2010-2	11				All-Ti	me			Pla	yoff	S					
Road: 0-1 Road: 15-15 Road: 0-0 Through April 13 (46-36) MEMPHIG GRIZELLES ZOID-2011 REGULAS BERSON STATISTICS Context of the conte			Ov	erall	: 2-1			0	verall:	43-18										
Through April 13 (46-36) MEMPHIS GRIZZLIES 2010-2011 REGULAS SEASON STATISTICS Through April 15 (46-36)			H	ome:	2-0			H	Iome: 2	28-3			Hon	ne: 0	-0					
PIELD COALS- -3-POINT FG -FREE THROMS- REBOUNDS PLAYER G GS MIN FG FG FG FC FT			R	oad:	0-1			R	load: 1	5-15			Roa	.d: 0	-0					
PLARE G GS MIN FC FC FC FT FC FC FC	Through April 13	(46-36)					I	MEMPH	IIS GRIZZ	LIES			:	2010-2	2011	REGUL	AR SE	EASON	STATIS	STICS
Bandolph 75 74 2724 598 128 503 8 43 166 300 396 .788 26 588 914 163 175 0 63 151 25 1504 201 Conley 81 81 212 243 953 .444 80 217 .369 184 127 .733 25 154 155 127 1 44 166 162 274 164 156 202 247 .738 154 155 127 14 136 135 127 17 168 164																				
Gay 54 54 2152 409 869 .471 57 144 .396 194 241 .605 82 254 336 153 131 2 91 135 58 1069 19.8 Conley 81 81 2586 364 691 .527 3 7 .429 20 294 .748 157 547 528 152 0 144 176 18 107 13.7.7 Garol 81 81 2586 364 691 .527 3 7 .429 20 294 .748 157 154 155 547 528 152 0 144 176 18 (107 13.7.7 Garol 81 81 2586 364 691 .527 3 7 .429 20 294 .748 157 152 27 342 51 228 44 52 88 64 729 91. Arthur 80 9 1609 310 624 .437 0 6 6 .000 109 134 .813 15 227 342 51 228 44 52 88 64 729 91. Allen 72 31 194 251 29 492 .510 4 23 .174 137 182 .753 70 123 193 104 161 0 129 86 44 643 8.9 Battier (TOT) 82 59 2375 229 509 .450 102 267 .382 64 93 .688 91 28 373 185 158 1 69 79 81 624 7.6 Battier (TOT) 84 6 1577 233 494 .472 17 50 .340 89 116 .767 40 147 187 71 120 0 68 61 61 20 12 4 158 5.3 Powe (MEM) 16 0 141 30 60 .500 0 2 .000 40 72 .556 24 39 63 7 44 0 10 12 4 4 158 5.3 Powe (MEM) 16 0 141 30 60 .500 0 2 .000 40 72 .556 24 39 7 18 48 0 11 3 3 165 4.3 Powe (MEM) 16 0 141 30 80 55 137 0 1 .000 15 23 .662 59 9 28 7 18 48 0 11 3 3 165 4.3 Vasquez 70 1 860 395 233 .408 25 86 .211 34 44 .773 12 61 73 151 88 0 12 24 70 4 249 3.6 Smith (MEM) 15 0 113 113 2 .344 0 2 .000 5 11 .455 1 4 46 8 5 29 0 2 2 11 13 7 2.4 Smith (TOT) 43 3 442 43 115 .374 3 10 .300 12 22 .571 74 0 47 79 37 0 18 34 2 101 2.3 Smith (MEM) 15 0 113 113 2 .344 0 2 .000 5 11 .455 1 4 45 51 11 0 5 8 71 11 45 54 2.0 Williams (TOT) 27 0 295 22 67 .328 10 38 .523 0 0 0 0 8 8 28 20 0 3 7 7 1 184 54 2.0 Williams (TOT) 43 3 442 43 115 .374 3 10 .309 926 .334 148 1981 .700 79 291 3361 1651 1705 8 71 11 45 441 8195 99.9 OFFOREMEN 12 0 124 9 2.500 6601 .471 309 926 .334 148 1981 .700 972 291 3361 1651 1705 8 71 11 45 44 18195 99.9 OFFOREMEN 82 - 19860 297 6469 .457 557 1592 .384 184 1981 .700 792 391 361 1651 1705 8 77 18 2 .20 87 7 Milliams (TOT) 43 7 4 5 2 9 0 0 3 5 .52 7 .02 0 0 0 0 0 8 8 28 20 0 11 18 8 .03 7 .2 4 .0 14 .2 10 12 .2 10 11 1 4 .1 4 195 99.9 OFFOREMEN 12 7 7 4 5 7 5 5 2 6 3 3 5 5 1 6 2 .2 1 .0 1 1 0 .3 1 1 .2 1 .0 1 1 .4 1 0 0 2 .2 1 .0 1 1 .2																				
Conley B1 B1 287 2472 953 444 80 0217 .369 1B1 247 .738 12 215 247 528 1B2 01 144 176 18 1107 13.7 Gasol B1 B1 2586 364 691 .527 3 7.489 220 294 17.474 154 155 569 20 20 24 154 155 155 569 20 127 14 146 136 951 11.3 Maryo 71 17 1669 304 747 .407 96 244 .370 6 001 09 134 .138 115 27 227 342 53 228 45 228 45 28 86 37 29 9.1 Allen 72 3 1494 251 492 150 .425 010 267 .382 64 93 .688 90 28 28 .01 15 158 1 16 0 127 750 .346 89 .05 168 1 .07 120 0 66 61 23 772 9.3 .01 15 5.0 .05 702 7.3 .01 15 5.0 .02 70 44 .01 0 .02 12 4 .03 7 1 18 3.5 .03 7 1 18 71 187 71 187 71 180 31 71 180 31 71 187 71 187 71 120 0 .06 61 23 77 7.3 .01 18 33 02 2.0 .01 18 33 02 2.0 .01 18 3 0 2 27 0 4 4 4 0 10 10 12 24 158 5.3 .02 70 4 4 4 1.4 16 18 0 11 1.3 71 4.3 .03 7 1 18 48 0.1 11 13 13 0.1 168 30 .5 0 0 2 2 .00 0 0 0 2 2 .00 28 46 6.09 8 17 72 17 187 71 187 71 120 0 6 68 0 12 .00 18 14.3 .01 18 3 0 2 27 0 4 4 4 4 0 10 10 12 2 .0 0 0 2 0 12 .00 0 0 0 12 .00 12 .00 18 14 0 10 11 13 0 70 12 .0 0 0 12 .0 0 0 12 .0 0 13 18 0 0 0 12 .0 0 0 12 .0 0 13 .0 0 10 18 14 0 0 0 12 .0 0						÷														
Gasol ¹ 81 & 81 & 2586 & 364 & 691 & .527 & .3 7 . 429 20 294 .748 154 415 569 200 265 2 74 146 136 951 11.7 Mayo 71 & 71 & 716 9 304 624 .497 0 6 6 .000 109 134 .813 175 6 35 135 170 145 161 0 129 86 44 643 8.9 Arthur 80 9 1609 310 624 .497 0 6 6 .000 109 134 .813 175 227 342 53 228 4 52 88 63 729 9.1 Allen 72 31 194 251 62 23 50 247 .382 64 93 .688 90 283 373 165 158 1 69 79 81 624 7.6 Battier (MOT) 82 59 2375 229 509 .450 102 267 .382 64 93 .688 90 16 .767 92 32 10 0 68 61 61 0 10 12 4 7.6 Battier (MOT) 32 657 43 101 .426 14 22 .331 5 17 .882 30 60 92 32 31 0 166 16 10 0 12 4 158 5.3 Powe (MEM) 16 0 141 30 60 .500 0 2 .000 40 72 .556 24 39 63 7 74 40 0 12 4 4 158 5.5 Henry 38 16 527 65 160 .406 2 1 7 .118 33 52 .625 9 28 7 18 48 0 11 1 3 3 165 4.3 Vasquez 70 1 860 355 .517 0 1 .000 15 23 .662 24 46 68 5 29 0 0 2 11 1 3 3 75 2.4 Smith (MCM) 150 13 11 3 2 .344 0 2 .000 5 11 .455 1 4 4 5 151 1 0 5 8 0 22 7 0 4 249 3.6 Smith (MCM) 150 13 11 3 2 .344 0 2 .000 5 11 .455 1 4 4 5 51 1 0 5 28 8 0 11 18 8 1.54 2.0 Williams (TOT) 27 0 295 22 67 .328 10 3 36 .263 0 0 0 8 8 28 2 0 3 7 1 8 8 71 145 441 8199 99.9 OPROWENTS 82 - 19860 297 6489 .457 571592 .334 148 1981 .770 79 230 361 1691 1705 8 71 1 145 441 8199 99.9 GRIZZLIES 82 - 19860 296 6401 .471 309 926 .334 1485 1981 .700 79 2391 361 1691 1705 8 71 1 145 441 8199 99.9 <t< td=""><td>-</td><td></td><td></td><td></td><td></td><td></td><td></td><td></td><td></td><td></td><td></td><td></td><td></td><td></td><td></td><td></td><td></td><td></td><td></td><td></td></t<>	-																			
Mayo 71 17 186 30 74 407 96 264 .364 99 131 .756 35 135 170 145 127 0 73 99 26 803 11.3 Allen 72 31 1494 251 442 .510 4 23 .174 137 182 .753 70 123 193 104 161 0 129 66 44 643 89 933 353 135 174 137 182 .753 70 123 104 166 10 115 50 73 74 70 16 70 73 74 70 163 74 70 16 73 79 24 73 71 17 180 73 74 70 16 73 70 16 73 71 10 10 10 102 74 71 120 10 10 10 10 10 10 10 10 103 10 10	-																			
Arthur 80 9 160 310 62 .000 109 134 .81 115 227 342 53 228 4 52 88 63 729 9.1 Battier (TOT) 82 59 237 229 559 .450 102 227 .382 64 93 .688 90 223 33 10 146 10 115 5.0 Young 78 46 157 23 101 .426 14 22 .33 15 17.8 74 0 16 16 10 115 5.7 Powe (MBM) 16 0 144 30 60 .500 0 2 .000 28 46 60 8 17 25 5 24 0 3 165 4.33 165 4.33 165 4.33 165 4.33 165 4.33 165 4.33 165 4.40 3 165 4.33 165 4.33 165 4.33 165 1.3 <							· ·													
Allen 72 31 149 251 193 104 161 0 129 86 44 643 8.9 Battler (MEM) 23 0 557 43 101 .426 14 42 .333 15 17 .882 22 60 92 32 31 0 16 16 16 10 12 7.3 Powe (MCD) 30 3 285 59 119 .496 0 2 .000 46 6.09 8 17 25 5 24 0 10 12 4 15 5 Powe (MEM) 16 0 141 30 60 92 28 37 18 48 0 11 13 3 16 5.5 Henry 38 16 527 65 16 0.00 1 0.00 15 23 363 3 16 17 18 3 20 11 13 3 10 30 12 11 10 1																				
Battier (TOT) 82 59 2375 22 59 2373 185 185 1 69 79 81 624 7.6 Dattier (WEM) 23 557 43 101 426 14 42 17 50 330 157 682 32 60 92 23 31 16 16 10 15 5.0 Young 78 46 1577 233 194 446 0 2 000 28 46 609 81 17 18 37 18 48 10 10 12 4 15 5.5 24 0 13 7 1 85 5.5 13 15 83 0 22 70 4 44 5 29 22 70 4 44 5 15 11 3 35 2.6 35 11 45 15 11 0 5 8 0 27 13 75 2.6 2.4 46 47 13 15 <t< td=""><td></td><td></td><td></td><td></td><td></td><td>-</td><td>· ·</td><td></td><td></td><td></td><td></td><td></td><td></td><td></td><td></td><td></td><td></td><td></td><td></td><td></td></t<>						-	· ·													
Batteir (MEM) 23 0 557 43 101 .426 14 42 .333 15 17 .822 32 60 92 32 31 0 16 16 16 16 16 16 17 17 12 0 16 16 12 357 7.3 Powe (TOT) 30 3 328 59 119 .496 0 2 .000 16 16 10 12 4 158 5.3 Powe (MEM) 38 16 527 65 160 .000 12 .000 13 23 .01 11 13 3 168 5.3 Maddadi 31 0 150 17 40 42 18 10 58 0 11 15 17 100 15 15 11 0 28 29 0 2 11 13 50 100 13 12 13 13 15 17 40 47 79 37 10 1																				
Young 78 46 157 23 494 .472 17 50 .30 89 116 .767 40 147 187 71 120 0 68 61 12 3 55 7.3 Powe (MEM) 16 0 141 30 66 .500 0 2 .000 48 66 69 8 17 25 5 24 0 10 12 41 85 5.5 Henry 38 16 527 65 .28 37 18 48 0 11 13 3 165 4.3 Wasquez 70 1 866 .291 34 44 .773 12 61 77 73 0 18 44 .249 .652 24 44 68 5 29 0 2 10 33 .263 0 0 0 8 8 28 0 0 11 12 .11 54 .20 13 14 <	Battier (TOT)															69				
Powe (TOT) 30 3 328 59 119 .496 0 2 .000 40 72 .556 24 39 63 7 44 0 10 12 4 158 5.5 Henry 38 16 527 65 160 .406 2 1.7 .118 33 52 .652 .265 9 2.8 37 1.8 4.8 0 11 1.3 3 1.65 4.3 Maddadi 31 0 1.68 30 58 .517 0 1 .400 1.5 .21 .551 7 4.0 47 79 .37 0 1.8 .24 .0 .21 .1.8 .33 .21 .1.8 .34 .22 .0 .21 .1.8 .23 .21 .21 .21 .24 .24 .24 .24 .24 .24 .24 .24 .24 .24 <td< td=""><td>Battier (MEM)</td><td></td><td></td><td></td><td></td><td></td><td></td><td></td><td></td><td></td><td></td><td></td><td></td><td></td><td>-</td><td></td><td></td><td></td><td></td><td></td></td<>	Battier (MEM)														-					
Decenver 16 0 1 30 60 500 0 2 .000 28 46 609 8 17 25 5 24 0 3 7 1 88 5.5 Hanry 18 65 16 50 16 50 26 20 70 1 13 3 165 44 44 773 151 83 0 22 70 4 249 3.6 Baddadi 31 0 168 30 55 .517 0 1 .000 15 23 .552 24 44 68 5 29 0 2 11 13 14 24 101 2.3 Smith (YOT) 15 0 133 15 .200 0 0 0 8 8 28 2 0 3 7 1 21 1 1 13 13	Young	78 46 157	233	494	.472	17		.340	89 116	.767	40	147 187	7 71	120	0	68	61	23	572	7.3
Henry 38 16 527 65 160 .406 2 17 .118 33 42 .637 12 83 11 13 3 165 4.3 Haddadi 31 0 168 30 58 .517 0 1 .000 15 23 .652 24 44 68 5 29 0 2 11 13 75 2.4 Smith (MEM) 15 0 11 .31 .32 .344 0 .300 12 21 .571 7 40 47 79 37 0 18 34 2 10 2.3 .300 12 21 .571 7 40 47 79 37 0 18 34 42 10 12.4 34 44 13 3 165 10 11 45 15 10 12.4 48 42 10 12.4 44 8195 99 99 99 91 21.1 13 16 14 16	Powe (TOT)	30 3 328	59	119	.496	0		.000	40 72	.556	24			44	0	10		4	158	
Vasquez 70 1 860 95 233 .408 25 86 .291 34 4.73 12 61 73 151 83 0 22 70 4 249 3.6 Haddadi 31 0 168 30 58 .517 0 1 .000 15 23 .652 24 44 68 5 29 0 2 111 13 75 2.4 Smith (MEM) 15 0 113 11 32 .344 0 2 .000 5 1 4 5 15 11 0 5 8 0 27 1.8 Williams (MEM) 11 0 124 9 29 .310 3 15 .200 0 0 8 8 28 2 0 3 7 1 145 148 199 .905 2387 329 174 14 18 189 .999 .900 2387 3292 174 14 <td< td=""><td>Powe (MEM)</td><td>16 0 141</td><td>. 30</td><td>60</td><td>.500</td><td>0</td><td>2.</td><td>.000</td><td>28 46</td><td>.609</td><td>8</td><td>17 25</td><td>5 5</td><td>24</td><td>0</td><td>3</td><td>7</td><td>1</td><td>88</td><td>5.5</td></td<>	Powe (MEM)	16 0 141	. 30	60	.500	0	2.	.000	28 46	.609	8	17 25	5 5	24	0	3	7	1	88	5.5
Haddadi 31 0 168 30 58 517 0 1 .000 15 23 .652 24 44 68 5 29 0 2 11 13 75 2.4 Smith (TOT) 43 3 442 43 115 .374 3 10 .300 12 21 .571 7 40 47 79 37 0 18 34 2 101 2.3 Smith (NEM) 15 0 13 3 42 .344 0 2 .000 5 11 .455 11 4 5 11 15 2.0 0 3 27 30 52 8 0 11 18 1 54 2.0 0 0 0 8 8 2 0 3 7 1 114 14 18 11 13 7 1 14 12 1 13 7 1 14 14 14 14 18 <	Henry	38 16 52	65	160	.406	2	17 .	.118	33 52	.635	9	28 37	7 18	48	0	11	13	3	165	4.3
Snith (TOT) 43 3 442 43 115	Vasquez	70 1 860	95	233	.408	25	86.	.291	34 44	.773	12	61 73	3 151	83	0	22	70	4	249	3.6
Smith (MEM) 15 0 11 31 11 32 .344 0 2 .000 5 11 .455 1 4 5 15 11 0 5 8 0 27 1.8 Williams (NEM) 10 124 9 29 .310 3 15 .200 0 3 27 30 52 8 0 1.1 1.8 1 54 2.0 WILLiams (NEM) 10 124 9 29 .310 3 15 .200 0 0 8 8 2 0 3 7 1 21 1.9 GREX 19800 2967 6489 .57 1597 1992 .369 1802 298 320 1724 174 114 5 87 71 1145 84 837 71 1145 71 1145 71 1145 71 1145 71 113 13 13 13 13 13 13 13 13 </td <td>Haddadi</td> <td>31 0 168</td> <td>30</td> <td>58</td> <td>.517</td> <td>0</td> <td>1.</td> <td>.000</td> <td>15 23</td> <td>.652</td> <td>24</td> <td>44 68</td> <td>3 5</td> <td>29</td> <td>0</td> <td>2</td> <td>11</td> <td>13</td> <td>75</td> <td>2.4</td>	Haddadi	31 0 168	30	58	.517	0	1.	.000	15 23	.652	24	44 68	3 5	29	0	2	11	13	75	2.4
Sinth (MEM) 15 0 13 11 32 3.34 0 2 .000 5 1 4.55 1 4.55 15 11 0 5 8 0 2.7 1.8 Williams (MEM) 1 0 1.24 9 2.29 3.10 3 15 2.00 0 3 2.7 3.0 5.2 8 0 1.1 1.8 1 5.4 2.0 WILLiams (MEM) 10 0 0.6 6601 .471 309 926 .334 1486 1981 .750 970 2391 3361 161 170 8 771 1.145 441 8195 9.9 9.9 OPPONENTS 82 - 19880 3206 6483 .57 57 57 58 57 77 1.145 74 44 8.3 771 1.145 74 75 75 77 1.15 2.7 77 1.13 13 13 73 7 7 7 7 75 6	Smith (TOT)	43 3 442	43	115	.374	3	10 .	.300	12 21	.571	7	40 47	7 79	37	0	18	34	2	101	2.3
Williams (TOT) 27 0 29 22 67 .328 10 38 .263 0 0 3 27 30 52 8 0 11 18 1 54 2.0 Williams (MEM) 11 0 124 9 29 .310 3 15 .200 0 0 3 27 30 52 8 0 11 18 1 54 2.0 GRIZZLES 82 - 1980 290 6601 .437 30 152 .361 1691 170 16 71 1145 441 8195 99.9 97 CREAR MIN REB AST ST 1682 170 16 74 76 3 27 10 13 18 1 54 2.0 2 8 20 237 3292 1724 175 11 18 15 28 13 13 13 13 13 13 13 13 13 11		15 0 113	11	32	.344	0			5 11		1	4 5	5 15	11	0	5	8	0	27	
Williams (MEM) 11 0 124 9 29 .310 3 15 .200 0 0 0 8 8 28 2 0 3 7 1 21 1.9 GR ZZLIES 82 - 19880<3200 6801 .471<309 926 .334 1486 1981 .750 970 2391 3361 1691 1705 8 771 1145 441 8195 99.9 9 OPPORENTS 82 - 19880<267 648 .457 587 152 .369 1482 1984 .761 905 2387 2321 174 175 87 76 970 2391 3361 1691 175 88 77 1115 141 815 200 97.9 3361 1691 175 87 76 970 2391 3361 1691 175 76 77 175 77 175 77 175 175 970 2391 2301 11 17 13 11																				
GRIZZLIES 82 - 19880 3200 6801 .471 309 926 .334 1486 1981 .750 970 2391 3361 1691 1705 8 771 1145 441 8195 99.9 GRIZZLIES B2 - 19880 2967 6489 .457 587 1592 .369 1482 1948 .761 970 2391 3361 1691 1705 8 771 1145 441 8195 99.9 PLAYER MIN REB AST ST TO BL PTS MIN REB AST ST TO BL PTS MIN REB AST ST TO BLW PTS FG FG FG FT FT FT REB AST C1 433 77.0 11.0 1.5 2.8 1.1 1.3 1.3 7.7 41 1.5 2.8 1.1 1.3 1.3 7.7 41 1.5 2.8 1.6 1.0 1.5 2.8 1.1 1.3 1.3 7.7 41 1.5 2.8 3.1 1.4 1.4 1.6 1.1 1.3 1.3 7.7 41 1.4 1.5 2.8 1.1 1.3 1.3 7.7 41 1.7 3.0 1.6 1.1 1.1 1.1 1.1<									0 0		0							1		
OPPONENTS 82 - 1980 2967 648 .457 587 1592 .369 1482 1948 .761 905 2387 3292 1724 1754 12 613 1367 505 8003 97.6	()									.750	970						1145	441		
PLAYER MIN REB AST STL TO BLK PTS FG FG FG FG FT FT FT REB AST PTS Randolph 47 21 7 4 6 3 35 36.3 12.2 2.2 0.84 2.0 0.33 20.1 17 40 15 20 25 8 43 Gay 52 11 7 6 2 28 35.5 3.0 6.5 1.78 2.2 0.21 1.7 14 21 10 12T 10 14C 31 Gasol 47 16 7 4 5 5 26 31.9 7.0 2.5 0.91 1.8 1.68 11.7 13 18 11 14 16 16 0.4 2.2 2.2 2.2 10.0 10T 16 10 30 Mayo 51 7 4		82 - 19880	2967	6489							905				12			505	8003	97.6
PLAYER MIN REB AST STL TO BLK PTS FG FG FG FG FT FT FT REB AST PTS Randolph 47 21 7 4 6 3 35 36.3 12.2 2.2 0.84 2.0 0.33 20.1 17 40 15 20 25 8 43 Gay 52 11 7 6 2 28 35.5 3.0 6.5 1.78 2.2 0.21 1.7 14 21 10 12T 10 14C 31 Gasol 47 16 7 4 5 5 26 31.9 7.0 2.5 0.91 1.8 1.68 11.7 13 18 11 14 16 16 0.4 2.2 2.2 2.2 10.0 10T 16 10 30 Mayo 51 7 4		STNCI	E-CAME	UTCUS				7375		CAME -			CADEE			-955		ידה הים	TC CF7	SON) -
Randolph 47 21 7 4 6 3 35 36.3 12.2 2.2 0.84 2.0 0.33 20.1 17 40 15 20 25 8 43 Gay 52 11 7 5 6 6 35 39.9 6.2 2.8 1.07 19.8 15 28 11 13 13 7C 41 Conley 47 7 14 7 6 2 28 35.5 3.0 6.5 1.78 2.2 0.22 1.37 14 21 10 12T 10 14C 31 Gasol 47 7 4 5 2 29 2.3 2.4 2.0 1.03 1.4 0.37 11.3 17 25 10 10T 16 10 40 Arthur 36 11 4 5 4 19 29.0 4.5 2.3 0.84 1.0 0.79 9.1 17T 11 14C 16 10 40	ד אעדים					MTN	סדם				שזפ				•	,				•
Gay 52 11 7 5 6 6 35 39.9 6.2 2.8 1.69 2.5 1.07 19.8 15 28 11 13 13 7C 41 Conley 47 7 14 7 6 2 28 35.5 3.0 6.5 1.78 2.2 0.22 13.7 14 21 10 12T 10 14C 31 Gasol 47 7 14 5 2.6 31.9 7.0 2.5 0.91 1.8 1.68 11.7 13 18 11 14 16T 10 40 Mayo 51 7 4 5 5 26 31.9 7.0 2.5 0.91 1.8 1.68 11.7 13 18 11 14 16 10 40 40 41 64 3 27 2.4 2.0 1.3 1.4 0.79 9.1 9C 19C 10C 15 40 24 24 24 24 21.0																				
Conley 47 7 14 7 6 2 28 3.5 3.0 6.5 1.78 2.2 0.22 13.7 14 12 110 127 10 147 14 31 Gasol 47 16 7 4 5 5 26 31.9 7.0 2.5 0.91 1.8 1.68 11.7 13 18 11 14 16T 10 30 Mayo 51 7 7 4 5 2 29 26.3 2.4 2.0 1.03 1.4 0.37 11.3 17 13 18 11 14 16T 10 30 Mayo 51 7 7 4 5 2 29 26.3 0.41 1.79 1.2 0.61 8.9 11 17T 11 14C 11C 7 30 Battier (TOT) 46 13 7 4 5 4 19 29.0 4.5 2.3 0.84 1.0 0.99 7.6 12	*																			
Gasol 47 16 7 4 5 5 26 31.9 7.0 2.5 0.91 1.8 1.68 11.7 13 18 11 14 16T 10 30 Mayo 51 7 7 4 5 2 29 26.3 2.4 2.0 1.03 1.4 0.37 11.3 17 25 10 10T 16 10 40 Arthur 36 11 4 3 4 24 20.1 4.3 0.7 0.65 1.1 0.79 9.1 9C 19C 9C 10C 15 4C 24C Allen 45 4 19 29.0 4.5 2.3 0.84 1.0 0.99 7.6 12 20 9 11 14 8 33 Battier (TOT) 45 9 6 4 4 22 2.2 2.4 0.9 0.87 0.8 0.29 7.3 9C 22C 9 10 9C 6C 22T <t< td=""><td></td><td></td><td>, 0</td><td></td><td></td><td></td><td></td><td></td><td></td><td></td><td></td><td></td><td></td><td></td><td></td><td></td><td></td><td></td><td></td><td></td></t<>			, 0																	
Mayo 51 7 7 4 5 2 29 26.3 2.4 2.0 1.03 1.4 0.37 11.3 17 25 10 10T 16 10 40 Arthur 36 11 4 3 4 24 20.1 4.3 0.7 0.65 1.1 0.79 9.1 9C 19C 9C 10C 15 4C 24C Allen 40 11 6 6 4 3 27 20.8 2.7 1.4 1.79 1.2 0.61 8.9 11 17T 11 14C 11C 7 30 Battier (TOT) 46 13 7 4 5 4 19 29.0 4.5 2.3 0.84 1.0 0.99 7.6 12 20 9 10 9C 6C 22T 7 30 10 16 12 14 13 3 30 Young 45 9 6 4 4 22 20.2 10.3 <																				
Arthur 36 11 4 3 4 24 20.1 4.3 0.7 0.65 1.1 0.79 9.1 9C 19C 9C 10C 15 4C 24C Allen 40 11 6 6 4 3 27 20.8 2.7 1.4 1.79 1.2 0.61 8.9 11 17T 11 14C 11C 7 30 Battier (TOT) 46 13 7 4 5 4 19 29.0 4.5 2.3 0.84 1.0 0.99 7.6 12 20 9 11 14 8 33 Battier (TOT) 46 13 7 4 2 2.0.2 2.4 0.9 0.87 0.8 0.29 7.3 9C 22C 9 10 9C 6C 22X 9 10 9C 6C 22X 9 10 9C 10 10 16 12 14 13 33 30 Young 33 6 2			/ 1																	
Allen 40 11 6 6 4 3 27 20.8 2.7 1.4 1.79 1.2 0.61 8.9 11 17T 11 14C 11C 7 30 Battier (TOT) 46 13 7 4 5 4 19 29.0 4.5 2.3 0.84 1.0 0.99 7.6 12 20 9 11 14C 11C 7 30 Battier (TOT) 46 13 7 4 5 4 19 29.0 4.5 2.3 0.84 1.0 0.99 7.6 12 20 9 11 14 8 33 Battier (MEM) 37 11 3 4 2.2 20.2 2.4 0.9 0.87 0.8 0.29 7.3 9C 22C 9 10 9C 6C 22T Prove (MEM) 17 5 2 1 11 13 8.8 1.6 0.3 0.19 0.4 0.06 5.5 11 14 13 33																				
Battier (TOT) 46 13 7 4 5 4 19 29.0 4.5 2.3 0.84 1.0 0.99 7.6 12 20 9 11 14 8 33 Battier (MEM) 37 11 3 4 2 3 13 24.2 4.0 1.4 0.70 0.7 0.43 5.0 Young 45 9 6 4 4 22 20.2 2.4 0.9 0.87 0.8 0.29 7.3 9C 22C 9 10 9C 6C 22T Powe (TOT) 33 6 2 2 1 13 8.8 1.6 0.3 0.19 0.4 0.06 5.5 Henry 33 3 2 3 1 17 12.3 1.0 2.2 0.31 1.0 0.06 3.6 7C 11C 3C 5C 6C 7C 3C 3C 17C Vasquez 33 6 7 2 4 1 1 4																				
Battier (MEM) 37 11 3 4 2 3 13 24.2 4.0 1.4 0.70 0.7 0.43 5.0 10 10 10 10 90																				
Young 45 9 6 4 4 22 20.2 2.4 0.9 0.87 0.8 0.29 7.3 9C 22C 9 10 9C 6C 22T Powe (TOT) 33 6 2 2 1 14 10.9 2.1 0.2 0.33 0.4 0.13 5.3 10 16 12 14 13 3 30 Powe (MEM) 17 5 2 1 2 1 13 8.8 1.6 0.3 0.19 0.4 0.06 5.5 Henry 33 3 2 3 1 17 12.9 1.0 0.22 0.31 1.0 0.66 5.5 Henry 33 3 2 3 1 17 12.9 1.0 0.5 0.29 0.3 0.08 4.3 8C 12C 6C 7C 3C 3C 17C Vasquez 33 6 7 2.4 1.7 12.3 1.0 2.2 0.31 1.0 <t< td=""><td></td><td></td><td></td><td></td><td></td><td></td><td></td><td></td><td></td><td></td><td></td><td></td><td>12</td><td>20</td><td>9</td><td>1</td><td>1</td><td>14</td><td>8</td><td>33</td></t<>													12	20	9	1	1	14	8	33
Powe (TOT) 33 6 2 2 1 14 10.9 2.1 0.2 0.33 0.4 0.13 5.3 10 16 12 14 13 3 30 Powe (MEM) 17 5 2 1 2 1 13 8.8 1.6 0.3 0.19 0.4 0.06 5.5 Henry 33 3 2 3 1 17 13.9 1.0 0.5 0.29 0.3 0.08 4.3 8C 12C 6C 7C 3C 3C 17C Vasquez 33 6 7 2 4 1 7 12.3 1.0 2.2 0.31 1.0 0.06 3.6 7C 11C 3C 5C 6C 7C 17C Haddadi 21 10 1 4 2 10 5.4 2.2 0.2 0.06 0.4 0.42 2.4 5T 11C 5T 8 10C 2 11 Smith (TOT) 42 5	Battier (MEM)																			
Powe (MEM) 17 5 2 1 2 1 13 8.8 1.6 0.3 0.19 0.4 0.06 5.5 Henry 33 3 3 2 3 1 17 13.9 1.0 0.5 0.29 0.3 0.08 4.3 8C 12C 6C 7C 3C 3C 17C Vasquez 33 6 7 2 4 1 17 12.3 1.0 2.2 0.31 1.0 0.06 3.6 7C 11C 3C 5C 6C 7C 17C Vasquez 33 6 7 2 4 1 17 12.3 1.0 2.2 0.31 1.0 0.06 3.6 7C 11C 3C 5C 6C 7C 17C Haddadi 21 10 1 1.4 2 0.06 0.4 0.42 2.4 5T 1C 5C 4C 7C 12C Smith (MEM) 25 2 4 2 8 7.5<	Young									0.8	0.29									
Henry 33 3 2 3 1 17 13.9 1.0 0.5 0.29 0.3 0.08 4.3 8C 12C 6C 7C 3C 3C 17C Vasquez 33 6 7 2 4 1 17 12.3 1.0 2.2 0.31 1.0 0.06 3.6 7C 11C 3C 5C 6C 7C 17C Haddadi 21 10 1 1 4 2 10 5.4 2.2 0.2 0.06 0.4 0.42 2.4 5T 11C 3C 5C 6C 7C 17C Haddadi 21 10 1 1 4 2 10 5.4 2.2 0.2 0.06 0.4 0.42 2.4 5T 11C 5T 8 10C 2 11 Smith (TOT) 42 5 7 3 4 1 1 1.0 0.33 0.5 0.00 1.8 Williams (TOT) 23 <t< td=""><td>Powe (TOT)</td><td>33 6</td><td></td><td></td><td>14</td><td></td><td>2.1</td><td>0.2</td><td>0.33</td><td>0.4</td><td>0.13</td><td>5.3</td><td>10</td><td>16</td><td>12</td><td>1</td><td>4</td><td>13</td><td>3</td><td>30</td></t<>	Powe (TOT)	33 6			14		2.1	0.2	0.33	0.4	0.13	5.3	10	16	12	1	4	13	3	30
Vasquez 33 6 7 2 4 1 17 12.3 1.0 2.2 0.31 1.0 0.06 3.6 7C 11C 3C 5C 6C 7C 17C Haddadi 21 10 1 1 4 2 10 5.4 2.2 0.2 0.06 0.4 0.42 2.4 5T 11C 5T 8 10C 2 11 Smith (TOT) 42 5 7 3 4 1 12 10.3 1.1 1.8 0.42 0.8 0.05 2.3 5C 16C 2C 4C 5C 7C 12C Smith (MEM) 25 2 4 2 40 8 7.5 0.3 1.0 0.33 0.5 0.00 1.8 Williams (TOT) 23 8 9 2 3 1.9 10.9 1.1 1.9 0.41 0.7 0.04 2.0 16 28 10 11 9 19 38 Williams (MEM) 17	Powe (MEM)	17 5	2 1	2 1	13	8.8	1.6	0.3	0.19	0.4	0.06	5.5								
Haddadi 21 10 1 1 4 2 10 5.4 2.2 0.2 0.06 0.4 0.42 2.4 5T 11C 5T 8 10C 2 11 Smith (TOT) 42 5 7 3 4 1 2 10.3 1.1 1.8 0.42 0.8 0.05 2.3 5C 16C 2C 4C 5C 7C 12C Smith (MEM) 25 2 4 2 40 8 7.5 0.3 1.0 0.33 0.5 0.00 1.8 Williams (TOT) 23 8 9 2 3 1 9 11 1.9 0.41 0.7 0.04 2.0 16 28 10 11 9 19 38 Williams (MEM) 17 3 9 1 2 10 20.6 9.40 14.0 5.38 99.9 55 105 45 51 64 40 144	Henry	33 3		3 1	17	13.9	1.0	0.5	0.29	0.3	0.08	4.3	8C	12C	6	C	7C	3C	3C	17C
Smith (TOT) 42 5 7 3 4 1 12 10.3 1.1 1.8 0.42 0.8 0.05 2.3 5C 16C 2C 4C 5C 7C 12C Smith (MEM) 25 2 4 2 4 0 8 7.5 0.3 1.0 0.33 0.5 0.00 1.8 16 28 10 11 9 19 38 Williams (TOT) 23 8 9 2 3 1 9 10.9 1.1 1.9 0.41 0.7 0.04 2.0 16 28 10 11 9 19 38 Williams (MEM) 17 3 9 1 2 1.6 9.40 1.40 5.38 99.9 55 105 45 51 64 40 144 GRIZZLIES 290 51 33 22 26 11 20.6 9.40 14.0 5.38 99.9 55 105 45 51 64 40 144	Vasquez	33 6	7 2	4 1	17	12.3	1.0	2.2	0.31	1.0	0.06	3.6	7C	11C	3	C	5C	6C	7C	17C
Smith (MEM) 25 2 4 2 4 0 8 7.5 0.3 1.0 0.33 0.5 0.00 1.8 Williams (TOT) 23 8 9 2 3 1 9 1.1 1.9 0.41 0.7 0.04 2.0 16 28 10 11 9 19 38 Williams (MEM) 17 3 9 1 2 1 6 11.3 0.7 2.5 0.27 0.6 0.09 1.9 GRIZZLIES 290 51 33 22 26 11 120 242.4 41.0 20.6 9.40 14.0 5.38 99.9 55 105 45 51 64 40 144	Haddadi	21 10	1 1	4 2	10	5.4	2.2	0.2	0.06	0.4	0.42	2.4	5т	11C	5	Г	8	10C	2	11
Williams (TOT) 23 8 9 2 3 1 9 10.9 1.1 1.9 0.41 0.7 0.04 2.0 16 28 10 11 9 19 38 Williams (MEM) 17 3 9 1 2 1 6 11.3 0.7 2.5 0.27 0.6 0.09 1.9 GRIZZLIES 290 51 33 22 26 11 120 242.4 41.0 20.6 9.40 14.0 5.38 99.9 55 105 45 51 64 40 144	Smith (TOT)	42 5	73	4 1	12	10.3	1.1	1.8	0.42	0.8	0.05	2.3	5C	16C	2	С	4C	5C	7C	12C
Williams (TOT) 23 8 9 2 3 1 9 10.9 1.1 1.9 0.41 0.7 0.04 2.0 16 28 10 11 9 19 38 Williams (MEM) 17 3 9 1 2 1 6 11.3 0.7 2.5 0.27 0.6 0.09 1.9 GRIZZLIES 290 51 33 22 26 11 120 242.4 41.0 20.6 9.40 14.0 5.38 99.9 55 105 45 51 64 40 144	Smith (MEM)	25 2	4 2	4 0	8	7.5	0.3	1.0	0.33	0.5	0.00	1.8								
Williams (MEM) 17 3 9 1 2 1 6 11.3 0.7 2.5 0.27 0.6 0.09 1.9 GRIZZLIES 290 51 33 22 26 11 120 242.4 41.0 20.6 9.40 14.0 5.38 99.9 55 105 45 51 64 40 144			92	3 1	9	10.9	1.1	1.9	0.41	0.7	0.04	2.0	16	28	10	1	1	9	19	38
GRIZZLIES 290 51 33 22 26 11 120 242.4 41.0 20.6 9.40 14.0 5.38 99.9 55 105 45 51 64 40 144					6															
			33 22	26 11	120	242.4	41.0			14.0	5.38	99.9	55	105	45	5	1	64	40	144
		290 59	36 16	29 13									56	111	45	5	3	76	42	138

2010-11 DENVER NUGGETS VS. MEMPHIS GRIZZLIES GAME SUMMARIES

	GAME #19: NUGGETS 108, GRIZZLIES 107 – Pepsi Center, Denver, CO (12/5/10)										
	1 st	2 nd	3 rd	4 th	OT	Final					
MEM	16	31	30	30		107					
DEN	33	29	14	32		108					

NOTABLES: The Nuggets got off to a hot start, shooting .600 (12-20) FG in the first quarter to take a 33-16 lead after one ... Memphis shot a blistering .722 (13-18) FG in the second, but Denver still managed to take a game-high lead of 21 early in the quarter (39-18) before claiming a 62-47 lead at the half ... The Grizzlies stormed back in the third, using a 21-3 scoring run and holding Denver to .227 (5-22) FG in the period to grab a 77-76 lead heading into the final frame ... After falling behind by three early in the fourth, Denver went on a 22-10 run to jump ahead 100-91 before holding on for the 108-107 victory ... Denver outscored Memphis 24-6 in transition and 25-11 on free throws. **GAME-CHANGERS:** Nene tallied 27 points (10-13 FG, 7-8 FT), 11 rebounds and six assists to lead the Nuggets ... Arron Afflalo added a career-high 25 points (10-14 FG), including 11 in the fourth period ... Rudy Gay lead Memphis with 24 points and five blocks.

	(SAME #55: GRIZZLIES	116, NUGGETS 108 –	FedEx Forum, Denver,	CO (2/13/11)	
	1 st	2 nd	3 rd	4 th	OT	Final
DEN	26	41	23	18		108
MEM	31	24	27	34		116

NOTABLES: Memphis was on fire to begin the game, shooting .700 (14-20) FG to take an early 31-26 lead after the first period ... Denver responded in the second by shooting .760 (19-25) FG for the quarter while outscoring the Grizzlies by 17 (41-24) to grab a 67-55 halftime lead ... After Denver extended its lead to as many as 17 (86-69) late in the third, Memphis closed the period on a 13-4 run to pull to within eight (90-82) ... The Nuggets managed just 18 points on .368 (7-19) FG in the fourth as the Grizzlies stormed back for the win ... Denver posted 10 turnovers and just seven assists in the second half ... Memphis made more free throws (26) than Denver attempted (21) in the loss. **GAME-CHANGERS:** Carmelo Anthony led six Nuggets in double figures with 28 points, while Nene, Ty Lawson and J.R. Smith each added 14 on the night ... Darrell Arthur and Tony Allen fueled Memphis' comeback with 24 and 17 points off the bench, respectively.

	GAME #58: NUGGETS 120, GRIZZLIES 107 – Pepsi Center, Denver, CO (2/22/11)											
	1 st	2 nd	3 rd	4 th	OT	Final						
MEM	23	19	34	31		107						
DEN	32	29	41	18		120						
NOTADIES.	Diaving with only nin	a available playars	Donver never trei	ad in the first quert	tar and outsoorad M	amphie 22 22 by shooting						

NOTABLES: Playing with only nine available players, Denver never trailed in the first quarter and outscored Memphis 32-23 by shooting 13-24 (.542) FG and making all five 3FG attempts in the period ... Denver held the Grizzlies to .353 (6-17) FG in the second and lead by as many as 24 before taking a 61-42 advantage into the half ... The Nuggets shot a blistering .706 (12-17) FG in the third to take a 26-point lead into the final period (102-76) ... Memphis shot .667 (12-18) FG in the fourth, but the closest the Grizzlies could get was the final score (13) ... Denver dished out 28 assists on the night, and shot 12-28 (.429) 3FG ... Memphis shot .538 (42-78) FG, but committed 21 turnovers. **GAME-CHANGERS:** J.R. Smith led three Nuggets with 20+ points by scoring 26 in his sixth start of the year ... Ty Lawson added 21 points (8-15 FG), seven assists and six steals ... Tony Allen pitched in 26 points and eight boards for Memphis in the loss.

New Orleans Hornets (46-36)



			UURNE	3			
No.	Player	Pos.	Ht.	Wt.	School/Country	Exp.	
11	David Andersen	С	6-11	247	Australia	1	
1	Trevor Ariza	F	6-8	210	UCLA	6	
15	Marcus Banks	G	6-2	205	UNLV	7	
8	Marco Belinelli	G	6-5	200	Italy	3	
22	Patrick Ewing	F	6-8	235	Georgetown	R	
34	Aaron Gray	С	7-0	270	Pittsburgh	3	
33	Willie Green	G	6-3	201	Detroit Mercy	7	
2	Jarrett Jack	G	6-3	197	Georgia Tech	6	
24	Carl Landry	F	6-9	248	Purdue	5	
28	DJ Mbenga	С	7-0	255	Democratic Republic of Congo	3	
50	Emeka Okafor	С	6-10	255	Connecticut	6	
3	Chris Paul	G	6-0	175	Wake Forest	5	
20	Quincy Pondexter	F	6-6	225	Washington	R	
14	Jason Smith	C/F	7-0	240	Colorado State	2	
30	David West	F	6-9	240	Xavier (Ohio)	7	

Head Coach: Monty Williams (Notre Dame) Assistant Coaches: Michael Malone (Loyola), Randy Ayers (Miami (OH)) James Borrego (San Diego), Bryan Gates (Boise State), Fred Vinson (Georgia Tech) Athletic Trainer: John Ishop (Texas) Series Information

	Series information	
2010-11	All-Time	Playoffs
Overall: 1-2	Overall: 29-29	Overall: 4-1
Home: 0-1	Home: 17-12	Home: 3-0
Road: 1-1	Road: 12-17	Road: 1-1

Through April 13	(46-3	86)								NEW	ORLEA	NS HO	RNETS				:	2010-2	011	REGUI	LAR SI	EASON	STATIS	STICS
				-FJ	ELD	GO	ALS-	-3-	POINT	FG	-F	REE T	HROWS-	F	REBOUL	IDS								
PLAYER	G GS	с ма	IN	FG	FG		PCT	FG	FGA	PCT	FT	FTA		OFF	DEF	TOT	AST	PF	DQ	STL	то	BLK	PTS	AVG
West	70 70	245	51 !	528	104	10	.508	2	9	.222	264	327	.807	155	374	529	164	202	1	67	142	62	1322	18.9
Paul	80 80	288	30 4	430	92	28	.463	71	183	.388	337	384	.878	38	289	327	782	196	0	188	177	5	1268	15.9
Landry (TOT)	76 26	5 200	8	345	68	37	.502	0	4	.000	213	288	.740	165	182	347	63	196	1	40	109	32	903	11.9
Landry (NO)	23 10) 60)2 :	107	20	3	.527	0	1	.000	58	73	.795	38	56	94	13	71	1	10	27	12	272	11.8
Ariza	75 75	5 260	00	303	76	52	.398	82	271	.303	138	197	.701	61	347	408	162	180	0	120	118	31	826	11.0
Belinelli	80 69	9 195	57 3	302	69	91	.437	134	324	.414	98	125	.784	17	134	151	92	146	0	38	77	6	836	10.5
Okafor	72 72	2 2 2 8	37 3	300	52	24	.573	0	1	.000	145	258	.562	230	454	684	42	230	4	40	119	127	745	10.3
Jack (TOT)	83 15	5 172	22 2	260	63	37	.408	33	108	.306	182	214	.850	20	153	173	242	102	0	54	110	6	735	8.9
Jack (NO)	70 2	2 137	75 2	212	51	L 5	.412	29	84	.345	142	168	.845	14	117	131	183	77	0	40	76	6	595	8.5
Green	77 13	3 167	74 2	270	60	9	.443	54	155	.348	78	100	.780	22	139	161	74	143	0	36	67	13	672	8.7
Smith	77 6	5 110)2 :	136	30)7	.443	0	2	.000	59	70		89	152	241	36	150	0	26	53	32	331	4.3
Andersen (TOT)	40 0) 37	73	56	12	21	.463	8	23	.348	14	22	.636	20	64	84	13	40	0	5	22	9	134	3.4
Andersen (NO)	29 () 22	23	33	7	74	.446	5	13	.385	7	15	.467	12	38	50	6	29	0	2	14	6	78	2.7
Gray	41 6			56		99	.566	0	0		17	34		59	112	171	16	96	2	11	32	12	129	3.1
Pondexter	66 6			73	18		.406	18	50	.360	24	34		23	65	88	28	63	0	17	16	10	188	2.8
Banks (TOT)	3 (22	0		2	.000	0	0		6	8		0	1	1	3	4	0	1	2	0	6	2.0
Mbenga	41 (23	4	19	.469	0	0		13	18		35	51	86	6	52	0	6	21	27	59	1.4
Ewing	7 (9	0		5	.000	0	2	.000	3	4	.750	1	1	2	2	1	0	0	1	1	3	0.4
HORNETS	82 -	1983		944	641		.459		1232	.360					2468		1691		8	624	1069	359	7784	94.9
OPPONENTS	82 -	1983	30 21	882	630	06	.457	557	1562	.357	1390	1805	.770	769	2457	3226	1739	1674	5	497	1192	396	7711	94.0
		OTNO		~ 7 141	E HIG	-110					VERAG	ת שת	GAME -				CADEE!	D HTCH	~ //	-070			IIS SEA	CON
PLAYER	MIN	REB		ST	TOE		PTS	MIN	REE		ST	STL	TO	BLK	C Pl		FG	FGA	5 (C F1			REB II	AST	PTS
West	52	17	7	4	7	4	34	35.0	7.6			0.96	2.0	0.89			18	30	13		15	20	10	44
Paul	51	9	19	7	7	1	33	36.0	4.1			2.35	2.2	0.06			18	33	14		17	12	21	43
Landry (TOT)	44	12	- 10	3	7	3	24	26.4	4.6			0.53	1.4	0.42			14	24	13		L5	12C	3T	31
Landry (NO)	44	10	2	3	3	2	24	26.2	4.1			0.43	1.2	0.52			± 1	21	10			120	51	51
Ariza	48	10	6	6	6	3	22	34.7	5.4			1.60	1.6	0.41			11	23	10	. 1	12	12	10	33
Belinelli	44	- 0	5	3	5	1	23	24.5	1.9			0.48	1.0	0.08			11	21			LO	9C	6	27
Okafor	46	17	3	4	5	5	26	31.8	9.5			0.56	1.7	1.76			13	26	13		18	25	5	30
Jack (TOT)	43	6	8	4	6	1	24	20.7	2.1			0.65	1.3	0.07			13	22	13		L6	9	12	33
Jack (NO)	43	6	7	4	5	1	23	19.6	1.9			0.57	1.1	0.09										
Green	41	6	4	3	4	1	31	21.7	2.1			0.47	0.9	0.17			14	25	10	1	L3	9	10	37
Smith	30	9	2	2	3	3	20	14.3	3.1			0.34	0.7	0.42		3	9C	13	6		6	9T	2т	20C
Andersen (TOT)	21	6	3	1	3	1	13	9.3	2.1	. 0	.3	0.13	0.6	0.23	3.	4	9	16	3		5	11	Зт	19
Andersen (NO)	21	6	2	1	2	1	13	7.7	1.7			0.07	0.5	0.21		.7								
Grav	40	11	2	3	4	2	10	13.0	4.2	2 0	. 4	0.27	0.8	0.29	3.	.1	6	13	g		9	22	5	19
Pondexter	29	4	3	2	2	1	14	11.1	1.3	3 0		0.26	0.2	0.15		. 8	4C	7C	7	С	8C	4C	3C	14C
Banks (TOT)	16	1	2	1	2	0	4	7.3	0.3	3 1	.0	0.33	0.7	0.00	2.	. 0	12	19	12	: 1	14	7	10	28
Mbenga	22	7	2	2	2	3	8	8.0	2.1			0.15	0.5	0.66			5	9	3		4	13	4	11
Ewing	6	1	1	0	1	1	3	2.7	0.3			0.00	0.1	0.14		. 4	0C	3C		C	4C	1C	1C	3C
HORNETS	265	57	32	16	23 1	L1 :	121 2	241.8	40.1	20		7.61	13.0	4.38	94	. 9	58	114	46	; e	50	71	41	141
OPPONENTS	265	56	32	11	25 1	11 :	121 2	241.8	39.3	3 21	.2	6.06	14.5	4.83	94.	. 0	62	117	43	5	56	75	47	146

2010-11 DENVER NUGGETS VS. NEW ORLEANS HORNETS GAME SUMMARIES

	GAM	E #2: HORNETS 101, N	UGGETS 95 – New Orl	eans Arena, New Orlea	ans, LA (10/29/10)	
	1 st	2 nd	3rd	4 th	OT	Final
DEN	25	25	21	24		95
NOH	27	32	13	29		101

NOTABLES: Much like the season opener, Denver jumped out to an early 8-0 lead, only this time they were outscored 27-17 the rest of the period to fall behind by two thru one ... The Nuggets gave up 32 second quarter points by allowing New Orleans to shoot 11-22 (.500) FG and 4-7 (.571) 3FG to take a 59-50 halftime lead ... Using a 17-6 scoring run in the third, Denver claimed a brief lead (69-68) late in the period ... The Hornets shot a perfect 10-10 FT in the fourth to solidify the win ... After attempting 24 free throws in the first half (18-24), the Nuggets shot just one free throw after halftime (1-1).

GAME-CHANGERS: New Orleans' bench outscored Denver's 37-27, led by Marcus Thornton's 10 points ... Carmelo Anthony posted 24 points and 10 rebounds for Denver ... Chauncey Billups added 20 points, while Shelden Williams grabbed 13 boards in the loss ... Chris Paul notched 18 points, seven assists and seven rebounds for the Hornets.

		GAME #36: HORNET	<mark>S 96, NUGGETS 87 – P</mark>	epsi Center, Denver, O	CO (1/9/11)	
	1 st	2 nd	3 rd	4 th	OT	Final
NOH	23	31	24	18		96
DEN	22	21	23	21		87

NOTABLES: The Hornets shot .500 (11-22) FG and led by as many as seven (17-10) in the first period before claiming a 23-22 lead thru one ... Denver remained close throughout much of the second until an 11-3 New Orleans scoring run in the final minutes of the half put the Hornets ahead 54-43 after two quarters of play ... The Nuggets shot just .333 (7-21) FG in the third, while falling behind by as many as 19 (63-44) before settling on a 78-66 deficit heading into the fourth ... A late run pulled Denver to within three with 4:24 remaining (88-85), however the Hornets outscored Denver 8-2 the rest of the way ... The Nuggets were outshot (.473 to .405 FG) and outrebounded (45 to 33). **GAME-CHANGERS:** Al Harrington pitched in 20 points and seven boards off the bench to lead Denver in both categories ... Chauncey Billups (13) and Carmelo Anthony (8) combined for 21 points, while Chris Paul (20) and David West (19) combined for 39.

	GAME	#67: NUGGETS 114, H	IORNETS 103 – New O	rleans Arena, New Orl	eans, LA (3/14/11)	
	1 st	2 nd	3 rd	4 th	OT	Final
DEN	23	35	36	20		114
NOH	21	24	30	28		103

NOTABLES: The Hornets jumped out to an 11-2 lead, but the Nuggets outscored New Orleans 21-10 the rest of the first quarter to take a 23-21 lead heading into the second ... Denver outshot New Orleans 62% to 40% while also scoring 10 of their 16 total fast break points in the second to extend their lead to 13 at the break ... The Nuggets continued their hot shooting in the third quarter, shooting 65% from the field, with 26 of their 36 points coming from Felton and Chandler, and they outscored the Hornets by six to take a 19 point lead into the final 12 minutes ... The Hornets tried to fight their way back into the game, but never got closer than 11 the rest of the way.

GAME-CHANGERS: Denver had three players score 20-plus points, with two registering double-doubles (Lawson, 23 points/10 ast; Felton: 22 pts/12 ast; Chandler: 21 points) ... Chris Paul led the Hornets with 27 points, 10 assists and steals.

Oklahoma City Thunder (55-27)

No.	Player	Pos.	Ht.	Wt.	School/Country	Exp.
45	Cole Aldrich	С	6-11	245	Kansas	R
4	Nick Collison	F/C	6-10	255	Kansas	6
14	Daequan Cook	G	6-5	210	Ohio State	3
35	Kevin Durant	F	6-9	230	Texas	3
13	James Harden	G	6-5	220	Arizona State	1
9	Serge Ibaka	F/C	6-10	235	Republic of Congo	1
7	Royal Ivey	G	6-4	215	Texas	6
6	Eric Maynor	G	6-3	175	Virginia Commonwealth	1
8	Nazr Mohammed	С	6-10	250	Kentucky	12
23	Byron Mullens	С	7-0	275	Ohio State	1
5	Kendrick Perkins	С	6-10	280	Clifton J. Ozen HS (TX)	7
3	Nate Robinson	G	5-9	180	Washington	5
2	Thabo Sefolosha	F/G	6-7	215	Switzerland	4
30	Robert Vaden	G/F	6-5	205	Alabama	R
0	Russell Westbrook	G	6-3	187	UCLA	2

Head Coach: Scott Brooks (UC-Irvine) Assistant Coaches: Maurice Cheeks (West Texas State), Rex Kalamian (Cal Poly Pomona), Mark Bryant (Seton Hall), Brian Keefe (UNLV) Assistant Coach for Player Development: Maz Trakh Strength and Conditioning Coach: Dwight Daub (Evansville) Athletic Trainer: Joe Sharpe (Old Dominion)

Series Information

2010-11	All-Time	Playoffs
Overall: 1-3	Overall: 69-81	Overall: 8-8
Home: 1-1	Home: 47-28	Home: 6-2
Road: 0-2	Road: 22-53	Road: 2-6

Through April 13	(55-27)						c	KLAHO	MA CII	FY TH	HUNDER				:	2010-2	011 H	REGUL	AR SI	EASON	STATI	STICS
			-1	TEL	GC	ALS-	-3-	POINT	FG	-FRF	CE TH	IROWS-	R	EBOUN	IDS								
PLAYER	G GS	MIN	F		FGA	PCT	FG	FGA	PCT	FT	FTA	PCT	OFF	DEF	TOT	AST	PF	DQ	STL	то	BLK	PTS	AVG
Durant	78 78	3038	713	1	538	.462	145	414	.350	594	675	.880	57	476	533	214	159	1	88	218	76	2161	27.7
Westbrook	82 82 3	2847	614	1 13	390	.442	34	103	.330	531	631	.842	121	258	379	670	207	2	155	316	30	1793	21.9
Harden	82 5 3	2189	298	3	684	.436	113	324	.349	289	343	.843	42	213	255	176	207	1	92	106	24	998	12.2
Ibaka	82 44 3	2216	33	5	617	.543	0	1	.000	138	184	.750	214	408	622	22	267	8	31	71	198	808	9.9
Mohammed (TOT)	75 37	1280	234	1.	448	.522	0	1	.000	67	112	.598	140	228	368	23	184	0	30	70	56	535	7.1
Mohammed (OKC)	24 7	429	75	5 3	131	.573	0	0		15	24	.625	46	70	116	6	63	0	16	19	10	165	6.9
Robinson (TOT)	59 11	1013	150) (376	.399	65	200	.325	36	44	.818	15	75	90	111	115	1	29	68	4	401	6.8
Robinson (OKC)	4 0	30	4	1	15	.267	2	8	.250	3	4	.750	0	1	1	6	8	0	0	2	0	13	3.3
Perkins (TOT)	29 24	742	6	7 :	130	.515	0	0		40	72	.556	62	170	232	26	91	1	9	56	26	174	6.0
Perkins (OKC)	17 17	429	3	5	71	.493	0	0		17	32	.531	39	96	135	16	54	1	7	31	16	87	5.1
Cook	43 0	598	79)	181	.436	65	154	.422	16	20	.800	8	64	72	20	51	1	14	17	1	239	5.6
Sefolosha	79 79 3	2049	15	7 .	333	.471	28	102	.275	59	79	.747	65	281	346	111	171	0	97	55	38	401	5.1
Collison	71 2	1524	13	7 2	242	.566	0	0		55	73	.753	119	197	316	69	210	2	42	55	31	329	4.6
Maynor	82 0	1200	134	1 :	333	.402	37	96	.385	43	59	.729	25	96	121	238	96	0	35	77	6	348	4.2
Mullens	13 0	85	()	28	.321	0	0		7	14	.500	6	18	24	0	11	0	2	8	3	25	1.9
Ivey	25 0	155	10	5	38	.421	7	16	.438	2	2	1.000	2	14	16	7	17	0	6	5	1	41	1.6
Aldrich	18 0	142	8	3	15	.533	0	0		2	4	.500	13	22	35	4	30	0	5	8	7	18	1.0
THUNDER		0005			609		487			1977 2		.823				1672		18		1156	487		104.8
OPPONENTS	82 - 2	0005	3123	6	323	.458	482	1335	.361	1557 2	2093	.744	932	2395	3327	1712	1767	9	587	1152	356	8285	101.0
		TNOT							317	FDACE	משת	CAME				~~		·	-070	m	ת היי		
DIAVER		INGLE						BEB		ERAGE							R HIGH	• • •	- /	T=TI			ASON) -
PLAYER	MIN R	EB AS	ST ST	т то	BL	PTS	MIN	REE	AS	т s	STL	то	BLK	PI	s	FG	FGA	FT	FT	'A I	REB	AST	PTS
PLAYER Durant	MIN R 52	EB AS 18	ST S	то 1 7	BL 5	PTS 47	MIN 38.9	REE 6.8	AS 2.	T S 7 1.	5TL 13	TO 2.8	BLK 0.97	27.	'S . 7	FG 18	FGA 31	FT 24	FT 2	A I	REB 18C	AST 9	PTS 47T
PLAYER Durant Westbrook	MIN RI 52 48	EB AS 18 15 1	ST S	TO 1 7 5 8	BL 5 3	PTS 47 43	MIN 38.9 34.7	REE 6.8 4.6	AS 2. 8.	T S 7 1. 2 1.	STL 13 89	TO 2.8 3.9	BLK 0.97 0.37	27. 21.	rs 7 9	FG 18 14T	FGA 31 32T	FT 24 20	FT 2 2	A B 6 2	EB 18C 15C	AST 9 16	PTS 47T 43C
PLAYER Durant Westbrook Harden	MIN RI 52 48 42	EB AS 18 15 1 9	ST S 6 4 14 6	TO 1 7 5 8 5 4	BL 5 3 3	PTS 47 43 26	MIN 38.9 34.7 26.7	REE 6.8 4.6 3.1	AS 2. 8. 2.	T S 7 1. 2 1. 1 1.	STL 13 89 12	TO 2.8 3.9 1.3	BLK 0.97 0.37 0.29	27. 21. 12.	15 7 9 2	FG 18 14T 8T	FGA 31 32T 16C	FT 24	FT 2 2 1	26 22 4	EB 18C 15C 9T	AST 9 16 8	PTS 47T 43C 26T
PLAYER Durant Westbrook Harden Ibaka	MIN RI 52 48 42 39	EB AS 18 15 1 9 15	ST S	TO TO TO TO TO TO TO TO TO TO TO TO TO TO TO TO TO TO TO TO TO TO TO TO TO TO TO TO TO TO TO TO TO TO TO TO TO TO TO TO TO TO TO TO TO TO TO TO TO TO TO TO TO TO TO TO TO TO TO TO TO TO TO TO TO TO TO TO TO TO TO TO TO TO TO TO TO TO TO TO TO TO TO TO TO TO TO TO TO TO TO TO TO TO TO TO TO TO TO TO TO TO TO TO TO TO TO TO TO TO TO TO TO TO TO TO TO TO TO TO TO TO TO TO TO TO TO TO TO TO TO TO TO TO TO TO TO TO TO TO TO TO TO TO TO TO TO TO TO TO TO TO TO TO TO TO TO TO TO TO TO TO TO TO TO TO TO TO TO TO TO TO TO TO TO TO TO TO TO TO TO TO TO TO TO TO TO TO TO TO TO TO TO TO TO TO TO TO TO TO TO TO TO TO TO TO TO TO TO TO TO TO TO TO TO TO TO TO TO TO TO TO TO TO TO TO TO TO TO TO TO TO TO TO TO TO TO TO TO TO TO TO TO TO TO TO TO TO TO TO TO TO TO TO TO TO TO TO TO TO TO TO TO TO TO TO TO TO TO TO TO TO TO TO TO TO TO TO TO TO TO TO TO TO TO TO TO TO TO TO TO TO TO TO TO TO TO TO TO TO TO TO TO TO TO TO TO TO TO TO TO TO TO TO TO TO TO TO TO TO TO TO TO TO TO TO TO TO TO TO TO TO TO TO TO TO TO TO TO TO TO 	BL 5 3 3 8	PTS 47 43 26 22	MIN 38.9 34.7 26.7 27.0	REE 6.8 4.6 3.1 7.6	AS 2. 8. 2. 0.	T S 7 1. 2 1. 1 1. 3 0.	STL 13 89 12 38	TO 2.8 3.9 1.3 0.9	BLK 0.97 0.37 0.29 2.41	27. 27. 21. 12. 9.	15 7 9 2 9	FG 18 14T 8T 9C	FGA 31 32T 16C 16C	FT 24 20 13 90	FT 2 2 1 2 1	A B 26 2 4 .0T	2 EB 18C 15C 9T 15C	AST 9 16 8 2T	PTS 47T 43C 26T 22C
PLAYER Durant Westbrook Harden Ibaka Mohammed (TOT)	MIN RI 52 48 42 39 36	EB AS 18 15 1 9 15 20	ST S 6 14 6 2 3	TO TO TO TO TO TO TO TO TO TO TO TO TO TO TO TO TO TO TO TO TO TO TO TO TO TO TO TO TO TO TO TO TO TO TO TO TO TO TO TO TO TO TO TO TO TO TO TO TO TO TO TO TO TO TO TO TO TO TO TO TO TO TO TO TO TO TO TO TO TO TO TO TO TO TO TO TO TO TO TO TO TO TO TO TO TO TO TO TO TO TO TO TO TO TO TO TO TO TO TO TO TO TO TO TO TO TO TO TO TO TO TO TO TO TO TO TO TO TO TO TO TO TO TO TO TO TO TO TO TO TO TO TO TO TO TO TO TO TO TO TO TO TO TO TO TO TO TO TO TO TO TO TO TO TO TO TO TO TO TO TO TO TO TO TO TO TO TO TO TO TO TO TO TO TO TO TO TO TO TO TO TO TO TO TO TO TO TO TO TO TO TO TO TO TO TO TO TO TO TO TO TO TO TO TO TO TO TO TO TO TO TO TO TO TO TO TO TO TO TO TO TO TO TO TO TO TO TO TO TO TO TO TO TO TO TO TO TO TO TO TO TO TO TO TO TO TO TO TO TO TO TO TO TO TO TO TO TO TO TO TO TO TO TO TO TO TO TO TO TO TO TO TO TO TO TO TO TO TO TO TO TO TO TO TO TO TO TO TO TO TO TO TO TO TO TO TO TO TO TO TO TO TO TO TO TO TO TO TO TO TO TO TO TO TO TO TO TO TO TO TO TO TO TO TO TO TO TO TO TO TO TO TO TO TO TO TO TO TO TO TO 	BL 5 3 3 8 5	PTS 47 43 26 22 22	MIN 38.9 34.7 26.7 27.0 17.1	REE 6.8 4.6 3.1 7.6 4.9	AS 2. 8. 2. 0.	T S 7 1. 2 1. 1 1. 3 0. 3 0.	STL 13 89 12 38 40	TO 2.8 3.9 1.3 0.9 0.9	BLK 0.97 0.37 0.29 2.41 0.75	27. 21. 12. 9. 7.	rs . 7 . 9 . 2 . 9 . 1	FG 18 14T 8T	FGA 31 32T 16C	FT 24 20 13	FT 2 2 1 2 1	26 22 4	EB 18C 15C 9T	AST 9 16 8	PTS 47T 43C 26T
PLAYER Durant Westbrook Harden Ibaka Mohammed (TOT) Mohammed (OKC)	MIN RI 52 48 42 39 36 32	EB AS 18 15 1 9 15 20 10	ST S 6 14 6 2 3	TO TO TO TO TO TO TO TO TO TO TO TO TO TO TO TO TO TO TO TO TO TO TO TO TO TO TO TO TO TO TO TO TO TO TO TO TO TO TO TO TO TO TO TO TO TO TO TO TO TO TO TO TO TO TO TO TO TO TO TO TO TO TO TO TO TO TO TO TO TO TO TO TO TO TO TO TO TO TO TO TO TO TO TO TO TO TO TO TO TO TO TO TO TO TO TO TO TO TO TO TO TO TO TO TO TO TO TO TO TO TO TO TO TO TO TO TO TO TO TO TO TO TO TO TO TO TO TO TO TO TO TO TO TO TO TO TO TO TO TO TO TO TO TO TO TO TO TO TO TO TO TO TO TO TO TO TO TO TO TO TO TO TO TO TO TO TO TO TO TO TO TO TO TO TO TO TO TO TO TO TO TO TO TO TO TO TO TO TO TO TO TO TO TO TO TO TO TO TO TO TO TO TO TO TO TO TO TO TO TO TO TO TO TO TO TO TO TO TO TO TO TO TO TO TO TO TO TO TO TO TO TO TO TO TO TO TO TO TO TO TO TO TO TO TO TO TO TO TO TO TO TO TO TO TO TO TO TO TO TO TO TO TO TO TO TO TO TO TO TO TO TO TO TO TO TO TO TO TO TO TO TO TO TO TO TO TO TO TO TO TO TO TO TO TO TO TO TO TO TO TO TO TO TO TO TO TO TO TO TO TO TO TO TO TO TO TO TO TO TO TO TO TO TO TO TO TO TO TO TO TO TO TO TO TO TO TO TO TO TO TO 	BL 5 3 3 8	PTS 47 43 26 22	MIN 38.9 34.7 26.7 27.0 17.1 17.9	REP 6.8 4.6 3.1 7.6 4.9 4.8	AS 2. 8. 2. 0. 0.	T S 7 1. 2 1. 1 1. 3 0. 3 0. 3 0. 3 0.	STL 13 89 12 38 40 67	TO 2.8 3.9 1.3 0.9 0.9 0.8	BLK 0.97 0.37 0.29 2.41 0.75 0.42	27. 21. 12. 9. 7. 6.	rs .7 .9 .2 .9 .1 .9	FG 18 14T 8T 9C 14	FGA 31 32T 16C 16C	FT 24 20 13 90	FT 2 2 1 2 1	PA E 22 4 .0T .1	2 EB 18C 15C 9T 15C	AST 9 16 8 2T	PTS 47T 43C 26T 22C 30
PLAYER Durant Westbrook Harden Ibaka Mohammed (TOT) Mohammed (OKC) Robinson (TOT)	MIN RI 52 48 42 39 36	EB AS 18 15 1 9 15 20 10	ST S 6 4 6 5 2 2 3 3	TO TO TO TO TO TO TO TO TO TO TO TO TO TO TO TO TO TO TO TO TO TO TO TO TO TO TO TO TO TO TO TO TO TO TO TO TO TO TO TO TO TO TO TO TO TO TO TO TO TO TO TO TO TO TO TO TO TO TO TO TO TO TO TO TO TO TO TO TO TO TO TO TO TO TO TO TO TO TO TO TO TO TO TO TO TO TO TO TO TO TO TO TO TO TO TO TO TO TO TO TO TO TO TO TO TO TO TO TO TO TO TO TO TO TO TO TO TO TO TO TO TO TO TO TO TO TO TO TO TO TO TO TO TO TO TO TO TO TO TO TO TO TO TO TO TO TO TO TO TO TO TO TO TO TO TO TO TO TO TO TO TO TO TO TO TO TO TO TO TO TO TO TO TO TO TO TO TO TO TO TO TO TO TO TO TO TO TO TO TO TO TO TO TO TO TO TO TO TO TO TO TO TO TO TO TO TO TO TO TO TO TO TO TO TO TO TO TO TO TO TO TO TO TO TO TO TO TO TO TO TO TO TO TO TO TO TO TO TO TO TO TO TO TO TO TO TO TO TO TO TO TO TO TO TO TO TO TO TO TO TO TO TO TO TO TO TO TO TO TO TO TO TO TO TO TO TO TO TO TO TO TO TO TO TO TO TO TO TO TO TO TO TO TO TO TO TO TO TO TO TO TO TO TO TO TO TO TO TO TO TO TO TO TO TO TO TO TO TO TO TO TO TO TO TO TO TO TO TO TO TO TO TO TO TO TO TO TO TO TO TO 	BL 5 3 3 8 5 2	PTS 47 43 26 22 22 15	MIN 38.9 34.7 26.7 27.0 17.1	REE 6.8 4.6 3.1 7.6 4.9 4.8 1.5	AS 2. 8. 2. 0. 0. 0. 1.	T S 7 1. 2 1. 1 1. 3 0. 3 0. 3 0. 9 0.	STL 13 89 12 38 40 67	TO 2.8 3.9 1.3 0.9 0.9	BLK 0.97 0.37 0.29 2.41 0.75	27. 21. 12. 9. 7. 6. 6.	S .7 .9 .2 .9 .1 .9	FG 18 14T 8T 9C	FGA 31 32T 16C 16C 21	FT 24 20 13 90 10	FT 2 2 1 2 1	A B 26 2 4 .0T	2EB 18C 15C 9T 15C 20T	AST 9 16 8 2T 4	PTS 47T 43C 26T 22C
PLAYER Durant Westbrook Harden Ibaka Mohammed (TOT) Mohammed (OKC) Robinson (TOT) Robinson (OKC)	MIN R 52 48 42 39 36 32 43 19	EB AS 18 15 1 9 15 20 10 6 1	ST S 6 4 6 5 2 2 3 3 10 5	TO TO TO TO TO TO TO TO TO TO TO TO TO TO TO TO TO TO TO TO TO TO TO TO TO TO TO TO TO TO TO TO TO TO TO TO TO TO TO TO TO TO TO TO TO TO TO TO TO TO TO TO TO TO TO TO TO TO TO TO TO TO TO TO TO TO TO TO TO TO TO TO TO TO TO TO TO TO TO TO TO TO TO TO TO TO TO TO TO TO TO TO TO TO TO TO TO TO TO TO TO TO TO TO TO TO TO TO TO TO TO TO TO TO TO TO TO TO TO TO TO TO TO TO TO TO TO TO TO TO TO TO TO TO TO TO TO TO TO TO TO TO TO TO TO TO TO TO TO TO TO TO TO TO TO TO TO TO TO TO TO TO TO TO TO TO TO TO TO TO TO TO TO TO TO TO TO TO TO TO TO TO TO TO TO TO TO TO TO TO TO TO TO TO TO TO TO TO TO TO TO TO TO TO TO TO TO TO TO TO TO TO TO TO TO TO TO TO TO TO TO TO TO TO TO TO TO TO TO TO TO TO TO TO TO TO TO TO TO TO TO TO TO TO TO TO TO TO TO TO TO TO TO TO TO TO TO TO TO TO TO TO TO TO TO TO TO TO TO TO TO TO TO TO TO TO TO TO TO TO TO TO TO TO TO TO TO TO TO TO TO TO TO TO TO TO TO TO TO TO TO TO TO TO TO TO TO TO TO TO TO TO TO TO TO TO TO TO TO TO TO TO TO TO TO TO TO TO TO TO TO TO TO TO TO TO TO TO TO TO TO 	BL 5 3 3 8 5 2 2	PTS 47 43 26 22 22 15 22	MIN 38.9 34.7 26.7 27.0 17.1 17.9 17.2 7.5	REE 6.8 4.6 3.1 7.6 4.9 4.8 1.5 0.3	AS 2. 8. 2. 0. 0. 0. 1. 1.	T S 7 1. 2 1. 1 1. 3 0. 3 0. 9 0. 5 0.	STL 13 89 12 38 40 67	TO 2.8 3.9 1.3 0.9 0.9 0.8 1.2	BLK 0.97 0.37 0.29 2.41 0.75 0.42 0.07	27 21 12 9 7 6 3	S .7 .9 .2 .9 .1 .9 .8 .3	FG 18 14T 8T 9C 14 18	FGA 31 32T 16C 16C 21	FT 24 20 13 90 10	FT 2 2 1 1 1 1	PA F 26 24 .0T .1	2EB 18C 15C 9T 15C 20T	AST 9 16 8 2T 4	PTS 47T 43C 26T 22C 30 45
PLAYER Durant Westbrook Harden Ibaka Mohammed (TOT) Mohammed (OKC) Robinson (TOT)	MIN R 52 48 42 39 36 32 43 19 35	EB AS 18 15 1 9 15 20 10 6 1 1	ST S 6 4 6 4 2 2 3 3 3 3 10 4	TO 1 7 5 8 6 4 2 3 3 5 3 4 5 6 0 1 3 4	BL 5 3 3 8 5 2 2 0	PTS 47 43 26 22 22 15 22 7	MIN 38.9 34.7 26.7 27.0 17.1 17.9 17.2	REE 6.8 4.6 3.1 7.6 4.9 4.8 1.5 0.3 8.0	AS 2. 8. 2. 0. 0. 0. 1. 1. 0.	T S 7 1. 2 1. 1 1. 3 0. 3 0. 3 0. 9 0. 5 0. 9 0.	STL 13 .89 .12 .38 .40 .67 .49 .00	TO 2.8 3.9 1.3 0.9 0.9 0.8 1.2 0.5	BLK 0.97 0.29 2.41 0.75 0.42 0.07 0.00	27. 21. 12. 9. 7. 6. 3. 6.	rs 7 9 2 9 1 9 8 3 0	FG 18 14T 8T 9C 14	FGA 31 32T 16C 16C 21 28	FT 24 20 13 90 10	FT 2 2 1 1 1 1	PA E 22 4 .0T .1	18C 15C 9T 15C 20T	AST 9 16 8 2T 4 15	PTS 47T 43C 26T 22C 30
PLAYER Durant Westbrook Harden Ibaka Mohammed (TOT) Mohammed (OKC) Robinson (TOT) Robinson (CKC) Perkins (TOT)	MIN R 52 48 42 39 36 32 43 19 35	EB AS 18 15 15 20 10 6 1 17	6 4 6 4 2 2 3 3 10 4 4 0	TO TO TO TO TO TO TO TO TO TO TO TO TO TO TO TO TO TO TO TO TO TO TO TO TO TO TO TO TO TO TO TO TO TO TO TO TO TO TO TO TO TO TO TO TO TO TO TO TO TO TO TO TO TO TO TO TO TO TO TO TO TO TO TO TO TO TO TO TO TO TO TO TO TO TO TO TO TO TO TO TO TO TO TO TO TO TO TO TO TO TO TO TO TO TO TO TO TO TO TO TO TO TO TO TO TO TO TO TO TO TO TO TO TO TO TO TO TO TO TO TO TO TO TO TO TO TO TO TO TO TO TO TO TO TO TO TO TO TO TO TO TO TO TO TO TO TO TO TO TO TO TO TO TO TO TO TO TO TO TO TO TO TO TO TO TO TO TO TO TO TO TO TO TO TO TO TO TO TO TO TO TO TO TO TO TO TO TO TO TO TO TO TO TO TO TO TO TO TO TO TO TO TO TO TO TO TO TO TO TO TO TO TO TO TO TO TO TO TO TO TO TO TO TO TO TO TO TO TO TO TO TO TO TO TO TO TO TO TO TO TO TO TO TO TO TO TO TO TO TO TO TO TO TO TO TO TO TO TO TO TO TO TO TO TO TO TO TO TO TO TO TO TO TO TO TO TO TO TO TO TO TO TO TO TO TO TO TO TO TO TO TO TO TO TO TO TO TO TO TO TO TO TO TO TO TO TO TO TO TO TO TO TO TO TO TO TO TO TO TO TO TO TO TO TO TO TO TO TO TO TO TO TO TO TO TO TO TO TO TO TO 	BL 5 3 3 8 5 2 2 0 3	PTS 47 43 26 22 22 15 22 7 15	MIN 38.9 34.7 26.7 27.0 17.1 17.9 17.2 7.5 25.6	REE 6.8 4.6 3.1 7.6 4.9 4.8 1.5 0.3 8.0 7.9	AS 2. 8. 2. 0. 0. 0. 1. 1. 0. 0. 0.	T S 7 1 2 1 1 1 3 0 3 0 3 0 3 0 5 0 9 0 9 0	STL 13 89 12 38 40 67 49 00 31	TO 2.8 3.9 1.3 0.9 0.9 0.8 1.2 0.5 1.9	BLK 0.97 0.37 0.29 2.41 0.75 0.42 0.07 0.00 0.90	27. 21. 12. 9. 7. 6. 6. 3. 6. 5.	rs 7 9 2 9 1 9 8 3 0 1	FG 18 14T 8T 9C 14 18	FGA 31 32T 16C 16C 21 28	FT 24 20 13 90 10	FT 2 2 1 1 1 1	PA F 26 24 .0T .1	18C 15C 9T 15C 20T	AST 9 16 8 2T 4 15	PTS 47T 43C 26T 22C 30 45
PLAYER Durant Westbrook Harden Ibaka Mohammed (TOT) Mohammed (OKC) Robinson (TOT) Robinson (OKC) Perkins (OKC) Cook	MIN R 52 48 42 39 36 32 43 19 35 33 31	EB AS 18 15 1 9 15 20 10 6 1 1 17 17	6 4 6 4 6 4 2 2 3 3 3 3 10 4 4 3 4 3	TO TO 4 7 5 8 5 4 2 3 3 5 3 4 5 4 6 1 3 4 4 2 3 4 2 3	BL 5 3 8 5 2 2 0 3 2	PTS 47 43 26 22 15 22 7 15 13	MIN 38.9 34.7 26.7 27.0 17.1 17.9 17.2 7.5 25.6 25.2	REF 6.8 4.6 3.1 7.6 4.9 4.8 1.5 0.3 8.0 7.9 1.7	AS 2. 3. 4. 2. 5. 0. 0. 0. 1. 1. 0. 0. 0. 0. 0. 0. 0. 0. 0. 0	T S 7 1. 2 1. 1 1. 3 0. 3 0. 9 0. 5 0. 9 0. 5 0. 9 0. 5 0. 9 0. 5 0.	STL .13 .89 .12 .38 .40 .67 .49 .00 .31 .41	TO 2.8 3.9 1.3 0.9 0.9 0.8 1.2 0.5 1.9 1.8	BLK 0.97 0.37 0.29 2.41 0.75 0.42 0.07 0.00 0.90 0.94	27. 21. 12. 9. 7. 6. 6. 3. 5. 5.	rs 7 9 2 9 1 9 8 3 0 1 6	FG 18 14T 8T 9C 14 18 12	FGA 31 32T 16C 16C 21 28 16	FT 24 20 13 90 10 15 8	FT 2 2 1 1 1 1	PA F 26 2 4 0 T 1 9 2	EB 18C 15C 9T 15C 20T 10 20	AST 9 16 8 2T 4 15 6	PTS 47T 43C 26T 22C 30 45 26
PLAYER Durant Westbrook Harden Ibaka Mohammed (TOT) Mohammed (OKC) Robinson (TOT) Robinson (OKC) Perkins (TOT) Perkins (OKC) Cook Sefolosha	MIN R 52 48 42 39 36 32 43 19 35 33 31 55	EB AS 18 15 1 9 15 20 10 6 1 17 17 5	ST S 6 4 6 5 2 2 3 3 3 3 10 5 4 0 4 3 4 3	TO TO 1 7 5 8 5 4 2 3 5 5 6 6 0 1 3 4 3 4 3 4 3 4 3 5 3 3	BL 5 3 3 8 5 2 2 0 3 2 1	PTS 47 43 26 22 15 22 7 15 13 20	MIN 38.9 34.7 26.7 27.0 17.1 17.9 17.2 7.5 25.6 25.2 13.9	REE 6.8 3.1 7.6 4.9 4.8 1.5 0.3 8.0 7.9 1.7 4.4	AS 2. 8. 2. 8. 2. 0. 0. 1. 1. 0. 0. 0. 0. 1. 1. 1. 1. 1. 1. 1. 1. 1.	T S 7 1 2 1 1 1 3 0 3 0 3 0 9 0 5 0 9 0 5 0 9 0 5 0 4 1	STL .13 .89 .12 .38 .40 .67 .49 .00 .31 .41 .33	TO 2.8 3.9 1.3 0.9 0.9 0.8 1.2 0.5 1.9 1.8 0.4	BLK 0.97 0.37 0.29 2.41 0.75 0.42 0.07 0.00 0.90 0.94 0.02	27. 21. 12. 9. 7. 6. 3. 6. 5. 5. 5.	rs 9 2 9 1 9 8 3 0 1 6 1	FG 18 14T 8T 9C 14 18 12 9 9	FGA 31 32T 16C 16C 21 28 16 21	FT 24 20 13 90 10 15 8 9	FT 2 2 1 1 1 1	PA F 26 22 4 0T 1 9 2 9	EB 18C 15C 9T 15C 20T 10 20 9 13T	AST 9 16 8 2T 4 15 6 5 7	PTS 47T 43C 26T 22C 30 45 26 27 22
PLAYER Durant Westbrook Harden Ibaka Mohammed (TOT) Mohammed (OKC) Robinson (OKC) Robinson (OKC) Perkins (TOT) Perkins (OKC) Cook Sefolosha Collison	MIN R 52 48 42 39 36 32 43 19 35 33 31 55	EB AS 18 15 1 9 15 20 10 6 1 17 17 5 13	ST S 6 4 6 5 2 3 3 3 10 5 4 0 4 3 3 5	TO TO 1 7 5 8 5 4 2 3 5 4 5 5 6 1 3 4 5 4 6 1 3 4 3 3 3 3 3 3	BL 5 3 3 8 5 2 2 0 3 2 0 3 2 1 4	PTS 47 43 26 22 15 22 7 15 13 20 15	MIN 38.9 34.7 26.7 27.0 17.1 17.9 17.2 7.5 25.6 25.2 13.9 25.9	REE 6.8 4.6 3.1 7.6 4.9 4.8 1.5 0.3 8.0 7.9 1.7 4.4	AS 2. 8. 2. 8. 2. 0. 0. 1. 0. 0. 0. 0. 0. 1. 1. 1. 1. 1. 1.	T S 7 1 2 1 1 1 3 0 3 0 3 0 9 0 5 0 9 0 5 0 9 0 5 0 9 0 5 0 4 1 0 0	STL 13 89 12 38 40 67 49 00 31 41 33 23	TO 2.8 3.9 1.3 0.9 0.9 0.8 1.2 0.5 1.9 1.8 0.4 0.7	BLK 0.97 0.37 0.29 2.41 0.75 0.42 0.07 0.00 0.90 0.94 0.02 0.48	PT 27. 21. 12. 9. 7. 6. 6. 3. 6. 5. 5. 5. 4.	rs 7 9 2 9 1 9 8 3 0 1 6 1 6	FG 18 14T 9C 14 18 12 9	FGA 31 32T 16C 16C 21 28 16 21 21 21	FT 24 20 13 90 10 15 8 9 8	FT 2 2 1 1 1 1	PA 1 26 2 4 0 T 1 9 2 9 8	EB 18C 15C 9T 15C 20T 10 20 9	AST 9 16 8 2T 4 15 6 5	PTS 47T 43C 26T 22C 30 45 26 27
PLAYER Durant Westbrook Harden Ibaka Mohammed (TOT) Mohammed (OKC) Robinson (TOT) Robinson (OKC) Perkins (TOT) Perkins (OKC) Cook Sefolosha	MIN R 52 48 42 39 36 32 43 19 35 33 31 55 35	EB AS 18 9 15 20 10 6 1 17 17 5 13 10	ST S 6 4 6 4 2 3 3 3 10 4 4 3 5 6 4 3	TO TO 1 7 5 8 5 4 2 3 5 4 2 3 5 4 6 1 4 3 5 3 6 1 3 3 3 3 3 3 3 3	BL 5 3 3 8 5 2 2 0 3 2 0 3 2 1 4 2	PTS 47 43 26 22 15 22 7 15 13 20 15 19	MIN 38.9 34.7 26.7 27.0 17.1 17.9 17.2 7.5 25.6 25.2 13.9 25.9 21.5	REE 6.8 4.6 3.1 7.6 4.9 4.8 1.5 0.3 8.0 7.9 1.7 4.4 4.5 1.5	AS* 2. 8. 2. 8. 2. 0. 0. 1. 0. 0. 0. 0. 1. 0. 0. 1. 0. 0. 1. 0. 0. 0. 0. 0. 0. 0. 0. 0. 0. 0. 0. 0. 0. 0. 0. 0. 0. 1. 1. 1.	T S 7 1. 2 1. 1 1. 3 0. 3 0. 5 0. 9 0. 5 0. 9 0. 5 0. 9 0. 5 0. 9 0. 5 0. 9 0. 5 0. 9 0.	STL 13 89 12 38 40 67 49 00 31 41 33 23 59	TO 2.8 3.9 1.3 0.9 0.9 0.8 1.2 0.5 1.9 1.8 0.4 0.7 0.8	BLK 0.97 0.37 0.29 2.41 0.75 0.42 0.07 0.00 0.90 0.94 0.02 0.48 0.44	27. 21. 12. 9. 7. 6. 6. 3. 6. 5. 5. 5. 4. 4.	rs .7 .9 .2 .9 .1 .9 .8 .3 .0 .1 .6 .1 .6 .2	FG 18 14T 8T 9C 14 18 12 9 9 12	FGA 31 32T 16C 21 28 16 21 21 21 21 21 21 21	FT 24 20 13 90 10 15 8 9 8 9	FT 2 2 1 1 1 1 1	PA F 36 2 4 0 T 1 9 2 9 8 0	REB 18C 15C 9T 15C 20T 10 20 9 13T 21	AST 9 16 8 2T 4 15 6 5 7 5	PTS 47T 43C 26T 22C 30 45 26 27 22 29
PLAYER Durant Westbrook Harden Ibaka Mohammed (TOT) Mohammed (OKC) Robinson (OKC) Robinson (OKC) Perkins (TOT) Perkins (OKC) Cook Sefolosha Collison Maynor	MIN RJ 52 48 42 39 36 32 43 19 35 33 31 55 33 31 55 24	EB AS 18 9 15 20 10 6 1 17 5 13 10 6	ST S 6 4 4 4 5 4 9	TO TO 1 7 5 8 5 4 2 3 5 4 5 4 5 4 5 4 5 4 5 4 5 4 5 3 4 3 5 3 3 3 3 3 3 4 2 3 3 4 2 3 3 4 2 3 3 4 2 2	BL 5 3 3 8 5 2 2 0 3 2 2 0 3 2 1 4 2 1	PTS 47 43 26 22 15 22 15 22 7 15 13 20 15 19 12	MIN 38.9 34.7 26.7 27.0 17.1 17.9 17.2 7.5 25.6 25.2 13.9 25.9 21.5 14.6	REE 6.8 4.6 3.1 7.6 4.9 4.8 1.5 0.3 8.0 7.9 1.7 4.4 4.5 1.5	AS ³ 2. 8. 2. 0. 0. 0. 1. 1. 0. 0. 0. 1. 1. 1. 2. 0. 0. 0. 0. 0. 0. 0. 0. 0. 0. 0. 0. 0.	T S 7 1. 2 1. 1 1. 3 0. 3 0. 3 0. 5 0. 9 0. 5 0. 9 0. 9 0. 9 0. 9 0. 9 0. 9 0. 9 0. 0 0. 0 0.	STL 13 89 12 38 40 67 49 00 31 41 33 23 59 43	TO 2.8 3.9 1.3 0.9 0.8 1.2 0.5 1.9 1.8 0.4 0.7 0.8 0.9	BLK 0.97 0.37 0.29 2.41 0.75 0.42 0.07 0.00 0.90 0.94 0.02 0.48 0.44 0.07	27. 21. 12. 9. 7. 6. 6. 3. 6. 5. 5. 5. 4. 4. 1.	rs .7 .9 .2 .9 .1 .9 .8 .3 .0 .1 .6 .1 .6 .2 .9	FG 18 14T 8T 9C 14 18 12 9 9 12 9	FGA 31 32T 16C 21 28 16 21 21 21 21 19 16	FT 24 20 13 90 10 15 8 9 8 9 65	FT 2 22 1 1 1 1	PA F .6 .2 .4 .0 T .9 .2 .9 .2 .9 .8 .0 .8 .0 .8 .0 .2 .4 .0 .2 .4 .0 .2 .4 .0 .2 .4 .0 .2 .4 .5 .5 .5 .5 .5 .5 .5 .5 .5 .5	REB 18C 15C 9T 15C 20T 10 20 9 13T 21 7	AST 9 16 8 2T 4 15 6 5 7 5 11	PTS 47T 43C 26T 22C 30 45 26 27 22 29 24
PLAYER Durant Westbrook Harden Ibaka Mohammed (TOT) Mohammed (OKC) Robinson (TOT) Robinson (OKC) Perkins (TOT) Perkins (OKC) Cook Sefolosha Collison Maynor Mullens	MIN RJ 52 48 42 39 36 32 43 19 35 33 31 55 35 24 29	EB AS 18 15 20 10 6 1 17 17 5 13 10 6 5	ST S 6 14 6 2 3 3 3 4 4 4 3 4 4 5 6 4 9 0	TO 7 <th7< th=""> 7 <th7< th=""> <th7< th=""></th7<></th7<></th7<>	BL 5 3 3 8 5 2 2 0 3 2 2 0 3 2 1 4 2 1 1	PTS 47 43 26 22 22 15 22 7 15 13 20 15 19 12 10	MIN 38.9 34.7 26.7 27.0 17.1 17.9 17.2 7.5 25.6 25.2 13.9 25.9 21.5 14.6 6.5	REE 6.8 4.6 3.1 7.6 4.9 4.8 1.5 1.7 4.4 4.5 1.5 1.5 0.6	AS ³ AS ⁴ 2 . 8 . 2 . 0 . 1 . 0 . 0 . 1 . 1 . 1 . 1 . 0 . 0 . 0 . 0 . 0 . 0 . 0 .	T S 7 1 2 1 1 1 3 0 3 0 3 0 5 0 9 0 5 0 9 0 5 0 9 0 0 0 0 0 3 0	STL 13 12 38 40 67 49 00 31 41 33 23 59 43 15	TO 2.8 3.9 1.3 0.9 0.9 0.8 1.2 0.5 1.9 1.8 0.4 0.7 0.8 0.9 0.6	BLK 0.97 0.37 0.29 2.41 0.75 0.42 0.07 0.00 0.90 0.94 0.02 0.48 0.44 0.07 0.23	PT 27. 21. 12. 9. 7. 6. 6. 3. 6. 5. 5. 5. 5. 4. 4. 1.	rs 7 9 2 9 1 9 8 3 0 1 6 1 6 2 9 6	FG 18 14T 8T 9C 14 18 12 9 9 12 9 4C	FGA 31 32T 16C 21 28 16 21 21 21 19 16 9C	FT 24 20 13 90 10 15 8 9 8 9 8 9 6 20	FT 2 22 1 1 1 1 1	PA F 6 2 4 0 T 1 9 2 9 8 0 8C 4C	EB 18C 15C 9T 15C 20T 10 20 9 13T 21 7 5C	AST 9 16 8 2T 4 15 6 5 7 5 11 1	PTS 47T 43C 26T 22C 30 45 26 27 22 29 24 10C
PLAYER Durant Westbrook Harden Ibaka Mohammed (TOT) Mohammed (OKC) Robinson (TOT) Robinson (TOT) Perkins (TOT) Perkins (OKC) Cook Sefolosha Collison Maynor Mullens Ivey	MIN RJ 52 48 42 39 36 32 43 19 35 33 31 55 33 31 55 35 24 29 18 18	EB AS 18 18 15 20 10 6 1 17 5 13 10 6 5 4 5	ST S 6 14 6 2 3 3 4 4 4 3 5 6 4 9 1 2 1 2 2 3 3 4 5 6 4 5 6 1 4 1 1 1 1 1 1 1 1 1 1 1 1 1	TO TO 4 7 8 5 8 4 2 3 5 3 5 5 3 5 6 0 1 1 3 4 4 2 3 3 3 4 4 2 3 3 3 4 4 2 3 3 4 2 3 3 4 4 2 1 3	BL 5 3 3 8 5 2 2 0 3 2 2 0 3 2 1 4 2 1 1 1	PTS 47 43 26 22 15 22 15 22 7 15 13 20 15 19 12 10 6 5	MIN 38.9 34.7 26.7 27.0 17.1 17.9 17.2 7.5 25.6 25.2 13.9 25.9 21.5 25.9 21.6 6.5 6.2	REE 6.8 4.6 3.1 7.6 4.9 4.8 1.5 0.3 8.0 7.9 1.7 4.4 4.5 1.5 1.8 0.8 0.19	AS ³ AS ⁴ 2 8 2 0 0 0 1 1 0 0 1 1	T S 7 1. 2 1. 1 1. 3 0. 3 0. 3 0. 5 0. 9 0. 5 0. 9 0. 5 0. 9 0. 0 0. 3 0. 2 0.	STL 113 89 12 38 40 67 49 00 31 41 33 23 59 43 15 24	TO 2.8 3.9 1.3 0.9 0.9 0.8 1.2 0.5 1.9 1.8 0.4 0.7 0.8 0.9 0.6 0.2	BLK 0.97 0.37 0.29 2.41 0.75 0.42 0.00 0.90 0.94 0.02 0.48 0.44 0.02 0.48 0.44 0.02 0.23 0.04	PT 27. 21. 12. 9. 7. 6. 6. 3. 6. 5. 5. 5. 4. 4. 1.	rs 7 9 2 9 1 9 8 3 0 1 6 1 6 2 9 6 0	FG 18 14T 8T 9C 14 18 12 9 9 12 9 4C 8	FGA 31 32T 16C 16C 21 28 16 21 21 19 16 9C 16	FT 24 20 13 90 10 15 8 9 8 9 6 20 6	FT 2 2 2 1 1 1 1	PA F C C C C C C C C	EB 18C 15C 9T 15C 20T 10 20 9 13T 21 7 5C 8	AST 9 16 8 2T 4 15 6 5 7 5 11 1 8	PTS 47T 43C 26T 22C 30 45 26 27 22 29 24 10C 19
PLAYER Durant Westbrook Harden Ibaka Mohammed (TOT) Mohammed (OKC) Robinson (TOT) Robinson (OKC) Perkins (TOT) Perkins (OKC) Cook Sefolosha Collison Maynor Mullens Ivey Aldrich	MIN RJ 52 48 42 39 36 32 43 19 35 33 31 55 35 35 24 29 18 18 8 18	EB AS 18 18 15 20 10 6 1 17 5 13 10 6 5 4 5 58 3	ST S 6 4 2 3 3 3 10 4 4 4 3 5 4 5 9 5 1 1	TO 7 70 1 7 8 5 8 4 2 3 5 3 5 6 0 1 1 3 4 4 2 3 3 3 4 4 2 1 3 3 4 4 2 1 3 3 4 4 2 1 3	BL 5 3 3 8 5 2 2 0 3 2 1 4 2 1 1 1 1 1 2 1	PTS 47 43 26 22 15 22 15 22 7 15 13 20 15 19 12 10 6 5 126 2	MIN 38.9 34.7 26.7 27.0 17.1 17.9 17.2 7.5 25.6 25.2 13.9 21.5 25.9 21.6 5 6.2 7.9	REE 6.8 4.6 3.1 7.6 4.8 1.5 0.3 8.0 7.9 1.7 9 4.4 4.5 1.5 1.5 1.8 0.9 4.2 8 0 9 1.7 9 4.4 4 4.5 1.5 1.5 1.5 1.5 1.5 1.5 1.5 1.5 1.5 1	AS 2. 8. 2. 8. 2. 9. 0. 0. 1. 1. 0.	T s 7 1 2 1 1 1 3 0 3 0 3 0 3 0 3 0 9 0 5 0 9 0 9 0 0 0 0 0 2 0 2 0 4 7	STL 13 89 12 38 40 67 49 00 31 41 33 23 59 43 15 24 28	TO 2.8 3.9 1.3 0.9 0.9 0.8 1.2 0.5 1.9 1.8 0.4 0.7 0.8 0.9 0.6 0.2 0.4	BLK 0.97 0.29 2.41 0.75 0.42 0.07 0.00 0.90 0.94 0.02 0.48 0.44 0.07 0.23 0.04 0.39 5.94	PT 27. 21. 12. 9. 7. 6. 6. 3. 6. 5. 5. 5. 4. 1. 1.	S 7 9 2 9 1 9 8 3 0 1 6 1 6 2 9 6 0 8	FG 18 14T 8T 9C 14 18 12 9 9 12 9 4C 8 2C	FGA 31 32T 16C 21 28 16 21 28 16 21 21 19 16 9C 16 3C	FT 24 20 13 90 10 15 8 9 8 9 8 9 6 20 6 10	FT 2 2 2 1 1 1 1 1	PA F C C C C C C C C	EB 18C 15C 9T 15C 20T 10 20 9 13T 21 7 5C 8 5C	AST 9 16 8 2T 4 15 6 5 7 5 11 1 8 1C	PTS 47T 43C 26T 22C 30 45 26 27 22 29 24 10C 19 5C

2010-11 DENVER NUGGETS VS. OKLAHOMA CITY THUNDER GAME SUMMARIES

GAME #28: THUNDER 114, NUGGETS 106 – Oklahoma City Arena, Oklahoma City, OK (12/25/10)											
	1 st	2 nd	3 rd	4 th	ОТ	Final					
DEN	34	24	27	21		106					
DEN OKC	26	30	32	26		114					

NOTABLES: The Nuggets jumped on the Thunder early, taking an eight-point first quarter lead behind an 11-0 scoring run in the closing minutes of the period ... OKC returned the favor in the second, piecing together a 10-0 run to erase a seven-point deficit (51-44) and remain within reach of Denver at the half (58-56) ... Kevin Durant exploded for 21 third quarter points to help the Thunder grab an 88-85 advantage heading into the final period ... Once again, Denver went cold in the fourth, shooting .375 (6-16) FG while allowing OKC to lead by as many as 12 in the period (113-101) ... The Nuggets committed 18 turnovers while recording only 15 assists in the losing effort. **GAME-CHANGERS:** Denver got a great deal of production from the point guard position with Chauncey Billups scoring 30 points and Ty Lawson adding 19 off the bench ... Kevin Durant poured in 44 points (14-20 FG, 12-15 FT) and seven boards in the win for OKC.

	GAME #41: NUGGETS 112, THUNDER 107 – Pepsi Center, Denver, CO (1/19/11)											
	1 st	2 nd	3rd	4 th	OT	Final						
OKC	24	31	31	21		107						
DEN	27	28	30	27		112						

NOTABLES: After jumping ahead by as many as 11 (25-14), the Nuggets were hit with a 10-0 scoring run in the closing three minutes as the Thunder pulled to within three thru one (27-24) ... Despite shooting .579 (11-19) FG in the second period, Denver was outshot (.650/13-20) and outscored (31-28) by Oklahoma City, who tied the game at 55 at the half ... The Nuggets never led in the third as Russell Westbrook scored 14 of his 28 points in the quarter to give OKC the 86-85 lead after three periods ... Denver held the Thunder to 21 points on .300 (6-20) FG in the fourth to earn the win ... The Nuggets had just eight turnovers ... A combined seven three-pointers were made on the night. **GAME-CHANGERS:** Carmelo Anthony registered 35 points (11-14 FT), seven rebounds and three steals to pace the Nuggets ... Kenyon Martin pulled down 11 rebounds in the win ... Westbrook finished with 28 points and 10 assists to lead the Thunder in the loss.

	GAME #77: THUNDER 101, NUGGETS 94 – Pepsi Center, Denver, CO (4/5/11)										
	1 st	2 nd	3rd	4 th	OT	Final					
OKC	27	21	21	32		106					
DEN	16	31	20	27		114					
NOTABLES:	Denver's 10-game hor	me winning streak	came to an end wit	th their loss to the 7	Fhunder The game	e was back and forth, with					
the Thunder or	wning an 11-point lead	d after one and ho'	Iding the Nuggets t	to a season-low for	first quarter points	with 16 Denver battled					
healt in the sec	and autocomina the Th	and an here 10 and a	witch acting OVC 5	10/ to $200/$ in the a	nortor The come of	tored alogo throughout the					

back in the second, outscoring the Thunder by 10 and outshooting OKC 52% to 39% in the quarter ... The game stayed close throughout the third, but the Nuggets missed nine free throws in the period which kept them from pulling away ... The Thunder went on a 16-2 run to early in the fourth to lead by as many as 13 ... The Nuggets made a run late and pulled to within four with :30 left, but couldn't close the gap. **GAME-CHANGERS:** Ty Lawson scored a career-high 28 points while Danilo Gallinari added 17 and Kenyon Martin chipped in 14 ... Kevin Durant led all scorers with 32 points to go with nine boards and Kendrick Perkins pulled in a game-high 14 rebounds for OKC.

GAME #79: THUNDER 104, NUGGETS 89 – Oklahoma City Arena, Oklahoma City, OK (4/8/11)											
	1 st	2 nd	3rd	4 th	OT	Final					
DEN	17	25	22	25		89					
OKC	17	31	27	29		104					

NOTABLES: Denver lost to Oklahoma City 104-89 on Friday night, just two games after losing to the Thunder on Tuesday night ... The Nuggets jumped out to an early 8-0 lead, but both teams struggled from the floor (Denver -29%, Oklahoma City 36%) in the quarter and the period ended in a 17-17 tie ... The Thunder began to pull away in the second, leading by as many as 16 in the quarter before the Nuggets went on a 6-0 run to pull with six at the half ... The Thunder pushed their lead into double-digits in the third, with Denver missing seven free throws in the quarter (5-12 FT) ... OKC then pulled away leading by a game-high 18 in the fourth which was too much for Denver to overcome.

GAME-CHANGERS: Nene led the Nuggets with 18 points and nine boards and Kenyon Martin chipped in with 14 points and 13 rebounds in the loss ... Kevin Durant led all scorers with 28 and Russell Westbrook added 17 points and eight assists for OKC.

Portland Trail Blazers (48-34)



No.	Player	Pos.	Ht.	Wt.	School/Country	Exp.
12	LaMarcus Aldridge	F/C	6-11	240	Texas	4
11	Luke Babbitt	F	6-9	225	Nevada-Reno	R
40	Earl Barron	C/F	7-0	250	Memphis	4
88	Nicolas Batum	F	6-8	200	France	2
23	Marcus Camby	C/F	6-11	235	Massachusetts	14
5	Rudy Fernandez	G	6-6	185	Spain	2
1	Armon Johnson	G	6-3	195	Nevada-Reno	R
17	Chris Johnson	С	6-11	211	LSU	R
2	Wesley Matthews	G	6-5	220	Marquette	1
24	Andre Miller	G	6-2	200	Utah	11
8	Patrick Mills	G	6-0	185	St. Mary's (CA)	1
52	Greg Oden	С	7-0	285	Ohio State	2
7	Brandon Roy	G	6-6	211	Washington	4
3	Gerald Wallace	F	6-7	201	Alabama	9
9	Elliot Williams	G	6-5	180	Memphis	R

Head Coach: Nate McMillan (North Carolina State) Assistant Coaches: Bernie Bickerstaff (San Diego), Bob Ociepka (Quincy College), Bill Bayno (Sacred Heart), Buck Williams (Maryland), Kaleb Canales (Texas-Arlington) Strength and Conditioning Coach: Bob Medina (UNLV) Head Athletic Trainer: Jay Jensen (Loma Linda) Assistant Athletic Trainer: Geoff Clark (Oregon State)

Series Information

2010-11	All-Time	Playoffs
Overall: 2-2	Overall: 70-79	Overall: 5-5
Home: 2-0	Home: 51-23	Home: 3-2
Road: 0-2	Road: 19-56	Road: 2-3

Through April 13 (48-34) PORTLAND TRAIL BLAZERS									:	2010-2	2011	REGUI	AR SE	EASON	STATIS	TICS						
				-FT	ET.D (OALS-	-3-	POINT	FG	- 77	THROWS-	B	REBOUN	IDS								
PLAYER	G GS	S MIN		FG	FG			FGA	PCT		TA PCT	OFF	DEF	TOT	AST	PF	DQ	STL	то	BLK	PTS	AVG
Aldridge	81 81	3211	L 7	07	141	5.50) 4	23	.174	351 4	44 .791	278	431	709	170	220	3	82	153	94	1769	21.8
Matthews	82 69	2758	3 4	40	97	.44	154	378	.407	266 3	15 .844	48	210	258	164	195	2	102	138	9	1300	15.9
Wallace (TOT)	71 63	3 2693	3 3	86	85	.45	1 62	186	.333	279 3	74 .746	111	458	569	173	183	3	105	152	63	1113	15.7
Wallace (POR)	23 15	5 821	L 1	34	26	.49	3 27	80	.338	69	90 .767	39	136	175	57	63	1	46	52	15	364	15.8
Miller	81 81	2650) 3	88	844	1.46) 4	37	.108	249 2	92 .853	97	205	302	566	171	0	114	197	12	1029	12.7
Batum	80 67	2522	2 3	67	80'	7.45	5 118	342	.345	138 1	64 .841	109	252	361	123	194	2	68	83	49	990	12.4
Roy	47 23	3 1310) 2	09	523	.40	38	114	.333	117 1	38 .848	28	93	121	129	76	0	37	55	12	573	12.2
Fernandez	78 3	3 1821	L 2	13	57	5.37) 116	361	.321	126 1	46 .863	37	135	172	193	134	1	87	88	14	668	8.6
Mills	64 (783	31	35	328	.41	2 47	133	.353	36	47 .766	19	32	51	109	63	0	27	62	1	353	5.5
Camby	59 51	1540) 1	17	294	1.39	3 0	1	.000	43	70 .614	182	424	606	121	140	0	40	62	92	277	4.7
Barron (TOT)	21 7	7 306	5	32	9			0		15	24 .625	32	44	76	11	46	1	8	16	6	79	3.8
Barron (POR)	2 1	37	7	3	11	.27	3 0	0		1	2 .500	4	10	14	3	4	0	0	3	0	7	3.5
A. Johnson	38 () 277	7	46	101			12	.417	13	22 .591	11	25	36	45	31	0	5	38	1	110	2.9
C. Johnson (TOT)	14 1	139	9	9	2	.42	9 0	0		15	20.750	12	20	32	3	21	0	3	10	9	33	2.4
C. Johnson (POR)	10 1	106	5	7	18	.38	9 0	0		13	18 .722	11	16	27	2	18	0	3	8	6	27	2.7
Babbitt	24 0) 137	7	15	5	.27	3 3	16	.188	3	9.333	6	24	30	6	15	0	2	8	2	36	1.5
TRAIL BLAZERS	82 -	19805	5 29	51	659		7 518		.345 :	1476 18					1736		10	660	1070	358	7896	96.3
OPPONENTS	82 -	19805	529	04	6218	3.46	7 529	1440	.367 :	1434 18	69 .767	868	2385	3253	1573	1743	15	566	1286	339	7771	94.8
		OTNOT		7 ME	нтс	10			777	EDACE I	ED CAME				~ .			-070	 _	ת היי	1TC CE1	CON
		SING								ERAGE I							•	- /			HIS SEA	
PLAYER	MIN	REB A	AST	ST	то в	PTS	MIN	REB	AS	г зт	l TO	BLK	с рі	s	FG	FGA	FT	FI	'A F	REB	AST	PTS
PLAYER Aldridge	MIN 51	REB <i>I</i> 19	AST 7	ST 4	TO B	PTS 7 42	MIN 39.6	REB 8.8	AS 2.2	r sı 1 1.0	L TO 1 1.9	BLK 1.16	PI 5 21.	'S 8	FG 16C	FGA 27T	FT 12	F1 T 1	'A F .5	REB 19C	AST 7T	PTS 42C
PLAYER Aldridge Matthews	MIN 51 50	REB 7 19 10	AST 7 9	ST 4 4	TO B	PTS 7 42 2 36	MIN 39.6 33.6	REB 8.8 3.1	AS 2.2 2.0	r sı 1 1.0 0 1.2	L TO 1 1.9 4 1.7	BLK 1.16 0.11	PI 21. 15.	2 S 8 9	FG 16C 11C	FGA 27T 20C	FT 12	F1 T 1 C 1	A F .5 .2C	EB 19C 10C	AST 7T 9C	PTS 42C 36C
PLAYER Aldridge Matthews Wallace (TOT)	MIN 51 50 45	REB 7 19 10 16	AST 7 9 8	ST 4 4 4	TO B 8 5 6	PTS 7 42 2 36 5 40	MIN 39.6 33.6 37.9	REB 8.8 3.1 8.0	AS 2.2 2.0 2.4	r sr 1 1.0 0 1.2 4 1.4	L TO 1 1.9 4 1.7 8 2.1	BLK 1.16 0.11 0.89	21. 21. 15.	9 7	FG 16C	FGA 27T	FT 12	F1 T 1 C 1	'A F .5	REB 19C	AST 7T	PTS 42C
PLAYER Aldridge Matthews Wallace (TOT) Wallace (POR)	MIN 51 50 45 45	REB 7 19 10 16 13	AST 7 9 8 8	ST 4 4 4 4	TO B 8 5 2 6 5	PTS 7 42 2 36 5 40 2 40	MIN 39.6 33.6 37.9 35.7	REB 8.8 3.1 8.0 7.6	AS: 2.2 2.0 2.4 2.5	r sr 1 1.0 0 1.2 4 1.4 5 2.0	L TO 1 1.9 4 1.7 8 2.1 0 2.3	BLK 1.16 0.11 0.89 0.65	21. 21. 15. 15.	2 S 8 9 7 8	FG 16C 11C 17	FGA 27T 20C 30	FT 12 10 17	F1 T 1 C 1 C 2	20 PA F	19C 10C 20	AST 7T 9C 10	PTS 42C 36C 42
PLAYER Aldridge Matthews Wallace (TOT) Wallace (POR) Miller	MIN 51 50 45 45 42	REB 7 19 10 16 13 9	AST 7 9 8 8 15	ST 4 4 4 4 5	TO BI 8 5 2 6 2 5 2 9 2	PTS 7 42 2 36 5 40 2 40 1 27	MIN 39.6 33.6 37.9 35.7 32.7	REB 8.8 3.1 8.0 7.6 3.7	AS 2.0 2.4 2.5 7.0	T ST 1 1.0 0 1.2 4 1.4 5 2.0 0 1.4	L TO 1 1.9 4 1.7 8 2.1 0 2.3 1 2.4	BLK 1.16 0.11 0.89 0.65 0.15	PI 5 21. 15. 5 15. 5 15. 5 12.	2 S 8 9 7 8 7	FG 16C 11C 17	FGA 27T 20C 30 31	FT 12 10 17 16	F1 T 1 C 1 C 2	20 F	EB 19C 10C 20	AST 7T 9C 10 22	PTS 42C 36C 42 52
PLAYER Aldridge Matthews Wallace (TOT) Wallace (POR) Miller Batum	MIN 51 50 45 45 42 42	REB 7 19 10 16 13 9 14	AST 7 9 8 8 15 5	ST 4 4 4 5 3	TO BI 8 5 2 6 2 5 2 9 2 4 4	PTS 7 42 2 36 5 40 2 40 1 27 4 25	MIN 39.6 33.6 37.9 35.7 32.7 31.5	REB 8.8 3.1 8.0 7.6 3.7 4.5	AST 2.0 2.4 2.5 7.0 1.5	T ST 1 1.0 0 1.2 4 1.4 5 2.0 0 1.4 5 0.8	L TO 1 1.9 4 1.7 8 2.1 0 2.3 1 2.4 5 1.0	BLK 1.16 0.11 0.89 0.65 0.15 0.61	21. 21. 15. 15. 5. 15. 5. 12. 12.	8 9 7 8 7 4	FG 16C 11C 17 22 11	FGA 27T 20C 30 31 17C	FT 12 10 17 16 7	F1 T 1 C 1 C 2 1 C 1	A F .5 .2C .2 .2 .2	EB 19C 10C 20 12 14C	AST 7T 9C 10 22 7	PTS 42C 36C 42 52 31
PLAYER Aldridge Matthews Wallace (TOT) Wallace (POR) Miller Batum Roy	MIN 51 50 45 45 42 47 47	REB 7 19 10 16 13 9	AST 7 9 8 15 5 6	ST 4 4 4 5 3 5	TO BI 5 2 6 2 9 2 4 4 5 2	PTS 7 42 2 36 5 40 2 40 1 27 4 25 2 29	MIN 39.6 33.6 37.9 35.7 32.7 31.5 27.9	REB 8.8 3.1 8.0 7.6 3.7 4.5 2.6	AS: 2.0 2.0 2.4 2.5 7.0 1.5 2.7	T SI 1 1.0 0 1.2 4 1.4 5 2.0 0 1.4 5 0.8 7 0.7	L TO 1 1.9 4 1.7 8 2.1 0 2.3 1 2.4 5 1.0 9 1.2	BLK 1.16 0.11 0.89 0.65 0.15 0.61 0.26	21. 5 21. 15. 5 15. 5 15. 5 12. 12. 5 12.	S 9 7 8 7 4 2	FG 16C 11C 17 22 11 16	FGA 27T 20C 30 31 17C 30	FT 12' 10' 17' 16 7' 19	F1 T 1 C 1 C 2 1 C 2	PA F 5 2C 22 7 8C 1	19C 10C 20 12 14C 14	AST 7T 9C 10 22 7 12	PTS 42C 36C 42 52 31 52
PLAYER Aldridge Matthews Wallace (TOT) Wallace (POR) Miller Batum Roy Fernandez	MIN 51 50 45 42 47 47 47	REB 7 19 10 16 13 9 14 10 7	AST 7 9 8 8 15 5	ST 4 4 4 5 3 5 5	TO BI 8 5 2 6 2 9 2 4 4 5 2 5 2 5 2 5 2 5 2 5 2 5 2 5 2	PTS 7 42 2 36 5 40 2 40 1 27 4 25 2 29 1 26	MIN 39.6 33.6 37.9 35.7 32.7 31.5 27.9 23.3	REB 8.8 3.1 8.0 7.6 3.7 4.5 2.6 2.2	AS: 2.3 2.0 2.4 2.5 7.0 1.5 2.7 2.5	T SI 1 1.0 0 1.2 4 1.4 5 2.0 0 1.4 5 0.8 7 0.7 5 1.1	L TO 1 1.9 4 1.7 8 2.1 0 2.3 1 2.4 5 1.0 9 1.2 2 1.1	BLK 1.16 0.11 0.89 0.65 0.15 0.61 0.26 0.18	21. 5 21. 15. 5 15. 5 15. 5 12. 12. 5 12. 8 8.	8 9 7 8 7 4 2 6	FG 16C 11C 17 22 11 16 9T	FGA 27T 20C 30 31 17C 30 16C	FT 12 10 17 16 7 19 10	F1 T 1 C 2 1 C 2 1 C 2 1	PA F .5 .2C .2 .2 .2 .2 .2 .2 .2 .2 .2 .2 .2 .2 .2	EB 19C 10C 20 12 14C 14 10	AST 7T 9C 10 22 7 12 9	PTS 42C 36C 42 52 31 52 26C
PLAYER Aldridge Mathews Wallace (TOT) Wallace (POR) Miller Batum Roy Fernandez Mills	MIN 51 50 45 45 42 47 47 47 44 29	REB 7 19 10 16 13 9 14 10 7 5	AST 7 9 8 15 5 6 8	ST 4 4 4 5 3 5 5 5	TO BI 8 5 2 6 1 5 2 9 2 5	PTS 7 42 2 36 5 40 2 40 1 27 4 25 2 29 1 26 1 23	MIN 39.6 33.6 37.9 35.7 32.7 31.5 27.9 23.3 12.2	REB 8.8 3.1 8.0 7.6 3.7 4.5 2.6 2.2 0.8	AS 2.2 2.0 2.4 2.5 7.0 1.5 2.5 1.5	T SI 1 1.0 0 1.2 4 1.4 5 2.0 0 1.4 5 0.8 7 0.7 5 1.1 7 0.4	L TO 1 1.9 4 1.7 8 2.1 0 2.3 1 2.4 5 1.0 9 1.2 2 1.1 2 1.1 2 1.0	BLK 1.16 0.11 0.89 0.65 0.15 0.61 0.26 0.18 0.02	PT 5 21 15 15 5 15 5 12 6 12 12 12 8 8 2 5	rs 8 9 7 8 7 4 2 6 5	FG 16C 11C 17 22 11 16 9T 7C	FGA 27T 20C 30 31 17C 30 16C 16C	FT 12' 100 170 16 70 19 10 50	FT T 1 1 1 1 2 1 2 1 2 1 2 1 2 1 2 1 2 1 1 2 1 1 2 1 1 2 1 1 1 1 1 1 1 1	PA F 5 2C 2 7 8C 1 0 6C	EB 19C 10C 20 12 14C 14 10 5C	AST 7T 9C 10 22 7 12 9 7C	PTS 42C 36C 42 52 31 52 26C 23C
PLAYER Aldridge Matthews Wallace (TOT) Wallace (POR) Miller Batum Roy Fernandez Mills Camby	MIN 51 50 45 42 47 47 47	REB 7 19 10 16 13 9 14 10 7	AST 7 9 8 15 5 6 8 7	ST 4 4 4 5 5 5 5 5 3	TO BI 8 5 2 6 5 5 2 9 3 4 4 5 2 5 2 4 4 5 4 4 4	PTS 7 42 2 36 5 40 2 40 1 27 4 25 2 29 1 26 1 23 5 16	MIN 39.6 33.6 37.9 35.7 32.7 31.5 27.9 23.3 12.2 26.1	REB 8.8 3.1 8.0 7.6 3.7 4.5 2.6 2.2 0.8 10.3	AS ² 2.0 2.4 2.5 7.0 1.5 2.5 2.5 2.5 1.7 2.5	T SI 1 1.0 0 1.2 4 1.4 5 2.0 0 1.4 5 0.8 7 0.7 5 1.1 7 0.4 1 0.6	I TO 1 1.9 4 1.7 8 2.1 0 2.3 1 2.4 5 1.0 9 1.2 2 1.1 2 1.0 8 1.1	BLK 1.16 0.11 0.89 0.65 0.15 0.61 0.26 0.18 0.02 1.56	PT 5 21. 15. 15. 15. 12. 12. 12. 12. 12. 5 12. 5 12. 5 12. 5 12. 5 12. 5 12. 6 12. 7 12. 8 8. 5 4.	28 8 9 7 8 7 4 2 6 5 7	FG 16C 11C 17 22 11 16 9T	FGA 27T 20C 30 31 17C 30 16C	FT 12 10 17 16 7 19 10	FT T 1 C 1 C 2 C 2 C 1 C 2 C 1 C 2 C 1 C 2 C 1 C 2 C 2 C 2 C 2 C 2 C 2 C 1 C 1 C 1 C 1 C 2 C	PA F .5 .2C .2 .2 .2 .2 .2 .2 .2 .2 .2 .2 .2 .2 .2	EB 19C 10C 20 12 14C 14 14 10 5C 27	AST 7T 9C 10 22 7 12 9 7C 11	PTS 42C 36C 42 52 31 52 26C 23C 37
PLAYER Aldridge Matthews Wallace (TOT) Wallace (POR) Miller Batum Roy Fernandez Mills Camby Barron (TOT)	MIN 51 50 45 45 42 47 47 47 44 29 43	REB 7 19 10 16 13 9 14 10 7 5 20	AST 7 9 8 15 5 6 8 7 8	ST 4 4 4 5 3 5 5 5	TO BI 8 5 2 6 5 2 9 5 2 4 4 5 5 2 4 4 3 3	L PTS 7 42 2 36 5 40 2 40 2 40 2 20 2 29 2 26 2 36 5 16 1 10	MIN 39.6 33.6 37.9 35.7 31.5 27.9 23.3 12.2 26.1 14.6	REB 8.8 3.1 8.0 7.6 3.7 4.5 2.6 2.2 0.8 10.3 3.6	AS ² 2.0 2.4 2.5 7.0 1.5 2.5 2.5 1.7 2.5 2.5 2.5 2.5 2.5 2.5 2.5 2.5 2.5 2.5	T SI 1 1.0 0 1.2 4 1.4 5 2.0 0 1.4 5 0.8 7 0.7 5 1.1 7 0.4 1 0.6 5 0.3	I TO 1 1.9 4 1.7 8 2.1 0 2.3 1 2.4 5 1.0 9 1.2 2 1.1 2 1.0 8 1.1 8 0.8	BLK 1.16 0.11 0.89 0.65 0.15 0.61 0.26 0.18 0.02 1.56 0.29	PT 5 21. 5 21. 15. 15. 5 15. 6 12. 7 12. 8 8. 2 5. 5 4. 3 3.	28 8 9 7 8 7 4 2 6 5 7 8	FG 16C 11C 17 22 11 16 9T 7C 16	FGA 27T 20C 30 31 17C 30 16C 16C 28	FT 12' 100 17' 16 7' 19 10 5' 13	FT T 1 C 1 C 2 C 2 C 1 C 2 C 1 C 2 C 1 C 2 C 1 C 2 C 2 C 2 C 2 C 2 C 2 C 1 C 1 C 1 C 1 C 2 C	PA F 5 2C 2 2 7 8C 1 0 6C 6	EB 19C 10C 20 12 14C 14 10 5C	AST 7T 9C 10 22 7 12 9 7C	PTS 42C 36C 42 52 31 52 26C 23C
PLAYER Aldridge Matthews Wallace (TOT) Wallace (POR) Miller Batum Roy Fernandez Mills Camby Barron (TOT) Barron (POR)	MIN 51 50 45 42 47 47 47 44 29 43 37 37	REB 2 19 10 16 13 9 14 10 7 5 20 13	AST 7 9 8 15 5 6 8 7 8 4	ST 4 4 4 5 3 5 5 3 4	TO BI 8 5 2 6 5 5 2 9 3 4 4 5 2 5 2 4 4 5 4 4 4	PTS 7 42 2 36 5 40 2 40 1 27 4 25 2 29 1 26 1 23 5 16 1 10 0 5	MIN 39.6 33.6 37.9 35.7 31.5 27.9 23.3 12.2 26.1 14.6 18.5	REB 8.8 3.1 8.0 7.6 3.7 4.5 2.6 2.2 0.8 10.3 3.6 7.0	AS ² 2.0 2.4 2.5 7.0 1.5 2.5 2.5 2.5 2.5 2.5 2.5 2.5 2.5 2.5 2	T SI 1 1.0 0 1.2 4 1.4 5 2.0 0 1.4 5 0.8 7 0.7 5 1.1 7 0.4 1 0.6 5 0.3 5 0.0	I TO 1 1.9 4 1.7 8 2.1 0 2.3 1 2.4 5 1.0 9 1.2 2 1.1 2 1.1 8 0.8 0 1.5	BLK 1.16 0.11 0.89 0.65 0.15 0.61 0.26 0.18 0.02 1.56 0.29 0.00	PT 5 21 15 15 15 12 12 12 12 12 12 12 13 12 14 12 15 12 12 12 13 12 14 12 15 12 16 12 17 12 18 8 19 3 10 3	25 8 9 7 8 7 4 2 6 5 7 8 5	FG 16C 11C 17 22 11 16 9T 7C 16 9	FGA 27T 20C 30 31 17C 30 16C 16C 28 17	FT 12' 100 17' 16 70 19 10 50 13 9	FT 1 1 1 1 1 1 1 1 1 1 1 1 1	PA F 5 2C 2 7 8C 1 0 6C 6 0	EB 19C 10C 20 12 14C 14 10 5C 27 18	AST 7T 9C 10 22 7 12 9 7C 11 4T	PTS 42C 36C 42 52 31 52 26C 23C 37 22
PLAYER Aldridge Matthews Wallace (TOT) Wallace (POR) Miller Batum Roy Fernandez Mills Camby Barron (TOT) Barron (POR) A. Johnson	MIN 51 50 45 45 42 47 47 47 44 29 43 37 37 35	REB 7 19 10 16 13 9 14 10 7 5 20 13 13 13 4	AST 7 9 8 15 5 6 8 7 8 4 3	ST 4 4 4 5 5 5 3 4 0	TO B 8 5 6 9 4 5 5 4 3 3 6	PTS 7 42 2 36 5 40 2 40 2 240 2 27 4 25 2 29 1 26 2 33 5 16 1 10 5 12	MIN 39.6 33.6 37.9 35.7 31.5 27.9 23.3 12.2 26.1 14.6 18.5 7.3	REB 8.8 3.1 8.0 7.6 3.7 4.5 2.6 2.2 0.8 10.3 3.6 7.0 0.9	AS ² 2.2 2.4 2.5 7.6 1.5 2.5 1.5 2.5 1.5 2.5 1.5 2.5 1.5 1.5 1.5 1.5	T ST 1 1.00 00 1.22 44 1.44 55 2.00 1.45 0.68 75 0.77 75 1.11 77 0.41 1 0.66 5 0.33 5 0.022	I TO 1 1.9 4 1.7 8 2.1 0 2.3 1 2.4 5 1.0 9 1.2 2 1.1 2 1.1 2 1.0 8 0.8 0 1.5 3 1.0	BLK 1.16 0.11 0.89 0.65 0.15 0.61 0.26 0.18 0.02 1.56 0.29 0.00 0.03	PT 5 21 15 15 15 12 12 12 12 12 12 12 13 12 14 12 15 12 12 12 13 12 14 12 15 12 15 12 16 12 17 12 18 8 19 3 10 3 13 2	28 8 9 7 8 7 4 2 6 5 7 8 5 9	FG 16C 11C 17 22 11 16 9T 7C 16 9 5C	FGA 27T 20C 30 31 17C 30 16C 16C 28 17 12C	FT 12' 100 17' 16 70 19 10 50 13 9 30	FT 1 1 1 1 2 1 2 1 2 1 2 1 2 1 2 1 2 1 2 1 2 1 2 1 2 1 2 1 1 2 1 1 2 1 1 1 1 1 1 1 1	PA F 5 2C 2 7 8C 1 0 6C 6 0 6C 6C	EB 19C 10C 20 12 14C 14 10 5C 27 18 4C	AST 7T 9C 10 22 7 12 9 7C 11 4T 5C	PTS 42C 36C 42 52 31 52 26C 23C 37 22 12C
PLAYER Aldridge Matthews Wallace (TOT) Wallace (POR) Miller Batum Roy Fernandez Mills Camby Barron (TOT) Barron (POR) A. Johnson C. Johnson (TOT)	MIN 51 50 45 42 47 47 47 44 29 43 37 37	REB 2 19 10 16 13 9 14 10 7 5 20 13 13	AST 7 9 8 15 5 6 8 7 8 4 3 5	ST 4 4 4 5 3 5 5 3 4 0 2	TO B 8 5 6 9 4 5 5 4 5 4 3 3 0	PTS 7 42 2 36 5 40 2 40 2 40 2 20 4 25 2 29 2 26 1 20 5 16 1 10 5 12 3 8	MIN 39.6 33.6 37.9 35.7 31.5 27.9 23.3 12.2 26.1 14.6 18.5	REB 8.8 3.1 8.0 7.6 3.7 4.5 2.6 2.2 0.8 10.3 3.6 7.0 0.9 2.3	AS ² 2.0 2.0 2.0 7.0 1.5 2.5 1.5 2.5 1.5 2.5 1.5 2.5 1.5 2.5 1.5 2.5 1.5 2.5 1.5 2.5 2.5 1.5 2.5 2.5 2.5 2.5 2.5 2.5 2.5 2.5 5 5 5	T ST 1 1.00 00 1.2 44 1.4 55 0.6 7 0.7 55 1.1 77 0.4 1 0.6 55 0.6 200 0.1	I TO 1 1.9 4 1.7 8 2.1 0 2.3 1 2.4 5 1.0 9 1.2 2 1.1 2 1.0 8 1.1 8 0.8 0 1.5 3 1.0 1 0.7	BLK 1.16 0.11 0.89 0.65 0.15 0.61 0.26 0.18 0.02 1.56 0.29 0.00	PT 5 21. 15. 15. 5 12. 5 12. 6 12. 7 12. 8 8. 2 5. 5 4. 9 3. 9 3. 9 2.	S 8 9 7 8 7 4 2 6 5 7 8 5 9 4	FG 16C 11C 17 22 11 16 9T 7C 16 9	FGA 27T 20C 30 31 17C 30 16C 16C 28 17	FT 12' 100 17' 16 70 19 10 50 13 9	FT 1 1 1 1 2 1 2 1 2 1 2 1 2 1 2 1 2 1 2 1 2 1 2 1 2 1 2 1 1 2 1 1 2 1 1 1 1 1 1 1 1	PA F 5 2C 2 7 8C 1 0 6C 6 0	EB 19C 10C 20 12 14C 14 10 5C 27 18	AST 7T 9C 10 22 7 12 9 7C 11 4T	PTS 42C 36C 42 52 31 52 26C 23C 37 22
PLAYER Aldridge Matthews Wallace (TOT) Wallace (POR) Miller Batum Roy Fernandez Mills Camby Barron (TOT) Barron (POR) A. Johnson	MIN 51 50 45 42 47 47 47 44 29 37 37 37 35 40	REB 7 19 10 16 13 9 14 10 7 5 20 13 13 13 4 13	AST 7 9 8 15 5 6 8 7 8 4 3 5 1	ST 4 4 4 5 3 5 5 3 4 0 2 1	TO B 8 5 6 5 4 5 4 5 4 4 3 6 2 5 2 5 4 5 5 5 5 5 5 5 5 5 5 5 5 5	PTS 7 42 2 36 5 40 2 40 2 40 4 25 2 29 2 26 2 23 5 16 1 0 5 12 8 8	MIN 39.6 33.6 37.9 35.7 31.5 27.9 23.3 12.2 26.1 14.6 18.5 7.3 9.9	REB 8.8 3.1 8.0 7.6 3.7 4.5 2.6 2.2 0.8 10.3 3.6 7.0 0.9	AS ² 2.2 2.4 2.5 7.6 1.5 2.5 1.5 2.5 1.5 2.5 1.5 2.5 1.5 1.5 1.5 1.5	T ST 1 1.00 00 1.2 44 1.4 5 2.00 0 1.4 5 2.00 0 1.4 5 2.1 7 0.4 1 0.6 5 0.3 5 0.02 2 0.2 2 0.3	I TO 1 1.9 4 1.7 8 2.1 0 2.3 1 2.4 5 1.0 9 1.2 2 1.1 8 0.8 0 1.5 1 0.7 0 0.8	BLR 1.16 0.11 0.89 0.65 0.15 0.61 0.26 0.18 0.02 1.56 0.29 0.00 0.03 0.64	PT 5 21. 15. 15. 5 12. 6 12. 7 12. 8 8. 2 5. 3 3. 3 2. 4 2. 0 2.	S 8 9 7 8 7 4 2 6 5 7 8 5 9 4 7 7 8 7 8 7 4 2 6 5 7 8 7 8 7 4 2 6 5 7 8 8 7 8 8 7 8 8 7 8 8 8 8 8 8 8 8 8 8 8 8 8	FG 16C 11C 17 22 11 16 9T 7C 16 9 5C	FGA 27T 20C 30 31 17C 30 16C 16C 28 17 12C	FT 12' 100 17' 16 70 19 10 50 13 9 30	FT I I I I I I I I	PA F 5 2C 2 7 8C 1 0 6C 6 0 6C 6C	EB 19C 10C 20 12 14C 14 10 5C 27 18 4C	AST 7T 9C 10 22 7 12 9 7C 11 4T 5C	PTS 42C 36C 42 52 31 52 26C 23C 37 22 12C
PLAYER Aldridge Matthews Wallace (TOT) Wallace (POR) Miller Batum Roy Fernandez Mills Camby Barron (TOT) Barron (POR) A. Johnson C. Johnson (TOT) C. Johnson (POR)	MIN 51 50 45 42 47 44 29 43 37 37 35 40 40	REB 7 19 10 16 13 9 14 10 7 5 20 13 13 4 13 13 13	\$ST 7 9 8 15 5 6 8 7 8 4 3 5 1 1	ST 4 4 4 4 5 3 5 5 5 3 4 0 2 1 1 1	TO BI 8 5 6 5 5 7 9 7 4 7 5 7 7 4 7 7 5 7 7 4 7 7 7 7 7 7 7 7 7 7 7 7 7 7 7 7 7	PTS 7 42 2 36 5 40 2 40 2 40 4 25 2 29 2 26 2 23 5 16 1 0 5 12 8 8	MIN 39.6 33.6 37.9 35.7 31.5 27.9 23.3 12.2 26.1 14.6 18.5 7.3 9.9 10.6	REB 8.8 3.1 8.0 7.6 3.7 4.5 2.6 2.2 0.8 10.3 3.6 7.0 0.9 2.3 2.7	AS ² 2.0 2.4 2.5 7.0 1.5 2.5 1.5 2.5 1.5 2.5 1.5 2.5 1.5 2.5 1.5 2.5 1.5 2.5 2.5 1.5 2.5 2.5 2.5 2.5 2.5 2.5 2.5 2.5 2.5 2	T ST 1 1.00 1.2 1.2 4 2.00 0 1.4 5 0.8 7 0.7 5 1.1 7 0.7 5 0.4 1 0.6 5 0.2 2 0.2 2 0.3 3 0.0	I TO 1 1.9 4 1.7 8 2.1 0 2.3 1 2.4 5 1.0 9 1.2 2 1.1 8 0.8 0 1.5 3 1.0 1 0.7 0 0.8 8 0.3	BLR 1.16 0.11 0.89 0.65 0.15 0.61 0.26 0.18 0.02 1.56 0.29 0.00 0.00 0.03 0.64 0.60	PT 5 21. 15. 15. 15. 12. 12. 12. 12. 12. 13. 12. 14. 12. 15. 12. 12. 12. 13. 12. 14. 12. 15. 12. 15. 12. 12. 1.	S 8 9 7 8 7 4 2 6 5 7 8 5 9 4 7 5	FG 16C 11C 17 22 11 16 9T 7C 16 9 5C 2C	FGA 27T 20C 30 31 17C 30 16C 16C 28 17 12C 8C	FT 12'100 170 16 70 19 10 50 13 9 30 6	FT I I I I I I I I	PA F 5 22 2 7 8 C 1 0 6 C 6 0 6 C 8 C	EB 19C 10C 20 12 14C 14 10 5C 27 18 4C 13C	AST 7T 9C 10 22 7 12 9 7C 11 4T 5C 1C	PTS 42C 36C 42 52 31 52 26C 23C 37 22 12C 8C
PLAYER Aldridge Matthews Wallace (TOT) Wallace (POR) Miller Batum Roy Fernandez Mills Camby Barron (TOT) Barron (POR) A. Johnson C. Johnson (FOR) Babbitt	MIN 51 50 45 42 47 47 47 44 29 43 37 35 40 40 33	REB 7 19 10 16 13 9 14 10 7 5 20 13 13 4 13 13 13 11	AST 7 9 8 8 15 5 6 8 7 8 4 3 5 1 1 3 3 1	ST 4 4 4 5 5 5 5 3 4 0 2 1 1 1 1	TO BI 8 5 5 2 9 5 4 5 5 2 4 5 3 0 6 2 2 2 2 1 1	PTS 7 42 2 36 5 40 2 40 2 40 2 20 2 29 1 26 1 10 5 16 1 10 5 5 8 8 8 8	MIN 39.6 33.6 37.9 35.7 32.7 31.5 27.9 23.3 12.2 26.1 14.6 18.5 7.3 9.9 910.6 5.7	REB 8.8 3.1 8.0 7.6 3.7 4.5 2.6 2.2 0.8 10.3 3.6 7.0 0.9 2.3 2.7 1.3 39.3	AST 2.2 2.0 2.4 2.5 7.0 1.5 1.5 1.5 1.5 1.5 1.5 1.5 1.5 1.5 1.5	T ST 1 1.0 0 1.2 4 1.4 5 2.0 0 1.4 5 0.8 7 0.7 5 1.1 7 0.4 1 0.6 5 0.3 5 0.2 2 0.3 3 0.0 2 8.0	TO 1 1.9 4 1.7 8 2.1 0 2.3 1 2.4 5 1.0 9 1.2 2 1.1 2 1.0 8 0.8 0 1.5 3 1.0 1 0.7 0 0.8 8 0.3 5 13.0	BLR 1.16 0.11 0.89 0.65 0.15 0.26 0.18 0.22 0.00 0.03 0.64 0.60 0.08	PT 5 21. 15. 15. 5 15. 5 12. 12. 12. 12. 12. 13. 12. 14. 12. 15. 12. 12. 12. 13. 12. 14. 12. 15. 12. 15. 12. 15. 12. 15. 12. 15. 12. 15. 12. 16. 12. 17. 12. 18. 2. 19. 2. 10. 2. 11. 96.	S 8978742657859475 3	FG 16C 11C 17 22 11 16 9T 7C 16 9 5C 2C 4C	FGA 27T 20C 30 31 17C 30 16C 16C 28 17 12C 8C 17C	FT 12'100 170 16 70 19 10 50 13 9 30 6 13	FT T 1 C 1 C 2 C 1 C 1 C 1 C 1 C 1 C 1 C 1 C 1 C 1 C 1	PA F 5 2C 2 7 8C 1 0 6C 6 0 6C 8C 2C	EB 19C 10C 20 12 14C 14 10 5C 27 18 4C 13C 11C	AST 7T 9C 10 22 7 12 9 7C 11 4T 5C 1C 3C	PTS 42C 36C 42 52 31 52 26C 23C 37 22 12C 8C 11C

2010-11 DENVER NUGGETS VS. PORTLAND TRAIL BLAZERS GAME SUMMARIES

GAME #12: TRAIL BLAZERS 86, NUGGETS 83 – Rose Garden, Portland, OR (11/18/10)											
	1 st	2 nd	3rd	4 th	ОТ	Final					
DEN	28	17	26	12		83					
POR	16	27	26	17		86					

NOTABLES: Denver jumped on the Blazers early, shooting .533 (8-15) FG to take a 28-16 lead after one period of play ... Portland opened the second quarter with a 13-1 scoring run to knot the game at 29, but Denver managed to hang on to a 45-43 halftime lead ... After a 10-2 run by Denver to open the third, Portland fought back (outscoring the Nuggets 19-6 during one stretch) to remain within two of Denver entering the fourth (71-69) ... Denver shot just .200 (3-15) FG in the final period while committing eight of their 18 turnovers to gift-wrap the win for Portland ... The Blazers outrebounded Denver 48-35 and held the Nuggets to just 16 paint points and two second chance points. **GAME-CHANGERS:** Carmelo Anthony's 18 points led five Nuggets in double figures ... Arron Afflalo also added 16 points and 11 rebounds in the loss ... LaMarcus Aldridge (24 pts and 10 rbs) and Wesley Matthews (20 pts and 10 rbs) paced the Trail Blazers.

GAME #30: NUGGETS 95, TRAIL BLAZERS 77 – Pepsi Center, Denver, CO (12/28/10)											
	1 st	2 nd	3rd	4 th	OT	Final					
POR	21	20	17	19		77					
DEN	25	23	30	17		95					

NOTABLES: The Nuggets shot .579 (11-19) FG in the opening quarter to take a 25-21 lead after one ... Neither team shot well in the second as Denver went 8-20 (.400) FG and Portland shot 8-18 (.444) FG, with Denver taking a 48-41 lead into halftime ... The third quarter belonged to the Nuggets as they held the Blazers to .348 (8-23) FG to take a 78-58 lead into the final period ... Despite another rough fourth quarter (17 points on .238/5-21 FG), Denver was never threatened ... The Nuggets outscored Portland 22-8 off turnovers ... The Trail Blazers attempted only eight free throws on the night (7-8).

GAME-CHANGERS: Chauncey Billups led the Nuggets with 18 points while dishing out nine assists ...J.R. Smith and Nene added 17 points apiece as all five Denver starters scored in double digits for the first time of the year ... LaMarcus Aldridge led Portland with 18 points 13 boards, while as posting a career-high seven blocked shots.

	GAME #49: NUGGETS 109, TRAIL BLAZERS 90 – Pepsi Center, Denver, CO (2/2/11)										
	1 st	2 nd	3 rd	4 th	OT	Final					
POR	23	23	24	20		90					
DEN	22	23	32	32		109					

NOTABLES: Despite shooting .381 (8-21) FG in the first quarter, Portland held on for a 23-22 lead thru the first ... The second quarter featured three ties and 10 lead changes as both teams notched 23 points to maintain the Blazers' one-point advantage at the half (46-45) ... Both teams shot the ball well in the third, with Denver outshooting (.632 to .579) and outscoring (32-24) Portland to claim a 77-70 lead going into the fourth ... The Nuggets blew the game open in the final period with the help of a 13-2 scoring run late in the quarter and 11-11 FT shooting ... A combined 10 turnovers were committed after the half (Denver -4) ... Denver outrebounded Portland 48-33 and shot .519 (40-77) FG.

GAME-CHANGERS: Three Nuggets scored 20+ points in the win, led by 22 points and 10 rebounds from Nene ... Chauncey Billups shot 4-7 3FG and finished with 20 points ... Wesley Matthews had 19 points for Portland, while Andre Miller added 11 and 10 assists.

	GAME	#60: TRAIL BLAZERS	107, NUGGETS 106 (O	T) – Rose Garden, Por	tland, OR (2/25/11)	
	1 st	2 nd	3rd	4 th	OT	Final
DEN	19	20	33	25	9	106
POR	25	24	16	32	10	107

NOTABLES: It wasn't a great start for Denver, shooting just .263 (5-19) FG and .167 (1-6) 3FG and trailed 25-19 after one period ... It didn't get any better in the second for the Nuggets as they shot .364 (8-22) FG and found themselves trailing by 10 at the half (49-39) ... Behind 23 points from Danilo Gallinari (11) and Wilson Chandler (12) in the third, Denver stormed ahead by seven (72-65) with the help of a 16-2 scoring run late in the period ... Portland fought back, scoring nine points (all three-pointers) in the final 39.9 seconds to send the game into overtime ... Portland shot 5-6 (.833) FT in OT to seal the win ... Denver outscored Portland 15-5 in transition and committed just nine turnovers.

GAME-CHANGERS: In only their second game as Nuggets, Gallinari and Chandler led Denver with 30 points and 20 points, respectively. Nene added 12 and 11 boards as well ... Brandon Roy pitched in 18 points and five boards off the bench to help Portland win.

San Antonio Spurs (61-21)

No.	Player	Pos.	Ht.	Wt.	School/Country	Exp.		
25	James Anderson	G	6-6	215	Oklahoma State	R		
45	DeJuan Blair	С	6-7	270	Pittsburgh	1		
15	Matt Bonner	F/C	6-10	235	Florida	6		
1	Da'Sean Butler	F	6-7	230	West Virginia	R		
21	Tim Duncan	F	6-11	255	Wake Forest	13		
20	Manu Ginobili	G	6-6	205	Argentina	8		
4	Daniel Green	G/F	6-6	210	North Carolina	1		
3	George Hill	G	6-2	180	IUPUI	2		
24	Richard Jefferson	F	6-7	230	Arizona	9		
34	Antonio McDyess	F/C	6-9	245	Alabama	14		
14	Gary Neal	G	6-4	210	Towson	R		
23	Steve Novak	F	6-10	240	Marquette	4		
9	Tony Parker	G	6-2	185	France	9		
11	Chris Quinn	G	6-2	175	Notre Dame	4		
22	Tiago Splitter	F	6-11	240	Brazil	R		

Head Coach: Gregg Popovich (Air Force Academy); Assistant Coaches: Mike Budenholzer (Pomona), Don Newman (Idaho), Brett Brown (Boston University), Chip Engelland (Duke), Chad Forcier (Seattle Pacific); Strength and Conditioning Coach: Mike Brungardt (Central State (OK)); Athletic Trainer: Will Sevening (Wisconsin-LaCrosse); Assistant Trainer: Chad Bergman (IUPUI).

	Series Information	
2010-11	All-Time	Playoffs
Overall: 1-3	Overall: 61-97	Overall: 6-20
Home: 1-1	Home: 43-36	Home: 3-8
Road: 0-2	Road: 18-61	Road: 3-12

Through April 13	3 (61-21)				SAN	ANTONIO	SPURS				2010-2	011 R	EGULAR S	EASON	STATIS	STICS
		-FIE	LD GOALS-	-3-POIN	r FG	-FREE	THROWS-	R	EBOUNDS-	-						
PLAYER	G GS MIN	FG	FGA PCT		PCT	FT FT		OFF	DEF TO		PF	DQ	STL TO	BLK	PTS	AVG
Parker	78 78 2528	555	1069 .519	25 70	.357	233 30	3.769	30	208 23	8 513	135	0	90 200	3	1368	17.5
Ginobili	80 79 2426	441	1018 .433	154 441	.349	357 41	0.871	42	253 29	5 393	163	0	123 174	28	1393	17.4
Duncan	76 76 2156	419	838 .500	0 4	.000	184 25	7.716	169	509 67	8 203	119	0	50 122	146	1022	13.4
Hill	76 5 2148	287	633 .453	77 204	.377	233 27	0.863	24	175 19	9 193	153	1	66 99	21	884	11.6
Jefferson	81 81 2459	304	642 .474	135 307	.440	148 19	5.759	54	256 31	0 107	164	0	38 93	34	891	11.0
Neal	80 1 1685	285	632 .451	129 308	.419	84 10	4 .808	21	175 19	6 96	148	0	27 78	4	783	9.8
Blair	81 65 1734	292	583 .501	0 2	.000	90 13	7.657	215	350 50	5 77	213	0	95 113	42	674	8.3
Bonner	66 1 1432	172	371 .464	105 230	.457	32 4	3.744	60	179 23	9 60	110	0	26 27	21	481	7.3
McDyess	73 16 1387	169	344 .491	0 1	.000	52 7	7.675	122	273 39	5 84	163	1	36 72	39	390	5.3
Green	8 0 92	17	35 .486	7 19	.368	0	0	3	12 1	5 2	7	0	2 5	1	41	5.1
Splitter	60 6 738	101	191 .529	0 1	.000	76 14	0.543	72	129 20	1 26	91	0	29 32	17	278	4.6
Anderson	26 2 286	31	81 .383	18 46	.391	14 1	8.778	2	21 2	3 18	24	0	3 13	6	94	3.6
Novak (TOT)	30 0 215	35	67 .522	26 46	.565	8	8 1.000	4	24 2	8 3	14	0	1 4	5	104	3.5
Novak (SA)	23 0 197	31	59 .525	23 42	.548	8	8 1.000	4		3 3	11	0	1 4	5	93	4.0
Quinn	41 0 292	33	91 .363		.297	-	8 .500	3		5 42	29	0	5 12		81	2.0
SPURS	82 - 19780	3148	6628 .475	685 1727	.397	1521 198	4.767	829	2603 343	2 1836	1556	2	602 1101	372	8502	103.7
OPPONENTS	82 - 19780	3127	6860 .456	479 1305	.367	1301 169	8.766	884	2494 337	8 1685	1701	12	567 1095	374	8034	98.0
PLAYER		E-GAME			AV EB AS	VERAGE PE ST STL	R GAME - TO			-CAREE FG	R HIGH FGA	•	SET, T=T FTA		AST	
	MIN REB A		O BL PTS					BLK				FT		REB		PTS
Parker	12 /		8 1 37 6 1 35		.1 6.		2.6	0.04		22	36 27	14	17	10 15	15T	55
Ginobili		<i>,</i>						0.35		16		18 17	19	15 27	14	48
Duncan Hill	38 18 38 9		6 7 28 6 4 30		.92. .62.		1.6	1.92		19	34 20C		24 12C	27	11T 11	53 30T
Jefferson	38 9 39 10		4 2 28		.6 2. .8 1.		1.3	0.28		11T 16	200	11C 16	120	21	12	42
Neal	37 8		4 2 20 5 1 25		.0 1.		1.1	0.42		10 9C	15C	10 7C		21 8C	12 4C	42 25C
Blair	42 15		5 3 28		.0 1.		1.0	0.03		14C	21T	7С 6Т		23	4C 5	23C 28T
Bonner	36 11		3 2 21		.0 1. .6 0.		0.4	0.32		140	17	70		17	5	28
McDyess	35 12		4 4 14		.00. .41.		1.0	0.52		17	32	15	21	22	7	20 46
Green	24 4	0 0	1 1 13		.4 1. .9 0.		0.6	0.13		17 5C	10C	2	21	4C	2	40 13C
Splitter	28 14		3 3 18	12.3 3			0.5	0.13		7C	10C	2 7C		14C	2 2C	18C
Anderson	27 2		4 1 10		.4 0. .9 0.		0.5	0.20		4C	9C	3C		2C	2C 3C	10C
Novak (TOT)	25 5	0 1	2 1 19		.90. .90.		0.1	0.23	3.5	8	15	6	7	8	4	23
Novak (SA)	25 5		2 1 19		.9 0.		0.1	0.22		0	10	J	'	0	Ŧ	20
Ouinn	23 3		3 1 10		.0 0. .6 1.		0.2	0.22		9	17	7	8	7	9т	26
SPURS				241.2 41			13.4		103.7	68	127	45	57	75	50	171
OPPONENTS				241.2 41			13.4	4.56		68	130	46	58	77	51	166

2010-11 DENVER NUGGETS VS. SAN ANTONIO SPURS GAME SUMMARIES

GAME #25: SPURS 113, NUGGETS 112 – Pepsi Center, Denver, CO (12/16/10)						
	1 st	2 nd	3 rd	4 th	OT	Final
SAS	28	29	28	28		113
DEN	37	23	24	28		112

NOTABLES: Denver registered 37 first quarter points by shooting .600 (15-25) FG to take a 37-28 lead thru one ... The Nuggets cooled off a bit in the second, managing just 23 points as San Antonio pulled to within three at the half (60-57) ... An 8-0 Spurs scoring run in the closing minutes of the third put San Antonio ahead 85-84 entering the final period ... Denver rallied from a 102-93 deficit to give Carmelo Anthony two game-winning shots, which he made – unfortunately Manu Ginobili also made one, while Melo's second game-winner was waved off due to of an offensive foul ... The Spurs shot .518 (43-83) FG in the win ... Denver totaled only one steal and just two transition points.

GAME-CHANGERS: The Nuggets were led by 31 points from Carmelo Anthony, as well as 20 from Arron Afflalo ... Four other Nuggets scored 10+ points, led by Nene's 19 ... Tim Duncan tallied 28 points (12-18 FG) and 16 rebounds in the win for the Spurs.

	G	AME #27: SPURS 109,	NUGGETS 103 – AT&T	Center, San Antonio,	TX (12/22/10)	
	1 st	2 nd	3 rd	4 th	OT	Final
DEN	27	29	33	14		103
SAS	26	33	21	29		109

NOTABLES: Both team started the game well, with Denver shooting .556 (10-18) FG and San Antonio shooting .571 (4-7) 3FG as the Nuggets led 27-26 thru one ... Little defense was played in the second as the teams combined to shoot .600 (24-40) FG with the Spurs jumping ahead 59-56 at the half ... Denver kicked up the defense in the third, holding San Antonio to 21 points on .400 (8-20) FG, while using an 11-4 scoring run to close the third with an 89-80 advantage ... The Nuggets completely fell apart in the fourth, shooting just .167 (4-24) FG for 14 points, including 0-9 3FG to gift wrap the game for San Antonio ... The Spurs scored 20 points off of Denver's 13 turnovers. **GAME-CHANGERS:** Filling in for the absent Carmelo Anthony (personal reasons), J.R. Smith notched 22 points and seven boards as a starter ... Ty Lawson added 22 points off the bench ... Manu Ginobili led San Antonio with 22 points (11 coming in the first period).

	GA	ME #40: SPURS 110), NUGGETS 97 – AT&T	Center, San Antonio,	TX (1/16/11)	
	1 st	2 nd	3 rd	4 th	OT	Final
DEN	24	21	22	30		97
SAS	20	37	25	28		110

NOTABLES: The Nuggets opened the game playing well, shooting .524 (11-21) FG to claim a 24-20 lead thru one quarter of play ... After grabbing a 32-20 lead early in the second, the Nuggets were outscored 37-13 the rest of the period as the Spurs shot .714 (15-21) FG in the second to take a 57-45 halftime lead ... Neither team could get any offense going in the third, with a combined 14-36 (.389) FG being shot as San Antonio stretched its advantage to 15 entering the fourth (82-67) ... The closest Denver could get in the fourth was nine (106-97) ... The Nuggets forced San Antonio into 20 turnovers, but allowed them to shoot .515 (35-68) FG as well ... Denver scored 52 points in the paint. **GAME-CHANGERS:** Al Harrington led the Nuggets with 18 points (4-8 3FG) off the bench, while Nene pitched in 17 to go along with seven rebounds, five steals and four assists ... Tony Parker (30 points) and Manu Ginobli (18) propelled the Spurs to the win.

GAME #72: NUGGETS 115, SPURS 112 – Pepsi Center, Denver, CO (3/23/11)						
	1 st	2 nd	3 rd	4 th	OT	Final
SAS	34	35	24	19		112
DEN	24	40	26	25		115

NOTABLES: The Nuggets won their eighth straight home game by beating the Spurs 115-112 in a thriller on Wednesday night ... The Spurs got up big in the first, leading by 14 late in the quarter and holding a 10-point lead after one ... The Nuggets shot just 38% in the first, but countered by shooting 64% in the second while scoring 40 points and cutting the lead to five at half ... Denver continued to chip away at the lead and pulled to within three heading into the fourth ... Denver finally regained the lead with 7:06 to play ... The game was tied with under one minute to play, and Wilson Chandler nailed a jumper with 29 seconds which proved to be the winning basket.

GAME-CHANGERS: Al Harrington came off the bench to score 27 points (8-12 FG) while both J.R. Smith and Raymond Felton added 18 off the bench as well ... Gary Neal scored a career-high 25 points and Manu Ginobili added 25 (18 in first half).

NUGGETS AND OPPONENTS ALL-TIME PLAYOFF HIGHS NUGGETS AND OPPONENTS ALL-TIME PLAYOFF LOWS POINTS (GAME) POINTS (GAME) DEN: 141 vs. San Antonio, 4/18/85 DEN: 76 @ San Antonio, 4/27/05 153 @ L.A. Lakers, 5/22/85 OPP: 63 @ New Orleans, 4/27/09 OPP: POINTS (HALF) POINTS (HALF) DEN: 73 twice, last vs. Utah (1st), 4/30/85 DEN: 30 @ San Antonio (2nd), 5/2/07 OPP: 87 @ Milwaukee (2nd), 4/23/78 OPP: 24 @ New Orleans (2nd), 4/27/09 POINTS (QTR.) POINTS (QTR.) DEN: 47 @ L.A. Lakers (1st), 5/14/85 DEN: 9 @ Minnesota (2nd), 4/21/04 OPP: 47 @ Milwaukee (4th), 4/23/78 OPP: 11 twice, last @ New Orleans (3rd), 4/27/09 FG MADE FG MADE DEN: 57 vs. San Antonio, 4/18/85 DEN: 27 twice, last @ L.A. Clippers, 4/24/06 OPP: OPP: 17 @ New Orleans, 4/27/09 67 twice, last @ L.A. Lakers, 5/22/85 FG ATTEMPTED FG ATTEMPTED DEN DEN:

OPP: FG PERCENTAGE

DEN: OPP-

3FG MADE DEN: OPP:

3FG ATTEMPTED DEN: OPP:

3FG PERCENTAGE DEN OPP:

FT MADE DEN: OPP:

FT ATTEMPTED DEN OPP:

FT PERCENTAGE DEN OPP:

OFF. REBOUNDS DEN: OPP:

DEF. REBOUNDS DEN: OPP:

TOTAL REBOUNDS DEN: OPP:

ASSISTS DEN: OPP:

PERSONAL FOULS DEN: OPP:

STEALS DEN: OPP:

TURNOVERS DEN: OPP:

BLOCKED SHOTS DEN: OPP:

109 twice, last vs. L.A. Lakers, 4/29/87 124 @ San Antonio, 5/4/83

.620 (57-92) vs. San Antonio, 4/18/85 .660 (64-97) @ Milwaukee, 4/23/78

11 twice, last vs. Utah, 4/17/10 12 @ L.A. Lakers, 4/23/08

28 vs. Dallas, 5/5/09 28 @ L.A. Lakers, 4/23/08

.750 (3-4) @ Utah. 5/5/85 1.000 (4-4) @ L.A. Lakers, 5/11/85

41 vs. Seattle, 4/29/88 49 @ L.A. Lakers, 4/25/87

49 vs. Los Angeles Lakers, 5/25/09 62 by Seattle, 5/5/78

.971 (34-35) vs. San Antonio, 5/1/90 1.000 (24-24) by L.A. Lakers, 5/29/09

23 vs. Houston, 5/8/86 26 by Phoenix, 4/20/82

49 vs. Portland, 5/1/77 56 @ San Antonio, 5/4/83

62 vs. Portland, 5/1/77 75 @ San Antonio, 5/4/83

51 @ San Antonio, 5/4/83

15 twice, last at New Orleans, 4/27/09 17 @ Phoenix, 4/19/83

31 vs. Milwaukee, 4/21/78

16 @ Utah, 5/17/94 14 by L.A. Lakers, 4/29/87 68 vs. Seattle, 5/2/94 54 @ New Orleans, 4/27/09

.322 (29-90) vs. Seattle, 5/1/88 .315 (17-54) @ New Orleans, 4/27/09

0 several times, last vs. L.A. Clippers, 4/27/06 0 several times, last by San Antonio, 5/1/90

0 three times, last vs. San Antonio, 4/18/85 0 @ Phoenix, 4/19/83

.000 several times, last vs. L.A. Clippers (0-11), 4/27/06 .000 several times, last by San Antonio (0-2), 5/1/90

6 @ Minnesota, 4/30/04 7 twice, last @ San Antonio, 5/2/07

10 @ Minnesota, 4/30/04 10 @ San Antonio, 4/22/07

.429 (9-21) @ L.A. Lakers, 4/23/87 .500 (7-14) @ San Antonio, 5/2/07

6 three times, last vs. New Orleans, 4/29/09 5 four times, last by L.A. Lakers, 4/26/08

17 vs. L.A. Lakers, 5/19/85 14 by Milwaukee, 4/21/78

32 @ Phoenix, 4/23/82 25 twice, last by Seattle, 5/2/94

8 vs. Utah, 5/19/94 10 @ New Orleans, 4/27/09

13 @ San Antonio, 4/22/07 14 @ Utah, 4/26/84

3 four times, last @ Phoenix, 4/24/83 1 by New Orleans, 4/22/09

6 twice, last vs. New Orleans, 4/22/09 6 @ Utah, 5/21/94

0 @ Milwaukee, 4/23/78 1 three times, last @ New Orleans, 4/27/09

41 @ L.A. Lakers, 5/14/85

39 vs. San Antonio, 5/2/95 40 by L.A. Clippers, 4/27/06

29 by Portland, 4/22/77

FT MADE DEN: OPP:

OPP:

DEN:

OPP.

DEN:

OPP:

DEN:

OPP:

DEN

OPP:

3FG MADE

FG PERCENTAGE

3FG ATTEMPTED

3FG PERCENTAGE

FT ATTEMPTED DEN OPP:

FT PERCENTAGE DEN OPP:

OFF. REBOUNDS DEN: OPP:

DEF. REBOUNDS DEN: OPP:

TOTAL REBOUNDS DEN: OPP:

ASSISTS DEN: OPP:

PERSONAL FOULS DEN: OPP:


STEALS DEN: OPP:

TURNOVERS DEN: OPP:

BLOCKED SHOTS DEN: OPP:

NUGGETS AND OPPONENTS INDIVIDUAL NBA PLAYOFF HIGHS

POINTS DEN: OPP:	42 three times last by Carmelo Anthony 4/17/10 49 by Kobe Bryant @ LAL, 4/23/08	FT Attempted DEN: OPP:	19 by Carmelo Anthony vs. LAC, 4/27/06 19 by Kevin Johnson @ PHX, 4/30/89 19 by Akeem Olajuwon vs. HOU, 5/2/86
FG MADE DEN:	18 by Carmelo Anthony vs. UTA 4/17/10		19 by Adrian Dantley @ UTA, 4/19/84
OPP:	18 by Kobe Bryant @ LAL, 4/23/08 18 by Akeem Olajuwon @ HOU, 4/26/86	MOST FT MADE, NO MISSES	
UPP:	18 by Akeem Olajuwon @ HOU, 4/20/80	DEN:	14 by Bryant Stith @ UTA, 5/17/94
		OPP:	15 by Adrian Dantley vs. UTA, 4/24/84
FG ATTEMPTED	31 by Alex English @ LAL, 5/14/85	011.	15 by Adrian Daniely VS. 0 174, 4/24/04
DEN:	30 by Kevin Garnett @ MIN, 4/18/04	OFF. REBOUNDS	
OPP:		DEN:	8 by Nenê @ SAS, 4/22/07
			8 by Marcus Camby vs. MIN, 4/24/04
MOST FG MADE,			8 by Fat Lever vs. UTA, 4/30/85
NO MISSES	6 by Brian Williams @ SEA, 4/28/94	OPP:	10 by Akeem Olajuwon @ HOU, 5/6/86
DEN:	5 by Felton Spencer @ UTA, 5/10/94		
OPP:		DEF. REBOUNDS	
		DEN:	17 by Marcus Camby @ SAS, 4/25/07
3FG MADE DEN:	8 by Chauncey Billups vs. NO, 4/19/09 8 by Michael Finley @ SAS, 5/2/07	OPP:	20 by Kevin Garnett, @ MIN, 4/21/04
OPP:		TOTAL REBOUNDS	
		DEN:	19 by Marcus Camby @ SAS, 5/2/07
3FG ATTEMPTED	12 by Michael Adams @ PHX, 4/30/89		19 by Brian Williams @ SEA, 5/8/94
DEN: OPP:	9 by Kobe Bryant @ LAL, 4/23/08 9 by Michael Finley @ SAS, 5/2/07	OPP:	22 by Kevin Garnett @ MIN, 4/21/04
		ASSISTS	
		DEN:	18 by Fat Lever vs. UTA, 4/30/85
MOST 3FG MADE,		OPP:	20 by Johnny Moore @ SAS, 4/27/83
NO MISSES	4 by Carmelo Anthony vs. UTA 4/25/10	<i>a</i>	
DEN:	4 by Brent Barry @ SAS, 4/27/05	STEALS	
OPP:		DEN:	7 by T.R. Dunn vs. POR, 4/20/86
ET MADE	14 hrs Dersont Stith @ LITA 5/17/04	OPP:	7 by Bobby Jones @ POR, 4/24/77
FT MADE DEN:	14 by Bryant Stith @ UTA, 5/17/94 14 by Dan Issel vs. POR, 4/22/77	OPP:	6 by Akeem Olajuwon @ HOU, 4/26/86
DEN:	14 by Dan Issel vs. POK, 4/22/77 18 by Kevin Johnson @ PHX, 4/30/89	BLOCKED SHOTS	
OPP:	10 by Kevin Johnson @ 111X, 4/30/07	DEN:	8 by Dikembe Mutombo (3), last @ UTA, 5/12/94
011.			7 by Akeem Olajuwon vs. HOU, 5/2/86
		OPP:	7 by Kareem Abdul-Jabbar vs. LAL, 4/10/79
L			



YEAR-BY-YEAR PLAYOFF RESULTS (SINCE 1976-77)

1976-77

RECORD: 5	0-32	PCT: .610	PLACE: 1ST
WESTERN C	ONFEREN	CE SEMIFINALS (E	LIMINATED 2-4)
4/20/77	Portland	101, @Denver 100	ß
4/22/77	@Denve	er 121, Portland 110	
4/24/77	@Portla	ind 110, Denver 106	
4/26/77	@Portla	ind 105, Denver 96	
5/1/77 @Denver 114, Portland 105			
5/2/77	@Portla	ind 108, Denver 92	

1977-78

RECORD:	48-34	PCT: .585	PLACE: 1ST
WESTERN	CONFEREN	ICE SEMIFINALS (W	/ON 4-3)
4/18/78	@Denv	er 119, Milwaukee 10	3
4/21/78	@Denv	er 127, Milwaukee 11	1 ()
4/23/78	@Milw	aukee 143, Denver 11	2
4/25/78	Denver	118, @Milwaukee 10	4
4/28/78	Milwau	kee 117, @Denver 11	2
4/30/78	@Milw	aukee 119, Denver 91	
5/3/78	@Denv	er 116, Milwaukee 11	0
WESTERN	CONFEREN	ICE FINALS (ELIMIN	IATED 2-4)
5/5/78	@Denv	er 116, Seattle 107	
5/7/78	Seattle	121, @Denver 112	
5/10/78	@Seatt	le 105, Denver 91	
5/12/78	@Seatt	le 100, Denver 94 🦯	
5/14/78	@Denv	er 123, Seattle 114	
5/17/78	@Seatt	le 123, Denver 108	

1978-79

RECORD:	47-35	PCT: .573	PLACE: 2ND
WESTERN	CONFEREN	CE MINI-SERIES (ELIMINATED 1-2)
4/10/79	@Denv	er 110. Los Angeles	105

PCT: .366

PLACE: 3RD

PLACE: 4TH

4/13/79	@Los Angeles 121, Denver 109	
4/15/79	Los Angeles 112, @Denver 111	

1979-80 (NOT IN PLAYOFFS)

RECORD: 30-52

1980-81 (NOT IN PLAYOFFS)

RECORD: 37-45 PCT: .451

1981-82

RECORD: 46-36		PCT: .561	PLACE: 2ND
WESTERN	CONFEREN	ICE MINI-SERIES (ELIMINATED 1-2)
4/20/82	@Denv	er 129, Phoenix 113	
4/23/82	@Phoer	nix 126, Denver 110	
4/24/82	Phoenix	124, @Denver 119	

1982-83

RECORD: 45-37		PCT: .549	PLACE: 2ND
WESTERN	CONFEREN	ICE MINI-SERIES (WON 2-1)
4/19/83	@Phoe	nix 121, Denver 108	
4/21/83	@Denv	er 113, Phoenix 99	
4/24/83	24/83 Denver 117. @Phoenix 112 (OT)		
WESTERN	CONFEREN	ICE SEMIFINALS (E	LIMINATED 1-4)
4/26/83	@San /	Antonio 152, Denver	133
4/27/83	@San /	Antonio 126, Denver	109
4/29/83	San An	tonio 127, @Denver	126 (OT)
5/2/83	@Denv	er 124, San Antonio	114
5/4/83	@San	Antonio 145 Denver	105

1983-84

RECORD :	38-44	PCT: .463	PLACE: 3RD
WESTERN	CONFEREN	ICE FIRST ROUND	ELIMINATED 2-3)
4/17/84	@Utah	123, Denver 121	NON -
4/19/84	Denver	132, @Utah 116	
4/22/84	@Denv	er 121, Utah 117	
4/24/84	Utah 12	9, @Denver 124	
4/26/84	@Utah	127, Denver 111	
1984	-85		

RECORD: 52-30 PCT: .634 PLACE: 1ST WESTERN CONFERENCE FIRST ROUND (WON 3-2) 4/18/85 @Denver 141, San Antonio 111 4/20/85 San Antonio 113, @Denver 111 4/23/85 Denver 115, @San Antonio 112 4/26/85 @San Antonio 116, Denver 111 4/28/85 @Denver 126, San Antonio 99 WESTERN CONFERENCE SEMIFINALS (WON 4-1) 4/30/85 @Denver 130, Utah 113 5/2/85 @Denver 131, Utah 123 (OT) 5/4/85 @Utah 131, Denver 123 Denver 125, @Utah 118 5/5/85 5/7/85 @Denver 116, Utah 104 WESTERN CONFERENCE FINALS (ELIMINATED 1-4) 5/11/85 @L.A. Lakers 139, Denver 122 5/14/85 Denver 136, @L.A. Lakers 114 5/17/85 L.A. Lakers 136, @Denver 118 5/19/85 L.A. Lakers 120, @Denver 116 5/22/85 @L.A. Lakers 153, Denver 109

1985-86

RECORD: 4	7-35	PCT: .573	PLACE: 2ND	
WESTERN C	ONFEREN	CE FIRST ROUND (WON 3-1)	
4/18/86	@Denv	er 133, Portland 126		
4/20/86	Portland	108, @Denver 106		
4/22/86	Denver	115, @Portland 104		
4/24/86	Denver	116, @Portland 112		
WESTERN C	ONFEREN	CE SEMIFINALS (E	LIMINATED 2-4)	
4/26/86	@Hous	ton 126, Denver 119		
4/29/86	@Hous	ton 119, Denver 101		
5/2/86	@Denv	er 116, Houston 115		
5/4/86	@Denv	er 114, Houston 111	(OT)	
5/6/86	@Hous	ton 131, Denver 103		
5/8/86	Houston	n 126, @Denver 122	(20T)	

1986-87

RECORD:	37-45	PCT: .451	PLACE: 4TH
WESTERN	CONFEREN	ICE FIRST ROUND	(ELIMINATED 0-3)
4/23/87	@L.A. L	akers 128, Denver 9	5
4/25/87	@L.A. L	akers 139, Denver 12	27
4/29/87	L.A. Lak	ers 140, @Denver 10	03

YEAR-BY-YEAR PLAYOFF RESULTS (SINCE 1976-77)



1987-88

RECORD: 54	-28 PCT: .659	PLACE: 1ST
WESTERN CO	NFERENCE FIRST ROUND (WON 3-2)
4/29/88	@Denver 126, Seattle 123	
5/1/88	Seattle 111, @Denver 91	
5/3/88	Denver 125, @Seattle 114	
5/5/88	@Seattle 127, Denver 117	
5/7/88	@Denver 115, Seattle 95	
WESTERN CO	NFERENCE SEMIFINALS (E	LIMINATED 2-4)
5/10/88	@Denver 126, Dallas 115	
5/12/88	Dallas 112, @Denver 108	
5/14/88	Denver 107, @Dallas 105	
5/15/88	@Dallas 124, Denver 103	
5/17/88	Dallas 110, @Denver 106	
5/19/88	@Dallas 108, Denver 95	
1988-8	89	

RECORD: 44-38		PCT: .537	PLACE: 3RD	
WESTERN	CONFEREN	ICE FIRST ROUND (ELIMINATED 0-3)	
4/28/89	@Phoe	nix 104, Denver 103		
4/30/89	@Phoe	nix 132, Denver 114		
5/2/89	Phoenix	(130. @Denver 121		

1989-90

RECORD:	43-39	PCT: .524	PLACE: 4TH
WESTERN	CONFEREN	CE FIRST ROUND	(ELIMINATED 0-3)
4/26/90	@San A	ntonio 119, Denver	103
4/28/90	@San A	ntonio 129, Denver	120
5/1/90	San Ant	onio 131, @Denver	120

1990-91 (NOT IN PLAYOFFS)

RECORD: 20-62 PCT: .244 PLACE: 7TH

1991-92 (NOT IN PLAYOFFS)

RECORD: 24-58 PCT: .293 PLACE: 4TH

1992-93 (NOT IN PLAYOFFS)

RECORD: 36-46

PCT: .439

PLACE: 4TH

4/30/05

5/2/05 5/4/05

1993-94

RECORD:	42-40	PCT: .512	PLACE: 4TH
WESTERN	CONFERE	ICE FIRST ROUND (WON 3-2)
4/28/94	@Seat	tle 106, Denver 82	
4/30/94	@Seat	tle 97, Denver 87 🔣	
5/2/94	@Denv	er 110, Seattle 93 🔇	
5/5/94	@Denv	er 94, Seattle 85 (OT)	
5/8/94	Denver	98, @Seattle 94 (OT)	
WESTERN	CONFEREN	ICE SEMIFINALS (E	LIMINATED 3-4)
5/10/94	@Utah	100, Denver 91	
5/12/94	@Utah	104, Denver 94	
5/14/94	Utah 1	11, @Denver 109 (OT)	
5/15/94	@Denv	er 83, Utah 82	
5/17/94	Denver	109, @Utah 101 (207	() (I)
5/19/94	@Denv	er 94, Utah 91	
5/21/94	@Utah	91, Denver 81	

1994-95

DECODD. 44		DCT. 500	
RECORD: 41-4		PCT: .500	PLACE: 4TH
		tonio 104. Denver	(ELIMINATED 0-3) 88
		tonio 122, Denver	
5/2/95	San Antor	nio 99, @Denver 9	5
1995-9	6 IN	OT IN PLAY	OFFS)
RECORD: 35-4	47	PCT: .427	PLACE: 4TH
1996-9	7 (N	OT IN PLAY	OFFS)
RECORD: 21-0	61	PCT: .256	PLACE: 5TH
1997-9	8 (N	OT IN PLAY	OFFS)
RECORD: 11-7	71	PCT: .134	PLACE: 7TH
1998-9	9 (N	OT IN PLAY	OFFS)
RECORD: 14-3	36	PCT: .280	PLACE: 6TH
1999-0	0 (N	OT IN PLAY	OFFS)
RECORD: 35-4	47	PCT: .427	PLACE: 5TH
2000-0) 1 (N	OT IN PLAY	OFFS)
RECORD: 40-4	42	PCT: .488	PLACE: 6TH
2001-0	12 (N	OT IN PLAY	OFFS)
RECORD: 27-	55	PCT: .329	PLACE: 6TH
2002-0	3 (N	OT IN PLAY	OFFS)
RECORD: 17-0	65	PCT: .207	PLACE: 7TH
2003-0)4		
RECORD: 43-3	39	PCT: .524	PLACE: 6TH
WESTERN CON	FERENCI	E FIRST ROUND	(ELIMINATED 1-4)
		ota 106, Denver 92	2
		ota 95, Denver 81 107, Minnesota 86	, (
4/27/04	Minnesota	a 84, @Denver 82	
4/30/04	@Minnes	ota 102, Denver 91	
2004-0	5		
RECORD: 49-3	33	PCT: .598	PLACE: 2ND
WESTERN CON	FERENC	E FIRST ROUND	(ELIMINATED 1-4)
		, @San Antonio 8	
		tonio 104, Denver	76

San Antonio 86, @Denver 78 San Antonio 126, @Denver 115 (OT)

@San Antonio 99, Denver 89

YEAR-BY-YEAR PLAYOFF RESULTS (SINCE 1976-77) & BIGGEST WINS/BIGGEST LOSSES

2005-06

GOETS

RECORD: 44	1-38	PCT: .543	PLACE: 1ST
WESTERN CO	NFEREN	CE FIRST ROUND	(ELIMINATED 1-4)
4/22/06	@L.A. CI	lippers 89, Denver 8	37
4/24/06	@L.A. CI	ippers 98, Denver	37
4/27/06	@Denve	r 94, L.A. Clippers	37
4/29/06	L.A. Clip	pers 100, @Denver	86
5/1/06	@L.A. CI	ippers 101, Denver	83

2006-07

RECORD: 4	15-37	PCT: .549	PLACE: 2ND
WESTERN (ONFEREM	ICE FIRST ROUND	ELIMINATED 1-4)
4/22/07	Denver	95, @San Antonio 8	9
4/25/07	@San /	Antonio 97, Denver 8	В
4/28/07	San An	tonio 96, @Denver 9	1 🕼
4/30/07	San An	tonio 96, @Denver 8	9
5/2/07	@San /	Antonio 93, Denver 7	B
0000	00		

2007-08

RECORD: 50-32		PCT: .610	PLACE: 2ND
WESTERN CO	NFEREN	CE FIRST ROUND	ELIMINATED 0-4)
4/20/08	@L.A. La	akers 128, Denver 1'	14
4/23/08	@L.A. La	akers 122, Denver 10	70
4/26/08	L.A. Lake	ers 102, @Denver 84	1
4/28/08	L.A. Lake	ers 107, @Denver 10	01

2008-09

RECORD:	54-28	PCT: .659	PLACE: 1ST	
WESTERN	CONFEREN	ICE FIRST ROUND	(WON 4-1)	
4/19/09	@Denv	er 113, New Orleans	84	
4/22/09	@Denv	er 108, New Orleans	93	
4/25/09	@New	Orleans 95, Denver 9	13	
4/27/09	Denver	121, @New Orleans	63	
4/29/09	@Denv	er 107, New Orleans	86	
WESTERN	CONFEREN	NCE SEMIFINALS (N	VON 4-1)	
5/3/09	@Denv	er 109, Dallas 95		
5/5/09	@Denv	er 117, Dallas 105		
5/9/09	Denver	106, @Dallas 105		
5/11/09	@Dalla	as 119, Denver 117		
5/13/09	@Denv	er 124, Dallas 110		
WESTERN	CONFEREN	ICE FINALS (ELIMI	NATED 2-4)	
5/19/09	@L.A. I	Lakers 105, Denver 10)3	
5/21/09	Denver	106, @L.A. Lakers 10)3	
5/23/09	L.A. La	kers 103, @Denver 9	1	
5/25/09	@Denv	er 120, L.A. Lakers 10)1	
5/27/09	@L.A. I	Lakers 103, Denver 94	4	
5/29/09	L.A. La	kers 119, @Denver 92	2	

2009-10

RECORD :	53-29	PCT: .646	PLACE: 1ST	
WESTERN	CONFERE	CE FIRST ROUND	(ELIMINATED 2-4)	
4/17/10	@Denv	er 126, Utah 113		
4/19/10	Utah 1	14, @Denver 111		
4/23/10	@Utah	105, Denver 93		
4/25/10	@Utah	117, Denver 106		
4/28/10	@Denv	er 116, Utah 102		
4/30/10	@Utah	112, Denver 104		

BIGGEST WINS

MARGIN	OPPONENT	SCORE	DATE	SITE
58^	New Orleans Hornets (Game 4)	121-63	4/27/09	New Orleans
30	San Antonio Spurs (Game 1)	141-111	4/18/85	Denver
29	New Orleans Hornets (Game 1)	113-84	4/19/09	Denver
27	San Antonio Spurs (Game 5)	126-99	4/28/85	Denver
24	Washington Capitols (Game 7)	143-119	4/28/70	Denver*
23	Kentucky Colonels (Game 7)	133-110	4/28/76	Denver*
22	Washington Capitols (Game 5)	132-110	4/23/70	Denver*
22	Los Angeles Lakers (Game 2)	136-114	5/14/85	Los Angeles

BIGGEST LOSSES

MARGIN	OPPONENT	SCORE	DATE	SITE	
44	Los Angeles Lakers (Game 5)	109-153	5/22/85	Los Angeles	
40	San Antonio Spurs (Game 5)	105-145	5/4/83	San Antonio	
37	Los Angeles Lakers (Game 3)	103-140	4/29/87	Los Angeles	
33	Los Angeles Lakers (Game 1)	95-128	4/23/87	Los Angeles	
31	Milwaukee Bucks (Game 3)	112-143	4/23/78	Milwaukee	
28	Kentucky Colonels (Game 2)	110-138	4/17/76	Denver*	
28	Milwaukee Bucks (Game 6)	91-119	4/30/78	Milwaukee	
28	Houston Rockets (Game 6)	103-131	5/6/86	Houston	
28	San Antonio Spurs (Game 2)	104-76	4/28/05	San Antonio	

^ Signifies an NBA Playoff Record.
* Signifies an ABA Playoff game.



INDIVIDUAL SINGLE GAME

			PLAYER	OPPONENT	DATE
MINUTES				UT UNENT	
	ABA NBA NBA	55 50 50	Ralph Simpson Bryant Stith Alex English	at Kentucky Colonels at Utah Jazz vs. Houston Bockets	4/25/76 5/17/94 5/8/86
POINTS	11071				0,0,00
	ABA NBA	45 42	Spencer Haywood Three times, last by Carmelo Anthony	vs. Washington Capitols vs. Utah Jazz	4/19/70 4/17/10
FIELD GOALS MADE					
	ABA NBA	19 18	Spencer Haywood Carmelo Anthony	vs. Washington Capitols vs. Utah Jazz	4/19/70 4/17/10
FIELD GOALS ATTEMPTED					
	ABA NBA	39 31	Spencer Haywood Alex English	vs. Washington Capitols at Los Angeles Lakers	4/19/70 5/14/85
MOST FIELD GOALS MADE, N	0 MISSES				ß
	ABA/NBA	6	Bison Dele	at Seattle SuperSonics	4/28/94
CONSECUTIVE FIELD GOALS M	ADE		R		
	ABA/NBA	8	Three times, last by Chris Andersen	vs./at New Orleans Hornets	4/19/09 4/27/09
THREE-POINT FIELD GOALS M	IADE				X
	ABA/NBA	8	Chauncey Billups	vs. New Orleans Hornets	4/19/09
THREE-POINT FIELD GOALS A	TTEMPTED				
	ABA/NBA	12	Michael Adams	at Phoenix Suns	4/30/89
FREE THROWS MADE					
	ABA NBA	15 14	Larry Jones Three times, last by Carmelo Anthony	vs. Oakland Oaks vs. Utah Jazz	4/13/69 4/19/10
FREE THROWS ATTEMPTED					
	ABA/NBA	19	Carmelo Anthony	vs. Los Angeles Clippers	4/27/06
MOST FREE THROWS MADE, I					
	ABA/NBA	14	Bryant Stith	at Utah Jazz	5/17/94
OFFENSIVE REBOUNDS					
	ABA NBA	13 8	Spencer Haywood Three times, last by Nenê	vs. Washington Capitols at San Antonio Spurs	4/19/70 4/22/07
DEFENSIVE REBOUNDS			R .		
DEI LINGINE NEDUUNUG	ABA	24	Spencer Haywood	vs. Los Angeles Stars	4/30/70
	NBA	17	Marcus Camby	at San Antonio Spurs	4/25/07
TOTAL REBOUNDS		~	C. C		
	ABA	31	Spencer Haywood	vs. Los Angeles Stars	4/30/70
	NBA NBA	19 19	Marcus Camby Bison Dele	at San Antonio Spurs at Seattle SuperSonics	5/2/07 5/8/94



INDIVIDUAL SINGLE GAME (CONT.)

			DIANED	OPPONENT	DATE
ASSISTS			PLAYER	OPPONENT	DATE
	ABA/NBA	18	Fat Lever	vs. Utah Jazz	4/30/85
STEALS					
	ABA	7	Three times	De ste el Ter il Dise	1/00/00
	NBA NBA	7	T.R. Dunn Bobby Jones	vs. Portland Trail Blazers at Portland Trail Blazers	4/20/86 4/24/77
BLOCKED SHOTS		× ×		°	°
	ABA/NBA	8	Dikembe Mutombo, three times, last	at Utah Jazz	5/12/94

INDIVIDUAL PLAYOFF SEASON (ALL ROUNDS COMBINED)

			PLAYER		YEAR
GAMES PLAYED	E				
	ABA/NBA	16	several players		2009
POINTS					
	ABA NBA	440 435	Spencer Haywood Carmelo Anthony		1970 2009
SCORING AVERAGE					
C)	ABA NBA	36.7 30.7	Spencer Haywood Carmelo Anthony	(440 in 12 games) (184 in 6 games)	1970 2010
MINUTES	<u>s</u>				
	ABA/NBA	619	Chauncey Billups		2009
FIELD GOALS MADE			< / /		
	ABA NBA	184 163	Spencer Haywood Alex English		1970 1985
FIELD GOALS ATTEMPTE	D				
	ABA NBA	357 322	Spencer Haywood Carmelo Anthony		1970 2009
FIELD GOAL PERCENTAG	E				
	ABA/NBA	.630	Chris Andersen	(34-54 in 15 games)	2009
THREE-POINT FIELD GOA	LS MADE				
	ABA/NBA	44	Chauncey Billups		2009
THREE-POINT FIELD GOA	LS ATTEMPTED				
Ø	ABA/NBA	106	J.R. Smith		2009
THREE-POINT FIELD GOA	L PERCENTAGE				
	ABA/NBA	.468	Chauncey Billups	(44-94 in 16 games)	2009
FREE THROWS MADE					
	ABA/NBA	119	Carmelo Anthony		2009
FREE THROWS ATTEMPT	ED				
	ABA/NBA	144	Carmelo Anthony		2009
FREE THROW PERCENTA	GE				
	ABA/NBA	1.000	Four times, last by Mahmoud Abdul-	Rauf (14-14 in 3 games)	1995

by Mahmoud Abdul-Rauf (14-14 in 3 games)



INDIVIDUAL PLAYOFF SEASON (ALL ROUNDS COMBINED - CONT.)

			PLAYER			YEAR
CONSECUTIVE FREE THROW	VS MADE					
	ABA NBA	31 24	Mack Calvin Chauncey Billups			1975 2009
OFFENSIVE REBOUNDS			i i i			
DITENSIVE REDOORDS	ABA	79	Spencer Haywood			1970
	NBA	45	Anthony Roberts			1978
DEFENSIVE REBOUNDS						
	ABA	158	Spencer Haywood		X	1970
	NBA	104	Dikembe Mutombo			1994
TOTAL REBOUNDS						
	ABA	237	Spencer Haywood			1970
	NBA	144	Dikembe Mutombo			1994
REBOUND AVERAGE	<u></u>		X	×		
	ABA NBA	19.8 14.8	Spencer Haywood Marcus Camby	(237 in 12 games) (74 in 5 games)		1970 2007
ACCIETE			danib,	(
ASSISTS	ABA/NBA	109	Chauncey Billups	3	1 CEN	2009
	ADA/INDA	109	chauncey binups			2009
ASSISTS AVERAGE						
	ABA/NBA	9.5	Fat Lever	(19 in 2 games)		1989
TURNOVERS			G			
	ABA	58 46	Ralph Simpson Robert Pack			1976 1994
	NDA	40	HUDERLIGCK			1334
STEALS		S				<u>ve</u>
	ABA/NBA	28	Carmelo Anthony			2009
PERSONAL FOULS	<u> </u>	<u> </u>	C.	×	XOX.	
	ABA/NBA	65	Nenê			2009
DISQUALIFICATIONS			CO CO			C
	ABA/NBA	3	Kenyon Martin			2009
	ABA/NBA	3	Nenê			2009
BLOCKED SHOTS						
	ABA/NBA	69	Dikembe Mutombo			1994
TEAM SINGL	EGAME		C.			
			OPPONENT			DATE
MINUTES PLAYED						
	ABA/NBA	290	Three times, last at l	Jtah Jazz		5/17/94
POINTS						
	ABA	143	Twice, last vs. Wash	ington Capitols		4/28/70
	NBA	141	vs. San Antonio Spu			4/18/85
FIELD GOALS MADE			C	3		
	ABA/NBA	57	vs. San Antonio Spu	2		4/18/85

PLAYOFF RECORDS



S)

TEAM SINGLE GAME (CONT.)

ABA NBA	110 109	vs. Washington Capitols vs. Houston Rockets	4/28/70 5/8/86
ABA/NBA	.620	vs. San Antonio Spurs (57-93)	4/28/85
ADE			
ABA/NBA	11	Three times, last vs. Utah Jazz	4/17/10
TEMPTED			
ABA/NBA	28	vs. Dallas Mavericks	5/5/09
	(S)		
ABA/NBA	41	vs. Seattle SuperSonics	5/5/88
ABA/NBA	49	vs. Los Angeles Lakers	5/25/09
ABA NBA	1.000 .971	vs. Indiana Pacers (14-14) vs. San Antonio Spurs (34-35)	4/27/75 5/1/90
ABA/NBA	23	vs. Houston Rockets	5/8/86
ABA/NBA	49	vs. Portland Trail Blazers	5/1/77
ABA	79 62	vs. Los Angeles Stars vs. Portland Trail Blazers	4/30/70 5/1/77
ABA/NBA	41	at Los Angeles Lakers	5/14/85
			0,11,00
	21	ve Milwaukoo Bucke	4/21/78
ADA/INDA	31	VS. WINWOUKEE DUCKS	4/21/70
4.0.4	10	and the bound	4/40/75
NBA	15	vs. Utan Stars Three times, last vs. Dallas Mavericks	4/16/75 5/3/09
ABA	39	at Oakland Oaks	4/12/69
NBA NBA	39 39	at Utah Jazz vs. San Antonio Spurs	4/30/10 5/2/95
	/		2,2,00
	NBA ABA/NBA	NBA 109 ABA/NBA .620 ADE .620 ABA/NBA 11 ITTEMPTED .620 ABA/NBA 28 ABA/NBA 28 ABA/NBA 41 ABA/NBA 49 ABA/NBA 49 ABA/NBA 49 ABA/NBA 23 ABA/NBA 49 ABA/NBA 49 ABA/NBA 49 ABA/NBA 49 ABA/NBA 41 ABA/NBA 41 ABA/NBA 31 ABA/NBA 31 ABA/NBA 15 ABA 39	NBA 109 vs. Houston Rockets ABA/NBA .620 vs. San Antonio Spurs (57-93) ADE





PLAYOFF RECORDS & SERIES RECORDS

TEAM PLAYOFF SEASON (ALL ROUNDS COMBINED - CONT.)

				YEAR
ASSISTS AVERAGE		ABA/NBA	31.5 (252 in 8 games)	1983
TURNOVERS				
- Colored - Colo		ABA NBA	262 243	1976 1985
STEALS	(X)			
		ABA/NBA	148	1985
PERSONAL FOULS				
		ABA/NBA	413	2009
DISQUALIFICATIONS				
8		ABA/NBA ABA/NBA	8 8	2009 1978
BLOCKED SHOTS				
		ABA/NBA	119	1994

INDIVIDUAL SERIES RECORDS

MINUTES PLAYED

HHHS

 \mathbb{N}

	3-Game Series	122	David Thompson, 1979 vs L.A. Lakers
	4-Game Series	163	Alex English, 1986 vs Portland
	5-Game Series	223	Allen Iverson, 2007 vs San Antonio
	6-Game Series	254	Carmelo Anthony, 2010 vs Utah
	7-Game Series	315	Dikembe Mutombo, 1994 vs Utah
AVERAGE MINUTES PER GAME			
	3-Game Series	40.7	David Thompson, 1979 vs L.A. Lakers
	4-Game Series	40.8	Alex English, 1986 vs Portland
	5-Game Series	44.6	Allen Iverson, 2007 vs San Antonio
	6-Game Series	43.3	Fat Lever, 1988 vs Dallas
	7-Game Series	45.0	Dikembe Mutombo, 1994 vs Utah
FIELD GOALS			
	3-Game Series	38	David Thompson, 1979 vs L.A. Lakers
	4-Game Series	42	Alex English, 1986 vs Portland
	5-Game Series	60	Alex English, 1984 vs Utah
	6-Game Series	68	Alex English, 1986 vs Houston
	7-Game Series	74	David Thompson, 1978 vs Milwaukee
FIELD GOALS ATTEMPTED			
	3-Game Series	69	David Thompson, 1979 vs L.A. Lakers
	4-Game Series	89	Alex English, 1986 vs Portland
	5-Game Series	114	Allen Iverson, 2007 vs San Antonio
	6-Game Series	141	Alex English, 1986 vs Houston
	7-Game Series	159	David Thompson, 1978 vs Milwaukee
FIELD GOAL PERCENTAGE			
	3-Game Series	.706	Danny Schayes (12-17), 1987 vs L.A. Lakers
	4-Game Series	.565	Elston Turner (13-23), 1986 vs Portland
	5-Game Series	.750	Chris Andersen (12-16), 2009 vs
			New Orleans
	6-Game Series	.679	Danny Schayes (36-53), 1988 vs Dallas
	7-Game Series	.692	Robert Smith (9-13), 1978 vs Milwaukee



INDIVIDUAL SERIES RECORDS (CONT.)

THREE-POINT FIELD GOALS

	3-Game Series	10	Michael Adams, 1989 vs Phoenix
	4-Game Series	7	J.R. Smith, 2008 vs L.A. Lakers
	5-Game Series	19	Chauncey Billups, 2009 vs New Orleans
	6-Game Series	14	J.R. Smith, 2009 vs L.A. Lakers
	7-Game Series	10	Reggie Williams, 1994 vs Utah
THREE-POINT FIELD GOALS ATTEMPTED	7 Guillo Gollos	10	neggie Williams, feer ve etali
. (3).	3-Game Series	22	Michael Adams, 1989 vs Phoenix
	4-Game Series	22	J.R. Smith, 2008 vs L.A. Lakers
	5-Game Series	33	J.R. Smith, 2009 vs New Orleans
	6-Game Series	47	J.R. Smith, 2009 vs L.A. Lakers
	7-Game Series	27	Reggie Williams, 1994 vs Utah
THREE-POINT FIELD GOAL PERCENTAGE	7-Gaine Series	21	neggie williams, 1994 vs otan
	3-Game Series	.667	Fat Lever (2-3), 1989 vs Phoenix
	4-Game Series	1.000	Fat Lever (2-2), 1986 vs Portland
	5-Game Series	.667	Rob Williams (2-3), 1983 vs San Antonio
	6-Game Series	1.000	Fat Lever (2-2), 1988 vs Dallas
FREE THROWS	7-Game Series	.500	LaPhonso Ellis (1-2), 1994 vs Utah
	0.0	05	
	3-Game Series	25	David Thompson, 1979 vs L.A. Lakers
	4-Game Series	26	Calvin Natt, 1986 vs Portland
	5-Game Series	40	Danny Schayes, 1987 vs Seattle
	6-Game Series	62	Carmelo Anthony, 2009 vs L.A. Lakers
	7-Game Series	37	David Thompson, 1978 vs Milwaukee
FREE THROWS ATTEMPTED			
	3-Game Series	31	David Thompson, 1979 vs L.A. Lakers
	4-Game Series	33	Allen Iverson, 2008 vs L.A. Lakers
	5-Game Series	52	Carmelo Anthony, 2006 vs L.A. Clippers
	6-Game Series	75	Carmelo Anthony, 2009 vs L.A. Lakers
FREE THROWS WITHOUT A MISS	7-Game Series	47	David Thompson, 1978 vs Milwaukee
THEE THIOWS WITHOUT A MISS	3-Game Series	18	Kiki Vandowasha 1092 ya Dhaaniy
	4-Game Series	3	Kiki Vandeweghe, 1982 vs Phoenix Nenê, 2008 vs L.A. Lakers
	4-Game Series	3	Wayne Cooper, 1986 vs Portland
	5-Game Series	9	Mahmoud Abdul-Rauf, 1994 vs Seattle
	6-Game Series	8	Mack Calvin, 1978 vs Seattle
	7-Game Series	3	Darnell Hillman, 1978 vs Seattle
POINTS	, -uanie Series	3	Barrien Fininian, 1970 vs winwdukee
	3-Game Series	84	David Thompson, 1979 vs L.A. Lakers
	4-Game Series	98	Allen Iverson, 2008 vs L.A. Lakers
	4-Game Series	98	Alex English, 1986 vs Portland
	5-Game Series	153	Alex English, 1985 vs Seattle
	6-Game Series	184	Carmelo Anthony, 2010 vs Utah
	7-Game Series	187	David Thompson, 1978 vs Milwaukee
AVERAGE POINTS PER GAME			
	3-Game Series	28.0	David Thompson, 1979 vs L.A. Lakers
	4-Game Series	24.5	Allen Iverson, 2008 vs L.A. Lakers
	4-Game Series	24.5	Alex English, 1986 vs Portland
		00.0	Alex English, 1985 vs Utah
	5-Game Series	30.6	
	5-Game Series 6-Game Series 7-Game Series	30.6 30.7 26.7	Carmelo Anthony, 2010 vs Utah David Thompson, 1978 vs Milwaukee



S)

INDIVIDUAL SERIES RECORDS (CONT.)

OFFENS	IVE R	ERO	UNDC

OFFENSIVE REBOUNDS	XeX.			
		3-Game Series	14	Tom Boswell, 1979 vs L.A. Lakers
		4-Game Series	19	Carmelo Anthony, 2008 vs L.A. Lakers
		5-Game Series	22	Nenê, 2007 vs San Antonio
		6-Game Series	20	Danny Schayes, 1986 vs Houston
		7-Game Series	26	Dikembe Mutombo, 1994 vs Utah
DEFENSIVE REBOUNDS			20	
		3-Game Series	21	Fat Lever, 1990 vs San Antonio
		3-Game Series	21	Dan Issel, 1979 vs L.A. Lakers
		4-Game Series	42	Marcus Camby, 2008 vs L.A. Lakers
		5-Game Series	62	Marcus Camby, 2000 vs LA. Lakers Marcus Camby, 2007 vs San Antonio
		6-Game Series	40	Dan Issel, 1977 vs Portland
		7-Game Series	40 53	Dikembe Mutombo, 1994 vs Utah
TOTAL REBOUNDS		7-dame Series	00	Dikembe Wutombo, 1994 vs Otan
		2 Came Carias	32	Fet Leves 1000 vs Can Astania
		3-Game Series 4-Game Series	53	Fat Lever, 1990 vs San Antonio
		4-Game Series	53 74	Marcus Camby, 2008 vs L.A. Lakers
				Marcus Camby, 2007 vs San Antonio
		6-Game Series	58	Dan Issel, 1977 vs Portland
AVERAGE REBOUNDS PER	GAME	7-Game Series	82	Dikembe Mutombo, 1994 vs Utah
		3-Game Series	10.0	Fat Lover 1000 ve San Antonia
		3-Game Series	10.3 13.3	Fat Lever, 1990 vs San Antonio Marcus Camby, 2008 vs L.A. Lakers
		4-Game Series 5-Game Series	13.3	Marcus Camby, 2008 vs L.A. Lakers Marcus Camby, 2007 vs San Antonio
		5-Game Series 6-Game Series	14.8 10.6	Fat Lever, 1988 vs Dallas
ASSISTS		7-Game Series	11.7	Dikembe Mutombo, 1994 vs Utah
4331313		0.0	00	Est Louis 1007 of A Labor
		3-Game Series	22	Fat Lever, 1987 vs L.A. Lakers
		4-Game Series	28	Alex English, 1986 vs Portland
		5-Game Series	47	Fat Lever, 1985 vs San Antonio
		6-Game Series	44	Bobby Wilkerson, 1978 vs Seattle
ASSISTS PER GAME		7-Game Series	36	David Thompson, 1978 vs Milwaukee
		3-Game Series	7.3	Fat Lever, 1987 vs L.A. Lakers
		4-Game Series	7.0	Alex English, 1986 vs Portland
		5-Game Series	10.3	Fat Lever, 1985 vs Utah
		6-Game Series	8.3	
				Fat Lever, 1988 vs Dallas
BLOCKED SHOTS		7-Game Series	5.1	David Thompson, 1978 vs Milwaukee
SLUCKED SHUTS		0.0	7	Dilanda Matanha 1005 - Ora Asta
		3-Game Series	7	Dikembe Mutombo, 1995 vs San Anton
		4-Game Series	12	Marcus Camby, 2008 vs L.A. Lakers
		4-Game Series	12	Danny Schayes, 1986 vs Portland
		5-Game Series	31	Dikembe Mutombo, 1994 vs Seattle
		6-Game Series	15	Chris Andersen, 2009 vs L.A. Lakers
AVERAGE BLOCKED SHOT	DED CAME	7-Game Series	38	Dikembe Mutombo, 1994 vs Utah
AVENAGE BLUGKED SHUT	S FER GAIVIE	0.0 0 i	0.00	
		3-Game Series	2.33	Dikembe Mutombo, 1995 vs San Anton
		4-Game Series	3.00	Marcus Camby, 2008 vs L.A. Lakers
		4-Game Series	3.00	Danny Schayes, 1986 vs Portland
		5-Game Series	6.20	Dikembe Mutombo, 1994 vs Seattle
		6-Game Series	2.50	Chris Andersen, 2009 vs L.A. Lakers
PTEALO		7-Game Series	5.43	Dikembe Mutombo, 1994 vs Utah
STEALS	X&V.			
		3-Game Series	14	Alex English, 1989 vs Phoenix
		4-Game Series	11	T.R. Dunn, 1986 vs Portland
				E () 400E 0 1
		5-Game Series	14	Fat Lever, 1985 vs San Antonio
			14 17 12	Fat Lever, 1985 vs San Antonio Bobby Jones, 1977 vs Portland Bobby Jones, 1978 vs Milwaukee

SERIES RECORDS



INDIVIDUAL SERIES RECORDS (CONT.)

AVERAGE STEALS PER GAME

	3-Gam	e Series 4.67	Alex English, 1989 vs Phoenix
	4-Gam	e Series 2.75	T.R. Dunn. 1986 vs Portland
	5-Gam	e Series 2.80	Fat Lever, 1985 vs San Antonio
		e Series 2.83	Bobby Jones, 1977 vs Portland
		e Series 1.71	Bobby Jones, 1978 vs Milwaukee
TURNOVERS	/ Guin		
	3-Gam	e Series 10	Bison Dele, 1995 vs San Antonio
	4-Gam	e Series 16	Alex English, 1986 vs Portland
	5-Gam	e Series 20	Mike Evans, 1985 vs LA Lakers
	6-Gam	e Series 21	Carmelo Anthony, 2010 vs Utah
	7-Gam	e Series 29	Robert Pack, 1994 vs Utah
PERSONAL FOULS			
	3-Gam	e Series 15	Three times, last Dikembe Mutombo, 1995
			vs San Antonio
	4-Gam	e Series 20	Kenyon Martin, 2008 vs L.A. Lakers
	5-Gam	e Series 24	Carmelo Anthony, 2009 vs Dallas
	6-Gam	e Series 30	Bobby Wilkerson, 1978 vs Seattle
	7-Gam	e Series 32	Anthony Roberts, 1978 vs Milwaukee
DISQUALIFICATIONS			
	3-Gam	e Series 1	Four times, last Bison Dele & Dikembe
			Mutombo, 1995 vs San Antonio
	4-Gam	e Series 2	Kenyon Martin, 2008 vs L.A. Lakers
	5-Gam	e Series 2	Andre Miller, 2005 vs San Antonio
	6-Gam	e Series 2	Nenê, 2009 vs L.A. Lakers
	6-Gam	e Series 2	Wayne Cooper, 1986 vs Houston
	7-Gam	e Series 2	LaPhonso Ellis, 1994 vs Utah
	7-Gam	e Series 2	Anthony Roberts, 1978 vs Milwaukee



NUCCETS

OPPONENT PLAYOFF RECORDS (SINCE 1976-77)

INDIVIDUAL SINGLE GAME

DATE ers 4/23/08 5/8/86 ers 4/23/08 erwolves 4/18/04
5/8/86 ers 4/23/08
5/8/86 ers 4/23/08
ers 4/23/08
ers 4/23/08
rwolves 4/18/04
rwolves 4/18/04
rwolves 4/18/04
5/10/94
E /0 /07
rs 5/2/07
5/25/09
rs 4/27/05
4/30/89
4/30/89
4/30/03
4/24/84
F /C /0C
5/6/86
(22)
erwolves 4/21/04
erwolves 4/21/04
rs 4/27/83
4/26/86
.,, 00
5/2/86

 $\langle \mathfrak{S} \rangle$

OPPONENT PLAYOFF RECORDS (SINCE 1976-77)



TEAM SINGLE GAME

		TEAM	DATE
MINUTES PLAYED			
	290	Twice, last at Utah Jazz	5/17/94
POINTS	Sand		
	153	at Los Angeles Lakers	5/22/85
FIELD GOALS MADE			0
	67	Twice, last by Los Angeles Lakers	5/22/85
FIELD GOALS ATTEMPTED			
	124	at San Antonio Spurs	5/4/83
FIELD GOAL PERCENTAGE			
	.660	at Milwaukee Bucks (64-97)	4/23/78
THREE-POINT FIELD GOALS MADE			
	12	Twice, last by Dallas Mavericks	5/13/09
THREE-POINT FIELD GOALS ATTEMPTED			Ke
	34	Dallas Mavericks	5/13/09
MOST THREE-POINT FIELD GOALS MADE,	NO MISSES		
	4	at Los Angeles Lakers	4/11/85
FREE THROWS MADE			
0 (2)	49	at Los Angeles Lakers	4/25/87
FREE THROWS ATTEMPTED			
	62	Seattle Super Sonics	5/5/78
	02		0,0,10
FREE THROW PERCENTAGE	1.000	Los Angeles Lakers (24-24)	5/29/09
	1.000	LUS Aligeles Lakels (24-24)	5/29/09
OFFENSIVE REBOUNDS			4/00/00
	26	Phoenix Suns	4/20/82
DEFENSIVE REBOUNDS			
	56	at San Antonio Spurs	5/4/83
TOTAL REBOUNDS			
	75	at San Antonio Spurs	5/4/83
ASSISTS			
	51	at San Antonio Spurs	5/4/83
TURNOVERS			
	29	Portland Trail Blazers	4/22/77
STEALS			
	17	at Phoenix Suns	4/19/83
		X X	,, 13/00
PERSONAL FOULS	38	at Utah Jazz	5/17/94
	30		3,17/94
BLOCKED SHOTS			
	14	L.A. Lakers	4/29/87

PLAYOFF RECORDS



S)

INDIVIDUAL OPPONENTS SERIES RECORDS

	TEO	DI 43	(FD
MINU	IES.	PLAY	ED

MINUTEDIEATED				
		3-Game Series	127	Tom Chambers, 1989 for Phoenix
		4-Game Series	160	Pau Gasol, 2008 for L.A. Lakers
		5-Game Series	208	Dirk Nowitzki, 2009 for Dallas
		6-Game Series	257	Dennis Johnson, 1978 for Seattle
AVERAGE MINUTES	PER CAME	7-Game Series	320	Karl Malone, 1994 for Utah
		3-Game Series	42.3	Tom Chambers, 1989 for Phoenix
		4-Game Series	40.0	Pau Gasol, 2008 for L.A. Lakers
		5-Game Series	41.6	Dirk Nowitzki, 2009 for Dallas
		6-Game Series	42.8	Dennis Johnson, 1978 for Seattle
		7-Game Series	45.7	Karl Malone, 1994 for Utah
FIELD GOALS	R Contraction	(R)		
-		3-Game Series	32	Kareem Abdul-Jabbar, 1979 for L.A. Laker
		3-Game Series	32	David Robinson, 1990 for San Antonio
		4-Game Series	48	Kobe Bryant, 2008 for L.A. Lakers
		5-Game Series	62	George Gervin, 1983 for San Antonio
		6-Game Series	70	Hakeem Olajuwon, 1986 for Houston
		7-Game Series	72	Karl Malone, 1994 for Utah
FIELD GOALS ATTER	MPTED			
		3-Game Series	69	Walter Davis, 1983 for Phoenix
		4-Game Series	96	Kobe Bryant, 2008 for L.A. Lakers
		5-Game Series	103	Dirk Nowitzki, 2009 for Dallas
		6-Game Series	131	Kobe Bryant, 2009 for L.A. Lakers
		7-Game Series	149	Karl Malone, 1994 for Utah
FIELD GOAL PERCEI	NTAGE	5)		
		3-Game Series	.750	Mark West (6-8), 1989 for Phoenix
		4-Game Series	.710	Luke Walton (22-31), 2008 for L.A. Lakers
		5-Game Series	.660	George Gervin (62-94), 1983 for San Anton
		6-Game Series	.650	Brad Davis (13-20), 1987 for Dallas
		7-Game Series	.656	Alex English (42-64), 1978 for Milwaukee
THREE-POINT FIELD	GOALS			
		3-Game Series	7	Michael Cooper, 1987 for L.A. Lakers
		4-Game Series	10	Kobe Bryant, 2008 for L.A. Lakers
		5-Game Series	19	Michael Finley, 2007 for San Antonio
		6-Game Series	13	Deron Williams, 2010 for Utah
		7-Game Series	8	Jeff Hornacek, 1994 for Utah
THREE-POINT FIELD	GOALS ATTEMPTED			- (2)
		3-Game Series	11	Michael Cooper, 1987 for L.A. Lakers
		4-Game Series	30	Kobe Bryant, 2008 for L.A. Lakers
		4-Game Series	6	Terry Porter, 1986 for Portland
		5-Game Series	36	Michael Finley, 2007 for San Antonio
		6-Game Series	32	Kobe Bryant, 2009 for L.A. Lakers
	GOAL PERCENTAGE	7-Game Series	18	Jeff Hornacek, 1994 for Utah
TIMEE-FUINT FIELD	GUAL FENGENTAGE	0.0	1 000	Million Denie (4.4) 4000 (
		3-Game Series	1.000	Walter Davis (1-1), 1982 for Phoenix
		4-Game Series	.800	Luke Walton (4-5), 2008 for L.A. Lakers
		5-Game Series	.800	Johnny Moore (4-5), 1983 for San Antonic
		6-Game Series 7-Game Series	.667 .444	Ronnie Price (2-3), 2010 for Utah Jeff Hornacek (8-18), 1994 for Utah
		7-dame series	.444	



INDIVIDUAL OPPONENTS SERIES RECORDS (CONT.)

ED	CC	TU	IDA	WS

FREE THRUWS			
	3-Game Series	43	Kevin Johnson, 1989 for Phoenix
	4-Game Series	32	Kiki Vandeweghe, 1986 for Portland
	5-Game Series	57	Dirk Nowitzki, 2009 for Dallas
	6-Game Series	67	Kobe Bryant, 2009 for L.A. Lakers
	7-Game Series	43	Karl Malone, 1994 for Utah
FREE THROWS ATTEMPTED	 , danie obnes		
	3-Game Series	46	Kevin Johnson, 1989 for Phoenix
	4-Game Series	33	Kobe Bryant, 2008 for L.A. Lakers
	5-Game Series	66	Adrian Dantley, 1984 for Utah
	6-Game Series	72	Kobe Bryant, 2009 for L.A. Lakers
	7-Game Series	60	Karl Malone, 1994 for Utah
FREE THROW PERCENTAGE		<u>)</u>	(&)(&)
	3-Game Series	1.000	Kurt Rambis (8-8), 1987 for L.A. Lakers
	4-Game Series	1.000	Kiki Vandeweghe (32-32), 1986 for Portland
	5-Game Series	1.000	Four times, last Rasul Butler (9-9) & Devin Brown (2-2), 2009 for New Orleans
	6-Game Series	1.000	Josh Powell (2-2), 2009 for L.A. Lakers
	7-Game Series	.970	Jeff Hornacek (32-33), 1994 for Utah
POINTS			
	3-Game Series	92	Kevin Johnson, 1989 for Phoenix
	4-Game Series	134	Kobe Bryant, 2008 for L.A. Lakers
	5-Game Series	172	Dirk Nowitzki, 2009 for Dallas
	6-Game Series	204	Kobe Bryant, 2009 for L.A. Lakers
	7-Game Series	187	Karl Malone, 1994 for Utah
AVERAGE POINTS PER GAME			X. X.
	3-Game Series	30.7	Kevin Johnson, 1989 for Phoenix
	4-Game Series	33.5	Kobe Bryant, 2008 for L.A. Lakers
	5-Game Series	34.4	Dirk Nowitzki, 2009 for Dallas
	6-Game Series	34.0	Kobe Bryant, 2009 for L.A. Lakers
	7-Game Series	26.7	Karl Malone, 1994 for Utah
OFFENSIVE REBOUNDS		\square	
	3-Game Series	16	Dennis Rodman, 1995 for San Antonio
	4-Game Series	13	Lamar Odom, 2008 for L.A. Lakers
	5-Game Series	21	Nazr Mohammed, 2005 for San Antonio
	6-Game Series	30	Hakeem Olajuwon, 1986 for Houston
	7-Game Series	24	Felton Spencer, 1994 for Utah
DEFENSIVE REBOUNDS	- C	<u> </u>	
	3-Game Series	41	Tom Chambers, 1989 for Phoenix
	4-Game Series	44	Kenny Carr, 1986 for Portland
	5-Game Series	51	Artis Gilmore, 1983 for San Antonio
	6-Game Series	68	Bill Walton, 1977 for Portland
	7-Game Series 🔬	66	Karl Malone, 1994 for Utah
TOTAL REBOUNDS	C.		
	3-Game Series	46	Tom Chambers, 1989 for Phoenix
	4-Game Series	53	Kenny Carr, 1986 for Portland
	5-Game Series	61	Artis Gilmore, 1983 for San Antonio
	6-Game Series	85	Roy Tarpley, 1987 for Dallas
	7-Game Series	86	Karl Malone, 1994 for Utah



 $\langle \mathfrak{S} \rangle$


INDIVIDUAL OPPONENTS SERIES RECORDS (CONT.)

AVERAGE REBOUN	NDS PER GAME			
		3-Game Series	15.3	Tom Chambers, 1989 for Phoenix
		4-Game Series	13.3	Kenny Carr, 1986 for Portland
		5-Game Series	12.2	Artis Gilmore, 1983 for San Antonio
		6-Game Series	14.2	Roy Tarpley, 1987 for Dallas
		7-Game Series	12.3	Karl Malone, 1994 for Utah
ASSISTS				
		3-Game Series	47	Kevin Johnson, 1989 for Phoenix
		4-Game Series	25	Kobe Bryant, 2008 for L.A. Lakers
		5-Game Series	78	Magic Johnson, 1985 for L.A. Lakers
		6-Game Series	67	Deron Williams, 2010 for Utah
		7-Game Series	67	John Stockton, 1994 for Utah
ASSISTS PER GAM	AE S			
		3-Game Series	15.7	Kevin Johnson, 1989 for Phoenix
		4-Game Series	6.3	Kobe Bryant, 2008 for L.A. Lakers
		5-Game Series	15.6	Magic Johnson, 1985 for L.A. Lakers
		6-Game Series	11.2	Deron Williams, 2010 for Utah
		7-Game Series	9.6	John Stockton, 1994 for Utah
BLOCKED SHOTS		7 dunic ocrica	5.0	50m 5tockton, 1554 for 5tan
		3-Game Series	15	Kareem Abdul-Jabbar, 1979 for L.A. Lake
		4-Game Series	11	Pau Gasol, 2008 for L.A. Lakers
		5-Game Series	17	Artis Gilmore, 1983 for San Antonio
		6-Game Series	21	Hakeem Olajuwon, 1986 for Houston
		7-Game Series	6	Tom Chambers, 1994 for Utah
AVERAGE BLOCKS	PER GAME	7-dame series	0	TUIT Champers, 1994 für Otali
		3-Game Series	5.00	Kareem Abdul-Jabbar, 1979 for LA Lakers
		4-Game Series	2.75	Pau Gasol, 2008 for L.A. Lakers
		5-Game Series	3.40	Artis Gilmore, 1983 for San Antonio
		6-Game Series	3.50	Hakeem Olajuwon, 1986 for Houston
		7-Game Series	0.86	Tom Chambers, 1994 for Utah
STEALS				
		3-Game Series	7	Three times, last Avery Johnson, 1995
				for San Antonio
		4-Game Series	6	Four times, last Kobe Bryant, Derek Fishe
				& Lamar Odom, 2008 for L.A. Lakers
		5-Game Series	15	Johnny Moore, 1983 for San Antonio
		6-Game Series	13	Hakeem Olajuwon, 1986 for Houston
		7-Game Series	14	Karl Malone, 1994 for Utah
AVERAGE STEALS	PER GAME		(23)	(23)
		3-Game Series	2.33	Three times, last Avery Johnson, 1995
				for San Antonio
		4-Game Series	1.50	Four times, last Kobe Bryant, Derek Fishe
				& Lamar Odom, 2008 for L.A. Lakers
		5-Game Series	3.00	Johnny Moore, 1983 for San Antonio
		6-Game Series	2.17	Hakeem Olajuwon, 1986 for Houston
		7-Game Series	2.00	Karl Malone, 1994 for Utah
		. 24110 001100	2.00	



INDIVIDUAL OPPONENTS SERIES RECORDS (CONT.)

TURNOVERS	2			
		3-Game Series	13	Dennis Johnson, 1982 for Phoenix
		4-Game Series	19	Clyde Drexler, 1986 for Portland
		5-Game Series	24	Chris Paul, 2009 for New Orleans
		6-Game Series	28	Ralph Sampson, 1986 for Houston
		7-Game Series	22	Quinn Buckner, 1978 for Milwaukee
PERSONAL FOULS		6	3	
		3-Game Series	15	Alvan Adams, 1983 for Phoenix
		3-Game Series	15	Larry Nance, 1983 for Phoenix
		4-Game Series	18	Kenny Carr, 1986 for Portland
		5-Game Series	24	Tom Chambers, 1984 for Seattle
		6-Game Series	31	Bob Gross, 1977 for Portland
		7-Game Series	34	Karl Malone, 1994 for Utah
DISQUALIFICATIONS				
		3-Game Series	1	Larry Nance, 1982 for Phoenix
		3-Game Series	1	Larry Nance, 1983 for Phoenix
		4-Game Series	1	Three times, last Clyde Drexler, Kenny Carr & Jim Paxson, 1986 for Portland
		5-Game Series	1	13 times, last Erick Dampier, 2009 for Dalla
		6-Game Series	3	Hakeem Olajuwon, 1986 for Houston
		6-Game Series	3	Bob Gross, 1977 for Portland
		7-Game Series	2	Karl Malone, 1994 for Utah



PLAYOFF RECORDS

ALL-TIME PLAYOFF SCORING LEADERS

PLAYOFF RECORDS

PLAYER	SP	GP	MIN	FGM	FGA	PCT	3FGM	FTM	FTA	PCT	OFF	DEF	REB	AST	Ħ	DQ	ST	BS	PTS	AVG
1. English	6	59	2,219	620	1250	.496	0	300	345	.869	150	179	329	280	168	2	124	22	1,540	26.1
2. Issel+	00	99	2,069	513	1037	.495	2	267	325	.822	159	390	549	177	219		114	33	1,295	19.6
3. Anthony	2	45	1,738	378	892	.424	43	305	373	.818	110	208	318	134	166	5	59	16	1,104	24.5
4. Thompson+	2	38	1,414	367	751	.489	2	202	256	.789	74	124	198	133	130	-	109	31	938	24.7
5. Simpson+	വ	51	1,546	365	826	.442	4	202	249	.811	62	138	200	223	124	-	167	10	936	18.4
6. Beck+	ω	99	1,790	346	737	.469	2	154	188	.819	174	312	486	82	220	-	10	4	848	12.8
7. B. Jones+	4	45	1,436	240	436	.550	0	105	144	.729	123	237	360	153	169	2	61	55	585	13.0
8. Lever	9	36	1,232	210	476	.441	16	112	137	.817	72	175	247	242	66	0	78	6	528	14.7
9. Natt	2	25	801	197	380	.518	-	118	148	797	48	130	178	85	60	0	10	8	513	20.5
10. L. Jones*	e	20	858	173	361	.479	œ	148	185	.800	,		122	112	67	0	,	3)	502	25.1
11. Evans	9	52	1,021	189	460	.411	42	02	85	.824	20	82	102	152	116	•	43	9	490	9.4
12. Schayes	Г	48	1,082	157	285	.551	0	141	173	.815	94	189	283	60	164	2	18	42	455	9.5
13. Billups	2	22	826	127	280	.454	55	143	159	.899	9	69	75	147	62	1	26	2	452	20.5
14. Haywood*	-	12	568	185	362	.511	5	69	83	.831	79	158	237	39	31	0).	'	440	36.7
15. Robisch+	4	28	848	164	381	.430	0	104	138	.754	92	159	251	46	79	-	14	10	432	15.4
16. Vandeweghe	e	16	909	161	299	.538	2	85	96	.885	16	LL	93	61	37		15	16	409	25.6
17. Nenê	9	39	1,136	148	274	.540	0	106	163	.650	85	154	239	83	149	5	38	20	402	10.3
18. J.R. Smith	4	30	749	132	294	.449	56	65	107	.607	18	74	92	64	98	1	29	2	397	13.2
19. Hanzlik	œ	54	1,124	138	320	.431	5	107	140	.764	54	96	150	147	183	4	43	24	388	7.2
20. Calvin+	с	31	691	114	245	.465	ო	129	140	.921	10	48	58	102	74	0	31	-	360	11.6
21. Rasmussen	ß	29	632	140	316	.443	0	65	81	.802	89	112	180	25	84	-	10	27	345	11.9
22. K. Martin	2	33	1,060	145	306	.474	1	49	77	.636	64	142	206	54	134	9	40	30	340	10.3
23. Hammond*	e	24	739	140	272	.515	0	63	93	.677		•	157	46	92	33	-	-	343	26.4
24. Green*	-	13	487	112	226	.496	0	53	60	.883	54	67	121	14	51	×	10	21	277	21.3
25. Cooper	2	40	656	110	246	.447	0	49	99	.742	71	125	196	37	121	2	14	52	269	6.7
26. A. Roberts	e	16	480	66	232	.427	0	47	61	.770	20	71	121	36	99	e	13	L	245	15.3
27. Miller	ന	15	540	96	215	.447	2	46	60	67	32	39	11	78	50	ന	23	2,2	240	16.0
	ò	20	++++	2	7 14	204.		\$	04	000.	<u>.</u>	20	107	76	00		03	2	230	,
29. Adams	m	16	586	75	200	.375	33	20	57	.877	14	45	23	91	35	0	25	2	233	14.6
30. lverson	2	റ	381	78	197	.396	œ	48	64	.750	4	1	15	47	14	0	E	-	212	23.6

* ABA
+ ABA and NBA combined

S)

NUGGETS ALL-TIME PLAYOFF SCORING LEADERS

322

CAREER NBA PLAYOFF LEADERS



GAMES

1. Alex English	59
2. T.R. Dunn	58
0.01111	E 4
3. Bill Hanzlik	54
4. Dan Issel	53
4. Ddl1 ISSEI	00
5. Mike Evans	52
J. WING LVOID	JZ

POINTS

1. Alex English	1,540
2. Dan Issel	1,029
3. Carmelo Anthony	1,104
4. David Thompson	595
5. Fat Lever	528

FIELD GOALS MADE

1. Alex English	620
2. Dan Issel	402
3. Carmelo Anthony	378
4. David Thompson	240
5. Fat Lever	200

FIELD GOALS ATTEMPTED

1. Alex English	1.250	
2. Carmelo Anthony	892	
3. Dan Issel	811	
4. David Thompson	514	
5. Fat Lever	476	

FIELD GOAL PERCENTAGE

1. Chris Andersen	.575 (46-80)
2. Billy McKinney	.575 (42-73)
3. Bison Dele	.553 (52-94)
4. Dan Schayes	.551 (157-285)
5. Nenê	.540 (148-274)

3-POINT FIELD GOALS

1. J.R Smith	56
2. Chauncey Billups	55
3. Carmelo Anthony	43
4. Mike Evans	42
Michael Adams	33

3-POINT FG ATTEMPTS

171
149
127
125
96

FREE THROWS MADE

1. Carmelo Anthony	305
2. Alex English	300
3. Dan Issel	223
4. Dan Schayes	141
5. Calvin Natt	118

FREE THROWS ATTEMPTED

373
345
269
175
151

FREE THROW PERCENTAGE

1. Walter Davis	1.000 (21-21)
2. Mahmoud Abdul-Rauf	.956 (43-45)
3. Chauncey Billups	.899 (143-159)
4. Kiki Vandeweghe	.885 (85-96)
5. Mack Calvin	.879 (51-58)

OFFENSIVE REBOUNDS

1. Alex English	150
2. T.R. Dunn	119
3. Dan Issel	111
4. Carmelo Anthony	110
5. Dan Schayes	94

DEFENSIVE REBOUNDS

1. Dan Issel	282
2. Marcus Camby	241
3. Carmelo Anthony	208
4. Dan Schayes	189
5. Alex English	179

TOTAL REBOUNDS

1. Dan Issel	393
2. Alex English	329
3. Carmelo Anthony	318
4. Marcus Camby	295
5. T.R. Dunn	287

ASSISTS

1. Alex English	280
2. Fat Lever	257
3. Mike Evans	152
4. Chauncey Billups	147
5. Bill Hanzlik	147

BLOCKED SHOTS

1. Dikembe Mutombo	76
2. Marcus Camby	65
3. Wayne Cooper	52
4. Dan Schayes	42
5. Chris Andersen	40

STEALS

1. T.R. Dunn	83
2. Fat Lever	78
3. Carmelo Anthony	59
4. Mike Evans	43
4. Bill Hanzlik	43

1977 (Won 2, Lost 4)

		(11011	2, 20	31.41																	
	Player	GP/GS	S MIN	I F	G FGA	PCT	F	T F	TA F	ст	OFF	DEF	REB	AST	PF	DQ	STL	BS	PTS	AVG	
	Thompson	6-6	6 237	5	6 121	.463	3	6	53 .	679	13	18	31	24	22	1	9	4	148	24.7	35
	Issel	6-6	3 222	4	9 96	.510	3	4	45 .	756	18	40	58	17	20	0	5	4	132	22.0	
	Jones	6-6	5 187	3	1 64	.484	1	0	17 .	588	11	24	35	21	25	1	17	14	72	12.0	
	Calvin	6-2	2 112	1	9 40	.475	2	4	29 .	328	1	8	9	13	13	0	1	0	62	10.3	
	Wise	6-0) 10e	i 1	4 41	.341	1	7	25 .1	680	6	22	28	3	16	0	0	1	45	7.5	
	McClain	6-4						6		750	5	9	14	27	12	0	10	2	44	7.3	
	Price	6-2	2 158	1	9 53	.358		5	8.1	625	6	18	24	25	18	0	12	1	43	7.2	
	Silas	6-4					1	3		542	16	24	40	16	23	1	2	4	41	6.8	
	Webster	6-0	96 🗸 1	i 1	3 26			4		667	14	26	40	31	20	2	1	1	30	5.0	
	Towe	1-0			2 3			0		000	0	0	1	0	0		0	0	4	4.0	
	Beck	5-0			3 9			2		000	2	4	6	< 1	5	0	0	0	8	1.6	
_	Taylor	1-() 1		0 0	.000		0	0.1	000	0	0	0	0	0	0	0	0	0	0.0	
	NUGGETS OPPONEN	TS E	5 1465 5 1465				15 12			696 747	92 77	193 191	285 268	151 158	166 168	3 7	58 53	41 41	629 639	104.8 106.5	
_	1978					R	<u> </u>		DOT		2				_		-				
	Player	GP/GS	MIN	FG	FGA	PCT	FT	FTA	PCT	OFF	DE	F REB	AST	PF	DQ	STL	TO	BS	PTS	AVG	
	Thompson	13-13	481	131	291	.450	66	80	.825	18	35				0	9	39	21	328	25.2	
	Issel	13-13	460	103	212	.486	56	65	.862	41	93				1	7	39	3	262	20.2	
	Roberts	13-13	400	86	199	.432	40	50	.800	45	63				3	11	27	7	212	16.3	
	Jones	13-13	390	66	116	.569	34	46	.739	36	66				1	16	24	9	166	12.8	
	Wilkerson	13-13	426	47	127	.370	26	42	.619	20	51				2	19	25	4	120	9.2	
	Simpson	13-0	225	43	95	.453	16	23	.696	5	14				0	4	21	2	102	7.8	
	Hillman	13-0	260	31	79	.392	11	15	.733	25	55				1	6	24	7	73	5.6	
	Calvin	12-0	135	19	42	.452	27	29	.931	3	5			11	0	7	11	0	65	5.4	
	Ellis	12-0	170	17	40	.425	12	15	.800	15	28				0	6	14	8	46	3.8	
	Smith	11-0	96	17	26	.654	5	7	.714	5	4				0	6	8	0	39	3.5	
	LaGarde	9-0	77	10	19	.526	5	7	.714	9	9	18	7	12	0	0	9	2	25	2.8	
	NUGGETS OPPONEN	13 TS 13	3120 3120	570 581	1246 1220	.457 .476	298 315	379 439	.786 .718	222 205	423 380				8 2	91 115	242 205	63 97	1438 1477	110.6 113.6	

1979 (Won 1, Lost 2)

Player	GP/GS	MIN	FG	FGA	PCT	FT	FTA	PCT	OFF	DEF	REB	AST	PF	DQ	STL	TO	BS	PTS	AVG	
Thompson	3-3	122	38	69	.551	8	11	.727	7	14	21	12	12	0	12	4	1	84	28.0	
Issel	3-3	109	24	45	.533	25	31	.806	7	21	28	10	15	0	9	0	1	73	24.3	
Boswell	3-3	120	21	35	.600	10	13	.769	14	13	27	16	10	0	6	3	5	52	17.3	
Scott	3-3	104	20	42	.476	8	14	.571	2	12	14	10	11	0	10	2	2	48	16.0	
Roberts	3-0	80	13	33	.394	7	11	.636	5	8	13	6	9	0	3	2	1	33	11.0	
Wilkerson	3-3	101	14	34	.412	1	3	.333	7	19	26	15	7	0	6	3	0	29	9.7	
Ellis	3-0	24	2	6	.333	2	2	1.000	1	3	4	1	2	0	0	2	1	6	2.0	
Hughes	3-0	35	1	2	.500	1	2	.500	3	8	11	0	8	0	3	2	0	3	1.0	
Smith	3-0	25	0	7	.000	2	2	1.000	1	1	2	4	2	0	2	2	0	2	0.7	
NUGGETS OPPONEN		720 720	133 138	273 267	.487 .517	64 62	89 80	.719 .775	47 29	99 95	146 124	74 87	76 76	0	51 44	20 23	11 18	330 338	110.0 112.7	

1982 (Won 1, Lost 2)

			FIELD G	OALS	3-POIN	T FG	FREE TH	ROWS											
Player	GP-GS	MIN	FG/FGA	PCT	FG/FGA	PCT	FT-FTA	PCT	OFF/DEF	REB	AST	PF	DQ	STL	TO	BS	PTS	AVG	
Issel	3/3	103	32/60	.533	0/0	.000	12/12	1.000	8/13	21	5	10	0	3	7	1	76	25.3	
Vandeweghe	3/3	109	25/43	.581	0/0	.000	18/18	1.000	4/14	18	9	7	0	2	6	4	68	22.7	
English	3/3	118	26/55	.473	0/0	.000	6/7	.857	8/15	23	17	6	0	3	4	3	58	19.3	
McKinney	3/3	91	16/27	.593	0/1	.000	10/12	.833	2/4	6	10	9	0	3	5	0	42	14.0	
Thompson	3/0	66	15/33	.455	1/3	.333	4/7	.571	4/6	10	6	8	0	1	8	0	35	11.7	
Higgs	3/0	54	8/21	.381	0/2	.000	7/12	.583	1/2	3	6	12	0	3	5	0	23	7.7	
Dunn	3/3	81	6/13	.462	0/0	.000	7/8	.875	10/8	18	10	11	0	8	5	1	19	6.3	
Hordges	3/0	45	8/19	.421	0/1	.000	3/4	.750	2/11	13	2	4	0	1	4	0	19	6.3	
Gondrezick	3/0	51	8/20	.400	0/1	.000	2/3	.667	3/5	8	9	8	0	2	0	1	18	6.0	
Ray	1/0	2	0/0	.000	0/0	.000	0/0	.000	0/0	0	0	1	0	0	0	1	0	0.0	
NUGGETS OPPONENTS	3 3	720 720	144/291 153/286	.495 .535	1/8 2/6	.125 .333	69/83 55/77	.831 .714	42/78 48/93	120 141	74 89	76 80	0 1	26 26	44 53	11 28	358 363	119.3 121.0	

1983 (Won 3, Lost 5)

			FIELD G	OALS	3-POIN	T FG	FREE TH	ROWS											
Player	GP-GS	MIN	FG/FGA	PCT	FG/FGA	PCT	FT-FTA	PCT	OFF/DEF	REB	AST	PF	DQ	STL	TO	BS	PTS	AVG	
Vandeweghe	8/8	317	87/160	.544	0/4	.000	40/50	.800	6/46	52	32	16	0	4	12	7	214	26.8	
English	7/7	270	67/150	.447	0/2	.000	47/53	.887	20/24	44	42	21	0	4	21	7	181	25.9	
Issel	8/8	227	69/136	.507	0/1	.000	25/29	.862	13/45	58	25	18	0	9	10	5	163	20.4	
Evans	8/1	183	36/74	.486	3/10	.300	11/17	.647	2/17	19	38	20	0	5	22	0	86	10.8	
Williams	7/7	134	24/54	.444	2/3	.667	7/7	1.000	2/11	13	37	27	1	8	19	1	57	8.1	
McKinnev	8/0	113	26/46	.565	0/0	.000	10/18	.556	5/8	13	18	15	0	2	7	0	62	7.8	
Schaves	8/0	163	21/43	.488	0/0	.000	15/15	1.000	11/29	40	14	25	0	2	17	5	57	7.1	
Hanzlik	8/1	157	20/50	.400	0/2	.000	14/17	.824	3/22	25	21	26	0	6	11	5	54	6.8	
Dunn	8/8	300	18/41	.439	0/0	.000	5/8	.625	27/51	78	20	21	0	12	14	3	41	5.1	
Gondrezick	6/0	66	7/19	.368	0/0	.000	1/2	.500	12/8	20	4	7	0	0	1	1	15	2.5	
Rav	3/0	18	1/6	.167	0/0	.000	1/4	.250	1/2	3	Ó	3	Ō	Ō	Ó	1	3	1.0	
Robisch	3/0	22	1/7	.143	0/0	.000	0/2	.000	3/6	9	1	2	0	0	0	1	2	0.7	
NUGGETS OPPONENTS	8 S 8	1970 1970	377/786 411/837	.480 .491	5/22 10/37	.227 .270	176/222 164/214	.793 .766	105/269 121/310	374 431	252 260	201 217	1 3	52 76	134 121	36 67	935 996	116.9 124.5	



1984 (Won 2, Lost 3)

					FIELD GO	DALS	3-POIN	NT FG	FREE	THROV	VS								
Player	GP-GS	MIN	FG/FGA	PCT	FG/FGA	PCT	FT-FTA	PCT	OFF/DEF	REB	AST	PF	DQ	STL	то	BS	PTS	AVG	
English	5/5	203	60/102	.588	0/1	.000	25/28	.893	16/24	40	28	17	0	3	7	2	145	29.0	
Issel	5/5	153	52/102	.510	1/2	.500	32/39	.821	10/30	40	8	15	0	6	15	6	137	27.4	
Vandeweghe	5/5	180	49/96	.510	2/5	.400	27/28	.964	6/17	23	20	14	1	9	10	5	127	25.4	
Williams	5/4	149	21/47	.447	5/13	.385	10/12	.833	5/14	19	24	19	1	3	8	1	57	11.4	
Dunn	5/5	178	14/25	.560	0/0	.000	5/7	.714	20/19	39	8	19	0	10	8	4	33	6.6	
Hanzlik	5/1	82	11/19	.579	0/2	.000	6/6	1.000	3/5	8	21	16	0	3	6	0	28	5.6	
Schayes	5/0	81	11/18	.611	0/0	.000	6/8	.750	3/21	24	4	20	0	4	7	3	28	5.6	
Evans	5/0	77	9/28	.321	1/8	.125	4/4	1.000	1/2	3	12	13	0	0	8	0	23	4.6	
Anderson	4/0	37	6/15	.400	0/1	.000	4/6	.667	1/8	9	5	6	0	0	1	1	16	4.0	
Carter	5/0	60	7/22	.318	1/5	.200	0/0	.000	1/4	5	5	3	0	4	5	1	15	3.0	
	5 S 5	1200 1200	240/474 230/448	.506 .513	10/37 8/28	.270	119/138 144/178	.862	66/144 60/151	210 211	135 122	142 126	2	42 37	75 78	23 29	609 612	121.8	
OTTORLINE		1200	200/440	.010	0/20	.200	144/170	.005	00/101		166	120			10	20	012	166.7	

1985 (Won 8, Lost 7)

			FIELD G	OALS	3-POIN	T FG	FREE TH	ROWS											
Player	GP-GS	MIN	FG/FGA	PCT	FG/FGA	PCT	FT-FTA	PCT	OFF/DEF	REB	AST	PF	DQ	STL	TO	BS	PTS	AVG	
English	14/14	536	163/304	.536	0/1	.000	97/109	.890	36/56	92	63	40	1	17	30	4	423	30.2	
Natt	15/15	508	131/238	.550	0/0	.000	72/89	.809	31/68	99	57	35	0	8	31	5	334	22.3	
Lever	11/8	342	49/122	.402	0/2	.000	48/63	.762	23/48	71	93	33	0	26	34	2	146	13.3	
Issel	15/4	325	73/159	.459	1/1	1.000	39/48	.813	14/40	54	27	36	0	12	13	5	186	12.4	
Cooper	15/12	321	67/143	.469	0/0	.000	30/40	.750	34/59	93	20	52	0	8	19	36	164	10.9	
Evans	15/0	281	62/143	.434	17/51	.333	14/17	.824	3/29	32	46	39	0	13	36	3	155	10.3	
Hanzlik	15/0	310	45/92	.489	0/1	.000	30/41	.732	24/22	46	33	57	2	14	22	6	120	8.0	
Turner	15/4	358	50/102	.490	2/2	1.000	12/19	.632	30/43	73	46	42	0	17	26	1	114	7.6	
White	10/3	123	27/57	.474	2/3	.667	7/12	.583	9/8	17	17	6	0	5	16	0	63	6.3	
Dunn	15/15	371	27/65	.415	0	.000	14/19	.737	27/33	60	34	45	0	24	10	3	68	4.5	
Schayes	9/0	118	11/26	.423	0/0	.000	14/20	.700	8/22	30	12	22	0	3	5	4	36	4.0	
Kopicki	7/0	32	6/16	.375	0/0	.000	9/17	.529	2/11	13	3	5	0	1	1	1	21	3.0	
		3625 3625	711/1467 700/1330	.485 .526	22/61 19/72	.361 .264	386/494 383/513	.781 .747	241/439 187/486	680 673	451 429	412 418	36	148 131	243 300	70 98	1830 1802	122.0 120.1	ſ

1986 (Won 5, Lost 5)

			FIELD G	OALS	3-POIN	T FG	FREE TH	ROWS										
Player	GP-GS	MIN	FG/FGA	PCT	FG/FGA	PCT	FT-FTA	PCT	OFF/DEF	REB	AST	PF	DQ	STL	TO	BS	PTS	AVG
English	10/10	394	106/229	.463	0/1	.000	61/71	.859	18/17	35	52	29	0	4	28	4	273	27.3
Natt	10/6	293	66/142	.465	1/2	.500	46/59	.780	17/62	79	28	25	0	2	22	3	179	17.9
Lever	10/10	347	59/131	.450	8/14	.571	17/24	.708	15/33	48	53	33	0	20	23	2	143	14.3
Schayes	10/6	295	46/86	.535	0/0	.000	24/30	.800	34/48	82	9	37	1	4	21	17	116	11.6
Rasmussen	10/4	175	39/96	.406	0/0	.000	33/41	.805	27/33	60	10	28	1	5	7	9	111	11.1
Evans	10/0	204	30/82	.366	7/29	.241	25/30	.833	6/14	20	25	19	0	10	13	3	92	9.2
Cooper	8/4	154	24/56	.429	0/1	.000	15/22	.682	11/29	40	7	31	2	2	11	5	63	7.9
Hanzlik	6/0	102	15/28	.536	1/1	1.000	13/16	.813	2/4	6	19	12	0	1	7	1	44	7.3
Turner	10/0	196	29/54	.537	1/1	1.000	7/8	.875	12/17	29	22	19	1	7	5	0	66	6.6
Dunn	10/10	276	20/46	.435	0/0	.000	9/14	.643	22/31	53	13	34	1	16	3	0	49	4.9
White	4/0	21	2/7	.286	1/4	.250	0/0	.000	1/2	3	6	4	0	1	2	0	5	1.3
Williams	4/0	18	2/4	.500	0/1	.000	0/0	.000	1/3	4	3	2	0	0	0	0	4	1.0
NUGGETS OPPONENT	10 TS 10	2475 2475	438/961 466/943	.456 .494	19/54 7/36	.352	250/315 239/325	.794 .735	166/293 158/345	459 503	247 292	273 269	6 9	72 67	144 174	44 68	1145 1178	114.5 117.8
011011211			100,010		.,		200,020				LUL		-	~				

1987 (Won 0, Lost 3)

			FIELD G	OALS	3-POIN	T FG	FREE TH	ROWS										
Player	GP-GS	MIN	FG/FGA	PCT	FG/FGA	PCT	FT-FTA	PCT	OFF/DEF	REB	AST	PF	DQ	STL	то	BS	PTS	AVG
English	3/3	76	25/49	.510	0/0	.000	6/7	.857	10/4	14	10	9	1	0	8	0	56	18.7
Rasmussen	3/3	92	22/45	.489	0/0	.000	5/10	.500	8/15	23	7	12	0	2	5	2	49	16.3
Lever	3/3	99	19/50	.380	2/8	.250	6/9	.667	5/13	18	22	7	0	7	2	0	46	15.3
Martin	3/0	54	12/29	.414	0/1	.000	7/12	.583	4/5	9	10	12	0	0	5	1	31	10.3
Schayes	3/0	75	12/17	.706	0/0	.000	6/9	.667	6/11	17	2	10	0	1	3	2	30	10.0
Walker	3/3	68	11/34	.324	0/0	.000	4/7	.571	3/7	10	5	4	0	2	4	0	26	8.7
Hanzlik	3/2	76	8/25	.320	0/2	.000	9/15	.600	0/6	6	7	6	0	4	3	0	25	8.3
Alarie	3/0	41	9/15	.600	0/0	.000	2/2	1.000	0/5	5	1	9	0	2	4	2	20	6.7
Evans	3/0	57	7/19	.368	2/7	.286	2/2	1.000	2/5	7	8	6	0	3	3	0	18	6.0
Cooper	3/1	41	5/12	.417	0/0	.000	2/2	1.000	6/11	17	2	9	0	0	1	1	12	4.0
Smith	3/0	19	2/6	.333	0/0	.000	6/9	.667	1/4	5	4	1	0	0	4	2	10	3.3
Dunn	3/0	22	1/4	.250	0/0	.000	0/0	.000	1/2	3	2	3	0	1	1	1	2	0.7
NUGGETS	3 S 3	720 720	133/305 143/280	.436 .511	4/18 11/22	.222	55/84 110/135	.655 .815	46/88 40/119	134 159	80 107	88 65	1 0	22 22	44 32	11 34	325 407	108.3 135.7

1988 (Won 5, Lost 6)

NUCCETS

			FIELD G	OALS	3-POIN	T FG	FREE TH	ROWS										
Player	GP-GS	MIN	FG/FGA	PCT	FG/FGA	PCT	FT-FTA	PCT	OFF/DEF	REB	AST	PF	DQ	STL	TO	BS	PTS	AVG
English Vincent	11/11 8/0	438 200	116/255 53/104	.455 .510	0/3 0/1	.000	35/43 34/40	.814	31/28 10/27	59 37	48 6	34 25	0	7 5	16 14	3	267 140	24.3 17.5
Lever Schayes	7/7	273 314	45/98 55/88	.459	3/7 0/0	.429	26/33 70/83	.788	16/49 30/49	65 79	49 18	15 46	0	13 3	4 24	4 10	119 180	17.0 16.4
Adams	11/11	406	47/130	.362	17/54	.315	36/41	.878	9/27	36	64	19	0	18	23	2	147	13.4
Rasmussen Evans	11/11 11/1	277 219	60/127 45/114	.472 .395	0/0 12/44	.000 .273	18/20 14/15	.900 .933	25/46 6/16	71 22	7 23	33 19	0	1 12	6 12	12 0	138 116	12.5 10.5
Hanzlik	11/0	212	20/56	.357	0/8	.000	18/26	.692	11/18	29	26	40	1	5	14	9	58	5.3
Dunn Martin	11/3 3/0	185 9	11/20 1/5	.550 .200	0/0 0/1	.000 .000	4/8 5/6	.500 .833	11/18 0/1	29 1	3	20 1	0 0	8 0	4 1	0 1	26 7	2.4 2.3
Cooper Brooks	9/0 4/0	96 11	8/23 1/3	.348 .333	0/0 1/2	.000 .500	2/2 0/0	1.000	16/17 1/3	33 4	62	19 1	0 0	3 0	4 0	8 0	18 3	2.0 0.8
NUGGETS OPPONENT	s 11 11	2640 2640	462/1023 490/958	.452 .511	33/120 15/61	.275 .246	262/317 250/342	.826 .731	166/299 159/359	465 518	252 280	272 272	2 4	75 62	124 178	53 53	1219 1245	110.8 113.2

1989 (Won 0, Lost 3)

			FIELD G	OALS	3-POIN	T FG	FREE TH	ROWS										
Player G	P-GS	MIN	FG/FGA	PCT	FG/FGA	PCT	FT-FTA	PCT	OFF/DEF	REB	AST	PF	DQ	STL	TO	BS	PTS	AVG
English	3/3	108	32/62	.516	0/0	.000	14/16	.875	8/5	13	11	6	0	1	14	0	78	26.0
Davis	3/0	94	31/60	.517	0/0	.000	15/15	1.000	2/3	5	4	11	0	3	8	0	77	25.7
Adams	2/1	75	15/36	.417	10/22	.455	7/8	.875	5/12	17	9	6	0	3	8	0	47	23.5
Hanzlik	3/3	106	14/33	.424	3/6	.500	7/12	.583	6/14	20	9	13	9	5	2	1	38	12.7
Lever	2/2	58	9/24	.375	2/3	.667	2/2	1.000	2/11	13	19	4	0	4	6	0	22	11.0
Cook	3/3	66	12/24	.500	1/2	.500	6/6	1.000	2/11	13	11	12	0	3	4	0	31	10.3
Turner	3/0	74	6/13	.462	0/1	.000	2/6	.333	2/9	11	3	9	0	1	0	0	14	4.7
Cooper	3/3	44	6/12	.500	0/0	.000	0/0	.000	4/9	13	2	10	0	1	0	2	12	4.0
Schayes	2/0	36	1/7	.143	0/0	.000	6/8	.750	2/9	11	1	4	0	1	1	1	8	4.0
Lane	2/0	21	2/7	.286	0/1	.000	2/2	1.000	1/5	6	2	4	0	0	0	0	6	3.0
Greenwood	3/0	34	2/6	.333	0/0	.000	1/2	.500	2/9	11	1	7	0	1	6	1	5	1.7
Rasmussen	2/0	4	0/0	.000	0/0	.000	0/0	.000	0/0	0	0	1	0	0	1	0	0	0.0
NUGGETS OPPONENTS	3 3	720 720	130/284 126/264	.458 .477	16/39 9/32	.410 .281	62/77 105/126	.805 .833	36/97 40/118	133 158	72 76	87 69	0 0	23 33	50 48	5 10	338 366	112.7 122.0

1990 (Won 0, Lost 3)

			FIELD G	OALS	3-POIN	T FG	FREE TH	ROWS										
Player	GP-GS	MIN	FG/FGA	PCT	FG/FGA	PCT	FT-FTA	PCT	OFF/DEF	REB	AST	PF	DQ	STL	TO	BS	PTS	AVG
English	3/3	76	25/44	.568	0/0	.000	9/11	.818	3/6	9	9	6	0	2	2	1	59	19.7
Lever	3/3	113	19/51	.373	1/7	.143	13/14	.929	11/21	32	21	7	0	8	5	1	52	17.3
Rasmussen	3/0	84	19/48	.396	0/0	.000	9/10	.900	8/18	26	1	10	0	2	2	4	47	15.7
Lichti	3/0	70	15/29	.517	0/1	.000	14/19	.737	5/13	18	9	6	0	1	8	0	44	14.7
Davis	3/0	70	18/45	.400	0/1	.000	6/6	1.000	4/5	9	6	4	0	1	5	0	42	14.0
Adams	3/3	105	13/34	.382	6/20	.300	7/8	.875	0/6	6	18	10	0	4	8	0	39	13.0
Hanzlik	3/0	79	5/17	.294	1/3	.333	10/10	1.000	5/5	10	11	13	1	5	2	2	21	7.0
Carroll	3/3	46	9/16	.563	0/0	.000	2/2	1.000	1/8	9	3	6	0	1	1	5	20	6.7
Kempton	3/1	32	7/9	.778	0/0	.000	4/4	1.000	1/4	5	4	8	0	0	2	0	18	6.0
Lane	2/2	14	0/3	.000	0/0	.000	1/2	.500	0/1	1	2	4	0	0	2	0	1	0.5
Dunn	3/0	31	0/0	.000	0/0	.000	0/0	.000	1/6	7	2	3	0	4	1	1	0	0.0
NUGGETS OPPONEN	3 IS 3	720 720	130/296 156/295	.439 .529	8/32 0/5	.250 .000	75/86 67/93	.872 .720	39/93 45/118	132 163	86 103	77 70	1 0	28 28	38 45	14 20	343 379	114.3 126.3

1994 (Won 6, Lost 6)

			FIELD G	OALS	3-POIN	T FG	FREE TH	ROWS										
Player	GP-GS	MIN	FG/FGA	PCT	FG/FGA	PCT	FT-FTA	PCT	OFF/DEF	REB	AST	PF	DQ	STL	TO	BS	PTS	AVG
Ellis	12/12	436	68/142	.479	3/6	.500	38/54	.704	27/70	97	26	46	2	9	19	11	177	14.8
R. Williams	12/12	405	62/149	.416	20/50	.400	27/35	.771	18/43	61	42	53	1	9	28	12	171	14.3
Mutombo	12/12	511	50/108	.463	0/0	.000	59/98	.602	40/104	144	21	42	0	8	30	69	159	13.3
Abdul-Rauf	12/12	339	57/154	.370	12/37	.324	29/31	.935	3/15	18	30	29	0	5	14	1	155	12.9
Pack	12/0	332	48/118	.407	6/20	.300	39/55	.709	5/23	28	51	41	0	18	46	6	141	11.8
Stith	12/12	413	43/102	.422	0/1	.000	50/60	.833	23/33	56	26	23	0	11	14	2	136	11.3
Dele	12/0	289	42/76	.553	0/0	.000	27/41	.659	33/56	89	11	36	0	4	17	11	111	9.3
Rogers	12/0	190	19/49	.388	6/19	.316	17/27	.630	8/13	21	16	25	0	7	8	6	61	5.1
Brooks	2/0	5	2/7	.286	0/1	.000	1/2	.500	1/1	2	0	0	0	0	0	0	5	2.5
Mee	3/0	30	3/6	.500	1/4	.250	0/0	.000	0/2	2	2	4	0	3	3	0	7	2.3
Hammonds	8/0	49	2/9	.222	0/0	.000	5/6	.833	5/8	13	2	6	0	0	1	0	9	1.1
Randall	2/0	6	0/1	.000	0/0	.000	0/0	.000	1/4	5	0	1	0	0	1	1	0	0.0
NUGGETS OPPONENT	12	3005	396/921	.430	48/138	.348	292/409	.714	164/372	536	227	306 344	3	74	200	119	1132	94.3
UPPUNENT	S 12	3005	417/977	.427	30/101	.297	291/390	./40	165/341	506	265	344		104	140	59	1155	96.3



1995 (Won 0, Lost 3)

201			10	FIELD G	DALS	3-POIN	T FG	FREE TH	ROWS											
Player	GP	-GS	MIN	FG/FGA	PCT	FG/FGA	PCT	FT-FTA	PCT	OFF/DEF	REB	AST	PF	DQ	STL	то	BS	PTS	AVG	
Stith		3/1	85	17/32	.531	1/6	.167	15/19	.789	3/8		7	7	0	1	0	1	50	16.7	
Abdul-Rauf		3/2	76	12/33	.364	2/12	.167	14/14	1.000	2/3	5	5	8	0	2	8	0	40	13.3	
D. Ellis		3/0	73	10/28	.357	4/13	.308	12/13	.923	6/8	14	3	6	0	2	2	1	36	12.0	
Rose		3/3	99	13/28	.464	1/4	.250	3/5	.600	4/7	11	18	9	0	3	9	2	30	10.0	
Rogers		3/3	76	12/22	.545	1/4	.250	1/4	.250	1/11	12	5	1	3	1	5	4	26	8.7	
R. Williams		3/3	84	8/36	.222	4/13	.308	6/6	1.000	5/11	16	12	11	0	3	3	1	26	8.7	
Dele		3/0	44	10/18	.556	0/0		4/4	1.000	5/13	18	2	15	1	0	10	1	24	8.0	
Hammonds		3/0	44	9/14	.643	0/0		2/6	.333	3/4	7	1	12	0	0	4	2	20	6.7	
Mutombo		3/3	84	6/10	.600	0/0		6/9	.667	4/15	19	1	15	1	0	7	7	18	6.0	
Levingston		3/0	35	3/6	.500	0/0		1/2	.500	6/3	9	1	4	0	3	2	2	7	2.3	
Grant		3/0	20	0/6	.000	0/1	.000	2/2	1.000	3/0	3	5	5	0	1	0	0	2	0.7	4
NUGGETS		3	720	100/233	.429	13/53	.245	66/84	.786	42/81	123	60	105	3	18	52	21	279	93.0	
OPPONENT	S	3	720	108/221	.489	14/34	.412	95/124	.766	31/84	115	68	72	0	22	36	12	325	108.3	

2004 (Won 1, Lost 4)

				FIELD G	OALS	3-POIN	r fg	FREE TH	ROWS											
Player	G	P-GS	MIN	FG/FGA	PCT	FG/FGA	PCT	FT-FTA	PCT	OFF/DEF	REB	AST	PF	DQ	STL	TO	BS	PTS	AVG	
Lenard		5/5	161	32/75	.427	11/24	.458	10/14	.714	4/9	13	12	13	0	4	9	0	85	17.0	
Miller		5/5	174	34/72	.472	0/2	.000	9/11	.818	15/8	23	16	16	1	8	10	0	77	15.4	
Anthony		4/4	143	21/64	.328	2/11	.182	16/20	.800	7/26	33	11	11	1	5	17	0	60	15.0	
Boykins		5/0	121	28/63	.444	5/14	.357	6/7	.857	6/6	12	19	6	0	5	6	1	67	13.4	
Camby		5/5	194	27/55	.491	1/2	.500	8/14	.571	14/43	57	12	21	0	4	6	7	63	12.6	
Nenê		5/5	132	16/36	.444	0/0		7/13	.538	12/13	25	15	22	0	5	9	3	39	7.8	
Barry		5/1	100	8/24	.333	3/9	.333	2/3	.667	4/14	18	10	4	0	3	4	0	21	4.2	
Elson		4/0	60	7/12	.583	0/0		1/2	.500	1/8	9	2	14	0	2	3	1	15	3.8	
Doleac		5/0	49	5/10	.500	0/0		0/0		2/5	7	3	8	0	0	1	0	10	2.0	
White		4/0	26	4/15	.267	0/3	.000	0/0		1/4	5	0	3	0	2	2	0	8	2.0	
Andersen		5/0	34	3/9	.333	0/0		0/0		6/8	14	2	3	0	1	2	2	6	1.2	
Bowen		4/0	6	1/1	1.000	0/0		0/0		0/0	0	0	0	0	0	0	0	2	0.5	
		5 5	1200 1200	186/436 173/376	.427 .460	22/65 32/65	.338 .492	59/84 95/131	.702	72/144 46/155	216 201	102 100	121 108	2	39 34	71 82	14 30	453 473	90.6 94.6	Ę

2005 (Won 1, Lost 4)

Player	GP-GS 5/5	MIN	FG/FGA	PCT	FO FOA													
	5/5			101	FG/FGA	PCT	FT-FTA	PCT	OFF/DEF	REB	AST	PF	DQ	STL	TO	BS	PTS	AVG
Anthony		180	35/83	.422	0/1	.000	26/32	.813	14/13	27	10	20	0	3	13	1	96	19.2
Miller	5/5	184	28/66	.424	2/4	.500	23/32	.719	9/17	26	26	22	2	10	12	1	81	16.2
Boykins	5/1	152	27/68	.397	0/7	.000	17/19	.895	2/3	5	19	13	0	4	9	1	71	14.2
Martin	5/5	164	27/58	.466	0/1	.000	8/13	.615	7/21	28	6	22	1	5	7	5	62	12.4
Camby	5/5	184	17/41	.415	0/0		17/27	.630	4/52	56	9	18	0	3	11	16	51	10.2
Johnson	4/2	78	11/20	.550	4/11	.364	3/3	1.000	3/5	8	3	9	0	2	0	2	29	7.3
Nenê	5/0	101	9/21	.429	0/0		15/23	.652	9/16	25	2	16	0	2	5	2	33	6.6
Person	4/0	54	6/14	.429	3/8	.375	0/0		1/0	1	1	0	0	1	1	0	15	3.8
Buckner	5/2	100	4/18	.222	2/9	.222	0/0		1/15	16	5	14	0	2	3	1	10	2.0
Russell	3/0	9	0/1	.000	0/1	.000	3/3	1.000	0/0	0	0	0	0	0	0	0	3	1.0
Elson	1/0	6	0/1	.000	0/0		0/0		0/3	3	0	0	0	0	0	0	0	0.0
Najera	2/0	13	0/2	.000	0/0		0/0		1/1	2	1	1	0	0	1	0	0	0.0
NUGGETS	5	1225	164/393	.417	11/42	.262	112/152	.737	51/146	197	82	135	3	32	65	29	451	90.2
OPPONENT	S 5	1225	172/389	.442	35/92	.380	123/163	.755	53/170	223	99	124	1	25	71	35	502	100.4

2006 (Won 1, Lost 4)

Ì				6	FIELD G	OALS	3-POIN	TFG	FREE TH	ROWS											
	Player	GP-	GS	MIN	FG/FGA	PCT	FG/FGA	PCT	FT-FTA	PCT	OFF/DEF	REB	AST	PF	DQ	STL	то	BS	PTS	AVG	
	Anthony	Ę	5/5	193	33/99	.333	0/4	.000	39/52	.750	12/21	33	14	20	1	4	15	1	105	21.0	
	Miller		5/5	182	34/77	.442	0/0		14/17	.824	8/14	22	36	12	0	5	16	1	82	16.4	
	Buckner	\sim	5/4	137	23/55	.418	10/32	.313	7/8	.875	3/11	14	6	12	0	3	1	1	63	12.6	
	Camby		5/5	175	26/62	.419	0/0		5/9	.556	13/42	55	11	14	0	4	4	14	57	11.4	
	Boykins	Ę	5/0	140	19/59	.322	4/19	.211	13/17	.765	3/4	7	20	6	0	4	3	2	9	11.0	
	Patterson	4	4/1	58	9/17	.529	0/0		2/5	.400	5/1	6	3	6	0	1	3	0	20	5.0	
	Martin		2/0	35	4/13	.308	0/0		1/2	.500	6/3	9	<) 1	5	0	4	3	2	9	4.5	
	Evans	Ę	5/0	69	3/7	.429	0/2	.000	13/18	.722	8/15	23	0	11	0	2	6	1	19	3.8	
	Johnson	3	3/0	34	3/13	.231	1/10	.100	0/0		2/8	10	2	1	0	0	1	1	7	2.3	
	Kleiza	-	3/0	14	3/8	.375	0/1	.000	0/0		1/3	4	2	3	0	0	0	0	6	2.0	
	Najera	0	4/3	89	3/14	.214	0/0		2/4	.500	4/11	15	2	13	0	3	4	0	8	2.0	
	Elson		5/2	75	3/5	.600	0/0		0/0	<u></u>	5/6	11	2	13		4	3	0	6	1.2	4
	NUGGETS	;	5	1200	163/429	.380	15/68	.221	96/132	.727	70/139	209	99	116	2	34	59	21	437	87.4	
	OPPONEN	ITS	5	1200	171/370	.462	23/64	.359	110/137	.803	42/170	212	112	135	2	28	87	29	475	95.0	

2007 (Won 1, Lost 4)

ICCETS

 \mathbb{N}

			FIELD G	OALS	3-POIN	T FG	FREE TH	ROWS										
Player	GP-GS	MIN	FG/FGA	PCT	FG/FGA	PCT	FT-FTA	PCT	OFF/DEF	REB	AST	PF	DQ	STL	TO	BS	PTS	AVG
Anthony	5/5	5 210	47/98	.480	9-18	.500	31-39	.795	18/25	43	6	12	0	5	19	0	134	26.8
lverson	5/5	5 223	42/114	.368	5-17	.294	25-31	.806	0/3	3	29	11	0	7	15	0	114	22.8
Nenê	5/5	5 179	31/53	.585	0-0		14-18	.778	22/17	39	12	21	1	3	13	3	76	15.2
Carter	1/0) 14	4/4	1.000	0-0		0-1	.000	0/1	1	2	2	0	0	1	0	8	8.0
Camby	5/5	i 184	17/45	.378	0-0	<	4-6	.667	12/62	74	10	14	0	4	10	16	38	7.6
Blake	5/5	180	14/31	.452	8-16	.500	0-0		1/11	12	23	8	0	3	10	0	36	7.2
J.R. Smith	4/0	47	6/22	.273	0-12	.000	6-6	1.000	1/8	9	2	6	0	4	3	1	18	4.5
Najera	5/0	96	4/17	.235	0-3	.000	1-2	.500	11/17	28	2	10	0	2	2	1	9	1.8
Kleiza	5/0	66	3/13	.231	1-6	.167	1-2	.500	0/8	8	2	6	0	0	0	0	8	1.6
Diawara	1/0) 1	0/0		0-0		0-0		0/0	0	0	0	0	0	0	0	0	0.0
NUGGETS OPPONENTS			168/397 184/415	.423 .443	23-72 41-105	.319 .390	82-105 62-81	.781 .765	65/152 60/141	217 201	88 115	90 89	1	28 35	76 61	21 26	441 471	88.2 94.2
	Anthony Iverson Nenê Carter Camby Blake J.R. Smith Najera Kleiza Diawara NUGGETS	Anthony 5/5 Iverson 5/6 Nenè 5/7 Carter 1/0 Camby 5/7 Blake 5/7 Blake 5/0 Najera 5/0 Kleiza 5/0 Diawara 1/0 NUGGETS 5	Anthony 5/5 210 Werson 5/5 223 Nenê 5/5 179 Cartor 1/0 14 Camby 5/5 184 Blake 5/5 180 J.R. Smith 4/0 47 Najera 5/0 66 Diawara 1/0 1 NUGGETS 5 1200	Player GP-GS MIN FG/FGA Anthony 5/5 210 47/98 Verson 5/5 223 42/114 Nenê 5/5 179 31/53 Carter 1/0 14 4/4 Camby 5/5 180 14/31 J.R. Smith 4/0 47 6/22 Najera 5/0 66 3/13 Diawara 1/0 1 0/0 MUGGETS 5 120 168/397	Anthony 5/5 210 47/98 480 Iverson 5/5 223 42/114 388 Nenê 5/5 179 31/53 585 Carter 1/0 14 4/4 1000 Camby 5/5 180 14/31 4/52 J.R. Smith 4/0 47 6/22 273 Najera 5/0 66 3/13 231 Diawara 1/0 1 0/0 NUGEFTS 5 1200 1689/397 423	Player GP-GS MIN FG/FGA PCT FG/FGA Anthony 5/5 210 47/98 480 9-18 Iverson 5/5 223 42/114 368 5-17 Nenê 5/5 179 31/53 585 0-0 Carter 1/0 14 4/4 1000 0-0 Camby 5/5 180 14/31 452 8-16 J.R. Smith 4/0 47 622 273 0-12 Najera 5/0 66 3/13 231 1-6 Diawara 1/0 1 0/0 0-0 NUGGETS 5 120 168/397 423 23-23	Player GP-GS MIN FG/FGA PCT FG/FGA PCT Anthony 5/5 210 47/98 480 9-18 500 Iverson 5/5 273 42/114 368 9-18 500 Nenê 5/5 779 31/53 585 0-0 Carther 1/0 14 4/44 1.000 0-0 Camby 5/5 180 14/31 452 8-16 500 J.R. Smith 4/0 47 472 23 0-12 000 Najera 5/0 96 4/17 235 0-3 000 Kleiza 5/0 66 3/13 231 1-6 167 Diawara 1/0 1 0/0 0-0 NUGGETS 5 120 168/397 423 23-22 32 23 <td>Player GP-GS MIN FG/FGA PCT FG/FGA PCT FT-FTA Anthony 5/5 210 47/98 480 9-18 500 31.39 Iverson 5/5 223 42/114 368 9-18 500 31.39 Nenê 5/5 779 31/53 585 0-0 - 141 Carter 1/0 14 4/4 1000 0-0 - 1-1 Camby 5/5 180 14/31 452 8-16 500 0-0 - 4-6 Blak 5/0 96 4/17 235 0-3 000 1-2 000 6-6 Najera 5/0 96 4/13 235 0-3 000 1-2 Diawara 1/0 1 0/0 0-0 1-0 NUGGETS 5 120 168/397 423 237.2 319 82.105 </td> <td>Player GP-GS MIN FG/FGA PCT FG/FGA PCT FT-FTA PCT Anthony 5/5 210 47/98 480 9-18 500 31.33 795 Iverson 5/5 223 42/14 368 5-17 294 25-31 806 Nenê 5/5 179 31/35 585 0-0 14.18 778 Carther 1/0 14 4/4 1000 0-0 0-1 000 Camby 5/5 180 14/31 452 8-16 500 0-0 0-1 000 J.R. Smith 4/0 47 725 0-3 000 6-6 1-00 Najera 5/0 96 4/17 235 0-3 000 1-2 500 Kleiza 5/0 66 3/13 231 1-6 167 1-2 500 Diawara 1/0 0/0 <</td> <td>Player GP-GS MIN FG/FGA PCT FG/FGA PCT FT-FTA PCT OFF/DEF Anthony 5/5 210 47/88 480 9-18 500 31-39 795 18/25 Iverson 5/5 223 42/114 368 5-17 294 25-31 806 0/3 Nenê 5/5 179 31/53 585 0-0 14-18 .778 22/17 Carther 1/0 14 4/4 1000 0-0 0-1 000 0/1 Camby 5/5 180 14/31 452 8-16 500 0-0 1/11 J.R. Smith 4/0 4/7 6/22 273 0-12 000 6-6 100 1/8 Najera 5/0 66 3/13 231 1-6 167 1-2 500 11/17 Kleiza 5/0 66 3/13 231 1-6</td> <td>Player GP-GS MIN FG/FGA PCT FG/FGA PCT FT-FTA PCT OFF/DEF REB Anthony 5/5 210 47/98 480 9-18 500 31.33 .795 18/25 43 Iverson 5/5 223 42/114 .368 5-17 .294 25-31 .806 0/3 3 Nenê 5/5 179 .31/53 .585 .00 14.18 .778 22/17 39 Carter 1/0 14 4/4 1.000 0-0 0-1 .000 0/1 1 Camby 5/5 180 14/31 .452 8-16 .500 0.00 1/11 12 J.R. Smith 4/0 47 235 0-3.000 1-2 .500 1/17 28 Najera 5/0 5/6 4/17 .235 0-3.000 1-2 .500 1/17 28 Nejar</td> <td>Player GP-6S MIN FG/FGA PCT FG/FGA PCT FT-FTA PCT OF/JOE REB AST Anthony 5/5 210 47/38 480 9-18 500 31-39 795 18/25 43 6 Iverson 5/5 223 42/114 368 500 31-39 795 18/25 43 29 Nenê 5/5 179 31/53 585 0-0 14-18 7/78 22/17 39 12 Carter 1/0 14 4/44 1.000 0-0 14-18 7/78 22/17 39 12 Camby 5/5 180 14/31 452 8-16 500 0-0 1/11 12 23 J.R. Smith 4/0 47 4/22 273 0-12 000 6-6 1/12 200 1/18 9 2 Najera 5/0 96 4/1</td> <td>Player GP-6S MIN F6/FGA PCT F6/FGA PCT F7-FA PCT OFf/DEF REB AST PF Anthony 5/5 210 47/98 480 9-18 500 31-39 795 18/25 43 6 1 Iverson 5/5 223 42/114 368 500 31-39 795 18/25 43 2 9 11 Nenê 5/5 179 31/53 585 0-0 14-18 778 22/17 39 12 21 Carter 1/0 14 4/44 1.000 0-0 0-1 0.00 0/1 1 2 2 Camby 5/5 180 11/31 452 8-16 500 6-6 10/11 12 23 8 J.R. Smith 4/0 47 6/22 273 0-12 000 6-6 10/17 28 2 10</td> <td>Player GP-GS MIN FG/FGA PCT FG/FGA PCT FF-FTA PC OFF/DEF REB AST PF DQ Anthony 5/5 210 47/98 480 9-18 500 31.39 795 18/25 43 6 12 0 Iverson 5/5 223 42/14 368 5-17 294 25-31 806 0/3 3 29 11 0 Nenê 5/5 179 31/53 565 0-0 0-1 1000 0/1 1 2 2 1 Carther 1/0 14 47/4 1000 0-0 0-1 000 0/1 1 2 2 0 Gamby 5/5 180 14/31 452 8-16 500 0-0 1/11 12 23 8 0 J.R. Smith 4/0 47 725 0-3 000</td> <td>Player GP-GS MIN FG/FGA PCT FG/FGA PCT FT-FTA PCT OFF/DE REB AST PF D0 STL Anthony 5/5 210 47/98 480 9-18 500 31.39 795 18/25 43 6 12 0 5 Iverson 5/5 223 42/114 368 5-17 294 25-31 806 0/3 3 29 11 0 7 Nenê 5/5 179 42/14 1000 0-0 14-18 778 22/17 39 12 21 1 3 Carter 1/0 14 4/4 1000 0-0 1-1 000 0/1 1 2 2 0 0 Camby 5/5 180 14/31 452 8-16 500 0-0 1/11 12 23 8 0 3 J.R. Sm</td> <td>Player GP-GS MIN FG/FGA PCT FG/FGA PCT FT-FTA PCT OFF/DEF REB AST PF D0 STL TO Anthony 5/5 210 47/98 480 9:18 500 31:39 795 18/25 43 6 12 0 5 19 Iverson 5/5 223 42/14 368 501 31:39 795 18/25 43 6 12 0 5 19 Nené 5/5 779 31:53 555 0-0 14-18 778 22/17 3 12 21 1 3 13 Carter 1/0 14 4/4 1000 0-0 14-18 778 22/17 3 12 21 1 3 13 Carter 1/0 14 4/4 1000 0-0 4-667 12/27 74 10 14 <td< td=""><td>Player GP-6S MIN F6/FGA PCT F6/FGA PCT F7-TA PCT FF/DEF RE AST PF D0 STL T0 BS Anthony 5/5 210 47/38 480 9-18 500 31-39 795 18/25 43 6 12 0 5 19 0 Nené 5/5 223 42/114 368 500 31-39 795 18/25 43 6 12 0 7 15 0 Nené 5/5 179 31/53 585 0-0 14-18 778 22/17 39 12 1 1<3</td> 3 Carter 1/0 14 4/4 1.000 0-0 4-16 1.000 0/1 1 2 2 0 1 0 Camby 5/5 180 14/31 452 8-16 500 0-0 1/11 12</td<></td> <td>Player GP-GS MIN FG/FGA PCT FG/FGA PCT FF-FTA PC OFF/DEF REB AST PF D0 STL TO BS PTS Anthony 5/5 210 47/98 480 9-18 500 31.33 .75 18/25 43 6 12 0 5 19 0 134 Nerson 5/5 223 42/114 .368 5-17 .294 25-31 .806 0/3 3 9 12 1 1 7 15 0 114 Nené 5/5 179 .914 .25-31 .806 0/3 3 9 12 1 1 3 3 76 Carter 1/0 14 4/4 1.000 0-0 0-1 .000 0/1 1 2 2 0 0 1 8 3 76 Camby 5/5 180 14/</td>	Player GP-GS MIN FG/FGA PCT FG/FGA PCT FT-FTA Anthony 5/5 210 47/98 480 9-18 500 31.39 Iverson 5/5 223 42/114 368 9-18 500 31.39 Nenê 5/5 779 31/53 585 0-0 - 141 Carter 1/0 14 4/4 1000 0-0 - 1-1 Camby 5/5 180 14/31 452 8-16 500 0-0 - 4-6 Blak 5/0 96 4/17 235 0-3 000 1-2 000 6-6 Najera 5/0 96 4/13 235 0-3 000 1-2 Diawara 1/0 1 0/0 0-0 1-0 NUGGETS 5 120 168/397 423 237.2 319 82.105	Player GP-GS MIN FG/FGA PCT FG/FGA PCT FT-FTA PCT Anthony 5/5 210 47/98 480 9-18 500 31.33 795 Iverson 5/5 223 42/14 368 5-17 294 25-31 806 Nenê 5/5 179 31/35 585 0-0 14.18 778 Carther 1/0 14 4/4 1000 0-0 0-1 000 Camby 5/5 180 14/31 452 8-16 500 0-0 0-1 000 J.R. Smith 4/0 47 725 0-3 000 6-6 1-00 Najera 5/0 96 4/17 235 0-3 000 1-2 500 Kleiza 5/0 66 3/13 231 1-6 167 1-2 500 Diawara 1/0 0/0 <	Player GP-GS MIN FG/FGA PCT FG/FGA PCT FT-FTA PCT OFF/DEF Anthony 5/5 210 47/88 480 9-18 500 31-39 795 18/25 Iverson 5/5 223 42/114 368 5-17 294 25-31 806 0/3 Nenê 5/5 179 31/53 585 0-0 14-18 .778 22/17 Carther 1/0 14 4/4 1000 0-0 0-1 000 0/1 Camby 5/5 180 14/31 452 8-16 500 0-0 1/11 J.R. Smith 4/0 4/7 6/22 273 0-12 000 6-6 100 1/8 Najera 5/0 66 3/13 231 1-6 167 1-2 500 11/17 Kleiza 5/0 66 3/13 231 1-6	Player GP-GS MIN FG/FGA PCT FG/FGA PCT FT-FTA PCT OFF/DEF REB Anthony 5/5 210 47/98 480 9-18 500 31.33 .795 18/25 43 Iverson 5/5 223 42/114 .368 5-17 .294 25-31 .806 0/3 3 Nenê 5/5 179 .31/53 .585 .00 14.18 .778 22/17 39 Carter 1/0 14 4/4 1.000 0-0 0-1 .000 0/1 1 Camby 5/5 180 14/31 .452 8-16 .500 0.00 1/11 12 J.R. Smith 4/0 47 235 0-3.000 1-2 .500 1/17 28 Najera 5/0 5/6 4/17 .235 0-3.000 1-2 .500 1/17 28 Nejar	Player GP-6S MIN FG/FGA PCT FG/FGA PCT FT-FTA PCT OF/JOE REB AST Anthony 5/5 210 47/38 480 9-18 500 31-39 795 18/25 43 6 Iverson 5/5 223 42/114 368 500 31-39 795 18/25 43 29 Nenê 5/5 179 31/53 585 0-0 14-18 7/78 22/17 39 12 Carter 1/0 14 4/44 1.000 0-0 14-18 7/78 22/17 39 12 Camby 5/5 180 14/31 452 8-16 500 0-0 1/11 12 23 J.R. Smith 4/0 47 4/22 273 0-12 000 6-6 1/12 200 1/18 9 2 Najera 5/0 96 4/1	Player GP-6S MIN F6/FGA PCT F6/FGA PCT F7-FA PCT OFf/DEF REB AST PF Anthony 5/5 210 47/98 480 9-18 500 31-39 795 18/25 43 6 1 Iverson 5/5 223 42/114 368 500 31-39 795 18/25 43 2 9 11 Nenê 5/5 179 31/53 585 0-0 14-18 778 22/17 39 12 21 Carter 1/0 14 4/44 1.000 0-0 0-1 0.00 0/1 1 2 2 Camby 5/5 180 11/31 452 8-16 500 6-6 10/11 12 23 8 J.R. Smith 4/0 47 6/22 273 0-12 000 6-6 10/17 28 2 10	Player GP-GS MIN FG/FGA PCT FG/FGA PCT FF-FTA PC OFF/DEF REB AST PF DQ Anthony 5/5 210 47/98 480 9-18 500 31.39 795 18/25 43 6 12 0 Iverson 5/5 223 42/14 368 5-17 294 25-31 806 0/3 3 29 11 0 Nenê 5/5 179 31/53 565 0-0 0-1 1000 0/1 1 2 2 1 Carther 1/0 14 47/4 1000 0-0 0-1 000 0/1 1 2 2 0 Gamby 5/5 180 14/31 452 8-16 500 0-0 1/11 12 23 8 0 J.R. Smith 4/0 47 725 0-3 000	Player GP-GS MIN FG/FGA PCT FG/FGA PCT FT-FTA PCT OFF/DE REB AST PF D0 STL Anthony 5/5 210 47/98 480 9-18 500 31.39 795 18/25 43 6 12 0 5 Iverson 5/5 223 42/114 368 5-17 294 25-31 806 0/3 3 29 11 0 7 Nenê 5/5 179 42/14 1000 0-0 14-18 778 22/17 39 12 21 1 3 Carter 1/0 14 4/4 1000 0-0 1-1 000 0/1 1 2 2 0 0 Camby 5/5 180 14/31 452 8-16 500 0-0 1/11 12 23 8 0 3 J.R. Sm	Player GP-GS MIN FG/FGA PCT FG/FGA PCT FT-FTA PCT OFF/DEF REB AST PF D0 STL TO Anthony 5/5 210 47/98 480 9:18 500 31:39 795 18/25 43 6 12 0 5 19 Iverson 5/5 223 42/14 368 501 31:39 795 18/25 43 6 12 0 5 19 Nené 5/5 779 31:53 555 0-0 14-18 778 22/17 3 12 21 1 3 13 Carter 1/0 14 4/4 1000 0-0 14-18 778 22/17 3 12 21 1 3 13 Carter 1/0 14 4/4 1000 0-0 4-667 12/27 74 10 14 <td< td=""><td>Player GP-6S MIN F6/FGA PCT F6/FGA PCT F7-TA PCT FF/DEF RE AST PF D0 STL T0 BS Anthony 5/5 210 47/38 480 9-18 500 31-39 795 18/25 43 6 12 0 5 19 0 Nené 5/5 223 42/114 368 500 31-39 795 18/25 43 6 12 0 7 15 0 Nené 5/5 179 31/53 585 0-0 14-18 778 22/17 39 12 1 1<3</td> 3 Carter 1/0 14 4/4 1.000 0-0 4-16 1.000 0/1 1 2 2 0 1 0 Camby 5/5 180 14/31 452 8-16 500 0-0 1/11 12</td<>	Player GP-6S MIN F6/FGA PCT F6/FGA PCT F7-TA PCT FF/DEF RE AST PF D0 STL T0 BS Anthony 5/5 210 47/38 480 9-18 500 31-39 795 18/25 43 6 12 0 5 19 0 Nené 5/5 223 42/114 368 500 31-39 795 18/25 43 6 12 0 7 15 0 Nené 5/5 179 31/53 585 0-0 14-18 778 22/17 39 12 1 1<3	Player GP-GS MIN FG/FGA PCT FG/FGA PCT FF-FTA PC OFF/DEF REB AST PF D0 STL TO BS PTS Anthony 5/5 210 47/98 480 9-18 500 31.33 .75 18/25 43 6 12 0 5 19 0 134 Nerson 5/5 223 42/114 .368 5-17 .294 25-31 .806 0/3 3 9 12 1 1 7 15 0 114 Nené 5/5 179 .914 .25-31 .806 0/3 3 9 12 1 1 3 3 76 Carter 1/0 14 4/4 1.000 0-0 0-1 .000 0/1 1 2 2 0 0 1 8 3 76 Camby 5/5 180 14/

2008 (Won 0, Lost 4)

			FIELD G	DALS	3-POIN	T FG	FREE TH	ROWS	REBO	UNDS								
Player	GP/GS	MIN	FG/FGA	PCT	FG/FGA	PCT	FT/FTA	PCT	OFF/DEF	TOT	AST	PF	DQ	STL	TO	BS	PTS	AVG
lverson	4/4	158	36/83	.434	3/14	.214	23/33	.697	4/8	12	18	3	0	4	7	1	98	24.5
Anthony	4/4	146	32/88	.364	2/8	.250	24/29	.828	19/19	38	8	17	1	2	12	1	90	22.5
Smith	4/0	108	23/43	.535	7/22	.318	20/24	.833	1/6	7	7	12	1	4	5	0	73	18.3
Kleiza	4/3	122	22/41	.537	3/14	.214	9/13	.692	8/18	26	3	11	0	1	5	0	56	14.0
Martin	4/4	118	15/34	.441	0/0		5/8	.625	13/12	25	5	20	2	4	9	2	35	8.8
Nenê	3/0	30	5/9	.556	0/0		3/3	1.000	3/4	7	1	8	1	2	2	1	13	4.3
Najera	4/0	78	7/14	.500	2/5	.400	0/0		5/8	13	6	15	1	3	5	1	16	4.0
Camby	4/4	124	5/21	.238	1/1	1.000	2/6	.333	11/42	53	12	10	0	4	10	12	13	3.3
Carter	4/1	61	4/14	.286	0/5	.000	0/0		2/8	10	14	6	0	1	3	1	8	2.0
Diawara	3/0	8	2/5	.400	0/2	.000	0/0		0/1	1	0	0	0	0	0	0	4	1.3
Atkins	1/0	3	0/1	.000	0/1	.000	0/0		0/1	1	0	0	0	0	0	0	0	0.0
Hunter	2/0	5	0/1	.000	0/0		0/0		0/2	2	0	0	0	0	0	0	0	0.0
NUGGETS OPPONENTS	4 S 4	960 960	151/354 169/350	.427 .483	18/72 37/93	.250 .398	86/116 84/119	.741 .706	66/129 45/125	195 170	74 112	102 90	6 0	25 28	58 48	19 25	406 459	101.5 114.8

2009 (Won 10, Lost 6)

			FIELD G	OALS	3-POIN	r fg	FREE TH	ROWS	REBO	UNDS								
Player	GP/GS	MIN	FG/FGA	PCT	FG/FGA	PCT	FT/FTA	PCT	OFF/DEF	TOT	AST	PF	DQ	STL	TO	BS	PTS	AVG
Anthony	16/16	612	146/322	.453	24/66	.364	119/144	.826	26/67	93	65	60	1	28	37	10	435	27.2
Billups	16/16	619	90/197	.457	44/94	.468	106/117	.906	5/56	61	109	38	0	20	31	4	330	20.6
Smith	16/0	435	88/194	.454	38/106	.358	25/46	.543	11/42	53	45	51	0	17	26	4	239	14.9
Nenê	16/16	525	69/126	.548	0/0		46/70	.657	37/83	120	42	65	3	20	31	10	184	11.5
Martin	16/16	538	75/151	.497	1/5	.200	23/35	.657	24/70	94	34	60	3	18	26	14	174	10.9
Jones	16/16	280	38/79	.481	3/12	.250	33/43	.767	16/22	38	10	41	0	13	13	5	112	7.0
Kleiza	14/0	210	31/66	.470	17/40	.425	18/24	.750	8/37	45	7	17	0	5	2	1	97	6.9
Andersen	15/0	328	34/54	.630	0/1	.000	29/44	.659	29/66	95	9	42	1	5	8	32	97	6.5
Carter	16/0	228	20/49	.408	2/12	.167	2/4	.500	11/21	32	34	27	0	15	11	1	44	2.8
Petro	10/0	26	2/9	.222	0/0		5/8	.625	2/4	6	1	4	0	0	1	1	9	0.9
Balkman	8/0	20	2/6	.333	0/1	.000	0/0		2/2	4	1	3	0	4	0	0	4	0.5
Hart	9/0	19	1/2	.500	0/0		0/0		0/3	3	5	5	0	2	1	1	2	0.2
	16 5 16	3840 3840	596/1255 543/1211	.475 .448	129/337 108/318	.383 .340	406/535 395/502	.759 .787	171/473 160/477	644 637	362 307	413 408	8 5	147 100	194 249	83 71	1727 1589	107.9 99.3
	Player Anthony Billups Smith Nenê Martin Jones Kleiza Andersen Carter Petro Balkman Hart NUGGETS OPPONENTS	Anthony 16/16 Billups 16/16 Smith 16/00 Nenê 16/16 Martin 16/16 Martin 16/16 Kleiza 14/0 Andersen 15/0 Carter 16/00 Balkman 8/0 Hart 9/0 NUGGETS 16	Anthony 16/16 612 Billups 16/16 619 Smith 16/0 435 Nené 16/16 525 Martin 16/16 280 Jones 16/16 280 Andersen 15/0 326 Andersen 15/0 328 Carter 16/0 228 Petro 10/0 266 Balkman 8/0 20 Hart 9/0 19 NUGGETS 16 3840	Player GP/GS MIN FG/FGA Anthony 16/16 612 146/322 Billups 16/16 619 90/197 Smith 16/16 525 69/126 Martin 16/16 525 69/126 Martin 16/16 528 37/5151 Jones 16/16 280 33/79 Kleiza 14/0 210 31/64 Ardersen 15/0 328 34/54 Carter 16/0 228 20/49 Petro 10/0 226 2/9 Balkman 8/0 20 2/9 Balkman 9/0 19 1/2 NUGGETS 16 384 596/255	Anthony 16/16 612 146/322 453 Billups 15/16 619 90/197 457 Smith 16/16 619 90/197 457 Nené 16/16 525 69/126 548 Martin 16/16 525 69/126 548 Jones 16/16 528 38/79 481 Kleiza 14/10 210 31/66 470 Andersen 15/0 328 24/94 463 Andersen 16/0 228 20/49 408 Petro 10/0 226 2/49 308 Hart 9/0 19 1/2 500 NUGGETS 16 3840 596/1255 475	Player GP/GS MIN FG/FGA PCT FG/FGA Anthony 16/16 612 146/3222 453 24/66 Billups 16/16 619 90/197 457 44/94 Smith 16/0 435 88/194 454 38/106 Nene 16/16 525 69/126 548 0/0 Martin 16/16 280 38/79 481 3/12 Kleiza 14/0 210 31/66 430 0/1 Ardersen 16/0 228 34/54 630 0/1 Ardersen 16/0 228 34/54 630 0/1 Ardersen 16/0 228 20/49 408 2/12 Petro 10/0 228 20/49 408 2/12 Balkman 8/0 20 2/5 333 0/1 Hart 9/0 19 1/2 500 0/0	Player GP/GS MIN FG/FGA PCT FG/FGA PCT Anthony 16/16 612 146/322 453 24/66 384 Billups 16/16 619 90/197 457 44/94 488 Smith 16/0 435 88/184 454 38/106 388 Nene 16/16 525 69/125 548 0/0 Martin 16/16 280 38/79 481 31/12 250 Adresen 16/16 280 38/79 481 31/12 250 Andersen 15/0 328 34/54 630 0/1 000 Carter 16/0 228 20/49 408 2/12 12/2 0/0 Balkman 8/0 20 2/6 333 0/1 000 Hart 9/0 19 1/2 500 0/0	Player GP/GS MIN FG/FGA PCT FG/FGA PCT FT/FTA Anthony 16/16 612 146/322 453 24/65 384 119/144 Billups 16/16 619 90/197 457 44/94 488 106/117 Smith 16/16 619 90/197 457 44/94 488 106/117 Nené 16/16 525 69/125 548 0/0 46/70 Martin 16/16 525 69/125 548 00/17 -200 23/35 Jones 16/16 280 34/54 630 0/1 000 29/44 Ardersen 15/0 328 34/54 630 0/1 000 29/44 Carter 16/0 228 20/49 408 0/1 000 29/44 Ardersen 15/0 328 34/54 630 0/1 000 29/44 Balkman 8/0	Player GP/GS MIN FG/FGA PCT FG/FGA PCT FT/FA PCT Anthomy 16/16 612 146/322 453 24/66 364 119/144 826 Billups 16/16 613 90/197 457 44/94 468 106/17 906 Smith 16/16 513 88/194 454 38/106 358 25/46 543 Nené 16/16 525 69/126 548 0/0 46/70 557 Jones 16/16 280 75/151 497 1/52 00 23/35 657 Adrdersen 16/16 280 38/79 481 31/12 250 33/33 757 Ardersen 15/0 328 34/54 630 0/1 000 29/44 659 Carter 16/0 228 20/49 408 2/12 167 2/4 500 Balkman 8/0 20	Player GP/GS MIN FG/FGA PCT FG/FGA PCT FT/FTA PCT OFF/DEF Anthomy 16/16 612 146/322 453 24/66 364 119/144 826 226/67 Billups 16/16 612 146/322 453 24/66 364 119/144 826 226/67 Smith 18/0 453 88/194 454 38/106 356 25/46 543 11/42 Nené 16/16 525 69/126 548 0/0 46/70 557 24/70 Jones 16/16 528 57/51 147 17/52 02 23/35 567 24/70 Jones 16/16 528 57/51 147 17/10 202 23/35 567 24/70 Ardersen 16/16 528 57/51 147 17/10 202 23/35 567 24/70 Ardersen 16/16 388 75/	Player GP/GS MIN FG/FGA PCT FG/FGA PCT FT/FTA PCT OFF/DEF TOT Anthony 16/16 612 146/322 453 24/65 384 119/144 826 26/67 93 Billups 16/16 619 90/197 457 44/94 488 106/11-906 5/56 61 Smith 16/16 525 69/125 548 38/106 358 25/46 543 11/42 53 Nené 16/16 525 69/125 548 0/0 46/70 557 37/83 120 Jones 16/16 528 59/151 497 1/5 200 23/55 557 24/70 94 Jones 16/16 280 34/54 630 0/1 200 23/34 767 16/22 38 Ardersen 15/0 328 34/54 630 0/1 000 23/44 659	Player GP/GS MIN FG/FGA PCT FG/FGA PCT FT/FTA PCT OFf/DEF TOT AST Anthomy 16/16 612 146/322 453 24/66 364 119/144 826 26/67 93 65 611 109 Smith 16/16 612 90/197 457 44/94 488 106/117 906 5/56 61 109 Smith 16/16 525 69/126 548 30/10 46/70 657 37/83 120 42 Martin 16/16 525 69/126 548 0/17 657 24/70 94 34 Jones 16/16 280 38/79 481 3/12 250 33/33 767 16/72 38 10 Kleiza 14/0 210 31/64 470 17/40 425 18/24 750 8/37 45 7 9 34 <t< td=""><td>Player GP/GS MIN FG/FGA PCT FG/FGA PCT FT/FTA PC OFF/DEF TO AST PF Anthomy 16/16 612 146/322 453 24/66 364 119/144 826 26/67 93 65 60 Billups 16/16 613 90/197 457 44/94 488 106/11 906 5/56 61 109 38 Smith 16/16 525 69/126 548 0/0 46/70 657 31/142 53 45 51 Martin 16/16 525 69/126 548 0/0 457 567 47/0 94 34 60 Jones 16/16 528 73/163 70 17 002 23/35 557 24/70 94 34 01 41 41 41 41 41 41 41 41 41 41 41 41<td>Player GP/GS MIN FG/FGA PCT FG/FGA PCT FT/FTA PCT OFF/DEF TOT AST PF DQ Anthomy 16/16 612 146/322 453 24/66 384 11/144 826 28/67 93 65 60 11 93 0 Smith 16/16 612 90/197 457 44/94 488 106/17 90 65/56 61 109 33 0 Smith 16/16 525 69/126 548 0/0 46/70 657 37/83 120 42 65 3 Martin 16/16 528 57/51 47/7 17/5 29/7 57 47/7 94 34 60 3 Jones 16/16 528 75/151 47 17/4 238 16/2 38 7 17 0 Andersen 15/0 283 34/54 630 0/1<</td><td>Player GP/GS MIN FG/FGA PCT FG/FGA PCT FT/FTA PCT OF/DEF TOT AST PF DQ STL Anthony 16/16 612 146/322 453 24/66 364 119/144 826 26/67 93 455 60 1 28 Billups 16/16 619 90/197 457 44/94 468 106/117 906 5/56 61 109 38 0 20 Smith 16/16 619 90/197 457 44/94 468 106/117 906 5/56 61 10 93 80 20 Smith 16/16 525 69/126 548 38/106 358 25/46 543 11/42 53 45 51 0 17 Nenei 16/16 525 69/126 548 38/10 250 33/33 767 16/22 38 10 41 0</td><td>Player GP/GS MIN FG/FGA PCT FG/FGA PCT FT/FTA PCT OFf/DEF TO AST PF D0 STL TO Anthomy 16/16 612 146/322 453 24/66 364 119/144 826 26/67 93 65 60 1 28 37 Billups 16/16 619 90/197 457 44/94 488 106/117 906 5/56 61 109 38 0 20 31 Smith 16/16 525 69/126 548 0/0 46/70 657 37/83 120 42 25 3 20 31 Martin 16/16 525 69/126 548 0/0 46/70 657 37/83 10 41 0 3 18 26 3 18 26 3 18 26 3 18 26 3 18 26</td><td>Player GP/GS MIN FG/FGA PCT FG/FGA PCT FT/FA PC OF/FDEF TO AST PF D0 STL TO BS Anthomy 16/16 612 146/322 453 24/66 364 119/144 826 26/67 93 65 60 1 28 37 10 Billups 16/16 619 90/197 457 44/94 488 106/17 906 5/56 61 109 38 0 20 31 4 Nené 16/16 525 69/126 548 10/0 46/70 657 31/142 53 45 51 0 17 26 4 Martin 16/16 525 69/126 548 0/0 657 37/70 94 34 0 1 13 13 5 14/4 20 31/6 47 13/10 41 0 13<td>Player GP/GS MIN FG/FGA PCT FG/FGA PCT FT/FTA PCT OFF/EF TO AST PF D0 STL TO BS PTS Anthomy 16/16 612 146/322 453 24/66 384 119/14 826 28/67 93 65 60 1 28 37 10 435 Billups 16/16 612 94/97 .457 44/94 468 106/17 900 55/56 61 109 38 0 20 31 4 330 Smith 18/0 455 548 00/0 46/70 557 37/70 94 34 60 3 18 6 1 18 Ameria 16/16 526 57/51 47/7 94 34 60 3 18 2 1 18 4 1 13 3 5 112 Janes 16/16</td></td></td></t<>	Player GP/GS MIN FG/FGA PCT FG/FGA PCT FT/FTA PC OFF/DEF TO AST PF Anthomy 16/16 612 146/322 453 24/66 364 119/144 826 26/67 93 65 60 Billups 16/16 613 90/197 457 44/94 488 106/11 906 5/56 61 109 38 Smith 16/16 525 69/126 548 0/0 46/70 657 31/142 53 45 51 Martin 16/16 525 69/126 548 0/0 457 567 47/0 94 34 60 Jones 16/16 528 73/163 70 17 002 23/35 557 24/70 94 34 01 41 41 41 41 41 41 41 41 41 41 41 41 <td>Player GP/GS MIN FG/FGA PCT FG/FGA PCT FT/FTA PCT OFF/DEF TOT AST PF DQ Anthomy 16/16 612 146/322 453 24/66 384 11/144 826 28/67 93 65 60 11 93 0 Smith 16/16 612 90/197 457 44/94 488 106/17 90 65/56 61 109 33 0 Smith 16/16 525 69/126 548 0/0 46/70 657 37/83 120 42 65 3 Martin 16/16 528 57/51 47/7 17/5 29/7 57 47/7 94 34 60 3 Jones 16/16 528 75/151 47 17/4 238 16/2 38 7 17 0 Andersen 15/0 283 34/54 630 0/1<</td> <td>Player GP/GS MIN FG/FGA PCT FG/FGA PCT FT/FTA PCT OF/DEF TOT AST PF DQ STL Anthony 16/16 612 146/322 453 24/66 364 119/144 826 26/67 93 455 60 1 28 Billups 16/16 619 90/197 457 44/94 468 106/117 906 5/56 61 109 38 0 20 Smith 16/16 619 90/197 457 44/94 468 106/117 906 5/56 61 10 93 80 20 Smith 16/16 525 69/126 548 38/106 358 25/46 543 11/42 53 45 51 0 17 Nenei 16/16 525 69/126 548 38/10 250 33/33 767 16/22 38 10 41 0</td> <td>Player GP/GS MIN FG/FGA PCT FG/FGA PCT FT/FTA PCT OFf/DEF TO AST PF D0 STL TO Anthomy 16/16 612 146/322 453 24/66 364 119/144 826 26/67 93 65 60 1 28 37 Billups 16/16 619 90/197 457 44/94 488 106/117 906 5/56 61 109 38 0 20 31 Smith 16/16 525 69/126 548 0/0 46/70 657 37/83 120 42 25 3 20 31 Martin 16/16 525 69/126 548 0/0 46/70 657 37/83 10 41 0 3 18 26 3 18 26 3 18 26 3 18 26 3 18 26</td> <td>Player GP/GS MIN FG/FGA PCT FG/FGA PCT FT/FA PC OF/FDEF TO AST PF D0 STL TO BS Anthomy 16/16 612 146/322 453 24/66 364 119/144 826 26/67 93 65 60 1 28 37 10 Billups 16/16 619 90/197 457 44/94 488 106/17 906 5/56 61 109 38 0 20 31 4 Nené 16/16 525 69/126 548 10/0 46/70 657 31/142 53 45 51 0 17 26 4 Martin 16/16 525 69/126 548 0/0 657 37/70 94 34 0 1 13 13 5 14/4 20 31/6 47 13/10 41 0 13<td>Player GP/GS MIN FG/FGA PCT FG/FGA PCT FT/FTA PCT OFF/EF TO AST PF D0 STL TO BS PTS Anthomy 16/16 612 146/322 453 24/66 384 119/14 826 28/67 93 65 60 1 28 37 10 435 Billups 16/16 612 94/97 .457 44/94 468 106/17 900 55/56 61 109 38 0 20 31 4 330 Smith 18/0 455 548 00/0 46/70 557 37/70 94 34 60 3 18 6 1 18 Ameria 16/16 526 57/51 47/7 94 34 60 3 18 2 1 18 4 1 13 3 5 112 Janes 16/16</td></td>	Player GP/GS MIN FG/FGA PCT FG/FGA PCT FT/FTA PCT OFF/DEF TOT AST PF DQ Anthomy 16/16 612 146/322 453 24/66 384 11/144 826 28/67 93 65 60 11 93 0 Smith 16/16 612 90/197 457 44/94 488 106/17 90 65/56 61 109 33 0 Smith 16/16 525 69/126 548 0/0 46/70 657 37/83 120 42 65 3 Martin 16/16 528 57/51 47/7 17/5 29/7 57 47/7 94 34 60 3 Jones 16/16 528 75/151 47 17/4 238 16/2 38 7 17 0 Andersen 15/0 283 34/54 630 0/1<	Player GP/GS MIN FG/FGA PCT FG/FGA PCT FT/FTA PCT OF/DEF TOT AST PF DQ STL Anthony 16/16 612 146/322 453 24/66 364 119/144 826 26/67 93 455 60 1 28 Billups 16/16 619 90/197 457 44/94 468 106/117 906 5/56 61 109 38 0 20 Smith 16/16 619 90/197 457 44/94 468 106/117 906 5/56 61 10 93 80 20 Smith 16/16 525 69/126 548 38/106 358 25/46 543 11/42 53 45 51 0 17 Nenei 16/16 525 69/126 548 38/10 250 33/33 767 16/22 38 10 41 0	Player GP/GS MIN FG/FGA PCT FG/FGA PCT FT/FTA PCT OFf/DEF TO AST PF D0 STL TO Anthomy 16/16 612 146/322 453 24/66 364 119/144 826 26/67 93 65 60 1 28 37 Billups 16/16 619 90/197 457 44/94 488 106/117 906 5/56 61 109 38 0 20 31 Smith 16/16 525 69/126 548 0/0 46/70 657 37/83 120 42 25 3 20 31 Martin 16/16 525 69/126 548 0/0 46/70 657 37/83 10 41 0 3 18 26 3 18 26 3 18 26 3 18 26 3 18 26	Player GP/GS MIN FG/FGA PCT FG/FGA PCT FT/FA PC OF/FDEF TO AST PF D0 STL TO BS Anthomy 16/16 612 146/322 453 24/66 364 119/144 826 26/67 93 65 60 1 28 37 10 Billups 16/16 619 90/197 457 44/94 488 106/17 906 5/56 61 109 38 0 20 31 4 Nené 16/16 525 69/126 548 10/0 46/70 657 31/142 53 45 51 0 17 26 4 Martin 16/16 525 69/126 548 0/0 657 37/70 94 34 0 1 13 13 5 14/4 20 31/6 47 13/10 41 0 13 <td>Player GP/GS MIN FG/FGA PCT FG/FGA PCT FT/FTA PCT OFF/EF TO AST PF D0 STL TO BS PTS Anthomy 16/16 612 146/322 453 24/66 384 119/14 826 28/67 93 65 60 1 28 37 10 435 Billups 16/16 612 94/97 .457 44/94 468 106/17 900 55/56 61 109 38 0 20 31 4 330 Smith 18/0 455 548 00/0 46/70 557 37/70 94 34 60 3 18 6 1 18 Ameria 16/16 526 57/51 47/7 94 34 60 3 18 2 1 18 4 1 13 3 5 112 Janes 16/16</td>	Player GP/GS MIN FG/FGA PCT FG/FGA PCT FT/FTA PCT OFF/EF TO AST PF D0 STL TO BS PTS Anthomy 16/16 612 146/322 453 24/66 384 119/14 826 28/67 93 65 60 1 28 37 10 435 Billups 16/16 612 94/97 .457 44/94 468 106/17 900 55/56 61 109 38 0 20 31 4 330 Smith 18/0 455 548 00/0 46/70 557 37/70 94 34 60 3 18 6 1 18 Ameria 16/16 526 57/51 47/7 94 34 60 3 18 2 1 18 4 1 13 3 5 112 Janes 16/16

2010 (Won 2, Lost 4)

			FIELD G	DALS	3-POIN	r FG	FREE TH	ROWS	REBO	UNDS								
Player	GP/GS	MIN	FG/FGA	PCT	FG/FGA	PCT	FT/FTA	PCT	OFF/DEF	TOT	AST	PF	DQ	STL	TO	BS	PTS	AVG
Anthony	6/6	25	464/138	.464	6/19	.316	50/57	.877	14/37	51	20	26	1	12	21	3	184	30.7
Billups	6/6	207	37/83	.446	11/31	.355	37/42	.881	1/13	14	38	24	1	6	18	3	122	20.3
Nenê	5/5	169	18/29	.621	0/0		21/36	.583	8/21	29	11	17	0	6	4	1	57	11.4
Smith	6/0	159	21/57	.368	11/31	.355	14/16	.875	5/18	23	10	17	0	4	6	2	67	11.2
Martin	6/6	205	24/50	.480	0/1	.000	12/19	.632	14/36	50	8	27	0	9	11	7	60	10.0
Afflalo	6/6	120	20/32	.625	6/14	.429	9/11	.818	1/11	12	7	21	0	1	4	2	55	9.2
Lawson	6/0	118	15/35	.429	4/10	.400	13/19	.684	4/4	8	16	18	0	6	8	0	47	7.8
Graham	4/0	29	10/17	.588	1/3	.333	3/5	.600	4/6	10	0	6	1	2	1	1	24	6.0
Andersen	6/0	116	9/17	.529	0/0		9/14	.643	7/20	27	1	14	0	1	4	6	27	4.5
Petro	6/1	45	6/11	.545	0/0		1/2	.500	2/9	11	1	13	0	1	3	3	13	2.2
Allen	4/0	11	0/1	.000	0/0		0/0		2/1	3	0	2	0	1	0	0	0	0.0
Carter	1/0	7	0/1	.000	0/0		0/0		0/0	0	3	0	0	0	0	0	0	0.0
NUGGETS OPPONENTS	s 6 6	1440 1440	224/471 231/456	.476 .507	39/109 38/99	.358 .384	169/221 163/228	.765 .715	62/176 53/178	238 231	115 148	185 167	3 2	49 33	82 87	28 26	656 663	109.3 110.5