GREEN BAY PACKERS 2013 MEDIA GUIDE **BAY PACKERS** G

2013 MEDIA GUIDE

DETAILED INDEX - ON PAGES 600-605

2013 Packers Schedule inside front cover	HONORS
Club Information	Packers in the Wisconsin Hall of Fame
PACKERS IN THE COMMUNITY	Packers in the Pro Football Hall of Fame
Community Involvement Mission 6	Packers Hall of Famers, Green Bay
Green Bay Packers Foundation	All-Pro Selections
*	NFL Awards
ADMINISTRATION & COACHING STAFF	Packers All-Time Teams
Staff Directory	Retired Packers Numbers
Administration Biographies	Tiotilou i acidos ivallibolo
Coach Biographies	ALL-TIME RESULTS
Player Personnel Staff Biographies	Results By Team
Football Support Staff Biographies	Results vs. Defunct Teams
Staff Photos	Results By Season, 1919-39
	Results By Season, 1940-2012
THE PLAYERS	Results By Season Summary
Veteran Player Biographies	All-Time W-L Record
2013 Draft Choice Biographies	Largest Point Margins
2013 Roster By Position	Thanksgiving Day
Pronunciation Guide	Overtime Games
2013 Alphabetical Roster	Preseason Games 502
2013 Numerical Roster	Charity Games
How The Packers Were Built288	•
2012 SEASON IN REVIEW	ORIGINS
Results	The Packers Story
Regular-Season Statistics	Packers Chronology
Defensive/Special Teams Statistics, Regular Season 292	Curly Lambeau, Biography
Game-By-Game Statistics, Team	Vince Lombardi, Biography
Participation Chart, Regular Season	Shareholder and Financial History
Postseason Statistics	Uniform History
Participation Chart, Postseason	Other Homes of the Packers, 1919-1994
Game Summaries	,
Transactions (March 23, 2012 – June 17, 2013)	TEAMS PAST
NFL Fillal Stallulligs	First-Round Draft Choices
RECORDS & CHAMPIONSHIPS	Assistant Coaches
Packers Individual Records	All-Time Alphabetical Roster
Packers Opponent Individual Records	All-Time Uniform Numbers
Packers Team Records	All-Time Drafts
Lambeau Field Records	All-Time Practice Squad
The Last Time	·
Annual Team Statistics	LAMBEAU FIELD
Select Seasons	Stadium Records
Outstanding Performers	Hallowed Ground
Career Passing, Rushing & Receiving Leaders 371	Lambeau Field Atrium
All-Time Scoring	NATIONAL FOOTBALL LEAGUE
Thirteen Times World Champions	2013 Schedule
Super Bowl Story	Nationally Televised Games
Packers In The Playoffs	Important Dates
Playoff Game Summaries	MEDIA INFORMATION
Individual Playoff Records	Public Relations Staff, Policies, Directions
Team Playoff Records	i abile riciations stall, i olicies, difections
All-Time Coaching Records	
Attendance Records	

THE GREEN BAY PACKERS' MISSION IS TO WIN CHAMPIONSHIPS AND DELIVER EXCELLENT GUEST EXPERIENCES WHILE GUIDED BY OUR CORE VALUES.

Teamwork, Respect, Stewardship, Integrity, Excellence

THE GREEN BAY PACKERS' VISION IS TO BECOME AND REMAIN THE STANDARD OF EXCELLENCE AGAINST WHICH ALL OTHER ORGANIZATIONS IN PROFESSIONAL SPORTS ARE MEASURED.



© Copyright 2013 by the Green Bay Packers, Inc. All rights reserved.

Player biographies in this guide are as of June 17, 2013. The information in this publication has been compiled for use by the news media to aid in reporting on the Green Bay Packers. No part of this book may be reproduced or transmitted in any form or by any means, electronic or mechanical, including photocopying, recording, or by any information storage and retrieval system, without permission in writing from the Green Bay Packers, Inc.

/ETERANS

STREET ADDRESS
Green Bay Packers, Inc. Lambeau Field Atrium 1265 Lombardi Ave. Green Bay, WI 54304

MAILING ADDRESS P.O. Box 10628

Green Bay, WI 54307-0628

OFFICIAL WEBSITES

www.packers.com www.lambeaufield.com www.packersproshop.com

TELEPHONE NUMBERS

Main Switchboard..... 920/569-7500 Ticket Office 920/569-7501 Packers Pro Shop 920/569-7510 Administration Fax 920/569-7301 Public Relations Fax 920/569-7201 Community Outreach Fax . . 920/569-7302 Ticket Office Fax 920/569-7101 Packers Pro Shop Fax. . . . 920/569-7151 Football Operations Fax . . 920/569-7801 Fan Information Hotline . . 920/569-7502 Hall of Fame Hotline 920/569-7512 Stadium Tours Hotline . . . 920/569-7513



ADMINISTRATION

ADMINISTRATION		
Mark Murphy President and Chief Executive Officer		
Paul Baniel Vice President of Finance and Administration		
Tim Connolly Vice President of Sales and Marketing		
Ed PolicyVice President and General Counsel		
Toula Akladios Executive Shareholder Services Manager		
Jerry Hanson Staff Counsel		
Patricia Scott Executive Assistant to the President		
Rhonda Borowicz Senior Legal Assistant		
Mary Bartels Administrative Assistant – Finance		
Julie Leung Administrative Assistant – Sales and Marketing		
Bob Harlan		
EINIANCE		

FINANCE		
Carla Schrank Accounting Manager		
Scott Murphy Assistant Accounting Manager		
Traci Nygaard Senior Accountant	í	
Andrew Podlasik Staff Accountant	Ĺ	
Ann Dabeck		
Jill Austinson Accounting Assistant	Ĺ	
Wendy Pasowicz Accounts Payable Assistant	í	
Julie Van Asten Accounts Payable Assistant	Ĺ	

HUMAN RESOURCES

Nicole Ledvina	Director of Human Resources
Melissa Malfroid	
Chelsea Schettle	Human Resources Assistant

PUBLIC RELATIONS Jason Wahlers Director of Public Relations

Aaron Popkey	Director of Public Affairs
Sarah Quick	Assistant Director of Public Relations
Tom Fanning	Communications Manager
Jonathan Butnick	Public Relations Coordinator
Zach Groen	Public Relations Intern
Jessica Bedore Public Relati	ons/Corporate Communications Intern
	Team Photographer
PACKERS MEDIA GROU	JP & BRAND ENGAGEMENT
Joan Malcheski Director of Pa	ckers Media Group & Brand Engagement
Duke Bobber	Internet Coordinator
Garrison Cummings	Digital Manager
Tyler Gajewski	New Media Video Coordinator
Vic Ketchman	Editor/Producer

Mike Spofford......Staff Writer

Ricky Zeller..... Strategic Program Developer

Otophion / miono :	
Lacey Frederick Fan Engagement Specialist	
Elizabeth Lasee	
MARKETING	
Craig Benzel Director of Marketing and Corporate Sales	
Bill Hawker	
Aaron Hart Corporate Sales Executive	
Dana Kressig Corporate Sales Executive – Digital Sales	
Justin Wolf Corporate Sales Executive	
Sara Webb Manager of Partnership Services	
Shea Greil Senior Partnership Services Coordinator	
Tammi Loritz Partnership Services Coordinator	
Lisa Nortman Partnership Services Coordinator	
Amanda Wery Partnership Services Fulfillment Coordinator	

Jason McDonough . . Manager of Premium Seating Sales & Service Julie Kostner. Premium Seating Coordinator Michelle Ratchman..... Premium Seating Coordinator

MARKETING (cont.)

Kregg Shilbauer Manager of Audio/Visual Production
Kandi Goltz Game and Fan Development Manager
Allen Van De Kreeke
Amanda Wiener

INICODALATION TECHNICI OCY

INFORMATION TECHNOLOGY
Wayne Wichlacz Director of Information Technology
Kenny Ansel Assistant Director of Information Technology
Mike Jelenic Senior Computer Systems Administrator
Bobbi Cameron Business Services Analysi
Ryan Nowak Technology Systems Engineer
Andy Cornelissen Data Warehouse Analysi
Justin Ruckel Network Support Specialis
Travis Conard Computer Systems Administrator
Joe Reuter IT Support Specialis
Troy VanWychen IT Support Specialis
Becky Lamal Help Desk/Administrative Assistant

COMMUNITY OUTREACH

Cathy Dworak Manager of Community Outreach & Player/Alumni Relations
Bobbi Jo Eisenreich Corporate Giving Assistant Manager
Tony Fisher Player/Alumni Senior Coordinator
Jessica Micke Community Outreach Coordinator
Tim Schroeder Youth Football Coordinator
Julie Broeckel Corporate Giving Assistant
Sandy Roubal Corporate Giving Assistant

PACKERS PRO SHOP

I ACKERS I RO SHOI		
Kate Hogan Director of Retail Operations		
Pam Burnett		
John Schwartz Manager of Warehouse & Concessions Operations		
Deb Kuhn Packers Pro Shop Store Manager		
Peggy Prebelski Customer Service Training Manager		
Marisa KornowskiRetail Operations Ecommerce Marketing Manager		
Katie Schneekloth Direct Marketing Campaign Coordinator		
Jennifer Rosin		
Janelle Maricque Assistant Manager – Team Stores		
Lisa Treichel Assistant Manager – Team Stores		
Gavin Carrigan Warehouse Coordinator		
Mary Mikota Warehouse Coordinator		
Judy Pedersen Warehouse Assistant		
Theresa Pagel Purchasing Administrative Assistant		
Darren Lohr Pro Shop Assistant/Retail Sales		

CTADILIM CEDVICES

STADION SERVICES
Jennifer Ark Director of Stadium Services
Scott ThompsonBusiness Information Analyst
Wendy Jansen Lambeau Field Events Manager
Erin Longley Lambeau Field Events Account Executive
Jenny Zuege Lambeau Field Events Specialist
Amy Baker Lambeau Field Events Administrator
Krissy Zegers Hall of Fame and Stadium Tour Manager
Casey Ausloos Hall of Fame Group Sales Coordinator
Kristen Broderick Hall of Fame Assistant/Educational Coordinator
Keith Cronin
LaFawn Joslin Guest Services Assistant/Switchboard
Ginny SchramGuest Services Assistant/Reception
Liz McAllister Guest Services Assistant
Sindi Anschutz Guest Services Assistant
Diane Aubry Guest Services Assistant
Diane Rumage Guest Services Assistant
Karen Wiesner Guest Services Assistant

TICKETING

Mark Wagner	. Director of Ticket Operations
Philip Caldwell	Box Office Manager
Christine Wahlen	Ticket Office Coordinator
Sue Zernicke	Ticket Office Coordinator

FACILITIES AND FIELDS

Ted Eisenreich	Director of Facility Operations
Mike Moynihan	.Assistant Director of Facility Operations
Justin Dantzman	HVAC Manager
Todd Edlebeck	Facilities Manager
Brad "Gus" Gustafson	Manager of Atrium Operations
Allen Johnson	Fields Manager
Anne Larson	
John Wurzer	Electrical Manager
Bill Rasmussen	Maintenance Supervisor
Dave Tilot	Maintenance Supervisor
Bill Miller	. Plumber/Beverage Systems Technician
Dale Vannieuwenhoven	Janitorial Coordinator
Bill Roubal	Electrical Assistant
Dennis Laurent	HVAC Assistant
Jim Lentz	HVAC Assistant
Clyde Watson	HVAC Assistant
Derek Paris	
Bart Bartelme	
Eric De Mars	Maintenance Assistant
Corey Wentland	Maintenance Assistant
	Atrium Operations Lead
Dan Skaleski	Atrium Operations Lead
	Atrium Operations Lead
Christi Marcks	Administrative Assistant – Facilities

SECURITY

Doug Collins	Director of Security/Risk Management
Justin Crabb	Building Security Manager
Andrew Wellens	Building Security Supervisor
Mike Agnew	Security Officer
Craig Bagley	Security Officer
Scott Hansen	Security Officer
Doug Maes	Security Officer
Jesse Motto	Security Officer
Bill Schmit	Security Officer
Paul Schmit	Security Officer
Bob Slaby	Security Officer
	Security Officer
Ruben Zayas	Security Officer
Brandon Arndt	. Shipping and Receiving Coordinator
Laurie Taicher	. Security/Risk Management Assistant
Judy Mehlberg	Mail Clerk
	Mail Clerk
FOOTBALL	ODEDATIONS

Ted Thompson Executive Vice President, General Manager &
Director of Football Operations
Russ Ball Vice Pres. of Football Administration/Player Finance
Mike Eayrs Director of Research and Development
Rob Davis Director of Player Development
Matt Klein Football Administration Coordinator
Jason Simmons Coaching Administrator
Jeanne Bruette Executive Assistant – General Manager
Melanie Marohl
Linda Nuthals Corporate Travel Manager
Sherry Schuldes Manager of Family Programs
Lisa Waeghe Executive Assistant – Head Coach
Diane Coron Football Administration Assistant

COACHING

Mike McCarthy Head Coach
Winston Moss Assistant Head Coach/Inside Linebackers
Tom Clements Offensive Coordinator
Dom Capers Defensive Coordinator
Mark Lovat Strength and Conditioning Coordinator
Shawn Slocum Special Teams Coordinator
Edgar Bennett
James CampenOffensive Line
Jerry Fontenot Tight Ends
Joel Hilgenberg Assistant Offensive Line
Ben McAdoo Quarterbacks
Alex Van Pelt
Chad Morton
John Rushing Offensive Assistant/Special Teams
Kevin Greene
Scott McCurley Defensive Quality Control
Darren Perry Secondary – Safeties
Mike Trgovac Defensive Line
Joe Whitt Jr Secondary – Cornerbacks
Thadeus Jackson Strength and Conditioning Assistant
Zac Woodfin Strength and Conditioning Assistant

PLAYER PERSONNEL

PLATER PERSONNEL	
Eliot Wolf Director of Pro Personnel	
Brian Gutekunst Director of College Scouting	
Alonzo Highsmith Senior Personnel Executive	
Sam Seale West Regional Scout	
Tim Terry Assistant Director of Pro Personnel	
Lee Gissendaner Area Scout	
Jon-Eric Sullivan Area Scout	
John Wojciechowski Area Scout	
Richmond Williams Area Scout	
Chad BrinkerPro Scout	
Glenn CookPro Scout	
Alonzo Dotson College Scout	
Mike Owen	
Danny Mock College Scouting Coordinator	
Autumn Thomas-BeenengaPro Personnel Coordinator	

VIDEO

Mike			Video Assistant
Andy	/ Muckerheide		Video Assistant
Chris	Kirby		Assistant Video Director
ROD F	Eckberg		video Directoi

MEDICAL		
	Equipment Assistant	
Tim Odea	Equipment Assistant	
Bryan Nehring	Assistant Equipment Manager	
Tom Bakken	Assistant Equipment Manager	
	Equipinent ivianager	

Head Athletic Trainer

Pepper Burruss	Head Athletic Trainer	
Dr. Patrick McKenzie	Team Physician	
Dr. John Gray	. Associate Team Physician	
Bryan Engel	Assistant Athletic Trainer	
Kurt Fielding	Assistant Athletic Trainer	
Nate Weir	Assistant Athletic Trainer	
Campbell Brown	Intern Athletic Trainer	
Michael Falk	Intern Athletic Trainer	

/ETERANS

First NFL Season: 1919 (independent)
First NFL Season: 1921 (American Professional Football Association)

Founders: E.L. "Curly" Lambeau and George Whitney Calhoun

All-Time Record: 720-548-36 (.568) in league games

Reg. Season: 690-530-36 (.565) Postseason: 30-18 (.625)

NFL Titles: 13 — 1929-31, 1936, 1939, 1944,

1961-62, 1965-67, 1996, 2010

Division Titles: 20 — 1936, 1938-39, 1944, 1960-62, 1965-67, 1972, 1995-97, 2002-04,

2007. 2011-12

Conference: National Football Conference

Division: North Division

Training Camp: St. Norbert College, De Pere, Wis.

(since 1958)

2013 Dates: Rookies and veterans report July 25;

camp breaks Aug. 18

Stadium: Lambeau Field
Capacity: 80,750
Surface: DD GrassMaster

Year Opened: 1957

League Games: 332 (incl. 18 postseason, 56 years)

Team Colors: Dark Green (PMS 5535), Gold (PMS 1235) and White Radio: Flagship WTMJ (620 AM) and

statewide Packers Radio Network

Preseason TV: WTMJ-TV (Ch. 4) in Milwaukee &

WGBA-TV (Ch. 26) in Green Bay originates state/regional network

City of Green Bay -

Population: 102,313 TV market: 69th

Average Snow: 47.7 inches/year

Average Temp: 69.5° F in July; 16.5° in January

SHAREHOLDERS

- Green Bay Packers, Inc., has been a publicly owned, nonprofit corporation since Aug. 18, 1923, when original articles of incorporation were filed with Wisconsin's secretary of state.
- A total of 5,014,545 shares are owned by 364,114 stockholders none of whom receives any dividend on the initial investment.
- The corporation is governed by a board of directors and a sevenmember executive committee.
- One of the more remarkable business stories in American history, the team is kept viable by its shareholders its unselfish fans. Even more incredible, the Packers have survived during the current era, permeated by free agency and the NFL salary cap. And, thanks in large part to Brown County's passage of the 2000 Lambeau Field referendum, the club will remain solvent and highly competitive well into the future due to its redeveloped stadium.
- Fans have supported the team financially on several occasions, including five stock sales: 1923, 1935, 1950, 1997 and 2011.
- To protect against someone taking control of the team, the articles of incorporation prohibit any person from owning more than 200,000 shares.



GREEN BAY PACKERS 2013 MEDIA GUIDE

Editor: Tom Fanning Prepress-formatting, desktop layout and design: Sarah Quick & Treena Schepp

Research: Jonathan Butnick Executive Editor: Sarah Quick Proofreading: Jonathan Butnick, John Watters, Brett Brecheisen, Zach Groen

Writing: Tom Fanning, Jonathan Butnick, Jason Wahlers, Aaron Popkey, Sarah Quick, Brett Brecheisen, Zach Groen

Additional editorial, writing, design and research assistance: Tom Fanning, Sarah Quick, Jonathan Butnick, Jason Wahlers, Aaron Popkey, Brett Brecheisen, Zach Groen, Jessica Bedore, all past PR interns, Autumn Thomas-Beenenga, Melanie Marohl, Cathy Dworak, Jessica Mickey, Tom Pigeon and Tino Paolini (uniform history), Marv Niec, Green Bay Press-Gazette and Milwauker Journal Sentinel archives, T.J. Troupe, Mike Heffner (Packers font) and special acknowledgement to previous public relations staff members.

Cover: Designed by Treena Schepp; TreeHouse Design

Other photos: Vernon Biever, James Biever, Michael Biever, Matt Becker, Harmann Studios, *The Associated Press*, AP Images, Getty Images, Wire Image and its photographers, the Stiller-Lefebvre collection (including the Neville Public Museum), Jeff Harding, Duke Bobber, Tyler Gajewski, Aaron Popkey, Steve Ryan, Pepper Burruss, NFL Photos, David Elliott, the *Green Bay Press-Gazette*, Mary Jo Walicki and Rick Wood (*Milwaukee Journal Sentinel*), Cathy Dworak, Bobbi Jo Eisenreich, Jessica Micke, Tim Schroeder, Boyd Fellows, Daryl Cornick, Mark Phibrick, Tom Hauck, Elkus Manfredi Architects, John Maniaci and UW Health Child Life staff, and all sports information departments from schools of draft choices and non-drafted free agents, recent and years past.

The team wishes to thank the following for their invaluable help in producing this guide: the entire staff at Elias Sports Bureau (including Seymour Siwoff, Steve Hirdt, Santo Labombarda, Alex Stern, Peter Hirdt, Chris Thorn, Frank Labombarda, John Labombarda, Kevin Hines, Ken Hirdt, Tom Hirdt, Randy Robles, Bob Rosen, Rob Tracy, Bob Waterman, Matt Martingale, Todd Betzag, Sal D'Agostino, John Carson, Chris Slowik, Dan Hopard, Dennis Hirdt, John McCarthy, Ben Rosenberg and Jennifer Giacona); Brown County Library (Mary Jane Herber); Jostens Corporation (Ken Westland & Bob Skoronski); Maple Leaf Productions Ltd. (Scott Sillcox); the NFL communications department (including Randall Liu, Mike Signora and Jon Zimmer); Paul Spinelli; NFL player personnel (Joel Bussert); the Pro Football Hall of Fame (Pete Fierle & Saleem Choudhry); the Packers Hall of Fame (Tom Murphy); Z.D. Studios (including Jason Albert); Somerville, Inc. (including Melanie Parma); CoSIDA and the sports information departments at its member schools; colleagues at other NFL teams and Press Pass Ink (Shirley Cleereman).

Additional historical input from Lee Remmel, Art Daley, Cliff Christl, Bud Lea, Guy Hankel, Ron Wolf, Joe Cronin, and John Karll and family. Other information attributed to previous public relations staffs, including George Calhoun, and works completed by Steve Cameron, Eric Goska, Larry Names and John Torinus. Other notes and statistics provided by the NFL Record & Fact Book, Total Football II, Total Packers, the NFL Encylopedia, STATS LLC, John Maxymuk, Rick Gosselin, David Dolan and NFL Films.

Printing: The Printery, A Consolidated Graphics Company in association with Press Pass Ink. Printed on recycled paper.







IN THE COMMUNITY



FOOTBALL AND COMMUNITY

The Green Bay Packers organization is dedicated to enriching the lives of Wisconsin and Upper Michigan residents by donating time and talents, along with providing diverse community outreach programs. Our programs are designed to assist nonprofit organizations, mentor youth, encourage volunteerism and gain an awareness of the unique needs of our communities. We are committed to taking an active role in leading by example to encourage, inspire and build unity within the communities that have consistently supported us for more than 90 years.

The Green Bay Packers are founded on two principles: football and a commitment to the community. Fulfilling the Packers' mission requires focus and dedication – seven days a week, 52 weeks a year. These efforts have resulted in a 94-year legacy of excellence both on and off the field.









RECOGNITION & GIVING

DONATIONS

The Packers are proud to support thousands of fundraising efforts across the state of Wisconsin. In 2012, more than 10,500 requests were submitted for consideration. Donated items raised more than \$3 million to assist with the costs of providing services to those in need. Separate cash donations to local nonprofit groups exceeded \$5 million during this same time period.

Those interested in requesting a donation to benefit a nonprofit organization in Wisconsin must apply online at www.packers.com/community/donations.html.

FOUNDATION GRANTS

The Packers Foundation awarded a record-setting \$450,000 to 145 civic and charitable groups throughout the state of Wisconsin in its annual distribution of grants.

COMMUNITY QUARTERBACK AWARDS

Since 2000, many of Wisconsin's volunteers have been nominated and selected to receive the Green Bay Packers Community Quarterback Award. Ten more recipients were added to the list in 2012. With the support of Humana Inc., each recipient received a \$4,000 grant in the name of the nonprofit organization for which they volunteer their time.

COMMUNITY EVENTS GRANTS

For nearly a decade, the Packers have awarded four grants annually to nonprofit organizations located in Brown County that host events at Lambeau Field. Chosen recipients were ASPIRO, Family Services of Northeast Wisconsin, P.E.O. Sisterhood – Green Bay Reciprocity and St. Vincent Hospital.

PLAYERS' FOUNDATIONS

Many Packers players take their dedication to the community to another level by creating foundations to impact the lives of those around them.

WISH GRANTING

Last season, the Packers were honored to grant the wishes of 16 children and young adults through the Make-A-Wish Foundation. During each visit, the guest of honor has the opportunity to tour Lambeau Field, watch practice, dine with the team and share some very special one-on-one time with their favorite players. The Packers' players, coaches and staff work diligently to make certain each visit is a positive and memorable experience for their special guests.

MILITARY SUPPORT

The Packers remain committed to honoring the men and women of the United States military who have or are currently serving their country. In an effort to do so, the Packers send hundreds of military care packages and messages of support each year. In addition, and as a result of a grant from NFL Charities, the Packers were pleased to make a \$5,000 donation to the Wisconsin Department of Veterans Affairs for its new Medal of Honor memorial.

PLAYERS, COACHES & ALUMNI OUTREACH

APPEARANCES BY PLAYERS AND COACHES

Members of the organization – players, coaches and staff – are committed to supporting the community. Throughout 2012, the Packers were granted the opportunity to make nearly 700 appearances. Appearances included nonprofit fundraisers, school visits, athletic banquets and many other events and programs.

APPEARANCES BY ALUMNI

The season featured numerous homecomings at Lambeau Field. During home-game weekends, the Packers and their fans welcomed more than 50 alumni during their returns to the stadium. The visits provided the fans a chance to fondly relive Packers history, as well as obtain autographs from some of their favorite former players.





NFL MAN OF THE YEAR PROGRAM

Each season, the Packers nominate a player for the Walter Payton NFL Man of the Year Award. The honor recognizes NFL players for their commitment to the community. The Packers' nominee for 2012 was wide receiver James Jones. Jones was recognized for the positive impact he makes by way of his Love Jones 4 Kids Foundation, as well as his strong support of various other nonprofit organizations.

EDUCATION

FIT KIDS!

Currently in its ninth year, the Fit Kids! program has been adopted by more than 320 public school districts across the state of Wisconsin, with 76 percent of eligible students benefitting from the curriculum. The program, presented by the Packers and Anthem Blue Cross Blue Shield, is designed to improve children's physical, mental and social health through the instruction of teachers, and has made a difference in the lives of thousands of students.

PLAY 60 CHALLENGE

Ten Wisconsin schools participated in this season's Play 60 Challenge, a program that inspires students to be active for at least 60 minutes per day. Of the 2,620 middle-school students who participated, 9.7 million active minutes were logged in a 28-day span, averaging 133 minutes per student, per day. Valders Middle School proved victorious in the challenge with a daily average of 188 minutes per student.

SCHOLARSHIPS

The Packers have forged an educational partnership with Scholarships, Inc. and Northeast Wisconsin Technical College, funding several scholarships for students who are residents of Brown County and entering four-year colleges or two-year technical or apprenticeship trade programs. The scholarships are awarded based on community service, involvement in athletic activities, academic achievement and financial need.

INTERNSHIPS

In addition to the numerous full-time and part-time personnel the Packers employ, there are several internships available throughout the organization. Departments such as accounting, athletic training, community outreach, fields, human resources, information technology, marketing, media group, public relations and ticketing provide young adults with valuable experience in their academic and professional carreers.





YOUTH FOOTBALL

GREEN BAY PACKERS YOUTH FOOTBALL OUTREACH CAMPS

The Green Bay Packers Youth Football Outreach Camp is a complimentary program that features educational benefits as well as recreational opportunities for second- through fifth-grade students. In 2012, the Packers held 34 camps at elementary schools throughout Wisconsin and provided 4,200 students the opportunity to test their football skills in various drills and obstacle courses.

YOUTH FOOTBALL ON LAMBEAU FIELD

For many years, the Packers have invited local youth football teams to run plays on the field during the Packers Family Night scrimmage, as well as during halftime of a preseason game, as they are cheered on by the thousands of fans in attendance.

NFL PUNT, PASS & KICK COMPETITION

Each year, the Packers host the annual Punt, Pass & Kick Competition prior to a game at Lambeau Field. Forty-one youngsters, ages 8-15, advanced from across the state for the opportunity to compete for the title of Packers Punt, Pass & Kick Team Champion, with three participants scoring high enough to place them in competition at the Punt, Pass & Kick National Finals.

GREEN BAY PACKERS 7-ON-7 REGIONAL PASSING TOURNAMENT

In June 2012, the Packers hosted their fourth annual 7-on-7 Regional Passing Tournament. Eight teams competed in a passing tournament at the Don Hutson Center for the chance to advance to the NFL 7-on-7 National Tournament as representatives of the Packers.

NFL 7-ON-7 NATIONAL PASSING TOURNAMENT

The Packers, along with each of the other 31 NFL clubs, sent a team of high school athletes to represent them in the NFL 7-on-7 National Passing Tournament. The competition was hosted by the Indianapolis Colts in July.

NFL HIGH SCHOOL PLAYER DEVELOPMENT LEADERSHIP PROGRAM

In July, the Packers hosted their first annual NFL High School Player Development Leadership Program for 50 Wisconsin high school football athletes. The HSPD Leadership Program is a one-day event comprised of activities in three different areas – the classroom, the community and leadership, including intensive character development and life skills training.

HIGH SCHOOL FOOTBALL COACH OF THE WEEK PROGRAM

Each week during the football season, the Packers honor a Wisconsin high school football coach who demonstrates outstanding leadership on and off the field. Each winner receives \$2,000 to be used for the school's football program. One coach, named the Packers High School Football Coach of the Year, is given a \$3,000 donation for his football program and is recognized at Lambeau Field during one of the Packers' final home games.

NFL HIGH SCHOOL PLAYER DEVELOPMENT CAMP

Presented by the Wisconsin National Guard, the NFL High School Player Development (HSPD) Camp provides incoming high school freshmen through seniors free training in character development and specific position football skills.

USA FOOTBALL STATE FORUM

The USA Football State Forum brings together youth football leaders from across the state of Wisconsin to discuss various topics impacting the sport. Wisconsin youth league commissioners gain insight on further strengthening player safety and best practices through USA Football's Heads Up Football program, and have the opportunity to network with peers, USA Football representatives and NFL teams.

USA FOOTBALL COACHING SCHOOL

The Packers worked with USA Football to host a coaching school with the goal of developing and sharpening the approach to youth football in the state. The curriculum, aimed at youth football levels, focused on the strategies of the game, as well as the life lessons that young players learn from the game. The event featured multiple classroom sessions at Lambeau Field as well as drill demonstrations.

COMMUNITY EVENTS & OUTREACH

AMERICAN RED CROSS BLOOD DRIVES & DKMS BONE MARROW REGISTRY

The Packers partner with the American Red Cross several times each year to host blood drives for both staff and community members. Throughout the year, nearly 750 units of blood were collected at Lambeau Field, impacting up to 2,250 patients in need of a donation. Attendees of the fall blood drive were also offered an opportunity to register as a bone-marrow donor through DKMS, the largest bone-marrow donor center in the world.

PROJECT LEAP!

Project LEAP! is an event designed to get children and their families out of the house to participate in fun, physical activity in the midst of harsh Wisconsin winters. Among the activities offered at the event are inflatables, climbing walls, bungee trampolines, face painting and entertainment.







65 ROSES CELEBRITY GOLF TOURNAMENT

As part of a long-standing tradition in Green Bay, Head Coach Mike McCarthy served as the honorary chairman for the 65 Roses Celebrity Golf Tournament. For nearly 25 years, the organization has teamed up with Humana to raise more than \$615,000 to fight cystic fibrosis.

JERRY PARINS CRUISE FOR CANCER

Jerry Parins, former director of security for the Packers, hosts the annual Jerry Parins Cruise for Cancer each summer. The motor-cycle ride has raised \$590,000 over the last nine years for various local cancer-related organizations. The ride was created by Parins a mere 16 months after he was diagnosed with cancer in 2003.

MIKE AND JESSICA McCARTHY GOLF TOURNAMENT

Established in June 2010, the Mike and Jessica McCarthy Golf Tournament benefits the American Family Children's Hospital in Madison, WI. In just three years, the event has raised an impressive net total of more than \$500,000, with contributions and participation increasing each year. In 2012, the tournament raised more than \$270,000 in net profit, with proceeds going to the hospital's "Sick Kids Can't Wait" campaign. The campaign is designed to meet the needs of sick children by further developing and improving the resources and facilities at the hospital.

PACKERS STAFF COLLECTIONS

Each quarter throughout the year, Packers employees adopted a nonprofit organization in Green Bay, for which they collected items of need. As a result of the staff's generosity, House of Hope, The Salvation Army Coats for Kids Program, Literacy Green Bay and the Northwest Technical College Career Closet all received boxes of contributions to assist them in serving others.

TRAINING CAMP

Each summer, the Packers hold their annual training camp at Ray Nitschke Field. The newly renovated field, which seats 1,500 fans, holds more than 20 practices each year, with an estimated attendance of 100,000 fans throughout camp. Practices are viewed free of charge. The field is located directly across the street from Lambeau Field, which allows players the opportunity to keep alive the long-standing tradition of riding young fans' bikes to practice, providing the kids a memory and a story to last a lifetime.

TAILGATE TOUR

Several players, alumni and staff departed in May 2012 on a five-day journey through Wisconsin for the organization's annual railgate Tour. President/CEO Mark Murphy and players Mason Crosby and Jordy Nelson, as well as alumni players William Henderson, Larry McCarren and Marco Rivera, made stops in La Crosse, Madison, Kenosha, Cedarburg/Grafton and Sturgeon Bay. In addition to impromptu stops, the group made nightly appearances at a tailgate party in each city, with all proceeds benefiting a designated nonprofit organization. Since the tour's inception seven years ago, 30 organizations throughout Wisconsin and Upper Michigan have raised in excess of \$825,000 for their work in the community.

NFL HOMETOWN HUDDLE

The Packers, United Way and the City of Milwaukee teamed up in the fall to build a new playground at Smith Park in Milwaukee as part of the NFL Hometown Huddle project. Area schoolchildren were invited to visit the playground construction site as well as meet the Packers players who were helping with the project that day.

WELCOME BACK LUNCHEON

Each year in the midst of training camp, the Green Bay Area Chamber of Commerce hosts the Welcome Back Luncheon. The event welcomes the players and coaches back to the area for the upcoming season, and serves as an opportunity for members of the community to interact with the team, as a player or coach is assigned to each table to mingle and dine with guests.

LADIES OF LAMBEAU

Ladies of Lambeau, a group comprised of female employees and board members, and wives or partners of employees, board members, players and coaches, work to undertake projects that will make a difference in the lives of people near and far. This year's project involved making blankets for residents at area nursing homes. Approximately 150 volunteers created 200 blankets during the event

BROWN COUNTY CHILDREN'S CHARITY GOLF CLASSIC

On an annual basis, the Packers team up with Brown County to host the Children's Charity Golf Classic, with proceeds from the 2012 event going to benefit the Northeast Wisconsin Technical College Educational Foundation and the Brown County Human Services Department Pals Program. Through the support of Packers President/CEO Mark Murphy and other administrative staff who attended the event, \$55,000 was raised for the programs.

GREEN AND GOLD GALA

The 24th annual Green and Gold Gala was once again held at Lambeau Field in 2012. With the strong support of the Packers organization, crucial funds were raised for Family Services of Northeast Wisconsin, an organization aimed at offering services to families in crisis and need.

PRO VS. G.I. JOE PROGRAM

As part of the Pro vs. G.I. Joe program, several Packers players connected with active Wisconsin National Guard members in a ericendly battle of the video game "Call of Duty." Soldiers who were stationed in Afghanistan, Kuwait and Qatar were able to compete against the players via a video-conference setup on the Lambeau Field Atrium balcony. Families of the deployed soldiers were also invited to the competition.







SPOOKTACULAR FUN AT LAMBEAU FIELD

For two days each October, Lambeau Field is transformed for a celebration of all things Halloween. The 10th annual Spooktacular Fun event featured interactive entertainment, including magic, miming and hypnotism. In addition to the kids' event, the Packers opened the doors to the Haunted Concourse, a spookhouse designed for area teens.

ECUMENICAL THANKSGIVING DAY DINNER

For the 10th consecutive year, Lambeau Field welcomed local people in need looking to partake in fellowship and a freshly prepared Thanksgiving meal. Nearly 500 volunteers from the community gathered at Lambeau Field to serve a sit-down meal to approximately 900 guests. An additional 1,100 meals were delivered directly to the doors of those who were homebound.

SALVATION ARMY BELL RINGING CAMPAIGN

Packers players and staff lent a hand to The Salvation Army during the holiday season. They could be seen and heard throughout the area ringing bells and signing autographs in an effort to raise funds for the organization and make a difference in the lives of those less fortunate.

FAMILIES OF CHILDREN WITH CANCER HOLIDAY PARTY

Nine Packers players teamed up with the Families of Children with Cancer group to make the holidays a bit brighter for young cancer patients and their families at the group's annual holiday party. Guests enjoyed talking to the players and competing in various games against them, and were thoroughly entertained as they all took to the stage to sing some classic holiday songs.

AWAY-GAME PEP RALLIES

While the Packers travel across the nation to compete in away games, the team's alumni participate in pep rallies at various establishments in some of the cities in which the team is playing. These rallies help gather Packers fans from across the country and build excitement for the team when they are playing away from home.

GAMEDAY ACTIVITIES

OPERATION FAN MAIL

At each home game throughout the season, the Packers and WPS Health Insurance honor and host an active-duty serviceman or woman and their family for their outstanding contributions by way of the Operation Fan Mail program. Since the program debuted in 2007, 56 families have been recognized and enjoyed a game at Lambeau Field.

MIDWEST SHRINE GAME

For more than 60 years, the Packers have designated one preseason game as the Midwest Shrine Game. At the game, the Packers present a donation to the Shrine Tripoli Temple, which operates Shriners Hospitals for Children. The total donated over the years currently stands in excess of \$3.4 million.

BISHOP'S CHARITIES GAME

Since 1961, the Packers have designated one preseason game as the Bishop's Charities Game, with a donation being made to the Catholic Diocese of Green Bay. Approximately \$3.7 million has been donated to the diocese over the past 51 years.

COATS FOR KIDS COLLECTION

For the last 12 years, the Packers have hosted a Salvation Army Coats for Kids collection prior to a regular-season home game. In October, the team collected nearly \$13,000 and 450 coats from giving fans, record totals for collections at Lambeau Field, bringing the grand total to more than 3,000 coats since the partnership's inception.

BREAST CANCER AWARENESS MONTH RECOGNITION

In recognition of Breast Cancer Awareness Month in October, Lambeau Field, as well as the players themselves, was adorned in pink. Zeta Tau Alpha, in partnership with the NFL's A Crucial Catch campaign, handed out complimentary pink ribbons to fans attending the home game.

NFL SALUTE TO SERVICE GAME

The NFL Salute to Service Game at Lambeau Field kicked off with a card stunt performed by the fans, honoring both veterans and current military. Throughout the game, several of Wisconsin's most distinguished military members, as well as a local unit that had recently completed a tour of duty, were recognized. Fans also had the chance to salute soldiers currently serving overseas through a live, two-way video conference on the video boards.

TOYS FOR TOTS COLLECTION

The Packers and the U.S. Marine Corps worked together to host the yearly Toys for Tots collection at Lambeau Field prior to a game in December. Fans attending the game generously donated 1,700 toys and a record-breaking \$26,000.







SARGENTO TOUCHDOWNS FOR CHARITY PROGRAM

The Packers and Sargento again partnered for the Touchdowns for Charity program, with Sargento making a contribution to the program for each touchdown scored throughout the season. A total of \$100,500 was raised, benefiting the Wisconsin Hunger Task Force in Milwaukee County and Paul's Pantry in Green Bay.

PROTECTION IS THE NAME OF THE GAME CAMPAIGN

The Packers partnered with Verizon Wireless to execute a campaign entitled Protection Is the Name of the Game. The project focused on a season-long cell phone drive, with Verizon Wireless making a \$10 donation to its HopeLine program for each used cell phone donated. The program benefits victims of domestic violence in Wisconsin and the Upper Peninsula of Michigan.

FIRST DOWN FOR TREES

As part of their Green Team initiative, the Packers completed their third season of the eco-friendly First Downs for Trees program. With every first down the team gained, a contribution was made to the fund, resulting in the organization contributing a total of \$16,000 to the Wisconsin Department of Natural Resources. The program also received a \$48,000 grant from the U.S. Forest Service, resulting in a total of 852 new trees being planted.

HOLIDAY MAIL FOR HEROES

The Packers teamed up with the American Red Cross to coordinate a Holiday Mail for Heroes drive at Lambeau Field on gameday. The drive provided fans the opportunity to send a message of holiday cheer to one of the many service members who are currently serving or have served our country.

DNC SPORTSERVICE CONCESSION-STAND EFFORT

Area nonprofit groups volunteer their time and energy to staff concession stands for each and every home game. In turn, donations totaling more than \$750,000 were given to the 91 nonprofit organizations that volunteered during the 2012 season.

PACKERS WOMEN'S ASSOCIATION

MAKING STRIDES AGAINST BREAST CANCER RUN/WALK

Members of the Packers Women's Association (PWA) participated in the Making Strides Against Breast Cancer Awareness Run/Walk, with all proceeds going to benefit the American Cancer Society. Despite the rainy, chilly weather the participants encountered that day, the event raised in excess of \$76,000 overall. Since Making Strides began 20 years ago, breast cancer death rates have declined 32 percent.

PAUL'S PANTRY FOOD DRIVE

The PWA teamed up with United Healthcare for the 26th annual food drive for Paul's Pantry. The drive was quite successful, netting more than 27,000 food items and \$21,000 in the hours leading up to a Packers home game.

PWA CARE FOR KIDS PROJECT

The PWA continued its work on a program started in 2009, the PWA Care for Kids project, created to support pediatric patients at local hospitals. Over 1,000 arts and crafts projects, games and movies were donated to the hospitals for distribution to young patients during their extended and often overwhelming stays in the hospital.

BLANKETS FOR LITTLE PATIENTS

Members of the PWA committed time and resources to a new project, aspiring to send comfort to the babies who are admitted to the St. Vincent Hospital Neonatal Intensive Care Unit in Green Bay. Following the unit's specifications, the ladies created several dozen blankets to be given to the hospital's youngest patients battling various illnesses.

NEW COMMUNITY SHELTER DINNER SERVICE

In 2012, the PWA undertook a new project by offering their services to the New Community Shelter in Green Bay. Members volunteered their time to serve dinner, as well as their homemade desserts, to the less fortunate who look to the facility for assistance and care. The shelter works in cooperation with others in the community to address homelessness and hopelessness through education, counseling, resources and in-house services.



GREEN BAY PACKERS FOUNDATION

The Green Bay Packers organization has enjoyed tremendous fan support through its long and storied history. The community supported the team in times of need by "passing the hat" at games and by buying stock in 1923, 1935, 1950, 1997 and 2011, among other ways. To give back to the community, the team created the Green Bay Packers Foundation in December 1986. The foundation assists in a wide variety of activities and programs that benefit education, civic affairs, health services, human services and youth-related programs.

Last year, in its annual distribution of funds, the foundation awarded \$450,000 to 145 civic and charitable groups throughout the state of Wisconsin, Charlie Lieb, chairman of the foundation committee, announced Feb. 12, 2013. With these disbursements, the Foundation has distributed more than \$3 million for charitable purposes since it was established in 1986 by Judge Robert J. Parins, then-president of the Packers Corporation, "as a vehicle to assure continued contributions to charity.

The financial breakdown of the Foundation's contributions discloses that 48 grants - aggregating \$166,500 - were awarded to Brown County organizations.

Additional grants, totaling \$283,500, were made to 97 other groups around the state.

Under the Packers Scholarship Program, established in 2002, an additional \$15,000 is being awarded - \$7,500 to Scholarships, Inc., for distribution to students in four-year colleges and \$7,500 to Northeast Wisconsin Technical College (NWTC) for distribution to students in two-year associate degree or apprenticeship trades programs. A portion of the scholarship funds comes from National Football League Properties which, at the Packers' request, returns to the Foundation royalty fees paid for using the Packers logo on Wisconsin automobile license plates.

In the past year, the Packers Foundation also has distributed an additional \$60,375 on behalf of National Football League Charities -\$20,000 in "Community Quarterback" awards to civic leaders for contributions to the community, \$12,375 in the NFL's "Coach of the Week" program which honors successful Wisconsin high school coaches on a weekly basis throughout the season, \$20,000 through the "Hometown Huddle/Youth Fitness Zone" program, \$3,000 to the "Play 60 Challenge" to encourage healthy lifestyles amongst our youth and \$5,000 for the NFL National Partnership Grant focusing on efforts related to the military.

GRANT RECIPIENTS FROM 2012

BROWN COUNTY RECIPIENTS (48):

Alzheimer's Disease and Related Disorders Association American Foundation of Counseling Services Associates for Collaborative Education Inc Big Brothers Big Sisters of Northeastern Wisconsin Boys & Girls Club of Green Bay Inc. Breast Cancer Family Foundation Inc. Brown County Library Brown County Oral Health Partnership Inc. Calvary Lutheran Church

CASA of Brown County Inc.
Catholic Charities of the Diocese of Green Bay Inc.
Center for Childhood Safety Inc.

Disabled American Veterans, Department of Wisconsin, Russell Leicht Chapter 3

Encompass Early Education and Care Inc. Family Services of Northeast Wisconsin Inc.

Freedom House Ministries Inc.

Golden House Inc.

Greater Green Bay Community Foundation - Ben's Wish Greater Green Bay Community Foundation - Ben's WISH
Greater GB Community Foundation - NE WI Veterans' Treatment Court
Greater Green Bay Community Foundation - Stocking the Shelves
Greater Green Bay YMCA Inc.
Green Bay Area Babe Ruth Baseball Inc.
Green Bay Area Chamber of Communication

Green Bay Area Chamber of Commerce Foundation Inc.

Green Bay Botanical Garden Inc. Green Bay Crime Stoppers Inc.

Hand-N-Hand of Northeastern Wisconsin Inc.

Heritage Hill Foundation

Jackie Nitschke Center Inc.

Junior Achievement of Wisconsin Inc. - Brown County Kim's Tkd Center Inc.

Learning Through Golf Foundation Inc.

Literacy Green Bay Inc.
Mayflower Nursery of Green Bay Wisconsin Inc.
National Society To Prevent Blindness

NeighborWorks Green Bay

New Community Shelter Inc.

Northeast Wisconsin Technical College Educational Foundation St. John the Evangelist Homeless Shelter Inc.

St. Mary's Hospital Medical Center of Green Bay Inc. - Hospital Sisters St. Norbert College

St. Vincent Hospital

Sullivan-Wallen Post 11 The American Legion

The Einstein Project The Salvation Army - Green Bay

University of Wisconsin - Green Bay Phuture Phoenix

Volunteer Center Inc.

Willow Tree Cornerstone Child Advocacy Center

Wise Women Gathering Place Inc.

STATEWIDE RECIPIENTS (97):

RECIPIENTS (97):
3 - 5 Club
Aaron J. Meyer Foundation Inc.
Above and Beyond Corp.
Above The Clouds
Advocap Head Start
Altrusa International Foundation
American Legion
Angel - A Helping Hand
Arc Fox Cities Inc.
Be The Match Foundation
Be aver Dam Youth Shorts Activities
Beaver Dam Youth Shorts Activities Be The Match Foundation
Beaver Dam Youth Sports Activities
Best Friends Of Neenah Menasha
Boys & Girls Club of Fond du Lac
Boys & Girls Club of the TriCounty Area
Boys & Girls Club of the
Wausau Area

Watisati Area
Boys & Girls Clubs of the Fox
Valley
Cambria Friesland Athletic
Booster Club

Canine Companions For Independence Casco-Lincoln Area First

Responders
Catherine Marian Housing Inc.
Catholic Charities of the
Archdiocese of Milwaukee Inc.

Archdiocese of Milwaukee Inc.
Catholic Charities of the
Diocese of La Crosse Inc.
Center Against Sexual and
Domestic Abuse Inc.
Chippewa Valley Cultural Assoc.
Community Clothes Closet Inc.
Community Foundation of
Chippewa County Inc.
Community Outreach
Temporary Services

Community Outreach
Temporary Services
Companion Day Services Inc.
Creative Arts Resource And Network
Off Western Racine County
DAR Boys & Girls Club
Day By Day Warming Shelter
Dominican Center for Women
Door County Memorial Hospital
Foundation Inc.
Dunn County Historical Society
East Shore Industries Inc.
Eddewood High School of The

Edgewood High School of The Sacred Heart

Sacred Heart Emergency Shelter of the Fox Valley Family Resource Center St. Croix Valley Fishing Has No Boundaries Inc. Free SPIRIT Riders Inc. Girl Scouts of the Northwestern Great Lekes Inc. Great Lakes Inc. Goodwill Industries of North

Central Wisconsin Inc. Habitat For Humanity Int. HELP of Door County Inc. Journey House Inc. Kenosha Literacy Council Inc. Kewaunee County Food Pantry Kingdom Come Inc.

Kewaunee County Food Pantry
Kingdom Come Inc.
La Causa Inc.
La Causa Inc.
Ul Chapter Milwaukee
Literacy Partners of Kewaunee
County Inc.
Lutheran Counseling & Family
Services of Wisconsin Inc.
M&M Area Community Foundation
Make A Difference Wisconsin
Make A-Wish Foundation of WI
Marian University Inc.
Michael's Place Inc.
Milton Area Youth Center
Moms and Dads Against Meth
My Home, Your Home Inc.
Inc Foundation Inc.
Northeast Wisconsin Land Trust
Northwoods Women Inc.
Opera for the Young Inc.
Oshkosh Area Community Pantry
Paper Industry International

Paper Industry International Hall Of Fame Inc.

Parenting Network Inc

PATH
PEARLS for Teen Girls Inc.
Rawhide Inc.
RCS Empowers Inc.
Reach Counseling Services
Risen Savior Ev. Lutheran

Church & School Ronald McDonald House

Honald McDonald House
Charities of Eastern WI
Safe Babies Healthy Families
Safe Haven - Domestic Abuse
Support Center of Shawano
County
Serenity Inns Inc.
Shawano County Arts Council

Sheboygan Symphony Orchestra

Southwestern Wisconsin Community Action Program St. Elizabeth Hospital Foundation St. Francis Xavier Youth Football

St. Francis Xavier Youth Football
Summit Education Association
The Nehemiah Center for Urban
Leadership Development
The Women's Center
Two Rivers Day Care Center
United Sports Association For Youth
University Of Wisconsin
Hospitals and Clipies

Hospitals and Clinics Authority

Authority
Volunteer Center of Door County
Walnut Way Conservation Corp.
Waukesha County Community
Dental Clinic Inc.
White Heron Chorale Inc.
Women and Children's Horizons
Word of Hope Ministries Inc.

Youth Go Corp. YWCA Southeast Wisconsin



/ETERANS





MARK MURPHY

PRESIDENT & CHIEF EXECUTIVE OFFICER

Mark Murphy, possessor of extensive experience in professional football and sports administration, is in his sixth year as the Packers' President and CEO.

Under Murphy's guidance, the organization continues to rank as one of the NFL's premier franchises, with highly successful operations both on and off the field. On the field, the team has compiled a 58-30 overall record (.659), made four straight playoff trips, captured two consecutive division titles and earned a victory in Super Bowl XLV. Off the field, the club continues to perform well in its business efforts, which allows the organization to support football operations. The fan experience at Lambeau Field, a top priority for the organization, continues to be ranked among the best in sports.

It was a direction both Murphy and the organization envisioned when Murphy was elected by the Packers Board of Directors as the franchise's 10th Chief Executive Officer on Dec. 3, 2007. He began his work with the organization as president-elect on Jan. 1, 2008, and then formally took over on Jan. 28, 2008.

"I am honored to have been selected and very appreciative of this tremendous opportunity," Murphy said the day of his election. "The Packers are one of the great franchises in all of professional sports, with a rich history and incredible fan support. These are successful times for the Packers. On the field they're performing well, and off the field, they're in great shape, too. I look forward to being a part of that continued success."

Murphy, who holds a law degree and an MBA in finance, brought a unique and highly qualified background to his role as head of one of the NFL's flagship franchises, first drawing from a deep understanding and appreciation of the game that comes from an eight-year playing career with the Washington Redskins. Later, he served a combined 16 years as director of athletics at Colgate University and Northwestern University, and was an assistant executive director of the NFL Players Association and a trial attorney with the U.S. Department of Justice.

In addition to his playing career and work with the NFL Players Association, Murphy had maintained his ties to the NFL through his work on the Commissioner's Player Advisory Committee (1994-2002) as well as the NFL Youth Football Committee (2002-12). Additionally, his NFL experience now includes Super Bowl wins as a player (XVII, 1982) and as a CEO (XLV, 2010), believed to be the first such achievement in NFL history.

NFL Commissioner Roger Goodell, recognizing the unique experience and skills Murphy brought to the NFL as the Packers' CEO, in 2008 appointed him to the NFL's Management Council Executive Committee, the NFL owners' committee whose responsibility was to serve as the bargaining team during negotiations with the NFL Players Association which resulted in a new, 10-year Collective Bargaining Agreement in 2011. The position has allowed Murphy to increase his involvement and contributions at the league level, ensuring the organization has a voice in NFL matters.

"Mark's rare blend of experiences makes him integral to the future of the Packers and the NFL," said Goodell when appointing Murphy. "His accomplishments as an NFL player, his work with the NFLPA, and now his leadership of the Packers, provide a unique perspective to the league and also to the players. He's very effective in discussions with NFLPA executives. Mark is a bright and thoughtful individual who understands what needs to get done to create a system that

AT A GLANCE ...

- Named Packers President/CEO on Dec. 3, 2007, by Packers Board of Directors; formally assumed position on Jan. 28, 2008.
- Serves on the NFL's Management Council Executive Committee, Competition Committee and Health and Safety Committee.
- Served a combined 16 years as director of athletics at Northwestern University (2003-07) and Colgate University (1992-2003) prior to joining Packers.
- Enjoyed an eight-year NFL playing career with the Washington Redskins (1977-84); served as co-captain from 1980-84, including the Super Bowl championship team of 1982. Earned All-Pro and Pro Bowl honors in 1983.
- Is believed to be the first person to earn a Super Bowl ring as a player (XVII, 1982) and as a team chief executive (XLV, 2010).
- Served as the Redskins' player representative to the NFL Players Association from 1980-84, including the position of vice president of players union (1983-84).
- Holds law degree from Georgetown University (1988) and MBA in finance from American University (1983).
- Served as assistant executive director of the NFL Players Association (1985-88) and as a trial attorney with the U.S. Department of Justice (1989-92).
- Served on the NFL Commissioner's Player Advisory Committee (1994-2002), the NFL Youth Football Committee (2002-12) and currently serves on USA Football's board of directors.
- While a player with the Redskins, participated in the highestscoring game in Monday Night Football and Green Bay Packers history, a 48-47 defeat to the Packers on Oct. 17, 1983, at Lambeau Field.

benefits all sides for years to come. He is very reasonable and wants what's best for fans, the game and players, as we all do."

In 2012, Goodell added to Murphy's NFL-level involvement by naming him to the important Competition Committee, the group composed of team executives and coaches that studies all aspects of the game and recommends rules and policy changes to NFL clubs. Goodell also placed Murphy on the NFL owners' new Health and Safety Committee.

Upon joining the Packers, Murphy broadened his knowledge of the franchise, its operations and its standing in the community by meeting with employees, shareholders, fans and members of the Board of Directors, as well as many community groups.

Among his first initiatives was to update the organization's strategic plan, a process involving all the leadership positions of the organization, including the Executive Committee and football operations. The process created core objectives to serve as a backdrop for all key business decisions. In a move to enhance those objectives, Murphy restructured the management of the organization, which included creating a new senior-leadership staff overseeing administration, finance, football operations and sales and marketing. The structure reflected the growth the organization has experienced in recent years and gives broader coverage across all operations with more people involved on a senior-management level.

Murphy also is directing the organization's master plan involving Lambeau Field, the Lambeau Field Atrium, the practice facilities and property the organization owns adjacent to the stadium. Lambeau Field and the Atrium currently are

undergoing a \$286.5 million, five-year expansion and renovation that includes a new distributed-audio sound system (2011), two new HD video boards and a new Bellin Health Gate on the north end of the stadium (2012), and approximately 7,000 additional seats in the south end zone served by the Shopko Gate (2013). The Atrium phase includes a larger Oneida Nation Gate (2013), new football facilities (2014) and a new Packers Pro Shop, Hall of Fame and restaurant (2015).

To support the Lambeau Field expansion project, Murphy directed the Packers' fifth stock sale, an effort that netted the organization more than \$64 million. More than 268,000 shares were sold during the offering, from Dec. 6, 2011, through Feb. 29, 2012, with more than 250,000 new shareholders joining the Packers' family. All stadium improvements are being financed without public tax money.

Among the other initiatives Murphy has directed is the enhancement of the organization's retail operations, including the purchase of a new warehouse for the Packers Pro Shop, and the establishment of a customer relationship management (CRM) program, with both efforts upgrading customer service to Packers fans.

Murphy also has worked to increase the number of outside events utilizing Lambeau Field, including a Kenny Chesney concert in June 2011, the venue's first major concert since its redevelopment; and LZ Lambeau in May 2010, a welcome back for Wisconsin Vietnam Veterans. Additionally in the community, Murphy has ensured the organization remains a strong community partner, with a charity impact of \$6 million in the past year.

Inside the organization, Murphy continues to grow and develop the team's human resources, with new programs for employees such as leadership development.

The 58-year-old Murphy joined the Packers after 4½ years (2003-07) as director of athletics at Northwestern University. At the Big Ten Conference school, Murphy oversaw a 19-sport program with a \$40 million budget and 160 fulltime employees. During his tenure, the school won eight individual national championships and three NCAA team

titles. Additionally, the university won nine conference team championships and 34 individual Big Ten titles. A total of 49 Wildcats earned first-team All-America distinction. On the football field, the Wildcats participated in two bowl games during Murphy's tenure after playing in just four previous such contests in the program's history. In 2006-07, Northwestern finished 30th in the U.S. Sports Academy Directors' Cup standings with a school-best 626.5 points. The Wildcats ranked among the top 30 in the standings for the last three years of Murphy's tenure and in 2007 finished sixth among Big Ten schools for the third straight year after previously not placing higher than ninth.

The school's athletic success under Murphy was achieved while its student-athletes continued to excel off the field. The NCAA Graduation Success Rate (GSR) data released in October 2007 reported Northwestern's rate at 98 percent, tying it with Notre Dame and Navy for tops in the nation.

Prior to his tenure at Northwestern, Murphy served as director of athletics at Colgate University in Hamilton, N.Y. (1992-2003), the school from which he graduated in 1977. During his 11 years at the helm, the university experienced a renaissance of its football program, going from 0-11 in 1995 to three consecutive appearances in the NCAA Division I-AA playoffs. In 2003, the year after Murphy's departure to Northwestern, the team made it to the championship game; the achievement of that squad – a non-scholarship program remains one of Murphy's proudest moments.

Colgate's other teams experienced success as well, with men's basketball, women's soccer, women's volleyball, women's softball and men's ice hockey teams making NCAA Tournament appearances. The school also achieved graduation rates among the highest for student-athletes in Division I during Murphy's tenure. A proud alumnus, Murphy had the honor of delivering the commencement address for the university's 2012 graduation ceremony.

A former All-Pro safety for the Washington Redskins, Murphy enjoyed an eight-year career (1977-84) after originally signing with the team as a non-drafted free agent in 1977. He was a co-captain from 1980-84, a period that included

THE GREEN BAY PACKERS ORGANIZATION



SPORTS: Each year since 2003, ESPN The Magazine has ranked all 122 franchises in the four major sports based on eight major categories: bang for the buck, ownership, stadium experience, on-field leadership, fan relations, affordability,

players' effort and likability, and championships won/ expected to win. The Packers finished first in the inaugural rankings in 2003 and also in June 2011, joining the NBA's

San Antonio Spurs (2004, 2006) as the only team to have garnered

the distinction more than once. The franchise also placed in the top 10 in 2004 (third), '05 (eighth), '08 (fourth), '10 (ninth) and '12 (second). Lambeau Field has ranked as the top NFL venue in six of the 10 rankings and landed in the top overall spot across all sports six times, including four of the last five years (2008-09, 2011-12).

PLAYERS NAME PACKERS CLASSIEST ORGANIZATION:

In October 2004, Sports Illustrated published results of a poll in which the majority of NFL players chose the Packers as the classiest organization in the league. Featured in the magazine's SI Players section, the poll surveyed 354 players. Results:

Green Bay Packers 18 percent San Francisco 49ers 15 percent **Dallas Cowboys** 10 percent **New England Patriots** 10 percent

MOST POPULAR FRANCHISES: In March 2009, the NFL and ESPN Sports Poll released a study in which it aimed to determine the nation's most popular individual pro sports franchises across all sports. The Dallas Cowboys and Green Bay Packers, always among the top vote-getters in the annual Harris Interactive Poll determining America's favorite football team, finished Nos. 1 and 2 across all franchises. NFL teams held six of the top 10 spots in the poll.

1. Dallas Cowboys

2. Green Bay Packers 3. Pittsburgh Steelers

4. New England Patriots 5. New York Yankees

6. Los Angeles Lakers

7. Indianapolis Colts 8. Boston Red Sox

9. New York Giants 10. Atlanta Braves

I AMBEAU FIFI D RANKED NO. 1 GAMEDAY EXPERIENCE:

In a November 2007 Sports Illustrated poll on SI.com rating the gameday atmosphere for each NFL team, the experience of seeing the Green Bay Packers at Lambeau Field ranked first.

Lambeau Field topped the rankings for a second consecutive season in 2008, according to the SI.com poll. It was the only stadium to achieve a top-five ranking in each of the five categories: affordability & food, tailgating, team quality, atmosphere

"For all the glitz and money the NFL exudes nowadays," the poll summarized, "football's heart is still on that 'frozen tundra,' where tough guys grapple with each other while fans warm themselves on cold bleachers with hot chocolate and fullthroated cheering. And that is still the essence of Lambeau."

two Super Bowl teams (1982-83). He enjoyed his finest season in 1983, leading the NFL with nine interceptions and earning consensus All-Pro honors as well as a trip to the Pro Bowl. Murphy was named as one of the Redskins' "70 Greatest Players," as well as one of the "80 Greatest Redskins," and also is a member of the club's 50th Anniversary Team

Joe Gibbs, the Hall of Fame former coach of the Redskins who led the team during Murphy's 1981-84 seasons, was appreciative of the player's contributions and lauded the Packers' hiring of Murphy.

"Mark meant a lot to the Redskins organization the years he was here and played," Gibbs said. "He was a great person along with being one of the brightest and most competitive people we've had here at the Redskins."

Gibbs had an influence on Murphy as well, as the Packers' CEO attributes

much of his leadership style to what he learned from the successful Redskins coach.

"He had many leadership traits that I admired and tried to incorporate into my own leadership style," said Murphy. "He had a very natural way about him with the way he related to people, and he tried to be accessible. He was a very effective communicator, too, as most great leaders are. And when he worked with you, he was very fair and sincere. All those skills and traits fueled his awesome ability to motivate his teams."

A natural leader among his teammates, Murphy served as the Redskins' player representative to the NFL Players Association from 1980-84, including the position of vice president of the players union (1983-84). While a representative, he served on the players' bargaining committee during the 1982 players' strike. Those experiences have served him well in his role on the NFL's Management Council Executive Committee.

During his days with the Redskins, Murphy earned an MBA in finance from American University in Washington, D.C., attending classes full-time in the offseason and evening classes in-season. Upon completion of his playing career in 1985, he joined the NFL Players Association as assistant executive director. While with the NFLPA, Murphy served on the bargaining team, including during the 1987 players' strike, developed the agent-certification system and strengthened the PA's degree-completion and career-counseling programs.

While with the NFLPA, he started work on a law degree from Georgetown University and ultimately finished his studies full-time after leaving the Players Association. Upon receiving his law degree in 1988, he worked at a Washington, D.C., law firm (Bredhoff and Kaiser) before becoming a trial attorney with the U.S. Department of Justice in 1989.

During a four-year career with the Department of Justice, he primarily represented government agencies in trials. Then, in 1992, his alma mater called and he returned to the sports realm.

At ease in public settings and with the media, Murphy enjoyed hosting a weekly radio show during his playing days and later became a sports commentator for National Public Radio (1983-92) and the Anheuser-Busch Radio Network (1986-88), offering his insights into football and sports-related legal issues in general.

Born July 13, 1955, in Fulton, N.Y., Murphy spent some of his formative years in the Houston area before moving back to the Buffalo-area community of Clarence. He was a three-sport star (football, baseball and basketball) at Clarence Central High School and was named the best all-around athlete in Western New York during his senior year. His baseball



talents drew attention from Major League scouts. In 2002, he was inducted into the Greater Buffalo Sports Hall of Fame in recognition of his achievements both on and off the field.

Murphy and his wife, Laurie, who also is a Colgate graduate, have been involved in the communities in which they've lived. Over the years the couple has donated their time to numerous organizations, including local schools, the United Methodist Church in Hamilton, N.Y., and the First Congregational Church of Evanston, III. Also while in Chicago, Murphy served on the bid committee for the 2016 Olympics which eventually was awarded to Rio de Janeiro, Brazil. While at Colgate University, Murphy formed the Hamilton Youth Basketball League and served as its commissioner. Heavily involved in the community while with the Redskins, Murphy was named the team's "Miller Man of the Year" in 1984 in honor of his work off the field.

In Green Bay, Murphy continues a busy schedule of meeting with fans and shareholders, as well as speaking to a variety of business and community groups. He also has given his time to several community organizations to help their causes, including Big Brothers Big Sisters. Murphy also serves on the University of Wisconsin-Green Bay's council of trustees and on the boards of directors of USA Football and the Positive Coaching Alliance, the latter an organization created to transform the culture of youth sports to give all young athletes the opportunity for a positive, characterbuilding experience. Mark and Laurie are also active supporters of foster-care services in Brown County, Additionally, Laurie established Ladies of Lambeau, a group composed of female employees and board members, and wives or partners of employees, board members, players and coaches. The group undertakes projects that will make a difference in the lives of people near and far, including packaging meals for the hungry in Africa and making blankets for residents at area nursing homes. The group also distributes grants to Wisconsin charities chosen by its volunteers.

Mark and Laurie have four children: Katie, 30, a graduate of Harvard who played basketball for the Crimson and now works at Credit Suisse in New York City; Emily, 28, a 2008 graduate of Middlebury (Yt.) College with a Chinese degree who now works for Digitaria in San Diego; Brian, 24, a graduate of Amherst (Mass.) College who played football for the Lord Jeffs and now works for Woven Digital in New York City; and Anna, 22, a recent graduate of Northwestern University who now works for Fox Sports in Los Angeles.

Away from work, Mark enjoys playing golf, fishing and participating in various forms of exercise, including bicycling, cross-country skiing and jogging.





TED THOMPSON

EXECUTIVE VICE PRESIDENT, GENERAL MANAGER & DIRECTOR OF FOOTBALL OPERATIONS

Ted Thompson firmly believes that the best way to build a successful team is by drafting and developing players, with free agency playing a complementary role in addressing specific needs.

Now eight-plus years into his tenure as Executive Vice President, General Manager and Director of Football Operations, Thompson's philosophy was further validated in 2010 with a win in Super Bowl XLV over the Pittsburgh Steelers, Green Bay's fourth Super Bowl title and 13th world championship.

À look at the Packers' roster for Super Bowl XLV indicates a team truly built by Thompson. Nineteen of 22 starters and 49 of 53 players on the roster were acquired by Thompson via the draft, free agency, trades or the waiver wire during his time in Green Bay.

Thompson's approach was reaffirmed in 2011 and 2012 as Green Bay added to one of its most successful stretches in team history. While the Packers came up short in their quest to win another Super Bowl championship the past two seasons, Green Bay finished with a franchise-best 15 regular-season wins in 2011 while also capturing back-to-back division titles in 2011-12 for the first time since it won three straight from 2002-04. The 2012 season also marked the Packers' fourth straight playoff appearance and fifth in the last six seasons, making them the only NFC team to accomplish those feats.

Following the 2012 season, four players acquired by Thompson, LB Clay Matthews, QB Aaron Rodgers, C Jeff Saturday and G Josh Sitton, earned Pro Bowl honors. A first-round selection by Thompson in 2009, Matthews became the first Packer to earn Pro Bowl recognition in each of his first four seasons in the NFL. For Rodgers, it marked his second consecutive selection and third overall (also 2009). Thompson's first draft selection as Green Bay's GM in 2005, Rodgers also earned Most Valuable Player honors for Super Bowl XLV and captured the prestigious NFL MVP award following the 2011 campaign. A fourth-round pick by Thompson in 2008, Sitton made his first appearance in the postseason all-star game.

The combined achievements authored by the 2010 and '11 teams assembled by Thompson have a prominent place in Packers' and NFL history. Covering a span of 364 days, Green Bay won 19 consecutive games (including postseason) over the two seasons. The 19-game winning streak began in Week 16 of 2010 and lasted until Green Bay suffered its lone regular-season defeat at Kansas City in Week 15 of the 2011 season. The streak was the longest in franchise history and was the second-longest winning streak in NFL history (including playoffs) behind only the 2003-04 New England Patriots (21 games). Perhaps most impressively, the Packers never trailed in the fourth quarter during their 19-game winning streak.

The 2011 Packers captured their second NFC North title under Thompson and first since 2007, and as a result, earned the NFC's No. 1 seed for the first time since 1996. The Packers finished the 2011 campaign with a perfect 8-0 record at Lambeau Field for the first time since 2002.

Seven of Thompson's players were selected to the Pro Bowl following the 2011 campaign, the most the Packers have had voted to the all-star game since 1967. The selections included WR Greg Jennings, FB John Kuhn, Matthews, NT B.J. Raji, Rodgers, C Scott Wells and CB Charles Woodson. Six of the selections were acquired by Thompson as Jennings, Matthews, Raji and Rodgers were draft picks while Kuhn was claimed off waivers and Woodson was signed as a free agent. It was the fourth straight Pro Bowl selection for Woodson, the NFL Defensive Player of the Year in 2009 who was signed by Thompson in '06.

AT A GLANCE ...

- Of the 53 players on Green Bay's Super Bowl XLV championship roster, 49 of them had been acquired by Thompson since 2005
- Green Bay's seven Pro Bowl selections in 2011 were the most the Packers had voted into the game since 1967, with six of those players either drafted or signed by Thompson.
- Named NFL Executive of the Year in 2008 and 2011 by Sporting News in a vote of his peers.
- 2013 will be the first season during his Green Bay tenure in which every player on the roster was acquired by Thompson.
- Since 2005, 16 rookie free agents have made the opening-day roster under Thompson, including 10 over the past three seasons (2010-12), tying the Packers for second most in the NFL over that span.
- Named to his position on Jan. 14, 2005, his second stint with the organization. Earlier served eight years with Packers (1992-99) – as assistant director of pro personnel (1992), director of pro personnel (1993-96) and director of player personnel (1997-99).
- Served five seasons (2000-04) as the Seattle Seahawks' vice president of football operations.
- Combining the drafts he has run in Seattle and Green Bay, 22 of Thompson's selections have earned Pro Bowl, All-Pro or All-Rookie honors.
- Nine starters on Seattle's Super Bowl XL team, including league MVP RB Shaun Alexander and K Josh Brown, were drafted by the Seahawks during Thompson's tenure.
- Enjoyed a 10-year playing career with the Houston Oilers (1975-84), becoming one of the most durable players in Houston annals by playing in 146 of 147 games, missing just one contest due to injury. Originally signed by Bum Phillips as a non-drafted free agent.
- Was a three-year starter (1972-74) at linebacker and team captain ("74) for SMU, gaining Academic All-Southwest Conference honors, graduating with a bachelor's degree in business administration, and also lettering in baseball as a senior.

In 2010, the Packers posted a 10-6 mark and qualified for the postseason for the third time under Thompson. Winners of three straight playoff games on the road, Green Bay became just the second No. 6 seed (2005 Steelers) to win a Super Bowl since the NFL went to a 12-team playoff format in 1990.

The Packers featured eight Pro Bowl selections in 2010, with five of the players being voted to the initial squad. Four of the eight players were draft picks of Thompson's and two more were signed as free agents.

What made the Packers' championship season in 2010 even more notable was the adversity the team faced due to injuries. Green Bay finished the year with 15 players on injured reserve, and eight of them had started at least one game on the season. Six starters from the opening-day depth chart sustained season-ending injuries in the first seven games.

Because of those injuries, the roster depth that Thompson had built during his tenure came to the fore. Rookies such as T Bryan Bulaga, a first-round draft pick in 2010, and CB Sam Shields and LB Frank Zombo, both non-drafted free agents in '10, were called upon to step into prominent roles. A pair of fourth-year players, LB Desmond Bishop and S Charlie Peprah, moved into the starting lineup and became key cogs on defense after contributing primarily on special teams earlier in their careers. RB James Starks, a sixth-round pick in 2010

who was limited to just three games during the regular season because of an injury, led the NFL with 315 rushing yards in the postseason, third most in league annals by a rookie RB in the playoffs.

The Packers' Super Bowl XLV team was a direct reflection of the philosophy that Thompson has held true to throughout his Green Bay tenure, one that should put the franchise in good position to contend for championships on an annual basis.

Since taking over as GM in 2005, Thompson has focused on rebuilding and improving the bulk of the roster, mostly through the draft.

In his first four drafts from 2005-08, Thompson utilized 14 trades, all but one of them down, to turn 31 picks into 43 selections, plus an extra choice in '09. In 2009-10, however, his trades went in the other direction as the improved roster core allowed him to focus less on the overall quantity of picks. Those two years, Thompson traded up for specific players he had targeted in certain rounds.

In '09, after selecting Raji out of Boston College with the No. 9 overall selection in the first round, Thompson traded a second-round pick and two third-round selections – Nos. 41, 73 and 83 overall – to New England to get another crack at a first-round talent. He moved up 15 spots to No. 26 overall and nabbed Matthews out of Southern California, while also receiving a 2009 fifth-round pick in return from the Patriots.

Just like that, not only did Thompson give the Packers two first-round draft choices for the first time in 16 years, he added highly touted prospects at the two linchpin positions in the 3-4 defense – a middle anchor and outside pass rusher.

In addition to Matthews earning a Pro Bowl bid as a rookie, both he and Raji made the prestigious *Pro Football Weekly* All-Rookie team. Their success has continued in the subsequent seasons following their rookie campaigns. Matthews has earned four consecutive Pro Bowl invitations (2009-12) while also finishing as the runner-up to Steelers S Troy Polamalu for 2010 Defensive Player of the Year honors from *The Associated Press*. In 2010, Raji posted 6½ sacks, the most by an NFL nose tackle since 1990, and following the 2011 season. he earned

PACKERS GENERAL MANAGERS

Curly Lambeau	
Gene Ronzani	
Verne Lewellen	
Vince Lombardi	
Phil Bengtson	1969-70
Dan Devine	
Bart Starr	
Tom Braatz*	
Ron Wolf	1992-2000
Mike Sherman	
	Vice President/Football Operations



his first Pro Bowl selection.

Bulaga, the No. 23 overall pick in 2010, went on to start the final 12 regular-season contests at RT as a rookie in place of injured veteran Mark Tauscher, and also opened all four playoff games. Bulaga was named to the All-Rookie team by *PFW*, joining Raji and Matthews as three straight first-round picks by Thompson to be honored by the publication. Since solidifying his role as a starter in 2011, Bulaga has developed into one of the best young tackles in the league.

Despite coming off a world championship in 2010 and featuring one of the deepest rosters in the league, the Packers received consistent contributions from Thompson's 2011 draft class in their rookie seasons. Second-round pick WR Randall Cobb made an immediate impact in his pro debut vs. New Orleans with a 108-yard kickoff return for a touchdown that matched the NFL record. He finished the season ranked No. 2 in the NFL (No. 1 among rookies) with a 27.7-yard kickoff return average and No. 7 in the league (No. 2 among rookies) with an 11.3-yard punt return average. For his efforts, Cobb was named to the *Pro Football Weekly* All-Rookie team as the kick returner. Cobb continued to excel in 2012, setting a franchise record and ranking first in the NFL with 2,342 combined net yards. Additionally, Cobb led the team with 80 receptions and 954 receiving yards last season.

Never afraid to be aggressive on draft day, Thompson was at it again during the 2012 and 2013 NFL drafts. The 2012 draft saw him trade up three times over the course of the weekend. Highlighted by first-round pick LB Nick Perry of USC and second-round pick DE Jerel Worthy of Michigan State, Thompson used the first six of the team's eight picks overall on defense. While Perry and Worthy look to rebound from injuries that ended their promising rookie campaigns, second-round pick CB Casey Hayward produced one of the finest seasons by a rookie in team history. Hayward's six interceptions led the team and were tied for fifth in the NFL, en route to him becoming the first Packers cornerback to be named to the *Pro Football Weekly*/PFWA All-Rookie Team (since 1974). Combining the drafts he has run in Seattle and Green Bay, 22 of Thompson's selections have earned Pro Bowl. All-Pro or All-Rookie honors.

The Packers entered the 2013 draft with eight picks, but Thompson again relied on trades to finish the weekend with 11 selections. In all, Thompson made four trades, including three down, to produce the 2013 draft class. The first round saw the Packers draft a defender out of the state of California for the second year in a row in UCLA DE Datone Jones. However, by the end of the weekend, Thompson had also injected some youth into the offense by selecting two high-profile running backs in Eddie Lacy of Alabama and Johnathan Franklin, also of UCLA.

In addition to building through the draft, Thompson has developed his roster through the signing of undrafted free

agents. Since 2005, 16 rookie free agents have made the opening-day roster under Thompson. More impressively, 10 non-drafted rookies have made the opening-day roster in the past three seasons (2010-12), tying the Packers for second most in the NFL over that span.

Thompson followed in the footsteps of his mentor, Ron Wolf, in becoming Green Bay's GM, and in 2008 he joined Wolf in becoming only the second person in the history of the organization to be recognized as the best in his field in a vote of his peers as the NFL Executive of the Year by *Sporting News*. He further cemented his reputation in the NFL by winning the award for a second time following the Packers' record-setting 2011 season.

Preceding his first award, Thompson left an undeniable stamp on the Packers' successful 2007 season. In just his third campaign as GM, he assembled a roster that was the youngest yet one of the most talented in the NFL, and the Packers went 13-3, won the NFC North Division title, and advanced to the NFC Championship Game for the first time in a decade.

"I'm honored to receive this award on behalf of the Green Bay Packers," the humble Thompson said in 2008. "We view this as a team honor and feel the coaches, players and staff should all be very proud of the job they've done in helping this franchise succeed."

The prestigious award acknowledged Thompson for his diligence and success as the team came within an overtime field goal of advancing to the Super Bowl. But it also served as recognition for Thompson's overall body of work since taking his current position in 2005.

One of the biggest additions to the playoff-bound team came from a key trade. Thompson acquired RB Ryan Grant from the New York Giants at the end of training camp for a sixth-round draft choice, adding the former Notre Dame standout to a crowded but banged-up backfield.

Grant eventually took over as the feature back midway through the season and proceeded to rush for nearly 1,000 yards, adding 201 yards and three TDs in the NFC Divisional playoff victory over Seattle, both Green Bay postseason records. He went on to add back-to-back 1,200-yard campaigns in 2008-09

Surprising many with the hiring of Mike McCarthy as head coach in January 2006, Thompson embarked on turning around a 4-12 team beset by injuries and salary-cap concerns in his first season. The improvement to an 8-8 mark in 2006, followed by the playoff run in 2007, netted McCarthy the Motorola NFL Coach of the Year award and placed both Thompson and his chief hire at the top of their professions.

Thompson's career as a football executive came full circle on Jan. 14, 2005. That day, former Green Bay Packers CEO Bob Harlan gave him full authority over all aspects of football operations for the storied franchise.

In becoming the 10th general manager in club history, Thompson rejoined the team with which he received his start under Wolf in 1992. After working for the legendary general manager through the 1999 season, Thompson spent five years as vice president of football operations for the Seattle Seahawks.

"It's almost a dream come true-type job," Thompson said. "You think about, when you're a young kid, some of the things you'd like to do when you grow up and you think maybe manager of the New York Yankees or maybe the general manager of the Green Bay Packers. So it's a thrill, it's an honor."

For Harlan, the selection of Thompson to lead Green Bay's football fortunes was an easy choice, and Thompson has validated that confidence in his selection by successfully remaking the roster into one he and the organization believe is built for long-term success.

"I feel Ted is a perfect fit for the Packers," Harlan said, introducing Thompson in 2005. "He is a respected National Football League veteran who is a proven talent evaluator and an efficient administrator. He knows the people in our personnel department and he is familiar with how we run our football operation. He embraces the Packers' championship tradition, and he was very anxious to have the opportunity to return to Green Bay." Now in his 32nd NFL season, including 10 years as a player, Thompson knows and respects the position the Packers hold in the hearts of the fans, and around the league.

"The history and tradition of this place is unrivaled in professional sports," Thompson said. "I understand the passion the people here have for their team. Ron (Wolf) told me this is the best job in the National Football League. I never forgot that."

The 60-year-old Thompson not only joined an organization with which he was familiar, but also oversees a respected staff that includes Eliot Wolf, director of pro personnel, Brian Gutekunst, director of college scouting, and Alonzo Highsmith, senior personnel executive.

Former Thompson staffers include current Kansas City Chiefs general manager John Dorsey, Oakland Raiders general manager Reggie McKenzie, Raiders director-college scouting Shaun Herock and Seattle Seahawks executive vice president/general manager John Schneider.

Almost immediately upon taking over, Thompson made a crucial choice for the long-term benefit of the club. In the 2005 NFL Draft, Rodgers had been projected as high as the No. 1 overall pick, but he wasn't taken there and ended up sliding all the way down to the Packers at No. 24. One year later, Thompson handed Rodgers to an accomplished quarterback mentor in McCarthy to mold him into the team's signal caller of the future.

In 2008-09, following the retirement and subsequent trade of Brett Favre, Rodgers became the first quarterback in league history to eclipse 4,000 yards passing in each of his first two seasons as a starter. Rodgers surpassed the 4,000-yard mark again in 2011 and 2012 and has posted 21,332 passing yards the past five seasons. That total ranks first in NFL history for the most passing yards by a QB in his first five seasons as a starter, surpassing the previous mark held by Peyton Manning (20,618, 1998-2002). Rodgers' career passer rating of 104.9 ranks No. 1 in NFL history, and his 122.5 passer rating in 2011 set a single-season NFL record, topping Manning's 121.1 mark in 2004. Additionally, Rodgers' 1.73 career interception percentage is tops in NFL history.

Although Thompson prefers to shift the spotlight in another direction, his fingerprints were also all over the Seahawks' road to Super Bowl XL during the 2005 season. NFL MVP Shaun Alexander, Thompson's first draft pick in Seattle, in 2000, captured the 2005 league rushing title and established a then-single-season NFL record with 28 touchdowns. Nine of Seattle's Super Bowl starters, as well as K Josh Brown, were drafted by Thompson. That list included G Steve Hutchinson, a Pro Bowler in seven of his 12 NFL seasons.

Seattle could've gone in another direction in the 2000 draft. With perennial 1,000-yard rusher Ricky Watters on the roster, the club didn't need a running back in the first round. But with the Seahawks on the clock holding the 19th overall choice, Alexander was the best player available. One year later, in the 2001 draft, Thompson wanted Hutchinson in a similar situation.

"You have to do what you think is best for the organization," Thompson said before the 2006 draft, when he chose LB A.J. Hawk with the fifth overall selection. "A draft is an investment

DRAFT PICKS BY SCHOOL, 2005-2013

A breakdown of the 87 draft picks under Ted Thompson and the personnel staff since 2005. BCS schools are those colleges and universities that currently compete in the Atlantic Coast, Big 12, Big East, Big Ten, Pac-12 and Southeastern conferences.

BCS: 60

lowa 4, Colorado 3, Louisville 3, Texas A&M 3, UCLA 3, Boston College 2, California 2, Louisiana State 2, Michigan State 2, Mississippi State 2, Southern California 2, Texas Christian 2, Virginia Tech 2, Alabama, Arkansas, Arizona A fate, Alburn, Cincinnati, Florida, Florida State, Georgia, Georgia Tech, Kansas State, Kentucky, Maryland, Nebraska, North Carolina, North Carolina State, Ohio State, Oklahoma, Penn State, Purdue, Rutgers, South Carolina, South Florida, Tennessee, Texas, Utah, Vanderbilt, Wake Forest

Non-BCS: 27

Boise State 2, San Diego State 2, Albany, Appalachian State, Bethune-Cookman, Brigham Young, Buffalo, Central Florida, Cornell, East Carolina, Eastern Michigan, Fresno State, Furman, Grand Valley State, Hawaii, Illinois State, Maine, Missouri Southern State, Nevada, New Mexico State, North Carolina A&T, Northwest Missouri State, San Jose State, Tennessee-Chattanooga, Western Michigan



in a player that's going to be here for a number of years."

Thompson's philosophy on building a successful team relies heavily on drafted players as a foundation. In today's NFL, teams can't win consistently with free agency as their primary tool. And in building through the draft, the Packers place a premium on character.

But despite how much value he places on the draft, Thompson also will use the free-agent market as another tool to build the roster. In Green Bay, he has brought in players like Woodson and DT Ryan Pickett, among others, to either take over starting jobs or provide valuable, experienced depth at their positions.

"I think free agency is a very interesting tool to use to help you patch some holes and do some things," said Thompson, who signed five unrestricted free agents in 2006, the Packers' most since 1998. "There's no reluctance on our part. We do try to make certain that what we do is not just fantasy football. We're investing in a player that's got to come in and play a particular role. If we don't think that player can perform to that contract, then it doesn't make sense for us to do it just to say, 'Look what we've spent.""

In Green Bay annals, Thompson is only the fourth general manager to serve exclusively from the front office, joining Verne Lewellen (1954-58), Vince Lombardi (1968) and Wolf (1992-2000).

The low-profile Thompson has a proven track record as an evaluator. Overseeing Seattle's draft board from 2000 through '04, Thompson provided the Seahawks a solid foundation which they used to make three straight playoff appearances (2003-05). His 2003 draft saw Thompson land three players – Brown, CB Marcus Trufant and S Ken Hamlin – who not only made immediate front-line contributions as rookies, but who also became cornerstone players for years to come.

Just one year later, those three were instrumental in Seattle's 2004 NFC West championship. In the Seahawks' playoff game that year, 11 of 22 starters were acquired through Thompson's drafts. In his first two Green Bay drafts, Thompson selected S Nick Collins in 2005 and Hawk, Jennings and G Daryn Colledge in 2006. All four were named to the *PFW* All-Rookie Team. In '07, he drafted K Mason Crosby, whose 762 career points from 2007-12 are the most in NFL history by a player in his first six seasons.

Prior to 2009, Thompson selected 43 players in his first four drafts as GM, signaling the rebuilding of the roster core that had seen only 27 draft picks in the four years (2001-04) before Thompson returned to Green Bay.

As a result, offseason competition for positions on Green Bay's 53-man roster has been fierce since Thompson took over, and should only become more intense in training camp in

2013. The goal is to improve the team's play through competition, just as it was when Bum Phillips annually brought in younger talent to try to take Thompson's job during the former linebacker's 10-year playing career with the Houston Oilers.

A former Oilers teammate, Mike Reinfeldt, helped to launch Thompson's second football career. In 1992, Reinfeldt, then the Packers' vice president of administration, recommended that Wolf take a look at Thompson as a potential pro scout for his staff. Wolf subsequently brought Thompson in to audition as a personnel evaluator, and Thompson always has felt he learned a lot from Wolf.

"He taught me passion, he taught me work ethic, he taught me believing in yourself, to have confidence, to write down what you see, not what other people see, and to trust yourself." During his first tenure in Green Bay, Thompson was instrumental in providing talent that produced an 83-45 record (648), six straight playoff berths, two Super Bowl appearances and the 1996 world championship. With his help, the team acquired free agents Reggie White, Sean Jones, Don Beebe, Santana Dotson and Desmond Howard.

Through the draft, Green Bay added Darren Sharper, Vonnie Holliday and Donald Driver, one of the franchise's lowestdrafted Pro Bowlers.

A possessor of strong football credentials and keen knowledge of the game gleaned from his decade-long playing career, Thompson credits Wolf with deepening his understanding of the scouting process and cites his experience in Seattle working with Mike Holmgren as very valuable in terms of his growth as a football person, running an organization and making decisions that affect the team in the present and in the future.

A versatile linebacker during his 10-year NFL playing career with the Oilers (1975-84), Thompson also was one of the most durable players in team annals, missing just one of 147 contests due to injury. He started eight games over the course of his career and also played in seven postseason contests (1978-80), with the Oilers going 4-3 in those games, losing the AFC Championship to the Steelers in both 1978 and '79. He originally was signed by Phillips as a non-drafted free agent.

Thompson's Oilers teammates included Pro Football Hall of Famers Earl Campbell, Mike Munchak, Elvin Bethea, Warren Moon and Bruce Matthews (current Packer Clay's uncle). Thompson also served as a reserve kicker and converted all four PATs he attempted in an emergency situation vs. the New York Jets in a 1981 contest.

Collegiately, Thompson was a three-year starter (1972-74) at linebacker and team captain ('74) for SMU. As a sophomore, he played under head coach Hayden Fry, and Phillips, his eventual pro coach, was defensive coordinator. He also served as the team's placekicker as a senior. Following his football career, in the spring of '75, he lettered as an outfielder for the Mustangs' baseball team. Thompson gained Academic All-Southwest Conference honors and graduated with a bachelor's degree in business administration.

Born Jan. 17, 1953, in Atlanta, Texas, Thompson was an all-region player at the city's high school, lining up at running back, linebacker and placekicker. He also lettered in basketball, baseball, track and golf. He is single and enjoys an occasional round of golf in times of leisure.





RUSS

VICE PRESIDENT OF FOOTBALL ADMINISTRATION/ PLAYER FINANCE

Russ Ball, entering his 25th season in the NFL, begins his sixth season in Green Bay as the organization's vice president of football administration/player finance.

Named to the position on Feb. 13, 2008, Ball brings a vast array of experience to the Packers' front office and is highly involved in all team decisions both on and off the playing field. He is responsible for negotiating player contracts and managing the salary cap, in addition to the daily supervision of football-administration departments including athletic training, equipment, video, corporate travel, player development, family programs and public relations.

"The first thing that needs to be said is that Russ Ball is a good man," said Ted Thompson, Packers Executive Vice President, General Manager and Director of Football Operations. "He is a tremendous help to all of us here with the Packers, and his influence is felt throughout the organization. He does a lot of valuable work that often goes unnoticed by many. Russ is also a steady hand and a valued friend that we all come to for advice. He represents the Packers proudly, and we are fortunate to have him with us."

Before coming to Green Bay, Ball spent six seasons (2002-07) with the New Orleans Saints, the final two as vice president of football administration and the first four as senior football administrator. His responsibilities with the Saints included monitoring the salary cap, contract negotiations and roster management, as well as maintaining the team's compliance with NFL and Management Council regulations. Ball also coordinated different areas of the football operations, and was involved in several other administrative functions with the club.

During his time in New Orleans, Ball also served in a similar capacity with the New Orleans VooDoo of the Arena Football League from 2004-07. He was selected by the Saints to attend the 2005 NFL Managers Program at Stanford University's Executive Education Graduate School of Business.

AT A GLANCE ...

- Joined the Packers organization as vice president of football administration/player finance on Feb. 13, 2008.
- Entering his 25th season in the NFL, having previously worked for the New Orleans Saints, Washington Redskins, Minnesota Vikings and Kansas City Chiefs.
- Was selected by the Saints to attend the 2005 NFL Managers Program at Stanford University's Executive Education Graduate School of Business.
- Began his NFL career with the Chiefs in 1989 as assistant strength and conditioning coach.

Ball, 54, spent the 2001 season as director of football administration for the Washington Redskins, where his duties included managing the salary cap as well as team operations, as he oversaw the video, athletic training, equipment, strength and conditioning and player development departments.

Ball served as senior football administrator for the Minnesota Vikings from 1999-2000, where he assisted with salary-cap management and player contracts. He began working in the NFL with the Kansas City Chiefs and spent 10 seasons (1989-98) there, the final two in football operations as administrative assistant to then-head coach Marty Schottenheimer. Ball began his career with the Chiefs as an assistant strength and conditioning coach.

A 1981 graduate of the University of Central Missouri, Ball was a four-year letterman at center for the Mules. He served as head strength and conditioning coach at the University of Missouri from 1982-89 and earned his master's degree in human performance from Missouri in 1990.

Ball was born Aug. 28, 1959, in Moberly, Mo. He and his wife, Diana, reside in Green Bay and have two children, Joe, 27, and Andrea, 15. Away from work, Ball enjoys spending time with his family.


RIDING BIKES TO PRACTICE

No one is sure exactly when it started, but Packers players have been riding kids' bikes to training-camp practice for more than half a century.

The tradition is believed to have originated in 1961, when the Packers constructed a newadministration building on the stadium's north concourse.

Vince Lombardi was the first coach to ask his players to ride bikes to practice, in an effort to further the Packers' unique relationship with their fans.







PAUL BANIEL

VICE PRESIDENT OF FINANCE AND ADMINISTRATION

Paul Baniel is in his fifth year heading up the Green Bay Packers' financial operations and is in his second year serving as vice president of administration for the organization.

In addition to leading the daily operation of the club's finance, facility and information technology departments, Baniel represents the Packers at the NFL level on economic issues and leads strategic initiatives of the organization. He is integrally involved in Lambeau Field's \$286.5 million expansion project, drawing on his experience with major projects with the Milwaukee Brewers and Potawatomi Bingo Casino while in leadership roles in those organizations.

Baniel, a certified public accountant, also oversees the audit process and works closely with the organization's treasurer, the Board of Directors' audit and investment committees, and the stadium district.

"Paul is a valuable member of our senior staff," said Packers President/CEO Mark Murphy. "His experience in professional sports has been an important asset to the organization as both the team and the league have worked through some challenging economic times. We appreciate his strong leadership within the organization and the impact he has on our development efforts in and around Lambeau Field."

Baniel (pronounced BAN-yel), who joined the Packers on July 30, 2009, moved to Green Bay from Milwaukee, where he had spent more than six years (2003-09) as the chief financial officer of Potawatomi Bingo Casino. At Potawatomi, he helped lead the planning and construction of a \$240 million expansion of the facility, which opened in 2008.

Prior to that, Baniel worked 16 years for the Milwaukee Brewers from 1986 through 2002. He served as the team's vice president of finance as well as treasurer and secretary for the final seven years of his tenure (1995-2002), coordinating the financing for the construction of Miller Park.

AT A GLANCE ...

- Last name is pronounced BAN-yel.
- Joined the Packers as vice president of finance in August 2009; named vice president of finance and administration in July 2012.
- Beginning his 27th year in the sports and entertainment industry, including 16 years with the Milwaukee Brewers and six years with Potawatomi Bingo Casino.
- A CPA, received his accounting degree with honors from the University of Wisconsin-Milwaukee.

Baniel, 51, also worked for three years (1983-86) at the Milwaukee office of Price Waterhouse, a national public accounting firm, before joining the Brewers.

A Milwaukee native, Baniel graduated from Hamilton High School in nearby Sussex and earned his accounting degree with honors from the University of Wisconsin-Milwaukee in 1983. He earned his CPA certification that same year and is a member of several financial and accounting organizations, including Financial Executives International, the American Institute of Certified Public Accountants, the Wisconsin Institute of Certified Public Accountants, and the Institute of Management Accountants. In the community, he is a board member and chairman of Special Olympics Wisconsin and a board member of New North.

Baniel was born Nov. 10, 1961. He and his wife, Nancy, have four children: son Nick, 23, a graduate of the University of Wisconsin-Madison and a current MBA student at the school, and three daughters – Claire, 20, a junior at Michigan State University; Mary, 19, a sophomore at the University of Minnesota; and Abby, 17.

In his spare time, Baniel enjoys music, traveling, golf, bicycling, rappelling (Special Olympics' Lambeau Leap!) and spending time with friends and family.

OVERTIME PROCEDURES

MODIFIED SUDDEN DEATH OVERTIME

For the 2010 postseason, the NFL installed a modified sudden death system to determine the winner when the score is tied at the end of regulation. Beginning in 2012, the system has been expanded to cover all NFL games, including regular-season and preseason games.

Modified sudden death guarantees each team a possession or the opportunity to possess, unless the team that receives the opening kickoff scores a touchdown on its initial possession.

Possession: Actual possession of the ball with complete control. The defense gains possession when it catches, intercepts, or recovers a loose ball.

Opportunity to possess: The opportunity to possess occurs only during kicking plays. A kickoff is an opportunity to possess for the receiving team. If the kicking ream legally recovers the kick, the receiving team is considered to have had its opportunity. A punt or a field goal that crosses the line of scrimmage and is muffed by the receiving team is considered to be an opportunity to possess for the receivers. Normal touching rules by the kicking team apply.

DECILI AD SEASON

- At the end of regulation time the Referee will immediately toss coin at center of field in accordance with rules pertaining to the usual pregame toss. The captain of the visiting team will call the toss prior to the coin being flipped.
- Following a three-minute intermission after the end of the

regulation game, play will continue for one 15-minute period or until there is a score. Each team has two timeouts. General timing provisions that apply for the fourth quarter will prevail. Try is not attempted if touchdown scored. Disqualified players are not allowed to return.

If the score is tied at the end of the 15-minute overtime period, the game shall result in a tie.

• Instant Replay: No challenges. Reviews to be initiated by the replay assistant.

POSTSEASON

 At the end of regulation time the Referee will immediately toss coin at center of field in accordance with rules pertaining to the usual pregame toss. The captain of the visiting team will call the toss prior to the coin being flipped.

• Following a three-minute intermission after the end of the regulation game, play will be continued in 15-minute periods until a winner is declared. Each team must possess or have the opportunity to possess the ball unless the team that has the ball first scores a touchdown on its initial possession. Play continues in sudden death until a winner is determined, and the game automatically ends upon any score (by safety, field goal, or touchdown) or when a score is awarded by the Referee for a palpably unfair act. Each team has three timeouts per half and all general timing provisions apply as during a regular game. Try is not attempted if touchdown scored. Disqualified players are not allowed to return.

 Instant Replay: No challenges. Reviews to be initiated by the replay assistant.





TIM CONNOLLY

VICE PRESIDENT OF SALES AND MARKETING

Tim Connolly, possessor of significant experience in sales and marketing, including a combined 16 years with three NFL teams prior to coming to Green Bay, is in his fourth year as the Packers' vice president of sales and marketing.

Connolly, who joined the team on May 10, 2010, provides strategic leadership for the organization's overall marketing efforts and spearheads the Packers' revenue-generating operations that include marketing and sponsorships, retail operations, ticketing, restaurants, concessions, and premium sales and guest services.

Connolly, who joined the team on May 10, 2010, provides strategic leadership for the organization's overall marketing efforts and spearheads the Packers' revenue-generating operations. This includes marketing and sponsorships, retail operations, ticketing, food and beverage operations, premium seating sales and service, Packers Hall of Fame and Stadium Tours, Packers Media Group, and stadium services. These areas have enjoyed significant revenue increases year over year during Connolly's tenure.

"Tim's leadership has been very beneficial to the Packers," said Packers President/CEO Mark Murphy. "He has a wealth of knowledge of the NFL with his vast experience and understanding of the league's marketing operations, and is highly respected within the league. His understanding of the rich history of the organization and what the Packers' unique brand represents to our fans and to our partners is a great benefit in helping us enhance our fans' experiences with the team."

Among Connolly's initiatives with the club has been the development of the Packers Media Group, the team dedicated to providing Packers.com with innovative and enhanced content. The effort, which continues to evolve, has resulted in a highly engaging experience for fans and has increased visits and time spent on the team's website, resulting in the site being ranked among the NFL's best.

Connolly also is intimately involved in the expansion of Lambeau Field and the renovation of the Lambeau Field Atrium, particularly with the development of the new sound system, new HD video boards, new concession-sales system, new seating areas and renovated Hall of Fame, retail and restaurant areas in the Atrium, all of which will greatly benefit the top-rated fan experience on gameday, as well as every day at the iconic stadium.

AT A GLANCE ...

- Joined Packers organization as vice president of sales and marketing on May 10, 2010.
- Has 19 years of NFL experience, including 16 years with three teams — Jacksonville (2003-10), Minnesota (1998-99) and Kansas City (1989-95) – prior to joining Green Bay.
- Sales and marketing background includes significant experience and positions with IBM and Bell Atlantic (now Verizon).
- Native of San Diego and a graduate of George Washington University.

Connolly joined the Packers from the Jacksonville Jaguars, where he spent seven years (2003-10), serving the final six years as senior vice president for business development, a position that saw him direct the club's marketing operations, including ticket sales, customer service and special events, in addition to developing and sustaining new branding and business opportunities. He initially joined the club as vice president of development in 2003 and was responsible for the Jaguars' Super Bowl XXXIX project, an effort to help fund the capital improvements to Jacksonville Municipal Stadium for the 2005 Super Bowl.

Prior to his work in Jacksonville, Connolly's other NFL experience included two years with the Minnesota Vikings (1998-99, executive vice president and general manager) and seven years with the Kansas City Chiefs (1989-95, executive vice president and chief operating officer). With each team, Connolly's work greatly enhanced stadium revenues and delivered significant gains in the number of season-ticket holders.

Connolly began his business career with the IBM Corporation and frequently was recognized as a top sales performer and manager. In January 1986 he was named president and CEO of Bell Atlantic's Cellular Phone Company, and in 1987, Bell Atlantic (now Verizon) became the first major cellular company in the world to achieve profitability.

The George Washington University graduate has been very active in the community through work on several boards, including the Ronald McDonald House (Jacksonville and Washington, D.C.) and the Governor's Small Business Advisory Board (New Jersey).

Connolly, a San Diego native, has three grown children. He and his wife. Nyunok, live in Green Bay.

THE GREEN BAY PACKERS BRAND


Created in 2007, the Turnkey Team Brand Index serves as the first-ever brand report card of all professional sports teams throughout the four major sports.

It aims to better understand team brands, including their strengths and weaknesses as well as the attributes most closely associated with the team. Results are based upon fan polls in a team's home market.

After finishing 10th in 2007, the Green Bay Packers took the top overall spot in the 2008 standings, finishing ahead of the Boston Red Sox (second) and Pittsburgh Steelers (third). The Packers finished second in the out-of-market rankings behind the New York Yankees, indicating the strength of the Packers brand across the country.



/ETERANS





ED POLICY

VICE PRESIDENT AND GENERAL COUNSEL

Ed Policy, an attorney with significant sports experience, is in his second year as the Green Bay Packers' vice president and general counsel.

Policy, who started with the Packers Aug. 1, 2012, has an extensive background that includes work in professional football with the Arena Football League and NFL, and brand legal experience with litigation, sports labor relations, sports facility construction and commercial real estate.

"Ed has been a great addition to the organization," Packers President/CEO Mark Murphy said. "His legal experience in sports and real estate, along with his knowledge of the NFL, has served the Packers very well. Ed's diverse skills are a great asset not only to help lead our development efforts around Lambeau Field, but also to be integrally involved in the club's overall continued success."

In addition to directing the corporation's legal affairs, Policy has a leadership role in the organization's development efforts in the area surrounding Lambeau Field and represents the Packers at the NFL level on legal matters. He also oversees the club's community outreach, human resources, public affairs, shareholder relations and security departments.

Policy's professional sports experience includes nine years (2001-09) with the Arena Football League, including a period (2008-09) in which he served as commissioner, president and CEO. He also served as deputy commissioner and president (2006-08), chief operating officer (2004-06) and executive vice president — strategic league development and legal affairs (2001-04). During his tenure with the league, he oversaw all business and operations of the AFL, including strategic development, legal affairs, sales, finance, marketing, broadcasting, digital media, football operations, labor relations, events and human resources.

Policy also served as an executive consultant with the NFL (2009-2010), a position in which he advised and assisted NFL senior management in strategic and development matters and also worked with senior executives on special projects within various business areas.

Before joining the Packers, the 42-year-old Policy served as president of a fully funded startup company that is developing a sports media and entertainment property. He had served in that role since September 2010.

AT A GLANCE ...

- Joined Packers organization as vice president and general counsel Aug. 1, 2012.
- Professional experience includes nine years in executive leadership roles with the Arena Football League, including commissioner, president and CEO, and a year as an executive consultant with the NFL
- Brand legal experience includes litigation, sports labor relations, sports facility construction and commercial real estate.
- Three-time recipient of the SportsBusiness Journal's Forty
 Under 40 award in recognition of his achievements in sports
 business, and a member of the Forty Under 40 Hall of Fame.
- Native of Youngstown, Ohio, and a graduate of the University of Notre Dame and Stanford University Law School.

Earlier in his professional career, Policy practiced law at Thompson Hine LLP in Cleveland (1999-2001), where his work included litigation, sports labor relations, sports facility construction and commercial real estate, and also at Heller Ehrman in San Francisco (1994-99). He is a member of the state bars of California and Ohio, and a member of the Sports Lawyers Association. He is a three-time recipient of the SportsBusiness Journal's Forty Under 40 Award in recognition of his achievements in sports business, and a member of the Forty Under 40 Hall of Fame.

A Midwestern native, Policy was born Oct. 6, 1970, and raised in Youngstown, Ohio. He earned a bachelor's degree with honors in accounting with an emphasis in finance from the University of Notre Dame in 1993 and a law degree from Stanford University in 1996. In the Green Bay community, he serves on the board of directors of the Brown County United Way

He and his wife, Christy, have two sons, Carmen, 5, and Luke, $\mathbf{2}$.

PLANE PIONEERS

The Packers in 1940 became the first NFL team to fly to a road game. Fearing an air disaster would wipe out the entire team, the NFL forced the Packers to split the squad, and fly on two DC-3's (at right, Coach Curly Lambeau posed with half his team and their plane at Austin Straubel Field before a road trip in the early 1940s).

In those days, many fans turned out to see the humongous plane, more than the team. Players also took out life insurance policies. Al Carmichael and Howie Ferguson, for instance, each took out \$50,000 policies, making each other the beneficiary. Players dined on food such as cocktail-grilled sirloin.







ELIOTWOLF

DIRECTOR OF PRO PERSONNEL

Eliot Wolf enters his 10th season with the Packers and second as the director of pro personnel after being promoted on May 23, 2012. Prior to his current role, Wolf spent the 2011 season as the team's assistant director of player personnel and the previous three seasons as assistant director of pro personnel (2008-2010).

Originally named as a pro personnel assistant on Feb. 26, 2004, by then-General Manager/Head Coach Mike Sherman, Wolf spent four seasons in that position.

Currently the youngest pro personnel director in the NFL, his primary duties include scouting teams in the NFL and in-season advance scouting of upcoming Packers opponents. Wolf also is involved with college scouting during the season and is very active in the Packers draft.

The son of former Packers general manager Ron Wolf, Eliot's scouting career unofficially began at age 10, when he joined his father in film sessions at Lambeau Field.

He has also worked 21 consecutive Packers drafts (since 1993), and nine NFL scouting internships - five with the Packers, three with the Atlanta Falcons and one with the Seattle Seahawks. Wolf has attended 21 consecutive NFL scouting combines.

Those internships and prior "unofficial" experiences have provided significant knowledge. Wolf, for example, is familiar with the history of every NFL player, having prepared Packers' details for every draft since 1993.

The 31-year-old Wolf filed his first report at age 14 for the Falcons, and has provided valuable information for the Packers' pro personnel department during previous internships.

AT A GLANCE ...

- Named director of pro personnel on May 23, 2012. First joined Packers in 2004 as a pro personnel assistant (2004-2008); named assistant director of pro personnel (2008-2010) and assistant director of player personnel (2011).
- Currently the youngest director of pro personnel in the NFL.
- The son of former Packers general manager Ron Wolf, Eliot's scouting career unofficially began at age 10, when he joined his father in film sessions at Lambeau Field.
- Has worked 21 consecutive Packers drafts (since 1993) and 21 consecutive NFL scouting combines.
- Graduated from the University of Miami (Fla.) in December 2003 after just 3½ years in order to begin his NFL career before the 2004 NFL Draft.
- Born in Oakland, Calif., he is a 2000 high school graduate of Green Bay's Notre Dame Academy.

Wolf owns a B.A. degree in creative writing from the University of Miami (Fla.), graduating in December 2003 after just 3½ years in order to begin his NFL career before the 2004 NFL Draft. At Miami, he volunteered in the football office's recruiting department. Wolf is a 2000 high school graduate of Green Bay's Notre Dame Academy.

Born March 21, 1982, in Oakland, Calif., Wolf is single and resides in De Pere, Wis. He enjoys traveling and spending time with friends and family.

DEVELOPMENT CONTINUES AT LAMBEAU FIELD IN 2013

In 2003, the Packers unveiled a completed renovation of Lambeau Field that included additional seating in the stadium bowl, new club seats and luxury boxes, and the construction of the Atrium and its encompassing businesses on the stadium's northeast side. The resulting revenue streams have helped the franchise remain competitive in the ever-evolving landscape of the NFL, despite competing in the league's smallest market and without traditional ownership. The renovation also helped to enhance the fan experience at the stadium, both on gamedays and with year-round attractions like stadium tours and the Packers Hall of Fame.

It was in that very vein that the organization announced another, albeit less extensive, renovation project on Aug. 25, 2011, highlighted by the addition of approximately 7,000 seats in the stadium's south end. The renovation also features the addition of two new entry gates, the Bellin Health and Shopko gates, a rooftop viewing terrace – The North Loft – for club-seat holders on gamedays, two new high-definition Mitsubishi Diamond Vision video boards and a new sound system. The \$146 million project was funded by the 2011 stock sale (\$64 million), a loan from the NFL G4 program (\$61 million) and a contribution from the Stadium District.

In 2013, the Packers announced the second phase of the Lambeau Field renovation that began in 2011, which will focus on the Atrium. Highlights of the project, expected to be fully completed in June 2015, include a new Packers Pro Shop, located in what will be a reavmped lower level of the Atrium, new locations for the Packers Hall of Fame and restaurant, a new east-side entry gate to enhance ingress and egress, and a larger Oneida Nation Gate that includes a plaza area and a more prominent connection to Oneida Street. Additionally, the players' parking lot will move to the south side of the Oneida Nation Gate, with access via a tunnel under the enlarged gate. This enhancement will further open up access to the east side of the Atrium, with parking adjacent to the new east side entrance. The project will cost \$140.5 million, with funding coming from the Packers through private financing (\$85.5 million) and an NFL G4 program (\$55 million) loan.



/ETERANS





BRIAN GUTEKUNST

DIRECTOR OF COLLEGE SCOUTING

Promoted to director of college scouting on May 23, 2012, Brian Gutekunst enters his 15th season with the Green Bay Packers' player personnel department. He spent his first 13 seasons with the club as a college scout in the Southeast region (2001-2011) and two years in the East Coast region (1999-2000).

Possessor of prior professional scouting and college coaching experience upon joining Green Bay on a full-time basis late in 1998, Gutekunst gained his first NFL experience in the summer of 1995, when he assisted the coaching staff of the New Orleans Saints with the offensive line during training camp. Gutekunst's initial exposure to the Packers came in the summer of 1997, when he worked as an intern in the team's scouting department.

His first full-time appointment in professional scouting was in 1998 as a scouting assistant for the Kansas City Chiefs. After one year with the Chiefs, Gutekunst returned to the Packers when he was named as a college scout for the East Coast on Dec. 30, 1998, by then-Executive Vice President/General Manager Ron Wolf.

The 40-year-old Gutekunst earlier had played two years of college football for the University of Wisconsin-La Crosse. He then became an assistant coach for the team during his final two years at the school (1995-96) after a shoulder injury cut short his playing career. Serving as a linebackers coach during the 1995 season, he helped the school to the Division III national championship as the Eagles finished with an unblemished record of 14-0. Gutekunst majored in sports management.

AT A GLANCE ...

- Named director of college scouting on May 23, 2012. First joined the Packers in 1997 as a scouting intern before being hired full-time in December 1998 as the East Coast scout; spent one year as a scouting assistant with the Kansas City Chiefs in 1998.
- Played two years of college football for the University of Wisconsin-La Crosse. He then became an assistant coach for the team during his final two years at the school (1995-96) after a shoulder injury cut short his playing career.
- Recently retired, his father, John, was the head coach at the University of Minnesota from 1985-92, taking over the reins of the Golden Gophers program when Lou Holtz left to assume the head-coaching position at Notre Dame.

His father, John, recently retired after spending two seasons as the secondary coach at Columbia University. The elder Gutekunst previously was the head coach at the University of Minnesota from 1985-92, taking over the reins of the Golden Gophers program when Lou Holtz left to assume the head-coaching position at Notre Dame.

Gutekunst was born July 19, 1973, in Raleigh, N.C. He and his wife, Jen, reside in Green Bay with their daughters, Marley, 8, Joie, 7, Kacey, 2, and son, Michael, 4. In his spare time, Gutekunst enjoys playing golf, reading and spending time at the beach.

THE LAMBEAU LEAP

Defensive back LeRoy Butler's spontaneous gesture after scoring a 1993 touchdown has turned into the team's most prominent modern tradition, emulated by many other NFL players. It also symbolizes the team's unique relationship with its fans. No doubt, the initial Lambeau Leap will go down as one of the most memorable moments of Butler's 12-year career.

Butler's leap took place late in a frigid game vs. the Los Angeles Raiders, Dec. 26, 1993, at Lambeau Field. The touchdown gave the Packers a commanding fourth-quarter lead, en route to a 28-0 shutout that clinched a playoff berth, their first of six consecutive postseason trips.

Chronology of the play:

- QB Vince Evans completes seconddown swing pass to RB Randy Jordan, who takes ball to Raiders' 40-yard line.
- Butler forces fumble, recovered by Reggie White at Raiders' 35.
- White returns ball 10 yards before lateraling to Butler, who covers the remaining 25 yards into the end zone and leaps into arms of fans in south bleachers.













ALONZO HIGHSMITH

SENIOR PERSONNEL EXECUTIVE

An NFL player for six seasons, Alonzo Highsmith enters his 15th year with the Green Bay Packers' personnel department. He was promoted to senior personnel executive in May 2012 after 13 years on the Packers' college scouting staff, where he maintained primary responsibility for the Southwest region.

First named as a college scout by then-Executive Vice President/General Manager Ron Wolf on Feb. 1, 1999, Highsmith originally had entered the professional ranks as the third overall pick in the 1987 NFL Draft by the then-Houston Oilers, behind only college teammate Vinny Testaverde (Tampa Bay) and Cornelius Bennett (Indianapolis).

The 48-year-old Highsmith began his pro career by playing three seasons in Houston (1987-89), starting 40 straight games with the Oilers. Following offseason knee surgery, he was traded to the Dallas Cowboys prior to the 1990 campaign.

He was with Dallas for 1½ seasons before being waived by the Cowboys on Oct. 4, 1991. Claimed by Tampa Bay, Highsmith spent the remainder of his pro career with the Buccaneers. Due to a series of knee injuries, he retired from the NFL at the end of the 1992 season.

Highsmith's NFL totals include 65 games played, 283 rushing attempts for 1,195 yards (4.2 avg.) and seven touchdowns. He also made 42 receptions for 428 yards (10.2 avg.) and three TDs during the course of his pro career. After the conclusion of Highsmith's NFL career in 1992, he turned his sights to boxing. As a professional boxer, he competed as a heavyweight across the country, compiling a 27-1-1 career record over a four-year period.

Earlier a four-time letterman (1983-86) for the University of Miami (Fla.), Highsmith was a member of the 1983 Hurricanes squad that captured the collegiate national championship with a 31-30 triumph over Nebraska in the Orange Bowl. As a sophomore in 1984, he led Miami in rushing with 906 yards on 146 carries (6.2 avg.), and repeated that feat during his senior season, gaining 442 yards on 105 attempts (4.2 avg.). Highsmith graduated in 1987 with a degree in business administration.

AT A GLANCE ...

- Named senior personnel executive on May 23, 2012. First joined Packers in 1999 as a college scout.
- The third overall pick in the 1987 NFL Draft from Miami (Fla.), he enjoyed six seasons in the NFL with the then-Houston Oilers (1987-89), Dallas Cowboys (1990-1991) and Tampa Bay Buccaneers (1991-92).
- Was a member of the 1983 Hurricanes squad that captured the collegiate national championship with a 31-30 triumph over Nebraska in the Orange Bowl.
- Spent four years as a professional heavyweight boxer after retiring from the NFL.

Highsmith was the 1982 Florida high school Defensive Player of the Year as a linebacker at Christopher Columbus High School in Miami, where he was a teammate of former Alabama head coach and current Carolina Panthers offensive coordinator Mike Shula. A three-time letterwinner for the school's basketball team as a guard, Highsmith also competed in the 100- and 200-meter races in track for three years.

Highsmith was born Feb. 26, 1965, in Bartow, Fla. He and his wife, Denise, are the parents of three children, Alonzo, 23, A.J., 22, and Jordan, 19. Highsmith has two other children, Jasmine, 27, and Brandon, 25. Brandon (Thermilus) played collegiately as a running back at the University at Buffalo, Alonzo just finished his playing career as a linebacker at the University of Arkansas, A.J. is a senior defensive back at the University of Miami and Jordan is a sophomore track and field student-athlete at Oklahoma State. Highsmith resides in Missouri City, Texas, and enjoys playing oolf in his spare time.

LOWEST-DRAFTED PACKERS PRO BOWLERS, 1936-2012

<u>Drafted</u>	<u>Player</u>	Pro Bowls
1973 (12, 308)	Larry McCarren	2 (1982-83)
1987 (10, 255)	Don Majkowski	1 (1989)
2004 (7, 251)	Scott Wells	1 (2011)
1999 (7b, 213)	Donald Driver	4 (2002, 06-07, 10
1997 (6, 208)	Marco Rivera	3 (2002-04)
1956 (17, 200)	Bart Starr	4 (1960-62, 66)
1939 (20, 189)	Charles Schultz	1 (1939)
1995 (5b, 170)	Travis Jervey	1 (1997)
1939 (18, 169)	Frank Balasz	1 (1939)
1990 (6, 159)	Bryce Paup	1 (1994)
1992 (6, 157)	Mark Chmura	3 (1995, 97-98)
2002 (5a, 156)	Aaron Kampman	2 (2006-07)
2000 (5a, 149)	Kabeer Gbaja-Biamila	1 (2003)
1994 (5b, 149)	Dorsey Levens	1 (1997)

NON-DRAFTED FREE AGENT PACKERS PRO BOWLERS

<u>Name</u>	Pro Bowls	Signed
Arnie Herber	1 (1939)	1930
Hank Bruder	1 (1939)	1931
Milt Gantenbein	1 (1939)	1931
Clarke Hinkle	3 (1938-40)	1932
Buckets Goldenberg	1 (1939)	1933
Joe Laws	1 (1939)	1934
Don Hutson	4 (1939-42)	1935
Carl Mulleneaux	2 (1939-40)	1938
Willie Wood	7 (1962, 64-67, 69-70)	1960
Bob Brown	1 (1972)	1966
Paul Coffman	3 (1982-84)	1978

Includes players drafted or signed by Green Bay

/ETERANS

GREEN BAY PACKERS, INC.



The seven-member **Executive Committee** of the Green Bay Packers presently is composed of: (back row) Larry L. Weyers, Vice President and Lead Director; Edward N. Martin, Member; Mark H. Murphy, President; Daniel T. Ariens, Secretary; John F. Bergstrom, Member; (front row) Mark J. McMullen, Treasurer; and Thomas L. Olson, Member.

Now in their 95th season of professional football (their 93rd in the National Football League), the Green Bay Packers are a team and an organization unique in both structure and accomplishment. They represent – from an organizational standpoint – the only publicly owned franchise in the 32-team NFL. On the field, they have won more world championships – 13 – than any other team in the league's history.

Green Bay Packers, Inc., was founded as a nonprofit corporation in 1922 under the leadership of A.B. Turnbull, thenpublisher of the *Green Bay Press-Gazette*, who became the organization's first president. There are 5,014,545 shares of stock owned by 364,114 stockholders. The corporation is governed by a seven-member Executive Committee, elected from a board of directors. The committee directs corporate management, approves major capital expenditures, establishes broad policy and monitors management's performance in conducting the business and affairs of the corporation.

BOARD OF DIRECTORS

Daniel T. Ariens Thomas D. Arndt John F. Bergstrom Ave M. Bie Thomas J. Cardella Richard J. Chernick Casey Cuene Valerie Daniels-Carter Ricardo Diaz Craig S. Dickman Andrew E. Farah Susan M. Finco Beverly A. French Terrence R. Fulwiler Gerald L. Ganoni Johnnie L. Gray
Jeffrey A. Joerres
George F. Kerwin
David Kohler
William F. Kress
Thomas G. Kunkel
Charles R. Lieb
Donald J. Long Jr.
Thomas J. Lutsey
John N. MacDonough
Edward N. Martin
Michael J. McClone
Mark J. McMullen
John C. Meng
Mark H. Murphy

Thomas M. Olejniczak Thomas L. Olson Michael R. Reese Gary M. Rotherham Diane L. Roundy Michael D. Simmer Mark D. Skogen John L. Skoug Albert L. Toon Jr. Mike L. Weller Larry L. Weyers Michael A. Wier Hon. John P. Zakowski

DIRECTORS EMERITUS

Terry J. Bogart
John E. Broeren
Robert C. Buchanan
Robert G. Bush
James M. Christensen
Virgis W. Colbert
Willie D. Davis
Richard Dougherty
Warren H. Dunn
John J. Fabry
Robert C. Gallagher
Dr. Donald F. Harden

Robert E. Harlan George F. Hartmann Philip J. Hendrickson Rosemary Hinkfuss Thomas J. Hinz James F. Kress Bernard S. Kubale Carl W. Kuehne C. Patricia LaViolette Theodore M. Leicht Dr. Thomas A. Manion Stewart C. Mills Jr. Hon. Robert J. Parins Peter M. Platten III Herman J. Reckelberg Pat Richter Leo J. Scherer Paul J. Schierl Allan H. "Bud" Selig George J. Stathas K.C. Stock Edward A. Thompson John R. Underwood Hon. Donald R. Zuidmulder





MIKE MCCARTHY

IFAD COACH

21st NFL Season • Ninth Packers Season • Eighth as Head Coach

When Mike McCarthy was named head coach of the Green Bay Packers in January 2006, he said the goal for the franchise would be to win a Super Bowl, and that would never change.

In 2010, McCarthy led the Packers back to the pinnacle of the sport, joining Vince Lombardi and Mike Holmgren as the only coaches in team history to lead the Packers to a Super Bowl title, with a 31-25 win over the Pittsburgh Steelers in Super Bowl XLV.

The path to that world championship was not an easy one as McCarthy joined Pittsburgh's Bill Cowher (2005) as the only Super Bowl-winning coaches to lead their respective teams to three road victories as the No. 6 seed in the playoffs en route to a title.

Since taking over as head coach in '06, McCarthy has an 80-42 overall record (,656), including a 6-4 mark (,600) in the post-season. Entering 2013, his overall winning percentage ranks third among current NFL head coaches (min. 50 games). The past four seasons (2009-12) under McCarthy mark one of the most successful stretches in team history as Green Bay posted a 52-20 record (,722), including the playoffs. Green Bay's 47 regular-season victories from 2009-12 rank No. 2 in the NFL behind only New England (49), and are the second most by the Packers over a four-year span, trailing only the 48 victories from 1995-98.

While the Packers ultimately fell short of the Super Bowl the past two seasons, McCarthy's team was still one of the best in the NFL. Green Bay captured back-to-back division titles in 2011-12 for the first time since it won three straight from 2002-04. The 2012 season also marked the Packers' fourth straight playoff appearance and fifth in the last six seasons, the only NFC team to accomplish those feats.

In 2011, McCarthy led Green Bay to a franchise-best 15 regular-season wins, as the Packers became just the sixth team in NFL history to reach that mark in the regular season. The Packers began the '11 campaign reeling off 13 consecutive wins, easily eclipsing the previous franchise record of 10-0 starts in 1929 and 1962. Dating back to Week 16 of the 2010 season, and including the playoffs, Green Bay won 19 consecutive games before suffering its lone regular-season defeat at Kansas City in Week 15. Covering a span of 364 days, the 19-game winning streak was the longest in franchise history and was the second-longest winning streak in NFL history (including playoffs) behind only the 2003-04 New England Patriots (21 games). Perhaps most impressively, the Packers never trailed in the fourth quarter during their streak.

The Packers' 2011 regular-season success culminated with their second NFC North title under McCarthy and first since 2007. Green Bay's 6-0 mark in the division marked the first time in team history that the Packers posted an undefeated record in their division since the NFL went to the divisional format in 1967. Green Bay also became the first team since the 1987 Chicago Bears to sweep the NFC North/Central. Additionally, Green Bay earned the NFC's No. 1 seed for the first time since 1996 and finished with a perfect 8-0 record at Lambeau Field for the first time since 2002.

McCarthy was runner-up in Coach of the Year voting by *The As-sociated Press* and saw seven of his players earn Pro Bowl nods following the 2011 campaign, the most the Packers had voted to the all-star game since 1967.

McCarthy guided the Packers to a 10-6 campaign in 2010, high-lighted by seven wins in the final 10 games. What made the Packers' championship season even more impressive was the adversity the team faced due to injuries. Green Bay finished the year with 15 players on injured reserve, and eight of them had started at least one game during the season. Six starters from the opening-day depth chart sustained season-ending injuries in the first seven games.

The Packers became just the third 10-6 team in NFL history to win a Super Bowl, and their six losses on the season came by a

AT A GLANCE...

- Named the Packers' 14th head coach on Jan. 12, 2006.
- Joined Pittsburgh's Bill Cowher (2005) as the only Super Bowlwinning coaches to lead their respective teams to three road victories as the No. 6 seed in the playoffs en route to a world title.
- Has guided the Packers to top-10 finishes in scoring in each of the past six seasons (2007-12), joining New England as the only other team to accomplish the feat. The team's 2,696 points from 2007-12 are the most in franchise history over a six-year span.
- Has led the Packers to a top-10 ranking in total offense in six of his seven seasons (2006-11).
- In 2011, guided the team to a franchise-record 15 wins as well as team marks for points (560), touchdowns (70), total net yards (6,482), passing TDs (51) and fewest giveaways (14).
- Became the first Packers coach since Vince Lombardi to lead the team to a championship game in his second season (2007), and tied Mike Sherman for the most regular-season wins by a Packers coach in his first two years (21).
- Has worked with a stable of quarterbacks that has combined for 38 Pro Bowl selections, 10 Super Bowl starts, and seven Most Valuable Player awards.
- Prior to Green Bay, had never been a head coach at any level, breaking into the NFL as a quality-control assistant with the Kan sas City Chiefs in 1993, his first of 13 years as an NFL assistant, which included six seasons as an offensive coordinator calling plays in New Orleans (2000-04) and San Francisco (2005).
- Was inducted into the Baker University (Kan.) athletic hall of fame in October 2007.
- Born and raised in Pittsburgh, one of five children. His father, Joe, was a longtime firefighter and police officer.

COACHING BACKGROUND

Years	College/Pro Team	Position Coached
1987-88	Fort Hays State	Graduate Assistant
1989	Univ. of Pittsburgh	Volunteer Assistant (QBs)
1990-91	Univ. of Pittsburgh	Graduate Assistant (QBs)
1992	Univ. of Pittsburgh	Wide Receivers
1993-94	Kansas City Chiefs	Off. Assistant/Quality Control
1995-98	Kansas City Chiefs	Quarterbacks
1999	Green Bay Packers	Quarterbacks
2000-04	New Orleans Saints	Offensive Coordinator
2005	San Francisco 49ers	Offensive Coordinator
2006-13	Green Bay Packers	Head Coach

combined 20 points. Green Bay never lost a game by more than four points, but even more impressive, it never trailed by more than seven points at any point in a game all season. The Packers became the first team since the 1970 AFL-NFL merger to never trail by more than seven points at any point during the regular season, and became the first championship-winning franchise to do so since the 1942 Washington Redskins.

It was a shining example of the steady, consistent approach that McCarthy has taken in leading the Packers throughout his tenure, one that culminated with the organization's fourth Super Bowl title and 13th world championship in 2010.

PROLIFIC OFFENSES

Prior to coming to Green Bay in 2006, McCarthy was known in NFL circles for his innovative offensive mind and his ability to develop young quarterbacks.

Seven seasons into his tenure with the Packers, that reputation has become firmly entrenched, if not enhanced, by the Packers' offensive prowess before and during Aaron Rodgers' tenure as the team's starting quarterback.

COACHES

During McCarthy's stint in Green Bay, the Packers have registered 2,997 points, the third-highest total in the NFL over the past seven seasons (2006-12). Additionally, the team's 146 total turnovers from 2006-12 were tied for the second fewest in the league.

Six of the seven Packer teams led by McCarthy have ranked in the NFL's top 10 in total yardage - checking in at ninth in 2006, second in '07, eighth in '08, sixth in '09, ninth in '10, third in '11 and 11th in '12. Additionally, three of the franchise's top five singleseason yardage totals have occurred during McCarthy's tenure. In 2008-09, the Packers were the first team in NFL history to produce a 4,000-yard passer (Rodgers), two 1,000-yard receivers (Greg Jennings, Donald Driver), and a 1,200-yard rusher (Ryan Grant) in two consecutive years.

The Packers have also finished in the top 10 in the NFL in total points each of the past six seasons (2007-12), highlighted by a franchise-record 560 points in 2011. The franchise mark also ranks as the second-highest point total in NFL history behind only the 589 points posted by the New England Patriots in 2007. The Packers' 2,697 points over the past six seasons were the most in franchise history over a six-year span, while their 113 turnovers were the fewest over a six-year period. In 2011, Green Bay set a franchise record for fewest giveaways in a season with 14, while ranking second in the NFL. The Packers again took care of the ball

in 2012, finishing tied for second in the league and tied for second in single-season franchise history with just 16 turnovers.

En route to earning NFL Most Valuable Player honors, Rodgers guided one of the most successful offenses in NFL history in 2011. In addition to setting a new franchise single-season record for points and fewest giveaways, the '11 Packers set new singleseason marks for touchdowns (70), total net yards (6,482) and net passing yards (4,924). The 70 TDs were also tied with the 1984 Miami Dolphins for the second-most TDs in a season in NFL history behind only the 2007 Patriots (75). Green Bay outscored its opponents 560-359 in 2011, a 201-point differential that ranked No. 2 in the NFL (New Orleans, plus-208). It marked the third straight season (2009-11) that the Packers outscored their opponents by at least 145 points. The last NFL team to accomplish that feat in three-plus consecutive seasons was the San Francisco 49ers from 1991-95.

MAJOR CHANGE

In 2009, McCarthy embarked upon the first major alterations to his coaching staff since his arrival, hiring Dom Capers to be his new defensive coordinator and change the unit from a 4-3 base alignment to the 3-4 scheme that has been the staple of Capers' career.

TOP 10 AGAIN

In six of seven seasons under Mike McCarthy, the offensive play-caller, the Green Bay offense ranked in the NFL's top 10. The only season in which the Packers failed to rank in the top 10 (2012), they ranked 11th. New Orleans is the only club in the league to finish in the top 10 in overall offense each of the last seven seasons, while Green Bay and New England are the only teams to register top-10 rankings in six of the last seven seasons.

In 2012 ...

- Green Bay ranked No. 5 in the league in scoring with an average of 27.1 points per game. It was the sixth straight season that the Packers finished in the top 10 in the NFL in scoring offense, with New England the only other team in the league to do so over that span (2007-12).
- The Packers were tied for No. 2 in the league in fewest giveaways with 16, which also tied for the second-fewest turnovers in a season in franchise history (also 16 in 2009).
- The offense ranked No. 3 in the league in red-zone efficiency with a 68.1 TD percentage and led the league in scoring outside the red zone for the second straight season with 155 points.
- QB Aaron Rodgers led the league in passer rating (108.0) and TD/ INT ratio (4.88), while ranking second in passing TDs (39) and third in completion percentage (67.21).
- WR James Jones became the first Packer to lead the NFL in TD catches (14) in a season since WR Sterling Sharpe did so with a franchise-record

In 2011 ...
The Packers averaged a team-record 405.1 yards per game to rank No. 3 in the NFL while statistically registering the most prolific offensive season in

- Thistory.
 The Packers scored a franchise-record 560 points, which also ranked as the second-highest point total in NFL history behind only the 589 points posted by the New England Patriots in 2007.
- The team also set a franchise record for fewest giveaways in a season with 14, while ranking second in the NFL in that category.
- Additionally, the offense set new single-season marks for touchdowns (70), total net yards (6,482) and net passing yards (4,924)
- The Packers outscored their opponents 560-359, a 201-point differential that ranked No. 2 in the NFL (New Orleans, plus-208). It marked the third straight season that the Packers outscored their opponents by at least 145 points. The last NFL team to accomplish that feat was the San Francisco 49ers from 1991-95.
- Green Bay scored 42 points or more six times on the season, establishing a new NFL record for the most 42-point games in a season since the 1970 AFL-NFL merger.
- QB Aaron Rodgers earned NFL MVP honors after posting an NFL single-season record 122.5 passer rating and setting franchise records with 45 TD passes and 4,643 passing yards.

In 2010 ...
Despite the loss of critical playmakers to various injuries, the offense still managed a top-10 finish (No. 9), averaging just over 358 yards per game during the regular season.

Green Bay was on

- Green Bay was one of four teams in the NFL to have both the offense (No. 9) and defense (No. 5) rank among the league's top 10. It was the first time the Packers accomplished the feat in back-to-back seasons
- Rodgers narrowly missed his third consecutive season of surpassing the 4,000-yard passing plateau, falling just 78 yards short (3,922) after missing 1½ late-season games due to injury. The QB still finished the season ranked in the top 10 in nearly every major passing category.
- The offense featured a particularly balanced passing attack throughout the season that included three WRs (Greg Jennings 76, Donald Driver 51, James Jones 50) posting 50-plus catches for the first time in
- The unit maintained its prolific pace throughout the team's extended postseason run, averaging 30.3 points per game and scoring 12

points in the four playoff contests, the fourth-highest total for a single postseason in NFL history.

In 2009 ...

Averaging more than 379 yards per game, the highest total in McCarthy's four seasons, the Packers' offense finished the year No. 6 in the NFL.

Green Bay scored 461 points, the second most in team history.

- For the third time in franchise history, the club surpassed 6,000 total net yards, now ranking No. 4 in team annals with 6,065.
- Green Bay became the first team in NFL history to have a 4,000-yard passer, 1,200-yard rusher and two 1,000-yard receivers in back-to-back
- The Packers established a then-franchise record with just 16 giveaways, fewest in the NFL
- Rodgers threw for 4,434 yards, finishing just shy of Lynn Dickey's team record (4,458, 1983). RB Ryan Grant also had a career-high 1,253 yards, sixth most in team history.

- In 2008 ...

 The Packers finished the season ranked No. 8 in the NFL in total offense, averaging more than 351 yards per contest.
- Green Bay's 419 points was the fifth-highest total in the league.
- For the first time in franchise history, the club had a 4,000-yard passer (Rodgers), 1,200-yard rusher (Grant), and two 1,000-yard receivers
- Some players etched their names among the greats in Packers history, establishing some of the top single-season marks in passing yards (Rodgers, 4,038, 10th), rushing yards (Grant, 1,203, eighth) and receiving yards (Jennings, 1,292, 10th) in team history.
- The Packers had just 21 giveaways, tying the '95 team for the fifth fewest

In 2007 ...
The Packers had their highest finish since 1983, ranking as the No. 2 offense in the NFL. The unit produced more than 370 yards per game.

Green Bay scored 435 points, fifth on the Packers' all-time single-season

- list. The total ranked fourth in the NFL.
- The Packers produced 5,931 total net yards (1,597 rushing, 4,334 passing), which ranks fifth in club history.
- McCarthy designed an offense to highlight his receivers' ability after the catch. The league's No. 2 passing offense amassed 2,294 yards after the catch, tops in the league. The NFL average in 2007 was 1,596 yards.
- The Packers finished with 67 plays of 20 yards or more, second only to Dallas (68). Fifteen of those big plays came on the ground, and 52 were

In 2006 ...

Green Bay finished No. 9 in total offense, averaging over 341 yards per

- The Packers were 4-0 when reaching 30 points. They were 9-0 when reaching 30 points in '07, 4-1 in '08, 6-1 in '09, 5-0 in '10, 11-0 in '11 and 4-1 in '12, making the club 43-3 in regular-season games under McCarthy when reaching the 30-point mark.
- In its first year in McCarthy's West Coast offense, Green Bay began to show some of its big-strike capability. Its skill players produced 2,161 yards after the catch, second most in the NFL.
- The Packers had just 77 negative plays all season, the third fewest in the NFL and the fewest under McCarthy.

The results have been incredibly impactful. With a No. 2 ranking in 2009 and a No. 5 ranking in '10, the Packers finished in the top five in the league in overall defense in back-to-back seasons for the first time since 1968-69. Since '09, Green Bay ranks third in total takeaways (133), first in interceptions (103), second in opponent passer rating (73.8) and fourth in points allowed per game (19.3).

The 2012 defense was led by LB Clay Matthews and the pass rush as he tallied 13 sacks in just 12 games, pacing the defense to 47 total sacks, good for fourth in the NFL. The Packers' sack total last season also tied for fifth best in franchise history (since 1963). Green Bay was No. 4 in the NFL in opponent passer rating (76.8) while limiting its opponent to 20 points or less in eight of the last 10 regular-season games, propelling the Packers to a No. 11 ranking in scoring defense (21.0 ppg). Green Bay finished the season tied for eighth in the NFL with 18 interceptions, contributing to a plus-7 turnover margin in 2012, good for 10th in the league. Green Bay is the only team in the NFL to finish in the top 10 in the league in turnover differential each of the past six seasons (2007-12). Additionally, the Packers have a 56-6 regular-season record (.903) when holding the advantage in turnover ratio during McCarthy's tenure.

In 2011, the defense was at its ball-hawking best as the Packers posted a league-high 31 interceptions, the second time in three seasons (2009) that they led the league in that category. The INT total was the most posted by Green Bay since it registered the same total in 1962. The Packers finished tied for the league lead with 38 total takeaways, leading to a plus-24 turnover ratio that ranked second in the league and tied for second in franchise history.

In 2010, the Packers ranked No. 2 in the NFL in scoring defense at 15.0 points per game, the team's best mark since leading the league in the category in 1996 (13.1). Green Bay tied for No. 2 in the NFL with 47 sacks in '10, its highest league ranking since sacks began to be recorded as a team statistic in 1963.

The defense improved from 20th in total yards allowed in '08 to second in '09, and from 26th in run defense to the top spot, becoming the first Green Bay defense to lead the league against the run and setting a franchise record by allowing just 83.3 yards rushing per contest. The defense also led the league in interceptions (30) and total takeaways (40) in '09.

The '09 season was not a smooth road back to playoff contention, however. Back-to-back losses in early November dropped the Packers to 4-4, and a promising season suddenly appeared in doubt. But McCarthy kept building on the identity that was forming a team that could attack with multiple threats offensively, stop the run defensively and win the turnover battle – and led the Packers out of the adverse stretch to a 7-1 record over the second half of the schedule. Meanwhile, Rodgers earned his first Pro Bowl berth, nearly breaking the franchise's single-season record for passing yards, and veteran cornerback Charles Woodson was named the NFL Defensive Player of the Year.

Unfortunately, the late-season surge ended abruptly with a sudden-death overtime loss at Arizona in the NFC Wild Card contest, but McCarthy had gotten the Packers back on track toward the goal they would reach just a year later.

ON THE BRINK

McCarthy brought the Packers to the brink of accomplishing that Super Bowl goal in just two years. Coming off an 8-8 rookie season that ended with a momentum-building, four-game winning streak, McCarthy led the Packers to a 13-3 mark in 2007 that was groundbreaking in many respects.

The Packers tied the then-franchise record for victories in the regular season and won the club's first NFC North Division title since 2004. They also captured an NFC playoff bye and advanced to the conference championship game for the first time in a decade. It all earned McCarthy 2007 NFL Coach of the Year awards from Motorola and NFL Alumni, and he also was runner-up in Coach of the Year voting from *The Associated Press*.

The championship he had set as the goal was within reach, as the Packers hosted the New York Giants in the NFC title game on a frigid January day at Lambeau Field. The hard-fought, 23-20 overtime defeat was an opportunity missed, but one McCarthy vowed his team would learn from.



On its way to 13-3, Green Bay secured the team's first playoff bye since 1997, and McCarthy tied Mike Sherman for the most wins by a Green Bay coach in his first two seasons with 21.

Behind Brett Favre's superb final year in Green Bay and the emergence of Grant as the feature back, the Packers with McCarthy as the play-caller finished with the league's second-ranked offense, their highest ranking since 1983. They also compiled season totals in points (435) and net yards (5,931) that rank fifth on the franchise's all-time list.

The postseason began in startling fashion, with Grant fumbling twice in the first minute of the game, setting up two Seattle scores for a 14-0 Seahawks lead in the NFC Divisional playoff. Drawing on a steadfastness that served the team well during some rough spots the previous year, McCarthy and the Packers never panicked and rallied for a dominant 42-20 victory in the snowy "winter wonderland" of Lambeau Field.

In advancing to the NFC Championship Game, McCarthy became the first Packers coach since Lombardi to lead the team to a title game in his second season at the helm.

Though the quest for that championship came up short, McCarthy had returned the Packers to playoff prominence just two years after the 4-12 season that preceded his arrival.

A LEADER OF QUARTERBACKS

In his first two seasons as head coach, McCarthy simultaneously oversaw a mini-renaissance of Favre's career and the development of Rodgers as his backup.

Charged with learning McCarthy's version of the West Coast offense and given more latitude in making decisions at the line of scrimmage, Favre concluded his brilliant Green Bay career with a 95.7 passer rating in 2007, his best in 11 years and fourth best in his career, while completing a then-career-high 66.5 percent of his passes.

Buying into McCarthy's aggressive but controlled approach, Favre's interceptions dropped from 29 in 2005 to 18 in 2006 to 15 in 2007. He finished second in the voting for what then would have been an unprecedented fourth NFL MVP award, and he subsequently passed the torch to Rodgers, his understudy for his final three years in Green Bay and McCarthy's prime pupil for the last five seasons.

Since taking over as the starter in '08, Rodgers hasn't disappointed his main tutor or team as he has developed into arguably the league's best quarterback. Rodgers has topped 4,000 yards passing four times (2008-09, 2011-12), which in '08, combined with Favre's total in '07, marked the first time in league history a team had two different quarterbacks throw for 4,000 yards in consecutive years. In the process, he also became the first quarterback in league history to surpass the 4,000-yard plateau in each of his first two seasons as a starter. In total, McCarthy has been on the coaching staff for six of the 11 4,000-yard passing seasons (1999, 2007-09, 2011-12) in franchise history.

Rodgers posted 21,332 passing yards from 2008-12 to rank

VETERANS

first in NFL history for the most passing yards by a QB in his first five seasons as a starter, surpassing the previous mark held by Peyton Manning (20,618, 1998-2002). His career passer rating of 104.9 ranks No. 1 in NFL history, and he is the only QB in franchise annals, and just the second in league history, to post a 100-plus passer rating in four consecutive seasons (2009-12). Additionally, his 1.73 career interception percentage is tops in NFL history.

Following his 2011 MVP performance, Rodgers continued to amaze under McCarthy in 2012. Rodgers led the league in passer rating (108.0) and TD/INT ratio (4.88), while ranking second in TD passes (39) and third in completion percentage (67.21). He became the first quarterback to lead the league in passer rating in consecutive seasons since Manning did so for three straight seasons (2004-06). Additionally, his combined passer rating of 114.9 from 2011-12 was the best two-season passer rating in league history (min. 700 att.).

In 2011, Rodgers and McCarthy teamed up to author one of the greatest offensive seasons in NFL history, highlighted by the former Cal standout's 122.5 passer rating that set a new NFL single-season record. He finished the season connecting on 343 of 502

passes (68.3 percent) for 4,643 yards and a career-high 45 TDs with six INTs on his way to earning NFL MVP honors. His 45 TD passes obliterated the franchise single-season record (Favre, 39 in 1996) and is the fifth-highest total in NFL annals, while his 4,643 passing yards also set a new franchise record. He is the only 4,000-yard passer in NFL history to throw six or fewer INTs in that season.

Rodgers also set an NFL single-season record with 11 consecutive 110-rating games, topping 49ers QB Steve Young's mark of seven straight in 1994, and 12 consecutive 100-rating games, besting Manning's mark of nine in 2004. Rodgers finished the 2011 season ranking second in the league in TD passes (45), first in yards per attempt (9.25), second in completion percentage (68.3), fourth in yards per game (309.5) and first in TD/INT ratio (7.50).

Rodgers has also enjoyed success in the postseason under McCarthy, setting an NFL record with 10 passing TDs in his first three postseason starts. He also became only the fourth signal-caller to throw for 300 yards and three TDs with no INTs in a Super Bowl on his way to earning game MVP honors for Super Bowl XLV.

SUCCESS WITH OUARTERBACKS

Mike McCarthy has worked with quarterbacks who have collectively earned 38 Pro Bowl selections and seven NFL Most Valuable Player awards. Those passers also have made 10 Super Bowl starts and won six world championships.

W(-)	- XX	Tisle	Nearly One	The letter of the late of the
Year(s)	Team	Title	Notable QBs	Notes
1989-91	Univ. of Pittsburgh	Graduate Asst. (QBs)	Alex Van Pelt	Four-year starter who threw for more than 2,000 yards in
				each season and went on to break Dan Marino's school records for career and single-season passing yards
1993	Vancas City Chiefe	Offensive Assistant	Joe Montana	Montana named to his final Pro Bowl in 1993,
1993	Kansas City Chiefs	Oliensive Assistant	Dave Krieg	Chiefs advanced to AFC Championship Game
1994	Kansas City Chiefs	Offensive Assistant	Joe Montana	Chiefs advanced to AFC Championship dame
1994	Railsas City Cilleis	Offerisive Assistant	Steve Bono	
1995	Kansas City Chiefs	Ouarterbacks Coach	Steve Bono	Bono named to Pro Bowl
1993	Ransas City Ciliers	Quarterbacks Coacii	Rich Gannon	bollo flamed to 110 bowl
1996	Kansas City Chiefs	Quarterbacks Coach	Steve Bono	
1330	ransus city cincis	Quarterbacks couch	Rich Gannon	THE RESERVE OF THE PARTY OF THE
1997	Kansas City Chiefs	Ouarterbacks Coach	Flyis Grbac	Chiefs advanced to AFC Divisional playoffs
1557	ransas city cincis	Quarterbacks couch	Rich Gannon	Chicis davaneed to Ali e bivisional playons
1998	Kansas City Chiefs	Ouarterbacks Coach	Rich Gannon	
1330	riansus enty emens	Quarterbacits couldn	Elvis Grbac	
1999	Green Bay Packers	Ouarterbacks Coach	Brett Favre	
			Matt Hasselbeck	
			Aaron Brooks	
2000	New Orleans Saints	Offensive Coordinator	Jeff Blake	Saints advanced to NFC Divisional playoffs
			Aaron Brooks	
			Marc Bulger	
2001	New Orleans Saints	Offensive Coordinator	Aaron Brooks	
2002	New Orleans Saints	Offensive Coordinator	Aaron Brooks	
			Jake Delhomme	THE PROPERTY IS NOT THE PARTY OF THE PARTY O
2003	New Orleans Saints	Offensive Coordinator	Aaron Brooks	
			Todd Bouman	
2004	New Orleans Saints	Offensive Coordinator	Aaron Brooks	A THE RESERVE TO BE A STATE OF THE PARTY OF
2005	San Francisco 49ers	Offensive Coordinator	Alex Smith	Helped tutor NFL's No. 1 overall draft pick
			Tim Rattay	
			Ken Dorsey	
			Cody Pickett	
2006	Green Bay Packers	Head Coach	Brett Favre	
			Aaron Rodgers	
2007	Green Bay Packers	Head Coach	Brett Favre	Packers advanced to NFC Championship Game;
			Aaron Rodgers	Favre named to Pro Bowl
2008	Green Bay Packers	Head Coach	Aaron Rodgers	
2009	Green Bay Packers	Head Coach	Aaron Rodgers	Became the first player in NFL history to throw for at least
				4,000 yards in each of his first two seasons as a starter;
				named to first Pro Bowl; again ranked in league's top 10 in
2010	Corres Deve Developer	Head Coach	A D - d	nearly every passing category
2010	Green Bay Packers	nead Coach	Aaron Rodgers Matt Flynn	Rodgers takes over highest career passer rating in league history (98.4); Packers win Super Bowl XLV
2011	Green Bay Packers	Head Coach	Aaron Rodgers	Posted a 122.5 passer rating, setting a new NFL single-
2011	Green bay Packers	пеац Соасп	Aaron Rougers	season record and raising his career rating to an
				all-time NFL best 104.1. Also earned NFL MVP honors
				while setting new franchise records with 45 TD passes and
				4,643 passing yards
			Matt Flynn	Set new franchise single-game records with 480 passing
			Materiyiii	yards and six touchdown passes in Week 17 start
2012	Green Bay Packers	Head Coach	Aaron Rodgers	Led the league in passer rating (108.0) and ranked second
2012	C. CEIT Duy T dekers	, icad coucii	. a.orr nougers	in TD passes (39), first in TD/INT ratio (4.88) and third in
				completion percentage (67.21). His combined passer rat-
				ing of 114.9 from 2011-12 was the best two-season passer
				rating in NFL history (min. 700 att.)
				and the Landson's (think 700 deta)

SOLID FIRST YEAR

Blending a mix of young players with seasoned veterans at key positions, McCarthy fostered a strong team dynamic in his maiden season that helped the team battle back from a slow start.

McCarthy stuck to his plan and his vision as his team stood 1-4 at the bye week and 4-8 with one quarter of the season to play. By turning the team's fortunes around to finish 8-8, he had laid the foundation for the success to come.

McCarthy got his team to bounce back from tough circumstances to remain in the NFC playoff hunt until the final week. The .500 record tied for third best among the seven rookie coaches in the NFL in 2006.

Close losses early to eventual NFC runner-up New Orleans and St. Louis put the Packers at 1-4. But the team used the bye week for extra preparation as well as rest, traveling to Miami to beat the Dolphins in oppressive south Florida heat and, three weeks later, posting another impressive road win at Minnesota's Metrodome to improve to 4-5.

Three straight losses to eventual playoff qualifiers dropped the Packers to 4-8, but again McCarthy used a long road trip to get the team back on track. This one was to San Francisco, where McCarthy had served as offensive coordinator the previous year, and a big win that coincided with a key personnel change provided the springboard to a strong final month.

McCarthy moved defensive tackle Cullen Jenkins to end early in the 49ers game, and the defense quickly improved. The Packers' run defense got a boost on early downs and allowed for a better situational pass rush, and the defense climbed to 12th overall by season's end

The strong defensive play and Favre's veteran leadership fueled a season-ending, four-game winning streak, the final three wins coming over NFC North opponents. A 26-7 win at Chicago in the season finale over the eventual NFC champion Bears put the Packers at 5-1 in the division and barely out of the playoffs, losing a tiebreaker with the Giants, who also finished 8-8.

That impressive early showing within the division was a sign of things to come for McCarthy. Through seven seasons, he has posted a 32-10 (.762) record against NFC North foes, a divisional mark that ranks first in the conference over that span and No. 2 in the NFL, trailing only New England. The Packers have posted a winning record in their division every season with McCarthy at the helm, joining the Patriots as the only teams to do so during that time. Additionally, from 2010-12 the Packers reeled off 12 straight wins against NFC North opponents, the longest divisional winning streak in team history since the NFL went to a divisional format in 1967 and tied for the longest divisional winning streak by an NFL team since realignment in 2002.

THE RIGHT FIT

With a personality to match his blue-collar hometown, McCarthy landed his first NFL head-coaching job in his kind of place.

A Pittsburgh native, McCarthy was named the 14th head coach of the Green Bay Packers on Jan. 12, 2006, the only step left to take after 13 years as an NFL assistant.

But while he previously had traveled through NFL cities such as Kansas City, New Orleans and San Francisco, it may be Green Bay that most resembles his native Pittsburgh. And if there was one word used to describe McCarthy's hiring in his first days with the Packers, it was that he was the right "fit," both for a town and a team looking to turn around a disappointing 4-12 season in 2005.

The way McCarthy fits Green Bay, however, goes beyond the toughness in his personality, down-to-earth demeanor, and pride in his upbringing.

He not only spent one of those 13 previous years in the NFL with Green Bay, but he took over the Packers already well-versed in the West Coast offense with a reputation for developing offensive talent, particularly at the quarterback position.

McCarthy is known for taking a hands-on teaching approach with young players and is well-respected around the league, in part because he called plays for six seasons as an offensive coordinator before becoming a head coach. Plus, he has tutored an impressive roster of NFL quarterbacks.

While two of the biggest names he has worked with, Favre in Green Bay and Joe Montana in Kansas City, were at or beyond their peak years at the time, McCarthy has played at least a part in the development of signal callers Aaron Brooks, Jake Delhomme, Matt Hasselbeck, Matt Flynn, Marc Bulger, Rich Gannon and Elvis Grbac.

The entire stable of quarterbacks that McCarthy has worked with, which also includes Jeff Blake, Steve Bono and Dave Krieg, has combined for 38 career Pro Bowl selections, 10 Super Bowl starts, and seven Most Valuable Player awards.

McCarthy's latest protégé îo rise to a starting role is Rodgers, who was drafted in the first round in 2005. General Manager Ted Thompson heavily weighed McCarthy's track record with quarterbacks when he hired him the following year, knowing that since the post-Favre awas inevitable, the right tutelage at the game's most important position would be key to a smooth and successful transition.

PAYING HIS DUES

Much like those players he worked with who rose to prominence, McCarthy paid plenty of dues along the way to his first head-coaching job.

He learned a disciplined and no-nonsense approach to life at an early age. His father, Joe, was a longtime firefighter and police officer who also owned a bar near a Pittsburgh steel mill. McCarthy worked odd jobs at the bar as a teen. It was interacting with the hard-working tavern clientele while also watching a father in uniform dedicated to public service that helped make McCarthy proud of where he came from.

After his playing career as a tight end at Baker University (Kan.) ended, his 27-year coaching career began as a linebackers coach at Fort Hays State (Kan.) in 1987. He cracked the Division I ranks two years later as a volunteer assistant at the University of Pittsburgh.

It was there he displayed the will and determination to make it in the coaching profession, working for free on the football field by day and collecting tolls along the Pennsylvania turnpike during the graveyard shift to make ends meet.

He soon moved into a paid position at Pitt assisting with the quarterbacks, and then coaching the wide receivers, before Panthers head coach Paul Hackett recommended him to the Kansas City Chiefs when they hired Hackett as offensive coordinator in 1993. McCarthy joined Hackett on the Chiefs' staff as a quality-control assistant.

McCarthy considers Hackett the biggest influence in his coaching career, having learned the West Coast offense from him and then installing it himself as offensive coordinator in New Orleans.

It was under Hackett's wing that McCarthy developed the attention to detail, scouting and game-planning skills that would help him move up the NFL ranks.

OPPORTUNITY KNOCKS

The third-youngest head coach in the NFL when he was hired at age 42 (the Saints' Sean Payton was seven weeks younger and the Jets' Eric Mangini was 35), McCarthy took over a team coming off its first losing season since 1991, before Favre arrived as quarterback.

Thompson made it clear when he hired McCarthy he wasn't looking for just an X's and O's guy. He was looking for someone who would impress him with a variety of qualities, including leadership ability, toughness, football knowledge, and an awareness of the Green Bay organization and the team's unique place within the NFL and the local community.

McCarthy, who had interviewed for the Cleveland Browns' headcoaching job five years earlier but admits he wasn't necessarily ready then, fit the bill. In his introductory news conference, he spoke of how taking over the Packers was like buying his "dream house," with the foundation, tradition and resources to help him make the team a championship contender once again.

McCarthy emphasized he didn't feel the Packers were in a rebuilding mode at all, but there was work to be done right away.

He wasted no time constructing the environment he wanted for his team, implementing free weights as the foundation for the players' strength and conditioning.

McCarthy also installed an offseason workout program, and a then-record attendance at those sessions spoke volumes about the level of respect he quickly commanded as a head coach.

CAREER AS NFL ASSISTANT

McCarthy broke into the NFL as a quality-control assistant with the Kansas City Chiefs in 1993. It was then he worked with Montana before moving up to quarterbacks coach from 1995-98, working with starters Gannon, Grbac and Bono, The trio's total of 52 interceptions marked the lowest total in the AFC over that four-year snan

After working with McCarthy from 1995-98, Gannon went on to earn all four of his Pro Bowl selections, the 2002 league MVP award and a start in Super Bowl XXXVII with the Raiders. Gannon credits McCarthy with helping him take the quarterback's game to a higher level.

"He's the guy that really helped catapult my career," Gannon said. "He was the guy who really taught me the West Coast system of football. He really taught me how to prepare for a game, taught me how to watch film, how to break down an opponent, how to study. It was really those things I took with me to Oakland.

"There was never a doubt in my mind he'd be a head coach. He's a great play-caller, great working with the quarterbacks. He's a tough guy, a guy willing to do the work, and he's a leader.

When Gannon left the Chiefs for Oakland in 1999, McCarthy departed Kansas City to become Green Bay's quarterbacks coach. That year, the Packers ranked seventh in the NFL in passing and ninth in total offense. Favre threw for 4,091 yards, the third-highest total in his career at that point.

The following year, McCarthy began a successful five-year stint as the offensive coordinator of the New Orleans Saints. It became the most prolific offensive era to that point in the team's four decades, as the Saints set 10 offensive team records and 25 indi-

Among the more notable accomplishments, the Saints led the NFC with 432 points and 49 touchdowns in 2002, both team records at the time. In his first season in 2000, McCarthy was chosen NFC Assistant Coach of the Year by USA Today.

That year the Saints produced their first 1,000-yard receiver in eight years in Joe Horn, and their first 1,000-yard rusher in 10 years in Ricky Williams. After that decade-long drought of 1,000yard rushers, the Saints had one (either Williams or Deuce McAllister) in each of McCarthy's five seasons running the offense.

In 2005, McCarthy served as offensive coordinator for the San Francisco 49ers.

COLLEGE COACHING & PLAYING CAREER

McCarthy began his six-year collegiate coaching career as a graduate assistant at Fort Hays State in Hays, Kan., in 1987, just after completing his playing career at nearby Baker University in

Baldwin City, Kan.

At Baker, McCarthy earned a degree in business administration and was an all-conference tight end and senior captain in 1986, helping lead the Wildcats to an NAIA Division II national runner-up finish. He was inducted into the school's athletic hall of fame in October 2007.

At Fort Hays State under head coach John Vincent, McCarthy coached linebackers for two years while earning a master's degree in sports administration.

The return to his hometown came in 1989 under Pittsburgh head coach Mike Gottfried, now an ESPN college football analyst, followed by three years under Hackett with the Panthers.

As quarterbacks coach, McCarthy worked with Alex Van Pelt, now the Packers' running backs coach, as he topped the school's career and single-season records for passing yards established by Dan Marino.

PERSONAL

Born Michael John McCarthy on Nov. 10, 1963, in Pittsburgh, he grew up one of five children in the Irish-Catholic family of father Joe and mother Ellen in Greenfield, a Pittsburgh neighborhood just a couple of miles from downtown. He graduated from Bishop Boyle High School in Homestead, Pa.

McCarthy's family includes wife Jessica and their five children.

Since returning to Green Bay in 2006, McCarthy has immersed himself in the local community and beyond through participation in numerous philanthropic events and charitable donations. Perhaps closest to his heart is the Mike & Jessica McCarthy Golf Invitational. Established in June 2010, the tournament benefits the American Family Children's Hospital in Madison, Wis. In just four years, the event has helped the hospital take significant steps toward achieving its fundraising goal for the "Sick Kids Can't Wait" campaign. The campaign is designed to meet the needs of sick children by further developing and improving the resources and facilities at the hospital.

Including projected contributions in 2013, the McCarthy Family Foundation has made donations to benefit numerous charities, projects and institutions during his seven-plus seasons as head coach. McCarthy established the foundation with the intent of fostering a long-term philanthropic commitment by his family beyond his NFL career. The beneficiaries have included organizations throughout Wisconsin, Kansas and his hometown of Pittsburgh.

McCarthy's local-event participation is highlighted annually by the Mike McCarthy Cystic Fibrosis Celebrity Golf Open. The 2013 event marked the 27th consecutive year that the Open was hosted by the current Packers head coach, a tradition started by Lindy Infante. The golf outing benefits local and statewide cystic fibrosis organizations and has raised more than \$600,000.

Additionally, McCarthy has served as honorary chairperson and participated in numerous charitable events around the state.

In the past, he has participated in the Lombardi Award of Excellence Dinner Ball, which supports the Vince Lombardi Charitable Funds in the fight against cancer, and served as host of the Green & Gold Gala, a fundraiser for Family Services of Northeast Wisconsin. He has also spent time visiting cancer patients at Aurora St. Luke's Medical Center in Milwaukee.

Among several other events, McCarthy has participated in the Jerry Parins Cruise for Cancer Motorcycle Ride, the Edgar Bennett Celebrity Bowl-A-Thon, the team's regular Make-A-Wish Foundation practice and game visits, and various local Get Motivated seminars.

McCarthy was honored with the Distinguished Service Award at the Lee Remmel Sports Awards Banquet in April 2008, and then in the fall as the 2008 Person of the Year from his native Greenfield Neighborhood. He was also voted by the fans as the 2007 Motorola Coach of the Year, and in 2011 was named the Maxwell Football Club's NFL Coach of the Year.







WINSTON

ASSISTANT HEAD COACH/INSIDE LINEBACKERS

15th Season as NFL Coach • Eighth Packers Season

Entering his 26th season in the NFL and eighth with the Packers, Winston Moss begins his seventh year in the role of assistant head coach, with inside linebacker responsibilities for the fifth season.

Named to the current post by Head Coach Mike McCarthy on Jan. 15, 2007, Moss impressed McCarthy with his leadership skills when the two worked together for five seasons in New Orleans and again in 2006 in Green Bay. Moss continues to coach linebackers as well, his original duty upon joining the Packers. His position responsibility was modified to inside linebackers in '09 with the switch to a 3-4 defense and the addition of outside linebackers coach Kevin Greene to the staff.

Since Moss was named assistant head coach in 2007, the Packers rank No. 1 in the NFL in interceptions (144), No. 3 in total takeaways (189), No. 1 in opponent passer rating (73.8) and No. 5 in points allowed per game (19.8) over that span.

In 2012, "Buck" LB A.J. Hawk led the team with 142 tackles and added three sacks. With Desmond Bishop (preseason opener) and D.J. Smith (Week 6) lost to season-ending injuries, LB Brad Jones was inserted into the starting lineup at "Mack" LB after playing on the outside in his first three seasons. Jones started the final 10 games and finished the season with a career-high 102 tackles, two sacks, six passes defensed and a forced fumble.

In 2011, Bishop entered the season as the starter for the first time in his career and went on to be named a Pro Bowl alternate, registering career highs with a team-leading 142 tackles and five sacks despite missing three games due to a calf injury.

With Bishop and Hawk both sidelined with injuries in December 2011, a pair of young LBs, second-year man Robert Francois and rookie Smith, were pressed into duty and responded under the direction of Moss. In his two starts, Francois posted 17 total tackles, an interception and a forced fumble. Smith was the lone Green Bay rookie to appear in all 16 games, and his three starts paced the team's rookies. In those starts, Smith led the team with 30 tackles over that span, while adding an INT vs. Oakland in Week 14.

In 2010, Moss was a member of a staff that helped Green Bay finish No. 2 in the NFL in scoring defense at 15.0 points per game, the team's best mark since 1996 (13.1). The Packers finished No. 5 in overall defense, the team's second straight top-five ranking.

After veteran LB Nick Barnett was lost for the season in Week 4 due to a wrist injury, Bishop stepped into the starting role at MLB for the remainder of the season and flourished under Moss' direction. Bishop finished second on the team with 121 tackles, while posting three sacks. His career-high 10 passes defensed were the most by a Packers LB since John Anderson recorded 15 in 1981.

Hawk played in all 16 contests with 15 starts at BLB and assumed more of an every-down role with nickel LB Brandon Chillar limited to just eight games due to a shoulder injury. Hawk paced the team with 134 tackles, his fifth straight season either leading the team or finishing second in the category. He added a careerhigh three interceptions, which tied for the lead among NFL line-backers, and matched his career best with nine passes defensed to earn Pro Bowl recognition for the first time in his career.

In '09, Moss was part of a staff that guided the defense to a No. 2 overall ranking in the NFL, the highest ranking since the '96 team finished as the No. 1 defense. Green Bay led the NFL in rushing defense for the first time in team history, and its average of 83.3 rushing yards allowed per game set a team record for any season.

Barnett returned from a serious knee injury to start all 16 games at MLB and lead the team in tackles with 122 in '09, a franchise-record fifth time in his career that he led the squad in tackles, and also register a career-high four sacks.

In 2008, Hawk made a rather seamless transition to middle linebacker to fill Barnett's spot after he was lost for the season to a

AT A GLANCE ...

- Joined the Packers on Jan. 19, 2006, as linebackers coach and was named assistant head coach/linebackers on Jan. 15, 2007.
 His position responsibility was modified to inside linebackers with the addition of Kevin Greene to the coaching staff in 2009.
- Since being named assistant head coach in 2007, the Packers rank No. 1 in the NFL in interceptions (144), No. 3 in total takeaways (189), No. 1 in opponent passer rating (73.8) and No. 5 in points allowed per game (19.8).
- Helped guide Green Bay's defense to back-to-back top-five overall finishes (2009-10), the first time the Packers had accomplished that feat since 1968-69.
- A standout NFL linebacker for 11 seasons, played 155 games (146 starts) with three clubs: the Tampa Bay Buccaneers (1987-90), Los Angeles Raiders (1991-94) and Seattle Seahawks (1995-97).
- Selected by Tampa Bay as the second of two second-round picks in the 1987 draft after lettering four years at the University of Miami (Fla.).

COACHING BACKGROUND

<u>Years</u>	College/Pro Team	Position Coached
1998	Seattle Seahawks	
2000	New Orleans Saints	Def. Assistant/Quality Control
2000-05	New Orleans Saints	Linebackers
2006	Green Bay Packers	Linebackers
2007-08	Green Bay Packers	Asst. Head Coach/Linebackers
2009-13	Green Bay Packers	Assistant Head Coach/
		Inside Linebackers

torn ACL in Week 10, while Bishop and Chillar both contributed at Hawk's former weak-side position. In 2007, Barnett was named second-team All-Pro after leading the Packers in tackles for the fourth time in five seasons and posting a (then) career-high 3% sacks along with two INTs and numerous big plays late in games.

Moss spent a total of six seasons with the Saints, where he also coached linebackers. Originally hired by the Saints in 2000 as defensive assistant/quality control, he was promoted to linebackers coach near the end of that season to replace John Bunting, who departed to become head coach at the University of North Carolina. Moss began his coaching career in 1998 as a defensive quality-control assistant for the Seattle Seahawks, the club for whom he played his final three NFL seasons.

A veteran of 11 seasons and 155 NFL games (146 starts), the former linebacker played for the Tampa Bay Buccaneers (1987-90) and the Los Angeles Raiders (1991-94), in addition to the Seahawks (1995-97). Over the course of his career, Moss recorded 768 tackles, 20½ sacks, six INTs and a fumble recovery for a TD.

In 1993, when he led the Raiders in tackles on a team that advanced to the AFC Divisional playoffs, he earned the Ed Block Courage Award after a vote of his teammates. Moss also was a three-time defensive captain and received the 1996 NFL Players Association Unsung Hero Award while with the Seahawks.

A four-year letterman at the University of Miami (Fla.), he and current Packers senior personnel executive Alonzo Highsmith helped the Hurricanes win the national championship after the 1983 season under Howard Schnellenberger.

Born Dec. 24, 1965, in Miami, Fla., Moss attended Miami (Fla.) Southridge High School and was an all-state linebacker. Moss and his wife, Zoila, have three sons, Winston Jr., 19, Robert, 14, and Marcus, 11, and two daughters, Victoria, 18, and Isabella, 5. In his spare time, Moss enjoys spending time with his family and playing golf.





DOM CAPERS

DEFENSIVE COORDINATOR

28th NFL Season • Fifth Packers Season

Entering his 28th season in the NFL, Dom Capers begins his fifth year with the Packers in 2013 as the club's defensive coordinator.

Named to his position on Jan. 19, 2009, by Head Coach Mike McCarthy, Capers is one of the most experienced coaches in the league, spending time with seven different franchises before coming to Green Bay.

Since Capers took over as Green Bay's defensive coordinator in '09, the team ranks No. 3 in the NFL in total takeaways (133), No. 1 in interceptions (103), No. 2 in opponent passer rating (73.8) and No. 4 in points allowed per dame (19.3).

Led by LB Clay Matthews and the pass rush, Capers' young defense made major strides in 2012. Matthews tallied 13 sacks in just 12 games, earning his fourth straight Pro Bowl selection and pacing Capers' defensive unit to 47 total sacks, good for fourth in the NFL. The Packers' sack total last season also tied for fifth best in franchise history (since 1963).

Capers also oversaw a significant improvement in the team's pass defense in 2012, as it finished the season as the 11th-ranked pass defense while surrendering 218.3 ypg, more than an 81-yard improvement from 2011. Additionally, Capers' unit ranked No. 11 in the NFL in scoring defense (21.0 ppg).

In 2011, the Packers led the league in INTs (31) for the second time in three seasons (also '09), and tied San Francisco for the most total takeaways (38). Capers' defense was well-represented in the Pro Bowl with Matthews, NT B.J. Raji and CB Charles Woodson all being honored in 2011. It marked the first time since 1967 that the Packers had a defensive lineman, a line-backer and a defensive back earn Pro Bowl recognition in the same season.

In 2010, Capers coordinated a unit that finished No. 2 in the league in scoring defense, allowing just 15.0 points per game. That was the team's best ranking since finishing No. 1 in 1996 (13.1 ppg), and the 24 TDs allowed were the team's fewest since '96 as well (19). The Packers also finished No. 5 in overall defense (309.1 yards per game), which, coupled with the team's No. 2 ranking in 2009, gave the Packers a top-five overall defense in consecutive years for the first time since 1968-69.

That No. 2 ranking in Capers' first season, when he guided the transition to the 3-4 scheme, highlighted one of the biggest statistical turnarounds in franchise history, as the Packers improved from the No. 20 spot in 2008. They also ranked No. 1 against the run in 2009 after a No. 26 ranking in that category before Capers' arrival. That top ranking in rushing defense was a first in franchise history, and the average of 83.3 rushing yards per game set a team record. In '09, the Packers also led the NFL with 40 takeaways and 30 INTs, the first time Green Bay led the league in INTs since 1965.

Under Capers' tutelage, Woodson posted perhaps his finest all-around season in '09 as he was named NFL Defensive Player of the Year by *The Associated Press* and was selected to virtually every All-Pro team. It was the third time in Capers' career as a defensive coordinator that one of his players earned the top defensive honor from *AP*, as Woodson joined Miami DE Jason Taylor (2006) and Pittsburgh CB Rod Woodson (1993). Capers nearly had a fourth protégé win the award in 2010, as Matthews finished runner-up in the voting to Pittsburgh S Troy Polamalu.

Capers was honored with an award of his own in '09 as he was named Coordinator of the Year by *Sporting News* in a vote conducted by 53 current NFL head coaches and league executives.

Capers joined the Packers after one season with the New England Patriots as special assistant – secondary. Prior to that, he had defensive-coordinator responsibilities for two seasons with the Miami Dolphins, holding the titles of special assistant to the head coach (2006) and defensive coordinator (2007). After inheriting a defense that had allowed 317.0 total yards per game (No. 18) in 2005, Capers made an immediate impact as Miami finished fourth in overall defense (289.1 ypg) in '06.

Capers served as the head coach of the expansion Houston Texans for the first five seasons of the franchise's history. He was hired in January 2001, more than a year before Houston's inaugural season in 2002.

From 1999-2000, Capers was the defensive coordinator in Jacksonville, where under his guidance the Jaguars improved from 25th in the NFL in total defense in 1998 to fourth in 1999. Jacksonville also allowed the fewest points (217) in the NFL in '99, and Capers was named NFL Assistant Coach of the Year by *Pro Football Weekly*/PFWA and *USA Today*.

Capers served as a head coach for the first time in his career from 1995-98 with the expansion Carolina Panthers, guiding that team from its origin to the NFC title game in just two seasons. In 1996, Carolina won its last seven games en route to a 12-4 record and the NFC West title. The Panthers defeated the defending Super Bowl champion Dallas Cowboys in the

AT A GLANCE ...

- Joined Packers on Jan. 19, 2009.
- Since Capers took over as defensive coordinator in '09, the Packers rank No. 3 in the NFL in total takeaways (133), No. 1 in interceptions (103), No. 2 in opponent passer rating (73.8) and No. 4 in points allowed per game (19.3).
- Named Coordinator of the Year by Sporting News in 2009 after he helped lead the Packers to a No. 2 overall defensive ranking.
- Has nine years of experience as a head coach in the NFL, serving as the first head coach for two expansion franchises (Carolina, 1995-98; Houston, 2001-05).
- Also served as a defensive coordinator for three other teams, first with the Pittsburgh Steelers (1992-94), then with the Jacksonville Jaguars (1999-2000) and Miami Dolphins (2006-07).
- Won every major Coach of the Year award in 1996 with the Panthers, and he also earned the Pro Football Weekly/PFWA Assistant Coach of the Year award in 1994 with Pittsburgh and 1999 with Jacksonville.
- Began his coaching career by spending 12 seasons at the collegiate level.

COACHING BACKGROUND

Years	College/Pro Team	Position Coached
1972-74	Kent State	
1975-76	Univ. of Hawaii	Defensive Backs
1977	San Jose State	Defensive Backs
1978-79	Univ. of California	Defensive Backs
1980-81	Univ. of Tennessee	
1982-83	Ohio State	Defensive Backs
1984-85	Philadelphia/Baltimore Stars (L	JSFL)Defensive Backs
1986-91	New Orleans Saints	Defensive Backs
1992-94	Pittsburgh Steelers	Defensive Coordinator
1995-98	Carolina Panthers	
1999-2000	Jacksonville Jaguars	Defensive Coordinator
2001-05	Houston Texans	Head Coach
2006	Miami Dolphins Special Asst. 1	to Head Coach/Def. Coord.
2007	Miami Dolphins	Defensive Coordinator
2008	New England Patriots	Special Asst./Secondary
2009-13	Green Bay Packers	Defensive Coordinator

divisional playoffs before falling to the Packers at Lambeau Field in the NFC Championship. Capers was honored with all of the major Coach of the Year awards in '96. including the AP's honor.

Prior to taking over in Carolina, Capers served as a defensive coordinator for the Pittsburgh Steelers from 1992-94, the first time in his coaching career that he ran a defense. His unit ranked third in the NFL in total defense in '93, second in '94, and the Steelers won the AFC Central in '92 and '94.

Capers' first NFL coaching stop came with the New Orleans Saints, where he served as the defensive backs coach for six seasons (1986-91). He helped the Saints earn their first three playoff berths in franchise history, and he worked under head coach Jim Mora, whom he also assisted with the Philadelphia/Baltimore Stars of the USFL from 1984-85 as the Stars won the leadue title both seasons.

Capers began his coaching career by spending 12 seasons at the collegiate level, beginning with a three-year stint as a graduate assistant at Kent State (1972-74). He went on to coach defensive backs at Hawaii (1975-76), San Jose State (1977), California (1978-79), Tennessee (1980-81) and Ohio State (1989-93)

Capers played safety and linebacker for Mount Union College in Alliance, Ohio, from 1968-71, and graduated with a degree in physical education and a minor in psychology. He also earned his master's degree in administration from Kent State. In May 2012, Capers delivered the commencement address at Mount Union and was awarded an honorary doctorate of humane letters.

Capers grew up in Buffalo, Ohio, where he was a star athlete at Meadowbrook High School. He hosted an annual charity golf tournament for 13 years (1995-2007) in the area to raise money for the Southeastern Ohio Regional Medical Center's cardie crebab unit, and for a college scholarship in the name of Dale Dickson, Capers' former high school football coach who died of a heart attack.

Born Aug. 7, 1950, in Cambridge, Ohio, Capers lives in Green Bay with his wife. Karen.





TOM CLEMENTS

FFENSIVE COORDINATOR

17th Season as NFL Coach • Eighth Packers Season

Tom Clements, entering his 21st season in the coaching profession, is in his second year as Green Bay's offensive coordinator.

Now in his 17th overall NFL season, Clements was named to his current position on Feb. 2, 2012, after serving as Green Bay's quarterbacks coach for the previous six seasons (2006-11). Having originally joined the Packers on Jan. 29, 2006, Clements also served as offensive coordinator for Buffalo (2004-05) and QBs coach for Pittsburgh (2001-03), Kansas City (2000) and New Orleans (1997-99).

During his seven seasons in Green Bay, the Packers have ranked in the top 10 in scoring in six of those seasons and in the top 10 in total offense six times. In 2012, Clements coordinated an offense that ranked No. 5 in the NFL in scoring (27.1 ppg), tied for No. 2 in giveaways (16) and No. 3 in red-zone efficiency (68.1 percent). The 16 giveaways were tied for the second fewest in a season in franchise history, and the team's red-zone TD percentage was the best in a season since the statistic began to be recorded in 1995.

In 2012, QB Aaron Rodgers led the NFL in passer rating (108.0) for the second straight season and also ranked No. 1 in TD/INT ratio (4.88) and No. 2 in TD passes (39). He joined 49ers QB Steve Young (1991-94) as the only QBs in NFL history to register a 100-plus passer rating in four consecutive seasons (2009-12).

WR James Jones led the league with a career-high 14 TD catches in 2012, becoming the first Packer to do so since WR Sterling Sharpe (18) in 1994, and Jermichael Finley set a single-season franchise record for tight ends with 61 receptions.

As QBs coach, Clements' extensive tutelage of Rodgers paid dividends, culminating with a 2011 campaign that saw him earn NFL Most Valuable Player honors from *The Associated Press*. Rodgers set an NFL record with a 122.5 passer rating and franchise marks for TD passes (45), passing yards (4,643), completion percentage (68.3), yards per attempt (9.25), TD/INT ratio (7.50) and 300-yard games (eight). Clements helped Rodgers become the first QB in NFL history to register two seasons with 500-plus attempts and seven or fewer INTs (2009 and 2011).

Clements also tutored QB Matt Flynn, a seventh-round choice by the club in 2008, as he set single-game franchise records in the 2011 season finale with 480 passing yards and six TDs (later matched by Rodgers) vs. Detroit. Combined with Rodgers' five TD passes the previous week vs. Chicago, it marked the first time in the history of the NFL that a team had two different QBs each throw five-plus TDs in consecutive games.

Rodgers' first 4,000-yard season in 2008 gave the Packers 4,000-yard passers in consecutive seasons for just the second time in team history, and for the first time in league history those back-to-back 4,000-yard passers were different QBs.

The previous two seasons, in addition to tutoring Rodgers as the backup and heir apparent, Clements oversaw a mini-renaissance of Brett Favre's career. In 2006, Favre reduced his interceptions from a careerhigh 29 the year before to just 18, setting the stage for a near-MVP season in 2007, when he surpassed 4,000 yards passing for the fifth time and led the Packers back to the playoffs.

Before coming to Green Bay, Clements spent two seasons (2004-05) as offensive coordinator for the Buffalo Bills. In 2004, the offense increased its scoring output by 152 points and reduced its number of sacks allowed from 51 to 38. In 2005, RB Willis McGahee became the fifth running back in Bills history to register back-to-back 1,000-yard seasons and QB Kelly Holcomb set a club single-season record with a 67.39 completion percentage.

Prior to joining the Bills, Clements served as Pittsburgh's quarterbacks coach for three seasons (2001-03) under Bill Cowher. In 2002, he helped Tommy Maddox earn the Comeback Player of the Year award from AP.

Clements also worked with Pittsburgh's Kordell Stewart (2001) and Kansas City's Elvis Grbac (2000) during each quarterback's best season, both culminating in Pro Bowl berths. Mike Ditka gave Clements his first NFL coaching job, hiring him to coach the Saints' quarterbacks (1997-99), a group that included Jake Delhomme and Kerry Collins.

AT A GLANCE ...

- Joined Packers on Jan. 29, 2006. Promoted to offensive coordinator on Feb. 2, 2012.
- Possesses 20 years of coaching experience, including three seasons as an NFL offensive coordinator.
- Has been instrumental in the development of QB Aaron Rodgers, who ranks No. 1 in NFL history with a 104.9 career passer rating and earned NFL Most Valuable Player honors in 2011.
- Prior to Green Bay, spent 10 seasons coaching quarterbacks under some of the game's most successful coaches, including Bill Cowher, Mike Ditka and Lou Holtz.
- Played 12 years in the Canadian Football League at quarterback and was a seven-time divisional all-star and two-time Grey Cup champion; was inducted into the CFL Hall of Fame in 1994.
- An All-American at Notre Dame in 1974, he finished fourth in Heisman Trophy balloting that year.

COACHING BACKGROUND

Years	College/Pro Team	Position Coached
1992-94	Notre Dame	Quarterbacks
1995	Notre Dame	Wide Receivers/Asst. Head Coach
1997-99	New Orleans Saints	Quarterbacks
2000	Kansas City Chiefs	Quarterbacks
2001-03	Pittsburgh Steelers	Quarterbacks
2004-05	Buffalo Bills	Offensive Coordinator
2006-11	Green Bay Packers	Quarterbacks
2012-13	Green Bay Packers	Offensive Coordinator

Prior to his post with the Saints, Clements served under Lou Holtz as quarterbacks coach (1992-94) and wide receivers/assistant head coach (1995) at his alma mater, Notre Dame. While with the Fighting Irish, Clements coached eventual 1993 NFL Rookie of the Year QB Rick Mirer, and WR Derrick Mayes, the Packers' second-round draft pick in 1996. In addition, he tutored QB Ron Powlus, Notre Dame's career passing leader in attempts, completions, yardage and touchdowns at the time of his graduation.

Inducted into the Canadian Football League's Hall of Fame in 1994, Clements played QB for Ottawa (1975-78), Saskatchewan/Hamilton (1979), Hamilton (1981-82) and Winnipeg (1983-87) during a 12-year career in the CFL. Selected seven times as a divisional All-Star, Clements guided two teams, Ottawa (1976) and Winnipeg (1984), to Grey Cup championships, earning the Outstanding Offensive Player award in each game. The league's Rookie of the Year in 1975 and Most Valuable Player in 1987, Clements completed 2,807 of 4,657 passes (60.3 percent) for 39,041 yards and 252 touchdowns during his CFL career.

Clements also spent one season, 1980, as a quarterback for Marv Levy's Kansas City Chiefs.

A three-year starter at Notre Dame (1972-74) under Ara Parseghian, Clements led the Irish to a 29-5 record, including an unblemished national championship season in 1973. An All-American in 1974, he finished fourth in Heisman Trophy balloting when Archie Griffin earned the award. Clements received his degree in economics from Notre Dame in 1975.

A licensed attorney, Clements worked from 1988-92 for Bell, Boyd & Lloyd (now known as K&L Gates), a Chicago-based law firm. He pursued his law degree during his playing career, graduating magna cum laude from Notre Dame's School of Law in 1986. In 1994, while on the Notre Dame coaching staff, Clements was an adjunct associate professor of law at the university's law school, where he taught "Sports and the Law."

Clements was born June 18, 1953, in McKees Rocks, Pa. He and his wife, Kathe, live in Green Bay. The couple has two grown children: daughter, Stevie, and son, Tom.

JETERANS





MARK LOVAT

STRENGTH AND CONDITIONING COORDINATOR

15th NFL Season • 15th Packers Season

Mark Lovat is now in his 15th year with the Packers and his fourth as the club's strength and conditioning coordinator. Promoted to his current position on Feb. 15, 2010, Lovat swapped roles with Dave Redding, for whom Lovat served as an assistant in 2009.

Joining the team full-time on Jan. 25, 1999, Lovat worked under three Green Bay strength and conditioning coordinators — Barry Rubin (1999-2005), Rock Gullickson (2006-08) and Redding, who retired following the 2010 season. Lovat also previously served two summer internships in the club's weight room.

Lovat (luh-VOTT) was named the NFL Strength Coach of the Year for his work in 2011 by the Professional Football Strength and Conditioning Coaches Society, an award based on a vote of his peers in the field. Lovat became the third Green Bay strength coach to win the prestigious honor, joining Kent Johnston (1997) and Gullickson (2007).

In 2010, Lovat was honored by the Professional Football Strength and Conditioning Coaches Society with the Super Bowl Achievement Award.

An accomplished athlete himself, Lovat earned a Division I baseball scholarship to Butler University in Indianapolis, starting three seasons at shortstop and second base for the Bulldogs. He also received the Helen Tewksbury Award for academic and athletic leadership and the Mental Attitude Award during the course of his playing career.

After graduating cum laude and with high honors from Butler in 1992 with a B.A. degree in Spanish and international studies, Lovat spent four years at Lake Havasu City (Ariz.) High School, teaching Spanish as well as coaching football and baseball.

The son of former Green Bay offensive line coach Tom Lovat (1980, 1992-98), Lovat is a member of the National Strength and Conditioning Association (NSCA). He became a certified strength and conditioning specialist (CSCS) in April 2000 and was nominated in 2004 by the association for the Sports Medicine/Rehabilitation Specialist of the Year Award for his work

AT A GLANCE ...

- Promoted to strength and conditioning coordinator on Feb. 15, 2010, and is now in his 15th year of service with the Packers.
- Was named the NFL Strength Coach of the Year for his work in 2011 by the Professional Football Strength and Conditioning Coaches Society, an award based on a vote of his peers in the field.
- In 2005, earned his master's degree in exercise science and performance enhancement.
- Played baseball at Butler University, starting three seasons at shortstop and second base.

COACHING BACKGROUND

Years	College/Pro Team	Position Coached
1999-2009	Green Bay Packers	Assistant Strength &
		Conditioning
2010-13	Green Bay Packers	Strength & Conditioning
		Coordinator

in the successful rehabilitation of injuries to Packers tackles Chad Clifton and Mark Tauscher.

In 2005, Lovat completed his master's degree in exercise science and performance enhancement from California University of Pennsylvania. He also has earned certifications as a performance-enhancement specialist (PES) and as a corrective-exercise specialist (CES) from the National Academy of Sports Medicine (NASM). Additionally, in 2002 he achieved a Level 1 certification through USA Weightlifting, the governing body of the U.S. Olympic weightlifting team.

Lovat is certified in the Functional Movement Screen (FMS) and completed a human-movement science course as part of his continuing education. He also is a representative for Forge Strength Systems, a strength equipment company founded by Johnston, former Packers, Seahawks, Browns and current San Diego Chargers strength and conditioning coach.

Born Oct. 9, 1969, in Pocatello, Idaho, Lovat is single and lives in Green Bay. He enjoys music and travel in his spare time.



NAMES ON THE FACADE

The names gracing the east and west facades, one of the more awe-inspiring features of Lambeau Field's bowl, are often misidentified as the Green Bay "Ring of Fame" or "Ring of Honor."

It's an honest mistake. Most franchises induct former players, coaches and contributors into an exclusive club, usually called a Ring of Honor and containing on average 15-20 individuals. In Green Bay, though, the equivalent to that group is the Packers Hall of Fame, which inducted three more members this summer (Emil Fischer, Kabeer Gbaja-Biamila and Chris Jacke).

Actually, the 21 names at Lambeau Field list the franchise's Pro Football Hall of Famers. The names are in no particular order. In spring 2003, the Packers added James Lofton's name to the far right of the west side, which also displays (left to right) Forrest Gregg, Mike Michalske, Willie Wood, Jim Ringo, Herb Adderley, Clarke Hinkle and Robert (Cal) Hubbard. The East side lists (left to right) Henry Jordan, Tony Canadeo, Don Hutson, E.L. (Curly) Lambeau, Johnny (Blood) McNally, Arnie Herber, Vince Lombardi, Willie Davis, Ray Nitschke, Bart Starr, Jim Taylor and Paul Hornung. In 2006, the team unveiled its 21st legendary name, Reggie White. This year, the team will be adding newly inducted LB Dave Robinson, who was voted in by the Hall of Fame's Seniors Committee in February 2013, the 22nd name to be recognized.

And unlike most other stadiums that display names on their facade, most of the Packers' individuals (14) actually played/coached on the field in front of them.

The bowl also lists the years of the Packers' NFL-record 13 world championships and, since 2003, the team's five retired numbers. Plus, in 2006, the Packers honored the architect of the Super Bowl XXXI champions, former Executive Vice President and General Manager Ron Wolf, adding the retired executive's name to the northeast corner.





SHAWN SLOCUM

SPECIAL TEAMS COORDINATOR

Eighth NFL Season • Eighth Packers Season

Entering his eighth year in the NFL, Shawn Slocum begins his fifth season as the Green Bay Packers' special teams coordinator in 2013 after joining the club in 2006 as assistant special teams coach. Elevated to his current position by Head Coach Mike McCarthy on Feb. 3, 2009, following the retirement of Mike Stock, Slocum brings a total of 22 years of coaching experience to his post, the first 15 at the college level.

Having originally joined the Packers on Feb. 6, 2006, Slocum's background in the college ranks has proven valuable in working with young players at the pro level.

The 2012 season was one that saw the Packers get contributions from all areas of their special teams as the team ranked No. 12 overall in the Dallas Morning News' annual postseason rankings, the club's highest finish since 2007 (No. 7), and a year after ranking No. 13 in 2011.

finish since 2007 (No. 7), and a year after ranking No. 13 in 2011.

Last season, Slocum helped guide WR Randall Cobb to a franchiserecord 2,342 combined net yards to rank first in the NFL. Additionally,
when Cobb returned a fourth-quarter punt 75 yards for a touchdown in
the season opener, he became the only player in NFL history to score on
a kick return in Week 1 each of his first two seasons.

Third-year P Tim Masthay continued his ascension under Slocum in 2012, matching the team record for most punts placed inside the 20 (since 1976) with 30, and for the third consecutive season he set a new team record for net punting average (38.93). Last season, Masthay also qualified in the franchise record books for career gross punting average (min. 150 punts), ranking first in team history with a 44.2-yard average over his first three seasons.

The 2012 season saw K Mason Crosby surpass the 100-point mark for the sixth straight season, joining K Ryan Longwell as the only players in team history with six or more 100-point seasons. Additionally, his 112 points brought his career total to 762, ranking him fourth in team history while setting an NFL record for the most points scored by a player in his first six seasons in the league.

In Cobb's rookie season of 2011, Slocum helped guide him to a No. 2 ranking in the NFL in kickoff return average (27.7) on his way to being named a Pro Bowl alternate and to the All-Rookie Team by *Pro Football Weekly* PFWA.

The 2011 season also saw Crosby set a new career high for field-goal percentage (85.7 percent, 24 of 28) as he finished No. 4 in the NFL among kickers with 140 points. Additionally, his streak of 23 consecutive field goals made (Week 13, 2010 - Week 12, 2011) set a team record, topping Chris Jacke's mark of 17 straight in 1993.

In his second season in 2011, Masthay established a new franchise record for gross punting average (45.6) while becoming the first punter in franchise history to land four punts inside the 20-yard line in consecutive games. He accomplished the feat at Detroit and at the N.Y. Giants in Weeks 12-13, earning NFC Special Teams Player of the Week for his performance against the Giants.

In 2010, Slocum guided first-year man Masthay to a 37.6-yard net average, which matched the best mark by a Packers punter to that point since 1976 (Jon Ryan, 2007). In 2009, Slocum's first year as coordinator, LB Desmond Bishop, S Derrick Martin and TE Spencer Havner each recorded 20-plus tackles on special teams, the first Green Bay trio to accomplish that feat since 1984.

In his three seasons as Green Bay's special teams assistant, Slocum helped tutor CB Will Blackmon as he tied the franchise record with three punt returns for touchdowns, accomplishing that feat over a two-year span (2007-08). Along with his special teams duties, Slocum also previously assisted Winston Moss in coaching the linebackers.

Slocum (SLOW-kumm) joined the Packers from the University of Mississippi, where he served one year as assistant head coach and linebackers coach. Under Slocum's tutelage, LB Patrick Willis garnered first-team All-America honors from College-botballNews.com and *The Associated Press* as a junior and was a semifinalist for the Chuck Bednarik Award, given annually to the nation's outstanding defensive player. One year later, Willis was drafted in the first round by the San Francisco 49ers.

Prior to Ole Miss, Slocum took a two-year hiatus from coaching, as owner and president of Slocum Development Group, Inc., a custom home-building and commercial-development company in Texas.

Slocum was the special teams coordinator and secondary coach at Texas A&M (2000-02) in his third stint with the Aggies. Slocum's units contributed to a team that appeared in two bowl games during that time.

AT A GLANCE ...

- Joined Packers on Feb. 6, 2006, as assistant special teams coach.
 Was promoted to special teams coordinator on Feb. 3, 2009.
- In 2012, helped guide WR Randall Cobb to a franchise-record 2,342 combined net yards (No. 1 in the NFL), P Tim Masthay to a new team record in net punting average (38.9), and K Mason Crosby to his sixth straight 100-point season, joining K Ryan Longwell as the only players in franchise history with six or more 100-point seasons.
- Possesses 22 years of coaching experience, the first 15 at the college level.
- Played linebacker at Texas A&M.
- Holder of a B.S. degree in construction management, Slocum took a two-year coaching hiatus to run Slocum Development Group, a custom home-building and commercial-development company.

COACHING BACKGROUND

Years	College/Pro Team Position Coached
1989	Texas A&MVolunteer Assistant
1990	Univ. of PittsburghGraduate Assistant – Defense
1991-93	Texas A&M Special Teams/Tight Ends
1994-97	Texas A&MSpecial Teams/Linebackers
1998-99	Southern California Special Teams Coordinator/
	Linebackers
2000-02	Texas A&MSpecial Teams Coordinator/Secondary
2005	Univ. of MississippiAsst. Head Coach/Linebackers
2006-08	Green Bay Packers Assistant Special Teams
2009-13	Green Bay PackersSpecial Teams Coordinator

Before returning to his alma mater, Slocum spent two seasons (1998-99) at the University of Southern California as the special teams coordinator and linebackers coach. During his tenure, Slocum worked with future NFL players Chris Claiborne, David Gibson, Marcus Steele and Zeke Moreno. In 1998, Claiborne earned both All-America recognition and the Butkus Award as the nation's top linebacker in leading the Trojans to the Sun Bowl.

Earlier, Slocum spent seven seasons at Texas A&M (1991-97), and assisted the Aggies to five bowl games, including four Cotton Bowl appearances. During that seven-year term, in which the school was 94-28-2, he coached 14 players who went on to play in the NFL. The 94 wins were sixth in the country and marked the most wins by any Texas Division I school in any decade.

While at Texas A&M as special teams and tight ends coach (1991-93), he helped the Aggies to three straight Southwest Conference championships. The following year, he transitioned from coaching tight ends to linebackers while maintaining his special teams responsibilities. In that role (1994-97), he recruited and coached All-American LB, Lombardi Award winner and future Dallas Cowboy Dat Nguyen.

On special teams, Slocum helped mold eventual Pro Bowl P Shane Lechler, a two-time All-American and three-time All-Big 12 selection in college. Along with numerous school and conference records, Lechler finished his A&M career with NCAA marks for career punting average (44.7) and career games averaging at least 40 yards (37).

Slocum began his coaching career as a volunteer assistant at Texas A&M in 1989. He moved on to the University of Pittsburgh the following season (1990) as a graduate-assistant defensive coach, serving on a Paul Hackett staff that included McCarthy, then a graduate assistant helping with the Panthers' quarterbacks.

A linebacker in college, Slocum earned one letter from Texas A&M in 1984 and was a member of the 12th Man kickoff squad from 1983-84. He earned a B.S. degree in construction management from the school in 1988.

Born Feb. 21, 1965, in Bryan, Texas, Slocum is married to the former Michelle Biehl. He has four children: daughters Tayler, 20, who will be a junior at Texas A&M in the fall, Jordyn, 18, who will be a freshman at Texas A&M in the fall, and Haley, 15, and son Jaxon, 10. His father, R.C., the winningest head coach in Texas A&M history, guided the program for 14 years (1989-2002) and was inducted into the College Football Hall of Fame in 2012. In his spare time, Slocum enjoys golfing, hunting, fishing and spending time with his family.

/ETERANS





EDGAR BENNETT

WIDE RECEIVERS

Ninth Season as NFL Coach • 13th Packers Season

Edgar Bennett begins his 21st NFL season in 2013, his 19th in Green Bay and his third as the Packers' wide receivers coach after six seasons as running backs coach.

Warned to his newest position on Feb. 25, 2011, by Head Coach Mike McCarthy, Bennett or originally became a position coach on Jan. 28, 2005, for the running backs. He was re-named to that post on Jan. 17, 2006, for McCarthy's first season at the helm. He continues his "third" Green Bay tour after initially rejoining the club to head player development (2001-04), and after a tenure as one of the most productive running backs in Green Bay history (1992-96).

Following the record-setting season turned in by the wide-receiver group during his first year as its leader in 2011, Bennett's charges overcame injuries and lineup shuffling to have another resoundingly productive season in 2012. In addition to seeing front-man Greg Jennings miss eight full games and parts of others with a groin/abdomen injury, the group also lost Jordy Nelson to a hamstring strain that held him out of four games and most of two more.

In the absence of Jennings and Nelson, James Jones and Randall Cobb ascended to the forefront of the team's passing attack. Jones put it all together under Bennett's direction in 2012, posting new career highs with 64 catches, 734 yards and an NFL-leading 14 touchdowns, becoming the first Packer to lead the league in receiving TDs since Sterling Sharpe (18) in 1994. A uniquely versatile threat, Cobb emerged as the team's leading receiver in just his second season, catching a team-best 80 passes for 954 yards and eight touchdowns. He matched his receiving productivity with his prowess as a returner to set the franchise's single-season all-purpose yardage record, posting a combined 2,342 total yards, while also becoming the first player in NFL history to have 900-plus receiving yards and 900-plus kickoff return yards in the same season.

Under his watch, the group posted one of the most productive seasons in franchise history in 2011, setting new team records and finishing first in the NFL among receiving corps in yards (3,667), yards per game (229.2) and touchdowns (38). The touchdown total was the second highest in league history by a receiver group and all five players at the position posted 25 or more catches for the first time in franchise annals.

On an individual level in 2011, Bennett helped guide Jennings to his second consecutive Pro Bowl berth during a season that saw the sixth-year pro on pace for several career highs before a knee injury kept him out of the final three regular-season games. Additionally, he was instrumental in the development and emergence of Nelson, who in his fourth season posted new career highs in every major statistical category and was named an alternate for the Pro Bowl. Nelson led the team with 68 catches for 1,263 yards and an impressive 15 touchdowns, the third most in team history.

In what is a true testament to the intense emphasis on ball security that marked Bennett's career as a player and now as a coach, the receiver group has not committed a turnover in either 2011 or 2012, despite a combined 489 touches on offense.

Prior to becoming wide receivers coach, Bennett oversaw the development of several key running backs in Green Bay's stable from 2005-10.

James Starks was a sixth-round draft pick in 2010 who missed all of training camp and the first 11 games of his rookie season recovering from a hamstring injury – this after missing his senior season in college following shoulder surgery. But when Starks was healthy, Bennett got him ready to go. He rushed for 73 yards in his NFL debut vs. San Francisco (Dec. 5) and added a franchise rookie playoff-record 123 yards in the NFC Wild Card game at Philadelphia (Jan. 9).

Starks was needed during the team's stretch run because of a seasonending ankle injury to Ryan Grant in Week 1, who became just the third
running back in team history to eclipse 1,200 yards in back-to-back seasons in 2008-09. Grant rapidly progressed in 2007, his first season with
the Packers, after coming to the team in a trade at the end of training camp.
Quickly brought up to speed under Bennett's tutelage, Grant emerged from
a backfield-by-committee to become the starter at midseason, went on to
rush for 956 yards (including five 100-yard performances), and then set
Green Bay postseason records with 201 yards and three touchdowns in a
playoff victory over Seattle.

In 2006, Bennett oversaw the strong recovery from a torn quadriceps tendon by Ahman Green, whose sixth 1,000-yard season set a franchise record.

In his first season as a full-time coach in 2005, Bennett saw the team start five halfbacks and feature six after season-ending injuries claimed Green and Naieh Davenport (ankle).

AT A GLANCE ...

- First joined the Packers on April 10, 2001, to head the player development department; promoted to running backs coach on Jan. 28, 2005, and re-named to the position by Mike Mc-Carthy on Jan. 17, 2006; named to new post as wide receivers coach on Feb. 25, 2011.
- Enjoyed an outstanding first season as the team's receivers coach in 2011, tutoring a group that set franchise records for yards (3,667), yards per game (229.2) and touchdowns (38), while seeing all five players at the position collect at least 25 catches, a franchise first.
- The Packers' fourth-round selection in the 1992 NFL Draft, is the 10th-ranked rusher in Packers history, with 3,353 yards over his five seasons (1992-96). In 1995, he became only the fifth player in team annals to rush for 1,000 yards in a season (1,067) and the first since Terdell Middleton in 1978.
- Continues to hold the club single-season record for receptions by a running back with 78, set in 1994.
- Was inducted into both the Green Bay Packers and Florida State athletic halls of fame in 2005.
- In 2003, created the Edgar Bennett Celebrity Bowl-A-Thon, an event that brings together Packers players, coaches and staff to raise funds for charity.

COACHING BACKGROUND

ı	Years	College/Pro Team	Position Coached
ı	2005-10	Green Bay Packers	Running Backs
	2011-13	Green Bay Packers	Wide Receivers

Faced with steep adversity, Bennett took Samkon Gado, a non-drafted player fresh off the practice squad, and guided him to the second-most productive season by a rookle running back in franchise history. Gado, who had started only two games at Liberty University, ran for 582 yards, including three 100-yard games.

Initially joining the club as its director of player development April 10, 2001, Bennett spent four years helping players become acclimated to their roles as Green Bay Packers, both on and off the field, especially in terms of their expected contributions to their teammates, the community and team chemistry. Bennett's efforts in this area were recognized in 2003 as the Packers' player development department was named the best in the NFC.

Green Bay's fourth-round draft selection in 1992, Bennett is the 10th-ranked rusher in Packers history. The former Florida State athlete gained 3,353 yards over his five seasons in green and gold (1992-96). In 1995, he became only the fifth player in team annals to rush for 1,000 yards in a season (1,067) and the first since Terdell Middleton in 1978. He also continues to hold the club single-season record for receptions by a running back with 78, set in 1994. His accomplishments were appropriately honored in 2005 upon his induction into the Green Bay Packers Hall of Fame.

After a torn Achilles' heel suffered in the Packers' 1997 preseason opener ended his season, a successfully rehabbed Bennett signed with Chicago as an unrestricted free agent in 1998 and led the Bears in rushing that season with 611 yards. After one more season with Chicago, Bennett retired from football in 2000.

A four-year starter at fullback for Florida State (1987, 1989-91), Bennett holds a bachelor's degree in social science, with a primary emphasis in political science and a secondary emphasis in sociology. Previously, he was a first-team all-state back at Robert E. Lee High School in Jacksonville, where he played with former Packers safety LeRoy Butler, who later also would be his teammate at FSU and in Green Bay. Bennett was inducted into the Florida State Athletic Hall of Fame in 2005.

Bennett and his wife, Mindy, have a son, Edgar IV, and a daughter, Elyse Morgan, and live in Green Bay. In 2003, he created the Edgar Bennett Celebrity Bowl-A-Thon, an event that brings together Packers players, coaches and staff. In recent years, the event has supported Families of Children with Cancer, a foundation that gives financial and social support to local families whose children are receiving treatments for cancer or bone marrow failure. In its initial year, the Bowl-A-Thon supported the March of Dimes. In May 2006, Bennett received the Nice Guy Award at the Doug Jirschele Sports Awards Banquet in Clintonville, Wis.





JAMES CAMPEN

WATER TO SELECT THE PARTY OF TH

James Campen begins his 10th campaign as a Packers coach, his 15th overall with the organization.

Promoted to offensive line coach on Jan. 15, 2007, by Head Coach Mike McCarthy, Campen moved up from his position as assistant offensive line coach in McCarthy's first season at the helm. Prior to that, Campen filled the role of assistant offensive line/quality control coach for two seasons.

In all six of Campen's seasons in his current position, the Packers have finished in the top 10 in the league in scoring. Campen has had at least one of his linemen selected to the Pro Bowl each of the last three seasons, the first time since 1967-69 that the Packers had a different lineman honored in three straight seasons.

In 2012, C Jeff Saturday and G Josh Sitton were both selected to the Pro Bowl, the first time since 2003 that the team had two offensive linemen honored. Sitton became the first Green Bay guard to be honored since Marco Rivera in 2004.

Campen's line helped the Packers rank No. 5 in the NFL in scoring (27.1) and tied for No. 2 in fewest giveaways (16) last season. QB Aaron Rodgers led the league in passer rating (108.0) and TD/ INT ratio (4.88) and ranked No. 2 in TD passes (39). With injuries at running back, the Packers had seven different players rush for at least 125 yards on the season, which was tied for the most (1944) in franchise history.

In 2011, the line helped the offense set franchise records for points (560), also the second most in NFL history; total net yards (6,482); total net passing yards (4,924); and fewest giveaways (14). Rodgers was named the NFL Most Valuable Player by *The Associated Press* after setting an NFL single-season record for passer rating (122.5) and team marks for TD passes (45), passing yards (4,643) and completion percentage (68.3).

Under Campen's guidance, veteran C Scott Wells earned Pro Bowl recognition in 2011 for the first time in his career as he became the first Green Bay center to be honored since Mike Flanagan in 2003, while Sitton was named a Pro Bowl alternate for the second straight season. Campen also tutored second-year T Marshall Newhouse, who started 13 games (10 at LT, three at RT).

In 2010, Bryan Bulaga started the final 12 regular-season games and all four postseason contests at RT after veteran Mark Tauscher sustained a season-ending shoulder injury in Week 4. Bulaga was selected to the All-Rookie team by *Pro Football Week-ly/PFWA*. Veteran T Chad Clifton earned Pro Bowl recognition for the second time in his career, while Sitton was named the 2010 Offensive Lineman of the Year by the NFL Alumni Association.

In 2009, Sitton started every game at RG in just his second season in the league, while rookie T.J. Lang played three different positions and started games at both tackle spots when needed. Even though injuries contributed to the Packers utilizing six different starting combinations along the line in '09, RB Ryan Grant posted career highs in rushing yards (1,253) and touchdowns (11), and Rodgers was sacked just 10 times over the final seven games.

In the first two years at his current post, Campen worked handson in the development of three linemen – Daryn Colledge, Jason Spitz and Tony Moll – who started a combined 103 games from 2006-08. In 2007, the unit allowed only 19 sacks all season, and Clifton earned his first Pro Bowl appearance.

Campen (KAMP-en) made the transition from assistant offensive line coach smoothly, having worked extensively with Colledge, Spitz and Moll when all three were rookie draft choices in 2006. Alongside Joe Philbin, Campen helped teach the zone-blocking scheme to the youngsters and the veterans.

In 2005, Campen made his mark tutoring young linemen as Wells, then in just his second year, filled in at center for an injured Flanagan on several occasions and for eight games at guard after coaches altered the lineup. He also helped Clifton be named an alternate for the Pro Bowl, while seventh-round draft pick Wil-

AT A GLANCE ...

 Joined Packers on Feb. 27, 2004, as assistant offensive line/ quality control; promoted by Mike McCarthy to assistant offensive line coach on Jan. 17, 2006, and to offensive line coach on Jan. 15, 2007.

10th Season as NFL Coach • 10th Packers Season

- Has had at least one of his linemen selected to the Pro Bowl in 2010-12, the first time since 1967-69 that the Packers had a different lineman honored in three straight seasons.
- In all six of his seasons as offensive line coach, the Packers have finished in the top 10 in the NFL in scoring.
- Played in 61 games with the Packers, including 42 starts. Was the center for QB Brett Favre's first start (Sept. 27, 1992).
- Selected as a team captain at every level of football.

COACHING BACKGROUND

Years	College/Pro Team	Position Coached
2004-05	Green Bay Packers.	Assistant Offensive Line/
		Quality Control
2006	Green Bay Packers.	Assistant Offensive Line
2007-13	Green Bay Packers.	Offensive Line

liam Whitticker started 14 games at guard and became the team's lowest-drafted rookie to start the season opener since 1972.

Campen's direction in 2004 helped the line set a team record for fewest sacks allowed (14) and block for a 1,000-yard rusher for a sixth consecutive season, a franchise record. Rivera became the first Green Bay offensive lineman in 33 years to make three straight Pro Bowl appearances.

Formerly a player with the Packers, Campen was a Plan B free agency addition from the New Orleans Saints in 1989. He played in 15 games for Green Bay that season, then took over as the starter at center in 1990, starting all 16 games and grading out as the most consistent member of the offensive line. Campen went on to play in 13 games in both 1991 and '92.

Green Bay's starting center on Sept. 27, 1992, vs. Pittsburgh, Campen literally launched Brett Favre's 285-game starting streak, an NFL record among QBs. His playing career came to an end in 1993 when he suffered a torn hamstring in Week 4 at Dallas and later underwent season-ending surgery. Campen played in 61 games overall with the Packers, making 42 of 48 starts from 1990-92.

Campen broke into the NFL by talking his way into a free-agent contract with the Saints in 1986 after going undrafted. Waived during training camp, he made the New Orleans roster in 1987 on his second try and started three games for the Saints.

A two-year starter at Tulane (1984-85), Campen received the school's Dr. Eamon Kelley Award as a senior, honoring the top student-athlete in the class who bettered the campus and community. He was the first football player to serve as a resident advisor in the dormitory. Campen earlier had begun his collegiate career at Sacramento (Calif.) City Junior College (1982-83).

Campen began his coaching career as defensive coordinator at his prep alma mater, Ponderosa High School in Shingle Springs, Calif. After four seasons, he was named head coach and went 29-20-1 over the next five years, competing in the Sierra Valley Conference, one of the most competitive high school leagues in the state. As a Ponderosa student-athlete, he earned two letters in football and three in wrestling.

Possessor of a B.A. degree in social science with an emphasis in criminal justice, Campen served as a reserve deputy sheriff in New Orleans and volunteered with the Green Bay Police Department in a similar capacity while a Packers player.

Campen was born June 11, 1964, in Sacramento, Calif. He and his family make their home in Suamico, Wis. Campen also takes time to be involved in the community, giving talks to local groups.





JERRY FONTENOT

TIGHT ENDS

Eighth Season as NFL Coach • Eighth Packers Season

Jerry Fontenot begins his eighth season with the Packers and his second as tight ends coach in 2013. He was moved to his new post on Feb. 13, 2012, as part of a staff shuffling on the offensive side of the ball that followed the departure of former offensive coordinator Joe Philbin, who was named head coach of the Miami Dolohins.

The tight ends assignment was another in the line of many that have highlighted the early portion of Fontenot's coaching career, one that started with an internship in the summer of 2006.

Upon assuming the title of tight ends coach, Fontenot was entrusted with several new responsibilities, one of which was overseeing the continued development of talented TE Jermichael Finley. In 2012, Finley started a career-high 14 games on his way to setting the franchise record for receptions by a tight end with 61, also finishing with 667 yards and two touchdowns. The fifth-year pro was particularly productive down the stretch, ranking No. 3 in the NFL among tight ends with 396 receiving vards over the final seven games of the season.

with 396 receiving yards over the final seven games of the season. Additionally, No. 2 tight end Tom Crabtree evolved as a target in the passing game, finishing with career highs in every major statistical receiving category. During the season, Crabtree scored touchdowns spanning 48 and 72 yards, becoming the first Green Bay tight end since the 1970 AFL-NFL merger to have two TD catches of 45-plus yards in the same season.

Before being assigned to the tight ends, Fontenot received his first position-group appointment on Feb. 25, 2011, when Head Coach Mike McCarthy placed him in command of the team's running backs.

In what was a prolific offensive season that saw the Packers score the second-most points in NFL history (560), the running backs played a key role in providing a balance to what was the most productive yardage offense in franchise annals (6,482 yards). Primary contributions from the backfield came from veteran running back Ryan Grant and second-year man James Starks, who became the first pair of Green Bay backs to eclipse the 550-yard mark in the same season since Edgar Bennett and Dorsey Levens did so in 1996.

Grant returned from a season-ending ankle injury that shelved him for almost all of 2010 and hit his stride as the season wore on, particularly in the last four games, when he carried 42 times for 243 yards (5.8 avg.) and two TDs. Starks started strong on the heels of what was a productive 2010 postseason, posting 503 yards on 109 carries (4.6 avg.) in the first nine games.

Fontenot (FON-tin-oh) also helped guide the success of John Kuhn, the veteran fullback who was voted to start the Pro Bowl for the NFC at season's end, the first time he'd been named to the all-star team. Additionally, Kuhn earned second-team All-Pro honors from *The Associated Press* and led the team's backs with six total touchdowns (four rushing, two receiving), becoming the first Packer to score both a rushing and receiving TD in four consecutive seasons since Ahman Green did so from 2001-04.

Fontenot originally joined the Packers in the summer of 2006 as a coaching intern and remained with the team that season as an offensive assistant, working with the offensive line. He was promoted to assistant offensive line coach by McCarthy on Jan. 15, 2007, and spent the next four seasons in that role.

During his five seasons working with the offensive line, Fontenot contributed to the development of several linemen. In 2010, veteran LT Chad Clifton earned Pro Bowl recognition for the second time in his career as he started all 16 contests. Rookie Bryan Bulaga started 12 games at RT after veteran Mark Tauscher was lost for the season due to a shoulder injury, and went on to earn All-Rookie honors from Pro Football WeeklyPFWA. RG Josh Sitton was named the 2010 Offensive Lineman of the Year by the NFL Alumni Association and was selected as a Pro Bowl alternate.

In 2009, Sitton started every game at RG in just his second season, while rookie T.J. Lang played three different positions at times and started games at both tackle spots when needed. From 2006-08, the '06 draft trio of Daryn Colledge, Jason Spitz and Tony Moll combined for 103 starts.

A starting center for the New Orleans Saints during McCarthy's fiveyear tenure there as offensive coordinator, Fontenot made an indelible impression on McCarthy with his leadership, intelligence, and the respect he commanded in the locker room, qualities he displayed in

AT A GLANCE ...

- Began his tenure in Green Bay as a coaching intern in the summer of 2006 and remained with the team throughout the season to assist with the offensive line; elevated to full-time status as assistant offensive line coach on Jan. 15, 2007; promoted again to running backs coach on Feb. 25, 2011; named tight ends coach on Feb. 13, 2012.
- Oversaw the continued development of TE Jermichael Finley in 2012, helping the fifth-year pro set a new franchise record for receptions by a tight end (61).
- Enjoyed a successful first season in charge of the running back group in 2011, helping Ryan Grant and James Starks become the first pair of Packers backs to each rush for more than 550 yards since 1996, while also seeing FB John Kuhn earn his first bid to the Pro Bowl.
- A longtime center, played 239 NFL games with the Bears, Saints and Bengals from 1989-2004, proving to be extremely durable as a player. Originally a third-round draft choice by Chicago in 1989, began a starting streak of 106 games in 1991, then authored a streak of 80 straight starts from 1999-2003.
- Started at center during Mike McCarthy's five years as New Orleans offensive coordinator (2000-04).
- Played every position on the offensive line at Texas A&M, twice earning honorable mention All-American.

COACHING BACKGROUND

Years	College/Pro Team	Position Coached
2006	Green Bay Packers	Offensive Assistant
2007-10	Green Bay Packers	Assistant Offensive Line
2011	Green Bay Packers	Running Backs
2012-13	Green Bay Packers	Tight Ends

his first foray into coaching.

Not far removed from his playing days, which concluded after 16 seasons in 2004, Fontenot quickly showed he could relate well to players, prompting McCarthy to retain Fontenot in a full-time capacity in 2007 with the promotion of Philibin to offensive coordinator and James Campen to offensive line coach.

A longtime center, Fontenot played 239 NFL games with the Bears, Saints and Bengals from 1989 through 2004, proving to be extremely durable as a player. Originally a third-round draft choice by Chicago in 1989, Fontenot began a starting streak of 106 games in 1991 with the Bears that continued through his first one-plus seasons with the Saints, whom he joined in 1997 as an unrestricted free agent.

That streak ended with a season-ending knee injury in October 1998. Returning at the start of the 1999 season, Fontenot then started 80 consecutive games for the Saints through the end of the 2003 season before finishing his career with the Bengals in 2004. Fontenot was named a *USA Today* All-Joe Team selection in 2002 for his excellence without fanfare and his enduring leadership qualities.

In all, Fontenot played on four playoff teams, three with the Bears (1990, '91, '94) and one with the Saints (2000). He spent his first year out of football in 2005 working in broadcasting in the Chicago area, handling various football assignments with both WGN and ESPN, before deciding to give coaching a try, which he feels provides more fuel for his passion for the game.

A standout at Texas Á&M and a sociology major, Fontenot played every position on the offensive line in college and helped lead the Aggies to three consecutive Southwest Conference titles from 1985-87. He earned all-conference honors three times and was an honorable mention All-American as a junior and senior.

Born Nov. 21, 1966, in Lafayette, La., Fontenot was a four-sport star at Lafayette High School, earning all-state honors twice in football, finishing as state runner-up twice in the discus, and winning a state championship in baseball.

He and his wife, Stephanie, have three daughters – Gabrielle, Madeleine and Camille.





KEVIN GREENE

OUTSIDE LINEBACKERS

Fifth Season as NFL Coach • Fifth Packers Season

Kevin Greene enters his fifth season with the Packers in 2013 as outside linebackers coach, his first full-time NFL coaching job after 15 years as a standout player.

Named to his position by Head Coach Mike McCarthy on Feb. 3, 2009, Greene brings a wealth of experience at the outside linebacker spot and has played a key role in teaching that position in the Packers' 3-4 defensive scheme the past four seasons.

Since Greene joined the coaching staff in 2009, the Packers have registered 160 sacks, tied for No. 5 in the league over that span, and have allowed 19.3 points per game, No. 4 in the NFL. Greene's linebackers have accounted for 74 of those sacks during that time, with an additional 11½ sacks in the postseason.

In 2012, Greene helped guide LB Clay Matthews to his fourth straight Pro Bowl selection as he became the first player in franchise history to be named to the Pro Bowl each of his first four seasons in the league. Matthews led the team and ranked No. 5 in the league with 13 sacks despite missing four games due to a hamstring injury. His 42½ sacks since entering the league in '09 rank No. 5 in the NFL over that span.

Also under Greene's direction, LB Erik Walden finished No. 5 on the team with 71 tackles and added a career-best two interceptions in '12. Non-drafted rookie LB Dezman Moses appeared in all 16 games with six starts and registered four sacks, which was tied for No. 3 among rookies in the NFC. The outside linebackers helped the team rank No. 4 in the NFL with 47 sacks, with Greene's unit accounting for 22 of them in 2012.

In 2011, Matthews posted career highs in interceptions (three) and passes defensed (nine), while adding 69 tackles and six sacks on his way to earning Pro Bowl honors. He finished No. 4 in the league with a combined 38½ QB knockdowns/hurries and became the first player in franchise history to score a defensive TD in each of his first three seasons in the NFL.

In 2010, Matthews led the team with 13½ sacks, including back-to-back three-sack games to start the season, on his way to becoming the first Green Bay linebacker to earn first-team All-Pro honors from *The Associated Press* since Tim Harris in 1989. He finished second to Steelers S Troy Polamalu in the AP's Defensive Player of the Year voting. Rookie free agent Frank Zombo moved into the starting lineup midway through the season opposite Matthews due to injuries, opening eight contests and recording 67 tackles, four sacks and two forced fumbles.

In his first season as a coach in 2009, Greene was part of a staff that guided the Packers defense to a No. 2 overall ranking in the league, the highest mark since the '96 team finished as the No. 1 defense.

Under Greene's direction in '09, Matthews registered 10 sacks, the most by a Packers rookie since the statistic became official in 1982. He was selected to the Pro Bowl, the first Green Bay rookie to earn that honor since WR James Lofton in 1978, and also led all NFL rookies with three forced fumbles.

Greene tutored another rookie, seventh-round draft choice Brad Jones, as he was inserted into veteran Aaron Kampman's starting spot after he sustained a season-ending knee injury. Jones posted four sacks, all in the final month of the season, to give the Packers their first rookie tandem with four-plus sacks in franchise history.

As a 3-4 outside linebacker during his playing career, Greene posted 160 career sacks while playing for four different teams, good for No. 3 on the NFL's all-time list behind Bruce Smith and Reggie White and No. 1 all-time among linebackers. In 15 seasons (1985-99), he was a five-time Pro Bowl selection, a two-time first-team All-Pro pick by AP and a second-team se-

AT A GLANCE ...

- Joined Packers on Feb. 3, 2009.
- Has tutored LB Clay Matthews over the past four seasons as he became the first Packer to be selected to the Pro Bowl in each of his first four seasons in the NFL.
- Under his guidance in 2009, Matthews (10) and LB Brad Jones (four) became the first Green Bay rookie tandem to each record four-plus sacks in the same season.
- Finished a 15-year playing career (1985-99) ranked third all-time in sacks and first among linebackers with 160.
- Was a five-time Pro Bowler (1989, '94, '95, '96, '98) and two-time first-team All-Pro selection ('94, '96), leading the league in sacks both of those years.
- Played for current Green Bay defensive coordinator Dom Capers with Pittsburgh and Carolina.
- Served as a captain during a 16-year career in the Army Reserve.

COACHING BACKGROUND

 Years
 College/Pro Team
 Position Coached

 2009-13
 Green Bay Packers
 Outside Linebackers

lection one season. Greene recorded 10 double-digit sack seasons, which ranks third in NFL history behind Smith and White. Greene led his team in sacks 11 times and the league twice, and played in six conference championship games and one Super Bowl (XXX). He was a semifinalist in the Pro Football Hall of Fame balloting each year from 2008-11 and was a finalist in 2012-13

Greene's pro career began in 1985 with the Los Angeles Rams, where he played his first eight seasons, six under future Packers defensive coordinator Fritz Shurmur (1985-90). In 1993, Greene joined the Pittsburgh Steelers, where he played for current Packers defensive coordinator Dom Capers the first two of his three seasons there. In 1996, Greene reunited with Capers, who was then the head coach for the Carolina Panthers.

Greene then spent one season with the San Francisco 49ers (1997) before returning to Carolina for his final two years (1998-99). In addition to the 160 sacks, Greene finished his career with 26 fumble recoveries, tied for fourth all-time, and five returns for touchdowns (two fumbles, one INT) and also posted three safeties.

A walk-on at Auburn, Greene played two seasons (1983-84) for the Tigers and led the Southeastern Conference in sacks as a senior with 11. He was selected in both the NFL Draft, by the Rams in the fifth round (113th overall), and in the USFL territorial draft, by the Birmingham Stallions.

While earning a degree in criminal justice at Auburn, Greene also completed ROTC training and served as a captain in a 16-year career in the Army Reserve. He served his military commitments during the offseasons while playing in the NFL.

Greene was a two-year starter and honorable mention all-conference selection as a senior at Granite City South High (III.). He also played basketball and was a high jumper for the track team.

After his playing career ended, Greene worked in real estate and as a summer NFL coaching intern with five different clubs, including one in 2006 with Miami, where Capers was the Dolphins' defensive coordinator. His most recent coaching internship came in 2008 with the eventual Super Bowl champion

Greene was born July 31, 1962, in Schenectady, N.Y. He and his wife, Tara, have a son, Gavin, and a daughter, Gabrielle.

/ETERANS





J<mark>OEL</mark> HILGENBERG

ASSISTANT OFFENSIVE LINE

Third Season as NFL Coach • Third Packers Season

Joel Hilgenberg begins his second season as the Packers' assistant offensive line coach after one season as the club's offensive quality control coach, continuing his coaching career after 10 seasons as an NFL offensive lineman.

Named to his new position by Head Coach Mike McCarthy on Feb. 13, 2012, Hilgenberg originally joined the Packers on Feb. 25, 2011, as offensive quality control coach. He had worked as a coaching intern with the team during training camp, minicamp and a portion of OTAs in 2010, primarily assisting offensive line coach James Campen and then-assistant offensive line coach Jerry Fontenot.

In 2012, Hilgenberg's first season assisting with the line, C Jeff Saturday and G Josh Sitton were both selected to the Pro Bowl, the first time since 2003 that the team had two offensive linemen honored. Sitton became the first Green Bay guard to be named to the all-star game since Marco Rivera in 2004.

The line helped the Packers rank No. 5 in the NFL in scoring (27.1) and tied for No. 2 in fewest giveaways (16) last season, while QB Aaron Rodgers led the league in passer rating (108.0) and TD/INT ratio (4.88) and ranked No. 2 in TD passes (39). With injuries at the running back position, the Packers had seven different players rush for at least 125 yards on the season, which was tied for the most (1944) in franchise history.

As the offensive quality control coach in 2011, Hilgenberg's duties included breaking down game film and analyzing the opponent's defensive tendencies while also assisting with the offensive line

Hilgenberg spent his entire 10-year playing career with the New Orleans Saints (1984-93), appearing in 142 games as a center/guard. In 1992, he started all 16 contests and was part of a line that allowed an NFL-low 15 sacks on the season on his way to earning Pro Bowl recognition at center.

Hilgenberg played in all 16 games with 14 starts at center in 1991 and yielded just one sack all season, including a streak of 10 consecutive games without allowing one. In addition to playing on the offensive line, he also handled long-snapping duties for the Saints throughout his career. In 2006, he was inducted into the Saints Hall of Fame.

Hilgenberg was selected by New Orleans in the fourth round (94th overall) of the 1984 NFL Draft out of the University of Iowa, where he earned second-team All-America honors in 1983. He was a first-team All-Big Ten selection as a junior and senior as he started every game in 1982-83 for a Hawkeyes team that went 17-7 and played in two bowl games over that span. Hilgenberg earned his degree from Iowa in interdepartmental studies.

AT A GLANCE ...

- Joined the Packers on Feb. 25, 2011.
- Enters his third season as an NFL coach and his second assisting with Green Bay's offensive line after serving as the team's offensive quality control coach in 2011.
- Played in 142 games as an offensive lineman with New Orleans (1984-93) and was inducted into the Saints Hall of Fame in 2006.
- Was a two-time All-Big Ten choice at the University of Iowa (1982-83) and earned second-team All-America honors in '83.
- Father, Jerry, earned first-team All-America honors at lowa in 1953, and brother, Jay, was a seven-time Pro Bowler with the Chicago Bears and Cleveland Browns.

COACHING BACKGROUND

Years	College/Pro Team	Position Coached
2011	Green Bay Packers	Offensive Quality Control
2012-13	Green Bay Packers	Assistant Offensive Line

Hilgenberg comes from a long line of lowa centers. His father, Jerry, earned first-team All-America honors at lowa as a center in 1953 and was drafted in the fourth round by the Cleveland Browns in 1954. His brothers, Jim and Jay, also played center at lowa. Jay went on to play 13 seasons (1981-93) in the NFL with Chicago (1981-91), Cleveland (1992) and New Orleans (1993), earning Pro Bowl recognition seven times. Hilgenberg's late uncle, Wally, played linebacker in the NFL for 16 seasons with Detroit (1964-66) and Minnesota (1967-79).

Hilgenberg was born July 10, 1962, in Iowa City, Iowa, He and his wife, Jeanie, have a daughter, Anna, 13. Hilgenberg enjoys upland field hunting and golfing.



SHOVELING SNOW AT LAMBEAU

In a gesture symbolic of a community-owned team, the Packers for more than 40 years have asked citizens to shovel snow off the Lambeau Field bleachers.

Today, if the team needs help, it will issue a press release alerting the locals. The Packers provide shovels and request fans to not bring their own from home.

During the 2012 season, the Packers activated the plan to clear off the seats prior to the team's Week 16 game against Tennessee and the NFC Wild Card matchup against Minnesota. It marked the 20th and 21st occasions that Packers fans have been asked to shovel snow since 2005.

Fans at least 15 years old who arrive early enough often shovel for several hours. Each participant receives \$10/hour at the end of the day.





MCADOO

UARTERBACKS

10th NFL Season • Eighth Packers Season

Ben McAdoo begins his eighth season with the Packers, his second as the team's quarterbacks coach.

McAdoo was appointed to his current position on Feb. 13, 2012, by Head Coach Mike McCarthy, as part of a series of staff changes on the offensive side of the ball that came in the aftermath of former coordinator Joe Philbin being named head coach of the Miami Dolphins. In his current role, McAdoo works closely with three-time Pro Bowl QB Aaron Rodgers, who is entering his sixth season as the franchise's starter under center.

Following his near-unanimous selection as the NFL's Most Valuable Player in 2011, Rodgers continued to flourish under McAdoo's direction in 2012. He was once again voted the Pro Bowl starter for the NFC after completing 371 of 552 attempts for 4,295 yards with 39 TDs against just eight INTs and leading the league in passer rating for the second consecutive season (108.0).

Maybe most impressive was that Rodgers maintained his remarkable level of play in the face of seemingly constant injuries and lineup shuffling on the offensive side of the ball. Throughout the season, he captained an offense that saw five different players start at running back, five different offensive line combinations and the loss of top targets Greg Jennings and Jordy Nelson for a combined 12 games and extended parts of others. Despite the lack of continuity around him, he managed to guide the league's No. 5-ranked scoring offense (27.1 ppg.), while also ranking second in the NFL in touchdown passes and third in completion percentage (67.2).

Prior to drawing his most recent assignment, McAdoo served as the team's tight ends coach for six seasons.

In 2011, he helped then fourth-year pro Jermichael Finley make his return to the field following a season-ending knee injury suffered in 2010. Finley was named a Pro Bowl alternate after playing in all 16 games for the first time and setting new career highs with 767 yards and eight touchdowns, while matching his previous career best with 56 catches and becoming the first tight end in franchise history to post two 55-catch seasons. In addition to Finley, McAdoo helped develop second-year men Tom Crabtree and Andrew Quarless into adept blockers up front. Quarless appeared in 10 games before suffering a season-ending knee injury of his own in Week 13 and Crabtree played in all 16 games, starting a career-high nine of them.

In 2010, Finley got off to a torrid start under McAdoo's tutelage, posting 21 catches for 301 yards and a touchdown in the opening four games. That included back-to-back 100-yard receiving performances as Finley joined Paul Coffman (1979) as the only TEs in team annals to accomplish that feat. Finley's three career 100-yard games already rank No. 2 in franchise history behind Coffman (six).

After Finley sustained his knee injury on the opening series at Washington in Week 5, Quarless, then a rookie, and Crabtree, who held a first-year player designation, moved into more significant roles under McAdoo's guidance. Quarless went on to post 21 receptions for 238 yards, the best marks by a Green Bay rookie TE in both categories since Bubba Franks (34-363) in 2000. Quarless 62 receiving yards at Detroit in Week 14 were the most by a Packers rookie TE since Ron Kramer posted 68 at Detroit on Nov. 28, 1957.

In 2009, McAdoo oversaw one of the most productive seasons in team history by the tight ends. With the emergence of youngsters Finley and Spencer Havner, along with another year of steady production from veteran Donald Lee, Green Bay's tight ends posted a collective 99 receptions for 1,048 yards, franchise records in both categories.

Finley (55 receptions) and Lee (37) became the first tight-end duo in franchise history to each post 35-plus receptions in the same season, and they were one of only two tandems in the league to do so in 2009, along with New Orleans' Jeremy Shockey and David Thomas. Meanwhile, with Finley (five Tbs) and Havner (four), the Packers were the only team in the NFL to have two tight ends catch at least four TD passes apiece.

The emergence of Finley, a third-round draft choice in 2008, was not a surprise after seeing the marked improvement he made in his first season. McAdoo helped Finley steadily learn the pro game as a rookie, and Finley flashed his tremendous potential over the final two games of the season, posting three receptions for 64 yards and his first NFL touchdown.

In 2007, it was former backup Lee enjoying a breakout year as he moved into a starting role. Lee posted career highs with 48 catches for 575 yards and six TDs, and he followed that up with consistent production in 2008-09 to become the first Packers tight end since Coffman (1981-83) to catch at least 35 passes in three consecutive seasons.

Upon arriving in Green Bay in 2006, McAdoo helped the Packers' tight ends adapt successfully to additional blocking and pass-protection duties they hadn't previously been assigned. The added assistance helped a young

AT A GLANCE ...

- Last name is pronounced MACK-ah-doo.
- Spent his first six seasons in Green Bay as the team's tight ends coach before being named to his current position as quarterbacks coach on Feb. 13, 2012.
- Enjoyed a productive first year as the team's QB coach, helping Aaron Rodgers to another stellar statistical season that saw him be voted the NFC's Pro Bowl starter and lead the NFL in passer rating (108.0).
- As tight ends coach, oversaw the growth and development of Jermichael Finley, who in 2011 set or tied then-career highs in catches, yards and touchdowns, and became the first TE in franchise history to record two seasons with 55-plus receptions.
- Finley also tied a single-season team record with two 100-yard receiving games in 2010 despite playing in only five games due to a knee injury and posted the second-most catches (55) ever by a Packers TE in 2009.
- Packers' tight ends posted a collective 99 receptions for 1,048 yards in 2009, franchise records in both categories.
- Has worked with Head Coach Mike McCarthy in each of previous two NFL tenures, with New Orleans and San Francisco.

COACHING BACKGROUND

COACHING DACKGROOTE		
Years	College/Pro Team	Position Coached
2001		ecial Teams/Offensive Assistant
2002	*Fairfield University	Offensive Line/Tight Ends
2003	University of Pittsburgh	Offensive Assistant
2004	University of Akron	Assistant Coach
2004	New Orleans Saints	Off. Assistant/Quality Control
2005	Stanford University	Tackles/Tight Ends
2005	San Francisco 49ers	Asst. Off. Line/Quality Control
2006-11	Green Bay Packers	Tight Ends
2012-13	Green Bay Packers	Quarterbacks
*—Named assistant head coach following 2002 season before		
football program dishanded		

offensive line, with as many as three rookie starters at times, allow just 24 sacks all season.

Originally named to the tight ends post Jan. 17, 2006, the 36-year-old McAdoo replaced Philbin, who was then the lone holdover from the previous coaching staff and had been made the team's offensive line coach after McCarthy had been introduced as head coach. In each of McAdoo's previous two NFL tenures, he has worked with McCarthy.

McAdoo came to Green Bay from the San Francisco 49ers, where he served as assistant offensive line/quality control coach in 2005. In that role, he assisted the offensive line and tight ends.

Prior to joining the 49ers, he had a brief stint at Stanford University as tackles and tight ends coach. He resigned after the '05 recruiting season to take the 49ers position and reunite with McCarthy, then the San Francisco offensive coordinator, with whom he worked in New Orleans the previous season.

McAdoo, pronounced (MACK-ah-doo), entered the NFL coaching ranks in 2004 with the New Orleans Saints as an offensive assistant/quality control. He worked directly with McCarthy and assisted the offensive line and tight ends.

Prior to working in the NFL, McAdoo spent 2003 as an offensive assistant at the University of Pittsburgh, helping the Panthers earn a trip to the Continental Tire Bowl after an 8-5 season. At season's end, the University of Akron hired him as an assistant coach, but he stayed only through the '04 recruiting period before joining the Saints staff.

Earlier, he served as offensive line/tight ends coach at Fairfield (Conn.) University in 2002. After that campaign, the head coach left the team and McAdoo was appointed assistant head coach before the program was disbanded.

He began his college coaching career at Michigan State (2001) as a special teams/offensive assistant, on the heels of coaching four years at the high school level. He spent two years in the Homer Center school district in Pennsylvania and two years in the Indiana (Pa.) area. McAdoo attended Indiana University of Pennsylvania (IUP) and earned

McAdoo attended Indiana University of Pennsylvania (IUP) and earned a degree in health and physical education. Later, he received his master's degree in kinesiology from Michigan State.

Born July 9, 1977, in Homer City, Pa., McAdoo lives with his family in

Born July 9, 1977, in Homer Čity, Pa., McAdoo lives with his family in Oneida.





SCOTT MCCURLEY

DEFENSIVE QUALITY CONTROL

Scott McCurley enters his eighth season with the Packers and fifth as defensive quality control coach. He was hired by Head Coach Mike McCarthy in April 2006 as a coaching administrative intern, promoted to coaching administrator in January 2007, and promoted again to defensive quality control coach on Feb. 3, 2009.

In his current role, McCurley's duties include breaking down opponent game film and analyzing their offensive tendencies. He also provides assistance with the outside linebackers.

As the coaching administrator, McCurley assisted in preparing the team's weekly game plan, preparing game film, and compiling player statistics and grades. His practice responsibilities included working with the scout team and assisting Winston Moss with coaching linebackers. During games, McCurley assisted the defensive coordinator.

Before coming to Green Bay, McCurley enjoyed a lengthy playing and coaching career at the University of Pittsburgh. Initially a walk-on athlete who redshirted his first year, he earned a scholarship after his freshman season and lettered all four years at linebacker (1999-2002).

McCurley holds the distinction of having the last interception and field-goal block in Pitt Stadium, which closed after the '99 season, both achievements recorded in a 37-27 victory against Notre Dame. That same season, he earned a spot on the Big East All-Academic football team and graduated in 2003 with a bachelor's degree in movement science with a coaching minor.

After graduation, McCurley remained with the program as a defensive graduate assistant. The 2004 team he coached won

AT A GLANCE ...

 This marks his eighth year of service with the Packers, having started as a coaching administrative intern in 2006.

Fifth Season as NFL Coach • Eighth Packers Season

- Was promoted to coaching administrator in January 2007 before his most recent promotion to defensive quality control coach on Feb. 3, 2009.
- Was a four-year letterman at linebacker for the University of Pittsburgh (1999-2002).

COACHING BACKGROUND

Years	College/Pro Team	Position Coached
2003-05	Univ. of Pittsburgh	Graduate Assistant (defense)
2007-08	Green Bay Packers	Coaching Administrator
2009-13	Green Bay Packers	Defensive Quality Control

the Big East championship and a spot in the Fiesta Bowl. Mc-Curley also assisted with coaching the scout team, which was quarterbacked for a year by Joe Flacco, who later transferred to Delaware and became a first-round pick of the Baltimore Ravens in 2008.

Born Aug. 1, 1980, in New Castle, Pa., McCurley attended Mohawk High School in Bessemer, Pa., where he earned all-conference honors his junior and senior years, playing at line-backer and offensive line. He also played basketball.

McCurley and his wife, Colleen, live in De Pere, Wis., with their sons, Quentin, 5, and Deacon, 3. In his spare time, McCurley enjoys reading, watching movies and spending time with his family.



RON WOLF'S STAMP ON PACKERS HISTORY

Ron Wolf arrived in Green Bay Nov. 27, 1991, with a mandate to rescue the Green and Gold from a quarter-century of mediocrity, an assignment which prompted him to assert, "I was brought here to win."

And win, in the decade to follow, the Packers did – in large part because of his leadership and the "cast" he assembled to execute one of the most electrifying turnarounds in NFL annals . . . rewardingly punctuated by Green Bay's first Super Bowl victory in nearly three decades and back-to-back appearances in professional football's ultimate game.

During the history-making process, he made a more profound impact upon the Packers organization than anyone since the revered Vince Lombardi, who arrived in Green Bay with a similar mission 32 years earlier. Over Wolf's 1992-2000 tenure, the Packers compiled the NFL's second-best regular-season record, a 92-52 mark for a .639 percentage,

recorded seven straight winning seasons and made six consecutive playoff appearances.

He converted the Green and Gold from personal also-rans into consistent winners, exemplified by the fact they also have mounted the

He converted the Green and Gold from perennial also-rans into consistent winners, exemplified by the fact they also have mounted the NFL's second-best regular-season won-lost record since the 1993 institution of free agency (205-115-0, 641).

Wolf's aggressive stewardship, launched with the hiring of 49ers offensive coordinator Mike Holmgren as head coach and the acquisition of Brett Favre as a franchise quarterback in 1992, is perhaps no better illustrated than by the Packers' immediate, 9-7 turnabout in 1992 – his first year on the job – after the team had been a dismal 4-12 in 1991 and 6-10 in 1990 ... a transformation which brought him recognition as "NFL Executive of the Year" by Sporting News.

Wolf, reflecting upon the overall record from his perspective on the day he announced his retirement, observed with pardonable satisfaction: "What people said couldn't happen here ... happened here (building a winner in Green Bay) ... I'm proud of that."

A statistical glance at some notable team figures, over the nine years before – and after – Wolf took control:

<u>1983-91</u>		1992-2000
57-85-1	W-L-T, Overall	92-52-0
.402	Overall Winning Pct.	.639
31-40-1	W-L-T, Home Games	60-12-0
.438	Home Winning Pct.	.833
321.5	Total Offense/Game	333.8
330.4	Total Defense/Game	301.2





CHAD MORTON

PECIAL TEAMS ASSISTANT

Fourth Season as NFL Coach • Fifth Packers Season

Chad Morton, a seven-year NFL veteran as a player, enters his fifth season with the Packers and fourth as special teams assistant coach.

Named to his current position on Feb. 15, 2010, Morton originally joined the Packers as the team's coaching administrator in 2009, where part of his duties included assisting with the defensive and special teams units, before he moved into the role of special teams assistant.

The Packers' special teams units continued to build on their 2011 momentum in 2012, holding steady in the top half of the *Dallas Morning News'* annual rankings, and moving up a spot to No. 12. One of the most tangible areas of contribution from the special teams units was the club's No. 4 ranking in the league in average starting field position (31.2) and also its No. 8 ranking in average opponent position (26.1), the second consecutive season it finished in the top 10 in both categories.

Wide receiver Randall Cobb remained an explosive factor on kick returns and was named a first alternate for the Pro Bowl as a kick returner. Cobb ultimately paired his proficiency on returns with his emergence as the offense's go-to receiver and became the first player in NFL history to have 900-plus kickoff return (964) and receiving yards (954) in the same season.

Tim Masthay led the punting unit to yet another strong season, besting his own franchise record for net average (38.9) for the third consecutive season. Masthay also hit the 150-punt qualifying mark to become the club's all-time leader in gross average (44.2) and tied Sean Landeta's single-season team record for punts landed inside the 20-yard line (30). The coverage team was a strength throughout the season and finished No. 5 in the league in punt return average (7.5) and No. 3 in total return yardage (179). The 179 yards were the second-fewest yards allowed by the Packers since the league went to the 16-game format in 1978.

The 2011 season marked a year of vast improvement for Green Bay's special teams units, one that saw them climb to the No. 13 overall position in the *Dallas Morning News'* rankings, the club's highest finish since 2007.

Some of the biggest strides were made in the various aspects of the return game, where the rookie Cobb was named a Pro Bowl alternate and to the *Pro Football Weekly*/PFWA All-Rookie team for his efforts as the team's primary returner. A former return specialist himself, Morton was instrumental in helping acclimate Cobb to the pro game. Cobb finished with 34 kickoff returns for 941 yards and a touchdown, and finished the season ranked No. 2 in the NFL (first among rookies) with a 27.7-yard average, the third highest in franchise history by a player with more than 25 returns.

In addition to the noticeable improvement made on returns, both placekicker Mason Crosby and Masthay had excellent seasons in the kicking game. Crosby set a new career high for field-goal percentage (85.7 percent, converting 24 of 28) and finished No. 4 in the NFL among kickers with 140 points, becoming just the sixth player in league history to post two 140-point seasons.

In his second season in 2011, Masthay continued to build off of the success he had in the second half of 2010. By season's end, he'd established a new franchise record for gross punting average (45.6 yards) and turned in another strong finish that saw him post 48.1-yard (gross) and 43.6-yard (net) averages over the final 10 games.

AT A GLANCE ...

- Entering his fourth season as special teams assistant after originally joining the Packers in 2009 as coaching administrator.
- A seven-year NFL veteran (2000-06) for four different teams, compiled nearly 7,000 return yards in his career (5,401 kickoff return, 1,431 punt return).
- With N.Y. Jets in 2002, returned two kickoffs for TDs in same game at Buffalo, including overtime game-winner.
- An All-Pac-10 running back at USC, he ranks 11th on Trojans' all-time rushing list with 2,511 yards.
- Older brother, Johnnie, played wide receiver for 12 seasons (1994-2005) in the NFL, including eight with the Detroit Lions.

COACHING BACKGROUND

Years	College/Pro Team	Position Coached
2009	Green Bay Packers	Coaching Administrator
2010-13	Green Bay Packers	Special Teams Assistant

Additionally, Morton's commitment to assisting with the instruction of fundamentals and proper techniques helped the Packers cut down on penalties in each of his first two seasons. In 2011, special teams penalties were cut in half from the year before, as just nine accepted fouls went against Green Bay during the regular season, a total that tied with New England for second fewest in the NFL.

During his playing career, Morton was a running back and kick/punt returner who began his career with New Orleans in 2000 as a fifth-round draft pick. Packers Head Coach Mike McCarthy served as the Saints' offensive coordinator at that time. Morton went on to play two seasons with the New York Jets (2001-02), two with Washington (2003-04) and two with the New York Giants (2005-06).

Serving primarily as a returner as a pro, Morton tallied 5,401 career kickoff-return yards and three kick-return scores, as well as 1,431 career punt-return yards and one score, in 93 career games. He was selected as a Pro Bowl alternate as a returner in '02 and '05.

While with the Jets in 2002, Morton returned two kickoffs for touchdowns in a contest at Buffalo, making him the fifth player in NFL history to return two kickoffs for scores in the same game. He is the only player in NFL history to return a kickoff for a TD in regulation and overtime in the same game and joins Chicago's Dave Williams (at Detroit, Nov. 27, 1980) as the only players in NFL history to return a kickoff for a TD in overtime. In 2000 with the Saints, Morton tied the NFL single-game playoff record with 13 receptions, against the Minnesota Vikings.

Morton was an All-Pac-10 selection at Southern California, where he served as the team's primary running back his final two seasons. He led the team with 1,141 yards and 15 touchdowns on 262 carries as a senior, and he ranks 11th on the Trojans' all-time rushing list with 2,511 career yards. He graduated from USC with a degree in sociology.

Born April 4, 1977, in Torrance, Calif., Morton attended South High School in Torrance, where he played running back and also ran track. His older brother, Johnnie, played wide receiver for 12 seasons (1994-2005) in the NFL, including eight with the Detroit Lions.

Morton and his wife, Tamra, reside in Green Bay. They have two sons, Avery and Aiden, and two daughters, Alexis and Ariella. Morton enjoys spending time with his wife and playing with his children. /ETERANS





DARREN PERRY

SECONDARY - SAFETIES

12th Season as NFL Coach • Fifth Packers Season

Darren Perry begins his fifth season with the Packers in 2013 as secondary – safeties coach, his 12th season coaching in the NFL.

Named to his position by Head Coach Mike McCarthy on Feb. 3, 2009, Perry has coached defensive backs in the NFL for the past 11 years and has tutored a Pro Bowl player in six of the last nine seasons.

The 2012 season was one of marked improvement for the Packers' pass defense, as the unit climbed all the way to the No. 11 ranking in the league by season's end and posted an 81-yard improvement from 2011. The defense finished the season allowing an average of 218.3 passing yards per game, while also ranking fourth in the league in opponent passer rating at 76.8.

Perry's safeties were an integral part of that progression, led by third-year pro Morgan Burnett, who started all 16 games for the second consecutive year, and according to NFL participation statistics, was one of only four non-offensive linemen in the league to not miss a single snap the entire season. Burnett's availability allowed him to finish second on the club with a career-heigh 137 tackles (97 solo), while also leading the secondary with a career-best two sacks.

In addition to developing Burnett, Perry also oversaw the transition of veteran Charles Woodson, who made the switch to safety after playing 14 seasons as a standout cornerback. Woodson appeared to be settling into his new role on the back end when he suffered a broken collarbone at St. Louis in Week 7, an injury that would sideline him for the remainder of the regular season.

In Woodson's stead, Perry was charged with inserting second-year man M.D. Jennings into the starting lineup. Jennings, who played exclusively on special teams as a rookie and only sparingly on defense early in 2012, went on to start the final nine games, finishing with 46 tackles (41 solo), an interception that he returned for a TD and six passes defensed.

In 2011, Perry was faced with a different series of challenges, starting with the task of helping to reacclimate Burnett to live action after he had suffered a season-ending knee injury in the fourth game of his rookie campaign in 2010. While Burnett picked up close to where he had left off upon returning to the field in training camp, the group lost Pro Bowl free safety Nick Collins to a neck injury at Carolina in Week 2.

With Collins sidelined, Burnett shifted to free safety and veteran Charlie Peprah was thrust into the starting lineup at strong safety for the second season in a row. The tandem went on to start the ensuing 14 games in the defensive backfield and combined for 203 tackles (163 solo), eight INTs, three forced fumbles and two fumble recoveries. As a unit, the Packers intercepted an NFL-best 31 passes, the most by the franchise since 1962, and helped contribute to the team's takeaway total of 38, which was tied for No. 1 in the league.

Burnett led the secondary with 107 tackles (83 solo), tallied 14 passes defensed and joined Woodson as the only two players on the team to record a sack, an INT, a fumble recovery and a forced fumble during the season. Peprah set new career highs in every major statistical category, including tackles (96), interceptions (inte), INT return yardage (147), and passes defensed (14). His five INTs were tied for third among NFL safeties and his return yardage ranked fourth in the league among all players.

In 2010, a healthy Collins earned the aforementioned Pro Bowl recognition for the third straight season, becoming the first Green Bay safety since LeRoy Butler (1986-98) to accomplish that feat. After Burnett went down with the season-ending knee injury, Peprah moved into the starting lineup and registered 64 tackles, two interceptions and seven passes defensed.

Collins and Peprah were members of a secondary that helped the Packers rank No. 1 in the league in opponent passer rating (67.2) in 2010, the best mark by a Green Bay defense since 1997 (59.0). The Packers also ranked No. 5 in the league in pass defense. allowing their opponents just 194.2 vards per game.

league in pass defense, allowing their opponents just 194.2 yards per game. In 2009, Collins was named to the Pro Bowl and earned second-team All-Pro honors from *The Associated Press* after finishing third among NFL safeties with six interceptions. SS Atari Bigby picked off four passes in '09 despite missing three games due to injury, giving the Packers their first safety tandem with four-plus interceptions each since 2002 (Darren Sharper, Marques Anderson).

Collins and Bigby helped the Packers lead the NFL in both takeaways (40) and interceptions (30), the first time since 1965 that Green Bay led the league in interceptions. Perry was a member of a staff that guided the Packers defense to a No. 2 overall ranking in the league, the highest ranking since the '96 team finished as the No. 1 defense.

Perry came to Green Bay from Oakland, where he coached the Raiders' defensive backs for two seasons (2007-08). Cornerback Nnamdi Asomugha

AT A GLANCE ...

- Joined Packers on Feb. 3, 2009.
- Enters his 20th season in the NFL, his 12th as a coach.
- Has been part of two Super Bowl championship teams (2010 Packers, 2005 Steelers) as a coach and has tutored a Pro Bowl player in six of his last nine seasons.
- Enjoyed a nine-year NFL career as a safety and was a starter for Pittsburgh in Super Bowl XXX.
- Has previously coached for three NFL teams Cincinnati, Pittsburgh and Oakland.
- Had 15 career interceptions, returning three for touchdowns, in college at Penn State.

COACHING BACKGROUND

Years	College/Pro Team	Position Coached
2002	Cincinnati Bengals	Safeties
2003-06	Pittsburgh Steelers	Defensive Backs
2007-08	Oakland Raiders	Defensive Backs
2009-13	Green Bay Packers	Secondary - Safeties

earned his second Pro Bowl selection and All-Pro honors from AP under Perry's tutelage, as the Raiders ranked in the top 10 each of those years in passing yards allowed. In 2008, Oakland allowed opponents to complete only 56.5 percent of their passes, tied for fourth best in the league.

Perry spent the previous four seasons coaching defensive backs in Pittsburgh under Bill Cowher, the team and coach for whom he played the majority of his career. Perry was the Steleter's assistant defensive backs coach in 2003 and was promoted to defensive backs coach in 2004, when the Steelers finished fourth in the league in both passing yards allowed (177.2 per game) and opponents' completion percentage (55.6). In 2005, Pittsburgh won Super Bowl XL.

Perry was credited for helping the rapid development of Pittsburgh safety Troy Polamalu, who earned the first of five straight Pro Bowl selections in 2004, just his second season. The versatile Polamalu also was an APAII-Pro pick twice (2004, 2005) with Perry as his position coach.

Perry broke into the NFL coaching ranks in 2002, coaching safeties for the Cincinnati Bengals under head coach Dick LeBeau, one of the most respected defensive minds in the game, who also coached defensive backs for the Packers for four seasons (1976-79).

Drafted by the Steelers in the eighth round (203rd overall) of the 1992 NFL Draft – the team's first draft under Cowher – Perry became an immediate starter at free safety for current Packers defensive coordinator Dom Capers. Perry played seven seasons in Pittsburgh (1992-98) and sarted the first 110 games of his career, including postseason. He missed only two of a possible 123 games with the Steelers, both in 1998 due to a groin injury.

Perry was the Steelers' starting free safety in Super Bowl XXX and posted 32 career interceptions, tied for seventh in team history. His seven interceptions in 1994 marked his career high.

Perry went on to sign with the San Diego Chargers in 1999 but did not play due to a neck injury, and he concluded his playing career as the starting free safety for the New Orleans Saints in 2000, McCarthy's first season as the offensive coordinator there. Playing in all 16 games plus two postseason contests, he had three interceptions that season, giving him 35 for his career.

A standout in college at Penn State, Perry intercepted 15 passes in his career, tying him for second in school history. He returned three interceptions for touchdowns and compiled 299 return yards, both school records. As a junior in 1990, Perry intercepted seven passes and returned one for a TD. His senior year, he had six interceptions and two scores.

Perry was an all-district and second-team all-state selection at quarterback for Deep Creek (Va.) High, where he threw for 2,790 yards and 23 touchdowns in his career, and rushed for 1,167 yards and 14 scores. He was a team captain for the football, basketball and tennis teams.

Born Dec. 29, 1968, in Norfolk, Va., Perry lives in Green Bay with his wife, Errika, and their four children: Danielle, Dominique, Dedriana and Devan. He also, enjoys playing golf and bass guitar, and he is on the board of directors of the Chesapeake Care Free Clinic in Virginia, which provides health care to individuals without insurance or the necessary resources. Through the clinic, Perry sponsors the Intercept for Care program, which raises donations based on the number of interceptions recorded by Perry's team in a given season.





JOHN RUSHING

OFFENSIVE ASSISTANT/SPECIAL TEAMS

Fifth NFL Season • Fifth Packers Season

John Rushing begins his second season as the Packers' offensive assistant/special teams after one season as assistant wide receivers/special teams coach and two years as offensive quality control coach, continuing his first venture into the NFL after 13 years in the college coaching ranks.

Named to his new post on Feb. 13, 2012, by Head Coach Mike McCarthy, Rushing originally joined the Packers on Feb. 3, 2009, as offensive quality control coach after spending the 2008 training camp with the Packers through the NFL's Minority Coaching Internship Program. He was named assistant wide receivers/special teams coach on Feb. 25, 2011.

Last season, Rushing's assignment was to assist with the Packers' running backs. He helped accelerate the transition for the group's new position coach, Alex Van Pelt, by sharing the nuances of the team's offense following his hire in February 2012. Rushing helped prepare five different players to start in the Packers' backfield, a group beset by various injuries throughout the season,

In 2011, Rushing assisted with a wide receiver group that set franchise records and led the league in receiving yards (3,667) and receiving touchdowns (38) as a unit. For the first time in team history, the Packers had five wide receivers each catch 25-plus passes on the season. Rushing also assisted with a special teams unit that was tied for No. 13 in the Dallas Morning News' special teams rankings, the club's best finish since 2007. The Packers tied for No. 2 in the league in special teams penalties with only nine on the season, half the number the team committed in 2010.

Rushing came to Green Bay from Utah State, where he spent six seasons (2003-08) coaching defensive backs. During his tenure there, Rushing coached current Packers cornerback and special teamer Jarrett Bush, who ranked sixth in the NCAA in passes defensed in 2005 with 1.36 per game.

Additionally, Rushing coached the Aggies' punt return unit. In 2007, Kevin Robinson led the nation with an 18.9-yard average on punt returns, and he was selected in the sixth round (No. 182 overall) of the 2008 NFL Draft by the Kansas City Chiefs. Robinson, who is Rushing's younger brother, returned 19 kickoffs for 420 yards (22.1 avg.) and 11 punts for 94 yards (8.5 avg.) in eight games with the Chiefs in '08.

Prior to his time at Utah State, Rushing coached the secondary at Montana State for three seasons (2000-02), where he worked with Joey Thomas, a third-round draft choice of the Packers in 2004.

Rushing's first Division I job was as a graduate assistant coach for the secondary at Boise State for two years (1998-99), where he coached S Quintin Mikell, who most recently played for the St. Louis Rams and was named to the Pro Bowl in 2009. He began his coaching career at Merced Union (Calif.) High School in 1995, his alma mater, before moving on to the college game at Willamette University in Salem, Ore., for two years (1996-97). He coached the secondary there and was a part of Willamette's Division III national runner-up squad in 1997.

AT A GLANCE ...

- Joined Packers on Feb. 3, 2009, as offensive quality control coach; named assistant wide receivers/special teams coach on Feb 25, 2011, and offensive assistant/special teams on Feb. 13, 2012.
- Enters his fifth season as an NFL coach after 13 years in the college ranks with four schools, three of them Division I.
- Coached current Packers CB Jarrett Bush at Utah State.
- A four-year starter at Washington State, twice earned honorable mention All-Pacific-10 honors as a defensive back.

COACHING BACKGROUND

Years	College/Pro Team	Position Coached
1996-97	Willamette Univ. (Ore.).	Secondary
1998-99	Boise State	Graduate Assistant (Secondary)
2000-02	Montana State	Secondary
2003-08	Utah State	Defensive Backs
2009-10	Green Bay Packers	Offensive Quality Control
2011	Green Bay Packers	Assistant Wide Receivers/
		Special Teams
2012-13	Green Bay Packers	Offensive Assistant/Special Teams

As a player, Rushing started all four years as a defensive back at Washington State (1991-94) and set a school record by starting 46 games. He earned honorable mention All-Pacific-10 Conference honors as a freshman and sophomore, and in 1991, he also was named to the Freshman All-American team by *Sporting News*.

During his senior season of 1994, Washington State ranked second in the NCAA in both total defense (229 yards per game) and scoring defense (12.1 points per game).

As a prep, Rushing was a two-sport standout at Merced Union. He started at running back and safety on a 14-0 section championship team that was nationally ranked by *USA Today*. In track and field, he also qualified for the state championships in the 100- and 200-meter dashes.

Born Feb. 26, 1972, in Merced, Calif., Rushing earned his degree in sociology from Washington State in 1995 and a master's degree in education from Boise State in 2005.

Rushing and his wife, Angela, have three daughters, Nataya, Tatiana and Kamiah, and a son, John DaShir. Rushing enjoys bowling and playing golf.



NFL'S 75TH ANNIVERSARY TEAM

The National Football League included six players who played for Green Bay on its 75th Anniversary Team, announced in 1994: offensive tackle Forrest Gregg, linebacker Ray Nitschke, linebacker Ted Hendricks, end Don Hutson, placekicker Jan Stenerud and defensive end Reggie White. In 1994, the league also named three Packers players — Hutson, back Clarke Hinkle and tackle Cal Hubbard — to its all-time Two-Way Team.

/ETERANS



MIKE TRGOVAC

DEFENSIVE LINE

19th NFL Season • Sixth Packers Season

Mike Trgovac (pronounced TER-guh-vack) begins his sixth season with the Packers, his second stint with the team, and his 19th season overall in the NFL.

Named to his current position by Head Coach Mike McCarthy on Feb. 3, 2009, Trgovac was also the Packers' defensive line coach in 1999, the same year McCarthy was the team's quarterbacks coach.

Since Trgovac took over as defensive line coach in 2009, the Packers rank No. 3 in the NFL in rushing TDs allowed (33), No. 10 in rushing yards allowed (107.1 ypg) and tied for No. 5 in sacks (160). The 6,856 allowed rushing yards allowed by Green Bay from 2009-12 were the fewest over a four-year span by the club since 1998-2001 (6,633).

In 2012, Trgovac's group helped the Packers to a No. 11 ranking in total defense (336.8 ypg) and a No. 4 ranking in sacks (47). Under his guidance, veteran DT Ryan Pickett led the line with 75 tackles, his highest total since '08. DT B.J Raji was named a Pro Bowl alternate, DE Mike Neal registered a career-high 4½ sacks, and a pair of rookie defensive ends, Jerel Worthy and Mike Daniels, saw significant time in their first season.

In 2011, Raji became the first Green Bay DT to be selected to the Pro Bowl since Bob Brown in 1972. Raji recorded 43 tackles, three sacks, three passes defensed and a fumble recovery. In 2010, he posted career highs in every statistical category on the way to being named a Pro Bowl alternate. His 6½ sacks were the most by an NFL nose tackle since Minnesota's Ken Clarke recorded seven in 1990, and his 66 tackles led all Green Bay linemen.

Veteran DE Cullen Jenkins posted a career high in sacks as well in 2010, recording seven despite missing five contests due to injury. Raji and Jenkins helped the Packers finish No. 2 in the league in sacks with 47, the highest league ranking in club history. Trgovac also tutored veteran DE Howard Green, a midseason waiverwire pickup, as well as young ends C.J. Wilson and Jarius Wynn, as the three all made contributions to a line affected by injuries.

In 2009, Trgovac directed a line that made the transition to the 3-4 defense and helped the Packers lead the NFL in rushing defense for the first time in franchise history. The average of 83.3 rushing yards allowed per game set a team record for any season. The Packers moved up 25 spots in the rushing defense rankings from '08, the biggest one-year improvement in club history.

Trgovac came to Green Bay from Carolina, where he served as the defensive coordinator for six seasons. In that time, Trgovac directed a defense that produced 10 Pro Bowl selections and ranked in the NFL's top 10 in both yards and points allowed three times. In 2005, the Panthers ranked third in yards (282.6), fifth in points (259) and first in takeaways (a team-record 42) in helping Carolina advance to its second NFC Championship Game in three seasons.

His unit's ability to create turnovers had begun to show up in the second half of 2004, when the Panthers had 29 takeaways in the season's final eight games. The 38 total takeaways ranked second in the league and tied the club record at the time, and the defense's 26 interceptions were a league high and team record.

In 2003, Trgovac's inaugural season as a defensive coordinator, Carolina's defense ranked eighth in the NFL in yards (295.3) and 10th in points (304) and held top-10 rankings in a handful of other categories. The defense forced four turnovers in Carolina's 14-3 victory in the NFC Championship Game at Philadelphia, earning the Panthers their first Super Bowl berth.

As defensive line coach in 2002, Trgovac oversaw a dramatic improvement in the Panthers' front four that made a strong case for him taking over as coordinator. Carolina ranked third in the league with 39 sacks and first in rushing yards per attempt. Under Trgovac's tutelage, DE Julius Peppers was named the NFL Defensive Rookie of the Year, while DT Kris Jenkins earned first-team All-Pro honors from *The Associated Press*.

AT A GLANCE ...

- Last name is pronounced TER-guh-vack.
- Is in his second stint with the Packers, having coached Green Bay's defensive line in 1999, the same year Mike McCarthy was quarterbacks coach
- Since he was hired in '09, the Packers rank No. 3 in the NFL in rushing TDs allowed (33) and tied for No. 5 in sacks (160).
- Was the Carolina Panthers' defensive coordinator for six seasons (2003-08), directing a top-10 defense three times.
- Has been on the staff of two teams that advanced to the Super Bowl, the Packers in 2010 and the Panthers in 2003.
- Played in three Rose Bowls as a defensive lineman at Michigan for Bo Schembechler.

COACHING BACKGROUND

Years	College/Pro Team	Position Coached
1984-85	Univ. of Michigan	Graduate Asst. (Defensive Line)
1986-88	Ball State	Defensive Line
1989	Navy	Defensive Line
1990-91		Defensive Line
1992-94	Notre Dame	Defensive Line
1995-98	Philadelphia Eagles	Defensive Line
1999	Green Bay Packers	Defensive Line
2000-01	Washington Redskins.	Defensive Line
2002	Carolina Panthers	Defensive Line
2003-08	Carolina Panthers	Defensive Coordinator
2009-13	Green Bay Packers	Defensive Line

Prior to his time in Carolina, Trgovac coached the defensive line of the Washington Redskins for two seasons (2000-01). Ends Marco Coleman (12) and Bruce Smith (10) both reached double digits in sacks in 2000, with Coleman being selected to the Pro Bowl.

Trgovac's first stop in Green Bay, in 1999, was the Packers' first season in seven years without Reggie White leading the defensive line. That year, DE Keith McKenzie matched his career high in sacks with eight in a part-time specialist role.

Trgovac broke into the NFL as the defensive line coach of the Philadelphia Eagles from 1995-98. In 1995, their line led the NFL in sacks with 42.5 (team had 48). DE William Fuller topped the club with 13 and made the Pro Bowl for the first of two straight years.

Trgovac's career working with defensive linemen in the college coaching ranks spanned 11 seasons and five schools, beginning with his alma mater, Michigan, as a graduate assistant in 1984. After two seasons there, he moved on to Ball State (1986-88), Navy (1989), Colorado State (1990-91) and Notre Dame (1992-94).

With the Fighting Irish under Lou Holtz, Trgovac saw two of his protégés become early selections in the 1994 NFL Draft, as the San Francisco 49ers took Bryant Young seventh overall and the Chicago Bears picked Jim Flanigan in the third round.

Trgovac's playing career at Michigan from 1977-80 under Bo Schembechler featured three seasons as a starter at middle guard on the defensive line. He was a two-time All-Big Ten honoree and a second-team All-America selection as a senior. He played in three Rose Bowls for the Wolverines and received his degree in education from Michigan in 1982.

Born Feb. 27, 1959, in Youngstown, Ohio, Trgovac was an all-state football player and wrestler at Fitch High School in Austintown, Ohio. He was named Ohio's Defensive Lineman of the Year and also captured the state heavyweight wrestling title as a senior. Trgovac and his wife, Angela, have a daughter, Jordan, 19, and a son, Michael, 14. Jordan is a sophomore at the College of Charleston (S.C.), where she plays on the softball team. Trgovac enjoys spending time with his family and boating.





ALEX VAN PELT

RUNNING BACKS

Eighth Season as NFL Coach • Second Packers Season

Alex Van Pelt enters his 17th NFL season in 2013, his eighth as an NFL assistant coach and his second with the Packers.

Van Pelt was named the Packers' running backs coach by Head Coach Mike McCarthy on February 13, 2012. He joined the club after spending the previous two seasons (2010-11) as quarterbacks coach for the Tampa Bay Buccaneers. Prior to his appointment with the Buccaneers, Van Pelt spent four seasons (2006-09) on the offensive coaching staff of the Buffalo Bills.

In his first season with Green Bay in 2012, Van Pelt's running backs battled injuries, with five different players starting at least one game and no one starting more than five contests on the season. The Packers had a league-high five different running backs rush for at least 125 yards on the season, the most by the club since 1987 (five).

Van Pelt's group helped the Packers average 122.6 rushing yards per game in the final eight contests, No. 12 in the league over that span. That included a streak of five straight games (Weeks 12-16) with at least 100 rushing yards, Green Bay's longest streak since a five-game stretch in 2007. Second-year RB Alex Green led the team with 464 yards on 135 carries (3.4 avg.), the only player on the team with 75-plus rushing attempts on the season.

Van Pelt was instrumental in the development of first-year RB DuJuan Harris, a street free agent who spent four games on the team's practice squad before being signed to the active roster on Dec. 1. Harris appeared in the final four regular-season games with two starts, highlighted by a 14-carry, 70-yard outing in the season finale at Minnesota. He also started both playoff games, rushing for 100 yards on 28 carries (3.6 avg.) as well as a TD in both contests. Harris also added seven receptions for 64 yards (9.1 avg.) in the postseason.

Prior to arriving in Green Bay, Van Pelt found great success working with young OB Josh Freeman in Tampa Bay. Under Van Pelt's direction, Freeman threw for 7,043 yards in 2010-11, the most passing yards by a Tampa Bay quarterback to that point over a two-year period in franchise annals. That included 3,592 passing yards in 2011, then the second most in team history. Freeman also threw a TD pass in 15 consecutive games (Week 5, 2010-Week 2, 2011), the longest streak in team history.

In his first full season as a starter in 2010, Freeman showed incredible maturation and improvement under Van Pelt. He finished the year as the No. 6-ranked passer in the NFL while throwing for 3,451 yards, 25 touchdowns and only six interceptions. Freeman became the first quarterback under the age of 23 to lead his team to a 10-win season since Steelers QB Ben Roethlisberger in 2004, with five of his victories being fourth-quarter comebacks. Freeman also ranked second among NFL quarterbacks with 364 rushing yards on 68 carries (5.4 avq.).

Van Pelt entered the 2009 season as the Bills' quarterbacks coach before being promoted to offensive coordinator in September. He originally joined the Bills as offensive quality control coach in 2006 and worked in that capacity for two seasons before being elevated to quarterbacks coach in 2008.

In his only season as offensive coordinator, Van Pelt led an offense that featured former backup RB Fred Jackson. He rushed for a career-high 1,062 yards on 237 attempts (4.5 avg.) with two TDs in Van Pelt's offense while also hauling in a career-high 46 receptions, good for second on the team, for 371 yards (8.1 avg.) and two scores. His 1,062 rushing yards ranked ninth in the AFC and his 1,433 total yards from scrimmage ranked 10th in the NFL and sixth in the AFC.

AT A GLANCE ...

- Joined Packers on February 13, 2012
- Enters his 17th season in the National Football League and eighth as an assistant coach.
- Tutored a group of running backs that battled injuries in 2012, with a league-high five backs each rushing for at least 125 yards on the season.
- Helped the Packers average 122.6 rushing yards per game in the final eight contests of 2012, No. 12 in the league over that span.
- The former quarterback spent nine seasons as a member of the Buffalo Bills (1995-2003), appearing in 31 career games.
- Upon his retirement as a player, spent two seasons as the color analyst for the Buffalo Bills Radio Network before pursuing a career in coaching.
- Holds numerous career passing records at the University of Pittsburgh where he worked with Mike McCarthy from 1990-91 as McCarthy served as graduate assistant-quarterbacks.

COACHING BACKGROUND

Years	College/Pro Team	Position Coached
2005	Frankfurt Galaxy	Quarterbacks
2005	Buffalo BillsVo	unteer Offensive Quality Control
2006	University at Buffalo	Quarterbacks/Pass Coordinator
2006-07	Buffalo Bills	Offensive Quality Control
2008-09	Buffalo Bills	Quarterbacks
2009	Buffalo Bills	Offensive Coordinator
2010-11	Tampa Bay Buccaneers	Quarterbacks
2012-13	Green Bay Packers	Running Backs

During his time as quarterbacks coach, Van Pelt assisted in the development of QB Trent Edwards. Under the direction of Van Pelt, Edwards posted a 65.5 completion percentage to rank No. 6 in the NFL in 2008 as well as No. 2 all-time in Bills history for a single season. Edwards also recorded a fourth-quarter passer rating of 106.3 to rank No. 3 in the NFL that season.

Van Pelt joined the Bills in 2006 after spending the winter of 2006 as the quarterbacks coach/pass coordinator for the University at Buffalo. He also volunteered with the Bills in 2005 as an offensive quality control coach after spending the 2005 NFL Europe season as the Frankfurt Galaxy's quarterbacks coach, where he was responsible for the offensive play-calling. After his retirement from the NFL in 2003, he spent two seasons as the color analyst for the Buffalo Bills Radio Network.

Van Pelt was originally drafted by the Pittsburgh Steelers in the eighth round of the 1993 NFL Draft and later signed with Buffalo as a free agent in 1995. He spent his entire nine-year career (1995-2003) as a member of the Bills and played in 31 games with 11 starts while amassing 2,985 yards passing and 16 touchdowns.

A four-year starter (1989-92) at the University of Pittsburgh, Van Pelt holds school career records for most passing yards (11,267), completions (867) and attempts (1,503). He became only the fifth collegiate player to throw for 2,000 yards in four consecutive seasons. From 1990-91, Van Pelt was coached by McCarthy, who was serving as the Panthers' graduate assistant – quarterbacks.

Born on May 1, 1970, in Pittsburgh, Pa, Van Pelt lives in Green Bay with his wife Brooke and daughters, Payton Dale and Katherine Paige, and son, Jack MacGregor.

/ETERANS





JOE WHITT JR.

SECONDARY - CORNERBACKS

Seventh NFL Season • Sixth Packers Season

Entering his seventh season in the NFL, Joe Whitt Jr. begins his sixth with the Green Bay Packers and fifth in his position of secondary – cornerbacks coach.

Originally named defensive quality control coach on March 7, 2008, by Head Coach Mike McCarthy, the 35-year-old Whitt was promoted to cornerbacks coach on Feb. 3, 2009.

Whitt came to Green Bay after one year with the Atlanta Falcons as assistant defensive backs coach. He coached the previous five years in the college ranks, beginning with the 2002 season as wide receivers coach at The Citadel, followed by a four-year stint as cornerbacks coach and recruiting coordinator at Louisville.

Since Whitt took over as cornerbacks coach in '09, the Packers have registered a league-high 103 INTs, with more than half of them (54) coming from Whitt's cornerbacks, the most in the league by a CB group over that span. Since 2009, the Packers rank No. 2 in the league in opponent passer rating (73.8), completion percentage (56.9) and TD/INT ratio (0.95).

In 2012, with veteran Charles Woodson shifting to safety in the team's base defense and CBs Sam Shields and Davon House both missing time due to injuries, Whitt was charged with preparing rookie CB Casey Hayward to contribute immediately. Hayward led all NFL rookies with six interceptions (tied for No. 5 overall), becoming the first Packer to lead the league's rookies in the category since Mike McKenzie in 1999. Hayward was named to the All-Rookie Team by Pro Football Weekly/PFWA, becoming the first Green Bay CB to be honored since the team was first selected in 1974, and finished third in voting for the NFL Defensive Rookie of the Year by The Associated Press.

Veteran CB Tramon Williams matched his career high with 24 passes defensed in 2012, his fourth straight campaign with 20-plus under Whitt. Shields posted a career-high 16 passes defensed despite missing six games and registered an INT in both of the Packers' playoff contests, bringing his career postseason total to four INTs (tied for No. 1 in club history). Whitt's group helped the Packers post a league-high five games with less than 120 net passing yards allowed, the most by the team since 1988 (also five).

In 2011, the Packers led the league in interceptions (31) for the second time in three seasons, and Green Bay was the only club to have three CBs each register four-plus INTs (Woodson, Williams, Shields). Green Bay posted 85 INTs from 2009-11, Whitt's first three seasons as comerbacks coach. It marked the most by the Packers over a three-year period since 1943-45 (95 INTs) and the most by an NFL team since Minnesota and San Francisco each posted 86 INTs from 1986-88.

Woodson's seven INTs in 2011 tied him for the league lead as he earned his fourth straight Pro Bowl bid, the first Green Bay CB to do so since Herb Adderley (1963-67), as well as first-team All-Pro recognition from AP. Woodson also posted two sacks to become the first CB in franchise annals (since 1982) to register two-plus sacks in four consecutive seasons.

Under Whitt's tutelage in 2011, Williams recorded four INTs, his fourth straight season with four or more picks, the only non-drafted player in the NFL to accomplish that feat over that span. Shields also posted a careerbest four INTs in the nickel-back role.

In 2010, Whitt's work with Williams culminated in his first Pro Bowl bid. Williams led the team in interceptions (a career-high six) and passes defensed (23), and added three more INTs in the playoffs, which tied the franchise single-postseason record. Whitt also was instrumental in the rapid development of the rookie Shields, another undrafted prospect who became the team's nickel back by the season opener – despite playing the corner position only one season in college – and helped the Packers advance to the Super Bowl with two interceptions in the NFC title game at Chicago.

Woodson posted career highs in tackles (105) and forced furmbles (five) and earned a Pro Bowl bid and second-team All-Pro honors in '10, when the Packers led the league in opponent passer rating (67.2) and finished second in INTs (24).

In 2009, Whith was part of a staff that guided the Packers defense to a No. 2 overall ranking in the league, the highest ranking since the '96 team finished as the No. 1 defense. Green Bay led the league with 40 takeaways and 30 interceptions, the first time the Packers led the league in INTs since 1965 (tied with Washington that season with 27).

Also in '09, Woodson posted a career-high nine INTs as part of perhaps his finest all-around season on his way to earning NFL Defensive Player

AT A GLANCE ...

- Joined Packers on March 7, 2008, as defensive quality control coach. Promoted to secondary – cornerbacks coach on Feb. 3, 2009
- Since taking over as cornerbacks coach in '09, the Packers have registered a league-high 103 interceptions, with more than half of those INTs (54) coming from Whitt's cornerbacks, the most in the league by a cornerback group over that span.
- Tutored CB Tramon Williams as he earned his first Pro Bowl nod in 2010 and veteran CB Charles Woodson on his way to earning NFL Defensive Player of the Year honors from The Associated Press in 2009.
- Under Whitt's guidance, both Woodson and Williams produced single-season career highs in all major categories.
- Has five years of college coaching experience.
- Played collegiately and coached as a student assistant at Auburn, where his father, Joe Sr., was on the coaching staff.

COACHING BACKGROUND

Years	College/Pro Team	Position Coached
2000-01	Auburn University	Student Assistant – Receivers
2002	The Citadel	Wide Receivers
2003-06	University of Louisville	Cornerbacks/
		Recruiting Coordinator
2007	Atlanta Falcons	Assistant Defensive Backs
2008	Green Bay Packers	Defensive Quality Control
2009-13	Green Bay Packers	Secondary – Cornerbacks

of the Year Honors from AP as well as All-Pro honors from virtually every publication. Then 33, Woodson became the oldest defensive back to win the player of the year award and just the fifth cornerback to do so since the award's inception in 1971.

In Whitt's first season with the Packers, his duties included breaking down opponent game film and analyzing their offensive tendencies while also assisting with the defensive backs and special teams.

In 2007 with Atlanta, Whitt worked alongside veteran coach and former Packers defensive coordinator Emmitt Thomas in tutoring the Falcons' defensive backs.

During his time in Louisville, Whitt's recruiting efforts helped bring the program into national prominence as the Cardinals went 41-9 over that four-year stretch. After joining the staff in 2003, Whitt worked diligently to improve the Cardinals' recruiting efforts, and the program landed its first top-25 recruiting class in 2005.

On the field, he coached All-Big East first-team selection William Gay, who led the team with six interceptions and was a fifth-round draft pick of the Pittsburgh Steelers in 2007. Whitt also had a hand in helping safety Kerry Rhodes, most recently with the Arizona Cardinals, and Antoine Harris, most recently with the Philadelphia Eagles, make it to the NFL.

Whitt broke into the collegiate coaching ranks in 2002 as wide receivers coach at The Citadel. In his only season there, the Bulldogs saw their passing output increase by 81.3 yards per game over 2001, averaging 219.8 yards in 2002. Under Whitt's guidance, all of the team's receivers produced career highs in 2002, most notably Scooter Johnson, who improved on his six catches for 104 yards as a junior to bring in 69 passes for 950 yards and seven touchdowns to earn first-team All-Southern Conference honors as a senior.

A native of Auburn, Ala., and a walk-on as a player at Auburn University, Whitt eventually earned a scholarship and played for a coaching staff that included his father, Joe Sr., a longtime Auburn assistant coach.

Whitt worked his way into Auburn's rotation at wide receiver and contributed on special teams, battling several injuries along the way. After four shoulder surgeries and reconstructive knee surgery, he was granted a medical hardship waiver and became a student assistant at Auburn for two seasons, coaching alongside his dad.

Born July 19, 1978, in Auburn, Ala., Whitt graduated from Auburn in 2001 with a degree in communications. He and his wife, Ericka, have three children, a son, Joseph Barrington, and two daughters, Ava Jeneé and Zoë Jade.



Tim Terry, a former NFL linebacker, enters his 10th season with the Packers' pro person-

nel department after joining the team on Oct. 11, 2004. Terry's primary duties are scouting professional prospects in the NFL, CFL and Arena Football League, working under Executive Vice President, General Manager and Director of Football Operations Ted Thompson. He also is involved with in-season advance scouting of upcoming Packers opponents.

In 2008, Terry was named assistant director of pro personnel after serving as a pro personnel assistant the previous three years. During the 2007 season, he continued to work in the personnel department while also serving as the director of player development, helping to maintain locker-room cohesiveness and assisting players in acclimating to their roles, both on and off the field. Former Packers long snapper Rob Davis took over that position in 2008.

The 39-year-old Terry originally entered the NFL as a nondrafted free agent out of Temple with the Cincinnati Bengals in 1997. As a rookie, he saw action in five games, logging three stops and five special teams tackles. Terry spent the 1998 season on the team's practice squad.

In 1999, he went to camp with the Kansas City Chiefs, but was released and subsequently signed with the Hamilton Tiger-Cats of the CFL, helping that club to a Grey Cup championship

Terry joined the Seattle Seahawks' practice squad in early 2000 before being signed to the active roster on Nov. 10, and finished the season by playing in six games, collecting



ASSISTANT DIRECTOR OF PRO PERSONNEL

two special teams stops and forcing a fumble on a kickoff return.

Terry saw action in all 16 games for Seattle each of the following two seasons (2001-02), with his best professional campaign coming in 2002, when he took over as a starter for the final eight games after LB Chad Brown (broken foot) was lost to injury. That year, Terry posted a career-high 42 tackles, including one sack, one pass defensed, one forced fumble and one fumble recovery.

He was released by the Seahawks during training camp in 2003. His NFL career included 43 games played (eight starts), 55 tackles, 3½ sacks and 19 special teams stops.

Collegiately, Terry saw action in all 44 contests (43 starts) during his four seasons at Temple, playing as a defensive lineman and finishing his career with 208 tackles. As a senior, he started all 11 games despite a groin pull, and registered 56 tackles, five sacks and a team-high 11 quarterback pressures.

Terry holds a B.S. degree in political science with a minor in African-American studies. He obtained his master's degree in management at the University of Wisconsin-Green Bay in the winter of 2011.

Án all-state selection at Hempstead (N.Y.) High School, he also lettered in track, basketball and lacrosse.

Born July 26, 1974, in Hempstead, N.Y., Terry resides in Green Bay. He has a daughter, Zoe, 12, and two sons, Timothy II, 9, and Jayden, 5. In his spare time, he is involved with various community groups, including Journey House in Milwaukee.

A LEGACY LEFT BEHIND

Former Packers general manager Ron Wolf's many accomplishments in Green Bay have been well-documented since his retirement in 2000. A finalist for the Pro Football Hall of Fame in 2012, Wolf engineered one of the most impressive turnarounds in the history of the sport after assuming control of the Packers' football operation late in 1991.

In the nine seasons under his leadership, Wolf's teams posted a 92-52 regular-season record, played in two Super Bowls (highlighted by their victory in Super Bowl XXXI, the franchise's first in 29 years), and accounted for seven consecutive winning seasons and six straight playoff berths. All of that success, and yet Wolf's enduring contribution to the organization and the league might lie in an entirely different realm.

Wolf was initially ushered into the business and mentored by former Oakland/Los Angeles Raiders owner Al Davis in the 1960s. Following Wolf's ascent, he placed an emphasis on paying that stewardship forward for young personnel types looking to develop the same knack for talent evaluation and procurement associated with his own career in the National Football League. Throughout his time at different stops, he shared his wealth of knowledge and training with scouts of all ages, men who have since gone on to have remarkable careers of their own running personnel departments across the league.

Most impressively, Wolf's lineage currently features general managers representing four NFL franchises, in addition to several other senior-level evaluators for other clubs and many of the high-ranking members of the personnel staff in Green Bay.

A look at the collection of personnel men who have studied under Wolf:

Name	Current Team	Current Position	Seasons with Wolf
John Dorsey	Kansas City Chiefs	General Manager	1992-98, 2000
Reggie McKenzie	Oakland Raiders	General Manager	1994-2000
John Schneider	Seattle Seahawks	General Manager	1993-96
Ted Thompson	Green Bay Packers	General Manager	1992-99
Brian Gutekunst	Green Bay Packers	Director of College Scouting	1998-2000
Shaun Herock	Oakland Raiders	Director of College Scouting	1994-2000
Alonzo Highsmith	Green Bay Packers	Senior Personnel Executive	1999-2000
Lenny McGill	Denver Broncos	Assistant Director of College Scouting	2000
Scot McCloughan	Seattle Seahawks	Senior Personnel Executive	1994-99
Sam Seale	Green Bay Packers	West Regional Scout	1995-2000
Eliot Wolf	Green Bay Packers	Director of Pro Personnel	1999

/ETERANS



rs his Pack-

Chad Brinker enters his fourth season with the Packers' pro personnel department

after joining the team on Jan. 31, 2010. He was promoted on May 23, 2012, after two seasons as a scouting assistant. In his role as a pro scout, Brinker assists player personnel in various areas, including evaluating both college and professional players, advance scouting of upcoming opponents, in-season tryouts, and attending college pro days.

The 33-year-old Brinker originally entered the NFL in 2003 as a non-drafted free agent out of Ohio University with the New York Jets. He scored two touchdowns in preseason play before being waived in the team's final roster reduction. Brinker was re-signed by the Jets following the '03 season and was allocated to NFL Europe. He lined up at running back for the Cologne Centurions during the 2004 season before suffering a concussion in his third contest. Brinker was placed on injured reserve and was later released by the Jets.

Brinker was a four-year starter and two-time All-Mid-American Conference selection at running back for the Ohio Bobcats. As a senior, he ran for a career-best 1,099 yards and remains Ohio's fifth all-time leading rusher with 2,826 career yards. His 30 total touchdowns rank third in school history, and he also remains among the Bobcats' all-time top five in nearly every rushing category despite missing all

CHAD BRINKER

PRO SCOUT

but the first four games of his junior season after having an arachnoid cyst removed from his skull.

Brinker also competed in track at Ohio, running the 60-meter indoor and 100-meter outdoor. He received a specialized studies degree in exercise science, and is currently working toward his master's degree in sports administration at Ohio University.

Following his football career, Brinker entered the business world, working for Merck as a pharmaceutical sales representative and then later as an account manager for Stryker Medical. His passion for football never left him as he remained close to the game by also serving as the radio color analyst for Ohio University football from 2006-08. During the 2009 season, he was an assistant football coach at Westerville Central High School in Columbus, Ohio, coaching running backs and defensive backs.

A four-year letterman at Martins Ferry (Ohio) High School, Brinker was a finalist for the Mr. Ohio Football Award and a USA Today All-American. The two-time first-team all-state selection also lettered multiple times in basketball, baseball and track.

Brinker was born Nov. 5, 1979, in Wheeling, W.Va. He resides in Green Bay with his wife, Rachelle, and daughter, Madison, 1. Brinker and his family are active members of the Church of Christ in Green Bay. He also enjoys spending time with his family.





Glenn Cook enters his second year with the Packers' pro personnel department in 2013.

He joined the team on May 23, 2012, as a pro scout.

The 28-year-old Cook came to Green Bay from Indianapolis, where he worked as a scouting assistant for the Colts from June 2011 until he joined the Packers. Prior to his arrival in Indianapolis, Cook served as a graduate assistant coach in 2011 at his alma mater, the University of Miami (Fla.), where he assisted with the Hurricanes' linebackers and defensive line. He also assisted with recruiting and broke down game film as a volunteer with Miami in 2010.

Cook was a four-year letterman (2004-06, 2008) for the Hurricanes at linebacker, appearing in 47 games with 17 starts during his career. He recorded 185 tackles (96 solo), including 23½ tackles for a loss, 16 quarterback pressures, two sacks, two forced fumbles, two fumble recoveries and five passes defensed. Cook scored two touchdowns during his career on fumble recoveries at Georgia Tech (2006) and at Texas A&M (2008).

Cook was one of three team captains as a senior in '08 and paced the team with a career-high 76 tackles (44 solo), including eight stops for a loss. He started all 13 games at middle linebacker and received the Plumer Memorial Award (leadership, motivation, spirit) and Dale Melching Award (leadership) at the team's awards banquet at the conclusion of the season.

GLENN COOK

PRO SCOUT

Cook missed the entire 2007 season due to a foot injury sustained on the second day of training camp. As a junior in '06, he started 11 games and posted 64 tackles (32 solo), including four tackles for a loss, seven QB pressures and two passes defensed on his way to being named the team's Linebacker of the Year.

Cook earned a B.A. in marketing and management at Miami and also holds a master's degree from the school in sport administration.

Born in Miami, Cook attended Chaminade-Madonna College Prep in Hollywood, Fla., where he teamed with Carolina Panthers LB Jon Beason and Philadelphia Eagles CB Cary Williams to help lead the team to the state championship game in 2002. Cook was rated the No. 26 linebacker in the nation by *SuperPrep* and was named to the Florida Top 100 by the *Orlando Sentinel*. As a junior in 2001, he registered 85 tackles, including 10 for a loss, and five sacks. Cook also was a center fielder for the baseball team.

After not being selected in the 2009 NFL Draft, Cook was drafted by the Chicago Cubs in the 46th round of the 2009 Major League Baseball Draft. He went on to appear in 34 games for the Cubs' rookie-league team in Mesa, Ariz., in 2009.

Cook is single and resides in Green Bay. He enjoys spending time with his family, writing poetry and playing the piano



Sam Seale, a nine-year NFL veteran as a player, heads into his 18th season scouting col-

lege players for the Packers, his first post in player personnel. Promoted to West regional scout on May 23, 2012, Seale was hired on July 22, 1995, and maintains primary focus on the West Coast region.

The 50-year-old Seale began his NFL playing career after being picked in the eighth round of the 1984 NFL Draft by the then-Los Angeles Raiders. After one year as a wide receiver (1984) and three seasons as a defensive back/kick returner (1985-87) for the Silver and Black, Seale headed south to play for the San Diego Chargers for the next four seasons (1988-91).

After becoming a full-time starter (at cornerback) for the first time in his pro career in 1989, Seale appeared in all 16 games for San Diego in both 1990 and '91. He then returned to the Los Angeles area in 1992 to play one additional season for the Raiders and appeared in one game with the then-Los Angeles Rams in 1993.

In 121 career games, he recorded 11 interceptions, returning one for a touchdown in 1985. He also scored once on a fumble recovery (in 1988 with San Diego).



A four-time letterman (1980-83) as a running back for Western State College (Colo.), Seale averaged 5.3 yards per carry as a collegian while leading the team twice each in rushing and receiving. He also earned NAIA All-America honors in track, competing in the 60-, 100- and 200-meter events. The political science major was an All-Rocky Mountain Athletic Conference pick two seasons in football and four times in track. Seale was inducted into the Western State College Hall of Fame in 2002.

While attending Orange (N.J.) High School, Seale was an all-state performer in football his senior year and in track as a junior and senior. He earned four letters as a running back/defensive back for the football team while also lettering twice in track as a sprinter.

Seale was born Oct. 6, 1962, on the island of Barbados in the West Indies. He and his wife, Elizabeth, have two sons, Ricky (Sam Jr.), 21, and Samir, 19, and a daughter, Shi-Ann, 14. Ricky is the all-time leading rusher in San Diego prep history and is entering his senior season at Stanford University.

Seale resides in San Diego, and enjoys reading, bowling, playing golf and participating in a variety of other sports.



Now in his 13th season as an area scout, Lee Gissendaner begins his 16th season overall with the Green Bay Packers.

Named to his current position on May 15, 2001, Gissendaner originally joined the Packers in 1998 as the team's representative in the National Scouting Service and authored preliminary evaluations of all prospective seniors in upcoming NFL drafts during his initial three seasons with the club.

The 41-year-old Gissendaner began his post-football career by serving as a graduate assistant coach for Kent State University (1997) while working toward his master's degree. He subsequently was named to a scouting position with the Packers on July 8, 1998, by then-Executive Vice President/General Manager Ron Wolf.

A four-year letterman (1990-93) and three-year starter at wide receiver for Northwestern University, Gissendaner led the NCAA in punt return average (21.8 yards) in 1992. That year, he also was named Most Valuable Player in the Big Ten Conference, was a first-team All-Big Ten selection and was voted as Northwestern's team MVP. Gissendaner was named to the Big Ten's 100-Year Anniversary Team during the conference's centennial celebration in 1995.

Gissendaner graduated from Northwestern in 1994 with a degree in organizational management, and earned his master's degree in sports administration from Kent State



AREA SCOUT

in 1998

Originally chosen in the sixth round of the 1994 NFL Draft by the then-Houston Oilers, Gissendaner was released that year at the conclusion of training camp. He then spent the 1995 season with the Toronto Argonauts of the CFL and the summer of 1996 with the World League champion Scottish Claymores.

In the fall of 1996, Gissendaner returned to the U.S. and went to training camp with the Vikings, eventually spending parts of the '96 season on Minnesota's practice squad.

A four-year letterman at Stow (Ohio) Monroe Falls High School, Gissendaner was selected All-Summit County, all-metro area and team MVP at wide receiver during his senior season. A two-time all-metro pole vaulter, he earned three additional varsity letters in track. Gissendaner was inducted into the school's hall of fame in 2002.

In 1999, Gissendaner's accomplishments and community efforts were recognized as he was inducted into the City of Akron/Summit County Sports Hall of Fame.

Gissendaner was born Oct. 25, 1971, in Akron, Ohio. He and his wife, Jamie, a registered nurse, reside in Wilmington, Del., with their daughter, Leah, 5, and their son, Tyler, 1. Gissendaner's hobbies include traveling, drawing, listening to music and reading — mainly biographies and other nonfiction. He also works as a motivational speaker for youth, focusing on the importance of setting goals.

VETERANS



Alonzo Dotson begins his first season with the Packers' player personnel department

in 2013. He joined the organization on Feb. 18, 2013, as a college scout.

Dotson came to Green Bay from the University of Houston, where he worked with defensive quality control. For two seasons, he was responsible for assisting the defensive staff with administrative duties, working with the defensive line and linebackers, coordinating the offensive scout team, identifying opposing personnel packages and directly assisting defensive coordinator/linebackers coach Jamie Bryant.

During his two-year tenure, the Cougars finished 18-8, including a perfect 12-0 regular season in 2011. Houston went on to defeat Penn State in the TicketCity Bowl, finishing the year with 13 wins, the most in school history.

In 2012, Dotson helped the Cougars defense finish second in Conference USA in turnovers (31), interceptions (19) and sacks (36) and fourth in pass defense efficiency (125.3). He worked with the linebackers group that included Phillip Steward, a first-team All-Conference USA selection. Steward finished ninth in the country with 128 tackles and 10th nationally with 191/2 tackles for loss.

Dotson began his post-football career by working as an assistant under Texas High School Coaches Association Hall of Honor Head Coach Ray Seals at Houston Madison



COLLEGE SCOUT

High School for two seasons. Dotson helped defensive lineman William Moore become a finalist for the Touchdown Club of Houston Defensive Player of the Year and earn a scholarship to the University of Houston.

Dotson played collegiately at Oklahoma (2004-07), where he was a member of four BCS Bowl teams and three Big 12 champion squads. As a senior, Dotson played in all 14 games and recorded 20 tackles (16 solo), two sacks, seven QB hurries, two forced fumbles and a fumble recovery as the Sooners defeated Missouri in the Big 12 Championship and earned a bid to the Fiesta Bowl. He finished his career with 25 games played, 29 tackles (23 solo) and four sacks.

Dotson earned a degree in sociology and a minor in African-American studies from Oklahoma.

Born March 24, 1985, in Houston, Dotson attended Alief Hastings High School in Houston. As a senior, he led his team to the state playoffs, recorded 114 tackles and 12 sacks, and earned Player of the Year honors from the Houston Chronicle.

Dotson is single and resides in Green Bay. His uncle, Santana Dotson, was a 10-year NFL veteran who played six seasons for the Packers and was a member of the Super Bowl XXXI championship team. His grandfather, Alphonse Dotson, was a second-round selection by Green Bay in the 1965 NFL Draft and played four years in the American Football League. In his spare time. Alonzo enjoys skydiving. movies, food, traveling and water sports.





Mike Owen enters his second season with the Packers' player personnel department

in 2013. He joined the team on May 23, 2012, as a college scout. Owen serves as the team's National Football Scouting representative to the annual NFL Scouting Combine.

Prior to joining the Packers, the 26-year-old Owen spent two seasons as an assistant coach at his alma mater, Riverhead (N.Y.) High School, where he coached the tight ends and helped with the linebackers. He was a four-year letterman (2006-09) at Syracuse University, where he played tight end, defensive end and linebacker during his career. Elected a team captain as a senior, Owen finished his career with 36 receptions for 319 yards (8.9 avg.) and three touchdowns.

Owen played in all 12 games with 10 starts as a senior in '09 and hauled in 12 passes for 93 yards (7.8 avg.) and a TD. As a junior, he started 11 contests and ranked No. 2 on the team with 19 catches for 175 yards (9.2 avg.) and two TDs. He recorded single-game career highs for receptions (five), receiving yards (59) and receiving TDs (two) vs. Akron that season.

Owen moved to tight end prior to the 2007 season after having switched to defensive end from linebacker before



COLLEGE SCOUT

the '06 campaign. He posted a career-best three tackles on special teams vs. Louisville in 2007. Owen earned a degree in child and family studies at Syracuse.

At Riverhead (N.Y.) High, Owen was ranked the No. 18 outside linebacker in the nation by Tom Lemming on ESPN. com. He was also rated the No. 9 prospect in New York by Rivals.com and the 12th-best prospect in the state by SuperPrep. Owen played in the 2005 Governor's Bowl, an all-star game featuring the top prospects from New York and New Jersey.

As a senior in 2004, Owen recorded 51 tackles, two sacks and an interception despite battling through an elbow injury throughout the season. As a junior, he posted 113 tackles and a fumble recovery on his way to being named all-county and second-team All-Long Island. Owen was named the team MVP as a junior and earned the 2004 Pat Kelly Award for overcoming serious injury. He also won the Carl Smith Award in '03 for outstanding achievement in academics and athletics.

Owen was born June 1, 1987, in Brookhaven, N.Y. He is single and resides in Arlington, Texas. Owen enjoys spending time with his girlfriend, family and friends, and playing sports and video games.



Jon-Eric Sullivan begins his 10th season as a college scout for the Packers in 2013, and

his sixth as an area scout. Sullivan previously served as the team's National Football Scouting representative to the annual NFL Scouting Combine and authored evaluations of all prospective seniors in the Southwest region, a role since filled by Mike Owen.

Sullivan joined the team's football operations department on July 12, 2004, having previously served as a scouting intern during the team's 2003 training camp.

The 37-year-old Sullivan played his junior and senior seasons (1998-99) as a wide receiver at Gardner-Webb University in Boiling Springs, N.C. As a senior, he was named to the all-conference team after leading the Bulldogs with 43 receptions. Previously, he played at the University of South Carolina from 1995-97 before transferring to Gardner-Webb.

Sullivan attended high school at Fork Union (Va.) Military Academy, where he was an all-state defensive back his ju-



AREA SCOUT

nior year, pacing state players with nine interceptions, and then an all-state receiver as a senior. Sullivan lettered twice in football, while also receiving two letters each in indoor and outdoor track. As a senior, he was all-state in track as a member of the state champion 400-meter relay team.

Following his college football career, Sullivan served as a student-assistant receivers coach at Gardner-Webb for one season. Though officially listed as a student-assistant, he actually served as the primary position coach for the receivers.

Sullivan obtained a B.A. degree in social science from Gardner-Webb in December 2000, and then worked three years (2001-04) for GMAC's sales and credit administration departments before joining the Packers' staff.

His father, Jerry Sullivan, who has over 40 years of coaching experience, is currently the wide receivers coach for the Jacksonville Jaguars.

Sullivan and his wife, Jennifer, reside in Charlotte, N.C., with their 1-year-old daughter, Samantha. His hobbies include traveling and working out.



Richmond Williams enters his sixth year with the Packers in 2013 and second as an area

scout. Promoted on May 23, 2012, Williams previously served as the team's National Football Scouting representative to the annual NFL Scouting Combine and authored evaluations of all prospective seniors in the Southwest region. He spent the 2007 training camp as a scouting intern with the Packers.

Also in 2007, Williams volunteered as an assistant in the football office at his alma mater, the University of Iowa. His duties included helping coaches plan their recruiting trips and breaking down defensive game film.

Prior to working in the football office, the 29-year-old Williams lettered two years as a cornerback for lowa. He earned the lowa "Team Leader" award all four years of his career, given by the coaching staff to the player who made high contributions on scout and special teams during weekly preparation. Williams was teammates with former Packers DT Colin Cole, as well as several other former NFL players, including S Bob Sanders and G Robert Gallery. In 2006, Williams earned a B.A. in economics, as well as a certificate of entrepreneurship.

RICHMOND WILLIAMS

AREA SCOUT

Williams is the brother-in-law of Cole, and is the director of football operations for the Cole Group, an organization formed by Colin and his wife, Kay, that provides consultation services to high school student-athletes. Williams' duties include designing football camps and making preparations for seminars.

Born Nov. 11, 1983, in Aiken, S.C., Williams was a twosport athlete in football and track and field at North Augusta (S.C.) High School. He played cornerback and wide receiver, and was a state-champion long jumper as a senior, also participating in the 4x100-meter relay. Williams was named to the Who's Who in Scholar Student-Athletes in 2001, and was named North Augusta's Star Student-Athlete of the Week.

Williams has stayed active in the community by coaching a Little League football team, reading to elementary school students, and working at a literacy summer camp.

Nicknamed "Richey," Williams is single and resides in Dallas, Texas. His top three travel destinations are California, Florida and Hawaii. He enjoys playing basketball and watching movies.



Now entering his 18th season in the NFL, John Wojciechowski begins his second season with

the Packers' player personnel department in 2013. He joined the team on May 23, 2012, as an area scout.

Prior to coming to Green Bay, the 39-year-old Wojciechowski spent the previous nine seasons (2003-11) as the Northeast area scout for the Dallas Cowboys.

He came to Dallas after working for the Jacksonville Jaguars for five seasons (1998-2002). During his first three seasons with Jacksonville, Wojciechowski worked as the team's Southeast regional scout for the BLESTO scouting organization. He was promoted to Midwest scout by the Jaguars in 2001.

Wojciechowski's first venture into the NFL player personnel field came with the Pittsburgh Steelers, where he served as a player personnel assistant for two seasons (1996-97). With the Steelers, he evaluated both college and pro players and did quality-control work for the special teams units.

Wojciechowski (pronounced woh-jih-cow-skee) was a four-year starter at Duquesne at defensive end (1992-95) and a three-year tri-captain. As a senior in '95, he earned first-team All-Metro Atlantic Conference honors and first-team All-American honors from *Don Hansen's Football*



AREA SCOUT

Gazette. He helped lead the Dukes to their first-ever conference championship (7-0 record) and a 10-1 mark overall. The team finished the season with an ECAC Bowl victory over Wagner.

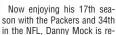
Wojciechowski finished his career at Duquesne as the school's all-time sacks leader with 24, which now ranks No. 2 on the Dukes' all-time list. He led the team in sacks each of his final three seasons, posting 9½ as a senior in 1995 (No. 2 in single-season history) and nine in 1993 (No. 5). Wojciechowski was part of a group that helped Duquesne transition from Division III to I-AA following his freshman season

Wojciechowski was also a three-year starter at catcher and designated hitter for the Dukes' baseball team. He earned a degree in business administration at Duguesne.

Born Jan. 4, 1974, in Pittsburgh, Wojciechowski attended Plum (Pa.) High School in suburban Pittsburgh. He was a first-team all-conference selection and was named to the *Pittsburgh Post-Gazette's* "Fabulous 22" team. Wojciechowski was also a team captain as a senior.

Wojciechowski and his wife, Tami, live in Pittsburgh with their sons, Holt and Taft. He enjoys spending time with his family, playing golf and fishing.





sponsible for a variety of scouting services as the team's college scouting coordinator. Mock's duties include tracking Green Bay's scouts who scour the country looking for players, coordinating all-star, combine and draft meetings and heading up the computer operations for the team's annual draft preparations.

Mock gained his first NFL experience as a member of the Atlanta Falcons' grounds crew from 1980-85. In addition to his duties on the field, Mock served as a film assistant from 1983-86. Following three seasons in the film department, the NFL moved to video and Mock was promoted to assistant video director by the Falcons in 1986.

After serving two years in that capacity, Mock turned to the player personnel side of football. For the following nine seasons (1988-96), he acted as the administrative assistant in the Falcons' player personnel department.

Having lived in the South his entire life, Mock headed north when he was named the Packers' college scouting coordinator by then-Executive Vice President/General Manager Ron Wolf on June 28, 1997.

The 52-year-old Mock attended Abraham Baldwin Agricultural College (1981-82) in Tifton, Ga., majoring in turf management and business.

DANNY

COLLEGE SCOUTING COORDINATOR

Mock had earlier attended Gilbert (Ariz.) High School while growing up in the Phoenix area. He graduated from Duluth (Ga.) High School, where he lettered three times for the basketball team. During his sophomore basketball season, Mock was a teammate of 1980 Heisman Trophy winner George Rogers, who later would go on to star in football at the University of South Carolina and play seven seasons in the NFL. Mock also was elected team captain in basketball for his senior season, leading the school to the state quarterfinals.

Mock is a member of the National Football Foundation and the Wisconsin Football Coaches Association (WFCA), acting as the Packers' liaison to the latter organization. He was honored by the WFCA In 2008, when he was awarded the Dave McClain Distinguished Service Award for his outstanding service to football in Wisconsin and again in 2011 as an inductee into the WFCA Hall of Fame. On Friday nights, he serves as the video cameraman for the De Pere High School football team.

Mock is a fan of local sports teams, including the University of Wisconsin-Green Bay women's and men's basketball teams, and the Milwaukee Brewers. He also follows the Atlanta Braves.

Born May 16, 1961, in Statesville, N.C., Mock has two daughters, Elizabeth, 23, and Sarah, 20, and resides in De Pere, Wis.



A veteran in his area of expertise, Gordon "Red" Batty is in his 20th season as equipment manager of the Green Bay Packers.

Batty is responsible for properly outfitting players with the safest and most advanced equipment, as well as ordering and maintaining all of the team's equipment and sideline apparel. Immediately prior to joining the Packers, he had spent 13 seasons (1981-93) in the same position with the then-Houston Oilers.

Long regarded as one of the best in the business, Batty was voted the NFL's Equipment Manager of the Year by his peers in 2002 at their annual meeting.

A 54-year-old native of Montreal, Batty remarkably is in his 41st season in the equipment field. He began his career in 1973 at age 14 as a ball boy for the Montreal Alouettes of the Canadian Football League. Six years later, he was elevated to the position of equipment manager for the Alouettes. During Batty's tenure in Montreal, the Alouettes won two Grey Cups (1974 and '77).

Batty subsequently joined the Oilers in June 1981, in the process becoming the NFL's youngest equipment manager



EQUIPMENT MANAGER

at age 22. He also purports to be the first native-born Canadian to garner both a Grey Cup and Super Bowl ring, and he now has two of each, the latter distinction earned when the Packers captured Super Bowls XXXI and XLV with Batty in charge of the team's equipment. He also worked his fourth Pro Bowl this past season.

Upon being named to the Packers' staff on Jan. 24, 1994, Batty became only the fifth person in club history to hold the title of equipment manager. Batty (pronounced BATTee) was born Nov. 18, 1958, in Montreal and has two children, a daughter, Chelsei, 22, and a son, Cameron, 17.

Since 1994, Batty has served as the equipment coordinator for what is now known as the NFL Players Rookie Premiere preseason event. Batty is given the duty of communicating with each rookie invitee's team equipment manager to secure equipment and jerseys utilized for trading-card photo shoots.

A devout hockey fan, Batty has also worked several NHL events over the years, including the Wayne Gretzky Fantasy Camp in 2011 and 2012. He continues to play hockey himself.



One of the more visible people in the organization, Pepper Burruss embarks upon his

21st season as the club's head trainer, his 37th in the NFL overall. Overseer of the team's medical care on a daily basis, Burruss, a certified athletic trainer and physical therapist, joined Green Bay in 1993 following 16 seasons with the New York Jets as an assistant athletic trainer.

The 59-year-old Burruss was hired by the Jets in 1977 after receiving his B.S. degree in physical therapy from Northwestern University Medical School. One year earlier, he had graduated with honors from Purdue University, where he earned a B.A. degree in health and safety education. At Purdue, Burruss was fortunate to be a student trainer working under a legend in the field, the late William "Pinky" Newell.

Burruss has won several awards during his NFL tenure. Most recently, he earned the NFL Physicians Society's Outstanding NFL Athletic Trainer award for the 2012 season at the annual NFL Scouting Combine.

The Packers' athletic training staff was honored by its peers with the NFL Athletic Training Staff of the Year award in 2011. It was the second time Burruss had won the award; the first came as a member of the Jets' athletic training staff in 1985. Burruss' Jets staff also was honored at the National Athletic Trainers Association (NATA) clinical symposium in 1994 by former Jets defensive lineman Dennis Byrd, who credited the team's emergency care as a contributing factor in his miraculous recovery from quadriplegia. Byrd had suffered a fractured neck after an on-field collision in a 1992

PEPPER BURRUSS

HEAD ATHLETIC TRAINER

game against Kansas City at the Meadowlands.

Burruss has been involved in multiple head, neck and spinal-care initiatives. In 2010, he was chosen by the NFL to represent the Professional Football Athletic Trainers Society (PFATS) on the league's Head, Neck and Spine Medical Committee, which led to his subsequent serving on both the Equipment Standards and Return to Play Criterion subcommittees.

Professionally, Burruss has served two terms on the executive committee of the PFATS, first as an AFC assistant athletic trainer representative, then as the NFC head athletic trainer representative.

A product of Wappingers Falls, N.Y., where he attended Ketcham High School, Burruss was inducted into the school's hall of fame in 2000, and in 2011, he was also inducted into the Wisconsin Athletic Trainers Association (WATA) Hall of Fame.

Born Thomas Pepper Burruss on April 15, 1954, in Beacon, N.Y., he is married to Nancy, with whom he has a son, Shane, 24, and a daughter, Christina, 19.

Also a medical practitioner, Nancy has her Ph.D. from Indiana University and is a professor at Bellin College in Green Bay, where she is also the director of the undergraduate nursing program.

Burruss currently serves on the board of directors of the Northeast Wisconsin Curative Rehabilitation Center. He is active in the Packers' annual "Rebuilding Together" (formerly "Christmas in May") house-renovation project, serving as a house co-captain.



Rob Davis, who played 12 years in the NFL, enters his sixth year as the team's direc-

tor of player development. Before being named to the new position, he had spent the previous 11 seasons as the Packers' long snapper before retiring in March 2008. He was named director of player development on March 26, 2008, by Ted Thompson, Executive Vice President, General Manager and Director of Football Operations.

As the director of player development, Davis is vital in maintaining locker-room cohesiveness and overall player health. He assists players in acclimating to their roles, both on and off the field and in the Green Bay community.

Davis also oversees the Packers' wide range of programs designed to meet the needs of players and their families in today's NFL. The department provides a framework of assistance within which players and their immediate family members can address the pressures created by daily life and complicated by the demands of playing professional football. The program is also set up to get players prepared for life after football, and helps players seek educational ovocational opportunities. Davis also developed a mentorship program, aimed at joining Packers players with community leaders who serve as professional mentors.

Davis served as the Packers' long snapper for 11 seasons (1997-2007) and played in 167 straight games in a Green Bay uniform, the third-longest streak in team history. Only Brett Favre (255) and Forrest Gregg (187) played in more consecutive games for the Packers than Davis.

Davis worked three years for an opportunity to play in the NFL, spending two training camps with the N.Y. Jets



Now enjoying his 13th year in Green Bay, Mike Eayrs is the Packers' director of research and development.

Named to the newly created position within the Packers' organizational structure on March 9, 2001, Eayrs had spent the previous 16 seasons on the football staff of the Minnesota Vikings.

Eayrs manages databases and develops research reports for coaches, player personnel and management based on the analysis of statistical and tactical trends.

Having developed computer applications within football for 32 years, Eayrs (pronounced A-ers) is in his 29th season working in the NFL. He spent the first 16 seasons as director of research and development for the Vikings. During his Minnesota tenure, the club tallied 201 victories and appeared in three NFC Championship games (1987, '98 and 2000)

Also a 13-year coaching veteran, including 11 seasons at the college level, Eayrs earned a bachelor's degree in social studies and physical education from Augsburg College in Minneapolis, where he participated in football.

ROB DAVIS

DIRECTOR OF PLAYER DEVELOPMENT

(1993-94), a year with the CFL's Baltimore Stallions (1995) and a preseason with Kansas City (1996). In 1996, Davis signed with Chicago and played all 16 games as the team's long snapper. Released by the Bears near the end of the '97 training camp, he signed with Green Bay in November and handled all long-snapping duties the last seven regular-season games, as well as all three playoff contests, including Super Bowl XXXII.

The 44-year-old Davis was named the Packers' player representative in 2005, which entails being a liaison between the players and the union and relaying proper information to the players regarding rights and benefits. Prior to 2005, he was an alternate player representative for five seasons.

Davis became the first player ever from Shippensburg (Pa.) University to play in the NFL and was named to the school's athletic hall of fame in October 2003. Accompanying his induction, he also became the first player to have his jersey retired by Shippensburg in any sport.

Davis resides in De Pere with his wife, Tara, his daughter, Marlee, 9, and his son, Kahli, 6. In his spare time, he enjoys RV camping, boating, listening to audio books and making an impact in the community.

He recently developed a program for at-risk youth called The Culture (Care, Understanding, Loyalty, Toughness, Utilization, Respect, Education). The program works with area school districts and their at-risk students through hands-on programs customized for the students with the assistance of the schools.

Davis earned his master's degree in applied leadership for teaching and learning from the University of Wisconsin-Green Bay in 2013.

MIKE EAYRS

DIRECTOR OF RESEARCH AND DEVELOPMENT

The 62-year-old Eayrs began his coaching career in Winnebago, Minn., before becoming an assistant coach at the University of South Dakota two years later in 1974. He subsequently coached at the University of Wisconsin-La Crosse (1975-80), Mankato State University (1981-83) and Luther College (1984) before joining the Vikings. During his 11 seasons in the college ranks, Eayrs received four teaching excellence awards and his teams won five conference championships.

Born Jan. 30, 1951, in West Concord, Minn., Eayrs also holds a master's degree in physical education from the University of South Dakota and an educational doctorate in physical education and recreation management from the University of Oregon.

Eayrs and his wife, Mary Jo, reside in Green Bay and have three children: Matthew, 35, Elizabeth, 33, and Brian, 31; the couple has two granddaughters, 5-year-old Ashlyn and 1-year-old Mary. In his spare time, Eayrs is an avid reader and enjoys movies and fitness.



Now in his 13th season as Green Bay's video director, Bob Eckberg is enjoying his 32nd year with the Packers overall.

In 2001, Eckberg became only the second full-time video director in franchise history.

In his position, Eckberg oversees the production and editing of all game and practice tapes for the coaching and personnel staffs, as well as the regular exchange of video with other teams. In addition, he is in charge of the purchase and maintenance of the team's vast array of video equipment.

Eckberg directs the video department's taping of all workouts on prospective players and maintains a video library of all games for the previous three years. Additionally, the video staff compiles college player-profile tapes for use during NFL Draft preparation. Eckberg also attends and shoots video of prospective players at the NFL Scouting Combine, held every February in Indianapolis.

Eckberg began his career with the Packers in the early 1970s while working in the photo department of WBAY-TV in Green Bay. While employed at the station, Eckberg



VIDEO DIRECTOR

helped process all of the Packers' game film and in 1974 started shooting end-zone-angle coaching film for home games played in Green Bay and Milwaukee. In the early 1980s, videotape technology became standard in the television industry, and the Packers purchased the film-lab setup from WBAY and hired Eckberg as assistant video director in 1982. In 1986 the entire NFL switched to videotape technology and Eckberg assisted in the decisions of which video equipment to buy. Today, the video department is completely digital, allowing the players and coaches to watch film anywhere on their iPads, laptops and other mobile devices.

In addition to almost three decades of NFL games, Eckberg also has shot numerous postseason games, including the 1987 Hula Bowl, the 1982, 1987 and 2001 Senior Bowls, the 2005 Cactus Bowl, the 2008, 2012 and 2013 Pro Bowls, and Super Bowls XXXI, XXXII and XLV.

Born Oct. 10, 1950, in Green Bay, Eckberg is a 1969 graduate of the city's Premontre High School. He and his wife, Terri, also a Green Bay native, enjoy spending time with their children and grandchildren at their family cabin in northern Wisconsin.



Hired in advance of the team's offseason training program in 2010 as strength and

conditioning assistant, Thadeus Jackson enters his fourth year with the Packers. His primary duties include designing, organizing and executing strength and conditioning procedures, as well as assisting with practice and the defensive staff on gamedays.

Prior to coming to the Packers, Jackson spent 2009 as the head strength and conditioning coach at Hinds Community College (Raymond, Miss.), the same school where he started his career. He developed all strength and conditioning and speed programs for the football team, and also assisted with the on-field coaching of the wide receivers.

Jackson started his career in sports at Hinds as a student athletic trainer from 2000-2001, working with the football, baseball, track and field, and basketball teams. He also assisted with the strength and conditioning program, specifically offseason workouts. During his first stint at Hinds, he worked with future lowa quarterback and 2002 Heisman Trophy runner-up Brad Banks.

Following the completion of his associate's degree at Hinds, Jackson moved on to the University of Alabama, where he served as a student athletic trainer from 2002-05. In 2005, he was hired as a strength and conditioning assistant at Alabama, spending the majority of his time with



STRENGTH AND CONDITIONING ASSISTANT

the football program. During his time at the school, Jackson worked with numerous future NFL players, including DeMeco Ryans (Houston/Philadelphia) and former Packers safety Charlie Peprah.

While still working at Alabama, Jackson got his first NFL experience, serving as an athletic training intern for the New England Patriots during the team's 2003 training camp.

Jackson left Alabama in 2007 to serve as a manager and training coordinator at Young Champions Academy in Waco, Texas. He developed and coordinated programs designed to teach children basic coordination, movement and sports-specific skills. He also made staff schedules, gave tours and assisted in marketing and advertising for the academy.

The 33-year-old Jackson holds a B.S. in science from the University of Alabama and is currently working toward his M.S. in strength and conditioning, which he started at Jackson State University (Jackson, Miss.).

Jackson attended New Hope High School in Columbus, Miss., starting three years and earning two letters as a defensive back. He was named team captain as a senior.

Born Sept. 1, 1980, in Columbus, Miss., Jackson is single and resides in Hobart, Wis. In his spare time, he enjoys cooking, hunting, fishing, traveling and working out. He is also an avid reader and enjoys books about leadership, health, and strength and conditioning.



Entering his 15th season with the Green Bay Packers, Matt Klein begins his eighth as

football administration coordinator. Named to the position by Head Coach Mike McCarthy in January 2006, Klein, 37, previously served as assistant director of football administration. He originally joined the Packers as administrative assistant/football in 1999, when he first worked with McCarthy, who was then serving as the team's quarterbacks coach.

Klein is responsible for coordinating all facets of the team's daily operations, including the coaching staff's schedule. He serves as a point of communication in administering every Packers practice and team function, including offseason minicamps, organized team activities and the annual training camp. Additionally, Klein serves as the coaching staff's liaison on all matters relating to the athletic training, equipment, public relations and video departments.

Klein's responsibilities also include arranging team travel for the club's home and away games; his duties include co-



FOOTBALL ADMINISTRATION COORDINATOR

ordinating air and ground transportation and securing hotel accommodations for the team, coaching staff and traveling support-staff members. In 2010, he served as part of a group of team staffers that helped plan the arrangements needed to move the organization's operations to North Texas for the week leading up to Super Bowl XLV.

Born Aug. 29, 1976, in Clintonville, Wis., Klein spent five seasons working with Barry Alvarez's football staff at the University of Wisconsin. He contributed to a program that earned berths in four bowls, including a victory in the Rose Bowl after the '98 season.

Klein left school early to accept a position with the Packers in 1999. He completed his coursework at the University of Wisconsin-Green Bay and earned his bachelor's degree in marketing, with a minor in economics.

In his spare time, Klein enjoys golf, reading and spending time with his family. He also enjoys following his friend Matt Kenseth in the NASCAR Sprint Cup Series and tries to attend at least one race per year.

Klein and his wife, Leah, live in Green Bay with their two sons, Nathan, 11, and Owen, 8.





strength and conditioning assistant. His primary duties include designing, organizing and implementing strength and conditioning programs as well as speed and agility sessions, and providing recovery strategies and nutritional quidance.

Prior to coming to Green Bay, Woodfin had served as a performance specialist at Athletes' Performance in Los Angeles since 2007, where he trained various NFL, NBA, MLB and Olympic athletes. His main focus was NFL veterans in the offseason as well as college athletes preparing for the NFL Combine. Woodfin also gained experience training tactical athletes of the United States Special Forces while at Athletes' Performance.

Before that, Woodfin worked at his alma mater, the University of Alabama at Birmingham, as well as the University of Alabama, in 2007. At UAB, he assisted with the football, men's and women's basketball, and track and field programs. Woodfin was a volunteer assistant for Alabama's football team, assisting the head strength coach with the team's in-season program.

Woodfin got his start in the field as an intern at UAB in 2006 when he helped supervise the speed, agility and strength training for the football team. He also interned briefly at Athletes' Performance in '07.



STRENGTH AND CONDITIONING ASSISTANT

As a player, Woodfin entered the NFL in April 2005 with the Packers as a non-drafted free agent linebacker out of UAB. He was released by Green Bay in the final roster reduction, but spent the first seven games of the season on the Packers' practice squad. Woodfin also spent time on the practice squads of New Orleans and Baltimore in '05, and was signed to the Ravens' active roster toward the end of the season. He was also with the Houston Texans briefly in the summer of 2007.

Woodfin was selected in the first round of the NFL Europe Draft by Frankfurt in 2007, and started for a Galaxy team that advanced to the World Bowl that season.

Woodfin finished his career at UAB as the school's alltime leading tackler with 372, and earned first-team All-Conference USA honors as a junior and senior. He recorded a then-school-record 149 tackles in 2003, topping the mark he had set in 2002 (120).

The 30-year-old Woodfin holds a B.S. in exercise science from UAB and is certified through the NSCA and USAW. He attended Prattville (Ala.) High School, where he earned allstate and all-metro honors as a senior. A four-time letterman, he also played fullback and tight end in high school.

Woodfin was born March 19, 1983, in Montgomery, Ala. He and his wife, Fawn, reside in Green Bay with their infant son, Valor. In his spare time, he enjoys hiking, mountain biking, golf, traveling, reading, working out and spending time with family and friends.



Mike Agnew Security Officer



Toula Akladios Executive Shareholder Services Manager



Sindi Anschutz Guest Services Assistant



Kenny Ansel Assistant Director of Information Technology



Stephen Ariens Web Production Intern-Packers Media Group



Jennifer Ark
Director of Stadium Services



Brandon Arndt Shipping & Receiving Coordinator



Casey Ausloos Hall of Fame Group Sales Coordinator



Jill Austinson Accounting Assistant



Craig Bagley Security Officer



Amy Baker Lambeau Field Events Administrator



Tom Bakken Assistant Equipment Manager



Bart Bartelme Fields Assistant



Mary Bartels Administrative Assistant – Finance



Jessica Bedore
Public Relations/Corporate
Communications Intern



Craig Benzel
Director of Marketing &
Corporate Sales



Duke Bobber Internet Coordinator – Packers Media Group



Rhonda Borowicz Senior Legal Assistant



Kristen Broderick Hall of Fame Assistant/ Educational Coordinator



Julie Broeckel Corporate Giving Assistant



Campbell Brown Intern Athletic Trainer



Jeanne Bruette Executive Assistant – General Manager



Pam Burnett Packers Pro Shop Buyer



Jonathan Butnick Public Relations Coordinator



Philip Caldwell Box Office Manager



Bobbi Cameron Business Services Analyst



Gavin Carrigan Packers Pro Shop Warehouse Coordinator



Doug Collins Director of Security/Risk Management



Travis Conard Computer Systems Administrator



Andy Cornelissen Data Warehouse Analyst



Diane Coron Football Administration Assistant



Justin CrabbBuilding Security Manager



Keith Cronin Manager of Guest Services



Garrison Cummings Digital Manager – Packers Media Group



Ann Dabeck Payroll Coordinator



Justin Dantzman HVAC Manager



Eric DeMars Maintenance Assistant



Cathy Dworak Manager of Community Outreach & Player/Alumni Relations



Todd Edlebeck Facilities Manager



Bobbi Jo Eisenreich Corporate Giving Assistant Manager



Ted Eisenreich
Director of Facility Operations



Bryan Engel Assistant Athletic Trainer



Michael Falk Intern Athletic Trainer



Tom Fanning Communications Manager



Kurt Fielding Assistant Athletic Trainer



Lacey Frederick
Fan Engagement Specialist



Tyler Gajewski New Media Video Coordinator – Packers Media Group



Kandi Goltz Game and Fan Development Manager



Dr. John Gray Associate Team Physician



Shea Greil Senior Partnership Services Coordinator



Zach Groen Public Relations Intern



Brad "Gus" Gustafson Manager of Atrium Operations



Mike Halbach Video Assistant



Scott Hansen Security Officer



Jerry Hanson Staff Counsel



Aaron Hart Corporate Sales Executive



Bill Hawker Manager of Corporate Sales



Kate Hogan Director of Retail Operations



Joel Hunt Fields Assistant



Wendy Jansen Lambeau Field Events Manager



Mike Jelenic Senior Computer Systems Administrator



Allen Johnson Fields Manager



LaFawn Joslin Guest Services Assistant/ Switchboard



Vic Ketchman Editor/Producer -Packers Media Group



Chris Kirby Assistant Video Director



Mitch Kluska Premium Seating Sales Executive



Marisa Kornowski Retail Operations Ecommerce Premium Seating Coordinator Marketing Manager



Julie Kostner



Dana Kressig Corporate Sales Executive -Digital Sales



Deb Kuhn Packers Pro Shop Store Manager



Becky Lamal IT Help Desk/ Administrative Assistant



Anne Larson Facilities Office Manager



Elizabeth Lasee Graphic Artist



Dennis Laurent HVAC Assistant



Nicole Ledvina Director of Human Resources



Jim Lentz **HVAC** Assistant



Julie Leung Administrative Assistant – Sales and Marketing



Darren Lohr Pro Shop Assistant/ Retail Sales



Erin Longley Lambeau Field Events Account Executive



Tammi Loritz Partnership Services Coordinator



Doug Maes Security Officer



Joan Malcheski Director of Packers Media Group and Brand Engagement



Melissa Malfroid Human Resources Generalist



Christi Marcks Administrative Assistant -Facilities



Janelle Maricque Assistant Manager -Team Stores



Melanie Marohl Salary Cap Analyst



Liz McAllister **Guest Services Assistant**



Manager of Premium Seating Sales and Service



Dr. Pat McKenzie Team Physician



Jessica Micke Community Outreach Coordinator



Mary Mikota Packers Pro Shop Warehouse Coordinator



Bill Miller Plumber/Beverage Systems Technician



Jesse Motto Security Officer



Mike Moynihan Assistant Director of Facility Operations



Andy Muckerheide Video Assistant



Scott Murphy Assistant Accounting Manager



Bryan Nehring Assistant Equipment Manager



Kevin Nelson Equipment Assistant



Lisa Nortman Partnership Services Coordinator



Ryan Nowak Technology Systems Engineer



Linda Nuthals Corporate Travel Manager



Traci Nygaard Senior Accountant



Tim Odea Equipment Assistant



Theresa Pagel Purchasing Administrative Assistant



Derek Paris Fields Assistant



Wendy Pasowicz Accounts Payable Assistant



Judy Pedersen Warehouse Assistant



Andrew Podlasik Staff Accountant



Aaron Popkey Director of Public Affairs



Peggy Prebelski Customer Service Training Manager



Sarah Quick Assistant Director of Public Relations



Bill Rasmussen Maintenance Supervisor



Michelle Ratchman Premium Seating Coordinator



Joe Reuter IT Support Specialist



Jennifer Rosin Packers Pro Shop Assistant Buyer



Bill Roubal Electrical Assistant



Sandy Roubal Corporate Giving Assistant



Justin Ruckel Network Support Specialist



Bill Schmit Security Officer



Paul Schmit Security Officer



Katie Schneekloth Direct Marketing Campaign Coordinator



Ginny Schram Guest Services Assistant/ Reception



Carla Schrank Accounting Manager



Tim Schroeder Youth Football Coordinator



Sherry Schuldes Manager of Family Programs



John Schwartz Manager of Warehouse & Concessions Operations



Patricia Scott Executive Assistant to the President



Joe Setzkorn Atrium Operations Lead



Kregg Shilbauer Manager of Audio/Visual Production



Jason Simmons Coaching Administrator



Dan Skaleski Atrium Operations Lead



Bob Slaby Security Officer



Mike Spofford Staff Writer – Packers Media Group



Laurie Taicher Security/Risk Management Assistant



Autumn Thomas-Beenenga Pro Personnel Coordinator



Scott Thompson Business Information Analyst



Dave Tilot Maintenance Supervisor



Israel Torres Atrium Operations Lead



Lisa Treichel Assistant Manager – Team Stores



Julie Van Asten Accounts Payable Assistant



Dale Vannieuwenhoven Janitorial Coordinator



Troy VanWychen IT Support Specialist



Lisa Waeghe Executive Assistant – Head Coach



Mark Wagner Director of Ticket Operations



Christine Wahlen Ticket Office Coordinator



Jason Wahlers Director of Public Relations



Clyde Watson HVAC Assistant



Sara Webb Manager of Partnership Services



Nate Weir Assistant Athletic Trainer



Andrew Wellens Building Security Supervisor



Corey Wentland Maintenance Assistant



Amanda Wery Partnership Services Fulfillment Coordinator



Wayne Wichlacz Director of Information Technology



Justin Wolf Corporate Sales Executive



John Wurzer Electrical Manager



Peter Yurek Security Officer



Ruben Zayas Security Officer



Krissy Zegers Hall of Fame and Stadium Tour Manager



Ricky Zeller Strategic Program Developer – Packers Media Group



Sue Zernicke Ticket Office Coordinator



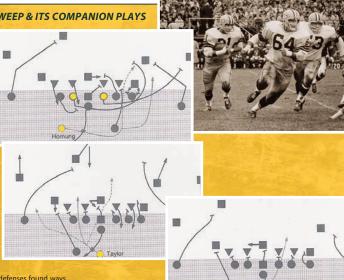
Jenny Zuege Lambeau Field Events Specialist

THE LOMBARDI SWEEP & ITS COMPANION PLAYS

Vince Lombardi was convinced that defenses had become so sophisticated that it was time for the offense to go back to the basics - to avoid frills and to carry out fundamentals well. These principles were borne out in his Green Bay sweep (top), with either Paul Hornung (5) or Jim Taylor (31) carrying the ball, following pulling guards Fuzzy Thurston (63) and Jerry Kramer (64) in a devastating end run.

The weak-side slant (lower left) and the companion play it set up (lower right) became the heart of

the Packers' offense after defenses found ways to stop the sweep. Taylor "ran to daylight" wherever he found it.









VETERANS



BARCLAY



DON BARCLAY

TACKLE/GUARD - WEST VIRGINIA

Second NFL Season Second Packers Season

Ht: 6-4 Wt: 305 • Born: April 18, 1989 • NFL Games Played/Started: 16/4 • Acquired: FA-12

PRO HIGHLIGHTS:

- Appeared in all 16 contests in 2012, the only Green Bay rookie on the offensive side of the ball to do so last season.
- Started the final four regular-season games and both playoff contests at right tackle.
- In his six total starts (including postseason), was part of an offense that averaged 32.0 points and 370.3 yards per game and committed only six turnovers over that span.
- > Was one of four rookie free agents to make Green Bay's opening-day roster in 2012.
- Saw time at tackle and guard during the 2012 preseason.
- Signed by the Packers as a non-drafted free agent on May 7, 2012.

2012 SEASON: Played in all 16 regular-season games, the only Green Bay rookie on the offensive side of the ball to accomplish that feat...Started the final four regular-season games and both playoff contests at RT after appearing on special teams in each of the first 11 games... Vs. San Francisco (Sept. 9): Made his NFL debut, appearing on special teams as a member of the kickoff return unit... Vs. Chicago (Sept. 13): Played on special teams, appearing on kickoff returns and as part of the placement protection. Had a role in the game's most memorable play, a fake FG in the second quarter. On the play, he pulled from the left side of the line of scrimmage to serve as a lead blocker for TE Tom Crabtree, who was on the receiving end of a shovel pass from P Tim Masthay. Led Crabtree through the hole before helping C/G Evan Dietrich-Smith drive S Chris Conte well away from the play and allowing Crabtree a clear path to the end zone for a 27-yard TD...Vs. Minnesota (Dec. 2): Saw the first action of his career from scrimmage when he came on in the second quarter at RT in relief of an injured T.J. Lang. Played the remainder of the game, seeing action on 50 snaps and helping the offense produce points on three of five second-half possessions (two FGs, one TD)... Vs. Detroit (Dec. 9): Made the first start of his career, opening the game at RT in place of the injured Lang, who dressed but did not play. Helped block for a rushing attack that generated 140 yards and two TDs on 25 carries (5.6 avg.). The 5.6-yard average was the highest in a game on the season (min. 25 attempts)... At Chicago (Dec. 16): Continued in his starting role at RT with Lang moving back to his customary LG position. Helped protect QB Aaron Rodgers to the tune of 291 yards and three TDs on 23-of-36 passing...Vs. Tennessee (Dec. 23): Started at RT for what was the offense's most productive outing of the sea-

AT A GLANCE ...

- Appeared in all 16 contests in 2012, the only Green Bay rookie on the offensive side of the ball to do so last season.
- Started the final four regular-season games and both playoff contests at right tackle.
 - Was one of four rookie free agents to make Green Bay's openingday roster in 2012.
- Started three years at left tackle for West Virginia and tied a school record by playing in 52 career games, including 39 consecutive contests.
- Was a fourth-team All-American selection by Phil Steele's College Football and a first-team All-Big East selection as a senior.

son. Helped block for a unit that produced a season-high 460 yards and 55 points, the most points recorded by the Packers since they posted the same number in a 55-14 win vs. Tampa Bay on Oct. 2, 1983. Part of a line that allowed just one sack as Rodgers connected on 27 of 38 passes for 342 yards and three TDs. Also helped clear the way for a ground game that recorded its fifth consecutive 100-yard outing as well as a season-high four rushing TDs...Vs. Minnesota (NFC Wild Card, Jan. 5): Made his first career postseason start, opening at RT and helping to give Rodgers time to complete 23 of 33 passes for 274 yards and a TD...San Francisco (NFC Divisional, Jan. 12): Started at RT and was matched up with second-team All-Pro LB Ahmad Brooks, limiting him to just two tackles and no sacks...2012 NFL Draft: Signed by the Packers as a nondrafted free agent on May 7, 2012.

COLLEGE: Started three years at left tackle for the Mountaineers...Tied a school record by playing in 52 career games, including 39 consecutive contests... Earned his degree in business management...Senior season (2011): Was a fourth-team All-American selection by Phil Steele's College Football and a first-team All-Big East selection...Started all 13 contests and was part of a West Virginia offense that averaged 469.5 yards per game (No. 15 in the country), 362.5 passing yards per game (No. 5) and 37.6 points per game (No. 13)...Participated in 947 plays, a high for the offense...Recorded 50 knockdowns, or 3.8 per game...Junior season (2010): Was a second-team All-Big East selection and started all 13 games...Recorded 45 knockdowns...Played critical role for a West Virginia offense that accumulated 400 or more yards of total offense in seven games...Sophomore season (2009): Started all

Don Barclay's Pro Games Played/Started

Year	Team	GP	GS
2012	Green Bay	16	4
Posts	eason	2	2

Additional statistics: Miscellaneous tackles — 1 in 2012.

CAREER TRANSACTIONS

Signed by Green Bay Packers as non-drafted free agent, May 7.

13 contests and helped the Mountaineers produce a 1,000yard rusher and a 2,000-yard passer...Produced 64 knockdowns and was part of a line that helped the Mountaineers lead the Big East in rushing yards at 185.3 per game...Redshirt freshman season (2008): Played in nine games and started one.

PERSONAL: Given name Donald Wayne Barclay III...
Last name is pronounced BAR-clay...Born in Newport News,
Va. ...Married, wife's name is Brea...High school: Lettered three years as a left tackle and defensive end at Seneca
Valley (Pa.) High...Named second-team all-state and was a
two-time all-conference selection...Played two years of basketball in high school...Community involvement: Par-

ticipated in the Green Bay Packers Golf Invitational in Kohler, Wis....**Hobbies/interests:** Enjoys spending time with his family, playing golf and playing with his dog...Would like to start his own business one day...Favorite athlete is Michael Jordan and favorite television show is *The King of Queens.*.. Fan of 1990s rock music and country music...Residence: Cranberry Township, Pa.

Abilene Christian 1	Denver1	Knoxville1	N.C. Central 1	St. Joseph's (Ind.) 1	Toledo1
Air Force1	DePaul1	La Crosse St. Teachers 1	North Carolina State 4	St. Mary's (Calif.) 7	Toronto1
Alabama25	Detroit3	Lake Forest1	North Dakota2	St. Norbert 1	Towson State1
Alabama State 1	Doane 1	Langston1	North Dakota State 2	St. Thomas2	Trinity (Conn.) 1
lbright1	Drake 1	Lawrence 4	North Texas State 1	Samford 1	Troy5
lcorn A&M 2	Duke 2	Lewis 1	Northeast Louisiana 3	San Diego State 13	Tulane11
Icorn State2	Duquesne1	Liberty 2	Northeastern2	San Francisco 3	Tulsa9
merican Intl1	East Carolina4	Lincoln (Mo.)1	N'eastern (Okla.) St 1	San Jose State5	Tuskegee3
ngelo State2	East Texas State 3	Livingston1	Northern Arizona 5	Santa Clara2	UCLA16
ppalachian State 2	Eastern Illinois1	Long Beach City 1	Northern Illinois 3	Shippensburg2	Utah8
rizona8	Eastern Kentucky 3	Loras 1 Louisiana State 17	Northern Iowa 3	South Carolina 8	Utah State11
Arizona State	Eastern Michigan 3 Eastern New Mexico 1	Louisiana State 17 Louisiana Tech 3	Northern Michigan 3 Northwestern 5	South Dakota	Valparaiso1 Vanderbilt7
Arkansas-Pine Bluff 2	Elon2	Louisville5	N'western (La.) St 4	Southeast Mo. State 1	Villanova5
Arkansas State 2	Evansville1	Loyola (Calif.)1	Notre Dame52	Southern California 33	Virginia11
Auburn18	Ferrum1	Macalester1	Ohio State26	S. Connecticut St 1	Virginia Military 1
ustin1	Florida10	Maine1	Oklahoma21	Southern Methodist 18	Virginia Tech
Ball State 5	Florida A&M 2	Manchester1	Oklahoma A&M 3	Southern Mississippi 6	Virginia Union 1
aylor11	Florida State	Marquette21	Oklahoma State 4	Southern Oregon 1	Wake Forest5
eloit 4	Fordham3	Marshall5	Oregon12	Southern Univ 5	Washington 13
Bethune-Cookman 2	Fort Hays State 1	Maryland4	Oregon State5	S'west Mo. State 1	Washington &
Bishop 2	Fresno State11	Massachusetts 3	Pacific5	S'western Louisiana 1	Jefferson 1
Black Hills State 1	Furman 2	Memphis 9	Penn State 20	Stanford12	Washington & Lee 1
Boise State 4	Gardner-Webb1	Mesa State2	Pennsylvania 1	Stephen F. Austin 1	Washington State 6
Boston College 12	Georgetown2	Miami (Fla.)11	Philander Smith 1	Stevens Pt. Teachers. 1	Wayne State 1
Bowling Green 4	Georgia16	Miami (Ohio)2	Pittsburgh18	Superior State 1	Wesleyan (Conn.) 1
Brigham Young 7	Georgia Tech9	Michigan28	Platteville St. Teachers 1	Syracuse6	Western Carolina 1
Bucknell2	Gonzaga 6	Michigan State 22	Portland State3	Tampa 1	Western Illinois 3
Buffalo 1	Graceland1	Middle Tenn. State 4	Prairie View A&M 3	Tarleton State 1	Western Kentucky 1
Cal Poly-Pomona2	Grambling State 8	Millikin2	Princeton1	Temple2	Western Michigan 6
Cal Poly-S.L. Obispo1	Gustavus Adolphus 2	Milwaukee Teachers 1	Purdue15	Tennessee20	West Liberty State 1
Cal State-Fullerton 3	Hamline 1	Minnesota44	Regina (Canada) 1	Tennessee A&I 1	West Virginia4
Cal State-Northridge 1	Hampden-Sydney 1	Minnesota-Duluth 2	Regis1	TennChattanooga2	West Virginia Tech 1
California 14 California (Pa.) 1	Hampton 1 Hardin-Simmons 3	Mississippi 8 Mississippi College 1	Rhode Island 1 Rice 6	Tennessee State 5 Texas	Wichita State
California (Pa.) 3	Hawaii3	Mississippi College 1	Richmond4	Texas A&I 4	Willamette1
California-Riverside 1	Heidelberg1	Mississippi State 8	Ripon3	Texas A&M	Wisconsin38
California StL.A 1	Henderson State 1	Mississippi Valley St2	Rutgers1	Texas A&M-Kingsville 1	Wisconsin-Eau Claire2
Carroll1	Hillsdale1	Missouri	Sacramento State 1	Texas-Arlington 3	Wisconsin-La Crosse1
Carson-Newman2	Hofstra1	Missouri So. St 1	Saginaw Valley St 1	Texas Christian12	Wisconsin Teachers2
Catawba1	Holy Cross1	Monmouth1	St. Ambrose 2	Texas-El Paso 8	Wooster1
Catholic Univ 1	Houston7	Montana 6	St. Benedict's1	Texas Mines1	Wyoming3
Centenary 1	Howard3	Montana State 4	St. Bonaventure 1	Texas Southern 3	Xavier 1
Central Arkansas 1	Howard Payne1	Morgan State1	St. Edward's 1	Texas Tech9	Yale3
Central Florida 4	Idaho1	Morningside1	St. John's2	Texas Western1	Yankton 1
Central Michigan 5	Idaho State2	Morris Brown2	St. John's (Minn.) 1	The Citadel1	
Central Oklahoma 2	Illinois9	Mount Senario1			
Central (Ohio) State 1	Illinois State3	Navy3	SCHOOLS P	RODUCING THE MO	OST PACKERS
Chadron State1	Illinois Tech1	Nebraska31			
Cincinnati6	Indiana16	Nebraska-Omaha1	 Notre Dan 	ne	52
Clark 1	Indiana State1	Nevada5	2 Minnesota		44
Clemson 9	lowa27	Nevada-Las Vegas 1			
Colgate1	Iowa State1	New Mexico5		California	
Colorado 17	Jackson State 4	New Mexico State 1			
Colorado State4	John Carroll1	New Mex. Highlands . 1			
Connecticut 4	Kalamazoo 1	N.Y., St. Univ. Cortland 1			
Cornell 1	Kansas	New York Univ1			
Creighton2	Kansas State	Norfolk State1	8 Ohio State		26
Dartmouth	Kent State 4	North Alabama4			
Delaware State	Kentucky 13 Kentucky State 1	North Carolina 16 North Carolina A&T 4		State	

DRAFT & FREE AGENTS



JARRETT BOYKIN

WIDE RECEIVER - VIRGINIA TECH

Second NFL Season Second Packers Season

Ht: 6-2 Wt: 218 • Born: November 4, 1989 • NFL Games Played/Started: 10/0 • Acquired: FA-12

PRO HIGHLIGHTS:

- ➤ Appeared in 10 contests as a rookie in 2012, catching five passes for 27 yards (5.4 avg.) and recording five tackles on special teams.
- ➤ Was one of four rookie free agents to make Green Bay's opening-day roster, joining T/G Don Barclay as the only non-drafted rookies on the offensive side of the ball to make the team
- > Secured a roster spot with his strong showing in the preseason as he led the team in receptions (13) and receiving yards (166).
- > Signed with Green Bay as a free agent on May 14, 2012, after participating in the team's rookie orientation camp on a tryout basis.
- ➤ Entered the league with the Jacksonville Jaguars earlier in the month, signing with the club as a non-drafted free agent on May 4, 2012, before being waived by the club on May 8.

2012 SEASON: Played in 10 regular-season games... Was a healthy scratch for six contests and was sidelined for both postseason games due to an ankle injury he sustained in the season finale at Minnesota...Caught five passes for 27 yards (5.4 avg.) on the season and added five tackles on special teams...Secured a spot on the 53-man roster with a strong showing in the preseason, leading the team with 13 catches for 166 yards (12.8 avg.) and one TD...At Houston (Oct. 14): Made his NFL debut, appearing on both offense and special teams, after being inactive on gameday as a healthy scratch for the first five contests... Vs. Jacksonville (Oct. 28): Appeared on offense and special teams against the team he entered the league with, seeing extended action with veteran WRs Greg Jennings (groin) and Jordy Nelson (hamstring) both sidelined due to injuries. Saw time on 22 snaps and made his first career reception on a 9-yard pass from QB Aaron Rodgers in the second quarter. Also recorded the first special teams tackle of his career... Vs. Arizona (Nov. 4): Saw time at WR with Nelson departing the game early on due to an ankle injury and finished with a career-high two catches for 7 yards (3.5 avg.)... Vs. Detroit (Dec. 9): Posted a 4-yard reception in the first half... At Minnesota (Dec. 30): Made one catch

AT A GLANCE ...

 Appeared in 10 games as a rookie in 2012, catching five passes for 27 yards (5.4 avg.) and recording five tackles on special teams.



- Signed by Green Bay on May 14, 2012, after participating in the team's rookie orientation camp on a tryout basis. Had signed with Jacksonville earlier in the month as a nondrafted free agent before being released on May 8.
- Was one of four rookie free agents to make Green Bay's openingday roster in 2012.
- A four-year letterman at Virginia Tech, he finished his career as the school's all-time leader in receptions (184) and receiving yards (2,884).
- Caught a school single-season record 61 passes as a senior in 2011

for 7 yards, a critical play in the fourth quarter that converted a fourth-and-1 at the Green Bay 43 on what was ultimately a game-tying TD drive. Caught the quick throw from Rodgers despite CB A.J. Jefferson being flagged for pass interference on the play. Sustained an ankle injury on the play and even though he hung on to the ball, he was removed from the game and did not return. The injury would sideline him for both of Green Bay's playoff contests... 2012 NFL Draft: Signed by Jacksonville as a non-drafted free agent on May 4, 2012. Was waived by the Jaguars on May 8. Signed with Green Bay on May 14 after participating in the team's rookie orientation camp on a tryout basis the previous weekend.

COLLEGE: A four-year letterman for the Hokies, he finished his career as the school's all-time leader in receptions (184) and receiving yards (2,884)...Played in 54 games with 45 starts and caught 18 TD passes...Posted 11 games with 100-plus receiving yards during his career...Earned his degree in apparel, housing and resource management...Senior season (2011): Started all 13 games and caught a single-season school-record 61 passes for 761 yards (12.5 avg.) and five TDS...Became Tech's all-time leader in receptions with a teamhous four grabs for 48 yards (12.0 avg.) at East Carolina (Sept. 10)...Caught a team-best seven passes for 120 yards (17.1 avg.), including a 60-yard TD in the fourth quarter, vs. Miami

BOYKIN'S SINGLE-GAME

CAREER HIGHS

Receptions 2, vs. Ari. (11/4/12)

Yards 9, vs. Jax. (10/28/12)

Receiving

JARRETT BOYKIN'S PRO STATISTICS

 Year
 Team
 GP
 GS
 No
 Yds
 Avg
 Lg
 TD
 Att
 Yds
 Avg
 Lg
 TD

 2012
 Green Bay
 ...
 ...
 0
 5
 27
 5.4
 9
 0
 0
 0
 0
 0
 0
 0
 0
 0
 0
 0
 0
 0
 0
 0
 0
 0
 0
 0
 0
 0
 0
 0
 0
 0
 0
 0
 0
 0
 0
 0
 0
 0
 0
 0
 0
 0
 0
 0
 0
 0
 0
 0
 0
 0
 0
 0
 0
 0
 0
 0
 0
 0
 0
 0
 0
 0
 0
 0
 0
 0
 0
 0
 0
 0
 0
 0
 0
 0
 0
 0
 0
 0
 0
 0
 0
 0
 0
 0
 0
 0

Additional statistics: Recovered one opponent onside kick attempt (vs. Ten., 12/23/12). Special teams tackles — 5 in 2012.

NFL debut: at Houston, 10/14/12

•

First NFL reception: vs. Jacksonville, 10/28/12 (9 yards, A.Rodgers)

CAREER TRANSACTIONS

2012 Signed by Jacksonville Jaguars as non-drafted free agent, May 4...Waived by Jaguars, May 8...Signed by Green Bay Packers, May 14. (Oct. 8). Broke the school's career receiving yardage mark with a 12-yard grab late in the first half against the Hurricanes... Broke Ernest Wilford's single-season reception record with three grabs for 58 yards (19.3 avg.) in the ACC title game vs. Clemson (Dec. 3)...Junior season (2010): Started all 14 games and led the Hokies with 53 catches for a career-best 847 yards (16.0 avg.) and a career-high six TDs...Hauled in three passes for 118 yards (39.3 avg.), including a career-long 69-yard TD catch, vs. East Carolina (Sept. 18)...Caught a season-high eight passes for 117 yards (14.7 avg.) vs. Central Michigan (Oct. 9)...Sophomore season (2009): Played in all 13 games with 10 starts and led the team with 40 catches for 835 yards (20.9 avg.), including a career-high four 100-yard receiving games... Had five receiving TDs and another TD on a fumble

JARRETT BOYKIN GAME-BY-GAME

2012, GREEN BAY

LOIL, OILLLIE DALI											
Date		Opp (GΡ	GS	No '	Yds	Avg	Lg '	TD		
09/09		SF-L		(i	nac	tive)					
09/13		Chi-W		(i	nac	tive)					
09/24	at	Sea-L		(i	nac	tive)					
09/30		NO-W		(i	nac	tive)					
10/07	at	Ind-L		(i	nac	tive)					
10/14	at	Hou-W	1	0	0	0	0.0	0	0		
10/21	at	StL-W	1	0	0	0	0.0	0	0		
10/28		Jax-W	1	0	1	9	9.0	9	0		
11/04		Ari-W	1	0	2	7	3.5	6	0		
11/18	at	Det-W		(i	nac	tive)					
11/25	at	NYG-L	1	0	0	0	0.0	0	0		
12/02		Min-W	1	0	0	0	0.0	0	0		
12/09		Det-W	1	0	1	4	4.0	4	0		
12/16	at	Chi-W	1	0	0	0	0.0	0	0		
12/23		Ten-W	1	0	0	0	0.0	0	0		
12/30	at	Min-L	1	0	1	7	7.0	7	0		
'12 T	OT	ALS	10	0	5	27	5.4	9	0		
01/05		Min-W	1 ((inac	tive	— a	nkle)	1			

01/12 at SF-L² (inactive — ankle)

*NFC Wild Card Playoff; *NFC Divisional Playoff

recovery...Posted 144 yards on six grabs (24.0 avg.) at Duke (Oct. 3)...Recorded a career-high 164 receiving yards and a TD on six catches (27.3 avg.) vs. North Carolina State (Nov. 21)... Hauled in four passes for 120 yards (30.0 avg.) in the Chick-fill-A Bowl win over Tennessee (Dec. 31)...**Freshman season (2008)**: Led the team in receiving yards (441) and finished second in catches (30) as a true freshman when he appeared in all 14 games with eight starts...Caught four passes for 89 yards (22.3 avg.) at Florida State (Oct. 25)...Posted his first career TD catch on a 19-yard scoring grab vs. Duke (Nov. 22), finishing the game with four catches for 67 yards (16.8 avg.)... Had a season-high six catches for 65 yards (10.8 avg.) and a TD vs. Virginia (Nov. 29).

PERSONAL: Given name Jarrett Boykin Jr. ...Born in Chattanooga, Tenn. ... His father passed away when he was a baby...Cousin, DeAngelo Lloyd, played DE at the University of Tennessee and went to training camp with the Packers as a non-drafted free agent in 2001... High school: Was a firstteam all-state selection by The Associated Press as a senior at Butler High in Charlotte, N.C. ... Caught 60 passes for 1,252 yards (20.9 avg.) and 17 TDs as a senior...Added 276 rushing yards and eight TDs on the ground...Posted 476 receiving yards as a junior...Also returned punts and kickoffs...Community involvement: Participated in the "Relay For Life" at Virginia Tech to benefit the American Cancer Society... Hobbies/interests: Enjoys drawing, fishing and playing basketball...Lists favorite athletes as Michael Jordan and Larry Fitzgerald and favorite recording artists as Wiz Khalifa, Wale and J. Cole...Residence: Charlotte, N.C.

1962 WORLD CHAMPIONS



Front Row: Elijah Pitts, Ed Blaine, Earl Gros, Gary Barnes, Ron Gassert, Oscar Donahue, Ron Kostelnik; Second Row: Willie Wood, John Symank, Hank Gremminger, Dan Currie, Herb Adderley, Nelson Toburen, John Roach, Forrest Gregg; Third Row: Jim Ringo, Bart Starr, Gary Knafelc, Jerry Kramer, Fuzzy Thurston, Jesse Whittenton, Lew Carpenter, Tom Moore; Fourth Row: Equipment Manager Dad Braisher, Bob Skoronski, Ray Nitschke, Ken Iman, Willie Davis, Henry Jordan, Trainer Bud Jorgensen; Back Row: Bill Quinlan, Norm Masters, Boyd Dowler, Jim Taylor, Ron Kramer, Bill Forester, Dave Hanner, Paul Hornung.



BRYAN BULAGA

TACKLE IOWA

Fourth NFL Season Fourth Packers Season

Ht: 6-5 Wt: 314 • Born: March 21, 1989 • NFL Games Played/Started: 37/33 • Acquired: D1-10

PRO HIGHLIGHTS:

- > Played in 37 games with 33 starts at right tackle in his first three seasons as a pro.
- ➤ Part of a line that has helped the Packers average 28.8 points per game from 2010-12, No. 3 in the NFL over that span, and 374.2 yards per game, No. 6 in the league.
- > Was limited to nine games in 2012 after sustaining a seasonending hip injury in the first half of the Week 9 contest vs. Arizona.
- Allowed just one sack in 2011, according to STATS LLC.
- ➤ As a rookie in 2010, started the final 12 regular-season games and all four postseason contests at RT after taking over for veteran Mark Tauscher (shoulder).
- ➤ His 12 starts in '10 were the most in the regular season by a Packers rookie tackle since Tauscher's 14 in 2000.
- > Named to the All-Rookie team by Pro Football Weekly/ PFWA in 2010.
- ➤ Capped his impressive rookie season by becoming the youngest player, according to STATS LLC, to ever start in the Super Bowl (21 years, 322 days) and turned in a commendable performance against Pittsburgh pass rusher LaMarr Woodley.
- ➤ Was the fourth offensive tackle selected in the 2010 NFL Draft (No. 23 overall). Became the first offensive lineman to be selected in the first round by the Packers since Ross Verba in 1997 and the third lowa offensive lineman to be selected in the first round in team history (Verba, Ron Hallstrom in 1982).

2012 SEASON: Opened each of the first nine games at RT before a hip injury cut short his season...Helped the offense rank No. 5 in the league in scoring (27.1) and No. 2 in fewest giveaways (16), which also was tied for the second-fewest turnovers in franchise history... Vs. San Francisco (Sept. 9): Part of a line that allowed QB Aaron Rodgers time to complete 30 of 44 passes for 303 yards and two TDs against a talented 49ers front seven... Vs. New Orleans (Sept. 30): Helped the offense register 421 yards and a season-high 30 first downs. Part of a line that did not allow a sack and helped Rodgers connect on 31 of 41 passes for 319 yards and four TDs...At Houston (Oct. 14): Member of a line that turned in an outstanding all-around performance in the 42-24 win against what was the NFL's No. 3-ranked defense entering the game. Helped the offense produce 427 yards, including 338 passing yards and a franchise-record-tying six TD passes from Rodgers... At St. Louis (Oct. 21): Spent much of the game matched up with standout DE Chris Long, limiting him to just one assisted tackle and no sacks as Rodgers threw for 342 yards and three TDs with no INTs on 30-of-37 passing... Vs. Arizona (Nov. 4): Suffered a hip injury on a second-quarter run by WR Randall Cobb, who had lined up in the backfield on the play. Did not return to the game and the injury was later deemed a seasonending one. Was placed on injured reserve on Nov. 12.

2011: Started all 12 games that he appeared in, as well as the team's playoff contest...Helped the offense set franchise records for points (560), also the second most in NFL history, total net yards (6,482), total net passing yards (4,924) and fewest giveaways (14)...Blocked for Rodgers as he was named the NFL Most Valuable Player by *The Associated Press*

AT A GLANCE ...

- Started 33 contests at right tackle in his first three seasons as a pro.
- Was limited to nine games in 2012 after sustaining a season-ending hip injury in the first half of the Week 9 contest vs. Arizona.
- Opened the final 12 games of 2010 and the entire postseason at RT after taking over for injured veteran Mark Tauscher (shoulder), the most regular-season starts by a Packers rookie tackle since Tauscher's 14 in 2000.
- Named to the Pro Football Weekly/PFWA All-Rookie team in 2010
- Started 23 of 26 games at left tackle over his final two college seasons at lowa, missing three games in 2009 due to thyroid condition
- Was the first offensive lineman selected in the first round by the Packers since 1997 (Ross Verba) and the third offensive lineman from lowa taken in the first round in team history (Verba, Ron Hallstrom in 1982).
- A star two-way player as a high schooler, he was recruited by several major college programs as a defensive lineman.

after setting an NFL single-season record for passer rating (122.5) and team marks for touchdown passes (45), passing yards (4,643), yards per attempt (9.25), completion percentage (68.3) and 300-yard games (eight)...Allowed just one sack on the season, according to STATS LLC...Started each of the first three games before suffering a knee injury at Chicago in Week 3, which forced him to miss the next two contests (vs. Denver, at Atlanta)...Sustained a sprain around his kneecap at Kansas City in Week 15 and was sidelined for the final two regular-season games vs. Chicago and Detroit... At Carolina (Sept. 18): Helped the offense register a 419-yard, 30-point outing and match a season low with only one sack allowed. Made a key drive block on DE Greg Hardy on RB James Starks' game-long 40-yard run in the third quarter... At Minnesota (Oct. 23): Helped block for another prolific performance by Rodgers, one that saw him throw for 335 yards and three TDs en route to the second-highest passer rating of his career (146.5). Was an integral part of the "four-minute" situational drive at the end of the game that allowed Starks to pound out 55 yards on six carries as the Packers ran out the final 2:30... Vs. Minnesota (Nov. 14): Helped the offense rack up 38 points and provided time for Rodgers to complete 23 of 30 passes for 250 yards and four TDs. It marked his third straight 140-plus rating game as Rodgers joined Kurt Warner (1999) as the only QBs in NFL history to accomplish that feat...At Detroit (Nov. 24): Helped silence a vaunted Detroit front, allowing Rodgers time to complete 22 of 33 passes for 307 vards and two TDs as he posted an NFL-record 11th straight game with a 110-plus passer rating... At N.Y. Giants (Dec. 4): Held up well in protection once again, facing several of the Giants' talented linemen as the offense allowed only two sacks. Helped Rodgers throw for 369 yards, his franchise-record eighth 300-yard game of the season, and four TDs.

2010: Competed in training camp for the starting LG position, began the season as the top reserve at LT and LG, and then took over as the starting RT in Week 5 when Tauscher was

lost for the season to a shoulder injury...Went on to start the final 12 games of the regular season and the entire postseason at RT...Named to the All-Rookie team by Pro Football Weekly/ PFWA...At Philadelphia (Sept. 12): Made his NFL debut on special teams, blocking on FGs and PATs... Vs. Buffalo (Sept. 19): Saw his first regular-season playing time at LT in relief of Chad Clifton (knee), entering the game with just under six minutes left in the second quarter and playing the rest of the way...At Washington (Oct. 10): Made first NFL start at Washington (Oct. 10), at RT in place of Tauscher. Blocked for team's season-high 157 rushing yards on just 17 carries (9.2 avg.), the first time in franchise history that the Packers rushed for 150-plus yards on fewer than 20 attempts in a regular-season game...Vs. Pittsburgh (Super Bowl XLV, Feb. 6): Became the youngest player, according to STATS LLC, to start in the Super Bowl (21 years, 322 days), besting the mark set by Denver WR Ricky Nattiel (22 years, six days) in Super Bowl XXII vs. Washington. Turned in one of his best performances of the season against Woodley, limiting him to just one sack...2010 Draft: Selected in the first round at No. 23 overall, the fourth OT taken. Became the first offensive lineman selected in the first round by the Packers since Verba in '97 and the third lowa offensive lineman selected in the first round in team history (Verba, Hallstrom in '82).

COLLEGE: Played in 30 games for lowa with 28 starts in three seasons, 23 of them at LT...Allowed just 31/2 sacks and was penalized only five times in his career...Played with current teammates Mike Daniels, Dezman Moses and Micah Hyde with the Hawkeyes...Chose Iowa in part because of the opportunity to play offensive line, and also because lowa City reminded him most of his hometown...Majored in communication studies...Junior season (2009): Started 10 of 13 games at LT, missing three games following the season opener with a thyroid condition...A cold or flu virus settled into his thyroid, causing weakness and fatigue during any periods of exertion... Even after returning to the lineup, needed another three games to feel back to full strength...Still, was named Big Ten Offensive Lineman of the Year, becoming the sixth Hawkeye to receive the honor, along with Robert Gallery (2003), Eric Steinbach (2002), Mike Devlin (1992), Dave Croston (1986) and Mike Haight (1985)...Also was a first-team All-America selection by Sporting News, with other All-America honors coming from the Walter Camp Football Foundation and The Associated Press (both second team), CollegeFootballNews.com (third team), and Pro Football Weekly (honorable mention)...Named firstteam All-Big Ten by the league's coaches and media, Sporting News and Phil Steele's College Football...One of four juniors named to team's 2009 leadership group...Allowed two sacks on 392 pass plays, both coming vs. Michigan DE Brandon Graham (Oct. 10), the No. 13 overall pick in the first round of the 2010 draft by Philadelphia who had 31/2 total tackles for loss in the contest...Closed college career at Orange Bowl in Miami vs. Georgia Tech (Jan. 5), limiting DE Derrick Morgan, drafted No. 16 overall in the first round by Tennessee in 2010, to just three tackles; key block on Morgan cleared way for RB Brandon Wegher's 32-yard TD run to seal 24-14 win... Sophomore season (2008): Started all 13 games at LT, earning second-team All-Big Ten honors from league's coaches and honorable mention from media...Named first-team All-Big Ten by Phil Steele's College Football and Sophomore All-American by CollegeFootballNews.com...In 835 total snaps, was penalized just twice, and on 320 pass plays allowed only 11/2 sacks... Helped rushing offense, led by future N.Y. Jets draft pick RB Shonn Greene, top 200 yards six times...Made first start at LT vs. Maine (Aug. 30)... Aided ground game in churning out season-best 254 rushing yards, including 217 with four TDs from Greene, vs. Wisconsin (Oct. 18)...Helped offense rush for 248 yards vs. Purdue (Nov. 15), and on 14-yard TD run by Greene, threw a block on fellow 2010 Green Bay draftee Mike Neal, though the two did not go head-to-head throughout the game...Freshman season (2007): Played in seven games, with five starts at LG, playing every offensive snap in those five starts to close the season...One of 11 true freshmen to see action for the Hawkeyes...Named to Freshman All-Big Ten team by Sporting News...After coming off the bench to play in season opener vs. Northern Illinois (Sept. 1), missed the next five contests with a shoulder injury... Made his first career start, at LG, at Purdue (Oct. 20)...Started at LG vs. Michigan State (Oct. 27) as offense rushed for 230 yards in double-OT win to start a three-game winning streak.

PERSONAL: Given name Bryan Joseph Bulaga...Last name is pronounced buh-LAH-guh...Born in Barrington, III. ... Married, wife's name is Abbie... High school: As a senior at Marian Central Catholic High (Woodstock, III.), earned Parade and PrepStar first-team All-America honors, plus second-team recognition from USA Today...Also earned first-team all-state honors from the Illinois High School Football Coaches Association, the Chicago Tribune and the Champaign News-Gazette, and was named Suburban Catholic Conference and Northwest Herald Area Player of the Year...A two-year varsity captain who did not allow a sack as a LT in his career; also played DE, LB and TE...As a junior, was named first-team all-area by the Chicago Sun-Times...In his career, recorded 261 career tackles, with 46 for loss, 31 sacks and one INT, with 23 of the sacks coming at DE as a senior... As a TE, posted 35 career receptions for 665 yards (19.0 avg.) and 10 TDs, plus three twopoint conversions...Also lettered one year each in baseball and basketball...Community involvement: Participated in the Green Bay Packers Golf Invitational in Kohler, Wis. ... Helped coach kids at the annual Junior Power Pack football clinic...Also supported the Jerry Parins Cruise for Cancer with an autograph signing and attended the local Families of Children with Cancer holiday party...Participated in the Edgar Bennett Celebrity Bowl-A-Thon...In college, participated in an effort to help flood victims in Cedar Rapids, Iowa... Hobbies/ interests: Once worked at his uncle's Avis rental-car business...Visited Atlantis last offseason and Jamaica this past offseason...Enjoys watching movies, reading, and playing golf and video games...Lists Game of Thrones as his favorite TV show and The Dark Knight as his favorite movie...Residence: Crystal Lake, III.

BRYAN BULAGA'S PRO GAMES PLAYED/STARTED

Year	Team GP	GS
2010	Green Bay 16	12
2011	Green Bay	12
2012	Green Bay 9	9
NFL to	otals (three years)37	33
Postse	eason 5	5

On injured reserve for Packers' two games during 2012

Additional statistics: Miscellaneous tackles — 2 in 2010.

NFL debut: at Philadelphia, 9/12/10 First NFL start: at Washington, 10/10/10

CAREER TRANSACTIONS

Selected by Green Bay Packers in first round **2010** (23rd overall) of '10 NFL Draft, April 22... Signed first contract, July 30.

2012 Placed on injured reserve (hip), Nov. 12. BURNET



MORGAN BURNETT

SAFETY - GEORGIA TECH

Fourth NFL Season Fourth Packers Season

Ht: 6-1 Wt: 209 • Born: January 13, 1989 • NFL Games Played/Started: 36/36 • Acquired: D3-10

PRO HIGHLIGHTS:

- ➤ Opened each of the team's 16 games (plus both playoff contests) for the second consecutive season in 2012, pushing his starting streak to 35 games (including playoffs). Finished second on the defense with a career-high 137 tackles (97 solo), a career-best two sacks, 13 passes defensed, two forced fumbles, an interception and a fumble recovery.
- ➤ Participated in all 1,088 plays for the Packers' defense in 2012, and, according to NFL participation statistics, was one of only four non-offensive linemen in the NFL to appear on 100 percent of his team's snaps, joining St. Louis LB James Laurinaitis, Indianapolis QB Andrew Luck and San Diego QB Philip Rivers.
- Started each of the team's 16 regular-season games in 2011, the first two at strong safety and the final 14 at free safety in place of an injured Nick Collins (neck), one of only two Green Bay defenders to start all 16 games (NT B.J. Raji).
- > Suffered a hand injury in practice in advance of the team's Week 6 contest vs. St. Louis in 2011, but remained in the lineup and played the ensuing six games with a cast on.
- Despite the injury, continued to fill in the statistics sheet in first full season of action, posting a secondary-high 107 tackles (83 solo) and new career highs in passes defensed (14), interceptions (three), forced fumbles (two) and fumble recoveries (two). Also added his first career sack.
- ➤ Was one of only two players on the team (CB Charles Woodson) to record a sack, an interception, a fumble recovery and a forced fumble in 2011.
- Posted three INTs in the season's first three games, and combined with his one in the first four games of 2010, became the first Packer since S Chuck Cecil in 1988 to have four INTs in his first seven NFL games.
- ➤ Started the first four games at SS before his rookie campaign was cut short by a season-ending knee injury (ACL) sustained in Week 4. Became just the second Packers rookie to open the season as a starter at safety since Cecil in 1988, joining Collins (2005).
- ➤ Was selected by the Packers in the third round of the 2010 NFL Draft with the No. 71 overall pick. Green Bay traded up 15 spots from No. 86 to get him, surrendering that selection plus a fourth-round pick (No. 122 overall) to the Philadelphia Eagles, the third straight year GM Ted Thompson moved up in the draft to select a defensive player.

2012 SEASON: Solidified himself as a leader on the back end, starting every game for the second consecutive season and finishing second on defense with a career-high 137 tackles (97 solo)...Also posted a career-best two sacks, 13 passes defensed, two interceptions, two forced fumbles and a fumble recovery...Became the leader of the young safety group after the veteran Woodson sustained a broken collarbone in Week 7 at St. Louis and missed the remainder of the regular season...Moved over to start the final nine games at SS, pairing with a combination of second-year man M.D. Jennings and rookie Jerron McMillian, and helping to serve as the last line for a pass defense that ranked

AT A GLANCE ...

 Has solidified himself as a core member of the team's secondary, having started 35 consecutive games (including playoffs) between the two safety positions.



- In 2010, joined Nick Collins in becoming only the second Packers rookie to open the season as a starter at safety since Chuck Cecil in 1988. Started the first four games of his rookie season at SS before sustaining a season-ending knee injury vs. Detroit in Week 4.
- In just three seasons at Georgia Tech, intercepted 14 passes, two shy of the school's career record.
- Earned second-team All-America and first-team All-ACC honors as a sophomore in 2008, when he picked off seven passes and posted a career-high 93 tackles.
- Packers traded up 15 spots in the third round to select him in 2010, the third straight year GM Ted Thompson traded up to select a defensive player (Jeremy Thompson in 2008, Clay Matthews in 2009).
- Ran back four interceptions for TDs over his final two seasons at North Clayton High School in College Park, Ga.

No. 4 in the NFL in opponent QB rating (76.8)...According to league participation information, he appeared on all 1,088 of the Packers' defensive snaps, one of only two defenders (Laurinaitis) and four non-offensive linemen in the NFL to achieve 100-percent participation in 2012...Vs. New Orleans (Sept. 30): Finished as the team's leading tackler with 13 stops (six solo) and a pass defensed. Made a key tackle for loss on a short pass from QB Drew Brees to RB Mark Ingram on a first-down play from the Green Bay 1-yard line in the third quarter. The subsequent two plays were incomplete passes and New Orleans was forced to attempt a FG on fourth down... Vs. Jacksonville (Oct. 28): Started at SS instead of his customary FS position due to Woodson's injury, responding with a strong, well-rounded performance. Finished with 11 tackles (nine solo), a sack, both a forced and recovered fumble, and three passes defensed during the game. Tallied the second sack of his career when he came free on a blitz early in the third quarter and dropped QB Blaine Gabbert for a 16-yard loss, also managing to jar the ball loose from Gabbert's grasp on their way to the ground. Earlier in the game, recovered a fumble when he pounced on a loose ball that LB Brad Jones punched free from RB Rashad Jennings...At Detroit (Nov. 18): Posted a secondary-high nine tackles (eight solo) and his career-high second sack of the season, throwing QB Matthew Stafford for a 9-yard loss in the first quarter... Vs. Minnesota (Dec. 2): Had one of his most impactful games as a pro, making two game-changing INTs inside the Green Bay 20-yard line in the third quarter with the Vikings threatening to score. According to the Elias Sports Bureau, he became the first Packer to record two INTs in the same game on plays that both started at the Green Bay 25-yard line or in since CB Doug Evans did so vs. Minnesota on Oct. 22, 1995. The first turnover came early in the second half when he intercepted a throw from QB Christian Ponder intended for WR Michael Jenkins in the end zone. Came back to haunt the Vikings again on the final play of the third quarter when he was matched against TE Kyle Rudolph, who he undercut on a deep crossing route

toward the sideline, diving to pick off Ponder's pass at the Green Bay 13. The pair of INTs marked the second multi-INT game of his career (also at Chicago, Sept. 25, 2011). Finished the game with a secondary-leading nine tackles and three passes defensed... At Chicago (Dec. 16): Part of a pass defense that limited Chicago to just 107 net passing yards and held them without a third-down conversion during the game. Finished with eight tackles (all solo), a forced fumble and a pass defensed. Fumble came late in the second quarter after he punched the ball loose from WR Brandon Marshall near the line of scrimmage, but it was recovered by Bears T Jonathan Scott.

2011: Hit the ground running in training camp, guickly reclaiming his starting position at SS opposite the veteran Collins in the defensive backfield...Wound up starting all 16 games of the regular season, joining Raji as the only two defensive players to do so...Opened the first two games at SS, but played out the remaining 14 at FS following a seasonending neck injury to Collins in Week 2...Suffered an injury of his own when he sustained a fracture in his right hand during practice leading up to the team's Week 6 game vs. St. Louis...Played the ensuing six contests with a cast covering his hand, but still managed to set what were then career highs in every major statistical category...Led the secondary and finished second on the team with 107 tackles (83 solo) and posted 14 passes defensed, three INTs, two forced fumbles, two fumble recoveries and a sack...Joined Woodson as the only two players on the team to record a sack, an interception, a forced fumble and a fumble recovery during the season... Vs. New Orleans (Sept. 8): Started his first regular-season game since Week 4 of 2010 and picked up where he left off, posting a career-high and team-leading 14 tackles (nine solo) from the SS position. Most critical tackle came on the game's final play, when he came over the top of the first wave of defenders at the goal line and teamed with LB Clay Matthews to stop Ingram from advancing as time expired, preserving the 42-34 win...At Carolina (Sept. 18): Showed his dynamic array of skills throughout the game, finishing with three tackles (all solo), a sack, a forced fumble and an INT. Forced fumble came when he punched the ball out from WR Steve Smith following a 25-yard gain in the third quarter and it was recovered by Woodson. On the following possession, made his third career INT on an overthrown ball by former Atlanta high school foe, QB Cam Newton. Was in a deep zone behind WR Legedu Naanee, who was running to the post when the ball sailed beyond his hands and Burnett dove at the Carolina 49 to pick it off. First career sack came later when his coverage responsibility. TE Greg Olsen, stayed in to block and he chased a rolling Newton to the right sideline, dropping him for a 3-yard loss. Became the first Packers defender since Woodson (Nov. 26, 2009, at Detroit) to record a sack, INT and forced fumble in the same game...At Chicago (Sept. 25): Led the secondary and placed second on the defense with six tackles (all solo) and two passes defensed, posting the first two-INT game of his young career. Flashed his impressive range on the first INT in the first guarter when he came from the hashes to haul in a deep QB Jay Cutler pass intended for WR Roy Williams along the Chicago sideline. The second INT

came early in the fourth quarter when Cutler sailed a throw to Williams and he reached back to make the INT. With the two INTs, became the first Packer since Cecil in 1988 to record four INTs in his first seven NFL games. Also teamed with Woodson to become the first Packers teammates to register two-INT games in back-to-back weeks since Cecil and CB Ron Pitts did so in Weeks 5-6 in 1988... Vs. St. Louis (Oct. 16): Suffered a fracture in his right hand at practice during the week and played the game with a club cast. Still managed to place third on the defense with 10 tackles (five solo) and posted his second forced fumble of the season. Lowered his shoulder into the back of RB Steven Jackson on a fourth-quarter carry, jarring the ball loose on impact, though it was recovered by St. Louis... Vs. Detroit (Jan. 1): Made six tackles (five solo) and added two passes defensed and a fumble recovery. Was involved in his fifth turnover play of the season when he picked up a fumble caused by LB Desmond Bishop in the first quarter and returned it 15 yards. The Green Bay offense would score a TD seven plays later... Vs. N.Y. Giants (NFC Divisional, Jan. 15): Made his playoff debut, finishing with five tackles (four solo), two passes defensed and an INT. The INT came in the second guarter after he'd dropped into a zone coverage and dove forward to catch an overthrown pass from QB Eli Manning intended for WR Hakeem Nicks, returning it 12 yards on what was the Giants' lone turnover of the game.

2010: Opened the first four games of the season at SS before sustaining a season-ending injury to his left knee in Week 4 vs. Detroit...Recorded 15 tackles (12 solo) and an interception in four games...Placed on injured reserve on Oct. 7...At Philadelphia (Sept. 12): Joined teammate Collins (2005) as the only Packers rookie safeties to start a season opener since Cecil in 1988. Recorded four tackles (three solo), tied for second among DBs, in his NFL debut. Part of a secondary that limited WRs Jeremy Maclin and DeSean Jackson to a combined eight catches for 68 yards. Along with CB Sam Shields, who started at nickel CB, became the first Green Bay rookie defensive-back tandem to start the season opener since the AFL-NFL merger in 1970. They were the first rookie duo to both start a regular-season game in the secondary since Collins and CB Mike Hawkins did so at Baltimore (Dec. 19, 2005)... Vs. Buffalo (Sept. 19): Posted his first career interception in the 34-7 win over his former college coach, Bills head coach Chan Gailey. On the Bills' opening drive of the fourth quarter, attacked the line of scrimmage before the snap and met WR Roscoe Parrish immediately as a Trent Edwards pass arrived, wrestling the ball away for his first career INT at the Green Bay 43. The turnover led to a five-play, 52-yard TD drive that put the Packers ahead, 34-7. Added four tackles (three solo) and a pass defensed, including a stop of RB Marshawn Lynch for no gain up the middle on the play before his INT... Vs. Detroit (Oct. 3): Posted three tackles (two solo) in 23 snaps, but suffered a torn ACL in his left knee, ending his debut season...2010 Draft: Selected by the Packers in the third round with the No. 71 overall pick. Green Bay traded up 15 spots, from No. 86, to get him by surrendering that selection plus a fourth-round pick (No. 122 overall) to the Philadelphia Eagles, the third straight year Thompson moved up in

	EEN BAY PACI ST SPECIAL TEA		(LES, S	EASON		1			
35	John Dorsey	1984	24	Mike C. McCoy	1976	22	Steve Wagner	1979	
34	Guy Prather	1981	23	Steve Wagner	1977		Mike Jolly	1980	
30	John Dorsey	1985		Steve Wagner	1978		Jim Laughlin	1983	
29	Randy Scott	1981		Guy Prather	1982		Cliff Lewis	1984	
	Cliff Lewis	1983		Burnell Dent	1989		Jackie Harris	1990	
26	Guy Prather	1984		Marviel Underwood	2005		Paris Lenon	2002	
25	Jason Hunter	2007					Brady Poppinga	2005	
							Desmond Bishop	2009	since 1976

the draft to select a defensive player. Became the first player drafted by the Packers out of Georgia Tech since WR Charlie Simmons (sixth round, 1995) and was the highest-drafted safety out of Georgia Tech since Travares Tillman (Buffalo, 2000, second round, No. 58 overall).

COLLEGE: Intercepted 14 passes in three seasons for the Yellow Jackets, which was tied for second most in school history at the time of his departure, behind only the 16 of Willie Clay (1988-91)...Also compiled 235 career tackles (147 solo), eighth most by a Georgia Tech defensive back and just five tackles shy of cracking the top five...Played in 40 career games, starting 28, with all but one start coming at S (the other at CB)...Had 13½ tackles for loss, including one sack, plus two forced fumbles, two fumble recoveries, and 27 passes defensed...Majored in management...Junior season (2009): A second-team All-ACC pick and team captain, he was a preseason candidate for the Jim Thorpe and Bronko Nagurski awards...Started all 14 games despite playing four contests with a cast on his hand for a broken thumb, leading the team in INTs for the third straight year and ranking second in tackles...Registered 85 tackles (48 solo), four tackles for loss, four INTs, eight passes defensed, a blocked kick, a forced fumble and a fumble recovery... Intercepted two passes for the third time in his career vs. North Carolina (Sept. 26), earning ACC Defensive Player of the Week honors for his performance... Sophomore season (2008): Started all 13 games and earned first-team All-America honors from The NFL Draft Report and secondteam recognition from Rivals.com, Sports Illustrated and Sporting News...Led the ACC with seven INTs, the most by a Tech player since 1991 and tied for fourth most in a single season in school history...Named first-team All-ACC and led the team in total tackles (93) and solo tackles (62), recording double-digit tackles in four games...Had seven tackles for loss, one forced fumble and 15 total passes defensed... Picked off a Matthew Stafford pass at Georgia (Nov. 29) and returned it 35 yards for his lone career TD in a 45-42 win... Freshman season (2007): Played in all 13 games with one start...Saw action at both safety spots and as nickel back...Named to the ACC All-Freshman team and honorable

mention Freshman All-America by *Sporting News.*..Ranked fifth on the team with 57 tackles (37 solo) and first with three INTs, breaking up 10 passes altogether, six in the season's final three games...Added 2½ tackles for loss, one sack and a fumble recovery.

PERSONAL: Given name Morgan Mark Burnett...Nickamed "Uno"...Born in East Point, Ga. ...Engaged, fiancée's name is Nicolette...The couple has plans to marry in March 2014...Has a 4-year-old son, Morgan Jr. ...Brother, Cap Jr., played football at the University of Georgia from 1999-2002...High school: A four-year starter and three-year team captain at North Clayton High (College Park, Ga.)... Was rated the No. 6 player in Georgia, the No. 7 safety in the nation, and the No. 84 player overall in the national Top 100 by Rivals.com...Rated the No. 5 prospect in the state by SuperPrep, was a member of the Super 11 squad selected by the Atlanta Journal-Constitution, and was named to the Orlando Sentinel's All-Southern team...Played RB, QB, WR and DB...Earned Class 4A first-team all-state honors as a senior, when he recorded 135 tackles and six INTs, returning three for TDs, and added 1,100 yards rushing, 875 yards receiving and 650 yards passing on offense...Also was named Atlanta Touchdown Club Defensive Back of the Year and Defensive Player of the Year for Clayton/Henry counties...As a junior, compiled 101 tackles and five INTs, returning one for a score, and had 950 yards rushing, 800 passing and 620 receiving...Earned honorable mention all-state recognition at QB as a sophomore...Had his jersey, No. 1, retired by the school in April 2011...Also was a four-year letterman in track and a three-year letterwinner in basketball... Community involvement: Participated in a fundraiser by cleaning up around his high school to help raise money for a female student with cancer...Also has made various appearances in the Green Bay area since joining the Packers... Has participated in each of the last two Jerry Parins Cruise for Cancer benefits...Hobbies/interests: Enjoys playing video games and watching movies...Lists Brett Favre, LeBron James and Troy Polamalu as his favorite athletes...Residence: College Park, Ga.

Morgan Burnett's Pro Statistics

			cept	Fumbles											
Year	Team GP	GS Tot Solo Asst Sk Yds N					No	Yds	Lg	TD	PD	FF	FR	Yds	
2010	Green Bay4	4	15	12	3	0	0	1	0	0	0	1	0	0	0
2011	Green Bay16	16	107	83	24	1	3	3	0	0	0	14	2	2	25
2012	Green Bay16	16	137	97	40	2	25	2	1	1	0	13	2	1	0
NFL to	otals (three years) 36	36	259	192	67	3	28	6	1	1	0	28	4	3	25
PLAY	OFFS		—т	ackle	s—				Inter	cept	ions		F	umb	les
PLAY <u>Year</u>		GS				Sk	<u>Yds</u>	No	Inter Yds	cept	ions <u>TD</u>	PD			les <u>Yds</u>
		<u>GS</u>		Solo		<u>Sk</u> 0	<u>Yds</u> 0	<u>No</u>				<u>PD</u> 2			
<u>Year</u>	Team GP	1	Tot	Solo				No 1 0	Yds	Lg	TD		FF		Yds
<u>Year</u> 2011 2012	Team GP Green Bay1	1 2	<u>Tot</u> 5 11	Solo 4 9	Asst 1	0		No 1 0	Yds	Lg	TD		FF		<u>Yds</u> 0

Additional statistics: Career interceptions — Jay Cutler (2), Christian Ponder (2), Trent Edwards, Cam Newton. Career sacks — Blaine Gabbert, Cam Newton, Matthew Stafford. Special teams tackles — 1 in 2011.

NFL debut: at Philadelphia, 9/12/10 First NFL start: at Philadelphia, 9/12/10

First NFL interception: vs. Buffalo, 9/19/10 (T.Edwards)

CAREER TRANSACTIONS

■ 2010 Selected by Green Bay Packers in third round (71st overall) of '10 NFL Draft, April 23...Signed first contract, July 20...Placed on injured reserve (knee), Oct. 7.

 CAREER HIGHS

 Tackles
 14, vs. N0 (9/8/11)

 Total.
 10, at Ind. (10/7/12)

 Interceptions.
 2, at Chi. (9/25/11) and vs. Min. (12/2/12)

 Passes Defensed (last: vs. Min., 12/2/12)

BURNETT'S SINGLE-GAME

Morgan Burnett Game-by-Game

2010, GREEN BAY

zoro, onzen bin											
Date Opp GP GS Tot So As Sk Yd Int Yd Lg TD PD FF FR											
09/12 at Phi-W 1 1 4 3 1 0 0 0 0 0 0 0 0	,										
09/19 Buf-W 1 1 4 3 1 0 0 1 0 0 0 1 0 0											
09/27 at Chi-L 1 1 4 4 0 0 0 0 0 0 0 0 0 0											
10/03 Det-W 1 1 3 2 1 0 0 0 0 0 0 0 0											
10/10 at Was-L (injured reserve — knee)	_										
10/17 Mia-L (injured reserve — knee)											
10/24 Min-W (injured reserve — knee)											
10/31 at NYJ-W (injured reserve — knee)											
11/07 Dal-W (injured reserve — knee)	_										
11/21 at Min-W (injured reserve — knee)											
11/28 at Atl-L (injured reserve — knee)											
12/05 SF-W (injured reserve — knee)											
12/12 at Det-L (injured reserve — knee)	_										
12/19 at NE-L (injured reserve — knee)											
12/26 NYG-W (injured reserve — knee)											
01/02 Chi-W (injured reserve — knee)											
'10 TOTALS 4 4 15 12 3 0 0 1 0 0 0 1 0 0	_										
01/09 at Phi-W ¹ (injured reserve — knee)	_										
01/15 at Atl-W ₂ (injured reserve — knee)											
01/23 at Chi-W ₃ (injured reserve — knee)											
02/06 Pit-W ⁴ (injured reserve — knee)											

NFC Wild Card Playoff; NFC Divisional Playoff; NFC Championship; Super Bowl XLV, North Texas

2012, GREEN BAY

Date	Opp	GP	GS	Tot	So	As	Sk	Yd	Int	Υd	Lg	TD	PD	FF	FR
09/09	SF-L	1	1	6	2	4	0	0	0	0	0	0	0	0	0
09/13	Chi-W	1	1	6	4	2	0	0	0	0	0	0	2	0	0
09/24 at	Sea-L	1	1	4	0	4	0	0	0	0	0	0	0	0	0
09/30	NO-W	1	1	13	6	7	0	0	0	0	0	0	1	0	0
10/07 at	Ind-L	1	1	11	10	1	0	0	0	0	0	0	1	0	0
10/14 at	Hou-W	/ 1	1	8	1	7	0	0	0	0	0	0	0	0	0
10/21 at	StL-W	1	1	7	6	1	0	0	0	0	0	0	1	0	0
10/28	Jax-W	1	1	11	9	2	1	16	0	0	0	0	3	1	1_
11/04	Ari-W	1	1	7	6	1	0	0	0	0	0	0	1	0	0
11/18 at	Det-W	1	1	9	8	1	1	9	0	0	0	0	0	0	0
11/25 at	NYG-L	. 1	1	10	6	4	0	0	0	0	0	0	0	0	0
12/02	Min-W	1	1	9	8	1	0	0	2	1	1	0	3	0	0
12/09	Det-W	1	1	12	9	3	0	0	0	0	0	0	0	0	0
12/16 at	Chi-W	1	1	8	8	0	0	0	0	0	0	0	1	1	0
12/23	Ten-W	1	1	7	6	1	0	0	0	0	0	0	0	0	0
12/30 at	Min-L	1	1	9	8	1	0	0	0	0	0	0	0	0	0
'12 TOT	ALS	16	16	137	97	40	2	25	2	1	1	0	13	2	1_
01/05	Min-W	1	1	5	4	1	0	0	0	0	0	0	1	0	0
01/12 at	SF-L ²	1	1	6	5	1	0	0	0	0	0	0	1	0	0
PLAYO	FFS	2		11	9	2	0	0	0	0	0	0	2	0	0
			NF	СИ	'ild	Car	d Pl	ayo	ff; 4	VFC	Di	visi	ona	l Pla	ayoff

2011, GREEN BAY

Date	Opp	GP	GS	Tot	So	As	Sk	Yd	Int	Υd	Lg	TD	PD	FF	FR
09/08	NO-W	1	1	14	9	5	0	0	0	0	0	0	0	0	0
09/18 at	Car-W	/ 1	1	7	6	1	1	3	1	0	0	0	2	1	0
09/25 at	Chi-W	1	1	6	6	0	0	0	2	0	0	0	2	0	0
10/02	Den-V	V 1	1	5	4	1	0	0	0	0	0	0	1	0	1_
10/09 at	AtI-W	1	1	7	5	2	0	0	0	0	0	0	0	0	0
10/16	StL-W	/ 1	1	10	5	5	0	0	0	0	0	0	0	1	0
10/23 at	Min-V	V 1	1	4	3	1	0	0	0	0	0	0	0	0	0
11/06 at	SD-W	1	1	2	1	1	0	0	0	0	0	0	1	0	0
11/14	Min-V	V 1	1	5	3	2	0	0	0	0	0	0	1	0	0
11/20	TB-W	1	1	7	6	1	0	0	0	0	0	0	0	0	0
11/24 at	Det-W	/ 1	1	6	6	0	0	0	0	0	0	0	0	0	0
12/04 at	NYG-V	N 1	1	6	6	0	0	0	0	0	0	0	3	0	0
12/11	0ak-V	V 1	1	10	9	1	0	0	0	0	0	0	1	0	0
12/18 at	KC-L	1	1	4	4	0	0	0	0	0	0	0	1	0	0
12/25	Chi-W	1	1	8	5	3	0	0	0	0	0	0	0	0	0
01/01	Det-W	/ 1	1	6	5	1	0	0	0	0	0	0	2	0	1
'11 TOT	ALS	16	16	107	83	24	1	3	3	0	0	0	14	2	2
01/15 at	NYG-I	Ŀ 1	1	5	4	1	0	0	1	12	12	0	2	0	0
	NFC Divisional Playoff														

GREEN BAY'S UNIQUE TRAINING-CAMP EXPERIENCE

The Packers are one of a growing number of teams who do not leave their regular-season practice facility during training camp.

But beyond practice and meetings, the team does use a college setting to sleep, bunking at St. Norbert College in De Pere, a 10-minute drive from Lambeau Field.

The Packers' 56-year training-camp relationship with St. Norbert, launched in 1958 by head coach Scooter McLean, is the longest in league history. The Vikings (Minnesota State-Mankato, 48 years) and Steelers (St. Vincent College, Latrobe, Pa., 47 years) are the only other teams with comparable training-camp tenures. The Packers' full list of training-camp sites, since Curly Lambeau launched the tradition in 1946:

1946-49 Rockwood Lodge (Bayshore area, north of Green Bay)

1950 Northland Hotel (Green Bay)

1951-53 Grand Rapids, Minn.

1954-57............ University of Wisconsin-Stevens Point

1958-present St. Norbert College, De Pere, Wis.

BUSH



JARRETT BUSH

CORNERBACK - UTAH STATE

Eighth NFL Season Eighth Packers Season

Ht: 6-0 Wt: 200 • Born: May 21, 1984 • NFL Games Played/Started: 110/8 • Acquired: W-06 (Car)

PRO HIGHLIGHTS:

- Former non-drafted free agent and waiver-wire pickup who has played in all 16 games for five straight seasons, continuing his role as a reserve DB and key contributor on special teams.
- Led the team in coverage tackles during the regular season in 2012, matching his career high of 17 set in 2008. Marked his seventh straight season with a double-digit tackle total on special teams, becoming the first Packer to accomplish the feat since the statistic began being recorded in 1976.
- Current streak of 91 consecutive games played (including postseason) ranks No. 2 on the team behind K Mason Crosby (106).
- ➤ His 79 special teams tackles over the past five seasons rank first on the team over that span.
- ➤ Has been voted one of the team's playoff captains as one of two special teams representatives prior to each of the last three postseasons.
- Has missed just two contests in six seasons, appearing in 110 games with eight starts during his career. His 110 regularseason games played as a Packer are tied for most on the current roster with LB A.J. Hawk.
- > Served as both the dime and nickel CB at times during the 2011 season, making 21 tackles (14 solo), while posting a career-high two interceptions and his first career sack.
- ➤ Posted a career-high 26 tackles (22 solo), an interception and seven passes defensed in 2009 after stepping into an expanded role as the nickel CB following a season-ending knee injury to veteran Al Harris.
- ➤ Played in all 16 games as a rookie in 2006 despite joining Green Bay just a week prior to the season opener. Was one of four Packers rookies to play in every game that season, joining Daryn Colledge, Hawk and Tony Moll.
- ➤ Joined the Packers after being claimed off waivers by Green Bay from Carolina on Sept. 3, 2006. Had originally signed with Carolina as a non-drafted free agent on May 5, 2006. As a restricted free agent in 2009, was signed by Tennessee to an offer sheet that Green Bay matched and was re-signed after reaching unrestricted free agency following the 2011 season.

2012 SEASON: Continued to excel in his role on special teams, appearing in all 16 games for the fifth consecutive season and extending his games-played streak to 91 (including playoffs), the second-highest mark on the club behind Crosby (106)...Posted a team-high 17 special teams tackles, matching the personal best he set in 2008, and also furthering his team record by making it seven straight seasons with doubledigit tackles on the coverage teams...In his familiar role as one of the gunners on the team's punt coverage unit, helped Green Bay finish ranked No. 3 in the NFL in opponent punt return yards (179) and No. 5 in the league in opponent punt return average (7.5)...The 179 return yards were the second-fewest allowed by the Packers since the league went to a 16-game format in 1978...Also started the season opener at CB and appeared in spot duty on defense during the year, making 10 tackles (seven solo)...Was voted by teammates as a playoff captain for the third consecutive season, elected as one of two

AT A GLANCE ...

Has tallied double digits in special teams tackles each of the past seven seasons, becoming the first Packer to accomplish that feat since the statistic began being recorded in 1976.



- Played in all 16 games for the fifth straight season in 2012, and his streak of 91 consecutive games played (including playoffs) ranks second on the team behind K Mason Crosby (106). Has appeared in all 16 games in six of his seven seasons in the NFL.
- Has been voted by teammates as a playoff captain prior to each
 of the last three postseasons, earning selection as one of the two
 representatives for the special teams units.
- Intercepted a Ben Roethlisberger pass in the second quarter of Super Bowl XLV.
- Despite joining the team a week prior to the 2006 season opener, was one of four rookies to play in every game (Daryn Colledge, A.J. Hawk and Tony Moll).
- Earned All-WAC honors at Utah State after beginning his college career at American River (Calif.) Junior College as a wide receiver and switching to defense as a sophomore.
- A three-sport athlete in high school, he earned honors on the gridiron and on the track as a 110- and 300-meter hurdles champion.

representatives for the special teams...Vs. San Francisco (Sept. 9): Started at RCB and finished with five tackles (four solo), also recording a tackle in kickoff coverage on special teams...Vs. Chicago (Sept. 13): Returned to his role on special teams, where he tallied another tackle on the kickoff unit. Also helped limit WR Devin Hester to just two punt returns for 8 yards (4.0 avg.) as a member of the punting unit that landed three kicks inside the 20-yard line... At St. Louis (Oct. 21): Recorded a tackle on the kickoff coverage unit and also played a role in the Packers' recovery of a surprise onside kick in the first quarter. On the play, wiped out CB Trumaine Johnson after he had leapt to receive the ball, teaming with S M.D. Jennings to jar it loose and allowing LB Jamari Lattimore to come up with it. The ensuing possession resulted in a 47yard FG by Crosby... Vs. Arizona (Nov. 4): Keyed a special teams coverage effort that helped the Packers win the fieldposition battle by 263 yards during the game (579-316) and limited talented return man CB Patrick Peterson to just four punt returns for 19 yards (4.8 avg.). Was also the first man down on a punt near the end of the fourth quarter, coming up with the football after Peterson had muffed the catch. Made the recovery at the Arizona 2-yard line, but the Packers, holding a 31-17 advantage, kneeled on the ball to run out the remaining clock and end the game.

2011: Played in all 16 games for the fourth straight season... Started two regular-season games as the team's No. 3 CB, recording 21 tackles (14 solo), a career-high two interceptions, 1½ sacks (the first of his career), and a career-high-tying eight passes defensed...Also started the team's playoff contest... Continued to deliver in his role as one of the core players on special teams, tying with fellow CB Pat Lee for the team lead with 12 coverage tackles, his sixth consecutive season with a double-digit tackle total in the third phase...Vs. New Orleans (Sept. 8): Saw extended action late in the fourth quar-

ter when starter Tramon Williams suffered a shoulder injury and did not return. Posted one solo tackle and a pass defensed and was credited with his first career sack when he split one with Hawk. Sack came out of the six-DB "Bat" formation. when he blitzed from the slot and teamed with Hawk to drop QB Drew Brees for a 10-yard loss, forcing a punt. Had one of the key blocks on WR Randall Cobb's NFL-record-tying 108-yard KR-TD when he joined with TE Andrew Quarless to combination-block DE Junior Galette and maintained the play long enough to get Cobb into the open field...At Carolina (Sept. 18): Saw extended action as the nickel CB in the absence of regular starter Williams (shoulder) and recorded a career-high seven tackles (six solo) and a pass defensed...At Chicago (Sept. 25): Appeared on seven snaps on defense, but made them count, recording the first full sack of his career and a pass defensed in his limited scrimmage action. Sack came in the fourth guarter when he blitzed from the right slot, knifing his way to the inside and fighting off blocks from both RB Matt Forté and RT Frank Omiyale, and closing to take down QB Jay Cutler for an 8-yard loss...At Atlanta (Oct. 9): Appeared on defense briefly as part of the dime package, recording his first INT of the season on Atlanta's final drive of the fourth quarter when he picked off QB Matt Ryan. Collected the ball after it was slightly overthrown and had hit off the hands of WR Roddy White. Made a career-long 35-yard return before going to the ground to close out the 25-14 comeback win for Green Bay... Vs. Chicago (Dec. 25): Helped key a special teams coverage performance that was an integral part of the Packers winning the field-position battle by 150 yards during the game. Was credited with a career-high four tackles on the coverage units, making three tackles on kickoffs and one on the punt team...Vs. N.Y. Giants (NFC Divisional, Jan. 15): Started as the nickel CB, and saw action on 24 plays in a rotation with Sam Shields, finishing with one tackle.

2010: Appeared in all 16 games for the third straight season. with one start, and played in all four playoff contests... Tied for second on the team with 12 tackles on special teams, his fifth straight season with a double-digit tackle total...Contributed in spot duty on defense, posting 10 tackles (seven solo) and two passes defensed... Tied for the team lead with seven tackles on special teams in the playoffs...On defense, added eight tackles (seven solo), an interception and two passes defensed in the postseason...Was voted a playoff captain by his teammates for the first time in his career, joining Crosby as the representatives on special teams... Vs. Detroit (Oct. 3): With Shields inactive due to a calf injury, started as nickel CB and recorded five tackles (three solo) and two passes defensed... Vs. Dallas (Nov. 7): Ripped the ball from the arms of returner Bryan McCann on a kickoff, and the fumble was returned 26 yards for a TD by S Nick Collins. Also recovered WR Dez Bryant's muffed punt at the Dallas 17 in the fourth quarter... Vs. Chicago (Jan. 2): A key figure in holding Hester in check for the majority of the contest as the special teams downed four punts inside the 20. On successive punts in the fourth quarter, he downed both inside the Chicago 5... At Atlanta (NFC Divi-

WARMEST RECORDED HOME GAMES, TEAM HISTORY

-	AIVI 1		,,,					
	85	S	10	1978	New Orleans Saints (Milw) W	28	17	
	84	0	6	1963	Los Angeles Rams (GB)W	42	10	
	83	S	12	1976	San Francisco 49ers (GB)L	14	26	
	83	S	8	2002	Atlanta Falcons (GB)+W	37	34	
	82	S	26	1999	Minnesota Vikings (GB)W	23	20	
	81	S	6	1998	Detroit Lions (GB)W	38	19	
	80	S	15	1968	Philadelphia Eagles (GB)W	30	13	
	79	S	20	1970	Detroit Lions (GB)L	0	40	
	79	S	9	1990	Los Angeles Rams (GB)W	36	24	
	79	0	7	2007	Chicago Bears (GB)L	20	27	
	78	S	17	1967	Detroit Lions (GB)T	17	17	
	78	S	18	1983	Los Angeles Rams (Milw)W	27	24	
	78	S	11	1994	Miami Dolphins (Milw)L	14	24	
	78	S	1	1997	Chicago Bears (GB)W	38	24	
	78	S	17	2006	New Orleans Saints (GB)L	27	34	

WARMEST RECORDED ROAD GAMES,

TEAM HISTORY

102	S	24	1978	@ San Diego ChargersW	24	3
102	S	21	2003	@ Arizona CardinalsL	13	20
90	S	19	1965	@ Pittsburgh SteelersW	41	9
90	S	13	1992	@ Tampa Bay BuccaneersL	3	31
89	S	20	1981	@ Los Angeles RamsL	23	35
88	0	14	1990	@ Tampa Bay BuccaneersL	14	26
88	0	27	1991	@ Tampa Bay Buccaneers W	27	0
87	S	23	1984	@ Dallas CowboysL	6	20
87	S	18	1988	@ Miami DolphinsL	17	24
87	N	11	1990	@ Los Angeles RaidersW	29	16
87	S	24	2000	@ Arizona CardinalsW	29	3

WARMEST OCTOBER HOME GAMES

84	0	6	1963	Los Angeles Rams (GB)W	42	10	
79	0	7	2007	Chicago Bears (GB)L	20	27	
75	0	25	1964	Los Angeles Rams (Milw)L	17	27	
74	0	13	1968	Los Angeles Rams (Milw)L	14	16	
73	0	-5	1997	Tampa Bay Buccaneers (GB) W	21	16	
72	0	8	1961	Baltimore Colts (GB)W	45	7	
72	0	3	1976	Detroit Lions (GB)W	24	14	
72	0	1	2000	Chicago Bears (GB)L	24	27	
71	0	2	1983	Tampa Bay Buccaneers (GB) W	55	14	
70	0	1	1989	Atlanta Falcons (Milw)W	23	21	
69	0	1	1967	Atlanta Falcons (Milw)W	23	0	
69	0	14	1973	Kansas City Chiefs (Milw)T	10	10	
69	0	8	2006	St. Louis Rams (GB)L	20	23	

WARMEST NOVEMBER HOME GAMES

60	N	29	1998	Philadelphia Eagles (GB)W	24	16	
59	Ν	18	2001	Atlanta Falcons (GB)L	20	23	
57	N	3	1963	Pittsburgh Steelers (Milw)W	33	14	
56	N	1	1981	Seattle Seahawks (GB)W	34	24	
53	N	8	1981	New York Giants (Milw)W	26	24	
53	Ν	15	1981	Chicago Bears (GB)W	21	17	
53	N	5	1989	Chicago Bears (GB)W	14	13	
53	Ν	22	2009	San Francisco 49ers (GB)W	30	24	
52	Ν	9	1970	Baltimore Colts (Milw)L	10	13	
52	Ν	2	1975	Minnesota Vikings (GB)L	17	28	
52	N	9	1980	San Francisco 49ers (Milw)W	23	16	
52	N	1	1987	Tampa Bay Buccaneers (Milw)L	17	23	
52	N	4	2001	Tampa Bay Buccaneers (GB)	21	20	



With construction in progress on the north end zone, Brett Favre watches a flyover before the Packers' 2002 marathon win over Atlanta, tied for Lambeau's second-hottest game.

WARMEST DEC./JAN. HOME GAMES

57	D	2	1962	Los Angeles Rams (Milw)W	41	10	
50	D	2	1973	New Orleans Saints (Milw)W	30	10	
45	D	9	1990	Seattle Seahawks (Milw)L	14	20	
45	D	28	2003	Denver Broncos (GB)W	31	3	
45	D	2	2012	Minnesota Vikings (GB)W	23	14	
43	D	5	1982	Buffalo Bills (Milw)W	33	21	
43	D	11	2011	Oakland Raiders (GB)W	46	16	
42	D	3	1961	New York Giants (Milw)W	20	17	
42	D	13	1998	Chicago Bears (GB)W	26	20	
41	D	17	2006	Detroit Lions (GB)W	17	9	
40	D	5	1965	Minnesota Vikings (GB)W	24	19	
40	D	18	1977	San Francisco 49ers (Milw)W	16	14	
40	D	6	1981	Detroit Lions (GB)W	31	17	

overtime

BUSH

sional, Jan. 15): Posted two tackles on kickoff coverage and also saw limited action on defense in the second half, filling in at FS for Collins (leg cramps)...At Chicago (NFC Championship, Jan. 23): Deflected a Tim Masthay punt near the goal line back to CB Brandon Underwood, who downed it at the Chicago 3...Vs. Pittsburgh (Super Bowl XLV, Feb. 6): Had an excellent all-around performance, first in his usual role on special teams and then when he saw significant playing time on defense following injuries in the secondary. Posted two tackles in punt coverage, helping limit WR Antonio Brown to just 5 yards on six returns. Was pressed into extended defensive duty in place of CBs Shields (shoulder) and Charles Woodson (collarbone) after injuries decimated the secondary late in the first half. Finished with three tackles (two solo) and an INT, his first-ever pick in the postseason and second of his career. Picked up a crossing WR Mike Wallace with 4:35 left in the second quarter, reading QB Ben Roethlisberger's pass to beat Wallace to the ball. Came up with the INT at the Green Bay 46 and returned 1 yard to the 47; the Packers would score a TD four plays later to go ahead 21-3.

2009: Played in all 16 games, starting a career-high three contests...Worked primarily as the dime back and backup safety during the first half of the season, but saw significant action down the stretch at the nickel CB position after veteran Al Harris was lost to a knee injury in Week 11...William moved into the starting RCB spot with Bush moving into Williams' nickel role...Posted career-best 26 tackles (22 solo), an INT and seven passes defensed...Added 10 tackles on

special teams...On the field for a team-high 76.6 percent of the club's special teams plays... Vs. Cincinnati (Sept. 20): Saw significant time at FS in place of Collins, who left midway through the second guarter with a chest injury and did not return. Posted three tackles (two solo) and added a stop on special teams... Vs. San Francisco (Nov. 22): Worked as dime back for third straight game before taking over nickel role in fourth quarter when starter Harris left with a knee injury. Posted two solo tackles and a stop on special teams... At Detroit (Nov. 26): Served as nickel back and registered four tackles (all solo), also matching his career high with two passes defensed...At Chicago (Dec. 13): Started only the second game of his career as team opened up in nickel defense and made four tackles (all solo)... Vs. Seattle (Dec. 27): Posted the first interception of his career when he came underneath WR T.J. Houshmandzadeh to pick off a QB Matt Hasselbeck pass on the opening drive of the third quarter. Finished with four tackles (three solo), and added a tackle on special teams...At Arizona (NFC Wild Card, Jan. 10): Started as nickel back and posted six tackles (three solo), along with a stop on special teams.

2008: Played in every game and ranked second on the team with a career-high 17 special teams tackles...Posted two or more special teams tackles in a game five times...Was on the field for 357 of 472 special teams plays (75.6 percent), which led the team...Saw time in the preseason at safety and was both a backup S and CB during the regular season...Saw limited playing time on defense, registering one tackle and one

Fumbles

Intercentions

JARRETT BUSH'S PRO STATISTICS

— l'ackies—									milei	cepu	ons			ullib	ies
Year	Team GP	GS	Tot	Solo	Asst	Sk	Yds	No	Yds	Lg	TD	PD	FF	FR	Yds
2006	Green Bay16	0	0	0	0	0	0	0	0	0	0	0	0	0	0
2007	Green Bay14	1	23	18	5	0	0	0	0	0	0	8	0	0	0
2008	Green Bay16	0	1	1	0	0	0	0	0	0	0	1	0	0	0
2009	Green Bay16	3	26	22	4	0	0	1	3	3	0	7	0	0	0
2010	Green Bay16	1	10	7	3	0	0	0	0	0	0	2	0	0	0
2011	Green Bay16	2	21	14	7	1½	13	2	39	35	0	8	0	0	0
2012	Green Bay16	1	10	7	3	0	0	0	0	0	0	0	0	0	0
NFL to	tals (seven years)110	8	91	69	22	11/2	13	3	42	35	0	26	0	0	0
PLAY	OFFS		—Т	ackle	s—				Inter	cepti	ons		F	umb	les
Year	Team GP	GS	Tot	Solo	<u>Asst</u>	Sk	Yds	No	Yds	Lg	TD	PD	FF	<u>FR</u>	Yds
2007	Green Bay2	0	0	0	0	0	0	0	0	0	0	1	0	0	0
2009	Green Bay1	1	6	3	3	0	0	0	0	0	0	0	0	0	0
2010	Green Bay4	0	4	3	1	0	0	1	1	1	0	1	0	0	0
2011	Green Bay1	1	- 1	- 1	0	0	0	0	0	0	0	0	0	0	0

Tookloo

Additional statistics: Career interceptions — Matt Hasselbeck, Matt Ryan, Matthew Stafford. Recovered fumble on special teams vs. Philadelphia, 9/9/07, vs. Dallas, 11/7/10 and vs. Arizona, 11/4/12. Forced fumble on special teams vs. Dallas, 11/7/10. Special teams tackles — 13 in 2006, 11 in 2007, 1 in '07 playoffs, 17 in 2008, 10 in 2009, 1 in '09 playoffs, 12 in 2010, 7 in '10 playoffs, 12 in 2011, 17 in 2012, 1 in '12 playoffs; NFL total: 92. Fumbles-Lost — 1-0 in 2007, 1-1 in 2008; NFL total: 2-1. Punt returns — 1 for 0 yards in 2007, 1 for 0 yards in 2008, 1 for 0 yards in 2011; NFL total: 3 for 0 yards.

NFL debut: vs. Chicago, 9/10/06 First NFL start: at Dallas, 11/29/07

First interception: vs. Seattle, 12/27/09 (M.Hasselbeck)

CAREER TRANSACTIONS

2012 Green Bay.......2
Postseason......10

■2006 Signed by Carolina Panthers as a non-drafted free agent, May 5...Waived by Panthers, Sept. 2... Claimed off waivers by Green Bay Packers, Sept. 3.

2 12

- 2009 Re-signed by Packers as restricted free agent, March
- 2012 Re-signed by Packers as unrestricted free agent, March 26.

BUSH'S SINGLE-GAME CAREER HIGHS

Tackles			
Total	7,	at Car.,	9/18/11
Solo	6,	at Car.,	9/18/11
Intercentions		1 thr	aa timac

(last: vs. Det., 1/1/12)

Passes Defensed. 2, six times

asses Detensed. 2, six times (last: vs. Det., 1/1/12)

pass defensed...At Tennessee (Nov. 2): Got a piece of Rob Bironas' 47-yard field goal attempt with his glove as the kick on the final play of regulation went off the right upright, sending the game into overtime...At Minnesota (Nov. 9): Made one tackle on special teams but left game early in third quarter after sustaining ankle injury on punt coverage and did not return...Vs. Chicago (Nov. 16): Played on special teams and posted a tackle despite missing two practices during the week because of ankle injury...Vs. Houston (Dec. 7): Saw limited time as dime back and posted is only tackle and pass breakup on the season...At Jacksonville (Dec. 14): Led team with a season-high three special teams tackles.

2007: Served as the club's primary nickel back much of the year, playing in 14 games plus two playoff contests...Earned his first NFL start for an injured Woodson at Dallas (Nov. 29), but sustained an injury of his own (calf) in the following game and missed two contests...Recorded 23 tackles (18 solo), eight passes defensed and 11 special teams tackles... Vs. Philadelphia (Sept. 9): Was a major factor on special teams, coming up with a fumble recovery and tying for a team high with three special teams stops. Sprinted downfield after a Jon Ryan punt with 1:09 remaining and pounced on the ball following a muffed catch from J.R. Reed. The recovery gave the Packers possession, leading to a game-winning, 42-yard FG by Crosby with two seconds left. Also provided big hit on earlier muffed punt, by WR Greg Lewis, that was eventually recovered by LB Tracy White for a Green Bay TD ... Vs. Carolina (Nov. 30): Posted two special teams tackles and provided a key block on Williams' 94-yard punt return, getting K John Kasay out of the way downfield (Kasay punted out of field goal formation)...Vs. Detroit (Dec. 30): Returned from a calf injury and downed a 72-yard Ryan punt on the Detroit 1-yard line; the Lions went three-and-out on the subsequent drive...Vs. N.Y. Giants (NFC Championship, Jan. 20): Posted a pass defensed.

2006: Played in all 16 games during rookie campaign... Saw most of his action on special teams while appearing in six games (15 snaps) as a reserve DB...His 13 tackles on special teams tied for third on the team... At Detroit (Sept. 24): Stopped Eddie Drummond on a key fourth-quarter kickoff return at Detroit's 16-yard line... Vs. St. Louis (Oct. 8): Posted a then-career-high three special teams tackles (later matched at Miami. Oct. 22)... At Minnesota (Nov. 12): Was the first one down the field on a Ryan punt and pressured returner Mewelde Moore into muffing the catch but inadvertently kicked the ball out of the end zone, resulting in a touchback: later, on kickoff that opened the second half, drew an illegalblock-above-the-waist penalty on RB Artose Pinner, negating a 102-yard TD return by WR Bethel Johnson...2006 Draft: Originally signed with Carolina on May 5 as a non-drafted free agent; subsequently waived by the Panthers on Sept. 2 and claimed by the Packers the next day.

COLLEGE: Played in all 22 games during his Utah State career, including 13 starts...Majored in sociology...Senior season (2005): Garnered All-Western Athletic Conference honors when he recorded 50 tackles and two INTs for the Aggies...His 13 passes broken up ranked sixth in the NCAA...

Junior season (2004): Recorded 20 tackles and one INT among four passes defensed in 11 games (two starts)...Ju-

JARRETT BUSH GAME-BY-GAME

2006, GREEN BAY

2000, OKEZK BILL																
Date	Opp	GP (GS	Tot	So	As	Sk	Yd	Int	Yd	Lg	TD	PD	FF	FR	
09/10	Chi-L	1	0	0	0	0	0	0	0	0	0	0	0	0	0	
09/17	NO-L	1	0	0	0	0	0	0	0	0	0	0	0	0	0	
09/24 at	Det-W	1	0	0	0	0	0	0	0	0	0	0	0	0	0	
10/02 at	Phi-L	1	0	0	0	0	0	0	0	0	0	0	0	0	0	
10/08	StL-L	1	0	0	0	0	0	0	0	0	0	0	0	0	0	_
10/22 at	Mia-V	/ 1	0	0	0	0	0	0	0	0	0	0	0	0	0	
10/29	Ari-W	1	0	0	0	0	0	0	0	0	0	0	0	0	0	
11/05 at	Buf-L	1	0	0	0	0	0	0	0	0	0	0	0	0	0	
11/12 at	Min-V	V 1	0	0	0	0	0	0	0	0	0	0	0	0	0	
11/19	NE-L	1	0	0	0	0	0	0	0	0	0	0	0	0	0	
11/27 at	Sea-L	1	0	0	0	0	0	0	0	0	0	0	0	0	0	
12/03	NYJ-L	. 1	0	0	0	0	0	0	0	0	0	0	0	0	0	
12/10 at	SF-W	1	0	0	0	0	0	0	0	0	0	0	0	0	0	
12/17	Det-W	/ 1	0	0	0	0	0	0	0	0	0	0	0	0	0	
12/21	Min-V	V 1	0	0	0	0	0	0	0	0	0	0	0	0	0	
12/31 at	Chi-W	1	0	0	0	0	0	0	0	0	0	0	0	0	0	
'06 TOTA	LS	16	0	0	0	0	0	0	0	0	0	0	0	0	0	

2007, GREEN BAY

Date			GS	Tot	<u>So</u>	As	Sk	Yd	Int	Yd	<u>Lg</u>	<u>TD</u>	PD	FF	FR
09/09	Phi-W	1	0	3	2	1	0	0	0	0	0	0	0	0	0
09/16 at	NYG-W	<i>l</i> 1	0	3	2	1	0	0	0	0	0	0	2	0	0
09/23	SD-W	1	0	3	2	1	0	0	0	0	0	0	0	0	0
09/30 at	Min-W	1	0	2	2	0	0	0	0	0	0	0	1	0	0
10/07	Chi-L	1	0	0	0	0	0	0	0	0	0	0	0	0	0
10/14	Was-W	/ 1	0	1	1	0	0	0	0	0	0	0	1	0	0
10/29 at	Den-W	1	0	3	2	1	0	0	0	0	0	0	0	0	0
11/04 at	KC-W	1	0	0	0	0	0	0	0	0	0	0	0	0	0
11/11	Min-W	1	0	3	2	1	0	0	0	0	0	0	1	0	0
11/18	Car-W	1	0	1	1	0	0	0	0	0	0	0	0	0	0
11/22 at	Det-W	1	0	1	1	0	0	0	0	0	0	0	2	0	0
11/29 at	Dal-L	1	1	0	0	0	0	0	0	0	0	0	1	0	0
12/09	Oak-W	1	0	0	0	0	0	0	0	0	0	0	0	0	0
12/16 at	StL-W					(inac	tive	_	calf)				
12/23 at	Chi-L					(inac	tive	_	calf)				
12/30	Det-W	1	0	3	3	0	0	0	0	0	0	0	0	0	0
'07 TOTA	LS ·	14	1	23	18	5	0	0	0	0	0	0	8	0	0
01/12	Sea-W	1	0	0	0	0	0	0	0	0	0	0	0	0	0
01/20	NYG-L	2 1	0	0	0	0	0	0	0	0	0	0	1	0	0
PLAYO	FFS	2	0	0	0	0	0	0	0	0	0	0	1	0	0

NFC Divisional Playoff; NFC Championship

2008, GREEN BAY

Date	Opp (GP	GS	Tot	So	As	Sk	Yd	Int	Yd	Lg	TD	PD	FF	FR
09/08	Min-W	1	0	0	0	0	0	0	0	0	0	0	0	0	0
09/14 at	Det-W	1	0	0	0	0	0	0	0	0	0	0	0	0	0
09/21	Dal-L	1	0	0	0	0	0	0	0	0	0	0	0	0	0
09/28 at	TB-L	1	0	0	0	0	0	0	0	0	0	0	0	0	0
10/05	Atl-L	1	0	0	0	0	0	0	0	0	0	0	0	0	0
10/12 at	Sea-W	1	0	0	0	0	0	0	0	0	0	0	0	0	0
10/19	Ind-W	1	0	0	0	0	0	0	0	0	0	0	0	0	0
11/02 at	Ten-L	1	0	0	0	0	0	0	0	0	0	0	0	0	0
11/09 at	Min-L	1	0	0	0	0	0	0	0	0	0	0	0	0	0
11/16	Chi-W	1	0	0	0	0	0	0	0	0	0	0	0	0	0
11/24 at	NO-L	1	0	0	0	0	0	0	0	0	0	0	0	0	0
11/30	Car-L	1	0	0	0	0	0	0	0	0	0	0	0	0	0
12/07	Hou-L	1	0	1	1	0	0	0	0	0	0	0	1	0	0
12/14 at	Jax-L	1	0	0	0	0	0	0	0	0	0	0	0	0	0
12/22 at	Chi-L	1	0	0	0	0	0	0	0	0	0	0	0	0	0
12/28	Det-W	1	0	0	0	0	0	0	0	0	0	0	0	0	0
'08 TOT	ALS	16	0	1	1	0	0	0	0	0	0	0	1	0	0

2009, GREEN BAY

2007, OKLEN DAT															
Date	Opp	GP	GS	Tot	So	As	Sk	Yd	Int	Υd	Lg	TD	PD	FF	FR
09/13	Chi-W	1	0	0	0	0	0	0	0	0	0	0	0	0	0
09/20	Cin-L	1	0	3	2	1	0	0	0	0	0	0	0	0	0
09/27 at	StL-W	1	0	0	0	0	0	0	0	0	0	0	0	0	0
10/05 at	Min-L	1	0	1	0	1	0	0	0	0	0	0	0	0	0
10/18	Det-W	1	0	0	0	0	0	0	0	0	0	0	0	0	0
10/25 at	Cle-W	1	0	0	0	0	0	0	0	0	0	0	0	0	0
11/01	Min-L	1	0	0	0	0	0	0	0	0	0	0	0	0	0
11/08 at	TB-L	1	0	0	0	0	0	0	0	0	0	0	1	0	0
11/15	Dal-W	1	0	1	1	0	0	0	0	0	0	0	1	0	0
11/22	SF-W	1	0	2	2	0	0	0	0	0	0	0	0	0	0
11/26 at	Det-W	1	0	4	4	0	0	0	0	0	0	0	2	0	0
12/07	Bal-W	1	0	1	1	0	0	0	0	0	0	0	2	0	0
12/13 at	Chi-W	1	1	4	4	0	0	0	0	0	0	0	0	0	0
12/20 at	Pit-L	1	1	2	2	0	0	0	0	0	0	0	0	0	0
12/27	Sea-W	1	0	4	3	1	0	0	1	3	3	0	1	0	0
01/03 at	Ari-W	1	1	4	3	1	0	0	0	0	0	0	0	0	0
'09 TOT	ALS	16	3	26	22	4	0	0	1	3	3	0	7	0	0
01/10 at	Ari-L	1	1	6	3	3	0	0	0	0	0	0	0	0	0
									1/	VFC	Wi	ld (Carc	l PI	ayoff

83

nior college: Began his collegiate career at American River (Calif.) Junior College... Was all-state, all-region and all-league as a CB and return specialist as a sophomore in 2003... Intercepted four passes while posting an impressive 27-yard average on kickoff returns... Earned all-league status as a WR and return specialist as a freshman... Also competed in track.

PERSONAL: Given name Jarrett Lee Bush...Born in Vacaville, Calif...Single...Related through marriage to five-time Pro Bowler and former Eagles WR Mike Quick; Quick, part of the Eagles radio broadcast team, is the father of Bush's sisterin-law...High school: A three-sport athlete at Will C. Wood High School in Vacaville, Calif...A three-year letterman on the gridiron, he earned all-league and all-county honors as a WR and DB...Also wrestled and competed in track, where he was a two-time section champion in the 110- and 300-meter hurdles...Community involvement: Started the Jarrett Bush Foundation prior to the 2012 season...Held his own youth football camp, "Camp 24," for the second straight year...In May 2013, traveled the state as a member of the

Packers' annual Tailgate Tour, making scheduled and surprise visits to various communities...Has participated in the Edgar Bennett Celebrity Bowl-A-Thon, the Al Harris Stars and Strikes Celebrity Bowling Event, the Donald Driver Celebrity Softball Game and the Jerry Parins Cruise for Cancer... Has visited with cancer patients and spoken to students at hometown high school about the importance of education and overcoming adversity...Following Super Bowl XLV, was honored on the floor of the California State Assembly in April 2011...Was part of a Packer Fan Tours cruise to Alaska in 2010... Hobbies/ interests: Enjoys snowboarding and playing basketball, ping pong, bowling and backgammon...Plays three instruments: the trombone, tuba and drums...Owns a Doberman named Piper...Went on a cruise to Puerto Rico during the 2011 offseason...Traveled to Brazil during the 2013 offseason and helped coach a men's league football team in the city of Presidente Prudente to its first-ever victory...Also boasts to have been chosen first overall among Packers in a teamwide dodgeball game during the 2013 offseason program...Lists Avatar and The Hurt Locker as his favorite movies...Residence: Vacaville,

JARRETT BUSH GAME-BY-GAME

2010, GREEN BAY

2010, GREEN DAT														
Date Opp (GP (GS	Tot	So	As	Sk	Yd	Int	Υd	Lg	TD	PD	FF	FR
09/12 at Phi-W	1	0	1	1	0	0	0	0	0	0	0	0	0	0
09/19 Buf-W	1	0	0	0	0	0	0	0	0	0	0	0	0	0
09/27 at Chi-L	1	0	0	0	0	0	0	0	0	0	0	0	0	0
10/03 Det-W	1	1	5	3	2	0	0	0	0	0	0	2	0	0
10/10 at Was-L	1	0	0	0	0	0	0	0	0	0	0	0	0	0
10/17 Mia-L	1	0	0	0	0	0	0	0	0	0	0	0	0	0
10/24 Min-W	1	0	0	0	0	0	0	0	0	0	0	0	0	0
10/31 at NYJ-W	1	0	0	0	0	0	0	0	0	0	0	0	0	0
11/07 Dal-W	1	0	1	1	0	0	0	0	0	0	0	0	0	0
11/21 at Min-W	1	0	0	0	0	0	0	0	0	0	0	0	0	0
11/28 at AtI-L	1	0	0	0	0	0	0	0	0	0	0	0	0	0
12/05 SF-W	1	0	2	1	1	0	0	0	0	0	0	0	0	0
12/12 at Det-L	1	0	0	0	0	0	0	0	0	0	0	0	0	0
12/19 at NE-L	1	0	1	1	0	0	0	0	0	0	0	0	0	0
12/26 NYG-W	/ 1	0	0	0	0	0	0	0	0	0	0	0	0	0
01/02 Chi-W	1	0	0	0	0	0	0	0	0	0	0	0	0	0
10 TOTALS	16	1	10	7	3	0	0	0	0	0	0	2	0	0
01/09 at Phi-W1	1	0	1	1	0	0	0	0	0	0	0	0	0	0
01/15 at Atl-W2	1	0	0	0	0	0	0	0	0	0	0	0	0	0
01/23 at Chi-W3	1	0	0	0	0	0	0	0	0	0	0	0	0	0
02/06 Pit-W4	1	0	3	2	1	0	0	1	1	1	0	1	0	0
PLAYOFFS	4	0	4	3	1	0	0	1	1	1	0	1	0	0

NFC Wild Card Playoff; NFC Divisional Playoff; NFC Championship; Super Bowl XLV, North Texas

2012, GREEN BAY

Date	Opp	GP	GS	Tot	So	As	Sk	Yd	<u>Int</u>	Υd	Lg	TD	PD	FF	FR
09/09	SF-L	1	1	6	5	1	0	0	0	0	0	0	0	0	0
09/13	Chi-W	1	0	0	0	0	0	0	0	0	0	0	0	0	0
09/24 at	Sea-L	1	0	0	0	0	0	0	0	0	0	0	0	0	0
09/30	NO-W	1	0	0	0	0	0	0	0	0	0	0	0	0	0
10/07 at	Ind-L	1	0	0	0	0	0	0	0	0	0	0	0	0	0
10/14 at	Hou-W	/ 1	0	2	2	0	0	0	0	0	0	0	0	0	0
10/21 at	StL-W	1	0	0	0	0	0	0	0	0	0	0	0	0	0
10/28	Jax-W	1	0	0	0	0	0	0	0	0	0	0	0	0	0
11/04	Ari-W	1	0	0	0	0	0	0	0	0	0	0	0	0	0
11/18 at	Det-W	1	0	0	0	0	0	0	0	0	0	0	0	0	0
11/25 at	NYG-L	. 1	0	0	0	0	0	0	0	0	0	0	0	0	0
12/02	Min-W	/ 1	0	0	0	0	0	0	0	0	0	0	0	0	0
12/09	Det-W	1	0	0	0	0	0	0	0	0	0	0	0	0	0
12/16 at	Chi-W	1	0	1	0	1	0	0	0	0	0	0	0	0	0
12/23	Ten-W	1	0	0	0	0	0	0	0	0	0	0	0	0	0
12/30 at	Min-L	1	0	1	0	1	0	0	0	0	0	0	0	0	0
'12 TOT	ALS	16	1	10	7	3	0	0	0	0	0	0	0	0	0
01/05	Min-W	<i>l</i> : 1	0	0	0	0	0	0	0	0	0	0	0	0	0
01/12 at	SF-L ²	1	0	1	1	0	0	0	0	0	0	0	0	0	0
PLAYO	FFS	2	0	1	1	0	0	0	0	0	0	0	0	0	0
			NF	СИ	'ild	Car	d PI	ayoi	f; 4	VFC	Di	visi	onal	Pla	yoff

2011, GREEN BAY

ZUII, GREEN DAT																
Date	Opp (GP G	S To	<u>t</u>	So	As	Sk	Yd	Int	Yd	Lg	TD	PD	FF	FR	
09/08	NO-W	1	0	1	1	0	1/2	5	0	0	0	0	1	0	0	
09/18 at	Car-W	1	0	7	6	1	0	0	0	0	0	0	1	0	0	
09/25 at	Chi-W	1	0	1	1	0	1	8	0	0	0	0	1	0	0	
10/02	Den-W	1	0	0	0	0	0	0	0	0	0	0	0	0	0	
10/09 at	Atl-W	1	0	0	0	0	0	0	1	35	35	0	1	0	0	
10/16	StL-W	1	0	3	3	0	0	0	0	0	0	0	0	0	0	
10/23 at	Min-W	1	1	2	2	0	0	0	0	0	0	0	2	0	0	
11/06 at	SD-W	1	0	0	0	0	0	0	0	0	0	0	0	0	0	
11/14	Min-W	1	0	0	0	0	0	0	0	0	0	0	0	0	0	
11/20	TB-W	1	0	0	0	0	0	0	0	0	0	0	0	0	0	
11/24 at	Det-W	1	0	1	0	1	0	0	0	0	0	0	0	0	0	
12/04 at	NYG-W	/ 1	0	0	0	0	0	0	0	0	0	0	0	0	0	
12/11	0ak-W	1	0	0	0	0	0	0	0	0	0	0	0	0	0	
12/18 at	KC-L	1	0	0	0	0	0	0	0	0	0	0	0	0	0	
12/25	Chi-W	1	0	1	0	1	0	0	0	0	0	0	0	0	0	
01/01	Det-W	1	1	5	1	4	0	0	1	4	0	0	2	0	0	
'11 TOT	ALS	16	2 2	1	14	7	1½	13	2	39	35	0	8	0	0	
01/15 at	NYG-L	1	1	1	1	0	0	0	0	0	0	0	0	0	0	

LOMBARDI'S PUPILS

Vince Lombardi hired 11 assistant coaches during his nine years (1959-67) as Packers head coach. Of those assistants, five became NFL head coaches: Bill Austin (Pittsburgh, Washington), Phil Bengtson (Green Bay), Jerry Burns (Minnesota), Tom Fears (New Orleans) and Norb Hecker (Atlanta).

NFC Divisional Playoff



COBB

RANDALL

WIDE RECEIVER - KENTUCKY

Third NFL Season Third Packers Season

Ht: 5-10 Wt: 192 • Born: August 22, 1990 • NFL Games Played/Started: 30/8 • Acquired: D2-11

PRO HIGHLIGHTS:

- ➤ Set a franchise single-season record with a league-high 2,342 combined net yards in 2012, topping the previous team mark of 2,250 yards by RB Ahman Green in 2003.
- > Became the first Packer to lead the league in combined net vards since Travis Williams did so in 1969 with 1.517 vards.
- ➤ With 954 receiving yards and 964 kickoff return yards in 2012, he became the first player in NFL history to post 900-plus yards in each category in the same season.
- Was named a first alternate for the Pro Bowl at kick returner in 2012. Averaged 25.4 yards on 38 kickoff returns and 9.4 yards on 31 punt returns.
- Led the team in receptions (80) and receiving yards (954) in 2012 despite missing the season finale due to injury.
- ➤ Has three kick return scores (two punts, one kickoff) in 30 career regular-season games, which ties him for No. 2 in franchise history behind only Williams (six TDs).
- ➤ Is tied for No. 3 in the league with the three kick return scores since 2011.
- ➤ Ranked No. 2 in the NFL in kickoff return average (27.7) and No. 7 in the league in punt return average (11.3) in 2011. Checked in at No. 1 and No. 2 in those respective categories among rookies on his way to earning All-Rookie honors from Pro Football Weekly/PFWA as a kickoff returner.
- ➤ Was selected as a Pro Bowl alternate as a kick returner in 2011
- ➤ His 27.7-yard kickoff return average ranked No. 3 in franchise history (min. 25 returns) behind only Dave Hampton (28.6 in 1971) and Al Carmichael (28.1 in 1956).
- ➤ Tied an NFL record with a 108-yard kickoff return for a TD against New Orleans in his pro debut, a play that would go on to be named the 'NFL Play of the Year' at the league's awards ceremony.
- > Became just the second player in NFL history to catch a TD pass and score on a kickoff return in his pro debut, joining Detroit's Bill Bowman (vs. Chicago, Sept. 26, 1954).
- > Set a franchise rookie record with 941 kickoff return yards, besting the previous mark held by Charles Wilson (798 yards in 1990).
- ➤ With his 108-yard kickoff return for a score vs. New Orleans in Week 1 and his 80-yard punt return TD vs. Minnesota in Week 10, became the first player in team history and the first NFL rookie since the 1970 AFL-NFL merger to register a 100-yard kickoff return and an 80-yard punt return in the same season.
- ➤ Became the first Green Bay rookie to register a punt return for a TD and a kickoff return for a score in the same season and the first Packer since Roell Preston did so in 1998.
- One of only three players in franchise history to register a receiving TD, a punt return for a TD and a kickoff return for a score in the same season, joining Travis Williams (1969) and Robert Brooks (1994).
- Set a franchise rookie record with 1,616 combined yards (375 receiving, 5 rushing, 941 kickoff return, 295 punt return), topping the previous mark held by Billy Howton (1,231 in 1952).

AT A GLANCE ...

- Set a franchise single-season record with a league-high 2,342 combined net yards in 2012, topping the previous team mark of 2,250 yards by RB Ahman Green in 2003.
- ason record with a ined net yards in bus team mark of Green in 2003.
- With 954 receiving yards and 964 kickoff return yards in 2012, he became the first player in NFL history to post 900-plus yards in each category in the same season.
- Ranked No. 2 in the NFL in kickoff return average (27.7) in 2011, setting a franchise rookie record with 941 kickoff return yards on the season.
- Was named to the All-Rookie team by Pro Football Weekly/PFWA and was named a Pro Bowl alternate as a kickoff returner in 2011.
- Became the first player in team history and the first NFL rookie since the 1970 AFL-NFL merger to register a 100-yard kickoff return and an 80-yard punt return in the same season.
- Tied an NFL record with a 108-yard kickoff return for a TD vs. New Orleans in his pro debut, a play that would go on to be named the "NFL Play of the Year" at the league's awards ceremony.
- First-team All-America selection by The Associated Press, ESPN. com and SportsIllustrated.com at Kentucky in 2010 as an allpurpose player.
- Set the SEC single-season record for all-purpose yards with 2,396 in 2010, breaking the previous mark of 2,310 yards by Arkansas RB Darren McFadden in 2007.
- ➤ Tied for No. 3 in the NFL in 2011 in total kick return TDs with two, trailing only Arizona's Patrick Peterson (four) and Chicago's Devin Hester (three).

2012 SEASON: Played in 15 games with eight starts and also started both postseason contests...Led the team in receptions (80) and receiving yards (954) and finished second with eight TD catches...Set a franchise single-season record with 2,342 combined net yards (954 receiving, 132 rushing, 964 kickoff return, 292 punt return), topping the previous team mark of 2,250 yards by Green in 2003...Also led the league in the category, becoming the first Packer to accomplish that feat since Williams did so in 1969 with 1,517 yards...Became the first player in NFL history to post 900plus receiving yards and 900-plus kickoff return yards in the same season...Was named a first alternate for the Pro Bowl at kick returner...Averaged 25.4 yards on 38 kickoff returns and 9.4 yards on 31 punt returns (with a TD)...Over his last 12 games, caught 69 passes for 858 yards (12.4 avg.) and eight TDs...His seven TD grabs in his last nine games (Weeks 7-16) were tied for No. 4 in the NFL over that span... Vs. San Francisco (Sept. 9): Opened the season with a bang for the second consecutive year, returning a fourth-quarter punt 75 yards for a TD, his third kick return score (two punts, one kickoff) in just his 16th career regular-season game. Became the first player in NFL history to score on a kick return (punt or kickoff) in Week 1 each of his first two seasons in the league. Also caught a career-high nine passes for 77 yards (8.6) avg.)...Vs. New Orleans (Sept. 30): Finished with seven catches for 66 yards (9.4 avg.), seeing extended action in the second half after WR Greg Jennings left the game with a groin injury...At Indianapolis (Oct. 7): Again saw increased action with Jennings sidelined and posted four catches for

11/27/86 at Det

12/09/84 at ChiB

Min+

a team-high 82 yards (20.5 avg.) and a TD, his first receiving score of the season... At Houston (Oct. 14): Recorded his first career 100-yard receiving game, hauling in seven passes for 102 yards (14.6 avg.). Returned three kickoffs for 86 yards (28.7 avg.), highlighted by a season-long 46-yarder late in the third quarter that ignited another TD drive...At St. Louis (Oct. 21): Caught eight passes for 89 yards (11.1 avg.) and two TDs, the first multi-TD receiving outing of his career... Vs. Arizona (Nov. 4): Matched his career high with two TD catches and finished with three receptions for 37 yards (12.3 avg.) on the afternoon... At Detroit (Nov. 18): Tied his career high with nine catches for 74 yards (8.2 avg.), highlighted by a game-winning 22-yard TD catch with 1:55 remaining that gave Green Bay a 21-20 lead in the 24-20 victory. The catch came on a corner route against CB Jacob Lacey as he hauled in the pass from QB Aaron Rodgers while avoiding S Ricardo Silva, who converged on the play just after the ball arrived...Vs. Detroit (Dec. 9): Notched his second 100yard receiving game of the season, matching the 102-yard effort he posted at Houston in Week 6. Totaled a team-high seven grabs for 102 yards (14.6 avg.)... At Chicago (Dec. 16): Posted his second straight 100-yard effort, racking up a career-best 115 yards on six catches (19.2 avg.). Did not find

SPECIAL TEAMS TOUCHDOWNS, 1959-2012

the end zone, but almost all of the catches were critical, drive-extending plays that helped stake Green Bay to a 21-7 lead in the division-clinching win...Vs. Tennessee (Dec. 23): Eclipsed Green's single-season franchise record for combined net yards on his first touch, a 14-yard punt return in the first quarter. Hauled in three passes for 62 yards (20.7 avg.) and a TD. Sustained an ankle injury on a third-quarter punt return, one that would sideline him for the remainder of the contest as well as the regular-season finale at Minnesota...At San Francisco (NFC Divisional, Jan. 12): Caught five passes for 24 yards (4.8 avg.) and rushed for 23 yards on two carries (11.5 avg.). Also assumed return duties in the second quarter and brought back four kickoffs for 71 yards (17.8 avg.).

2011: Appeared in 15 contests and the team's playoff game in his rookie campaign...Was named a Pro Bowl alternate as a kick return specialist and to the *Pro Football Weekly/PFWA* All-Rookie team as a kickoff returner...Ranked No. 2 in the NFL in kickoff return average (27.7) and No. 7 in the league in punt return average (11.3)...Set a franchise rookie record with 941 kickoff return yards...Became the first player in franchise history and the first NFL rookie since the merger to record a 100-yard kickoff return and an 80-yard punt return

10/28/12	Jax	Dezman Moses recovery of	
		blocked punt in EZ	W, 24-15
09/13/12	ChiB	Tim Masthay 27-yard pass to	
		Tom Crabtree (fake FG)	W, 23-10
09/09/12	SF	Randall Cobb 75-yard PR	L, 22-30
11/14/11	Min	Randall Cobb 80-yard PR	W, 45-7
09/08/11	NO	Randall Cobb 108-yard KR	W, 42-34
11/07/10	DalC	Nick Collins 26-yard return	
		of fumbled kickoff	W, 45-7
11/09/08 at	Min	Will Blackmon 65-yard PR	L, 27-28
09/08/08	Min	Will Blackmon 76-yard PR	W, 24-19
12/09/07	Oak	Will Blackmon 57-yard PR	W, 38-7
12/09/07	Oak	Will Blackmon FR in EZ	W, 38-7
11/18/07	Car	Tramon Williams 94-yard PR	W, 31-17
09/09/07	Phi	Tracy White FR in end zone	W, 16-13
12/25/05	ChiB	Antonio Chatman 85-yard PR	L, 17-24
12/28/03	Den	Marcus Wilkins FR in EZ (kickoff)	W, 31-3
11/04/01	TB	Allen Rossum 55-yard PR	W, 21-20
09/24/01	Was	Rondell Mealey 27-yard FR	W, 37-0
11/19/00	Ind	Allen Rossum 92-yard KR	W, 26-24
01/02/00	Ari	Basil Mitchell 88-yard KR	W, 49-24
12/05/99 at	ChiB	Keith McKenzie 45-yard return	
		of fumbled punt	W, 35-19
10/25/98	BalR	Roell Preston 71-yard PR	W, 28-10
10/05/98	Min	Roell Preston 101-yard KR	L, 24-37
09/06/98	Det	Roell Preston 100-yard KR	W, 38-19
12/20/97	Buf	Tyrone Davis FR in EZ (punt)	W, 31-21
01/26/97	NE*	Desmond Howard 99-yard KR	W, 35-21
01/04/97	SF*	Desmond Howard 71-yard PR	W, 35-14
12/15/96 at	Det	Desmond Howard 92-yard PR	W, 31-3
12/01/96	ChiB	Desmond Howard 75-yard PR	W, 28-17
10/06/96 at	ChiB	Don Beebe 90-yard KR	W, 37-6
09/15/96	SD	Desmond Howard 65-yard PR	W, 42-10
12/31/95	Atl*	Antonio Freeman 76-yard PR	W, 37-20
12/04/94 at		Robert Brooks 96-yard KR	L, 31-34
10/09/94	LARm	Robert Brooks 85-yard PR	W, 24-17
10/03/93 at		Robert Brooks 95-yard KR	L, 14-36
09/20/92	Cin	Terrell Buckley 58-yard PR	W, 24-23
10/06/91	DalC+	Charles Wilson 82-yard KR	L, 17-20
12/22/90	Det	Darrell Thompson 76-yard KR	L, 17-24
12/02/90 at	Min	Tiger Greene 36-yard return	
		of blocked punt	L, 7-23
12/18/88 at		Ron Pitts 63-yard PR	W, 26-17
10/16/88 at	Min	Tim Harris 10-yard return	
		of blocked punt	W, 34-14
11/27/86 at	Det	John Simmons recovery of	
		blocked punt in EZ	W, 44-40

Walter Stanley 83-yard PR

Maurice Harvey 25-yard return of fumbled kickoff

Del Rodgers 97-yard KR

Phillip Epps 90-yard PR

11/08/81	NYG+	Mark Lee 94-yard PR	W, 26-24
09/07/80	ChiB	Chester Marcol 24-yard return	
		of own blocked field goal	W, 12-6
11/04/79	NYJ	Aundra Thompson 100-yard KR	L, 22-27
10/15/78	Sea+	Steve Odom 95-yard KR	W, 45-28
09/24/78 at	SD	Walt Landers 15-yard return	
1		of blocked punt	W, 24-3
11/06/77 at		Terdell Middleton 96-yard KR	L, 10-20
09/18/77 at		Willard Harrell 75-yard PR	W, 24-20
10/12/75 at		Steve Odom 93-yard KR	L, 19-20
11/24/74	SD	Eric Torkelson FR in EZ (kickoff)	W, 34-0
11/10/74	ChiB+	Steve Odom 95-yard PR	W, 20-3
10/13/74	LARm+	-Jon Staggers 68-yard PR	W, 17-6
11/19/72 at	HouO	Jon Staggers 85-yard PR	W, 23-10
10/16/72 at		Ken Ellis 80-yard PR	W, 24-23
12/17/72 at	NO	Willie Buchanon 42-yard	
		lateral from Clarence Williams	
		(blocked FG attempt)	W, 30-20
11/28/71	NO+	Dave Hampton 90-yard KR	L, 21-29
11/22/71 at	Atl	Doug Hart 57-yard return	
		of blocked field goal	L, 21-28
09/19/71	NYG	Ken Ellis 100-yard return	
		of missed field goal	L, 40-42
12/06/70 at	Pit	Larry Krause 100-yard KR	W, 20-12
10/04/70	Min+	Dave Hampton 101-yard KR	W, 13-10
11/02/69 at	Pit	Travis Williams 83-yard PR	W, 38-34
		Travis Williams 96-yard KR	
09/28/69	SF+	Dave Hampton 87-yard KR	W, 14-7
10/13/68		Tom Brown 52-yard PR	L, 14-16
12/09/67 at	LARm	Travis Williams 104-yard KR	L, 24-27
11/12/67	CleB+	Travis Williams 87-yard KR	W, 55-7
11/12/67	CleB+	Travis Williams 85-yard KR	W, 55-7
10/30/67 at	StLC	Travis Williams 93-yard KR	W, 31-23
01/01/67 at	DalC*	Jim Grabowski 18-yard return	W, 34-27
		of fumbled kickoff	
10/23/66	Atl+	Donny Anderson 77-yard PR	W, 56-3
10/18/64 at	BalC	Elijah Pitts 65-yard PR	L, 21-24
10/13/63 at	Min	Hank Gremminger 80-yard	
		return of blocked FG	W, 37-28
10/06/63	LARm	Herb Adderley 98-yard KR	W, 42-10
11/18/62	BalC	Herb Adderley 103-yard KR	W, 17-13
10/08/61	BalC	Willie Wood 72-yard PR	W, 45-7
09/24/61	SF	Willie Wood 39-yard PR	W, 30-10
12/17/60 at	LARm	Paul Winslow recovery of	
		blocked punt in EZ	W, 35-21
12/04/60 at	ChiB	Willie Davis recovery of	
		blocked punt in EZ	W, 41-13
11/08/59 at	ChiB	Bill Butler 61-yard PR	L, 17-28
+ — Milwau	kee	* - denotes playoff game	

W. 44-40

W, 20-14

W, 55-14

W. 26-7

in the same season...Became the first Packer since Preston (1998) to register a punt return for a TD and a kickoff return for a score in the same season... Caught 25 passes for 375 yards (15.0 avg.) and a TD and rushed for 5 yards on two carries (2.5 avg.)... Missed the season finale vs. Detroit (Jan. 1) due to a groin injury he sustained the previous week vs. Chicago... Vs. New Orleans (Sept. 8): Exploded onto the NFL landscape with a 108-yard kickoff return for a TD in the third quarter, which matched Patriots CB Ellis Hobbs' return (Sept. 9, 2007) for the longest kickoff return in NFL history. Nearly lost his footing near the Green Bay 20 after spinning out of a hit by CB Leigh Torrence, but was held up by teammate John Kuhn, returned to his feet and went the rest of the way untouched for the score. Marked the Packers' first kickoff return TD since Allen Rossum's 92-varder vs. Indianapolis (Nov. 19, 2000) and bested Carmichael's previous franchise record (106 yards) for the longest kickoff return in team annals. At 21 years, 17 days old, became the youngest NFL player to return a kickoff for a TD since the Chicago Bears' Andy Livingston did so on Dec. 13, 1964 (20 years, 53 days). The kickoff score marked Cobb's second TD of the game as he made his way into the end zone in the first quarter on a 32-yard catch-and run from Rodgers. Became the first Packer since WR Javon Walker (Sept. 8, 2002) to catch a TD pass in his pro debut. Became just the second player in NFL history to catch a TD pass and score on a kickoff return in his pro debut, joining Detroit's Bill Bowman (vs. Chicago, Sept. 26, 1954). Became the first Pack-

er to post both in a game since Wuert Engelmann on Oct. 25, 1931, vs. Providence... Vs. Denver (Oct. 2): Finished with two receptions for a season-high 75 yards (37.5 avg.), highlighted by a career-long 61-yard grab late in the third quarter. It marked the longest reception by a Green Bay rookie since WR James Jones' 79-yard TD at Denver on Oct. 29, 2007... Vs. Minnesota (Nov. 14): Made another splash on national television, this one coming on Monday Night Football as he returned the first punt of the game 80 yards for a TD. The play made him the first rookie in team history to post a punt return for a score and a kickoff return for a TD in the same season and marked the first punt return for a TD by a Packer since CB Will Blackmon's 65-yarder at Minnesota on Nov. 9, 2008. Added a 55-yard kickoff return in the third guarter to set up a TD as he became the first NFL player since Kansas City's Dante Hall (Dec. 8, 2002) to post an 80-plus-yard punt return and a 55-plus-yard kickoff return in the same game and the first Packer to do so since Williams (Nov. 2, 1969)... At Kan-



sas City (Dec. 18): Saw increased time on offense with Jennings sidelined with a knee injury and led the team with a season-high four catches for 53 yards (13.3 avg.)...2011 Draft: Was selected by the Packers in the second round (No. 64 overall). Became the Packers' highest draft pick from Kentucky since QB Babe Parilli was selected No. 4 overall in 1952. Was the first player drafted by Green Bay from Kentucky since DT Bill Bushong (seventh round) in 1972.

COLLEGE: Played in 36 games with 33 starts, catching 144 passes for 1,661 yards (11.5 avg.) and 13 TDs and rushing for 1,313 yards and 22 TDs on 228 carries (5.8 avg.)... Completed 62 of 122 passes for 689 yards and five TDs with five INTs...Averaged 9.8 yards on 63 punt returns with two TDs and posted a 24.6-yard average on 44 career kickoff returns...Holds the Kentucky career record for TDs with 37 while ranking fourth in career scoring with 226 points...Was a teammate of Packers P Tim Masthay with the Wildcats...

A SEASON FOR ALL INTENTS AND PURPOSES

Wide receiver Randall Cobb burst onto the scene in 2011 when he earned NFC Pro Bowl alternate status as a kick returner and was named to the prestigious *Pro Football WeeklyJPFWA* All-Rookie team. He ranked No. 2 in the NFL in kickoff return average (27.7) and became the first Packers rookie to return both a kickoff and a punt for a TD in the same season. A versatile threat with untapped potential on offense, the question quickly became, what would he do for an encore?

Cobb answered that question emphatically in 2012, being voted the first alternate for the Pro Bowl as a return man and proving himself to be one of the most dynamic weapons in the league. He paired his prowess as a returner with an expanded role on offense that saw him post a team-high 80 catches, en route to becoming the first player in NFL history to have more than 900-plus receiving yards (954) and 900-plus kickoff return yards (964) in the same season.

Combining those two totals with his 292 yards on punt returns and an additional 132 yards on carries out of the backfield, he **set the franchise record for all-purpose yardage** in Week 16 vs. Tennessee.

A look at the top single-season all-purpose yardage totals in franchise history:

Player	Season	Rushing	Receiving	Punt Ret.	Kickoff Ret.	All-Purpose
Randall Cobb	2012	132	954	292	964	2,342
Ahman Green	2003	1,883	367	0	0	2,250
Ahman Green	2001	1,387	594	0	0	1,981
Roell Preston	1998	0	23	398	1,497	1,918
Billy Grimes	1950	480	261	555	600	1,896
Dorsey Levens	1997	1,435	370	0	0	1,805

Majored in community communications and leadership development...Junior season (2010): First-team All-America selection as an all-purpose player by three services (The Associated Press, ESPN.com, SportsIllustrated.com) and a consensus first-team All-SEC pick...Was a finalist for the Paul Hornung Award as the most versatile player in the country... Was the only player in FBS to rank first or second on the team in receiving, rushing and passing...Set the SEC single-season record for all-purpose yards with 2,396, topping the previous mark of 2,310 held by McFadden (2007)...Set the school single-season record for all-purpose yards per play (min. 150 plays) with a 12.1 average...Accounted for scores in eight different ways on the season with rushing, passing, receiving and punt-return TDs, throwing a TD pass on a fake field goal, and posting two-point conversions by rushing, passing and receiving...Led the team with 84 receptions for 1,017 yards (12.1 avg.) and seven TDs...Led the conference in catches per game and recorded four 100-vard games...Finished second on the team with 424 rushing yards and five TDs on 55 carries (7.7 avg.)...Also returned 31 kickoffs for 736 yards (23.7 avg.) and 28 punts for 219 yards (7.8 avg.) and a TD... Named National Wide Receiver/Running Back of the Week by the College Football Performance Awards vs. Auburn (Oct. 9) as he had a hand in all four UK touchdowns in the team's 37-

34 loss to the eventual national champions. Rushed for two scores, caught a 16-yard TD, and threw a 6-yard TD pass... Rushed 10 times for a career-best 170 yards (17.0 avg.) and two TDs vs. Vanderbilt (Nov. 13)...Caught a career-high 13 passes for 116 yards (8.9 avg.) at Tennessee (Nov. 27), the second-most receptions in a game in school history...Sophomore season (2009): Earned first-team All-SEC recognition as an all-purpose player by AP and ESPN.com...Won team awards as UK's Most Valuable Player, Most Outstanding Offensive Player and Most Inspirational Offensive Player... Ranked second in the SEC in touchdowns, third in punt returns, fourth in all-purpose yardage and seventh in scoring... His 15 total TDs ranked second on the school's single-season list...Led the team in receiving with 39 catches for 447 yards (11.5 avg.) and four TDs...Second on the team in rushing with 573 yards and 10 TDs on 94 carries (6.1 avg.)...Returned 24 punts for 308 yards (12.8 avg.), including a 73-yard TD return vs. Louisiana-Monroe (Oct. 24)...Freshman season (2008): Played in 11 games as a true freshman, starting four contests at WR and the final four games at QB...Named to the SEC's All-Freshman Team at QB...The left-hander completed 52 of 99 passes (52.5 percent) for 542 yards, two TDs and five INTs...Rushed for 316 yards and seven TDs on 79 carries (4.0 avg.) and caught 21 passes for 197 yards (9.4

RANDALL COBB'S PRO STATISTICS

					REC	CEIVIN	IG	RUSHING					
Year	Team	GP	GS	No	Yds	Avg	Lg	TD	Att	Yds A	lvg	Lg	TD
2011	Green Bay	.15	0	25	375	15.0	61	1	2	5	2.5	4	0
2012	Green Bay	.15	8	80	954	11.9	39t	8	10	132 1	3.2	28	0
NFL t	otals (two years)	. 30	8	105	1,329	12.7	61	9	12	137 1	1.4	28	0

KICKOFF RETURNS								PUNT RETURNS					
Year	<u>Team</u> <u>No</u>	Yds	Avg	Lg	TD	No	FC	Yds	Avg	Lg	TD		
2011	Green Bay	941	27.7	108t	1	26	18	295	11.3	80t	1		
2012	Green Bay	964	25.4	46	0	31	21	292	9.4	75t	1		
NFL t	otals (two years) 72	1,905	26.5	108t	1	57	39	587	10.3	80t	2		

PLAY	OFFS			REC	EIVIN	G			RU	JSHIN	G	
Year	Team GP	GS	No	Yds	Avg	Lg	TD	Att	Yds	Avg	Lg	TD
2011	Green Bay1	0	3	38	12.7	21	0	0	0	0.0	Ō	0
2012	Green Bay2	2	6	31	5.2	8	0	4	29	7.3	19	0
Posts	eason	2	9	69	7.7	21	0	4	29	7.3	19	0

PLAY	OFFS		кіско	FF RET	URNS		1	P	UNT F	ETUR	NS		
Year	<u>Team</u>	No	Yds	Avg	Lg	TD	No	FC	Yds	Avg	Lg	TD	
2011	Green Bay	2	51	25.5	27	0	1	0	16	16.0	16	0	
2012	Green Bay	4	71	17.8	27	0	5	0	17	3.4	6	0	
Posts	eason	6	122	20.3	27	0	6	0	33	5.5	16	0	

Additional statistics: Fumbles-Lost — 3-3 in 2011, 4-1 in 2012, 1-0 in '12 playoffs; NFL totals: 7-4. Miscellaneous tackles — 1 in 2012; Passing — 0 for 1 in 2011.

NFL debut: vs. New Orleans, 9/8/11

First NFL reception: vs. New Orleans, 9/8/11 (3 yards, A.Rodgers) First touchdown: vs. New Orleans, 9/8/11 (32 yards, A.Rodgers)

CAREER TRANSACTIONS

2011 Selected by Green Bay Packers in second round (64th overall) of '11 NFL Draft, April 29...Signed first contract, July 29.

COBB'S SINGLE-GAME CAREER HIGHS

Receiving

Receptions 9, vs. SF (9/9/12) and at Det. (11/18/12) Yards 115, at Chi. (12/16/12) Long 61, vs. Den. (10/2/11) Touchdowns 2, at StL (10/21/12) and vs. Ari. (11/4/12)

Kickoff Returns

Returns ...6, at NYG (11/25/12)
Yards ...156, at NYG (11/25/12)
Long ...108t, vs. NO (9/8/11)

Punt Returns

avg.) and two TDs...Also posted an 8.4-yard average on 11 punt returns...By the end of the season, was the only player in the nation to be serving as his team's starting QB and punt returner...Missed all of one game and most of two others because of a high ankle sprain sustained vs. Middle Tennessee State (Sept. 13)...Earned SEC Freshman of the Week honors vs. Arkansas (Oct. 18) as he caught two TD passes in the final 4:15 to give the Wildcats a dramatic 21-20 come-from-behind victory over the Razorbacks...Finished with a season-high 73 yards receiving on five grabs (14.6 avg.)...Wore uniform No. 12 in the game as a tribute to WR Dicky Lyons, who had suffered a season-ending injury the previous week...Started his first career game at Mississippi State (Nov. 1), completing 7 of 13 passes for 56 yards and a TD with an INT in the Wildcats' 14-13 victory...Believed to be the first UK true freshman QB to start and win an SEC road game since freshmen became eligible in the early 1970s.

PERSONAL: Given name Randall Ladonald Cobb II... Nicknamed "RC"...Born in Maryville, Tenn. ...Single... Cousin, Shannon Mitchell, played tight end at Georgia and for the San Diego Chargers (1994-97)...Another cousin, Billy Williams, played wide receiver at Tennessee and was a seventh-round draft pick of the Arizona Cardinals in 1995... Received the "Chad Pennington Professional Athlete of the Year" award from the Greater Knoxville Sports Hall of Fame in July 2013... High school: Named "Mr. Football" for Class AA in Tennessee as a senior at Alcoa (Tenn.) High...Was part of four consecutive state championship-winning teams at Alcoa, serving as the quarterback as a junior and senior... Earned all-state recognition each of his final two seasons... Rated one of the top 11 prospects in the state by the Orlando Sentinel and was a top-20 selection by Rivals.com...Teams posted a 27-3 mark in his two seasons as quarterback... Completed 89 of 139 passes (64.0 percent) for 1,765 yards, 22 TDs and only two INTs as a senior...Also rushed for 793 yards and 13 TDs on 88 carries (9.0 avg.)...Threw for 1,893 yards, 25 TDs and just four INTs during his junior campaign... Also participated in track all four years and was an all-district selection in basketball as a junior...Competed in the 100- and 200-meter dashes, along with the 4x100 and 4x200 relay teams...Finished third in the state in the 100 his senior year, posting his best time of 10.75 seconds...His 4x100 relay unit finished second in the state his junior year...Also an honorroll student, was named to Who's Who Among American High School Students...Community involvement: In May 2013, traveled the state as part of the Packers' annual Tailgate Tour, making scheduled and surprise visits to various communities...Started a "Blessings in a Backpack" program at Alcoa (Tenn.) Elementary this offseason, which gives children that are on free or reduced lunch a backpack full of food for the weekend...Attended the annual holiday party for Families of Children with Cancer...Participated in the Green Bay Packers Golf Invitational in Kohler, Wis. ... Hobbies/interests: Sold hot dogs at University of Tennessee football games when he was younger...Enjoys listening to music, spending

time with friends, tubing and wakeboarding...Lists Michael Jordan as his favorite athlete, *Entourage* and *The Fresh Prince of Bel-Air* as his favorite TV shows and *Remember the Titans* as his favorite movie...Names Tony Dungy's *Quiet Strength* as his favorite book and Drake as his favorite musical artist... Attended the Kentucky Derby each of the last three years and Super Bowl XLVI...Residence: Alcoa, Tenn.

RANDALL COBB GAME-BY-GAME

2011, GREEN BAY

Date	Opp C	ìΡ	GS	No	Yds	Avg	Lg	TD
09/08	NO-W	1	0	2	35	17.5	32t	1
09/18 at	Car-W	1	0	2	25	12.5	13	0
09/25 at	Chi-W	1	0	1	13	13.0	13	0
10/02	Den-W	1	0	2	75	37.5	61	0
10/09 at	Atl-W	1	0	2	26	13.0	16	0
10/16	StL-W	1	0	1	6	6.0	6	0
10/23 at	Min-W	1	0	1	7	7.0	7	0
11/06 at	SD-W	1	0	0	0	0.0	0	0
11/14	Min-W	1	0	3	36	12.0	19	0
11/20	TB-W	1	0	1	11	11.0	11	0
11/24 at	Det-W	1	0	2	21	10.5	12	0
12/04 at	NYG-W	1	0	0	0	0.0	0	0
12/11	0ak-W	1	0	2	45	22.5	26	0
12/18 at	KC-L	1	0	4	53	13.3	16	0
12/25	Chi-W	1	0	2	22	11.0	19	0
01/01	Det-W		(ina	ctive	— gr	oin)	
'11 TO	TALS 1	5	0	25	375	15.0	61	1
01/15	NYG-L	1	0	3	38	12.7	21	0
			1/	IFC	Divis	ional	Pla	yoff

2012, GREEN BAY

	-,	-				-		
Date	Opp C	ìΡ	GS	No	Yds	Avg	Lg	TD
09/09	SF-L	1	0	9	77	8.6	16	0
09/13	Chi-W	1	0	1	20	20.0	20	0
09/24 a	t Sea-L	1	0	1	-1	-1.0	-1	0
09/30	NO-W	1	0	7	66	9.4	17	0
10/07 a	t Ind-L	1	0	4	82	20.5	31t	1
10/14 a	t Hou-W	1	1	7	102	14.6	24	0
10/21 a	t StL-W	1	1	8	89	11.1	39t	2
10/28	Jax-W	1	1	5	28	5.6	14	1
11/04	Ari-W	1	1	3	37	12.3	21t	2
11/18 a	t Det-W	1	1	9	74	8.2	22t	1
11/25 a	t NYG-L	1	0	4	39	9.8	15	0
12/02	Min-W	1	1	6	62	10.3	33	0
12/09	Det-W	1	1	7	102	14.6	38	0
12/16 a	t Chi-W	1	0	6	115	19.2	31	0
12/23	Ten-W	1	1	3	62	20.7	31	1
12/30 a	t Min-L		(ina	ctiv	e —	ankle	/kne	ee)
'12 TO	TALS '	15	8	80	954	11.9	39t	8
01/05 N	lin-W¹	1	1	1	7	7.0	7	0
01/12 a	t SF-L ²	1	1	5	24	4.8	8	0
PLAYO	FFS	2	2	6	31	5.2	8	0
NFC Wil	d Card P	lay	off;	NFC	Div	siona	l Pla	yoff

PACKERS IN DALLAS MORNING NEWS SPECIAL TEAMS RANKINGS

Rick Gosselin of the *Dallas Morning News* produces an annual NFL special teams poll, which objectively grades teams by its rankings in 22 kicking-game categories. Gosselin suggests that quality special teams give clubs an edge in a parity-driven league.

A closer look at the Packers' history in the standings:

1990 4th	1998 9th	2006 32nd
1991 19th	1999 25th	2007 tied-7th
1992 24th	2000 12th	2008 26th
1993 4th	2001 21st	2009
1994 18th	2002 15th	2010 29th
1995 21st	2003 8th	2011 tied-13th
1996 7th	2004 9th	2012 12th
1007 7th	2005 22nd	



MASON CROSBY

KICKER - COLORADO

Seventh NFL Season Seventh Packers Season

Ht: 6-1 Wt: 207 • Born: September 3, 1984 • NFL Games Played/Started: 96/0 • Acquired: D6c-07

PRO HIGHLIGHTS:

- Set an NFL record for the most points scored by a player in his first six seasons (2007-12) with 762, besting the previous mark held by Indianapolis K Mike Vanderjagt (755, 1998-2003).
- > Ranks No. 4 in franchise history with 762 career points (306 extra points, 152 field goals).
- ➤ His 152 field goals rank No. 3 in team annals behind only Ryan Longwell (226) and Chris Jacke (173).
- ➤ Has posted six 100-point seasons, No. 2 in franchise history behind only Longwell's eight seasons (1997-2004).
- ➤ Was one of only three kickers in the NFL (David Akers, Rob Bironas) to register 100-plus points each season from 2007-12.
- ➤ Is one of only seven players in NFL history to register two or more 140-point seasons (2007, 2011).
- ➤ Reached the 700-point mark for his career in his 89th career game, making him the second fastest to 700 points in franchise history behind only RB Paul Hornung (87 games).
- > Holds the top two and three of the top four single-season point totals without a TD in franchise annals.
- ➤ Has kicked the three longest field goals in franchise history (58-yarder at Minnesota in 2011, 56-yarder at Atlanta in 2011, 56-yarder at Philadelphia in 2010).
- His career PAT percentage of 99.35 (306-308) ranks No. 1 in franchise history.
- > Set a franchise record with 68 extra points made in 2011, which was also the second most in NFL history behind only New England's Stephen Gostkowski (74 in 2007).
- Made a franchise-record 23 consecutive field goals over a 15-game span in 2010-11 (Week 13, 2010-Week 12, 2011), topping the previous record of 17 straight by Chris Jacke in 1993.
- ➤ Was the only kicker in the league with three field goals of 56-plus yards in 2010-11.
- ➤ Has 14 field goals of 50-plus yards in his career, No. 2 in franchise annals behind only Longwell (17).
- Has posted 131 touchbacks since entering the league in 2007, No. 9 in the NFL over that span.
- ➤ Has been named NFC Special Teams Player of the Week four times in his career (Week 1, 2007; Week 1, 2010; Weeks 5 and 7, 2011) and NFC Special Teams Player of the Month once (November 2007).
- ➤ Has not missed a game in his career, playing in 106 straight games (including postseason), the longest current streak on the team.
- ➤ Has scored a point in all 96 regular-season games he has appeared in, the second-longest streak in franchise history behind only Longwell (144 games, 1997-2005).
- Holds the franchise record for most consecutive FGs in the postseason with his current streak of seven (2010-12).

AT A GLANCE ...

- Set an NFL record with 762 points in his first six seasons (2007-12), topping the previous league record held by Indianapolis K Mike Vanderjagt (755, 1998-2003).
- x 2
- Is one of only seven players in NFL history to register two or more 140-point seasons (2007, 2011).
- Holds the top two, and three of the top four, single-season point totals without a TD in team history.
- Has kicked the three longest field goals in franchise history (58-yarder in 2011, 56-yarders in 2010 and 2011).
- Set a franchise record with 23 consecutive field goals made (Week 13, 2010-Week 12, 2011), topping Chris Jacke's mark of 17 straight in 1993.
- Captured the league scoring title with 141 points in 2007, becoming the first rookie to do so since Chicago K Revin Butler in 1985 and setting Green Bay records for points by a kicker, and by a rookie (any position), in a single season.
- Established a total of 31 game, season and career records at Colorado. His field goals made, attempted and percentage also set Big 12 Conference records.

2012 SEASON: Appeared in all 16 regular-season games and both playoff contests and led the team in scoring with 113 points...Joined Longwell (eight straight, 1997-2004) as the only players in team history with six or more 100-point seasons as he led the team in scoring for the sixth consecutive campaign...Connected on 21 of 33 field goals (63.6 percent) on the season and 19 of 24 (79.2 percent) from 49 yards and in...Converted all 50 of his extra point attempts and posted 35 touchbacks on the season... Vs. Chicago (Sept. 13): Converted each of his three FG attempts, highlighted by a 54-yarder in the fourth quarter that marked the longest FG by a Green Bay kicker in Lambeau Field history (previous mark was 53 yards by several others). Also had a hand in the game's most memorable play, a fake FG late in the first half that resulted in a 27-yard TD pass from P Tim Masthay to TE Tom Crabtree. Released out to the left side of the field to fake a pass pattern, drawing CB Charles Tillman away from the play...At St. Louis (Oct. 21): Tied his season high with three field goals. Successfully executed a surprise onside kick that followed the Packers' first TD in the first quarter. Bounced a high kick that was bobbled by CB Trumaine Johnson and was eventually recovered by LB Jamari Lattimore at the St. Louis 49. Capped the ensuing possession with a 47-yard field goal... At Detroit (Nov. 18): Missed his first two FG attempts, but recovered to make a 39-yarder with 19 seconds remaining in the game to extend Green Bay's lead to 24-20 and force Detroit to attempt a desperation TD drive in the waning moments... Vs. Minnesota (Dec. 2): Converted a season-high-tying three field goals, his 20th career game with three or more FGs. Connected on a 31-yarder with four minutes remaining in the game to extend Green Bay's lead to 23-14, which would prove to be the final outcome...Vs. Tennessee (Dec. 23): Converted both of his FG attempts (26 and 48 yards) and matched his career high with seven extra points on his way to a season-high 13 points... At Minnesota (Dec. 30): Converted both of his FG attempts, hitting from 51 and 40 yards out... Vs. Minnesota (NFC Wild Card, Jan. 5): Connected on his lone FG attempt from 20 yards out, extending his streak of consecutive makes in the playoffs to six, a franchise record. The previous franchise best was five by Don Chandler (1965) and Chris Jacke (1996)...At San Francisco (NFC Divisional, Jan. 12): Extended his franchise-record playoff FG streak to seven with a 31-yard FG in the third quarter. Registered four touchbacks on five kickoffs.

2011: Ranked No. 3 in the league among kickers with 140 points as he became just the sixth player in league history to register two or more 140-point seasons...Connected on 24 of 28 field goals, an 85.7 percentage that set a career high... Converted a franchise-record 68 PATs, also the second most in league history behind only Gostkowski (74, 2007)...Was named a first alternate for the Pro Bowl...Earned Midseason All-Pro honors from Pro Football Weekly...Ranked No. 3 in the NFL with a career-high 49 touchbacks...Contributed three special teams tackles and his first career fumble recovery on special teams... Vs. Denver (Oct. 2): Connected on all seven of his PATs, a career high. Successfully converted a surprise onside kick late in the first quarter, his third consecutive successful attempt dating back to the 2009 playoffs...At Atlanta (Oct. 9): Earned NFC Special Teams Player of the Week honors as he matched his career high with four FGs. Drilled a 56-yarder in the third quarter, equaling his franchise record set at Philadelphia in Week 1 of 2010. Also recorded six touchbacks...At Minnesota (Oct. 23): Earned NFC Special Teams Player of the Week honors for the second time in three weeks. Surpassed Jacke (17 FGs in 1993) by converting his 18th straight FG, a 39-yarder in the second guarter. Also eclipsed his own team record when he hit a 58-yard FG in the waning moments of the third quarter, the second-longest FG in the NFL on the season (Oakland's Sebastian Janikowski, 63). Matched his career high with four FGs on the afternoon... Vs. Tampa Bay (Nov. 20): Hit the 600-point mark in his 74th career game, second fastest in team history to that total behind only Hornung (71 games). Saw his franchise-record streak of consecutive field goals come to an end at 23 when his 29-yard attempt in the fourth quarter hit the right upright...At N.Y. Giants (Dec. 4): Made the second game-winning kick of his career when he split the uprights from 31 yards out as time expired to give the Packers a 38-35 win... Vs. Oakland (Dec. 11): Posted a career-high 16 points, matching his career high with four FGs along with four PATs. Set a new league record for the most points by a player in his first five seasons in the NFL, passing Lohmiller's mark of 625. Also recorded a career-high seven touchbacks... Vs. N.Y. Giants (NFC Divisional, Jan. 15): Made both of his FG attempts, from 47 and 35 yards. That brought his streak of consecutive FGs made in the postseason to five, which matched the franchise playoff record held by Chandler (1965) and Jacke (1996).

2010: Led the team in scoring for the fourth straight season with 112 points, good for No. 5 in the NFC and No. 11

in the NFL among kickers...Cleared the 100-point plateau for the fourth straight season, connecting on 22 of 28 field goals (78.6 percent) and all 46 of his extra-point attempts... Was 10 of 14 (71.4 percent) from 40 yards and out, a career-high percentage from that range...Successfully converted an onside kick and registered three tackles on special teams...Good on 3 of 4 field-goal attempts and all 16 extra points in the postseason, with his 25 points ranking tied for No. 2 in franchise history for a single postseason behind only Jacke's 26 in 1996... At Philadelphia (Sept. 12): Opened the season by etching his name in the record books, drilling a then-franchise-record 56-vard field goal as time expired in the first half. The 56-varder was the longest in the NFC all season and is tied for No. 2 in Lincoln Financial Field history behind only Akers' 57-yarder in 2003, the stadium's inaugural season. Also good from 49 yards out earlier in the second quarter as part of a performance that earned him NFC Special Teams Player of the Week honors, the first time he had received the award since taking home the honor for his NFL debut vs. Philadelphia in '07. Was the first time in his career that he posted two field goals of 49-plus vards in a game...At N.Y. Jets (Oct. 31): Was responsible for all of the points in a defensive battle, connecting on field goals of 20, 41 and 40 yards in the 9-0 win... At New England (Dec. 19): Began the game with a perfectly executed onside kick on the opening kickoff. Sprayed the ball wide to his right as S Nick Collins recovered it near the sideline at the Green Bay 47. Combined with his successful attempt at Arizona in the 2009 Wild Card contest, the play was his second straight conversion on an onside kick. The Packers drove 40 yards in 11 plays following the onside to set up his 31-yard FG...Vs. N.Y. Giants (Dec. 26): Was good on all six extra points and his lone FG attempt to eclipse the 500-point mark for his career. By doing so in his 63rd game, became the second fastest in team history to 500 points behind only Hornung (60 games)... At Atlanta (NFC Divisional, Jan. 15): Matched the team postseason record held by Jacke (vs. Carolina, Jan. 12, 1997) with 12 points. Good on field goals from 43 and 32 yards out, along with six extra points.

2009: Led team with 129 points, the fourth-highest singleseason point total without a TD in team history...Connected on 27 of 36 FG attempts (75.0 percent) and 48 of 49 PATs (98.0 percent)...Ranked fourth among NFL kickers in scoring and tied for sixth in FGs made...Posted 12 touchbacks on kickoffs and two tackles on special teams... Vs. Cincinnati (Sept. 20): Connected on a 45-yard FG late in the fourth quarter, with an onside kick on the ensuing play recovered by CB Tramon Williams, the first successful onside attempt by the Packers since Dec. 3, 2006...At St. Louis (Sept. 27): Posted 12 points, connecting on all three FG attempts (48, 38, 25), but missed the first PAT of his career early in the fourth quarter, snapping a streak of 100 consecutive made, the fourth-longest streak in team history... Vs. Detroit (Oct. 18): Matched his career high with four FGs, making kicks of 46, 28, 31 and 26 yards, and posted a season-high 14

No 13	Year	0.1	
4.0		Selections	Notable selections
13	2000	4	TE Bubba Franks (1), T Chad Clifton (2), LB Na'il Diggs (4a),
			DE Kabeer Gbaja-Biamila (5a), T Mark Tauscher (7a)
12	1999	4	CB Mike McKenzie (3a), DT Cletidus Hunt (3b), WR Donald Driver (7b)
	2006	2	LB A.J. Hawk (1), G Daryn Colledge (2a), WR Greg Jennings (2b)
11	2005	0	QB Aaron Rodgers (1), S Nick Collins (2a), LB Brady Poppinga (4b)
	2007	1	WR James Jones (3a), LB Desmond Bishop (6b), K Mason Crosby (6c)
	2013	1	DE Datone Jones (1), RB Eddie Lacy (2), T David Bakhtiari (4a),
			T JC Tretter (4b), B Johnathan Franklin (4c)
10	2011	1	T Derek Sherrod (1), WR Randall Cobb (2), RB Alex Green (3)
	1995	0	CB Craig Newsome (1), FB William Henderson (3b), LB Brian Williams (3c),

points...At Tampa Bay (Nov. 8): With all of them coming in the first half, posted a season-high three touchbacks on kickoffs (also at Detroit, Sept. 14, 2008; vs. San Diego, Sept. 23, 2007)...Vs. Seattle (Dec. 27): Scored 12 points (two FGs, six PATs), which included matching his season-long FG with a 52-yarder in the fourth quarter, the eighth 50-yarder of his career...At Arizona (NFC Wild Card, Jan. 10): Perfectly executed an onside kick midway through the third quarter, the first by a Packers kicker in the postseason since Josh Bidwell (at St. Louis, Jan. 20, 2002). With the Packers trailing 31-17, his one-bounce kickoff was recovered in the air by CB Brandon Underwood at Green Bay's 43; the offense utilized the field position by scoring a TD in eight plays to narrow the Cardinals' lead to 31-24. Matched his own team playoff record with six PATs (vs. Seattle, Jan. 12, 2008) and made 1 of 2 FGs, connecting on 20-yarder as time expired in first half but missing 54-yard kick wide right early in the second quarter. Added a special teams tackle.

2008: Playing in every game, he tied for sixth in the NFC and tied for seventh in the NFL among kickers with 127 points... Tied for third in the NFC and tied for sixth in the NFL with 17 touchbacks, the most by a Packers kicker since 1972 (Marcol, 28) and the most since kickoffs were moved back to the 30-yard line in 1994...Connected on 27 of 34 FG attempts (79.4 percent) and all 46 PATs...Registered four special teams tackles...Vs. Chicago (Nov. 16): Matched then-career-long kick with a 53-yard FG right before halftime to put the Packers up 17-3 and added FGs from 33 and 45 in the fourth quarter, giving him his first game of the season and fourth career game with two 45-plus-yard FGs...Vs. Detroit (Dec. 28): Attempted 69-yard FG on a free kick at the end of the first half with no time left on the clock that fell a couple of yards short.

2007: Played in all 16 games, plus both playoff contests, making 31 of 39 FG attempts (79.5 percent) and all 48 PAT tries in the regular season, and going 2 for 2 on FGs and 8 for 8 on PATs during the postseason...Beat out incumbent Dave Rayner for kicking duties in the preseason and went on to capture the league scoring title with 141 points, the first rookie to do so in 22 years, and earned All-Rookie honors from the Dallas Morning News...Also posted 14 touchbacks, good for third in the NFC and sixth in the league; at the time that was the most by a Green Bay kicker in 16 years (Jacke, 15 in 1991)... Named NFC Special Teams Player of the Month in November when he made 12 of 15 FGs over a five-game stretch, including five from 45 yards or longer...Contributed a career-high six tackles on special teams... Vs. Philadelphia (Sept. 9): Hit a 53-yard FG, his first career FG, and a game-winning 42-yarder with two seconds left in his first professional contest to earn NFC Special Teams Player of the Week honors. According to the Elias Sports Bureau, became the first player in league history to kick a 50-plus-yard FG and a game-winning FG in the final minute of his first NFL game... At Kansas City (Nov. 4): Made 4 of 5 FG attempts (48, 36, 32, 45), plus all three PATs, for a season-high 15 points. His 45-yard conversion gave Green Bay a 26-22 fourth-quarter lead in the eventual 33-22 win... At St. Louis (Dec. 16): Made all four FG attempts (44, 50, 25 and 46 yards) and all three PATs, plus two touchbacks, earning him Diet Pepsi NFL Rookie of the Week honors as he matched his season high with 15 points... Vs. Detroit (Dec. 30): Made FGs of 33 and 35 yards, plus all four PATs. In the fourth guarter, kicked a 35-yard FG, his last points of the season that allowed him to take the league scoring title from New England WR Randy Moss...2007 Draft: The third of Green Bay's three consecutive sixth-round picks (193rd overall), the third K selected. Was the 16th player from Colorado drafted by the Packers and first since DT Darius Holland (D3a-95).

COLLEGE: Established a total of 31 game, season and career records at Colorado, where he held the all-time records

for points scored (307), FGs made (66) and attempted (88), PATs made (109) and attempted (117), FG percentage (75.0) and longest FG made (60 yards)...His FGs made, attempted and percentage also set Big 12 Conference career marks... Earned various first-team All-America honors his final two seasons and was a semifinalist for the Lou Groza Award his final three years, finishing runner-up after superb 2005 campaign...Hit a 58-yard FG at Miami (Sept. 24) that season, the longest FG at "sea level" in NCAA Division I-A history without a tee, and one of four 50-plus FGs he made on the road that year...Made 10 of 14 FGs from 50-plus his sophomore and junior seasons combined before falling off that pace as a senior when he missed seven of nine from 50-plus, including attempts from 63 (vs. Montana State) and 65 (vs. Iowa State), the latter falling less than a yard short... Made two FGs of 50plus in one game three times in his career...Missed only two PATs over his final three years in college, making 78 of 80, including 60 straight to conclude his career... Noted for his booming kickoffs as well, he recorded 138 touchbacks on 203 career kickoffs, including 88 that went through the end zone... Majored in communication...Senior season (2006): Was an All-American first-team selection by The NFL Draft Report, Pro Football Weekly and the Walter Camp Foundation, adding third-team honors from The Associated Press...All-Big 12 Conference first-team choice for the third consecutive year, only the seventh player in school history to achieve that... Scored 76 points on 19 of 28 FGs and 19 of 19 PATs...Six of his misses were on long-range attempts (three from 50-59 yards, three from past 60 yards)...Only 15 of his 43 kickoffs were returned, with 11 of 27 touchbacks out of the end zone... The opposition's average starting point after kickoffs was the 22-yard line...Tried first and only punt of his career in season opener vs. Montana St. (Sept. 2), good for 43 yards...Converted a 40-yard FG in second quarter vs. Colorado St. (Sept. 9), his 49th FG, to surpass Jeremy Aldrich for the most FGs in a CU career...With two FGs and one PAT at Missouri (Sept. 30), became school's all-time leading scorer, besting previous record holder RB Eric Bieniemy (254 points)...Closed his career by becoming the first Colorado placekicker to play in the Senior Bowl, where he helped the North to a 27-0 win with nine points on three PATs and FGs of 38 and 21 yards...Junior season (2005): Became the first Colorado placekicker to earn consensus All-American first-team honors (AP, the Football Writers Association of America, Sporting News, The NFL Draft Report, Sl.com, Walter Camp and Rivals.com.)...Runner-up for the Lou Groza Award by just six points to Oregon State's Alexis Serna...Unanimous All-Big 12 first-team choice and named Special Teams Player of the Year by the league's coaches...Led the team in scoring with 94 points, converting all 31 PATs and 21 of 28 FGs...Was 5 of 7 from beyond 50 vards, with four of the five successful attempts coming on the road, and 8 of 11 from 40 to 49 yards...Also led the nation in FGs made from 50 yards or more for the second straight year, and led the nation in average distance per FG made at 41.2 yards...Only 18 of his 61 kickoffs were returned, with 33 of his 43 touchbacks out of the end zone...Earned Big 12 Player of the Week honors four times (vs. Colorado State, at Miami, at Kansas State and at Missouri), joining Texas Tech QB Kliff Kingsbury (2002) as the only other Big 12 player to receive the honor at least four times in a season...Opened the season vs. Colorado State on his 21st birthday (Sept. 3) by booting a 48yard FG to tie the score at 21 with 2:32 left and then hitting the first of two game-winning kicks in his career, a 47-yarder with just four seconds left...Had the other game-winner at Kansas State (Oct. 29), a 50-yarder with six seconds left in swirling winds for a 23-20 victory; that came after already making a 52-yard kick in the second quarter...Sophomore season (2004): Named a unanimous All-Big 12 first-team selection and semifinalist for the Lou Groza Award...Earned secondteam All-American accolades from The NFL Draft Report and Rivals.com, adding honorable mention from Sports Illustrated...Led the NCAA in FGs made from 50-plus yards with six (topping Ohio State's Mike Nugent, the Groza winner, who had five), and connected on 23 of 29 FGs overall (19 of 23 regular season, 4 of 6 in Houston Bowl)...Scored 85 points, making 28 of 30 PATs...Only 17 of his 59 kickoffs were returned, with 26 of 41 touchbacks out of the end zone...The opponent average starting yard-line after all his kicks was the 21...Won the first of two Bill McCartney Awards (also in 2005), given to the

team's most outstanding special teams player as selected by the coaches...Became just the 10th player in NCAA history to make a 60-yard or longer FG without a tee when he nailed a 60-yarder vs. lowa State (Oct. 16), the longest in the nation in 2004; had three other FGs in that 19-14 win, including a 54-yarder for the first of his three career games with two FGs of 50-plus...Freshman season (2003): Became only the second true freshman to handle the placekicking chores in a

MAS	ON CROSBY'S	Pro S	TATIS	TICS								
SCOR	ING	1	—F	ield Go	als—		- 1			—РА	T—	
Year	Team GP	FG	FGA	Pct	Lg	Blk		XP	XPA	Pct	Blk	Points
2007	Green Bay16	31		79.5	53	1		48	48	100.0	0	141
2008	Green Bay16	27		79.4	53	2		46	46	100.0	0	127
2009	Green Bay16	27		75.0	52	0		48	49	98.0	0	129
2010	Green Bay16	22		78.6	56	2		46	46	100.0	0	112
2011	Green Bay16	24		85.7	58	0		68	69	98.6	1	140
2012	Green Bay16	21		63.6	54	0		50	50	100.0	0	113
NFL to	tals (six years)96	152	198	76.8	58	5		306	308	99.4	1	762
DI AV	0FF 000DINO		_								_	
	OFF SCORING			ield Go				VD	VDA	—PA		Dalata
<u>Year</u> 2007	Team GP	<u>FG</u>	FGA 2	Pct 100.0	<u>Lg</u> 37	BIk 0			XPA	Pct	0 BIK	Points
2007	Green Bay2	1		50.0	20	0		8 6	8 6	100.0 100.0	0	14 9
2009	Green Bay1	3	_	75.0	43	0		16	16	100.0	0	25
2010	Green Bay4 Green Bay1	2		100.0	43	0		2	2	100.0	0	8
2011	Green Bay2	2		100.0	31	0		7	7	100.0	0	13
	eason 10	10		83.3	47	0		39	39	100.0	0	69
1 0313	cason		' '-	00.0	71	٠	- 1	03	05	100.0	٠	05
EIEI D	GOALS											
Year	Team 1-19	Pct	20-29	9 Pct	3	0-39	Pct	.	40-49	Pct	5	0+ Pct
2007	Green Bay 1/1	100.0	8/8	100.0		0/11	90.9		9/14	64.3		/5 60.0
2008	Green Bay1/1	100.0	8/8	100.0		0/13	76.9		5/6	83.3		/6 50.0
2009	Green Bay1/1	100.0	13/13	100.0		7/9	77.8		4/7	57.1		/6 33.3
2010	Green Bay1/1	100.0	7/8	87.5		4/5	80.0		8/10	80.0		/4 50.0
2011	Green Bay 1/1	100.0	4/5	80.0	1.	4/14	100.0		3/5	60.0		/3 66.7
2012	Green Bay0/0	0.0	5/5	100.0		5/7	71.4		9/12	75.0		/9 22.2
NFL to		100.0	45/47	95.7	50	0/59	84.7	7 3	38/54	70.4	14/3	3 42.4
	, ,											
PLAY	OFF FIELD GOALS											
Year	<u>Team</u> <u>1-19</u>	Pct	20-29		3	0-39	Pct		40-49		5	0+ Pct
2007	Green Bay0/0	0.0	0/0	0.0		2/2	100.0		0/0	0.0		/0 0.0
2009	Green Bay0/0	0.0	1/1	100.0		0/0	0.0		0/0	0.0		/1 0.0
2010	Green Bay0/0	0.0	1/1	100.0		1/1	100.0		1/1	100.0		/1 0.0
2011	Green Bay0/0	0.0	0/0	0.0		1/1	100.0		1/1	100.0		/0 0.0
2012	Green Bay0/0	0.0	1/1	100.0	-	1/1	100.0		0/0	0.0		<u>/0 0.0</u>
Posts	eason 0/0	0.0	3/3	100.0		5/5	100.0)	2/2	100.0	0,	/2 0.0

KICK BY KICK

- **2007:** (53G,37G,42G) (42N) (28G) (28G,44G,33G) (37G,37G) (46N,37G,38N) (19G,26G) (48G,36G,52N,32G,45G) (39G,24G) (49B,49N,47G) (20G,20G,26G) (47G,52G) (43N,44G,52N) (44G,50G,25G,46G) () (33G,35G) Postseason: () (36G,37G)
- **2008**: (42G,33B) (25G,39G) (36G,38G,33G) () (53N,50G) (29G,51G) (31G,36N,29G) (23G,25G,38G) (47G,40G,52N) (53G,33G,45G) () (32G,44G,19G) () (22G,23G,38G) (46N,28G,38B) (69N,36G)
- 2009: (49N,52G,39G) (55N,45G) (48G,38G,25G) (31G) (46G,28G,31G,26G) (55N,18G) (37G,26G,51N) () (52N,48G) (23G,27G,27G) (43N,20G,25G) (28G,38N,32G) (33G,26G,42N) (34N) (29G,52G) (26G) Postseason: (54N,20G)
- **2010:** (49G,56G) (44G,24G) (38G,37B) () (52G,36G,48N,53N) (46G,26G) () (20G,45N,41G,40G) (54B,26G) (42G) (22G) (29N,43G,24G) (42G) (31G,19G) (31G) (23G) Postseason: () (50N,43G,32G) () (23G)
- **2011:** () (37G,19G,34Ġ) (37G,28G) () (32G,35G,56G,30G) (32G) (39G,45G,24G,58G) (47G) (25G) (29N) (35G,32G) (43N,31G) (34G,38G,49G,33G) (54N) () (22G,47N) Postseason: (47G,35G)
- **2012:** () (48G,35G,54G) (29G,40G) () (52N,51N) () (47G,58N,23G,48G) (32N,25G) (44N,33G) (50N,38N,39G) (55N,28G) (30G,53N,47G,31G) (49G,51N,41G) (43N,42N) (26G,48G) (51G,40G) Postseason: (20G) (31G)

Additional statistics: Special teams tackles — 6 in 2007, 1 in '07 playoffs, 4 in 2008, 2 in 2009, 1 in '09 playoffs, 3 in 2010, 1 in '10 playoffs; 3 in 2011; NFL total: 18. Fumble recovery on special teams vs. Detroit, 1/1/12.

CU season opener in school history...Set a Colorado record for the most points scored by a freshman with 52...Connected on 31 of 37 PATs and 7 of 9 FGs...Only 10 of his 37 kickoffs were returned, with 17 of 26 touchbacks out of the end zone... Made his first five career FGs, one shy of the school record.

PERSONAL: Given name Mason Walker Crosby...Born in Lubbock, Texas...Married the former Molly Ackerman on June 28, 2008, and spent honeymoon in the Bahamas...The couple has a 3-year-old son, Nolan, and an infant daughter, Charlotte...Father, Jim, was a running back in college at Texas-El Paso and graduated from Texas Tech...Received the male career athletic achievement award at Colorado's annual CUS-PY awards ceremony (Colorado University Sports Performers of the Year)...Is in Colorado's Folsom Field's Ring of Fame... Filmed an NFL.com fantasy football ad spot that showed him booting three footballs into the local Brown County Courthouse bell tower...Also partnered with the famous Radio City Rockettes dance team as part of an advance promotional event prior to their visit to Green Bay for a performance during the 2008 regular season...Well known for a routine that features their trademark kicking steps, the dancers joined Crosby at Ray Nitschke Field to receive instruction on football-kicking techniques... High school: As a junior and senior at Georgetown (Texas) High School, earned first-team All-District 13-5A honors as a K, P and FS, adding All-Central Texas region recognition at K... PrepStar named him to its All-Midlands team, while Rivals.com ranked him as the third-best placekicker in the nation...During his final two seasons, converted 15 of 21 FGs (long of 59) and 40 of 45 PATs...Owned a 38.2-yard average for 100 punts (64 long), with 18 punts downed inside the 20-yard line, including five inside the 5...At FS those two years, recorded 136 tackles (51 solo, 18 for loss) with six INTs, seven passes broken up, three forced fumbles and four recoveries...As a senior, made the longest FG in Texas prep football in eight years and tied for the third longest in state history with a career-best 59-yarder vs. Cedar Park High... Also had a 61-yard punt in the game...Had seven tackles and two INTs, returning one for a TD and kicking the PAT following the score vs. Round Rock...Also earned two letters in soccer (defense/midfielder), receiving All-District honors as both a sophomore (14 goals) and junior (17 goals)... Community involvement: Hosted "Camp Crosby," an athletic camp for

kids in Georgetown, Texas, in July 2013...In May 2012, traveled the state as a member of the Packers' annual Tailgate Tour, making scheduled and surprise visits to various communities...Took part in the Beyond the Lights Celebrity Golf Classic charity tournament featuring several members from the Friday Night Lights movie and television show: proceeds go to support spinal cord injury research...Also serves on the board of directors for a charity based in his hometown called Eagle Locker, an organization that aims to raise awareness of the homeless teen problem in Georgetown and to obtain city funding to build a center for homeless teens that would provide shelter, counseling and academic assistance. In the past, has paid for a group of Eagle Locker teens to go on a shopping spree for shoes and other needed clothes...Served as a celebrity bartender at a House of Hope event in Green Bay. The House of Hope provides shelter to homeless pregnant and/or parenting young mothers and their children...To support military, has participated in the sendoff of the local Bravo 127th, played an Xbox game with a soldier overseas in the "Pro vs. GI Joe" challenge, and in February 2010 went aboard the USS John C. Stennis, a nuclear-powered Navy supercarrier, to watch Super Bowl XLIV with more than 2,000 sailors...Has participated in the Brett Favre and Donald Driver Celebrity Softball games, the Edgar Bennett Celebrity Bowl-A-Thon, the Al Harris Stars and Strikes Celebrity Bowling Event, the Greg Jennings Celebrity Golf Event, the Coaches Classic Golf Tournament in Las Vegas and the Vince Lombardi Award of Excellence Dinner Ball... Has rung bells for The Salvation Army during the holidays, attended the local Families of Children With Cancer holiday party, spoken to area high school students about the value of an education and the importance of staying in school, and donated autographed footballs and jerseys to his hometown high school for separate fundraisers... Hobbies/interests: Enjoys hiking, camping, hunting and fishing, and once caught a 35-inch grouper while spearfishing...Is a single-digit-handicap golfer and tries to play in as many charity golf tournaments as possible...Prior to 2009 season, was aboard a Packer Fan Tours cruise that went to Cozumel, Grand Cayman and Montego Bay, and he also took a vacation to Mexico...During the 2010 offseason, was part of a group of current and former Packers who took a trip with fans to Jamaica, an Apple Vacations/Green Bay Packers collaboration...Residence: Georgetown, Texas.

MASON CROSBY'S PRO STATISTICS

Year	KICKOFFS	No	Ret	OSK	TB	TB Pct
2007	Green Bay	91	77	2	14	.154
2008	Green Bay	89	69	3	17	.191
2009	Green Bay	90	76	3	12	.133
2010	Green Bay	83	76	1	4	.048
2011	Green Bay	106	57	2	49	.462
2012	Green Bay	87	51	1	35	.402
NFL to	tals (six years)	546	406	12	131	.240

PLAYOFFS

Year	KICKOFFS	No	Ret	OSK	TB	TB Pct
2007	Green Bay	12	12	0	0	.000
2009	Green Bay	6	4	1	2	.333
2010	Green Bay	22	21	0	1	.045
2011	Green Bay	3	1	2	3	1.000
2012	Green Bay	10	4	1	6	.600
Posts	eason	53	42	4	12	.226

<u>Kickoffs</u>

Field Goals

CROSBY'S SINGLE-GAME CAREER HIGHS

Attempted ... 5, at KC (11/4/07)
Made ... 4, six times
(last: vs. Oak., 12/11/11)
Long ... 58, at Min. (10/23/11)
Longest Attempted .. 69, vs. Det. (12/28/08)

NFL debut: vs. Philadelphia, 9/9/07

First NFL field goal: vs. Philadelphia, 9/9/07 (53 yards)

CAREER TRANSACTIONS

- 2007 Selected by Green Bay Packers as third of three selections in sixth round (193rd overall) of '07 NFL Draft, April 29...Signed first contract, July 23.
- 2011 Re-signed by Packers as unrestricted free agent, July 30.



DANIELS
DEFENSIVE END IOWA

MIKE

Second NFL Season Second Packers Season

Ht: 6-0 Wt: 291 • Born: May 5, 1989 • NFL Games Played/Started: 14/0 • Acquired: D4a-12

PRO HIGHLIGHTS:

- ➤ Appeared in 14 regular-season games and both playoff contests as a rookie in 2012, playing mostly in the defensive sub-packages as an interior pass rusher and also at times on special teams. Finished with 19 tackles (11 solo), two sacks, a team-leading two fumble recoveries and a pass defensed.
- ➤ Both of his fumble recoveries came in games against Detroit, the second of which he returned for a 43-yard TD in Week 14, the longest fumble return for a score by a rookie in franchise history. Also became the first Packers rookie defensive lineman to return a fumble for a score since Ernie Pannell did so at Pittsburgh on Nov. 23, 1941.
- ➤ Joined Dezman Moses, Nick Perry and Jerel Worthy as one of four rookie defenders to record a sack in 2012 and was part of a Packers' defense that saw 15 different players do so during the regular season. That total was the second highest in the NFL last season and also tied a franchise record (1987).

2012 SEASON: Despite missing most of the offseason program recovering from shoulder surgery, had an active training camp and worked his way into the lineup early in the regular season... Was used primarily as an interior pass rusher in the team's sub-packages, but also saw action in the base defense in addition to playing on special teams...Played in 14 regular-season games and each of the team's two playoff contests, finishing the season with 19 tackles (11 solo). two sacks, a team-best two fumble recoveries and a pass defensed...Also added four tackles (one solo) in the postseason...With his 43-yard fumble return for a TD vs. Detroit in Week 14, eclipsed LB Clay Matthews' record for the longest fumble return for a TD by a rookie in franchise history (42 yards, at Minnesota, Oct. 5, 2009)...Also became the club's first rookie DL to score on a fumble return since Ernie Pannell did so at Pittsburgh on Nov. 23, 1941... Vs. Chicago (Sept. 13): Made his NFL debut against the division-rival Bears, appearing on 14 plays and finishing with one solo tackle that also went as his first career sack. Sack came when he fought off a block from veteran C Roberto Garza and wrapped up QB Jay Cutler for a 1-yard loss... Vs. Arizona (Nov. 4): Saw increased action with fellow rookie DE Worthy sidelined due to the effects of a concussion. Appeared on 20 plays and finished with three tackles (two solo) and his second sack of the season. Made the sack after executing a twist with Matthews, looping around the outside of the protection and closing quickly on QB John Skelton, dropping him for a 10-yard loss to help stall a two-minute drive before halftime...At Detroit (Nov. 18): Made his first career fumble recovery just before halftime, falling on a ball that was slapped from the grip of QB Matthew Stafford by Moses... Vs. Detroit (Dec. 9): Played a significant role as one of only four active defensive linemen with both C.J. Wilson (knee) and Mike Neal (shoulder) sidelined with injuries. Appeared on a season-high 32 plays, finishing with three tackles (one solo) and a fumble recovery that he returned 43 yards for a TD, one of the game's most memorable and impactful plays. On the play, saw QB Matthew Stafford lose control of the ball on an attempted throw in what were snowy, wet conditions. Spotted and picked up the loose ball, and escaped a tackle attempt by T Gosder Cherilus before racing the remaining 43 yards to the end zone. The TD brought the Packers to within 14-10 after trail-

AT A GLANCE ...

- Made steady contributions as a rookie in 2012, appearing in 14 games and finishing with 19 tackles (11 solo), two sacks, a team-high two fumble recoveries and a pass defensed.
- Returned one of the fumble recoveries 43 yards for a TD, marking the longest fumble return for a TD by a rookie in franchise history. Also became first Green Bay rookie defensive lineman to score on a fumble return since Ernie Pannell at Pittsburgh, Nov. 23, 1941.
- An undersized but especially productive college player who starred as an interior pass rusher for the Hawkeyes, posting a team-high 24½ tackles for loss and 13 sacks from 2010-11.
- Earned second-team All-Big Ten Conference honors from the league's coaches following his senior season in 2011 after starting all 13 games and finishing with a career-high 67 tackles (32 solo) and nine sacks. Sack total ranked third in the Big Ten and 24th nationally.
- Father, Mike Sr., played baseball at Rutgers-Camden, and his brother, Sean, is a senior LB at Temple University.
- Was a member of the same 2007 recruiting class at lowa that featured current Packers T Bryan Bulaga and LB Dezman Moses.

ing 14-0 earlier in the quarter...2012 **Draft:** Selected by the Packers at the end of the fourth round (No. 132 overall) with the first of four compensatory draft choices awarded to the club following the 2011 season.

COLLEGE: A four-time letterman and two-year starter who earned All-Big Ten Conference recognition following each of his last two collegiate seasons...Appeared in 47 games during his career with 21 starts, making 123 tackles (54 solo), including 27 for loss, and 15½ sacks...Played on teams that went to four bowl games (three wins) during his career...Earned a degree in sociology...Senior season (2011): Named a permanent team captain for the defense and enjoyed his best season, earning second-team All-Big Ten accolades from the league's coaches and honorable mention from the media...Started all 13 games and posted career highs in tackles (67), tackles for loss (131/2) and sacks (nine)...Sack total led the team, ranked third in the Big Ten and 24th nationally...Finished the season in style with a torrid three-game stretch that saw him collect 23 tackles (13 solo) and five sacks in the final two regular-season contests and bowl game...Also was invited to participate in the Senior Bowl following the season, competing as a member of the North squad...Had a career day in a win at Purdue (Nov. 19), notching career highs with nine tackles (seven solo), five tackles for loss and three sacks...Followed up his outstanding performance with another good showing, matching his career high set the previous week by again posting nine tackles (two solo) along with his first career pass defensed at Nebraska (Nov. 25)...Played in his third consecutive bowl game and ended his college career with a memorable outing vs. Oklahoma (Insight Bowl, Dec. 30), posting five tackles, including three for loss, and two sacks against the Sooners, as the defense allowed just 275 yards of total offense during the game...Junior season (2010): Enjoyed what was his first season as a starter, appearing in all 13 games and start-

ing eight of them at defensive tackle, earning honorable mention All-Big Ten honors from both the league's coaches and media...Finished with 40 tackles (17 solo), including 11 for loss and four sacks...Started his first career game in the season opener and finished with five tackles (one solo), one for loss and a sack vs. Eastern Illinois (Sept. 4)...Saw extended action in a 45-0 shutout victory vs. Ball State (Sept. 25), making a season-high six tackles (four solo), including four for loss and a sack. Earned Big Ten Co-Defensive Player of the Week honors for his performance after the Hawkeyes allowed just 112 yards of total offense during the game...Started and recorded five tackles (two solo, two for loss) in Iowa's 37-6 upset blowout vs. then-No. 5-ranked Michigan State (Oct. 30), a victory keyed by the defense only giving up 31 net rushing yards and 258 yards of total offense... Sophomore season (2009): Appeared in all 13 games on special teams and as a rotational player up front, recording 10 tackles and 1½ sacks for an lowa team that posted an 11-2 record and won both the Big Ten title and the FedEx Orange Bowl over No. 9-ranked Georgia Tech...Recorded two tackles (one solo) and his first sack of the season at Wisconsin (Oct. 17)...Was part of what was an impressive defensive effort against a powerful triple-option offense in the Orange Bowl vs. Georgia Tech (Jan. 5), helping to limit the Yellow Jackets to just 155 total yards...Redshirt freshman season (2008): Saw his first collegiate action after redshirting his first season on campus in 2007, appearing in both spot duty on defense and on special teams...For the season, appeared in eight games and tallied six tackles (four solo) and the first sack of his career...Made his collegiate debut vs. Maine (Aug. 30), but did not record any statistics... Appeared in the 42-0 win vs. Florida International (Sept. 6), registering three tackles (two solo) and his first sack.

PERSONAL: Given name Michael Wayne Daniels Jr. ...Born in Stratford, N.J. ...Engaged, fiancée's name is Heaven...Has a 2-year-old son, Michael III...Father, Mike Sr., played baseball at Rutgers-Camden University, and his brother, Sean, is a senior linebacker at Temple University... Names his older sister, Jeneca, who is actively serving in the military, and his best friend, Mike Saenz, as the two biggest influences on him as an athlete, citing the fact that they never let him guit or make excuses... High school: Lettered three times as both a DL and RB at Highland Regional High School in Blackwood, N.J., serving as a two-time team captain and recording 222 tackles and 27 sacks in his varsity career...Earned first-team all-conference honors as a senior in 2006 after recording 97 tackles and 12 sacks and running for 1,029 yards and 12 TDs on offense...Posted 84 tackles and nine sacks as a junior in 2005, also gaining 844 yards and scoring seven TDs on offense...Lettered four years in track and field and three times in wrestling...Community involvement: While in college, volunteered at The Spot, an organization that provides activity programming for at-risk youth, and also held a job stocking shelves at a grocery store in Iowa City...Attended the annual Families of Children with Cancer holiday party...Appeared as a guest at the Boys and Girls Club of the Fox Valley's Leaders and Legends event and also participated in the PALS Program and Phoenix Fitness Fun Party in 2012...Hobbies/interests: Enjoys browsing the Internet to learn about special-interest topics, spending time with family and friends, and playing video games...Says he is a fan of Japanese anime manga comic books and reads them regularly...Names Mike Tyson as his favorite athlete, Seinfeld as his favorite TV show, Styles P as his favorite musician and The Contender as his favorite movie...Residence: Blackwood, N.J.

MIKE DANIELS' PRO STATISTICS

				—Т	ackles	s—				Inte	cept	ions		F	umb	les
Year	<u>Team</u>	GP	GS	Tot	Solo	<u>Asst</u>	Sk	Yds	No	Yds	Lg	TD	PD	FF	FR	Yds
2012	Green Bay	14	0	19	11	8	2	11	0	0	Ō	0	1	0	2	43
	,															
PLAY	OFFS			—Т	ackles	s—				Inter	cepti	ons		F	umb	les
Year	Team	GP	GS	Tot	Solo	Asst	Sk	Yds	No	Yds	Lg	TD	PD	FF	FR	Yds

Additional Statistics: Career sacks — Jay Cutler, John Skelton.

NFL debut: vs. Chicago, 9/13/12

First NFL sack: vs. Čhicago, 9/13/12 (J.Cutler)
Touchdowns (1): vs. Detroit, 12/9/12, 43-yard fumble
return

CAREER TRANSACTIONS

■ 2012 Selected by Green Bay Packers as first of two fourthround selections (132nd overall) of '12 NFL Draft, April 28 (free agency compensatory pick)...Signed first contract, May 11.

DANIELS' SINGLE-GAME CAREER HIGHS

<u>Tackles</u>	
Total*	3, four times
	(last: vs. Ten., 12/23/12)
Solo	
	(last: vs. Ten., 12/23/12)
Sacks	
vs. Chi. (9/1	3/12) and vs. Ari. (11/4/12)

* Posted three total tackles (all assisted) in '12 playoffs at San Francisco, 1/12/13

MIKE DANIELS GAME-BY-GAME

2012, GREEN BAY

Date	Opp	GP	GS	Tot	So	<u>As</u>	Sk	Yd	<u>Int</u>	Yd	Lg	TD	PD	FF	FR
09/09	SF-L						(inac	tive)					
09/13	Chi-W	/ 1	0	1	1	0	1	1	0	0	0	0	0	0	0
09/24 at	Sea-L	. 1	0	0	0	0	0	0	0	0	0	0	0	0	0
09/30	NO-W	1	0	1	0	1	0	0	0	0	0	0	0	0	0
10/07 at	Ind-L						(inac	tive)					
10/14 at	Hou-V	V 1	0	3	2	1	0	0	0	0	0	0	0	0	0
10/21 at	StL-W	/ 1	0	0	0	0	0	0	0	0	0	0	0	0	0
10/28	Jax-W	/ 1	0	0	0	0	0	0	0	0	0	0	0	0	0
11/04	Ari-W	- 1	0	3	2	1	1	10	0	0	0	0	0	0	0
11/18 at	Det-W	/ 1	0	0	0	0	0	0	0	0	0	0	0	0	1
11/25 at	NYG-I	L 1	0	2	1	1	0	0	0	0	0	0	0	0	0
12/02	Min-V	V 1	0	1	1	0	0	0	0	0	0	0	0	0	0

Date	Opp	GP	GS	Tot	So	As	Sk	Υd	Int	Yd	Lg	TD	PD	FF	FR
12/09	Det-W	/ 1	0	3	1	2	0	0	0	0	Õ	0	1	0	1
12/16 at	Chi-W	1	0	1	0	1	0	0	0	0	0	0	0	0	0
12/23	Ten-V	V 1	0	3	2	1	0	0	0	0	0	0	0	0	0
12/30 at	Min-L	. 1	0	1	1	0	0	0	0	0	0	0	0	0	0
'12 TOT	ALS	14	0	19	11	8	2	11	0	0	0	0	1	0	2
01/05	Min-V	۷ ₁ 1	0	1	1	0	0	0	0	0	0	0	0	0	0
01/12 at	SF-L ²	1	0	3	0	3	0	0	0	0	0	0	0	0	0
PLAYO	FFS	2	0	4	1	3	0	0	0	0	0	0	0	0	0
		1	NFC	: Wi	ild (Card	Pla	yof	;	FC	Div	isio	nal	Pla	yof



EVAN DIETRICH-SMITH

CENTER/GUARD - IDAHO STATE

Fourth NFL Season Fourth Packers Season

Ht: 6-2 Wt: 308 • Born: July 19, 1986 • NFL Games Played/Started: 45/9 • Acquired: FA-10

PRO HIGHLIGHTS:

- ➤ Appeared in all 32 games over the past two seasons, joining T Marshall Newhouse as the only offensive linemen on the team to do so over that span.
- > Has started nine contests since 2011, opening five at LG, two at C and two at RG.
- Took over as the starting center for the final two regularseason games and both postseason contests in 2012. Also opened four games at LG earlier in the season with the line shuffling due to T Bryan Bulaqa's season-ending injury.
- In 2011, played in all 16 regular-season games for the first time in his career and made three starts, two at RG and one at LG
- Saw most of his time on special teams in 2011 before an injury to RG Josh Sitton thrust him into the starting lineup in Week 13 at the N.Y. Giants.
- ➤ Entered the NFL with Green Bay in 2009 as a non-drafted free agent and was the lone non-drafted rookie to make the Packers' opening-day roster that season.
- ➤ Was waived by the Packers in the final roster reduction following training camp in 2010 and was then claimed by Seattle, where he spent the first four weeks of the season.
- Was re-signed by Green Bay leading into the 2010 regularseason finale and was on the roster for that game and all four postseason contests.
- ➤ Is one of just two players from Idaho State to play in a game for the Packers, joining LB Tom Toner (1973, 75-77).

2012 SEASON: Played in all 16 regular-season contests with a career-high six starts, opening four games at LG and two at C...Also started both postseason games at C...Took over for veteran Jeff Saturday as the starting center in Week 16...In his four starts at C (two regular season, two playoffs), helped the offense average 36.0 points per game and 385.8 yards per game and commit only three turnovers...Also saw some action from scrimmage earlier in the season as an extra lineman...Vs. Chicago (Sept. 13): Played an integral role in the game's most memorable play, a 27-yard TD pass from P Tim Masthay to TE Tom Crabtree on a fake field goal late in the first half. As part of the protection unit, he blocked out on S Chris Conte, driving the DB away from the line of scrimmage and helping to create the wide lane used by Crabtree to score... Vs. Arizona (Nov. 4): Saw his most extensive action on offense to that point in the season, coming in at LG early in the second quarter with Bulaga sustaining a hip injury and LG T.J. Lang kicking out to RT for Bulaga. Helped the offense post 384 total yards and 176 yards on the ground, the team's most since Oct. 25, 2009, at Cleveland (202 yards)...

AT A GLANCE ...

- Appeared in all 32 games with nine starts over the past two seasons, opening games at center and both guard spots.
- Took over as the starting center for the final two regular-season games and both postseason contests in 2012. Also opened four games at LG earlier in the season with the line shuffling due to T Bryan Bulaga's season-ending hip injury.
- Re-joined the Packers in Week 17 of 2010 after being released at the end of training camp that season; spent the first four weeks of the season with Seattle.
- Was the only non-drafted rookie to make the Packers' openingday roster in 2009.
- Set an Idaho State record with 44 starts on the offensive line, playing all five positions in his college career, including the last two years at left tackle.
- Is one of just two players from from Idaho State to play in a game for the Packers, joining LB Tom Toner (1973, 75-77).

At Detroit (Nov. 18): Opened at LG, his first start of the season, with Lang starting at RT... Vs. Minnesota (Dec. 2): Started at LG and helped block for an offense that registered 435 total yards and 152 rushing yards... Vs. Detroit (Dec. 9): Started at LG for the fourth straight contest and had the key block on RB DuJuan Harris' 14-vard TD run in the fourth quarter. Pulled and threw a cut block on LB DeAndre Levy, wiping the defender off his feet and allowing Harris to run cleanly through the hole on his way to the end zone and a 24-17 lead...Vs. Tennessee (Dec. 23): Was named the team's starting center on Friday of game week. In his first career start at C, helped block for a unit that produced a season-high 460 yards and 55 points, the most points recorded by the Packers since they posted the same number in a 55-14 win vs. Tampa Bay on Oct. 2, 1983. Part of a line that allowed just one sack as QB Aaron Rodgers connected on 27 of 38 passes for 342 yards and three TDs. Also helped clear the way for a ground game that recorded its fifth consecutive 100-yard outing as well as a season-high four rushing TDs...At Minnesota (Dec. 30): Withstood his first major road test as a starting center, turning in a solid performance in a hostile, playoff-like atmosphere. Helped the offense produce 405 yards and was part of a line that allowed Rodgers time to complete 28 of 40 passes for a season-high 365 yards and four TDs...Vs. Minnesota (NFC Wild Card, Jan. 5): Made his first career postseason start, opening at C and helping to give Rodgers time to complete 23 of 33 passes for 274 yards and a TD.

2011: Appeared in all 16 games for the first time as a pro and made three starts...Also played in the team's playoff contest vs. the N.Y. Giants...Saw most of his time on special teams

RETIRED NUMBERS, BY FRANCHISES WITH MOST CHAMPIONSHIPS, BY SPORT

Retired Numbers	<u>Franchise</u>	<u>Leaque</u>	World Championships
21	Boston Celtics	National Basketball Association	17
*15	New York Yankees	Major League Baseball	27
*15	Montreal Canadiens	National Hockey League	24
5	Green Bay Packers	National Football League	13

before Sitton's injury in Week 12 at Detroit thrust him into the starting lineup... At Detroit (Nov. 24): Saw his most significant playing time from scrimmage in his young career when Sitton left the game with a knee injury late in the first half. Was involved in the game's most memorable play when he found himself on the receiving end of an unsportsmanlike conduct penalty by DT Ndamukong Suh in the third guarter, one that would result in Suh's ejection as well as a two-game suspension...At N.Y. Giants (Dec. 4): Made his first career start, opening at RG in Sitton's place in a hostile road environment. Was part of a line that provided Rodgers enough time to throw for 369 yards and four TDs while only being sacked twice in the 38-35 win... Vs. Oakland (Dec. 11): Started at RG for the second straight week and fared well, helping the offense to eight scoring drives (four TDs, four FGs). Part of a line that helped clear the way for 136 yards on 24 carries (5.7 avg.), which matched the season high. Moved over to C in the fourth quarter in place of Scott Wells (rest) with Marshall Newhouse taking over at RG...Vs. Chicago (Dec. 25): Made his first career start at LG with Lang shifting to RT in place of an injured Bulaga (knee). Part of a line that was awarded a game ball as it protected for five TD drives and did not allow Rodgers to be sacked for the first time all season.

2010: Waived by the Packers in the final cutdown following training camp on Sept. 4 and was claimed by Seattle...Spent the first month of the season with the Seahawks, but was inactive for all four games before being released on Oct. 5...Re-signed by the Packers on Dec. 31 after the rookie Newhouse was placed on injured reserve (back)...Was on the roster for Week 17 and the entire postseason, though he was inactive for every game.

2009: Played in 13 games, plus the Wild Card contest at Arizona, seeing time primarily on special teams...Saw time from scrimmage in two games, at LG and C, and was a regular on the FG, PAT and kickoff-return teams... Was the only nondrafted rookie to make the Packers' opening-day roster...At St. Louis (Sept. 27): Made NFL debut, seeing time on PATs and FGs...Vs. Dallas (Nov. 15): Saw first career action from scrimmage, coming in briefly at LG in the second quarter when Daryn Colledge injured his ankle... Vs. Baltimore (Dec. 7): Posted his first career kickoff return when he fielded a pooch kick at the Green Bay 30 and returned it 5 yards. Fumbled the ball, but teammate Desmond Bishop recovered...At Arizona (Jan. 3): Saw most extensive action of his career on offense, playing center for Wells (rest) for the entire fourth quarter...2009 Draft: Signed by Green Bay as a non-drafted free agent on May 1.

COLLEGE: A four-year letterwinner who set an Idaho State school record for the most starts ever by an offensive lineman, opening 44 games (including the final 36 of his career) at various positions across the offensive front for the Bengals... Appeared at all five positions on the offensive line during his

career, earning honorable mention all-conference honors each year...Spent his final two seasons at LT...Earned a B.S. in sports management... Senior season (2008): Started all 12 games at LT, earning team MVP honors after being a critical cog in an offense that averaged 370.8 yards per game...Nearly scored a TD in the season finale vs. Sacramento State (Nov. 22), catching a 5-yard pass on a trick play inside the red zone that set up a Bengals score two plays later... Was given the ISU Lifter of the Year Award at the team's annual football banquet following the season...Junior season (2007): Started 11 games at LT for a unit that averaged 384.7 yards of total offense per game...Sophomore season (2006): Started all 11 games, five at LG, five at RT and one at blocking TE... Redshirt freshman season (2005): Saw his first action, starting 10 games at LG...Opened the first eight games of the season, missed contest vs. Portland State (Nov. 5) with an injury, and then started the final two games, beginning a streak of starts that would carry him through the balance of his career.

PERSONAL: Given name Evan Blake Dietrich-Smith... Born in Salinas, Calif. ... Married to Misty; the couple has a 2-year-old daughter, Jocelyn...Brother, Alex, was a Specialist-Team Leader in the 10th Mountain Division of the U.S. Army and three years ago had a son, Alex Jr., making Dietrich-Smith a first-time uncle...Is a close friend and former college teammate of former NFL defensive end Jeff Charleston... High school: Played along both the offensive and defensive lines as a prep at Salinas (Calif.) High School, lettering all four years in football...Earned the team's Golden Helmet Award as its MVP and was named first-team All-Tri-County on both lines his senior year... Was named all-county by the Monterey Herald and Salinas Californian after helping his team to an undefeated conference record in 2003...Also lettered four times in basketball, leading his team to a conference championship as a senior and an appearance in the state semifinals...Community involvement: Participated in the Green Bay Packers Golf Invitational in Kohler, Wis. ... Attended an event at the Boys & Girls Club of Green Bay...Participated in the United Way's NFL Hometown Huddle project, helping to construct a new playground and re-paint existing playground equipment at Nicolet Elementary School in Green Bay...Also rang bells for The Salvation Army, attended the annual Pals Halloween Party to support Brown County Human Services, and coached attendees at the Oneida Nation football clinic...At the request of a first-grade class, spoke to more than 700 K-8 students at Randall School in Burlington, Wis., about the importance of a healthy lifestyle, working hard in school and his journey to the NFL...Hobbies/interests: Enjoys target shooting, playing basketball and reading, naming Aldous Huxley's Brave New World as his favorite book...Lists Fight Club as his favorite movie and Entourage, True Blood and Top Shot as his favorite TV shows...Enjoys listening to Pantera and Metallica...Residence: Salinas, Calif.

EVAN DIETRICH-SMITH'S PRO GAMES PLAYED/STARTED

Year	Team G	P GS	
2009	Green Bay 1	3 0	
2010	Seattle	0 0	
2010	Green Bay	0 0	
2011	Green Bay	6 3	
2012	Green Bay 1	6 6	
NFL to	otals (three years)4	5 9	
Postse	eason	4 2	
1 11			

CAREER TRANSACTIONS

■ 2009 Signed by Green Bay Packers as non-drafted free agent, May 1.

■2010 Waived by Packers, Sept. 4...Claimed off waivers by Seattle Seahawks, Sept. 5...Waived by Seattle, Oct. 6...Signed by Packers, Dec. 31.

■ 2013 Re-signed by Packers as restricted free agent, April 12.

Inactive for Packers' four games during 2010 playoffs

Additional statistics: Miscellaneous tackles — 1 in 2012, 1 in '12 playoffs. Kickoff return — 1 for 5 yards in 2009. Special teams fumble — 1 in 2009.

NFL debut: at St. Louis, 9/27/09 First NFL start: at N.Y. Giants, 12/4/11



JERMICHAEL FINLEY

TIGHT END TEXAS

Sixth NFL Season Sixth Packers Season

Ht: 6-5 Wt: 247 • Born: March 26, 1987 • NFL Games Played/Started: 64/43 • Acquired: D3-08

PRO HIGHLIGHTS:

- ➤ Ranks No. 3 in franchise history for the most career receiving yards by a tight end with 2,485 and No. 4 in team annals for the most receptions by a TE with 198. Needs just 110 yards to move past No. 2 Ron Kramer (2,594) and five catches to move past No. 3 Ed West (202).
- ➤ Is the only tight end in Packers history to record three 55-catch seasons (2009, 2011-12) and holds three of the top seven single-season yardage totals by a TE in team annals (2009, 2011-12).
- ➤ Is one of only two tight ends (Paul Coffman) in franchise history to register three 600-yard receiving seasons.
- > Ranks second to Coffman (six) with three 100-yard receiving games in his career (regular season).
- > Set a single-season franchise record for the most catches by a tight end with 61 in 2012.
- > Over the final seven regular-season games in '12, posted 396 receiving yards (No. 3 among NFL tight ends) on 32 receptions (tied for No. 5).
- ➤ Posted a career-high eight TD receptions in 2011, good for No. 3 in the league behind New England's Rob Gronkowski (17) and New Orleans' Jimmy Graham (11).
- ➤ Caught three TD passes at Chicago in Week 3 of 2011, becoming only the second TE in franchise history (Keith Jackson, Sept. 1, 1996) to post three TD receptions in a game.
- ➤ Ranked No. 3 in the NFL among tight ends in '11 (min. 40 receptions) with a 13.9-yard receiving average.
- ➤ Of his 55 receptions in 2011, 44 went for first downs, an 80.0 percentage that ranked No. 1 on the team and No. 2 in the league among tight ends (min. 32 receptions).
- Was named a Pro Bowl alternate in 2011.
- ➤ His 301 receiving yards in 2010 through the first four games ranked No. 2 in the league behind only San Diego's Antonio Gates (386).
- ➤ Despite missing three midseason games due to a knee injury, had one of the most productive seasons by a tight end in team history in '09 with 55 catches for 676 yards and five touchdowns.
- Finished the '09 season with a team-playoff-record 159 receiving yards in NFC Wild Card loss at Arizona, the third-most productive game by a TE in NFL postseason history behind San Diego's Kellen Winslow (166 yards, Jan. 2, 1982, vs. Miami) and San Francisco's Vernon Davis (180 yards, Jan. 14, 2012, vs. New Orleans).
- ➤ Had seven or more receptions in three games in '09 as he set a new team record, and had at least six catches four times in the regular season to match Coffman's '79 output. His eight 50-yard games topped Coffman's franchise mark of seven ('81, '83).

2012 SEASON: Appeared in all 16 regular-season games for the second straight season, including a career-high 14 starts...Posted 61 catches, the most in a season by a tight end in franchise history, for 667 yards (10.9 avg.) and two TDs...His reception total was tied for No. 9 among league tight

AT A GLANCE ...

 Ranks No. 3 in franchise history for the most career receiving yards by a tight end with 2,485 and No. 4 in team annals for the most receptions by a TE with 198.



- Set a single-season franchise record for the most catches by a tight end with 61 in 2012.
- Is the only tight end in Packers history to record three 55-catch seasons (2009, 2011-12) and holds three of the top seven singleseason yardage totals by a TE in team annals (2009, 2011-12).
- Finished the 2009 season with a franchise playoff-record 159 receiving yards in NFC Wild Card loss at Arizona, the third-most productive game by a tight end in NFL postseason history behind San Diego's Kellen Winslow (166 yards, Jan. 2, 1982, vs. Miami) and San Francisco's Vernon Davis (180 yards, Jan. 14, 2012, vs. New Orleans).
- Also in '09, tied single-game franchise marks for yards (128, Week 4 at Minnesota) and receptions (nine, Week 15 at Pittsburgh) by a tight end. Again matched the reception mark in 2010 with nine at Chicago in Week 3.
- Ranked third when he left school in University of Texas history for career receptions by a TE with 76, despite playing only two seasons.
- Became first Packers draftee from the University of Texas since 1991, and was the highest pick used on a TE by the Packers since Bubba Franks was selected in the first round (14th overall) in 2000.

ends...Over the final seven regular-season games, posted 396 receiving yards (No. 3 among NFL tight ends) on 32 receptions (tied for No. 5)...Also started both playoff contests and caught five passes for 45 yards (9.0 avg.) in the postseason... Vs. San Francisco (Sept. 9): Posted seven receptions for 47 yards (6.7 avg.) and a TD...At Seattle (Sept. 24): Finished with four catches for a team-high 60 yards (15.0 avg.). Two of his receptions converted key third downs on a pair of second-half scoring drives, including his game-long 31-yarder that helped set up a FG in the third quarter... At Houston (Oct. 14): Missed much of the practice week due to a shoulder injury he sustained the previous week at Indianapolis but returned in time to play in his home state. Caught two passes for 12 yards (6.0 avg.) in limited action... At Detroit (Nov. 18): Registered three receptions for 66 yards (22.0 avg.) and a TD. His 20-yard TD catch came early in the second quarter and he later added his season-long 40-yard reception to kick-start the game-winning TD drive... Vs. Minnesota (Dec. 2): Tied for the team lead with six catches for 60 yards (10.0 avg)... At Chicago (Dec. 16): Caught five passes for 61 yards (12.2 avg.), including an 8-yard grab to convert a fourth-and-2 and a 9-yard catch to pick up a third-and-2 on the opening drive of the second half, one that ultimately resulted in a TD... Vs. Tennessee (Dec. 23): Continued his second-half momentum, hauling in five passes for 70 yards (14.0 avg.), with four going for first downs...At Minnesota (Dec. 30): Tied for the team lead with a season-high eight receptions for a season-best 72 yards (9.0 avg.). Made his fourth catch of the game and 57th of the season just before halftime, breaking Coffman's single-season franchise record by a tight end (56 in 1979)...At San Francisco (NFC Divisional, Jan. 12): Caught four passes for 35 yards (8.8 avg.).

2011: Played in all 16 games for the first time in his career, starting 13 of those contests...Also started in the playoff game vs. the N.Y. Giants...Matched his then-career high with 55 receptions (also '09), also the second most at the time in franchise history by a TE...Posted a career-high 767 receiving yards, also the second most in team annals by a TE... Finished No. 3 in the league among TEs in both TD catches (a career-high eight) and receiving average (min. 40 receptions) at 13.9...Of his 55 receptions, 44 went for first downs, an 80.0 percentage that ranked No. 1 on the team and No. 2 in the league among tight ends (min. 32 receptions)...At Chicago (Sept. 25): Caught seven passes for 85 yards (12.1 avg.) and a career-best three TDs. Became just the second TE in franchise history to catch three TDs in a game, joining Jackson (at Tampa Bay, Sept. 1, 1996)...At Atlanta (Oct. 9): Posted 67 yards receiving on four catches (16.8 avg.), with three of the grabs converting third downs...At San Diego (Nov. 6): Caught five passes for 44 yards (8.8) and his career-hightying fifth TD grab of the season... At N.Y. Giants (Dec. 4): Posted a season-high 87 receiving yards on six catches (14.5 avg.), along with his sixth TD reception of the season, a career high...At Kansas City (Dec. 18): Led the team with 83 yards receiving on three catches (27.7 avg.). That receiving average was tied for No. 3 in franchise history (min. three receptions) by a tight end... Vs. Detroit (Jan. 1): With only three WRs active on gameday, caught seven passes for 64 yards (9.1) and his eighth TD grab of the season. Caught the gamewinning 4-yard TD from QB Matt Flynn to cap an eight-play, 80-yard drive with 1:10 remaining that put the Packers ahead, 45-41, the game's final score.

2010: Started the first five games, but lasted just two snaps in the fifth game when he injured his knee and was lost for the season... Through four contests, led the Packers in receiving yards (301) and per-catch average (14.3), as seven of his 21 receptions went for 20-plus yards...Had already tied Coffman's 1979 single-season team mark for TEs with two 100yard games, and his yardage total ranked second in the league behind Gates (386) among all TEs through four games... Vs. Buffalo (Sept. 19): Had four catches for 103 yards, a 25.8yard average that was the second-best single-game outing in team history by a TE (min. four receptions), trailing only Coffman's 30.5-yard mark on four catches at Chicago on Dec. 18, 1983...At Chicago (Sept. 27): Tied his career high and the franchise mark for TEs with nine receptions, and posted his second straight 100-yard game (115) to join Coffman in '79 as the only TEs in club history to achieve the feat. His third regular-season 100-yard game put him second to Coffman's six in the team record books for TEs...At Washington (Oct. 10): Injured his knee attempting to tackle Redskins S

Kareem Moore, who had recovered TE Donald Lee's fumble on the second snap of the game. Left the game, was inactive the following week and was placed on season-ending injured reserve on Oct. 18.

2009: Played in 13 games with nine starts and ranked third on the team with 55 catches for 676 yards (12.6 avg.) despite missing three games due to injury... Tied for second on the team with a then-career-high five TD catches...Reception total was one shy of Coffman's single-season team record for a TE ('79) at the time, tying him with Coffman ('81) and Jackie Harris ('92) for No. 2... Yardage total was the most by a Green Bay TE since Mark Chmura's 679 in '95...Set a team record for a TE with seven or more receptions in three games, matched Coffman ('79) with six or more catches four times, and had eight 50-yard games to top Coffman's mark of seven ('81, '83)...After returning from a knee injury in Week 11, ranked third in the league among TEs with 37 receptions in that sevengame span (Weeks 11-17), trailing only Dallas' Jason Witten (45) and Atlanta's Tony Gonzalez (39)...Inactive for games vs. Minnesota (Nov. 1), at Tampa Bay (Nov. 8) and vs. Dallas (Nov. 15) with a sprained knee sustained at Cleveland in Week 7... At Minnesota (Oct. 5): Led the team with six catches for a career-best 128 yards (21.3 avg.), tying the single-game franchise mark for a TE; Harris posted the same number vs. Denver on Oct. 10, 1993. Broke open down the right sideline and caught a 62-yard TD pass from QB Aaron Rodgers, making a move to elude S Tyrell Johnson. The catch was the longest of his career and the longest reception by a Packers TE since Harris' 66-yarder in the '93 game against the Broncos...At Cleveland (Oct. 25): Caught a 16-yard pass over the middle on the Packers' opening drive, but sustained a sprained left knee on the play and did not return. Was sidelined for the next three games...Vs. Baltimore (Dec. 7): Started and posted seven receptions for 79 yards (11.3 avg.) and two TDs, the first multi-TD game of his career... At Pittsburgh (Dec. 20): Started and led the team with a career-high nine catches for 74 yards (8.2 avg.), matching the single-game franchise mark for receptions held by three other TEs...At Arizona (NFC Wild Card, Jan. 10): Led the team with a team playoff-record 159 yards receiving on six receptions (26.5 avg.), breaking the previous high of 148 yards set by WR John Jefferson (Jan. 8, 1983, vs. St. Louis). His yardage total was also No. 2 in NFL playoff history by a TE at the time behind only Winslow (166 yards, Jan. 2, 1982), and his 26.5-yard average was a league playoff record for TEs (min. five receptions).

2008: Played in 14 games, second most among the team's rookies (WR Jordy Nelson, 16), with one start...Caught six passes for 74 yards (12.3 avg.) and one TD...Recorded six

PACKERS TIGHT ENDS RECORDS

CAREER Games Played

Ed West, 1984-94 167

- Paul Coffman, 1978-85
- Rich McGeorge, 1970-78
- Bubba Franks, 2000-07
- Mary Fleming, 1963-69

Receptions

- Paul Coffman, 1978-85
- Bubba Franks, 2000-07 Ed West, 1984-94
- Jermichael Finley, 2008-12
- Mark Chmura, 1993-99

Receiving Yards

- Paul Coffman, 1978-85 4,223
- Ron Kramer, 1957, 59-64
- Jermichael Finley, 2008-12
- Rich McGeorge, 1970-78 2,321 Ed West, 1984-94

Average Gain (min. 50 rec.)

- Ron Kramer, 1957, 59-64
- Rich McGeorge, 1970-78 Paul Coffman, 1978-85
- 12.6 Jermichael Finley, 2008-12
- Jackie Harris, 1990-93
- Keith Jackson, 1995-96

Touchdowns

- Paul Coffman, 1978-85
 - Bubba Franks, 2000-07
- Ed West, 1984-94
- Mark Chmura, 1993-99 Donald Lee, 2005-10

Jermichael Finley, 2008-12

SINGLE SEASON

- Receptions
 - 61 Jermichael Finley, 2012
 - Paul Coffman, 1979 Paul Coffman, 1981
 - Jackie Harris, 1992 Jermichael Finley, 2009, 2011

Receiving Yards

- 814 Paul Coffman, 1983
- Jermichael Finley, 2011 767
- Paul Coffman, 1979 Paul Coffman, 1981
 - Mark Chmura, 1995

Average Gain (min. 15 rec.)

- Rich McGeorge, 1971
- 16.8 Ron Kramer, 1963 16.3
- Rich McGeorge, 1973
- 16.2 Ron Kramer, 1964 16.0 Ron Kramer, 1961

Touchdowns

- Paul Coffman, 1983
- Keith Jackson, 1996
- Paul Coffman, 1984 Bubba Franks, 2001
- Jermichael Finley, 2011

special teams tackles, the most among Packers rookies... On the field for 54.9 percent of special teams plays, which ranked fourth on the team and first among rookies...Inactive for opening two games, vs. Minnesota (Sept. 8) and at Detroit (Sept. 14) as a healthy scratch...Vs. Dallas (Sept. 21): Made his NFL debut, seeing time on special teams and getting some snaps on offense...At Tennessee (Nov. 2): Caught his first NFL pass when he hauled in a 6-yard reception from Rodgers in the second quarter...At Minnesota (Nov. 9): Posted a career-high three special teams tackles... Vs. Carolina (Nov. 30): Started first career game, with the offense opening in a two-TE set... Vs. Detroit (Dec. 28): Caught first TD pass of his career when he hauled in 3-yarder from Rodgers in the back right corner of the end zone late in the first quarter. Also had a 26-yard reception deep down the left sideline in the second quarter...2008 Draft: Selected in the third round (91st overall), the seventh TE taken. Highest pick used on a TE by the Packers since Bubba Franks was selected in the first round (14th overall) in 2000. Became the first player drafted by the Packers from the University of Texas since WR Johnny Walker was picked in the eighth round in 1991. Highest selection used by Green Bay on a UT player since HB Duke Carlisle in 1964 (60th overall selection). Was the first player from UT ever to enter the draft following sophomore season.

COLLEGE: Productive player in his two seasons with the Longhorns, catching 76 passes for 947 yards (12.5 avg.) and five TDs in 26 games...His 76 receptions ranked third in school history among TEs despite playing only two years, and his 947 yards ranked sixth in school annals...Caught four or more passes 10 times during his career...Majored in kinesiology...Sophomore season (2007): Started all 13 games and earned honorable mention All-Big 12 Conference honors from the league's coaches...Named UT's Outstanding Tight End...Caught 45 passes (second on UT's single-season TE list) for 575 yards (third on single-season TE list) and two

TDs...Posted a reception in 12 of 13 games and three or more grabs in nine of 13 contests...Helped the Longhorns average 462.0 yards of total offense, which ranked 13th in the NCAA... Caught four passes for a career-high 149 yards (37.3 avg.) and a TD, including catches of 58 and 55 yards, vs. No. 10 Oklahoma (Oct. 6); the 149 yards were a school record by a TE...Redshirt freshman season (2006): Played in all 13 games and started four contests when the Longhorns opened in a two-TE set...Earned honorable mention Freshman All-America honors from Sporting News...Named one of UT's Outstanding Newcomers as he set freshman TE records for receptions (31, fifth on UT's single-season TE list), receiving yards (371) and TDs (three)...Caught a pass in 10 of 11 games...Posted a career-high eight receptions for 46 yards vs. lowa (Dec. 30) in Alamo Bowl win.

PERSONAL: Given name Jermichael Decorean Finlev... Born in Lufkin, Texas...Married, wife's name is Courtney... Couple has a son, Kayden, 5...Raised by his grandmother, Clara Mitchell...Half-brother is former Texas A&M fullback Jorvorskie Lane, the school's all-time leading scorer among non-kickers with 50 career TDs who currently plays for the Miami Dolphins...Offered scholarships in both football and basketball to the University of Arizona... High school: Fouryear starter at TE for Diboll (Texas) High...Earned first-team 3A all-state honors from the Texas Sports Writers Association and second-team all-state honors from The Associated Press...Owns school career records with 316 receptions, 30 TD catches and 2,217 receiving yards...Played DE, WR, S, P and K during his high school career...Caught 36 passes for a school-record 876 yards (24.3 avg.) as a senior...Named first-team all-district as a junior...Named District Offensive Player of the Year in football and District MVP in basketball as a sophomore... Community involvement: Signed autographs, took photos and interacted with children during the annual Kids Day for the City of Green Bay... Was a guest at

JERMICHAEL FINLEY'S PRO STATISTICS

		RECEIVING								
Year	Team GF	GS	No	Yds	Avg	Lg	TD			
2008	Green Bay14	1	6	74	12.3	35	1			
2009	Green Bay13	3 10	55	676	12.3	62t	5			
2010	Green Bay	5	21	301	14.3	34	1			
2011	Green Bay16	3 13	55	767	13.9	41	8			
2012	Green Bay16	14	61	667	10.9	40	2			
NFL t	otals (five years) 64	43	198	2,485	12.6	62t	17			

- 1	LAT	UFFS	RECEIV									
)	/ear	Team GP	GS	No	Yds	Avg	Lg	TD				
2	2009	Green Bay1	1	6	159	26.5	44	0				
2	2011	Green Bay1	1	4	37	9.3	19	0				
2	2012	Green Bay2	2	5	45	9.0	19	0				
Postseason4 4 15 241 16.1												
On injured reserve for Packers' four games during 2010 playoffs												

Additional statistics: Special teams tackles — 6 in 2008. Miscellaneous tackles — 1 in 2010, 2 in 2011, 1 in 2012; NFL total: 4. Miscellaneous fumble recoveries — 1 in 2009. Fumbles-Lost — 1-1 in 2009, 1-1 in 2012; NFL total: 2-2.

NFL debut: vs. Dallas, 9/21/08 First NFL start: vs. Carolina, 11/30/08

DI AVOEES

First NFL reception: at Tennessee, 11/2/08 (6 yards, A.Rodgers) First touchdown: vs. Detroit, 12/28/08 (3 yards, A.Rodgers)

CAREER TRANSACTIONS

 2008 Selected by Green Bay Packers in third round (91st overall) of '08 NFL Draft, April 27...Signed first contract, July 26.

■ 2010 Placed on injured reserve (knee), Oct. 18.

■ 2012 Signed contract extension, Feb. 24.

FINLEY'S SINGLE-GAME CAREER HIGHS

Receiving

DEOENVINO

DECEIVING

Receptions 9, at Pit. (12/20/09) and at Chi. (9/27/10) Yards* ... 128, at Min. (10/5/09) Long. 62t, at Min. (10/5/09) Touchdowns ... 3, at Chi. (9/25/11)

* Posted 159 receiving yards in '09 playoffs at Arizona, 1/10/10

FINLEY

fundraising dinners for the Donald Driver Foundation and Boys and Girls Club of Green Bay, and has participated in the Donald Driver Celebrity Softball Game and the Edgar Bennett Celebrity Bowl-A-Thon to benefit Families of Children with Cancer... Also signed autographs to help raise money for the annual Jerry Parins Cruise for Cancer... Hobbies/interests: Enjoys

playing basketball, watching television and going to baseball games...Worked out with Cardinals Pro Bowl WR Larry Fitzgerald each of the last three offseasons...Has vacationed at Playa del Carmen in Mexico...Residence: Dallas, Texas.

JERMICHAEL FINLEY GAME-BY-GAME

2008, GREEN BAY											
Date Opp (GΡ	GS	No	Yds	Avg	Lg	TD				
09/08 Min-W		(i	nact	tive)							
09/14 at Det-W		(i	nact	tive)							
09/21 Dal-L	1	0	0	0	0.0	0	0				
09/28 at TB-L	1	0	0	0	0.0	0	0				
10/05 AtI-L	1	0	0	0	0.0	0	0				
10/12 at Sea-W	1	0	0	0	0.0	0	0				
10/19 Ind-W	1	0	0	0	0.0	0	0				
11/02 at Ten-L	1	0	1	6	6.0	6	0				
11/09 at Min-L	1	0	0	0	0.0	0	0				
11/16 Chi-W	1	0	1	4	4.0	4	0				
11/24 at NO-L	1	0	0	0	0.0	0	0				
11/30 Car-L	1	1	1	0	0.0	0	0				
12/07 Hou-L	1	0	0	0	0.0	0	0				
12/14 at Jax-L	1	0	0	0	0.0	0	0				
12/22 at Chi-L	1	0	1	35	35.0	35	0				
12/28 Det-W	1	0	2	29	14.5	26	1				
'08 TOTALS 1	14	1	6	74	12.3	35	1				

2009, GREEN BAY

ZOO7, CITELIT DITT										
Date		Opp	GP	GS	No	Yds	Avg	Lg	TD	
09/13		Chi-W	1	0	1	6	6.0	6	0	
09/20		Cin-L	1	1	4	56	14.0	22	0	
09/27	at	StL-W	/ 1	1	0	0	0.0	0	0	
10/05	at	Min-L	. 1	0	6	128	21.3	62t	_1	
10/18		Det-W	/ 1	1	5	54	10.8	30	0	
10/25	at	Cle-W	1	1	1	16	16.0	16	0	
11/01		Min-L		(inad	ctive	-	knee)			
11/08	at	TB-L		(inad	ctive	e —	knee)			
11/15		Dal-W	1	ina(ctive	-	knee)			
11/22		SF-W	1	1	7	54	7.7	20	0	
11/26	at	Det-W	/ 1	1	3	25	8.3	9	0	
12/07		Bal-W	1	1	7	79	11.3	29	2	
12/13	at	Chi-W	1	1	5	70	14.0	25	0	
12/20	at	Pit-L	1	1	9	74	8.2	14	1	
12/27		Sea-V	V 1	0	3	80	26.7	38	0	
01/03	at	Ari-W	1	1	4	34	8.5	11	_1	
'09 T	01	ALS	13	10	55	676	12.3	62t	5	
01/10	at	Ari-L1	1	1	6	159	26.5	44	0	
				1/	VFC	Wild	Caro	l Pla	yoff	

2010, GREEN BAY

	•	, 0			-				
Date		Opp	GP	GS	No	Yds	Avg	Lg	TD
09/12	at	Phi-W	1	1	4	47	11.8	20	0
09/19		Buf-W	/ 1	1	4	103	25.8	34	0
09/27	at	Chi-L	1	1	9	115	12.8	28	0
10/03		Det-W	/ 1	1	4	36	9.0	13t	1
10/10	at	Was-I	_ 1	1	0	0	0.0	0	0
10/17		Mia-L	(inac	tive	— k	(nee)		
10/24		Min-V	۷ (inju	red	resei	ve –	- kn	ee)
10/31	at	NYJ-V	۷ (inju	red	resei	ve —	- kn	ee)
11/07		Dal-W	(inju	red	resei	ve —	- kn	ee)
11/21	at	Min-V					ve —		
11/28	at	Atl-L	(inju	red	resei	ve —	- kn	ee)
12/05		SF-W	(inju	red	resei	ve —	- kn	ee)
12/12	at	Det-L	(inju	red	resei	ve —	- kn	ee)
12/19	at	NE-L	(inju	red	resei	ve —	- kn	ee)
12/26		NYG-	Ν (inju	red	resei	ve —	- kn	ee)
01/02		Chi-W	(inju	red	resei	ve —	- kn	ee)
'10 T	01	ALS	5	5	21	301	14.3	34	1
01/09	at	Phi-W	¹¹ (inju	red	resei	ve —	- kn	ee)
01/15	at	Atl-W	2 (inju	red	resei	ve —	- kn	ee)
01/23	at	Chi-W	r3 (inju	red	resei	ve —	- kn	ee)
02/06		Pit-W	1 (inju	red	resei	ve —	- kn	ee)
1,	NF	C Wild							
							nampi		
			•Su	per l	Bow	IXLV	, Nort	n Te	xas

2011, GREEN BAY

201	ZOII, OKLLIN DAI											
Date	(Opp	GF	GS	No	Yds	Avg	Lg	TD			
09/08	N	10-W	/ 1	1	3	53	17.7	20	0			
09/18	at C	Car-V	V 1	0	5	68	13.6	39	0			
09/25	at C	Chi-W	/ 1	1	7	85	12.1	24	3			
10/02		Den-\	N 1	1	3	28	9.3	16	0			
10/09	at A	\tl-W	1	1	4	67	16.8	24	0			
10/16	5	StL-V	/ 1	0	- 1	20	20.0	20	0			
10/23	at N	∕lin-\	V 1	1	2	13	6.5	11	1			
11/06	at S	SD-W	/ 1	1	5	44	8.8	13	1			
11/14	Λ	∕lin-\	V 1	1	3	67	22.3	31	0			
11/20	Т	B-W	1	1	- 1	30	30.0	30	0			
11/24	at E	Det-V	/ 1	1	2	38	19.0	26	0			
12/04	at N	IYG-	W 1	1	6	87	14.5	24	_1			
12/11	()ak-V	V 1	1	0	0	0.0	0	0			
12/18	at k	(C-L	1	0	3	83	27.7	41	0			
12/25	(Chi-W	/ 1	1	3	20	6.7	11	1			
01/01		Det-V	/ 1	1	7	64	9.1	16	1			
'11 T	OT/	ALS	16	13	55	767	13.9	41	8			
01/15	N	IYG-	L ¹ 1	1	4	37	9.3	19	0			
				1 N	IFC .	Divis	ional	Play	off			

2012, GREEN BAY

	,	_				-		
Date	Opp (ŝΡ	GS	No	Yds	Avg	Lg	TD
09/09	SF-L	1	1	7	47	6.7	16	1
09/13	Chi-W	1	1	4	26	6.5	16	0
09/24 at	Sea-L	1	1	4	60	15.0	31	0
09/30	NO-W	1	1	4	54	13.5	20	0
10/07 at	Ind-L	1	1	3	11	3.7	6	0
10/14 at	Hou-W	1	0	2	12	6.0	11	0
10/21 at	StL-W	1	1	2	31	15.5	18	0
10/28	Jax-W	1	1	2	24	12.0	20	0
11/04	Ari-W	1	1	1	6	6.0	6	0
11/18 at	Det-W	1	1	3	66	22.0	40	1
11/25 at	NYG-L	1	1	3	51	17.0	26	0
12/02	Min-W	1	1	6	60	10.0	21	0
12/09	Det-W	1	0	2	16	8.0	9	0
12/16 at	Chi-W	1	1	5	61	12.2	31	0
12/23	Ten-W	1	1	5	70	14.0	23	0
12/30 at	Min-L	1	1	8	72	9.0	20	0
'12 TOT	ALS	16	14	61	667	10.9	40	2
01/05 M	in-W	1	1	1	10	10.0	10	0
01/12 at	SF-L ²	1	1	4	35	8.8	19	0
PLAYO	FFS	2	2	5	45	9.0	19	0

NFC Wild Card Playoff; NFC Divisional Playoff

MOST PACKERS SELECTIONS, FIRST FOUR ROUNDS, ALL-TIME

In 2006, Ted Thompson became the first Packers general manager since Vince Lombardi in 1964 to select seven players in the first four rounds of the NFL Draft. Two years later, Thompson drafted six players in the first four rounds.

First Four Rounds	<u>Years</u>	Overall <u>Picks</u>	Notable selections
7	2006	12	LB A.J. Hawk (1), G Daryn Colledge (2a), WR Greg Jennings (2b), G Jason Spitz (3b)
	1964	23	T Lloyd Voss (1), LB/FB Tommy Crutcher (3c)
6	2008	9	WR Jordy Nelson (2a), QB Brian Brohm (2b), CB Pat Lee (2c),
			TE Jermichael Finley (3), DE Jeremy Thompson (4a), G Josh Sitton (4b)
	2000	13	TE Bubba Franks (1), T Chad Clifton (2), LB Na'il Diggs (4a)
	1999	12	CB Mike McKenzie (3a), QB Aaron Brooks (4a), P Josh Bidwell (4b)
	1995	10	CB Craig Newsome (1), FB William Henderson (3b), WR Antonio Freeman (3d)
	1987	14	RB Brent Fullwood (1), LB Johnny Holland (2)
	1970	20	DT Mike McCoy (1a), TE Rich McGeorge (1b), LB Jim Carter (3), WR Ken Ellis (4a)
	1968	21	LB Fred Carr (1a), G Bill Lueck (1b), T Dick Himes (3b)
	1967	22	C/G Bob Hyland (1a), LB Jim Flanigan (2b), RB Travis Williams (4)
	1966	20	FB Jim Grabowski (1a), T Gale Gillingham (1b)
	1963	27	LB Dave Robinson (1), DB Tom Brown (2), G Lionel Aldridge (4a)



ROBERT FRANCOIS

LINEBACKER BOSTON COLLEGE

Fourth NFL Season Fourth Packers Season

Ht: 6-2 Wt: 255 • Born: May 14, 1985 • NFL Games Played/Started: 35/3 • Acquired: FA-09

PRO HIGHLIGHTS:

- Versatile backup linebacker and special teams performer who played in a career-high 16 games in 2012. Appeared exclusively on the coverage units and finished the season ranked second on the club with a career-best 13 coverage tackles.
- ➤ Spent the entire season on the active roster for the first time in 2011 and saw the most extensive playing time of his career late in the year. Played in 11 games with two starts, tallying 21 tackles (15 solo), two interceptions, three passes defensed and a forced fumble as an injury replacement for LB A.J. Hawk (calf).
- > Spent two different stints on the active roster and three on the practice squad in 2010, appearing in the final five regularseason contests and all four postseason games for the club.
- > Saw time in a total of eight games in what was his first participating season, mostly on special teams, but also played some inside and outside linebacker, with one start.
- First came to Green Bay in 2009, spending the final four weeks of the season plus the playoffs on the practice squad. Originally entered the NFL as a non-drafted free agent with Minnesota and spent parts of the '09 preseason with both the Vikinas and Detroit Lions.

2012 SEASON: Played in a career-high 16 games (plus both playoff contests), appearing exclusively on special teams...Placed second on the club with a career-high 13 special teams tackles on the coverage units, one of four players on the team to finish with double digits in that respect...Part of a punt coverage team that ranked No. 5 in the NFL in opponent punt return average (7.5) and No. 3 in the league in punt return yards allowed (179)...At Indianapolis (Oct. 7): Helped lead the special teams, notching a tackle in punt coverage as part of a unit that limited Indianapolis to just two returns for 13 yards (6.5 avg.) on seven kicks... Vs. Jacksonville (Oct. 28): Recorded a tackle on kickoff coverage. Was also part of the punt return/rush unit that blocked P Bryan Anger's secondquarter attempt, allowing LB Dezman Moses to recover the ball in the end zone. On the play, rushed off the left edge, teaming with LB Jamari Lattimore to occupy blockers and freeing up CB Davon House to streak into the backfield to make the block. Marked the Packers' first punt block since the 2003 season and the first they had returned for a TD since 1990... At Minnesota (Dec. 30): Had one tackle as a member of the kickoff team, his 13th of the season. Also downed P Tim Masthay's second-quarter punt at the Vikings' 11-yard line, Masthay's franchise-record-tying (since 1976) 30th of the season to have landed inside the opponent's 20-yard line.

2011: A member of the active roster for the entire season, the versatile LB saw the most playing time of his career and responded with career highs in every major statistical category...Appeared in 11 games, and made two starts at the "Buck" LB position after regular starter Hawk suffered a calf injury in the first half of the team's Week 12 game at Detroit (Nov. 24)...Filled in admirably for Hawk, posting all of his 21 tackles (15 solo), two interceptions, three passes defensed and a forced fumble in the ensuing two-plus games...Also added four special teams tackles during the season...At Detroit

AT A GLANCE ...

 Settled into a regular role as a core special teams player in 2012, appearing in all 16 games and posting a career-high 13 tackles on the coverage units.



- 1 Saw the most extended playing time of his career from scrimmage in 2011 when he appeared in 11 games and made two starts as an injury replacement for LB A.J. Hawk.
- Set new career highs in every major defensive category in 2011, including the first two interceptions of his career over a threegame span in Weeks 12-14.
- Originally entered the NFL in 2009 as a non-drafted rookie with Minnesota, and also spent time in the '09 preseason with Detroit.
- A four-year letterman at Boston College, he played in 52 college games and helped the Eagles win consecutive Atlantic Coast Conference Atlantic Division titles.
- Was a teammate of Packers DT B.J. Raji at Boston College.

(Nov. 24): Saw his most extended playing time of the season to that point, coming on in relief of an injured Hawk in the second quarter and playing the entire second half. Was the last man standing after fellow reserve LB D.J. Smith had already replaced an injured Desmond Bishop, who suffered a calf injury of his own. Finished the game with four tackles (three solo) and made an outstanding play to record his first career INT in the third quarter. On the play, QB Matthew Stafford tried to lead TE Brandon Pettigrew with a throw over Francois' head, but the LB adjusted and made a leaping INT at the Green Bay 34-yard line. The Packers' offense would score a TD on the first play of the ensuing possession on a 65-yard TD pass from QB Aaron Rodgers to WR James Jones that extended the lead to 21-0...At N.Y. Giants (Dec. 4): Started his second career game and first of 2011 as both Bishop and Hawk were inactive with calf injuries. Finished with five tackles (four solo, one for loss) and a pass defensed... Vs. Oakland (Dec. 11): Made his second consecutive start in the absence of Hawk and tied for the team lead with 12 tackles (eight solo), also causing two turnover plays with his second INT in three games and his first career forced fumble that was returned for a TD. Made the INT just before halftime when he covered TE Kevin Boss deep on a post pattern, leaping to intercept the high throw from QB Carson Palmer in the end zone and downing it for a touchback. Forced fumble came on Oakland's second possession of the third quarter, after Palmer had completed a short throw over the middle to FB Marcel Reece. Francois came up to tackle the ball-carrier, punching the ball out with his left hand. The ball traveled several yards backwards before being picked up by LB Erik Walden, who returned it 5 yards for a TD to extend the Packers' lead to 43-7.

2010: Went back and forth between the practice squad and active roster throughout the season, ultimately playing in eight games with one start... Was waived in the final roster reduction at the end of training camp on Sept. 4 and signed to the practice squad the next day... Was released from the practice squad on Sept. 15, then re-signed to the practice squad on Sept. 23... Was signed to the active roster on Oct. 13 after S Derrick Martin was placed on injured reserve... Was waived

FRANCOIS

on Nov. 9, re-signed to the practice squad on Nov. 15, and signed again to the active roster on Dec. 1 for the remainder of the season after LB Brandon Chillar went on IR...Contributed mostly on special teams, recording three tackles, and also played both inside and outside linebacker, making two stops from scrimmage...In the postseason, added three more special teams tackles plus three tackles on defense in relief of an injured Walden in the NFC Championship... Vs. N.Y. Giants (Dec. 26): Started at ROLB due to injuries to Frank Zombo (knee) and Walden (quad), though Walden was active. Recorded two assisted tackles and provided pressure with three QB hits...At Philadelphia (NFC Wild Card, Jan. 9): Had one special teams tackle...At Atlanta (NFC Divisional, Jan. 15): Had two special teams tackles...At Chicago (NFC Championship, Jan. 23): Saw extended playing time on defense in the second half for Walden (ankle) and had three tackles (two solo).

2009: Entered training camp with Minnesota and appeared in one preseason game, recording one solo tackle, before being waived on Aug. 18...Claimed off waivers by Detroit the next day, and appeared in one preseason contest with the Lions before being waived on Sept. 1... Signed by the Packers to the practice squad on Dec. 8 and re-signed following the season to a reserve/ future contract on Jan. 11, 2010...2009 Draft: Signed as a non-drafted free agent with the Minnesota Vikings on May 1.

COLLEGE: A four-year letterman at Boston College, he appeared in 52 games over the course of his career, totaling 201 tackles and helping the program to back-to-back Atlantic Coast Conference Atlantic Division titles in his final two years...Earned his degree in communications...Senior season (2008): Started the final eight games and placed third on the team with a career-high 82 tackles (47 solo), including nine for loss, two sacks and an INT he returned for a TD...Earned Walter Camp National Defensive Player of the Week honors

after tallying nine tackles, two sacks and the INT return for a TD vs. Maryland (Nov. 29)...Junior season (2007): Played in 13 games and finished with 37 tackles, two tackles for loss and a half-sack... Sophomore season (2006): Appeared in all 13 of the team's games, starting seven and registering 52 tackles (29 solo), 31/2 for loss, and tying for the team lead with three fumble recoveries...Redshirt freshman season (2005): Appeared in 12 games and posted 28 tackles and a fumble recovery.

PERSONAL: Given name Robert Joseph Francois... Last name is pronounced fran-SWAH...Born in Houston... Single...Was a college teammate of DT B.J. Raji and former Packers DB Will Blackmon...High school: Initially prepped at Ross Sterling High in Baytown, Texas, outside of Houston, before transferring to Governor Dummer Academy in Byfield, Mass., for his final three years...Lettered all four years in football between the two schools, appearing at WR, TE and S, earning Governor's Team MVP honor as a senior in 2003... Also was named to the All-New England team as a senior and was a two-time All-Independent League first-team selection... Earned three letters in basketball and two in track...Participated in the 100-, 200-, 4x100-, and 4x400-meter events, and won the New England Class C title in each of the events his senior year... Community involvement: Volunteered during the summers while in college, serving as a mentor to inner-city teens in Boston... Hobbies/interests: Enjoys playing video games, watching movies and watching television, listing Game of Thrones and Vice as his favorite shows... Has traveled to the Bahamas and Mexico in recent offseasons and spent the spring of 2013 living in Miami...Has a Rhodesian Ridgeback named Ruby...Has recently developed an interest in fishing and range shooting...Names Jerry Rice and former Boston College and NFL linebacker Bill Romanowski as his favorite athletes... Residence: Highlands, Texas.

Intercentions

0

FRANCOIS' SINGLE-GAME

CAREER HIGHS

Total......12, vs. Oak. (12/11/11)

Solo 8, vs. Oak. (12/11/11)

at Det. (11/24/11) and vs. Oak. (12/11/11)

Fumbles

0

Robert	Francois'	Pro Statistics

	— rackies—								interceptions						ruilibles		
Year	Team	GP	GS	Tot	Solo	Asst	Sk	Yds	No	Yds	Lg	TD	PD	FF	FR	Yds	
2010	Green Bay	8	1	2	0	2	0	0	0	0	Ō	0	0	0	0	0	
2011	Green Bay	11	2	21	15	6	0	0	2	1	1	0	3	1	0	0	
2012	Green Bay	16	0	0	0	0	0	0	0	0	0	0	0	0	0	0	
NFL to	otals (three years)	. 35	3	23	15	8	0	0	2	1	1	0	3	1	0	0	
PLAY	OFFS			—т	ackles	s—				Inter	cepti	ons		F	umb	les	
PLAY Year	OFFS Team	<u>GP</u>	<u>GS</u>		ackles Solo /		Sk	Yds	No	Inter Yds	cepti <u>Lg</u>	ons TD	PD		umb <u>FR</u>		
			<u>GS</u>				<u>Sk</u> 0	<u>Yds</u> 0	No 0				PD 0				
Year	Team	4	0		Solo		<u>Sk</u> 0 0			Yds			PD 0 0				

0 0

Tackles

Tackles

Postseason 6 Inactive for Packers' game during 2011 playoffs

Additional statistics: Career interceptions — Carson Palmer, Matthew Stafford. Special teams tackles — 3 in 2010, 1 in '10 playoffs, 4 in 2011, 13 in 2012; NFL total: 20.

n 3

NFL debut: vs. Miami, 10/17/10

First NFL start: vs. N.Y. Giants, 12/26/10

First interception: at Detroit, 11/24/11 (M.Stafford)

CAREER TRANSACTIONS

Signed by Minnesota Vikings as a non-drafted free agent, May 1... Waived by Vikings, Aug. 18... Claimed off waivers by Detroit Lions, Aug. 19... Waived by Lions, Sept. 1...Signed by Green Bay Packers to practice squad, Dec. 8.

- Re-signed by Packers as a reserve/future free agent, Jan. 11...Waived by Packers, Sept. 4....Signed by **2010** Packers to practice squad, Sept. 5...Released from Packers practice squad, Sept. 15...Re-signed by Packers to practice squad, Sept. 23...Signed from practice squad to active roster, Oct. 13...Waived by Packers, Nov. 9...Re-signed by Packers to practice squad, Nov. 15...Signed from practice squad to active roster, Dec. 1.
- **2013** Re-signed by Packers, March 16.

ROBERT FRANCOIS GAME-BY-GAME

2010, GREEN BAY

Date Opp C	àΡ	GS	Tot	So	As	Sk	Yd	Int	Υd	Lg	TD	PD	FF	FR
09/12 at Phi-W				(pra	ctice	squ	uad)						
09/19 Buf-W				(not	with	tea	ım)						
09/27 at Chi-L				(pra	ctice	squ	uad)						
10/03 Det-W				(pra	ctice	squ	iad)						
10/10 at Was-L				(pra	ctice	squ	uad)						
10/17 Mia-L	1	0	0	0	0	0	0	0	0	0	0	0	0	0
10/24 Min-W	1	0	0	0	0	0	0	0	0	0	0	0	0	0
10/31 at NYJ-W	1	0	0	0	0	0	0	0	0	0	0	0	0	0
11/07 Dal-W				(inac	ctive)							
11/21 at Min-W				(pra	ctice	squ	uad)						
11/28 at AtI-L				(pra	ctice	squ	iad)						
12/05 SF-W	1	0	0	0	0	0	0	0	0	0	0	0	0	0
12/12 at Det-L	1	0	0	0	0	0	0	0	0	0	0	0	0	0
12/19 at NE-L	1	0	0	0	0	0	0	0	0	0	0	0	0	0
12/26 NYG-W	1	1	2	0	2	0	0	0	0	0	0	0	0	0
01/02 Chi-W	1	0	0	0	0	0	0	0	0	0	0	0	0	0
'10 TOTALS	8	1	2	0	2	0	0	0	0	0	0	0	0	0
01/09 at Phi-W	1	0	0	0	0	0	0	0	0	0	0	0	0	0
01/15 at Atl-W2	1	0	0	0	0	0	0	0	0	0	0	0	0	0
01/23 at Chi-W3	1	0	3	2	1	0	0	0	0	0	0	0	0	0
02/06 Pit-W ₄	1	0	0	0	0	0	0	0	0	0	0	0	0	0
PLAYOFFS	4	0	3	2	1	0	0	0	0	0	0	0	. 0	0

NFC Wild Card Playoff; NFC Divisional Playoff; NFC Championship; Super Bowl XLV, North Texas

2012, GREEN BAY

Det-W 1 0 0 0

'11 TOTALS 11 2 21 15 6 0 0 2

Date

11/14

11/20

12/11

12/25

01/01

01/15

Min-W

11/24 at Det-W 1 0 4 3

0ak-W 1

NYG-L:

12/18 at KC-L 1 0 0 0

TB-W

12/04 at NYG-W 1 1

2012	, GI	RΕ	Ŀ	N	В	ΑY									
Date	Opp	GP	GS	Tot	So	As	Sk	Yd	<u>Int</u>	Yd	Lg	TD	PD	FF	FR
09/09	SF-L	1	0	0	0	0	0	0	0	0	0	0	0	0	0
09/13	Chi-W	1	0	0	0	0	0	0	0	0	0	0	0	0	0
09/24 at	Sea-L	1	0	0	0	0	0	0	0	0	0	0	0	0	0
09/30	NO-W	1	0	0	0	0	0	0	0	0	0	0	0	0	0
10/07 at	Ind-L	1	0	0	0	0	0	0	0	0	0	0	0	0	0
10/14 at	Hou-V	V 1	0	0	0	0	0	0	0	0	0	0	0	0	0
10/21 at	StL-W	1	0	0	0	0	0	0	0	0	0	0	0	0	0
10/28	Jax-W	1	0	0	0	0	0	0	0	0	0	0	0	0	0
11/04	Ari-W	1	0	0	0	0	0	0	0	0	0	0	0	0	0
11/18 at	Det-W	1	0	0	0	0	0	0	0	0	0	0	0	0	0
11/25 at	NYG-L	. 1	0	0	0	0	0	0	0	0	0	0	0	0	0
12/02	Min-W	/ 1	0	0	0	0	0	0	0	0	0	0	0	0	0
12/09	Det-W	1	0	0	0	0	0	0	0	0	0	0	0	0	0
12/16 at	Chi-W	1	0	0	0	0	0	0	0	0	0	0	0	0	0
12/23	Ten-W	1	0	0	0	0	0	0	0	0	0	0	0	0	0
12/30 at	Min-L	1	0	0	0	0	0	0	0	0	0	0	0	0	0
'12 TOT	ALS	16	0	0	0	0	0	0	0	0	0	0	0	0	0
01/05	Min-W	<i>l</i> : 1	0	0	0	0	0	0	0	0	0	0	0	0	0
01/12 at	SF-L ²	1	0	0	0	0	0	0	0	0	0	0	0	0	0
PL AVO	FFS	2	n	n	n	n	n	n	n	n	n	n	n	n	Λ

NFC Wild Card Playoff; NFC Divisional Playoff

Opp GP GS Tot So As Sk Yd Int Yd Lg TD PD FF FR

Chi-W 1 0 0 0 0 0 0 0 0 0 0 0 0

1 0 0

1 1 1 0

0 0 0

1 1 0

NFC Divisional Playoff

0

0 0 0 0 0 0

3 1 0

(inactive)

(inactive)

0 0 0 0 0 0 0

0 0 0 0

(inactive)

5 4 1 0 0 0 0 0 0

1 12 8 4 0 0

2011, GREEN BAY

Date	Opp	GP	GS	Tot	So	As	Sk	Yd	Int	Υd	Lg	TD	PD	FF	FR
09/08	NO-W	1 1	0	0	0	0	0	0	0	0	0	0	0	0	0
09/18 at	Car-W	/ 1	0	0	0	0	0	0	0	0	0	0	0	0	0
09/25 at	Chi-W	/ 1	0	0	0	0	0	0	0	0	0	0	0	0	0
10/02	Den-V	V 1	0	0	0	0	0	0	0	0	0	0	0	0	0
10/09 at	Atl-W	- 1	0	0	0	0	0	0	0	0	0	0	0	0	0
10/16	StL-W	/			(inac	tive)							
10/23 at	Min-V	V			(inac	tive)							
11/06 at	SD-W	1			(inac	tive)							

SUPER BOWL XLV: MOST-WATCHED TELEVISION PROGRAM AT THE TIME

The Packers' 31-25 defeat of the AFC's Pittsburgh Steelers in Super Bowl XLV was historic for several reasons. For the franchise, it marked a fourth Super Bowl title and record 13th world championship.

For the FOX television network, it marked a record outing for viewership. According to The Nielsen Company, Super Bowl XLV drew a total audience of 162.9 million viewers nationally, making it the most-watched show in United States television history at the time, and it wasn't even close. That total surpassed the record from the previous year's Indianapolis Colts-New Orleans Saints Super Bowl XLIV by approximately 9.5 million viewers.

The game averaged 111 million viewers and was the fourth consecutive record-setting audience for the Super Bowl. In 2013, a new record was set in the XLVII matchup between the Baltimore Ravens and San Francisco 49ers. In terms of total audience, Super Bowls account for the 22 most-watched programs in television history.

A look at the top five most-watched television programs of all-time:

<u>Date</u>	<u>Event</u>	Total Viewers
Feb. 3, 2013	Super Bowl XLVII – Baltimore Ravens vs. San Francisco 49ers	164.1 million
Feb. 6, 2011	Super Bowl XLV – Green Bay Packers vs. Pittsburgh Steelers	162.9 million
Feb. 5, 2012	Super Bowl XLVI – New England Patriots vs. New York Giants	159.2 million
Feb. 7, 2010	Super Bowl XLIV – Indianapolis Colts vs. New Orleans Saints	153.4 million
Feb. 1, 2009	Super Bowl XLIII – Arizona Cardinals vs. Pittsburgh Steelers	151.6 million



GOODE



BRETTGOODE

LONG SNAPPER - ARKANSAS

Sixth NFL Season Sixth Packers Season

Ht: 6-1 Wt: 255 • Born: November 2, 1984 • NFL Games Played/Started: 80/0 • Acquired: FA-08

PRO HIGHLIGHTS:

- ➤ Reliable long snapper was a last-minute injury replacement for LS J.J. Jansen following the 2008 preseason and has performed the job almost flawlessly for the past five seasons.
- ➤ Was one of only three Packers (CB Jarrett Bush, K Mason Crosby) to appear in all 80 regular-season games from 2008-12.
- ➤ Has appeared in all 80 regular-season games and eight playoff contests since joining the club, having recorded 11 coverage tackles and a fumble recovery in his five seasons, including a career-best five tackles in 2010.
- ➤ Played a key role in P Tim Masthay setting a single-season franchise record (since 1976) for net punting average (38.9) and tying a team mark for most punts inside the 20 with 30 on the season in 2012.
- Helped key an all-around improvement for the special teams in 2011, one that saw the units climb to No. 13 overall in the annual Dallas Morning News rankings, the team's highest finish since 2007.
- > Played a critical role in Masthay posting a team-record 45.6-yard gross punting average in 2011.
- ➤ Also centered a placement operation in '11 that saw K Mason Crosby produce a career season, one that resulted in his being named a first alternate for the Pro Bowl.
- Crosby ranked No. 4 in the NFL with 140 points and his 85.7 field-goal percentage was a career high. Goode also snapped for each of Crosby's franchise-record 23 consecutive field goals, a mark that broke Chris Jacke's previous record of 17 set in 1993.
- Originally signed by Green Bay as a free agent on Sept. 1, 2008, three days after Jansen suffered a season-ending knee injury in the preseason finale vs. Tennessee.
- ➤ Earned his first NFL roster spot with Green Bay after two failed attempts with Jacksonville, having originally signed as a non-drafted rookie free agent with the Jaguars in May 2007 and again on March 5, 2008, twice attending the team's offseason program, before being released.
- Signed a contract extension with the Packers on Oct. 13, 2012.

2012 SEASON: Appeared in all 16 regular-season games and both playoff contests, extending his games-played streak to 88 (including playoffs), dating back to his arrival on the eve of the 2008 season...Part of a special teams unit that finished No. 12 in the Dallas Morning News' special teams rankings... Helped Masthay set the single-season franchise record (since 1976) for net punting average (38.9) and tie a team mark for most punts inside the 20 with 30 on the season...Contributed to Crosby's sixth straight 100-point season, bringing his point total as a pro to 762, the most in NFL history by a player in his first six seasons in the league, with Goode snapping for five of them...Added one tackle on the coverage units... Vs. Chicago (Sept. 13): Snapped for all three of Crosby's successful FG attempts, including his 54-yarder in the fourth quarter that was the longest by a Green Bay kicker in Lambeau Field history. Also centered the game's highlight play, a fake field goal in the second guarter that resulted in a 27-yard TD pass from Masthay to TE Tom Crabtree. On the play, snapped the ball to

AT A GLANCE ...

- Last name is pronounced GEWD.
- Was one of only three Packers (CB Jarrett Bush, K Mason Crosby) to appear in all 80 regular-season games from 2008-12.



- Was originally signed as injury replacement for LS J.J. Jansen following the 2008 preseason finale.
- Was without a team for 2008 training camp, and was pouring concrete for a driveway in 93-degree heat in his home state of Arkansas when the Packers called following Jansen's injury.
- In 2008, recovered a fourth-quarter fumble on punt return to set up game-tying touchdown vs. Houston (Dec. 7).
- Spent 2007 training camp and 2008 offseason with Jacksonville but failed to land a roster spot.
- A four-year letterwinner at long snapper for Arkansas, he appeared in 49 collegiate games.

Masthay, the holder, and then threw a cut-block that wiped out DE Israel Idonije and allowed a clear path for Crabtree to take the shovel pass from Masthay and dart up the field for the score... Vs. New Orleans (Sept. 30): Was on the front end of a successful trick play for the second time in three games when his direct snap to FB John Kuhn on a second-quarter fake punt on fourth-and-1 resulted in a 5-vard gain and extended an eventual TD drive... Vs. Arizona (Nov. 4): Registered his first coverage tackle of the season when he brought down explosive CB Patrick Peterson following an 8-yard punt return in the fourth quarter... At Minnesota (Dec. 30): Delivered snaps on all three of Masthay's punts, highlighted by his second-quarter kick that was downed at the Minnesota 11, his franchise-record-tying 30th of the season to land inside the 20...Vs. Minnesota (NFC Wild Card, Jan. 5): Handled all of his usual snapping duties, including Crosby's 20-yard FG in the second quarter that set a new franchise record for consecutive FGs made in the postseason (six). Also snapped for each of Masthay's playoff career-high-tying eight punts, three of which were downed inside the 20 and one that was muffed by returner Marcus Sherels that he nearly fell on, but was instead recovered by LB Dezman Moses.

2011: Played in all 16 regular-season contests and the team's playoff game...Contributed to what was an all-around improvement on special teams that featured career seasons from both Crosby and Masthay...Helped Masthay build on what was a strong finish to the 2010 season, maintaining his consistency throughout and finishing the year having set new franchise records for both gross (45.6) and net punting (38.6) average...Added one tackle on the coverage units... Also snapped for Crosby's most efficient season, one that saw him post a new career-high 85.7 field-goal percentage and rank No. 4 in the NFL with 140 points, becoming just the second player in franchise history (Paul Hornung) and sixth in NFL history to have more than one season with 140 points... Delivered on Crosby's franchise-record 58-yard field goal in Week 7 at Minnesota...Also centered for each of Crosby's franchise-record 23 consecutive successful field goals between 2010-11, breaking Chris Jacke's previous record of 17 from the 1993 season...At Atlanta (Oct. 9): Delivered

on each of Crosby's career-high-tying four FGs, including his then-franchise-record-tying 56-yarder in the third guarter...At Minnesota (Nov. 14): Centered both a FG and punt operation that had excellent performances inside the Metrodome. Snapped for Crosby's franchise-record 18th consecutive FG, a 39-yarder in the second quarter, and later on his 58-yard make late in the third guarter that now stands as the longest FG in team history. The 58-yarder made Crosby the only kicker in the NFL to make three FGs of 56-plus yards between 2010-11. Also executed three snaps on each of Masthay's three punts, all of which landed inside the 20-yard line, giving Masthay career highs in both gross (59.3) and net (55.3) average (min. three attempts)...At N.Y. Giants (Dec. 4): Centered each of Crosby's five PATs and also his game-winning 31-yard FG as time expired, his first participation in a game-winning kick in his four-year career. Also snapped for each of Masthay's five punts, seeing four of them land inside the 20-yard line, as he became the first punter in franchise history to drop four or more inside the 20 in back-to-back games and won NFC Special Teams Player of the Week honors...At Kansas City (Dec. 18): Snapped for each of Masthay's five punts, including his career-long 71-yarder in the second guarter. Was also credited with his first coverage stop of the season for running CB Javier Arenas out of bounds at the Kansas City 23-yard line in the third quarter.

2010: Handled snapping duties in every game for the third straight season, including all four postseason contests... Posted a career-high five tackles on special teams and added one more in the playoffs...Helped Masthay post a 37.6-yard net average in 2010, which at the time matched the best mark by a Packers punter since 1976 (Jon Ryan, 2007)... At Philadelphia (Sept. 12): Handled snapping duties, including a perfect delivery on Crosby's 56-yard FG in the second guarter, then the longest FG in franchise history and the longest in the NFC in 2010... At Detroit (Dec. 12): Registered a careerhigh two tackles on special teams, including a stop of WR Stefan Logan after a 2-yard punt return early in the second quarter... Vs. Chicago (Jan. 2): Matched his career high with two special teams tackles, including a key stop of WR Devin Hester following a 19-yard punt return in the second guarter. Helped keep the Pro Bowler in check for the majority of the contest as the unit downed four punts inside the 20 and Masthay posted a 36.6-yard net average.

2009: Served as long snapper in every game for the second straight season, including the Wild Card playoff game at Ari-

zona (Jan. 10)...Posted two tackles on special teams, equaling his total from 2008...At Minnesota (Oct. 5): Recorded a tackle on special teams, bringing down WR Jaymar Johnson on a punt return...At Pittsburgh (Dec. 20): Registered a stop on special teams, putting a big hit on Logan for a 2-yard loss on a third-quarter punt.

2008: Handled snapping duties in all 16 games, and recorded two tackles and a fumble recovery on special teams...At Tennessee (Nov. 2): Registered first career special teams tackle when he brought down CB Chris Carr at the Tennessee 28 on Derrick Frost's 55-yard punt early in the fourth quarter...Vs. Houston (Dec. 7): Recovered first career fumble when he jumped on WR Jacoby Jones' muffed catch at the Green Bay 49 on fourth-quarter punt, setting up the offense for a TD drive that tied the game at 21...At Chicago (Dec. 22): Snapped the ball to QB Matt Flynn on a fake punt in second quarter on fourth-and-2 that Flynn took 6 yards for the first down.

COLLEGE: A four-year letterwinner at the University of Arkansas, he appeared in 49 games while snapping for all punts each of his four seasons and for all kick placements his final three years...Tallied seven special teams tackles in his career, at least one in each of his four seasons...Majored in kinesiology with an emphasis in teaching.

PERSONAL: Given name Brett Goode...Last name is pronounced GEWD...Born in Pampa, Texas...Single...High school: Attended Northside High School in Fort Smith, Ark., lettering as both a long snapper and a center on the offensive line...Also lettered in baseball...Community involvement: Hosted the "Deep Snap Open" in Fort Smith, Ark., in March 2013, a charity golf tournament to benefit Special Olympics and CASA (Court Appointed Special Advocates)...Joined teammates in visiting a fifth-grade class at local elementary school to congratulate students for raising \$2,000 for the Bay Area Humane Society... Has helped coach youth at the Junior Power Pack Football Clinic and the Packers summer youth football camps, participated in the Donald Driver Celebrity Softball Game, rung bells for The Salvation Army at the holidays and attended a students vs. teachers basketball game to benefit the YMCA Strong Kids campaign... Hobbies/interests: Is a scratch golfer and enjoys fishing, cooking, playing guitar and playing craps...Attended the Kentucky Derby for the first time in May 2012...Also enjoys listening to country music, naming Cross Canadian Ragweed, Stoney LaRue and Wade Bowen as his favorite acts...Residence: Split between Fort Smith, Ark., and Green Bay.

Brett Goode's Pro Games Played/Started

	Team GP Green Bay. 16 Male Strike years. 16		■ 2007 ■ 2008	Waived by Jaguars, June 19Signed by Green Bay Packers, Sept. 1.
NFL to	tals (five years)	0	■ 2011	

Additional statistics: Special teams tackles — 2 in 2008, 2 in 2009, 5 in 2010, 1 in '10 playoffs, 1 in 2011, 1 in 2012; NFL total: 11. Recovered fumble on special teams vs. Houston, 12/7/08.

NFL debut: vs. Minnesota, 9/8/08

TITLETOWN: GREEN BAY, WIS.

Jack Yuenger first dubbed Green Bay "Titletown" after the team's 1961 NFL championship, a 37-0 triumph over the New York Giants. Yuenger, *Green Bay Press-Gazette* advertising manager, printed the city's new nickname on celebratory signs for fan distribution. The '61 title, the Packers' sixth of an NFL-record 13 world championships — and first under Vince Lombardi — was earned in Green Bay, the first championship game ever played in the city.

GREEN



ALEX GREEN

RUNNING BACK - HAWAII

Third NFL Season Third Packers Season

Ht: 6-0 Wt: 225 • Born: June 23, 1988 • NFL Games Played/Started: 16/4 • Acquired: D3-11

PRO HIGHLIGHTS:

- ➤ In 2012, led the team in rushing with 464 yards on 135 carries (3.4 avg.). Appeared in 12 games with a career-high four starts.
- ➤ Paced Green Bay's running backs with 18 receptions for 125 yards (6.9 avg.) in 2012.
- ➤ Played in four contests as a rookie in 2011, primarily on special teams but also as the No. 3 running back, before seeing his debut season cut short by a knee injury sustained at Minnesota in Week 7.
- > Carried the ball three times for 11 yards (3.7 avg.) and caught a 6-yard pass as a rookie.
- > Posted an 8-yard run on his first attempt as a pro vs. Denver in Week 4.
- ➤ Was the eighth running back selected in the 2011 NFL Draft and was the first player in Packers history to be drafted out of the University of Hawaii.

2012 SEASON: Made a return from the significant knee injury he sustained as a rookie and appeared in 12 games with four starts...Assumed a prominent role in the backfield after veteran RB Cedric Benson sustained a season-ending foot injury in Week 5...Went on to lead the team in rushing with 464 yards on 135 attempts (3.4 avg.)...Also led the running backs with 18 catches for 125 yards (6.9 avg.)...Dressed but did not play in three contests (Weeks 1, 3, 17) and was sidelined due to a concussion in Week 16 vs. Tennessee...Also dressed but did not play in the NFC Wild Card contest vs. Minnesota (Jan. 5) and was inactive (knee) for the NFC Divisional game at San Francisco (Jan. 12)... Vs. Chicago (Sept. 13): Made his season debut, his first regular-season action since Week 7 of 2011, and carried the ball twice for 2 yards (1.0 avg.)... At Indianapolis (Oct. 7): Saw extended action after Benson suffered a foot injury in the second quarter. Finished with 63 yards on 10 carries (6.3 avg.), highlighted by his career-long 41-yard run that set up a go-ahead TD in the fourth guarter. The run down to the Indianapolis 8-yard line set up a TD pass from QB Aaron Rodgers to WR James Jones on the next play to give Green Bay a 27-22 lead with 4:34 remaining. The run was the longest by a Packer since RB Ryan Grant's 80-yarder vs. Oakland on Dec. 11, 2011... At Houston (Oct. 14): Made the first start of his NFL career and posted 65 yards rushing on 22 carries (3.0 avg.). Added one catch for 8 yards. Made an

AT A GLANCE ...

- Played in 12 contests in 2012 and led the team with 464 rushing yards on 135 carries (3.4 avg.)
- 20
- Appeared in four games as a rookie in 2011 before sustaining a season-ending knee injury blocking on a kickoff return at Minnesota in Week 7.
- Rushed for 1,199 yards and 18 TDs as a senior at Hawaii in 2010, ranking second in school history for rushing yards in a single season and tying the single-season school mark for rushing TDs.
- His average of 8.2 yards per carry in 2010 ranked No. 1 in NCAA Division I-A among players with 100 or more carries.
- Broke a 60-year-old single-game school record with 327 rushing yards at New Mexico State in 2010, surpassed in WAC history by only TCU's LaDainian Tomlinson (406) and San Diego State's Marshall Faulk (386).
- Attended the same junior college, Butte College in Oroville, Calif., as QB Aaron Rodgers.
- Became the first player in Packers history drafted from the University of Hawaii.

excellent blitz pickup on LB Bradie James in the fourth quarter that helped allow Rodgers time to find TE Tom Crabtree for a 48-yard TD pass...At St. Louis (Oct. 21): Managed only 35 rushing yards on 20 carries (1.8 avg.) but caught a careerhigh four passes for 29 yards (7.3 avg.)... Vs. Jacksonville (Oct. 28): Started for the third straight week and rushed for 54 yards on 22 carries (2.5 avg.). Matched his career high with four catches for 28 yards (7.0 avg)...Vs. Arizona (Nov. 4): Registered 53 yards on 11 carries (4.8 avg.), contributing to the team's 176-yard rushing total that was its best since Oct. 25, 2009, at Cleveland (202 yards). Also caught two passes for 25 yards, including a season-long 19-yarder... Vs. Minnesota (Dec. 2): Carried 12 times for 58 yards (4.8 avg.) and added one reception for 12 yards...Vs. Detroit (Dec. 9): Posted a career-high 69 rushing yards on 13 attempts (5.3 avg.)... Vs. Tennessee (Dec. 23): Missed the week of practice due to a concussion sustained in the second half of the Week 15 contest at Chicago and was a gameday inactive.

LATE-SEASON HOME SUCCESS

Lambeau Field has proven to be a difficult place to play once the weather turns and last season was no different as the Packers went 3-0 at home during the final month of the regular season. The performance marked the fifth time in the past six years the Packers went undefeated at home in December/January. Head Coach Mike McCarthy has continued the tradition of late-season success in Green Bay, compiling a 16-2 home record and a 23-10 mark overall in December and January in the regular season.

• Since 2000, Green Bay owns the league's second-best regular-season record Dec. 1 and later:

Club	<u>w</u>	<u>L</u>	I	Pct
New England	51	10	0	.836
Green Bay	45	17	0	.726
Pittsburgh	45	18	0	.714
Philadelphia	40	21	0	.656
Indianapolis	41	22	0	651

2011: Appeared in four games as a rookie before he sustained a season-ending knee injury in Week 7 at Minnesota... Was starting to see his role increase on offense before he suffered the injury...Listed as a gameday inactive at Carolina (Sept. 18) and vs. Chicago (Sept. 25) after suffering an Achilles injury in practice on Sept. 16...Also inactive vs. St. Louis (Oct. 16)... Vs. New Orleans (Sept. 8): Saw action in his first pro contest, mostly on special teams. Made a good block on Randall Cobb's NFL-record-tving 108-vard kickoff return for a TD, walling off S Isa Abdul-Quddus just long enough to allow Cobb a lane to run through at the beginning of the return...Vs. Denver (Oct. 2): Returned to the lineup and served as the No. 2 RB with Grant sidelined due to a kidney injury. Saw his first action from scrimmage late in the fourth quarter. Carried three times for 11 yards (3.7 avg.), ripping off an 8-yard run through the left side on his first pro carry...At Atlanta (Oct. 9): Registered his first catch as a pro, a 6-yard pickup to convert a key third-and-2 late in the first half...At Minnesota (Oct. 23): Suffered a knee injury while blocking on the Packers' first kickoff return in the first quarter and did not return. Was placed on season-ending injured reserve on Oct. 31...2011 Draft: Selected by the Packers in the third round with the 96th overall pick, the eighth running back taken. Became the first player drafted by the Packers from the University of Hawaii and the highest running back drafted in school history.

COLLEGE: Played in 27 contests with 14 starts during his two seasons at Hawaii, serving as a backup as a junior before becoming the featured runner as a senior...Rushed for 1,652 yards and 20 TDs on 232 carries (7.1 avg.) at Hawaii along with 38 receptions for 461 yards (12.1 avg.) and two TDs... Spent his first two seasons at Butte College in Oroville, Calif., the same junior college that produced QB Aaron Rodgers... Majored in sociology...Senior season (2010): A secondteam All-WAC selection, started all 14 games and led the team with 1.199 vards and 18 TDs on 146 carries (8.2 avg.)... Yardage total ranks second in school history for a single season behind Travis Sims (1992) and rushing TD total tied school mark held by Jamal Farmer (1989)...Led the nation (min. 100 attempts) with an average of 8.2 yards per carry...Added 27 receptions for 363 yards (13.4 avg.) and one TD...His 1,562 all-purpose yards ranked sixth in school history...Topped 100 yards from scrimmage in seven contests...Broke Pete Wil-

son's 60-year-old school record with 327 yards rushing on 19 carries (17.2 avg.), with three TDs at New Mexico State (Nov. 27)...The 327 yards tied for third in WAC history with Chance Kretschmer of Nevada (vs. Texas-El Paso in 2001), behind LaDainian Tomlinson of Texas Christian (406 vs. Texas-El Paso in 1999) and Marshall Faulk of San Diego State (386 vs. Pacific in 1991)...Junior season (2009): Played in all 13 games as a reserve tailback and ranked second on the team with 453 yards and two TDs on 86 carries (5.3 avg.)... Also had 11 receptions for 98 yards (8.9 avg.) with one TD and returned one kickoff for 17 yards...Carried 10 times for a season-high 110 yards (11.0 avg.) vs. Utah State (Nov. 7)... Sophomore season (2008): At Butte, led the team with 1,037 yards rushing and 14 TDs on 223 carries (4.7 avg.) in the regular season as the school posted a perfect 12-0 record, claiming the junior college national championship...Also had eight receptions for 149 yards (18.6 avg.) and two TDs...Was named All-NorCal Conference and all-region...In national title game vs. Mt. San Antonio, rushed for 119 yards on 27 carries (4.4 avg.) to earn game MVP honors...Freshman season (2007): Was Butte's second-leading rusher with 519 yards and three TDs on 105 carries (5.0 avg.).

PERSONAL: Given name Alexander Denell Green...Nicknamed "AG"...Born in Portland, Ore. ...Single...Has a 5-yearold daughter, Harlym, and a 3-year-old son, Kingston...Had never seen an NFL game in person prior to joining Green Bay... High school: At Benson Polytechnic High School in Portland, Ore., rushed for 1,134 yards and 14 TDs as a senior, earning first-team all-league honors and setting a single-game school record with 197 yards on 15 carries (13.1 avg.)... Named MVP of the Les Schwab Bowl, Oregon's high school all-star game, with 85 yards rushing...Earned three letters in football and also lettered three times in track, competing in the 100 and 200 meters and the 4x100 relay... Community involvement: In May 2013, traveled the state as a member of the Packers' annual Tailgate Tour...Rang the bell and signed autographs for The Salvation Army during the holidays... Hobbies/interests: Eniovs plaving video games, naming "Madden" as his favorite...Lists Barry Sanders as his favorite athlete, The Fresh Prince of Bel-Air as his favorite TV show, Lil Wayne as his favorite recording artist and Ali and Paid In Full as his favorite movies...Residence: Los Angeles.

ALEX GREEN'S PRO STATISTICS

				nu	JULIAN	a			n L		vG.		
Year	Team GP	GS	Att	Yds	Avg	Lg	TD	No	Yds	Avg	Lg	TD	
2011	Green Bay4	0	3	11	3.7	8	0	1	6	6.0	6	0	
2012	Green Bay12	4	135	464	3.4	41	0	18	125	6.9	19	0	
NFL t	otals (two years) 16	4	138	475	3.4	41	0	19	131	6.9	19	0	
										~=			

BLICHING

PLAYOFFS RUSHING RECEIVING GP TD GS Att Avg No Yds Avg Lg TD Year Team Yds Lg Green Bay..........0 0 0 0 0.0 0.0

On injured reserve for Packers' game during 2011 playoffs

Additional statistics: Fumbles-Lost — 1-0 in 2012.

NFL debut: vs. New Orleans, 9/8/11 First NFL start: at Houston, 10/14/12

CAREER TRANSACTIONS

■ 2011 Selected by Green Bay Packers in third round (96th overall) of '11 NFL Draft, April 30...Signed first contract, July 30...Placed on injured reserve (knee), Oct. 31.

GREEN'S SINGLE-GAME CAREER HIGHS

RECEIVING

Rushing Attempts 22, at Hou. (10/14/12) and vs. Jax. (10/28/12) Yards 69, vs. Det. (12/9/12) Long 41, at Ind. (10/7/12)

Receiving Recentions

Receptions	4,
at StL (10/21/12)	and vs. Jax. (10/28/12)
Yards	29, at StL (10/21/12)
Long	19, vs. Ari. (11/4/12)

Total Offense 82, vs. Jax. (10/28/12)

ALEX GREEN GAME-BY-GAME

2011.	GR	EEN	BAY
-------	----	-----	-----

					—Е	RUSHIN	IG—		—RECEIVING—					Total	
Date		Opponent	GP/GS	No	Yds	Avg	<u>Lg</u>	TD	No	Yds	Avg	Lg	TD	Offense	
09/08		NO-W	1/0	0	0	0.0	0	0	0	0	0.0	0	0	0	
09/18	at	Car-W		(i	nactive	— Achi	lles)								
09/25	at	Chi-W		(i	nactive	— Achi	lles)								
10/02		Den-W	1/0	3	11	3.7	8	0	0	0	0.0	0	0	11	
10/09	at	Atl-W	1/0	0	0	0.0	0	0	1	6	6.0	6	0	6	
10/16		StL-W		(i	nactive)									
10/23	at	Min-W	1/0	0	0	0.0	0	0	0	0	0.0	0	0	0	
11/06	at	SD-W		(i	njured	reserve -	— knee)								
11/14		Min-W		(i	njured	reserve -	— knee)								
11/20		TB-W		(i	njured	reserve -	— knee)								
11/24		Det-W		(i	njured	reserve -	— knee)								
12/04	at	NYG-W		(i	njured	reserve -	— knee)	1							
12/11		Oak-W		(i	njured	reserve -	— knee)								
12/18	at	KC-L		(i	njured	reserve -	— knee)								
12/25		Chi-W		(i	njured	reserve -	— knee)								
01/01		Det-W		(i	njured	reserve -	- knee)								
'11 TO	TAL	.S	4/0	3	11	3.7	8	0	1	6	6.0	6	0	17	
01/15		NYG-L1		(i	njured	reserve -	— knee)								

2012. GREEN BAY

2012,	G	KEEIN DI	4 T													
					—Е	RUSHII	NG—				—RE	CEIVI	NG—		Total	
Date		Opponent	GP/GS	No	Yds	Avg	Lg	TD		No	Yds	Avg	Lq	TD	Offense	
09/09		SF-L		(0	lid not	play)	-					-	-			
09/13		Chi-W	1/0	2`	2	1.0	2	0		0	0	0.0	0	0	2	
09/24	at	Sea-L		(0	lid not	play)										
09/30		NO-W	1/0	0`	0	0.0	0	0		0	0	0.0	0	0	0	
10/07	at	Ind-L	1/0	10	63	6.3	41	0		0	0	0.0	0	0	63	_
10/14	at	Hou-W	1/1	22	65	3.0	10	0		1	8	8.0	8	0	73	
10/21	at	StL-W	1/1	20	35	1.8	15	0		4	29	7.3	13	0	64	
10/28		Jax-W	1/1	22	54	2.5	7	0		4	28	7.0	12	0	82	
11/04		Ari-W		11	53	4.8	21	0		2	25	12.5	19	0	78	_
11/18	at	Det-W	1/0	0	0	0	0	0		0	0	0.0	0	0	0	
11/25	at	NYG-L	1/0	10	30	3.0	8	0		3	20	6.7	15	0	50	
12/02		Min-W	1/1	12	58	4.8	11	0		1	12	12.0	12	0	70	
12/09		Det-W		13	69	5.3	12	0	T	1	-3	-3.0	-3	0	66	_
12/16	at	Chi-W	1/0	13	35	2.7	8	0		2	6	3.0	7	0	41	
12/23		Ten-W		(ii	nactive	— con	cussion)								
12/30	at	Min-L		Ìα	lid not	plav)		,								
'12 TO	TAL	S	12/4	135	464	3.4	41	0		18	125	6.9	19	0	589	
01/05		Min-W ₁		(0	lid not	play)										_
01/12	at	SF-L ²		(i	nactive	— kne	e)									
PLAY	OFF	S		-	-	-	-	-	Т	-	-	-	-	-	-	

¹NFC Wild Card Playoff; ²NFC Divisional Playoff

NFC Divisional Playoff

RECENT STUDY SHOWS PACKERS' ECONOMIC IMPACT ON THE COMMUNITY

As the only franchise in professional sports to be owned and sustained by its fans, most people know how much the community has meant and continues to mean to the Green Bay Packers. But one question has gone long unanswered: "What do the Packers mean to the community?" To answer that very question from a quantifiable and tangible economic standpoint, the Green Bay/Brown County Professional Football Stadium District commissioned what is regarded as the most comprehensive economic impact study of the last 10 years on the subject when it contracted the firm AECOM Economics in 2009. Below are some of the findings and highlights of the report:

-Found the total economic impact of the Packers and the renovated Lambeau Field on the community to be an estimated \$281.5 million in 2009. That total included the existence of 2,560 jobs and more than \$124 million in earnings.

-The Packers' 10 home exhibition and regular-season games in 2009 had a \$123.3 million impact on Brown County. For each game, the team generates approximately \$12.3 million in economic impact to the community.

-When including the days visitors are in Green Bay to attend summer's training camp, the impact increases by another \$7.4 million.

-Showed that in 2009, the total economic impact attributed to spending by the Packers and Lambeau Field was \$141 million, including the creation of 760 jobs and the generation of \$80.6 million in wages.

-The fiscal impact of taxes to local and state governments courtesy of both training camp and Packers games was an estimated \$8.7 million.

This year, the New South End will open, which includes the addition of approximately 7,000 new seats. The project employed 1,600 workers over the past two years and generated more than \$70 million in wages. The anticipated additional spending impact of the added seating is expected to be approximately \$11 million each year. In addition to the newly added seats, the Packers announced in January the second phase of the Lambeau Field renovations, which will bring significant changes to the Atrium. Included in the project are new homes for the Pro Shop, restaurant and the Packers Hall of Fame, among other changes. The second phase, to be completed by June 2015, is expected to employ approximately 1,500 workers and provide more than \$60 million in wages.



GRAHAMHARRELL

QUARTERBACK - TEXAS TECH

Second NFL Season Second Packers Season

Ht: 6-2 Wt: 215 • Born: May 22, 1985 • NFL Games Played/Started: 4/0 • Acquired: FA-10

PRO HIGHLIGHTS:

- Saw the first playing time of his pro career in 2012, appearing in four regular-season contests and completing 2 of 4 passes for 20 yards.
- ➤ Posted a combined 75.3 passer rating during the preseason from 2010-12, completing 94 of 166 passes (56.6 percent) for 937 yards and five TDs with three INTs.
- > Spent time on both the active roster and the practice squad of the Packers in 2010-11 after originally signing with the club in May 2010.
- ➤ Was on the 53-man roster for four contests in 2011 as well as three regular-season games and all four postseason contests in 2010.
- ➤ Spent the 2009 campaign with the Saskatchewan Roughriders of the Canadian Football League, but was on the injured list for the entire season.
- ➤ Participated in the Cleveland Browns' rookie minicamp on a tryout basis in both 2009 and 2010.

2012 SEASON: Saw the first regular-season action of his pro career, appearing in four games...Dressed but did not play in the other 12 contests and both playoff games...Completed 2 of 4 passes for 20 yards on the season...Posted a perfect 158.3 passer rating in the preseason finale vs. Kansas City (Aug. 30), connecting on 13 of 15 passes (86.7 percent) for 223 yards and two TDs...Vs. New Orleans (Sept. 30): Made his NFL regular-season debut in the third quarter when QB Aaron Rodgers was forced to briefly leave the game after being poked in the eye. Inherited a first-and-goal at the New Orleans 2, but on his first snap, got stepped on by C Jeff Saturday while retreating to hand the ball off to RB Cedric Benson. Tried to complete the exchange, but fumbled and surrendered possession to the Saints... At Houston (Oct. 14): Came on in relief of Rodgers late in the game with the Packers leading, 42-24. Handed off seven times and did not attempt a pass...At N.Y. Giants (Nov. 25): Entered the game in place of Rodgers for the final drive of the fourth quarter with Green Bay trailing by 28 points. Attempted the first two passes of his career, completing one to FB John Kuhn for an 11-yard gain...Vs. Tennessee (Dec. 23): Entered the game early in the fourth quarter with the Packers holding a 41-0 advantage. Guided three true possessions, two of which culminated with TD runs by RB Ryan Grant. Completed a 9-yard pass to WR James Jones.

2011: Spent the first 12 games on the team's practice squad before being signed to the active roster on Dec. 7... Was a gameday inactive for three weeks before dressing for the regular-season finale vs. Detroit...Was inactive for the team's divisional playoff contest vs. the N.Y. Giants...Posted a 75.7 passer rating during the preseason, completing 33 of 57 passes (57.9 percent) for 287 yards and two TDs with one INT...Was released in the final roster cutdown for the second straight season on Sept. 3, but was re-signed to the practice squad the next day...Vs. Detroit (Jan. 1): Was active on gameday for the first time on the season, serving as the backup to Matt Flynn, but did not appear in the contest.

AT A GLANCE ...

- Saw the first playing time of his pro career in 2012, appearing in four regular-season contests and completing 2 of 4 passes for 20 yards.
- Spent a combined seven games on the Packers' active roster in 2010-11, but did not see any action.
- Originally signed with Green Bay in May 2010 and spent the majority of the 2010 and 2011 seasons on the Packers' practice squad.
- Was with the Saskatchewan Roughriders of the Canadian Football League in 2009, but spent the entire season on the injured list.
- At the end of his collegiate career, ranked first in NCAA history with 134 passing TDs and 1,403 completions, and his 15,793 career passing yards ranked No. 2 behind only Hawaii's Timmy Chang (17,072, 2000-04).
- Was the first QB in NCAA history to record two 5,000-yard passing seasons.
- Named the Gatorade Texas Player of the Year at Ennis (Texas) High School, where he played for his father, Sam.

2010: Signed by Green Bay as a free agent on May 20... Completed 16 of 31 passes (51.6 percent) for 166 yards and a 67.4 passer rating during the preseason...Released in the final roster reduction on Sept. 4, but was signed to the practice squad the next day, where he spent the opening 13 games... Was signed to the active roster on Dec. 18, the day before Green Bay played at New England with Rodgers sidelined with a concussion...Was the backup to Flynn against the Patriots but did not play...Served as the third QB (inactive) for the final two regular-season games and all four postseason contests... Was released by Saskatchewan on April 22 after spending the entire '09 season with the club on the injured list...Participated in the Cleveland Browns' rookie minicamp on a tryout basis for the second straight year.

COLLEGE: Finished college career atop the NCAA record books in several passing categories...Ranked first in NCAA history with 134 passing TDs and 1,403 completions, and his 15,793 career passing yards ranked second only to Hawaii's Timmy Chang (17,072, 2000-04)...Posted 20 games with 400-plus passing yards, which is tied for the NCAA record with Hawaii's Colt Brennan (2005-07), and his 39 straight games with 200-plus passing yards are also a collegiate record...Was the first QB in NCAA history to have two 5,000-yard seasons...His average of 351.0 passing yards per game ranks third in NCAA annals...Played in 45 games with 39 starts for the Red Raiders, starting 39 straight to finish his career...Earned his degree in history...Named Academic All-Big 12 as a junior... Senior season (2008): Named the AT&T All-America Player of the Year and also was an AFCA first-team All-American, the first Tech QB to earn All-America status on any team since Jerry Kirkpatrick in 1953...Named Co-National Player of the Year by Sporting News and received the Johnny Unitas Golden Arm award, given annually to the nation's top senior QB...Finished fourth in the voting for the Heisman Trophy...Named AT&T's All-America Player of the Week four times on the season, the most of any player in college football...Led the nation with 5,111 passing yards on 442-of-626 passing (70.6 percent)...Threw 45 TD passes

AISC.

with just nine INTs, and led the nation with an average of 393.1 passing yards per game...Led Tech to a Cotton Bowl appearance and an 11-2 record, only the third 11-win season in school history...Junior season (2007): Earned secondteam All-Big 12 honors when he threw for 5,705 yards, second most in NCAA history behind only Tech's B.J. Symons (5,833 in 2003)...Posted 11 games with 400-plus passing yards, a single-season NCAA record...Named the Sammy Baugh Trophy winner by the Touchdown Club of Columbus...Completed a Big 12 single-season record 512 passes on 713 attempts (71.8 percent), with 48 TDs and just 14 INTs...Threw for a career-high 646 yards on 46-of-67 passing at Oklahoma State (Sept. 22)...Posted 407 yards passing and three TDs on his way to earning Gator Bowl MVP honors in win over Virginia (Jan. 1)... Sophomore season (2006): Took over as the starter and threw for 4,555 yards and 38 TDs, the third-best season by a sophomore QB in NCAA history at that time... Led the nation in completions with 412 and ranked second in passing yards...Posted nine 300-yard games...Earned Insight Bowl MVP honors in Tech's 44-41 OT win over Minnesota (Dec. 29) after throwing for 445 yards and two TDs in a game in which the Red Raiders trailed 38-7 midway through the third quarter... Redshirt freshman season (2005): Played in six games, completing 37 of 55 passes (67.2 percent) for 422 yards and three TDs.

PERSONAL: Given name Graham Stanton Harrell...Last name is pronounced HAIR-uhl...Born in Brownwood, Texas... Married, wife's name is Brittney...Younger brother, Clark, played QB at Abilene Christian University...Along with his father. Sam. was inducted into the Texas High School Football Hall of Fame in May 2013... High school: Was a two-time all-state selection and three-time all-district honoree at Ennis (Texas) High School, where he played for his father, Sam... Named the Gatorade Texas Player of the Year and named the Offensive Athlete of the Year by the Dallas Morning News... Garnered Class 4A Offensive Player of the Year honors from The Associated Press as a junior and senior...Passed for 4,825 yards and 67 TDs as a senior, leading Ennis to an undefeated regular season and an average of 53.8 points per game...Threw for 3,411 yards and 46 TDs as a junior...Calls winning a state championship with his dad as a sophomore his most memorable sports achievement...Closed out his career as the state's all-time leading passer with 12,532 yards and 167 TDs...Also lettered in basketball and track...Community involvement: Participated in the Green Bay Packers Golf Invitational in Kohler, Wis. ... Visited children's hospitals during his time at Tech... Hobbies/interests: Is an avid WWE fan...Lists favorite athletes as Joe Montana and Roger Federer...Names Cold Case as his favorite television show. Gladiator as his favorite movie and Lone Survivor and The Alchemist as his favorite books...Residence: Ennis, Texas.

GRAHAM HARRELL'S PRO STATISTICS

PASSING				Yds/			Yds	
Year Team 2012 Green Bay		<u>Cmp</u> 2	<u>Yds</u> 20					Rating 64.6

RUSHING

 Year
 Team
 Att
 Yds
 Avg
 Lg
 TD

 2012
 Green Bay
 4
 -3
 -0.8
 0
 0

Additional statistics: Fumbles-Lost — 1-1 in 2012.

NFL debut: vs. New Orleans, 9/30/12

CAREER TRANSACTIONS

2010 Signed by Green Bay Packers as free agent, May 20... Waived by Packers, Sept. 4....Signed by Packers to practice squad, Sept. 6...Signed by Packers to active roster, Dec. 18.

HARRELL'S SINGLE-GAME CAREER HIGHS

<u>Passing</u>

■ 2011 Waived by Packers, Sept. 3...Signed by Packers to practice squad, Sept. 5...Signed by Packers to active roster, Dec. 7.

GRAHAM HARRELL GAME-BY-GAME

2012,	G	REEN BA	ΑΥ											
					_	-PASSING-	-					-RUS	HING-	-
Date		Opponent	GP/GS	Att C	mp	Yds Pct	TD	INT	LG	SK	Rtg	Att	Yds	TD
09/09		SF-L				(did not	play)							
09/13		Chi-W				(did not	play)							
09/24	at	Sea-L				(did not	play)							
09/30		NO-W	1/0	0	0	0.0	0	0	0	0		1	0	0
10/07	at	Ind-L				(did not	play)							
10/14	at	Hou-W	1/0	0	0	0.0	0	0	0	0		0	0	0
10/21	at	StL-W				(did not	play)							
10/28		Jax-W				(did not	play)							
11/04		Ari-W				(did not	play)							
11/18	at	Det-W				(did not	play)							
11/25	at	NYG-L	1/0	2	1	11 50.0	0	0	11	0	66.7	0	0	0
12/02		Min-W				(did not	play)							
12/09	at	Det-W				(did not	play)							
12/16	at	Chi-W				(did not	play)							
12/23		Ten-W	1/0	2	1	9 50.0	0	0	9	0	62.5	3	-3	0
12/30	at	Min-L				(did not	play)							
'12 TO	TAI	_S	4/0	4	2	20 50.0	0	0	11	0	64.6	4	-3	0
01/05		Min-W1				(did not	play)							
01/12	at	SF-L ²				(did not	play)							
PLAYO	DFF	S	-	-	-		-	-	-	-	-	-	-	-



DUJUAN HARRIS

RUNNING BACK - TROY

First NFL Season First Packers Season

Ht: 5-8 Wt: 203 • Born: September 3, 1988 • NFL Games Played/Started: 9/2 • Acquired: FA-12

PRO HIGHLIGHTS:

- ➤ Played in the final four regular-season games and both playoff contests for Green Bay after originally joining the team as a member of the practice squad on Oct. 24.
- > Rushed for 157 yards and two TDs on 34 carries (4.6 avg.) and added two catches for 17 yards (8.5 avg.) during the regular season
- ➤ Added 100 rushing yards and two TDs on 28 carries (3.6 avg.), along with seven receptions for 64 yards (9.1 avg.), in two postseason games.
- > Tied a franchise record by posting a rushing TD in two consecutive postseason games.
- ➤ Was signed to Green Bay's practice squad on Oct. 24, where he spent three games before being signed to the active roster on Dec. 1.
- ➤ Appeared in five games for Jacksonville as a rookie in 2011 after spending the opening 11 contests on the Jaguars' practice squad.
- > Rushed nine times for 42 yards (4.7 avg.), caught one pass for 4 yards and returned 14 kickoffs for 308 yards (22.0 avg.) for the Jaguars in 2011.
- ➤ Was waived by Jacksonville on Aug. 25, 2012, and then was claimed off waivers by Pittsburgh on Aug. 27. Was waived by the Steelers on Sept. 1 and remained unsigned until joining the Packers.
- ➤ Entered the NFL with Jacksonville as a non-drafted free agent on July 28, 2011.

2012 SEASON: Played in four games with two starts in the regular season and opened both postseason contests after originally being signed to the team's practice squad on Oct. 24...Rushed for 157 yards and two TDs on 34 carries (4.6 avg.) and added two catches for 17 yards (8.5 avg.) during the regular season...Led the team with 100 yards and two TDs on 28 carries (3.6 avg.) in the postseason along with seven catches for 64 yards (9.1 avg.)...Spent three games on Green Bay's practice squad before being signed to the active roster on Dec. 1... Was waived by the Jaguars on Aug. 25 and was claimed off waivers by Pittsburgh on Aug. 27...Was waived by the Steelers on Sept. 1... Vs. Minnesota (Dec. 2): Dressed but did not play in his first game on the 53-man roster... Vs. Detroit (Dec. 9): Earned his first career start in his Green Bay debut and rushed for 31 yards and a TD on seven carries (4.4 avg.). Took a handoff from QB Aaron Rodgers on the offense's opening play of the game and slashed off of right tackle for a 14-yard gain. Capped a seven-play drive with a 14-yard scoring run off of right guard, where he burst through a large hole to score the first TD of his career and give Green Bay a 24-17 lead early in the fourth quarter... At Chicago (Dec. 16): Carried five times for 27 yards (5.4 avg.), opening the second half with a season-long 21-yard run that kick-started a 13-play, 79-yard TD drive to extend the Packers' lead to 21-7... Vs. Tennessee (Dec. 23): Enjoyed increased playing time as one of just two active RBs. Got the start and posted 29 yards and a TD on eight carries (3.6 avg.)... At Minnesota (Dec. 30): Recorded career highs with 70 yards on 14 attempts (5.0)

AT A GLANCE ...

- Played in the final four regular-season games and both playoff contests for Green Bay in 2012 after originally joining the team as a member of the practice squad on Oct. 24.
- 25
- In six games in 2012 (including playoffs), rushed for 257 yards and four TDs on 62 carries (4.1 avg.) with nine receptions for 81 yards (9.0 avg.).
- Posted rushing TDs in both of Green Bay's playoff games, tying a franchise record for most consecutive postseason games with a rushing TD.
- Appeared in five games for Jacksonville as a rookie in 2011 after spending the opening 11 contests on the Jaguars' practice squad.
- Finished his career at Troy University ranked No. 3 in school history with 2,635 rushing yards.

avg.), with all of his carries coming in the final three quarters. Also made his first reception as a Packer, finishing with two grabs for 17 yards (8.5 avg.)... Vs. Minnesota (NFC Wild Card, Jan. 5): Started in his playoff debut and rushed for 47 yards and a TD on 17 carries (2.8 avg.). Was especially effective as a receiver out of the backfield, making a game-high five catches for 53 yards (10.6 avg.). His five receptions were the most by a Green Bay RB in a postseason game since Ahman Green posted five vs. Seattle on Jan. 4, 2004...At San Francisco (NFC Divisional, Jan. 12): Once again got the start, finishing with 11 carries for 53 yards (4.8 avg.) and a TD. The score came late in the first quarter when he took a handoff toward RG but quickly darted to the left and surged forward, side-stepping a hit by S Donte Whitner on his way to the end zone for an 18-yard TD, his second in as many weeks. Tied a franchise playoff record by posting a rushing TD in two consecutive games. Also had two catches for 11 yards (5.5 avg.).

2011: Spent the first 11 games of the season on Jacksonville's practice squad before seeing action in the final five games at running back and as a kickoff returner... Was signed to the active roster on Nov. 30... Waived by Jaguars in the final roster cutdown on Sept. 4 before being signed to the practice squad the next day...Rushed nine times for 42 yards (4.7 avg.) and caught one pass for 4 yards...Returned 14 kickoffs for 308 yards (22.0 avg.)... Vs. San Diego (Dec. 5): Made his NFL debut and carried the ball twice for 2 yards (1.0 avg.)... Vs. Tampa Bay (Dec. 11): Posted a 24-yard run, the longest carry of his career...At Atlanta (Dec. 15): Set career highs for kickoff returns (six), kickoff return yards (143) and kickoff return average (23.8), highlighted by a career-long 35-yard return...At Tennessee (Dec. 24): Had two carries for 5 yards (2.5 avg.) and five kickoff returns for 97 yards (19.4 avg.)... Vs. Indianapolis (Jan. 1): Made his first career catch, a 4-yard grab from QB Blaine Gabbert in the fourth quarter. Added 12 rushing yards on three carries (4.0 avg.)...2011 NFL Draft: Signed by the Jaguars as a non-drafted free agent on July 28.

COLLEGE: A four-year letterwinner at Troy, he appeared in 50 career games with 28 starts...Finished his career with 2,635 yards and 27 TDs on 540 carries (4.9 avg.)...Finished

his career ranked No. 3 in rushing in school history...Also had 79 receptions for 553 yards (7.0 avg.) and five TDs...Added 14 kickoff returns for a 19.9-yard average...Majored in criminal justice...Senior season (2010): Played in 12 games with three starts and finished with 603 yards and six TDs on 97 carries (6.2 avg.)...Saved his best game of the season for his final collegiate contest, rushing for 105 yards and a score on 14 carries (7.5 avg.) in the R + L Carriers New Orleans Bowl against Ohio (Dec. 18)...Junior season (2009): Started all 13 contests and rushed for 583 yards and 10 TDs on 151 attempts (3.9 avg.)...Added 27 receptions for a career-best 242 yards (9.0 avg.) and two TDs...Scored two TDs and rushed for 112 yards in the GMAC Bowl vs. Central Michigan (Jan. 6)... Sophomore season (2008): Played in all 13 games with 12 starts and registered a career-high 1,077 yards and a career-best 11 TDs on 210 carries (5.1 avg.)...Ranked fourth in the Sun Belt Conference in rushing yards and became the fifth player in school history to record a 1.000-yard rushing season...Posted four 100-yard rushing games...Added a careerbest 36 receptions for 216 yards (6.0 avg.) and three TDs... Freshman season (2008): Saw action in 12 contests and rushed for 372 yards on 82 carries (4.5 avg.)...Added five receptions for 29 yards (5.8 avg.).

PERSONAL: Given name DuJuan LaTroy Harris...Nicknamed "Foxx" because he had red hair when he was born... Born in Brooksville, Fla. ...Single...Has a son, DuJuan II...Has eight siblings...When he signed with the Packers, was working as a car salesman in Jacksonville, Fla. ... High school: Rushed for more than 3,000 yards and 45 TDs during his career at Central High in Brooksville, Fla. ... Helped the school to a district championship as a senior and earned first-team allregion honors...Set county single-game records for rushing yards (363) and rushing TDs (five)...Also lettered in track and field and weightlifting...Qualified for state in the 183-pound class...Community involvement: Has visited schools in Brooksville and raised money for his middle school to buy football helmets...Hobbies/interests: Enjoys listening to music and collecting DVDs, with more than 400 in his collection...Names Barry Sanders as his favorite athlete and Tosh.O. Family Guy, Workaholics and Martin as his favorite TV shows... Lists The Great Gatsby as his favorite book and Gladiator as his favorite movie...Enjoys listening to Sam Cooke as well as other recording artists from Florida...Residence: Brooksville, Fla.

DuJuan Harris' Pro Statistics

			RUSHING						RE	CEIVIN	١G	
Year	Team GP	GS	Att	Yds	Avg	Lg	TD	No	Yds	Avg	<u>Lg</u>	TD
2011	Jacksonville 5	0	9	42	4.7	24	0	1	4	4.0	4	0
2012	Green Bay4	2	34	157	4.6	21	2	2	17	8.5	11	0
NFL t	otals (two years) 9	2	43	199	4.6	24	2	3	21	7.0	11	0

<u>Year</u> 2011	Team Jacksonville	<u>No</u> 14	<u>Yds</u> 308	Avg 22.0	<u>Lg</u> 35	TD 0	<u>No</u>	FC	<u>Yds</u> 0	Avg 0.0	<u>Lg</u> 0	TD 0
PLAY	OFFS			RU	ISHING	G	1		RE	CEIVI	NG	
Year	Team GF	GS	<u>Att</u>	Yds	Avg	Lg	TD	No	Yds	Avg	Lg	TD
2012	Green Bay	2	28	100	3.6	18t	2	7	64	9.1	16	0

KICKOFF RETURNS

NFL debut: vs. San Diego, 12/5/11 First NFL start: vs. Detroit, 12/9/12

First NFL touchdown: vs. Detroit, 12/9/12 (14-yard run)

CAREER TRANSACTIONS

2011 Signed by Jacksonville Jaguars as free agent, July 28... Waived by Jaguars, Sept. 4...Signed by Jaguars to practice squad, Sept. 5...Signed by Jaguars to active roster. Nov. 30.

■ 2012 Waived by Jaguars, Aug. 25...Claimed off waivers by Pittsburgh Steelers, Aug. 27...Waived by Steelers, Sept. 1...Signed by Green Bay Packers to practice squad, Oct. 24....Signed by Packers to active roster, Dec. 1.

HARRIS' SINGLE-GAME CAREER HIGHS

PUNT RETURNS

ì	<u>ıshing</u>		
	Attempts*	.14, at Min.	(12/30/12)
	Yards	.70, at Min.	(12/30/12
	Long	. 24, vs. TB	(12/11/11)
	Touchdowns*		1
	vs. Det. (12/9/12) a	and vs. Ten.	(12/23/12)

Receiving

Receptions*	.2, at Min. (12/30/12)
Yards*	17, at Min. (12/30/12)
Long*	11, at Min. (12/30/12)

Total Offense* 87, at Min. (12/30/12)

Kickoff Returns

Returns6,	at Atl.	(12/15/11)
Yards 143,	at Atl.	(12/15/11)
Long35,	at Atl.	(12/15/11)

- Posted 17 rushing attempts, one touchdown, five receptions, 53 receiving yards, long of 16 and 100 total yards in '12 playoffs vs. Minnesota, 1/5/13
- * Posted one touchdown in '12 playoffs vs. San Francisco, 1/12/13

DuJuan Harris Game-by-Game

_0,	•				—Б	RUSHIN	IG—		—RECEIVING—						Total		
Date		Opponent	GP/GS	No	Yds	Avg	Lq	TD		No	Yds	Avg	Lg	TD	Offense		
09/11		Ten-W		(p	ractice	squad)						_					
09/18	at	NYJ-L		(p	ractice	squad)											
09/25	at	Car-L		(p	ractice	squad)											
10/02		NO-L		(p	ractice	squad)											
10/09		Cin-L		(p	ractice	squad)											
10/16	at	Pit-L		(p	ractice	squad)											
10/24		Bal-W		(p	ractice	squad)											
10/30	at	Hou-L		(p	ractice	squad)											
11/13	at	Ind-W		(p	ractice	squad)											
11/20	at	Cle-L		(p	ractice	squad)											
11/27		Hou-L		(p	ractice	squad)											
12/05		SD-L	1/0	2	2	1.0	3	0		0	0	0.0	0	0	2		
12/11		TB-W	1/0	1	24	24.0	24	0		0	0	0.0	0	0	24		
12/15	at	Atl-L	1/0	1	-1	-1.0	-1	0		0	0	0.0	0	0	-1		
12/24	at	Ten-L	1/0	2	5	2.5	5	0		0	0	0.0	0	0	5		
01/01 Ind-W1/0 3 12 4.0 7								0		1	4	4.0	4	0	16		
'11 TC	TAI	_S	5/0	9	42	4.7	24	0		1	4	4.0	4	0	46		

2012, GREEN BAY

					—Е	RUSHIN	IG—		ĺ	—RI	CEIVI	NG—		Total
Date		Opponent	GP/GS	No	Yds	Avg	Lg	TD	No	Yds	Avg	Lg	TD	Offense
09/09		SF-L		(1	not with	team)								
09/13		Chi-W		(1	not with	team)								
09/24	at	Sea-L		(1	not with	team)								
09/30		NO-W		(1	not with	team)								
10/07	at	=			not with									
10/14	at	Hou-W		(1	not with	team)								
10/21	at	StL-W		(1	not with	team)								
10/28		Jax-W			oractice									
11/04		Ari-W		()	practice	squad)								
11/18	at	Det-W		(1	practice	squad)								
11/25	at	NYG-L		()	practice	squad)								
12/02		Min-W		(1	did not	play)								
12/09		Det-W	1/1	7	31	4.4	14t	1	0	0	0.0	0	0	31
12/16	at	Chi-W	1/0	5	27	5.4	21	0	0	0	0.0	0	0	27
12/23		Ten-W	1/1	8	29	3.6	10	1	0	0	0.0	0	0	29
12/30	at	Min-L	1/0	14	70	5.0	12	0	2	17	8.5	11	0	87
'12 TO	TAL	_S	4/2	34	157	4.6	21	2	2	17	8.5	11	0	174
01/05		Min-W ₁		17	47	2.8	9t	1	5	53	10.6	16	0	100
01/12	01/12 at SF-L ² 1/1					11 53 4.8			2	11	5.5	6	0	64
PLAYO	OFF	S	2/2	28	100	3.6	18t	2	7	64	9.1	16	0	164

¹NFC Wild Card Playoff; ²NFC Divisional Playoff

PACKERS VS. DEFENDING WORLD CHAMPIONS, 1921-2012

VS. SUPER BOWL CHAMPION (6	-14)	VS. NFL CH	HAMPION (14-31-1)				
10/01/72 Dallas Cowboys	W, 16-13	10/10/26	Chicago Cardinals	L, 13-7	11/09/47 at	Chicago Bears	L, 20-17
10/26/75 Pittsburgh	L, 16-13	10/31/26	at Chicago Cardinals	W, 3-0	10/10/48	Chicago Cardinals	L, 17-7
11/12/78 Dallas Cowboys	L, 42-14	11/24/27	at Frankford	W, 17-9	12/05/48 at	Chicago Cardinals	L, 42-7
11/02/80 at Pittsburgh	L, 22-20	10/07/28	N.Y. Giants	L, 6-0	10/12/52	L.A. Rams	L, 30-28
10/17/83 Washington	W, 48-47	11/18/28	at N.Y. Giants	W, 7-0	12/07/52 at	L.A. Rams	L, 45-27
09/22/86 Chicago Bears	L, 25-12	12/01/29	at Providence	W, 25-0	11/15/53	Detroit	L, 14-7
11/23/86 at Chicago Bears	L, 12-10	09/24/33	Chicago Bears	L, 14-7	11/26/53 at	Detroit	L, 34-15
12/19/87 at N.Y. Giants	L, 20-10	10/22/33	at Chicago Bears	L, 10-7	11/21/54	Detroit	L, 21-17
10/23/88 Washington	L, 20-17	09/23/34	Chicago Bears	L, 24-10	11/25/54 at	Detroit	L, 28-24
11/19/89 at San Francisco	W, 21-17	10/28/34	at Chicago Bears	L, 27-14	10/23/55 at	Cleveland Browns	L, 41-10
11/04/90 San Francisco	L, 24-20	09/29/35	N.Y. Giants	W, 16-7	11/04/56	Cleveland Browns	L, 24-7
10/03/93 at Dallas Cowboys	L, 36-14	10/18/36	Detroit	W, 20-18	11/03/57	N.Y. Giants	L, 31-17
11/24/94 at Dallas Cowboys	L, 42-31	11/29/36	at Detroit	W, 26-17	10/05/58	Detroit	T, 13-13
11/18/96 at Dallas Cowboys	L, 21-6	09/28/41	Chicago Bears	L, 25-17	11/27/58 at	Detroit	L, 24-14
10/17/99 at Denver	L, 31-10	11/02/41	at Chicago Bears	W, 16-14	10/25/59 at	Baltimore Colts	L, 38-21
10/14/01 Baltimore Ravens	W, 31-23	09/27/42	Chicago Bears	L, 44-28	11/15/59	Baltimore Colts	L, 28-24
10/13/02 at New England	W, 28-10	11/15/42	at Chicago Bears	L, 38-7	10/09/60	Baltimore Colts	W, 35-21
11/16/03 at Tampa Bay	W, 20-13	10/17/43	Washington	L, 33-7	11/06/60 at	Baltimore Colts	L, 38-24
12/20/09 at Pittsburgh	L, 37-36	09/24/44	Chicago Bears	W, 42-28	09/13/64	Chicago Bears	W, 23-12
11/25/12 at N.Y. Giants	L, 38-10	11/05/44	at Chicago Bears	L, 21-0	12/05/64 at	Chicago Bears	W, 17-3
		10/06/46	L.A. Rams	L, 21-17	11/09/69 at	Baltimore Colts	L, 14-6
NOTE—regular season	only	12/08/46	at L.A. Rams	L, 38-17	10/04/70	Minnesota	W, 13-10
		09/28/47	Chicago Bears	W, 29-20	11/22/70 at	Minnesota	L, 10-3

HAWK





A.J. HAWK

LINEBACKER - OHIO STATE

Eighth NFL Season Eighth Packers Season

Ht: 6-1 Wt: 247 • Born: January 6, 1984 • NFL Games Played/Started: 110/107 • Acquired: D1-06

PRO HIGHLIGHTS:

- > Productive, assignment-sure defender entering his eighth season, having played in 110 of a possible 112 regular-season games with 107 starts in his first seven years following selection as a top-five draft pick.
- ➤ Has posted 872 tackles (622 solo), 13½ sacks, eight interceptions, 34 passes defensed, two forced fumbles and four fumble recoveries during his career, and has registered 100-plus tackles in six of his seven seasons in Green Bay.
- ➤ The lone constant in an ILB group beset by injuries in 2012, he started all 16 games for the first time since 2008 and led the defense with 142 tackles (105 solo), the second-highest total of his career. Also recorded three sacks, his most since 2008.
- ➤ Has either led the team or finished second in tackles in six of his seven seasons in Green Bay and his 110 regular-season games played as a Packer is tied for the most on the current roster with CB Jarrett Bush.
- > Started all 14 games in which he appeared in 2011, missing the first two contests of his career following a calf injury suffered in the first half of the team's Week 12 game at Detroit.
- Finished third on the team with 104 tackles (73 solo), in addition to posting 1½ sacks and five passes defensed. Was also voted by teammates to serve as a playoff captain for the second consecutive season.
- ➤ Enjoyed one of his best seasons in 2010 as he took on a bigger role than in previous years, assuming the lead communicator duties between the coaches and the huddle in the absence of LB Nick Barnett, who missed the final 12 games with a wrist injury.
- ➤ With injuries to Barnett and veteran LB Brandon Chillar, rarely came off the field in 2010, and wound up leading the team with 134 tackles (97 solo) and posting a career-high three interceptions, which tied him for the NFL lead among linebackers.
- ➤ Was named a Pro Bowl alternate in 2010, but was credited with his first career selection because he would have been added to the all-star roster as an emergency injury replacement had the Packers not been preparing for Super Bowl XLV.
- ➤ Despite seeing his snap count go down in '09 compared to his first four seasons because of the Packers' frequent use of sub-packages, was one of only 10 linebackers in the NFL to post at least 85 tackles, two interceptions and a sack.
- ➤ In 2008, played through chest and groin injuries to lead the Packers in tackles for the second time in his career after moving from weak-side to middle linebacker the second half of the season to replace the injured Barnett.
- ➤ His team-leading 155 tackles in 2006 were the second most ever recorded by a Packers' rookie (Rich Wingo, 166 in 1979), and his 112 solo tackles ranked third in the league.
- Finished third in The Associated Press Defensive Rookie of the Year voting and earned a spot on the Pro Football Weekly/ Pro Football Writers Association All-Rookie Team.
- The first linebacker taken in the 2006 draft after being a consensus All-American each of his final two seasons at Ohio State. One of only two linebackers taken among the top five selections over a period of nine NFL drafts (1998-2006), joining LaVar Arrington (No. 2 overall, 2000).

AT A GLANCE ...

- Has either led the team or finished second in tackles in six of his seven seasons in Green Bay.
- 50
- Has appeared in 110 of a possible 112 regular-season games in his career, starting 107 of them. Missed his first-ever games in 2011 after suffering a calf injury at Detroit in Week 12.
- Tied for No. 1 among NFL linebackers in 2010 with a career-high three interceptions.
- Led the team in tackles as a rookie in 2006 with 155, the second most ever recorded by a Green Bay rookie (Rich Wingo, 166 in 1979). His 112 solo stops were third best in the NFL among all players that year.
- Finished third in NFL Defensive Rookie of the Year voting and earned a spot on the Pro Football Weekly/Pro Football Writers Association All-Rookie Team.
- First linebacker drafted in the top five of the NFL Draft since Washington chose LaVar Arrington No. 2 overall in 2000.
- A consensus All-American both as a junior (2004) and senior (2005), earned first-team All-Big Ten honors in each of his three seasons as a starter. Also captured the 2005 Lombardi Award, given annually to the nation's top lineman or linebacker.
- Nicknamed "A.J." by his parents, fans of legendary Indy car driver A.J. Foyt.
- Grew his hair out in 2005 as a tribute to the late Pat Tillman, the former NFL player who lost his life with the U.S. Army while serving in Afghanistan. Kept it long until March 2012, when he cut it and donated it to "Wigs For Kids," a charity that makes wigs for children who have lost their hair due to chemotherapy treatments.
- Followed the likes of Lawrence Taylor (1981), Derrick Thomas (1989), Junior Seau (1990) and Willie McGinest (1994) as one of only 28 linebackers drafted in the top five since the AFL-NFL merger in 1970.

2012 SEASON: The lone inside LB to start all 16 games, he maintained his run of durability at a position once again plagued by injuries...Fellow starting ILB Desmond Bishop suffered a significant hamstring injury in the preseason opener at San Diego (Aug. 9) and was lost for the season... His replacement, LB D.J. Smith, sustained a knee injury at Houston in Week 6 and was also placed on injured reserve...Marked the first time he had started all 16 games since 2008...Posted a team-leading 142 tackles (105 solo), the second-highest total of his career (155 in 2006)...Also recorded three sacks. tied for second most in his career and most since 2008 (also three)... Vs. San Francisco (Sept. 9): Led the defense with a team-high 17 tackles (12 solo)... At Houston (Oct. 14): Made the 100th game of his career an active one, leading the team with nine tackles (seven solo) and his first sack of the season. Sack came on the Texans' first drive of the second half when he knifed through and dropped QB Matt Schaub for a 12yard loss. Also was a critical part of the run defense that limited Pro Bowl RB Arian Foster to just 29 yards on 17 carries, a 1.7-yard average that was a career-low (min. 15 attempts)... Vs. Tennessee (Dec. 23): Spearheaded a dominating defensive effort that limited the Titans to just 180 yards of total offense and 10 first downs on the afternoon. Finished with seven tackles (six solo) and had an especially productive day rushing the passer, equaling his career high with two sacks. First sack came late in the first quarter when he crossed with LB Clay Matthews to the inside and dropped QB Jake Locker for a 7-yard loss. Later crashed through the line on the Titans' opening drive of the second half, going untouched to sack Locker for a loss of 8...At Minnesota (Dec. 30): Appeared on 57 plays and led the way with 11 tackles (five solo, two for loss), also adding a pressure. Had a tackle for loss when he shot between RG and RT and dropped RB Adrian Peterson for a 2-yard loss.

2011: Started all but two games at "Buck" LB, landing on the inactive list for the first time in his career after suffering a calf strain in the first half of the team's Thanksgiving Day game at Detroit in Week 12...Snapped a streak of 98 consecutive games played (including playoffs) to start his career when he was listed as a gameday inactive at the N.Y. Giants in Week 13...In all, started 14 games, tallying 104 tackles (73 solo), 11/2 sacks and five passes defensed for the season... Eclipsed the 100-tackle plateau for the fifth time in his six seasons...Was voted one of the team's six captains for the postseason for the second consecutive year ... Vs. Denver (Oct. 2): Made seven tackles (five solo) and deflected a pass that resulted in an INT for S Charlie Peprah in the fourth quarter. On the play, jarred the ball loose from WR Eric Decker as it arrived and the ball caromed up into the air and was secured by Peprah, allowing Green Bay to run out the remaining 1:54 on the clock. Also crossed with Bishop on a blitz in the third quarter, occupying blockers to free Bishop for an 8-yard sack... Vs. St. Louis (Oct. 16): Had one of his most active and productive games of the season, recording a season-high 13 tackles (seven solo, one for loss) and his first full sack of the season, keying a defense that did not give up a TD. On the sack, twisted around DE Howard Green to find a gap in the middle of the protection, burying QB Sam Bradford for a 9-yard loss... At Detroit (Nov. 24): Started the game and recorded seven tackles (five solo) and a pass defensed, but sustained a calf injury late in the first half and did not return... At N.Y. Giants (Dec. 4): Was sidelined during the practice week while rehabilitating the injury and was listed as a gameday inactive for the first time in his career, snapping a streak of 98 consecutive games played (including playoffs)... Vs. Oakland (Dec. 11): Returned to practice late in the week and dressed for the game, but did not play...At Kansas City (Dec. 18): Returned to the starting lineup after missing the previous two games, and finished second on the defense with 11 tackles (nine solo).

2010: Played in all 16 games for the fifth straight season, opening 15 contests at BLB...Led the team with 134 tackles (97 solo)...Registered six double-digit tackle games...Posted a career-best three INTs and matched his career high with nine passes defensed...The three INTs tied him for No. 1 among

LBs in the league... Was named a Pro Bowl alternate, but was credited with his first career selection because he would have been added to the all-star roster as an emergency replacement had the Packers not been preparing for Super Bowl XLV... Started all four playoff games and ranked No. 3 on the team with 23 tackles (15 solo) while adding two passes defensed... Was voted one of the two defensive captains by his teammates for the postseason...His only non-start of the season came in the opener at Philadelphia (Sept. 12) when he was limited to special teams with the defense playing sub-packages the entire game...Vs. Detroit (Oct. 3): Turned in a solid effort with 12 tackles (all solo) and an INT. His pick stopped a Detroit scoring threat at the Green Bay 10 when he intercepted QB Shaun Hill's short pass over the middle intended for RB Jahvid Best... Vs. Miami (Oct. 17): Tied for the team lead with a season-high 16 tackles (10 solo), the most since he recorded a career-high 20 stops at Seattle (Nov. 27, 2006) as a rookie... Vs. Minnesota (Oct. 24): Picked off a QB Brett Favre pass intended for WR Bernard Berrian on third down in the third quarter at the Green Bay 38; returned the INT 21 yards to the Minnesota 41. The turnover set up a WR Greg Jennings 14-vard TD catch five plays later to put the Packers up 21-17. Finished with a team-high 13 tackles (10 solo)... Vs. N.Y. Giants (Dec. 26): Recorded seven tackles (four solo) and an INT. His career-high third pick came with just over two minutes remaining when he intercepted QB Eli Manning's pass over the middle intended for RB Ahmad Bradshaw at the Green Bay 23... Vs. Chicago (Jan. 2): Posted 13 tackles (11 solo), a half-sack and a pass defensed. Teamed with DE Jarius Wynn to sack QB Jay Cutler for a 9-yard loss early in the second quarter on third down... At Chicago (NFC Championship, Jan. 23): Led the team with 10 tackles (seven solo), his postseason career high... Vs. Pittsburgh (Super Bowl XLV, Feb. 6): Took every snap and ranked third on the defense with seven tackles (six solo) and two passes defensed. Came on a blitz late in the first half to make a leaping deflection of a QB Ben Roethlisberger pass at the line of scrimmage, quickly turning around to nearly intercept the pass. Also came on a blitz on second down on the Steelers' final drive to flush Roethlisberger out of the pocket as he threw the ball away. The Steelers turned it over on downs two plays later, sealing the win for Green Bay.

2009: Played in all 16 games with 14 starts at BLB...His only non-starts came in both Minnesota games when the defense opened in nickel...Also played in the Wild Card contest...Selected as a Pro Bowl alternate...Finished second on the team with 87 tackles (70 solo) and led Green Bay's LBs with two INTs...Added a sack, four passes defensed and two tackles on special teams...At St. Louis (Sept. 27): Led team with season-high 11 tackles (seven solo)...At Cleveland (Oct. 25): Led the defense with 10 tackles (eight solo), including a season-high three tackles for loss. Stopped RB Jamal Lewis for losses of 1 and 2 yards on runs, and brought QB Derek An-

GREEN BAY PACKERS

Most seasons leading team, total tackles*

- 5 Nick Barnett, 2003-05, 2007, 2009
- 4 Brian Noble, 1986-87, 1989, 1991 Bernardo Harris, 1997-98, 2000-01
- **A.J. Hawk, 2006, 2008, 2010, 2012**Mike Douglass, 1980-81, 1983
- Mark Murphy, 1984, 1988 (tied), 1990

Most consecutive seasons leading team, total tackles*

- 3 Nick Barnett, 2003-05
- 2 Johnnie Gray, 1975-76 Mike Douglass, 1980-81 Brian Noble, 1986-87 Johnny Holland, 1992-93 Bernardo Harris, 1997-98 Bernardo Harris, 2000-01

GREEN BAY PACKERS

Most unassisted tackles, season*

- 151 Rich Wingo, 1979
- 46 Mike Douglass, 1981
- 133 Steve Luke, 1978128 Nick Barnett, 2005
- 127 Mike Douglass, 1983

Longest Interception Return (All TDs)

- 99 Tim Lewis, vs. LARm, Nov. 18, 1984 Aaron Rouse, vs. Ind., Oct. 19, 2008
- 95 Nick Barnett, vs. NO, Oct. 9, 2005
- 94 Rebel Steiner, vs. ChiB, Oct. 1, 1950
- 91 Hal Van Every, at Pit., Nov. 23, 1941
 90 LeRoy Butler, vs. SD, Sept. 15, 1996
- Mike McKenzie, vs. ChiB, Dec. 7, 2003 Coaches began tracking Packers defensive statistics in 1975

derson down for a 2-yard loss on a fumbled snap...At Tampa Bay (Nov. 8): Posted his first sack of the season when he brought down QB Josh Freeman for a 7-yard loss at the Tampa Bay 3 midway through the second guarter. Finished the afternoon with six tackles (five solo)... Vs. Baltimore (Dec. 7): Led the team with seven tackles (five solo) and posted his first INT of the season. With the Packers up 24-14 midway through the fourth quarter, ran down the seam with TE Todd Heap and made leaping INT at the Green Bay 47; returned the pick 13 yards to Baltimore's 40 to help set up a 32-yard Mason Crosby FG...Vs. Seattle (Dec. 27): Intercepted QB Matt Hasselbeck's third-down pass in the right flat on Seattle's opening drive at Green Bay's 36-yard line, and then made a career-long 29-yard return. Added five tackles (all solo).

2008: Started every game for the third straight season, playing through chest and groin injuries... Had nine starts at WLB and final seven at MLB, where he replaced the injured Barnett...Led team with 121 tackles (84 solo)...Led LBs and was tied for second on the team with three sacks...On the field for 869 of 1,050 (82.8 percent) defensive plays, most among the team's LBs...Vs. Minnesota (Sept. 8): Started at WLB and led the team with season-high 12 tackles after missing final three preseason games with chest injury suffered in preseason opener vs. Cincinnati (Aug. 11)...At Detroit (Sept. 14): Posted first two-sack game of his career and tied for the team lead with seven tackles. On second sack, leaped over attempted block by RB Kevin Smith and brought down QB Jon Kitna...At Tampa Bay (Sept. 28): Posted four tackles and broke up a pass intended for TE Jerramy Stevens in the end zone on third down to limit the Bucs to a FG. Left game briefly in second half with groin injury... Vs. Chicago (Nov. 16): Started first career game at MLB in place of an injured Barnett and led team with 12 tackles, matching his season high...At Jacksonville (Dec. 14): Started at MLB and tied for team high with 10 tackles, including sack of David Garrard for an 8-yard loss early in the fourth quarter... Vs. Detroit (Dec. 28): Started seventh straight game at MLB and surpassed 400-tackle mark for his career with eight stops (six solo).

2007: Started all 16 games (plus both playoff contests) at WLB and finished second on the team with 129 tackles (81 solo), adding one sack, one fumble recovery, one forced fumble, one INT and four passes defensed...Played 92.2 percent of the defensive snaps... Vs. Washington (Oct. 14): Made nine tackles (six solo), plus one forced fumble and one fumble recovery. In the first quarter, stripped the ball away from TE Chris Cooley (recovered by Cooley), and in the fourth quarter, dove on a RB Clinton Portis fumble that was knocked out by S Atari Bigby...At Kansas City (Nov. 4): Made his first INT of the year and third of his career, stepping in front of a pass intended for RB Priest Holmes... At Dallas (Nov. 29): Had a team- and season-high 14 tackles (eight solo), with three tackles for loss. In the second quarter, stuffed RB Marion Barber for minus-1 yard. On consecutive pass plays in the third quarter, took down TE Jason Witten for a 1-yard loss and Barber for a loss of 3... Vs. N.Y. Giants (NFC Championship, Jan. 20): Made nine tackles (four solo), with one sack, bringing down Manning on fourth-and-8 near the end of the first half.

2006: Started all 16 games and led the team with 155 tackles (112 solo), second most ever recorded by a Packers rookie (Wingo, 166 tackles in 1979), and led LBs with 3½ sacks... Among all NFL players, only Houston LB DeMeco Ryans (126) and Chicago LB Lance Briggs (117) had more solo stops... Also notched a pair of INTs among nine passes defensed, forced a fumble and recovered two others... Was on the field for 995 snaps, or 95.3 percent; the Packers thus utilized the nickel package more than dime...Finished third in The Associated Press Defensive Rookie of the Year voting...Named to the prestigious Pro Football Weekly/Pro Football Writers Association All-Rookie team and won Diet Pepsi Rookie of the Week honors twice (Weeks 7 and 10)... At Detroit (Sept. 24): Recorded his first NFL sack, dropping Kitna in the fourth quarter...At Philadelphia (Oct. 2): Teamed with DE Aaron Kampman to sack QB Donovan McNabb; earlier, recovered a fumble inside the Packers' 5-yard line (forced by CB Charles Woodson)...At Miami (Oct. 22): Made a team-high 16 tackles (13 solo), plus broke up a pass and sacked QB Joey Harrington, forcing the Dolphins to settle for a FG...At Minnesota (Nov. 12): Assisted on two sacks (1.0 total) and posted 17 tackles (11 solo), in addition to his first career forced fumble. Combining with DT Cullen Jenkins, sacked Brad Johnson for a 10-yard loss, getting to Johnson first by shedding two blocks by Vikings RBs. In the fourth quarter, sacked Johnson again with Barnett, leading to another punt... At Seattle (Nov. 27): Had a career-best 20 tackles (16 solo)...At San Francisco (Dec. 10): Made his first career INT, stepping in front of an Alex Smith throw to TE Vernon Davis in the end zone, returning it 25 yards... At Chicago (Dec. 31): Snared a third-down Brian Griese pass in the third quarter for his second INT...2006 Draft: Selected fifth overall in the first round and joined Vinnie Clark (1991) and John Brockington (1971) in Packers history as first-round selections from Ohio State. Became the first LB taken in the top five by the Packers since Fred Carr (5th) in 1968.

COLLEGE: Played in 51 games at Ohio State with 38 starts. collecting 394 tackles (196 solo), 41 stops for loss, 151/2 sacks, seven INTs, 13 passes broken up, two fumbles recovered and three forced fumbles; also returned both a blocked punt and INT for TDs...A three-year starter (2003-05), earned first-team All-Big Ten honors each of those seasons... Available for every play during his college career, he started his final 37 contests in consecutive fashion...Earned his degree in criminology... Senior season (2005): Earned consensus All-America honors for the second straight year and won the Lombardi Award, given annually to college football's most outstanding lineman or linebacker...Also finished as a finalist for the Bednarik, Lott and Butkus awards...The Big Ten's preseason and postseason Defensive Player of the Year and without question college football's premier LB, also garnered defensive MVP at the Tostitos

GREEN BAY PACKERS MOST TACKLES, ROOKIE, SEASON

The Packers began keeping defensive statistics in 1975. Since, only seven rookies have reached 100 tackles (* led team):

- *Rich Wingo, 1979 155 *A.J. Hawk, 2006
- 134 *Nick Barnett, 2003 123 *Johnnie Gray, 1975
- 111 Michael Hunt, 1978 104 Brian Noble, 1985 102
- MOST TACKLES, OVERALL, SEASON



- Mike Douglass, 1981 Rich Wingo, 1979
- Mike Douglass, 1980 Nick Barnett, 2007 Mike Douglass, 1983 Nick Barnett, 2004
- Jim Carter, 1977
- A.J. Hawk, 2006 Gary Scott, 1985
- Steve Luke, 1978 John Anderson, 1981
- John Anderson, 1983 Johnnie Gray, 1977 Desmond Bishop, 2011
- A.J. Hawk, 2012 141 Nick Barnett, 2006

John Anderson, 1978



- 139 George Cumby, 1981
 - Rich Wingo, 1981 Brian Noble, 1989 Gary Weaver, 1978
- Morgan Burnett, 2012 Johnnie Gray, 1978
- Johnnie Gray, 1980 Johnny Holland, 1993 Nick Barnett, 2003 A.J. Hawk, 2010
- Mike Douglass, 1979 Bernardo Harris, 2000 Nate Wayne, 2002
- 131 George Cumby, 1983 130 Bernardo Harris, 2001
- 129 A.J. Hawk, 2007


Fiesta Bowl...Started all 12 games and led the team in tackles for a third consecutive year, racking up 121 stops (69 solo); also posted team-leading totals in tackles for loss (161/2) and sacks (91/2) while adding one INT, three passes broken up, one fumble recovery and two forced fumbles...Paced a unit that led the nation in rushing defense (73.42 yards per game) and finished fifth in total defense (281.73)...In heartbreaking, early-season home loss to No. 2 Texas (Sept. 10), posted 12 tackles, picked off a third-down pass by Young to set up a FG. recovered QB Vince Young's fumble on the ensuing drive, and forced a late-game fumble from Young which the QB recovered...Notched season-high 19 tackles, one short of his collegiate best, vs. No. 16 Michigan State (Oct. 15) and posted a sack and forced fumble, plus returned a blocked punt 8 yards for a TD, vs. No. 25 Northwestern (Nov. 12)...Closed his collegiate career by helping OSU to 34-20 win over No. 6 Notre Dame in Tostitos Fiesta Bowl (Jan. 2); had 12 tackles (nine solo), 3½ stops for loss and a pair of sacks - both times dropping Brady Quinn, his future brother-in-law...Junior season (2004): Entered as media's preseason Big Ten Defensive Player of the Year...Started all 12 contests, collecting a collegiate-high 141 tackles (62 solo), en route to consensus All-America honors (Sporting News, AP, Walter Camp, Football Writers)...Also totaled eight tackles for loss, one sack, five passes broken up and a pair of INTs, while recovering one fumble and forcing another...In nine games, led the team in tackles, and had at least nine tackles in all 11 regular-season contests...Notched an astonishing 49 tackles over a three-game stretch, with 14 stops (four solo) at Northwestern (Oct. 2), a career-best 20 tackles (eight solo) - becoming the first OSU player since LB Chris Spielman in 1986 to reach that single-game mark - vs. No. 15 Wisconsin (Oct. 9), and 15 stops (eight solo) at Iowa (Oct. 16)...His acrobatic INT at Michigan State (Nov. 6) halted the Spartans' final drive with OSU clinging to a 25-19 lead in eventual 32-19 triumph...Sophomore season (2003): Emerged as defensive pillar for defending national champions, leading team with 106 tackles (52 solo), earning first-team All-Big Ten honors in his initial season as a starter...Started all 13 games, finishing with 13 tackles for loss, four sacks, five passes broken up and two INTs...In 44-38 triumph vs. No. 24 North Carolina State (Sept. 13), returned an INT 55 yards to set up a field goal and posted 12 tackles (six solo), including two for loss; was in on the game-ending tackle at the Wolfpack goal line, sealing the Buckeyes' triple-OT win...Influential in 35-28 Tostitos Fiesta Bowl victory over No. 8 Kansas State (Jan. 1), captured defensive MVP honors with 10 tackles (six solo) and 11/2 stops for loss...Freshman season (2002): Saw consistent playing time as key reserve in Ohio State's road to 14-0, national championship season...Backing up WLB Cie Grant, notched 26 stops (13 solo), 3½ tackles for loss, an assisted sack and two INTs, one of which he returned 34 yards for a TD vs. Kent State (Sept. 7)...In his first career start, a 13-7 win vs. No. 18 Penn State (Oct. 26), his INT ended the Lions' initial possession... Combined on his first career sack vs. Wisconsin (Oct. 19) and

PERSONAL: Given name Aaron James Hawk...Nicknamed "A.J." by his parents since birth, after legendary Indy car driver A.J. Foyt...Born in Kettering, Ohio...Married the former Laura Quinn, whose brother Brady was a 2007 first-round pick by

picked up one tackle for loss in a thrilling, 14-9 win vs. Michigan

(Nov. 23), clinching an invitation to the Tostitos Fiesta Bowl na-

tional championship vs. Miami, Fla. (Jan. 3).



the Cleveland Browns and currently plays for the Seattle Seahawks...The couple wed prior to his first NFL training camp in a civil ceremony, then had a more traditional wedding ceremony in March 2007...The couple has a 2-year-old daughter, Lennon, and welcomed the birth of their son, Hendrix, in January 2013...Brother, Ryan, played QB for the Birmingham Steeldogs of Arena Football "2" and played in college at Ohio University... High school: Lettered four years at Centerville (Ohio) High School, playing MLB, RB and QB...Also handled punting chores for two seasons, and served as placekicker as a senior...Rated as the nation's No. 30 MLB by Rivals.com, finished with 585 career tackles, including 142 as a freshman starter...Averaged better than 40 yards per punt as a senior... Didn't attract great national attention mostly due to a knee injury that sidelined him much of his final season, limiting him to only 82 tackles...Also earned a pair of letters (as a freshman and sophomore) playing point guard on the Centerville basketball team...Community involvement: Participated with the NFL's Play 60 Super School program in 2012, speaking at an elementary school assembly and taking part in a gym class... Joined the winning child at Valley View Elementary School for "Take a Player to School" in 2009...Was also chosen by local McKinley Elementary student for "Take a Player to School" day and spoke to students about health and fitness in '08...Also visited with local elementary students the past three years as their reward for participating in the Packers' Women's Association food drive...Has supported the Jerry Parins Cruise for Cancer, the Donald Driver Foundation, the Greg Jennings Foundation, the Al Harris Outreach Program and The 2nd & 7 Foundation, which is the charity of fellow OSU alum Mike Vrabel...Has twice been on the Buckeye Cruise for Cancer, which raises money for the the Stefanie Spielman Fund for Breast Cancer Research; Stefanie - who died of breast cancer in November 2009 after a 12-year a battle with the disease - was the wife of Chris, a former Ohio State and NFL star...Is a spokesman for the Wis-

	LINE	BAC	KERS DRAFTED IN TH	E NFL'S TOP	FIVE SELE	CTI	ONS, 1990-2013	
ı	Year	<u>Pick</u>	Player, School	Drafted by	<u>Year</u>	Pick	Player, School	Drafted by
ı	2011	2	Von Miller, Texas A&M	Denver	1994	5	Trev Alberts, Nebraska	Indianapolis
ı	2009	4	Aaron Curry, Wake Forest	Seattle	1993	4	Marvin Jones, Florida State	New York Jets
ı	2006	5	A.J. Hawk, Ohio State	Green Bay	1992	2	Quentin Coryatt, Texas A&M	Indianapolis
ı	2000	2	LaVar Arrington, Penn State	Washington	1991	4	Mike Croel, Nebraska	Denver
ı	1997	4	Peter Boulware, Florida State	Baltimore	1990	4	Keith McCants, Alabama	Tampa Bay
ı	1996	2	Kevin Hardy, Illinois	Jacksonville	1990	5	Junior Seau, Southern Cal	San Diego
ı	1994	4	Willie McGinest Southern Cal	New England				

HAWK

consin Special Olympics, a cause he takes particular interest in because a relative of his used to compete... Every year, attends the Wisconsin Special Olympics opening ceremony in Stevens Point, Wis. ... Hobbies/interests: Holds B.A. degree in criminology and is interested in law enforcement following his NFL career...Grew his hair long in 2005 as a tribute to the late Pat Tillman, the former NFL player who lost his life while serving with the U.S. Army in Afghanistan... Kept it long for seven years, before cutting it in March 2012 and donating the trimmings to "Wigs For Kids," a charitable organization that makes wigs for children who have lost their hair during chemotherapy treatments...Made the donation as a preamble to the formation of his own charity, "Hawk's Locks For Kids," that supports similar causes and donations...Hosted the first annual Hawk's Locks For Kids Fundraiser at the Skyline Comedy Club in Appleton, Wis., in November 2012...The event featured an evening of stand-up comedy and a meet-and-greet beforehand with Hawk,

and raised more than \$6,000 in ticket and silent-auction proceeds for the charity...Maintains friendships with former Buckeyes Bobby Carpenter, Nick Mangold (N.Y. Jets) and Anthony Schlegel...Threw out the first pitch at a Milwaukee Brewers game in April 2007; also took batting practice in full baseball uniform and hit two HRs...Traveled to Rome, Paris and London with his wife during the offseason in 2010... Enjoys dog training and breeding and playing cornhole...Captured the title of "Celebrity Long Drive" at the American Century Celebrity Golf Classic in Lake Tahoe, Nev., in both 2008 and 2011...Presented an award at the Cartoon Network Awards during the offseason in 2010...Attended the ESPYs in 2011...Lists Top Gun as his favorite movie and O.A.R. as his favorite musical act...His favorite book is Good to Go, a firsthand narrative told by Navy S.E.A.L. Harry Constance...Residence: Split between Columbus, Ohio, and Green Bay.

A.J.	Hawk's Pro S	TAT	ISTI	CS											
			—Т	ackle	s—			1	Inter	cepti	ons		F	umb	les
Year	Team GP	GS	Tot	Solo	Asst	Sk	Yds	No	Yds	Lg	TD	PD	FF	FR	Yds
2006	Green Bay16	16	155	112	43	31/2	31	2	31	25	0	9	1	2	0
2007	Green Bay16	16	129	81	48	1	7	1	10	10	0	4	1	1	0
2008	Green Bay16	16	121	84	37	3	16	0	0	0	0	3	0	0	0
2009	Green Bay16	14	87	70	17	1	7	2	42	29	0	4	0	0	0
2010	Green Bay16	15	134	97	37	1/2	41/2	3	31	21	0	9	0	1	0
2011	Green Bay14	14	104	73	31	11/2	14	0	0	0	0	5	0	0	0
2012	Green Bay16	16	142	105	37	3	27	0	0	0	0	0	0	0	0
NFL to	tals (seven years) 110	107	872	622	250	13½1	106 ½	8	114	29	0	34	2	4	0
PLAY	OFFS			ackle					Inter				F	umb	les
Year	Team GP			Solo		Sk		No				PD		FR	<u>Yds</u>
2007	Green Bay2			6		1	3	0	0	0	0	1	0	0	0
2009	Green Bay1	0	2	2	0	0	0	0	0	0	0	0	0	0	0
2010	Green Bay4	4	23	15	8	0	0	0	0	0	0	2	0	0	0
2011	Green Bay1	1	5	3	2	0	0	0	0	0	0	0	0	0	0
2012 Green Bay									0	0	0	0	0	0	0
Posts	eason 10	9	60	31	29	1	3	0	0	0	0	3	0	0	0

Additional statistics: Career interceptions — Brett Favre, Joe Flacco, Brian Griese, Matt Hasselbeck, Shaun Hill, Damon Huard, Eli Manning, Alex Smith. Career sacks — Jon Kitna (3), Jake Locker (2), Sam Bradford, Marc Bulger, Josh Freeman, David Garrard, Joey Harrington, Brad Johnson, Matt Schaub, Drew Brees (½), Jay Cutler (½), Donovan McNabb (½). Special teams tackles — 6 in 2006, 1 in 2007, 2 in 2009, 1 in 2010; NFL total: 10.

NFL debut/first start: vs. Chicago, 9/10/06 First sack: at Detroit, 9/24/06 (J.Kitna)

First interception: at San Francisco, 12/10/06 (A.Smith)

HAWK'S SINGLE-GAME CAREER HIGHS

<u>Tackles</u>						
Total.	 		 ٠.	.20,	at Sea.	(11/27/06)
Solo.	 		 	.16,	at Sea.	(11/27/06)

Interceptions 1, eight times (last: vs. NYG, 12/26/10)

CAREER TRANSACTIONS

- 2006 Selected by Green Bay Packers in first round (fifth overall) of '06 NFL Draft, April 29...Signed first contract, July 29.
- 2011 Released by Packers, March 2...Re-signed by Packers, March 3.

HISTORY OF THE SACK STATISTIC

In 1947, the NFL implemented a new team statistic, yards lost attempting to pass. The new category allowed the league to separate gross yards passing from net yards, to more accurately reflect a team's passing performance. Net passing yards included yards lost by backs tackled on passing plays.

In 1963, Seymour Siwoff, president of the league's official statistical company, the Elias Sports Bureau, made a suggestion. Recognizing the "yards lost attempting to pass" figure needed a complement, he argued for a new category: number of times losing yards attempting to pass. The league agreed, and one of the NFL's top executives, Jim Kensil, first coined the term "Sack," which is a dark-ages word, meaning to plunder a captured town. Kensil, who handled NFL public relations among other responsibilities, popularized the term in his stories and publicity materials.

In 1982, convinced by member team PR directors (many of whom were convinced by their players), Elias and the NFL agreed to make individual sacks an official number. New rules were written, such as only two players can share in a sack.

Today, it's arguably the game's most popular defensive stat. Siwoff, whose bureau also tracks official numbers for MLB, the NBA and the NHL, still has the final word on every challenged sack, spending Tuesday or Wednesday in the film room at the league office.

A.J. HAWK GAME-BY-GAME

2006, GREEN BAY

Date	Opp	GP	GS	Tot	So	As	Sk	Yd	Int	Yd	Lg	TD	PD	FF	FR
09/10	Chi-L	1	1	6	4	2	0	0	0	0	0	0	0	0	0
09/17	NO-L	1	1	10	8	2	0	0	0	0	0	0	1	0	0
09/24 at	Det-W	1	1	8	7	1	1	9	0	0	0	0	0	0	0
10/02 at	Phi-L	1	1	8	3	5	1/2	8	0	0	0	0	0	0	1
10/08	StL-L	1	1	10	9	1	0	0	0	0	0	0	1	0	0
10/22 at	Mia-W	1	1	16	13	3	1	4	0	0	0	0	1	0	0
10/29	Ari-W	1	1	9	7	2	0	0	0	0	0	0	0	0	0
11/05 at	Buf-L	1	1	6	3	3	0	0	0	0	0	0	0	0	0
11/12 at	Min-W	1	1	17	11	6	1	10	0	0	0	0	0	1	0
11/19	NE-L	1	1	8	6	2	0	0	0	0	0	0	0	0	1
11/27 at	Sea-L	1	1	20	16	4	0	0	0	0	0	0	0	0	0
12/03	NYJ-L	1	1	13	8	5	0	0	0	0	0	0	1	0	0
12/10 at	SF-W	1	1	10	7	3	0	0	1	25	25	0	2	0	0
12/17	Det-W	1	1	1	1	0	0	0	0	0	0	0	0	0	0
12/21	Min-W	1	1	8	7	1	0	0	0	0	0	0	2	0	0
12/31 at	Chi-W	1	1	5	2	3	0	0	1	6	6	0	1	0	0
'06 TOT/	N S	16	16	155	112	13	21/6	21	2	21	25	Λ	۵	- 1	2

2007, GREEN BAY

Date Opp GP GS Tot So As Sk Yd Int Yd Lg TD PD FF FR														
Opp		GS	Tot	So	As	Sk	Yd	Int	Yd	Lg	TD	PD	FF	FR
Phi-W	1	1	8	1	7	0	0	0	0	0	0	0	0	0
t NYG-V	V 1	1	•		3	0	0	0	0	0	0	0	0	0
SD-W	1	1	13	5	8	0	0	0	0	0	0	0	0	0
t Min-W	1	1	6	5	1	0	0	0	0	0	0	0	0	0
Chi-L	1	1	9	7	2	0	0	0	0	0	0	0	0	0
Was-W	<i>l</i> 1	1	9	6	3	0	0	0	0	0	0	0	1	1
t Den-W	1	1	5	3	2	0	0	0	0	0	0	1	0	0
t KC-W	1	1	7	5	2	0	0	1	10	10	0	2	0	0
Min-W	1	1	7	7	0	0	0	0	0	0	0	0	0	0
Car-W	1	1	8	5	3	0	0	0	0	0	0	1	0	0
t Det-W	1	1	6	1	5	0	0	0	0	0	0	0	0	0
t Dal-L	1	1	14	8	6	0	0	0	0	0	0	0	0	0
0ak-W	1	1	9	9	0	0	0	0	0	0	0	0	0	0
t StL-W	1	1	10	7	3	1	7	0	0	0	0	0	0	0
t Chi-L	1	1	8	5	3	0	0	0	0	0	0	0	0	0
Det-W	1	1	2	2	0	0	0	0	0	0	0	0	0	0
ALS	16	16	129	81	48	1	7	1	10	10	0	4	1	1
Sea-W	1	1	6	2	4	0	0	0	0	0	0	1	0	0
NYG-L	2 1	1	9	4	5	1	3	0	0	0	0	0	0	0
FS	2	2	15	6	9	1	3	0	0	0	0	1	0	0
		1/	VFC	Div	risio	nal	Play	off,	2 N	FC	Cha	mp	ion	ship
	Opp Phi-W NYG-V SD-W Min-W Chi-L Was-W I Den-W Car-W Dal-L Oak-W St StL-W Chi-L Det-W SE Sea-W	Opp GP Phi-W 1	Opp GP GS Phi-W 1 1 L NYG-W1 1 1 SD-W 1 1 L MIn-W 1 1 L Min-W 1 1 Was-W 1 1 L Den-W 1 1 Min-W 1 1 Min-W 1 1 Car-W 1 1 Det-W 1 1 Det-W 1 1 Cok-W 1 1 Det-W 1 1 L Chi-L 1 1 L Chi-L 1 1 L	Opp GP GS Tot Phi-W 1 1 8 NYG-W1 1	Opp GP GS Tot Some Phi-W 1 1 8 1 8 1 1 8 1 1 8 1 1 8 1 1 8 1 1 8 1 1 8 1 1 8 1 1 8 1 1 8 1	Opp GP GS Tot So As Phi-W 1 1 8 1 7 NYG-W 1 1 8 5 3 5 8 NIN-W 1 1 3 5 8 1 1 9 7 5 5 1 1 9 7 2 Was-W 1 1 9 7 2 Was-W 1 1 7 5 3 2 KeC-W 1 1 7 7 0 0 Car-W 1 1 1 1 8 6 3 1 0 1 1 1 0 4 1 1	Opp GP GS Tot So As Sk Sk Phi-W 1 1 8 1 7 3 0 NPG-W 1 1 8 5 3 0 3 0 0 NB 0 <	Opp GP GS Tot So As Sk Yd Phi-W 1 1 8 1 7 0 0 LWG-W1 1 1 8 5 3 0 0 SD-W 1 1 13 5 8 0 0 L Min-W 1 1 9 7 2 0 0 Chi-L 1 1 9 7 2 0 0 Was-W 1 1 9 3 2 0 0 Was-W 1 1 7 7 2 0 0 Min-W 1 1 7 7 0 0 0 Car-W 1 1 7 7 0 0 0 LDal-L 1 1 1 6 1 5 0 0 Oak-W 1 1 1 9 0 <td>Opp GP GS Tot So As Sk Yd Int Phi-W 1 1 8 5 3 0 0 0 LWG-W 1 1 8 5 3 0 0 0 0 SD-W 1 1 13 5 8 0 0 0 0 EMin-W 1 1 9 7 2 0 <</td> <td>Opp GP GS Tot So As Sk Yd Int Yd Phi-W 1 1 8 5 3 5k 9 0<</td> <td>Opp GP GS Tot So As Sk Yd Int Yd Lg Lg</td> <td>Opp GP GS Tot So As Sk Yd Int Yd Lg TD Phi-W 1 1 8 5 X Yd Int Yd Lg TD LWG-W1 1 1 8 5 3 0</td> <td>Opp GP GS Tot So As Sk Vd Int Vd Lq TO PD PD Phi-W 1 1 8 5 Na Sk Vd Int Vd Lq TD PD Phi-W 1 1 8 5 3 0</td> <td>Opp GP GS Tot So As Sk Yd Int Yd Lg TD PD FF Phi-W1 1 8 5 3 0</td>	Opp GP GS Tot So As Sk Yd Int Phi-W 1 1 8 5 3 0 0 0 LWG-W 1 1 8 5 3 0 0 0 0 SD-W 1 1 13 5 8 0 0 0 0 EMin-W 1 1 9 7 2 0 <	Opp GP GS Tot So As Sk Yd Int Yd Phi-W 1 1 8 5 3 5k 9 0<	Opp GP GS Tot So As Sk Yd Int Yd Lg Lg	Opp GP GS Tot So As Sk Yd Int Yd Lg TD Phi-W 1 1 8 5 X Yd Int Yd Lg TD LWG-W1 1 1 8 5 3 0	Opp GP GS Tot So As Sk Vd Int Vd Lq TO PD PD Phi-W 1 1 8 5 Na Sk Vd Int Vd Lq TD PD Phi-W 1 1 8 5 3 0	Opp GP GS Tot So As Sk Yd Int Yd Lg TD PD FF Phi-W1 1 8 5 3 0

2008, GREEN BAY

Date	Opp	GP	GS	Tot	So	As	Sk	Yd	Int	Yd	Lg	TD	PD	FF	FR
09/08	Min-W	1	1	12	10	2	0	0	0	0	0	0	0	0	0
09/14 at	Det-W	1	1	7	7	0	2	8	0	0	0	0	0	0	0
09/21	Dal-L	1	1	11	10	1	0	0	0	0	0	0	0	0	0
09/28 at	TB-L	1	1	4	2	2	0	0	0	0	0	0	1	0	0
10/05	Atl-L	1	1	4	1	3	0	0	0	0	0	0	0	0	0
10/12 at	Sea-W	1	1	5	4	1	0	0	0	0	0	0	1	0	0
10/19	Ind-W	1	1	0	0	0	0	0	0	0	0	0	0	0	0
11/02 at	Ten-L	1	1	6	4	2	0	0	0	0	0	0	0	0	0
11/09 at	Min-L	1	1	6	3	3	0	0	0	0	0	0	0	0	0
11/16	Chi-W	1	1	12	7	5	0	0	0	0	0	0	0	0	0
11/24 at	NO-L	1	1	8	4	4	0	0	0	0	0	0	0	0	0
11/30	Car-L	1	1	10	8	2	0	0	0	0	0	0	0	0	0
12/07	Hou-L	1	1	8	5	3	0	0	0	0	0	0	0	0	0
12/14 at	Jax-L	1	1	10	9	1	1	8	0	0	0	0	1	0	0
12/22 at	Chi-L	1	1	10	4	6	0	0	0	0	0	0	0	0	0
12/28	Det-W	1	1	8	6	2	0	0	0	0	0	0	0	0	0
'08 TOT	ALS	16	16	121	84	37	3	16	0	0	0	0	3	0	0

2009, GREEN BAY

2007	, 0				_	_									
Date	Opp	GP	GS	Tot	So	As	Sk	Yd	Int	Υd	Lg	TD	PD	FF	FR
09/13	Chi-W	1	1	5	5	0	0	0	0	0	0	0	0	0	0
09/20	Cin-L	1	1	1	1	0	0	0	0	0	0	0	0	0	0
09/27 at	StL-W	1	1	11	7	4	0	0	0	0	0	0	0	0	0
10/05 at	Min-L	1	0	4	2	2	0	0	0	0	0	0	0	0	0
10/18	Det-W	1	1	0	0	0	0	0	0	0	0	0	0	0	0
10/25 at	Cle-W	1	1	10	8	2	0	0	0	0	0	0	0	0	0
11/01	Min-L	- 1	0	3	2	1	0	0	0	0	0	0	0	0	0
11/08 at	TB-L	1	1	6	5	1	1	7	0	0	0	0	0	0	0
11/15	Dal-W	1	1	4	3	1	0	0	0	0	0	0	0	0	0
11/22	SF-W	1	1	3	3	0	0	0	0	0	0	0	0	0	0
11/26 at	Det-W	/ 1	1	10	8	2	0	0	0	0	0	0	0	0	0
12/07	Bal-W	1	1	7	5	2	0	0	1	13	13	0	1	0	0

Date		Opp	GP	GS	Tot	So	As	Sk	Yd	Int	Yd	Lq	TD	PD	FF	FR	
12/13	at	Chi-W	1	1	5	4	1	0	0	0	0	Ŏ	0	1	0	0	
12/20	at	Pit-L	1	1	6	6	0	0	0	0	0	0	0	0	0	0	
12/27		Sea-W	1	1	5	5	0	0	0	1	29	29	0	1	0	0	
01/03	at	Ari-W	1	1	7	6	1	0	0	0	0	0	0	1	0	0	
'09 TO	TA	LS	16	14	87	70	17	1	7	2	42	29	0	4	0	0	
01/10	at	Ari-L1	1	0	2	2	0	0	0	0	0	0	0	0	0	0	
										1/	IFC:	Wil	d C	ard	Pla	voff	ŕ

2010, GREEN BAY

_0.0		_	_		_										
Date 0	Opp (GΡ	GS	Tot	So	As	Sk	Yd	Int	Yd	Lg	TD	PD	FF	FR
09/12 at I	Phi-W	1	0	0	0	0	0	0	0	0	0	0	0	0	0
09/19 I	Buf-W	1	1	10	4	6	0	0	0	0	0	0	0	0	0
09/27 at 0	Chi-L	1	1	7	5	2	0	0	0	0	0	0	0	0	0
10/03 I	Det-W	1	1	12	12	0	0	0	1	12	12	0	1	0	0
10/10 at \	Was-L	1	1	8	7	1	0	0	0	0	0	0	1	0	0
10/17 I	Mia-L	1	1	16	10	6	0	0	0	0	0	0	0	0	0
10/24 I	Min-W	1	1	13	10	3	0	0	1	21	21	0	1	0	0
10/31 at I	NYJ-W	1	1	9	5	4	0	0	0	0	0	0	1	0	0
11/07 I	Dal-W	1	1	3	2	1	0	0	0	0	0	0	1	0	0
11/21 at I	Min-W	1	1	8	7	1	0	0	0	0	0	0	0	0	1
11/28 at /	AtI-L	1	1	8	5	3	0	0	0	0	0	0	0	0	0
12/05	SF-W	1	1	5	4	1	0	0	0	0	0	0	0	0	0
12/12 at I	Det-L	1	1	12	9	3	0	0	0	0	0	0	1	0	0
12/19 at I	NE-L	1	1	3	2	1	0	0	0	0	0	0	1	0	0
12/26 I	NYG-W	/1	1	7	4	3	0	0	1	-2	-2	0	1	0	0
01/02	Chi-W	1	1	13	11	2	1/2	41/2	0	0	0	0	1	0	0
'10 TOTAL	LS	16	15	134	97	37	1/2	41/2	3	31	21	0	9	0	1
01/09 at I	Phi-W1	1	1	3	3	0	0	0	0	0	0	0	0	0	0
01/15 at A	AtI-W ²	1	1	3	2	1	0	0	0	0	0	0	0	0	0
01/23 at 0	Chi-W₃	1	1	10	7	3	0	0	0	0	0	0	0	0	0
02/06 I	Pit-W⁴	1	1	7	3	4	0	0	0	0	0	0	2	0	0
PLAYOF	FS	4	4	23	15	8	0	0	0	0	0	0	2	0	0

NFC Wild Card Playoff; NFC Divisional Playoff; NFC Championship; Super Bowl XLV, North Texas

2011, GREEN BAY

201	ı, Gı	KE	Ŀ	N	В	ΑY									
Date	Opp	GP	GS	Tot	So	As	Sk	Yd	Int	Yd	Lg	TD	PD	FF	FR
09/08	NO-W	1	1	5	4	1	1/2	5	0	0	0	0	0	0	0
09/18 a	t Car-W	1	1	3	1	2	0	0	0	0	0	0	1	0	0
09/25 a	t Chi-W	1	1	3	3	0	0	0	0	0	0	0	0	0	0
10/02	Den-V	V 1	1	7	5	2	0	0	0	0	0	0	1	0	0
10/09 a	t AtI-W	1	1	7	5	2	0	0	0	0	0	0	1	0	0
10/16	StL-W	1	1	13	7	6	1	9	0	0	0	0	0	0	0
10/23 a	t Min-V	<i>l</i> 1	1	6	5	1	0	0	0	0	0	0	0	0	0
11/06 a	t SD-W	1	1	7	4	3	0	0	0	0	0	0	0	0	0
11/14	Min-V	<i>l</i> 1	1	8	7	1	0	0	0	0	0	0	0	0	0
11/20	TB-W	1	1	9	4	5	0	0	0	0	0	0	0	0	0
11/24 a	t Det-W	1	1	7	5	2	0	0	0	0	0	0	1	0	0
12/04 a	t NYG-\	Ν			(inac	tive	_	calf)					
12/11	Oak-V	l			(did	not	play)						
12/18 a	t KC-L	1	1	11	9	2	0	0	0	0	0	0	0	0	0
12/25	Chi-W	1	1	12	9	3	0	0	0	0	0	0	0	0	0
01/01	Det-W	1	1	6	5	1	0	0	0	0	0	0	1	0	0
'11 TOT	ALS	14	14	104	73	31	11/2	14	0	0	0	0	5	0	0
01/15	NYG-I	.: 1	1	5	3	2	0	0	0	0	0	0	0	0	0

NFC Divisional Playoff

2012, GREEN BAY

Date Op	GP	GS	Tot	So	As	Sk	Yd	Int	Yd	Lg	TD	PD	FF	FR
09/09 SF-	L 1	1	17	12	5	0	0	0	0	0	0	0	0	0
09/13 Chi	-W 1	1	5	3	2	0	0	0	0	0	0	0	0	0
09/24 at Sea	-L 1	1	8	8	0	0	0	0	0	0	0	0	0	0
09/30 NO	-W 1	1	5	5	0	0	0	0	0	0	0	0	0	0
10/07 at Ind	-L 1	1	8	6	2	0	0	0	0	0	0	0	0	0
10/14 at Hou	ı-W 1	1	9	7	2	1	12	0	0	0	0	0	0	0
10/21 at StL	-W 1	1	9	8	1	0	0	0	0	0	0	0	0	0
10/28 Jax	-W 1	1	9	3	6	0	0	0	0	0	0	0	0	0
11/04 Ari-	W 1	1	4	3	1	0	0	0	0	0	0	0	0	0
11/18 at Det	-W 1	1	10	8	2	0	0	0	0	0	0	0	0	0
11/25 at NY	3-L 1	1	10	9	1	0	0	0	0	0	0	0	0	0
12/02 Mir	-W 1	1	10	7	3	0	0	0	0	0	0	0	0	0
12/09 Det	-W 1	1	11	8	3	0	0	0	0	0	0	0	0	0
12/16 at Chi	-W 1	1	9	7	2	0	0	0	0	0	0	0	0	0
12/23 Ten	-W 1	1	7	6	1	2	15	0	0	0	0	0	0	0
12/30 at Mir	i-L 1	1	11	5	6	0	0	0	0	0	0	0	0	0
12 TOTALS	16	16	142	105	37	3	27	0	0	0	0	0	0	0
01/05 Mir	-W: 1	1	2	0	2	0	0	0	0	0	0	0	0	0
01/12 at SF-	L2 1	1	13	5	8	0	0	0	0	0	0	0	0	0
PLAYOFFS			15	5	10	0	0	0	0	0	0	0	0	0
		NF	C W	ild (Carc	l Pla	yof	f; ² N	IFC	Div	risic	nal	Pla	yoff



CASEY HAYWARD

CORNERBACK - VANDERBILT

Second NFL Season Second Packers Season

Ht: 5-11 Wt: 192 • Born: September 9, 1989 • NFL Games Played/Started: 16/7 • Acquired: D2b-12

PRO HIGHLIGHTS:

- Demonstrated the playmaking ability that made him a standout at the college level, playing in all 16 games as a rookie, starting seven and finishing with 55 tackles (43 solo) and a forced fumble, while also leading the club with six INTs and 25 passes defensed.
- > His six INTs led all NFL rookies, ranked tied for fifth in the league among all players, and were the most by a Packers rookie since CB Mike McKenzie had six in 1999.
- > Served as the team's nickel CB early in the season before entering the starting lineup in Week 7 at St. Louis as a replacement for the injured Sam Shields (shin/ankle). Reassumed the No. 3 CB role upon Shields' return to the lineup in Week 15, playing out the remainder of the regular season and both playoff games in that capacity.
- Earned NFL Defensive Rookie of the Month honors for October after collecting 12 tackles (nine solo), four INTs and eight passes defensed over a four-game stretch that saw the Packers post a 3-1 record.
- Was also a factor on special teams during his inaugural season, ranking second among the club's rookies with five coverage tackles during the regular season and adding two more in the playoffs.
- Drafted by the Packers with the second of two secondround selections (No. 62 overall), a pick obtained in a draft-day trade with New England in exchange for the Packers' thirdround pick (No. 90) and their fifth-round selection (No. 163).
- Became the highest-drafted defensive back out of Vanderbilt since CB Fred Vinson in 1999, who was selected by the Packers in the second round (No. 47 overall).

2012 SEASON: Turned in one of the finest rookie seasons by a CB in club history, appearing in all 16 games with seven starts, finishing with 55 tackles (43 solo) and a forced fumble in addition to leading the team with both 25 passes defensed and six INTs...Became the first Green Bay CB to be named to the Pro Football Weekly/PFWA All-Rookie team (est. 1974) and finished third in the voting for The Associated Press' NFL Defensive Rookie of the Year... Was named the slot CB on the All-Pro team chosen by the website ProFootballFocus. com and was voted the publication's Defensive Rookie of the Year...His six INTs led all NFL rookies, ranked fifth among all players and were the most by a Packers rookie since CB McKenzie also had six in 1999....Was named the NFL's Defensive Rookie of the Month for October after posting 12 tackles (nine solo), four INTs and eight passes defensed over a four-game stretch that saw the Packers go 3-1...Had all four of those picks between Weeks 5-7, becoming the first Packers rookie with four INTs over a three-game span since S Tom Flynn in 1984...Opened the season playing mostly on special teams, but quickly ascended to the No. 3 CB role behind starters Shields and Tramon Williams...Entered the starting lineup in place of an injured Shields (shin/ankle) in Week 7 at St. Louis and went on to start six of the next seven games at RCB... Was also productive on special teams throughout the season, finishing second among the club's rookies with five coverage tackles, and later adding two more in the postseason... Vs.

AT A GLANCE ...

- A second-round pick who burst onto the scene in 2012, leading all NFL rookies with his team-high six INTs and finishing third in the voting for Defensive Rookie of the Year from The Associated Press.
- Became the first Green Bay CB (since 1974) to be named to the Pro Football Weekly/PFWA All-Rookie team and was chosen as the league's Defensive Rookie of the Year by the website ProFootballFocus.com.
- Twice earned second-team All-Southeastern Conference honors while in college and was recognized as a secondteam All-America by the Walter Camp Foundation, Rivals. com and Yahoo! Sports as a senior.
- Posted 15 career interceptions at Vanderbilt, tying him for the most in school history with Leonard Coleman (1980-83).
- Started all 37 games over his final three seasons and registered 13 of his 15 career interceptions over his last two seasons.
- Holds school records for passes defensed in a career (46) and in a single season (17 in 2010 and 2011).
- Was a three-year starter at QB and a two-year starter at DB at Perry (Ga.) High School, earning Region 4-AAA Offensive Player of the Year honors and also all-state recognition on defense.

San Francisco (Sept. 9): Made his NFL debut on special teams, recording a tackle on the kickoff coverage team... At Indianapolis (Oct. 7): Finished with two tackles (both solo) and his first career INT. Recorded the INT early in the fourth quarter when he mirrored WR Reggie Wayne on an out-andup route down the sideline and got his head around in time to pick off QB Andrew Luck's throw...At Houston (Oct. 14): Saw action on 30 defensive plays and added his second and third INTs of the season in the second half, becoming the first Packers rookie to post a multi-INT game since McKenzie during the 1999 season (Jan. 2, 2000). Finished the game with a team-high four passes defensed. First INT came at the end of an impressive three-play sequence in the fourth quarter, where he defended three consecutive passes from QB Matt Schaub intended for WR Keshawn Martin. Made his first INT on a fade in the end zone that he first tipped to himself, and then intercepted behind the goal line. Made the second INT on the Texans' next possession when he was trailing WR DeVier Posev in a deep zone coverage and was able to corral a deflection by S Jerron McMillian and return it 20 yards... At St. Louis (Oct. 21): Made his first career start at RCB in the absence of Shields. Finished with five tackles (three solo) and an INT. Marked his fourth INT since the Week 5 game at Indianapolis, allowing him to become the first Packers rookie since Flynn in 1984 to have four over a three-game span... At Chicago (Dec. 16): Appeared on 28 plays with Shields returning to the starting lineup. Snagged his sixth INT of the season just before halftime when he was matched in man coverage with WR Devin Hester from the slot. Returned it 24 yards to the Chicago 26-yard line and the offense would capitalize on the turnover just five plays later when QB Aaron Rodgers hit WR

James Jones for an 8-yard TD pass, giving Green Bay its first lead, 14-7, before halftime. The INT tied McKenzie (1999) for the fifth most by a rookie in franchise history.

COLLEGE: A two-time All-Southeastern Conference selection by both the league's coaches and writers who also earned various All-America recognition following his senior year... Appeared in 50 games with 37 starts during his four seasons, posting 198 tackles (148 solo), 15 interceptions, 46 passes defensed and three forced fumbles...Set the school record for passes defensed in both a career and single season (17 in both 2010 and 2011) and his interception total also tied Leonard Coleman (1980-83) for the most in school history... Started all 37 games over his final three seasons and posted 13 of his 15 career INTs over the final two...Earned his degree in sociology, graduating in May 2013... Senior season (2011): Started all 13 games, earning second-team All-SEC honors from the coaches and media for the second straight season...Named second-team All-American by the Walter Camp Foundation, Rivals.com and Yahoo! Sports...Registered a career-high seven interceptions, which tied him for No. 3 in the nation...Recorded 62 tackles (46 solo), including 61/2 for loss...Matched his career high with 17 passes defensed and added a forced fumble...Also saw action on offense, carrying the ball five times for 60 yards (12.0 avg.) on the season... Posted a 50-yard interception return for a TD vs. Connecticut (Sept. 10), the first score of his career, with just under seven minutes remaining to tie the game at 21 in an eventual 24-21 Vanderbilt win...Posted a career-high two interceptions at South Carolina (Sept. 24)...In final collegiate game, matched his career high with two interceptions and added eight tackles vs. Cincinnati (AutoZone Liberty Bowl, Dec. 31)...Junior season (2010): Started all 12 contests and earned second-team All-SEC recognition from both the coaches and media...Posted career-best 17 passes defensed, good for No. 1 in the SEC and No. 3 in the country...Recorded six interceptions, which ranked second in the conference and tied for fifth nationally... Registered career highs in tackles (70) and solo tackles (59)... Posted at least one pass defensed in 10 of 12 games and at least three tackles in 11 of 12...Recorded eight tackles and

LOGO HISTORY

1950-53: In their first season after Curly Lambeau's 31-year reign, the "New Packers" introduce their first identifying mark; the logo is also present on 1950 stock



certificates. It changes colors over the four years, as the team experiments with several uniform combinations

1993: Commemorative logo, worn on jersey during '93 season, signifying the team's 75th professional season, since its birth in 1919. Wearing logo, team earned first playoff berth in 11 years, kicking off string of six straight postseason trips.





1954-61: Looking for a fresh look with new coach Lisle Blackbourn, the team unveils new uniforms and a new mark. The logo locates both Green Bay and Milwaukee on a Wisconsin silhouette. The passer wears No. 41, worn two decades earlier by both Arnie Herber and Clarke



2003: Patch team wore for first two home games of '03 to commemorate rededication of Lambeau Field, following threevear. \$295-million renovation.

1959-74: Sideline logo, worn on hats, shirts and jackets by coaches, equipment managers and trainers at both games and practice. Coincided with Vince Lombardi's first season, then retained by Phil Bengtson and Dan Devine.



2006: Commemorative mark recognizing the 10th anniversary of the team's Super Bowl XXXI triumph over the New England Patriots





1961-69: The primary logo during the Lombardi era, used on official Packers stationery and publications. The team won five world championships under the mark. Before the '69 season, after Lombardi's departure to Washington, team letterhead shifts to a helmet logo. The mark still sees use into the 70s, though.

1961-present: First and only helmet logo in team history, designed for Lombardi by equipment manager Dad Braisher and first applied to Packers headgear in 1961. After introducing the G. the team immediately won two world titles (1961-62), and five



over the mark's first seven years. Borrowed by scores of high schools and colleges.



2007: Emblem celebrating the 50th anniversary of venerable Lambeau Field, worn on home jerseys and painted in the end zones on the worldfamous stadium grass.

an interception at Ole Miss (Sept. 18)...Intercepted a pass in his fourth consecutive game vs. Eastern Michigan (Oct. 9)... Registered nine tackles and an INT vs. South Carolina (Oct. 23)... Sophomore season (2009): Started all 12 games, but missed most of two contests due to injury...Topped the team with a career-high 81/2 tackles for loss...Ranked fifth on the team in total tackles (58) and solo stops (40)...Ranked second on the squad in passes defensed (nine) and interceptions (two)...Had three or more tackles in 11 of 12 games... Earned the team's Defensive Player of the Week Award after contributing a career-high 13 tackles, highlighted by four tackles for loss at LSU (Sept. 12)...Posted the first interception of his career vs. Ole Miss (Oct. 3) when he picked off QB Jevan Snead...Earned the weekly recognition for the team for the second time on the season after posting six tackles and an INT vs. Georgia (Oct. 17)...Freshman season (2008): Played in all 13 games, one of only three true freshmen to see time on the season...One of those other players was fellow Packers defensive back Sean Richardson...Saw time as the nickel back and on the special teams coverage units...Posted eight tackles (three solo), a forced fumble and three passes defensed on the season...Contributed a forced fumble in 23-17 win at Ole Miss (Sept. 20)...Concluded freshman campaign with a season-high three tackles and two passes defensed in the team's Music City Bowl game vs. Boston College (Dec. 31).

PERSONAL: Given name Casey Hayward Jr. ...Born in Perry, Ga. ...Single...Has a half-brother also named Casey Hayward...High school: Was a three-year starter at QB and a two-year starter at DB for Perry (Ga.) High School... Earned Region 4-AAA Offensive Player of the Year honors and all-state recognition on defense as a senior... Was a threeyear team captain and a four-year member of the squad's leadership council...Finished career with 39 TD passes and 36 rushing TDs...Added four career INTs, three of which he returned for TDs...Rushed for 1,284 yards and 18 TDs and passed for 1,300 yards and 18 TDs as a senior...Also was a four-year letterman in basketball and a three-year letterman in track...Participated in the triple jump, long jump, 100 meters and multiple relay teams...Community involvement: Appeared at the Jerry Parins Cruise for Cancer last June and also made a surprise visit to Martin Luther King Elementary school around Christmas to deliver gifts to a first-grade class that included his bike rider from the previous training camp... Hobbies/interests: Enjoys playing video games and watching A&E, listing The First 48 and Criminal Minds as his favorite shows...Names Kobe Bryant, Kevin Durant, Tom Brady and Aaron Rodgers as his favorite athletes...Lists The Dark Knight as his favorite movie and Young Jeezy, Future and TI as his favorite musical acts...Attended the 2013 NFL Honors Awards Show in New Orleans the night before Super Bowl XLVII... Traveled to Miami during the 2013 offseason...Residence: Nashville, Tenn.

CASEY HAYWARD'S PRO STATISTICS

				-1	аскіе	s—				inte	rcept	ions		-	ump	iles
Year	Team	GP	GS	Tot	Solo	<u>Asst</u>	Sk	Yds	No	Yds	Lg	TD	PD	FF	FR	Yds
2012	Green Bay	16	7	55	43	12	0	0	6	81	Ō	0	25	1	0	0
PLAY	OFFS			—Т	ackle	s—				Inter	cepti	ons		F	umb	les
Year	Team	GP	GS	Tot	Solo	Asst	Sk	Yds	No	Yds	Lg	TD	PD	FF	FR	Yds
2012	Green Bay	2	0	2	2	0	0	0	0	0	0	0	0	0	0	0

Tables

Additional statistics: Career interceptions — Matt Schaub (2), Sam Bradford, Jay Cutler, Andrew Luck, Matthew Stafford. Special teams tackles — 5 in 2012, 2 in '12 playoffs.

NFL debut: vs. San Francisco, 9/9/12 First NFL start: at St. Louis, 10/21/12

First NFL interception: at Indianapolis, 10/7/12 (A. Luck)

CAREER TRANSACTIONS

D12 Selected by Green Bay Packers in second round (62nd overall) of '12 NFL Draft, April 27 (pick obtained from New England for Packers' thirdround and fifth-round selections)...Signed first contract, May 11.

HAYWARD'S SINGLE-GAME

Intercentions

CAREER HIGHS
Tackles Total
Interceptions 2, at Hou. (10/14/12)
Passes defensed 5 at Det (11/18/12)

CASEY HAYWARD GAME-BY-GAME

2012, GREEN BAY

Date	Орр	GP	GS	Tot	So	As	Sk	Yd	Int	Υd	Lg	TD	PD	FF	FR
09/09	SF-L	1	0	0	0	0	0	0	0	0	0	0	0	0	0
09/13	Chi-W	1	0	3	3	0	0	0	0	0	0	0	0	0	0
09/24 at	Sea-L	1	0	1	1	0	0	0	0	0	0	0	1	0	0
09/30	NO-W	1	0	8	6	2	0	0	0	0	0	0	1	0	0
10/07 at	Ind-L	1	0	2	2	0	0	0	1	0	0	0	1	0	0
10/14 at	Hou-V	V 1	0	0	0	0	0	0	2	37	37	0	4	0	0
10/21 at	StL-W	1	1	5	3	2	0	0	1	0	0	0	1	0	0
10/28	Jax-W	1	1	5	4	1	0	0	0	0	0	0	2	0	0
11/04	Ari-W	1	1	7	6	1	0	0	0	0	0	0	2	1	0
11/18 at	Det-W	1	1	5	4	1	0	0	1	20	20	0	5	0	0
11/25 at	NYG-L	_ 1	0	0	0	0	0	0	0	0	0	0	2	0	0
12/02	Min-V	/ 1	1	7	4	3	0	0	0	0	0	0	1	0	0

Date	Opp	GP	GS	Tot	So	As	Sk	Yd	Int	Yd	Lg	TD	PD	FF	FR
12/09	Det-V	/ 1	1	6	5	1	0	0	0	0	0	0	2		0
12/16 at	Chi-W	/ 1	0	1	1	0	0	0	1	24	24	0	1	0	0
12/23	Ten-V	V 1	1	3	3	0	0	0	0	0	0	0	1	0	0
12/30 at	Min-L	. 1	0	2	1	1	0	0	0	0	0	0	1	0	0
'12 TOT	ALS	16	7	55	43	12	0	0	6	81	37	0	25	1	0
'12 TOT 01/05		_			_		0	_	_	_	_	0	25 0	1	0
	Min-V	V: 1	0	0	2	0		0	_	0	0	_	_	1 0 0	0 0
01/05	Min-V SF-L ²	V: 1 1	0	0	2	0	0	0	0	0	0	0	0	1 0 0	0



DAVONHOUSE

CORNERBACK - NEW MEXICO STATE

Third NFL Season Third Packers Season

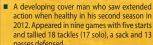
Ht: 6-0 Wt: 195 • Born: July 10, 1989 • NFL Games Played/Started: 11/5 • Acquired: D4-11

PRO HIGHLIGHTS:

- Carried the momentum of a strong offseason into the 2012 training camp, where he was vying to start opposite veteran Tramon Williams as the No. 2 CB in the team's base defense.
- Suffered a shoulder injury on special teams late in the pre-season opener at San Diego (Aug. 9), a setback that sidelined him for the remainder of the summer and the first six weeks of the regular season.
- Following an injury to CB Sam Shields (shin/ankle), made his season debut in Week 7 at St. Louis and went on to start five of the next six contests, seeing the most extended action of his young career.
- Finished the season with 18 tackles (17 solo) and a sack, and tied for fourth on the club with 13 passes defensed.
- ➤ Also contributed regularly on special teams, highlighted by his blocked punt in Week 8 vs. Jacksonville that LB Dezman Moses recovered in the end zone for a TD. The play marked the Packers' first blocked punt since Sept. 29, 2003 (LB Marcus Wilkins), and the first that was returned for a TD since Dec. 2, 1990 (S Tiger Greene).
- Initially competed for the fourth cornerback job early in his first training camp as a rookie in 2011, but suffered injuries that saw him miss much of the preseason.
- Appeared in just two games as a rookie, playing only on special teams, where he was credited with one tackle.

2012 SEASON: Made noticeable improvement throughout the offseason program and entered training camp in a competitive battle for the No. 2 CB position in the team's base defense... Started the preseason opener at San Diego (Aug. 9) and turned in an impressive outing with four tackles (three solo, one for loss) and a pass defensed before injuring his shoulder on the punt coverage team in the third guarter...The injury sidelined him for the remainder of the preseason and the first six weeks of the regular season...Saw extended playing time after fellow CB Shields suffered a shin/ankle injury and went on to start five of the ensuing six games after returning to action in Week 7 at St. Louis (Oct. 21)...Finished the season with 18 tackles (17 solo) and his first career sack, and tied for fourth on the club with 13 passes defensed...Was one of 15 Packers to record a sack in . 2012, a total that ranked second in the NFL (Cleveland – 16) and tied a franchise record (1987)...Also factored on special teams, where he blocked a punt and posted two tackles on the coverage units... At St. Louis (Oct. 21): Made his season debut after Shields (shin/ankle) was rendered inactive due to injury. Served as the team's dime CB and made one tackle and a team-high three passes defensed, the first defensive statistics of his career...Vs. Jacksonville (Oct. 28): Started his first career game as the team's third CB minus Shields. Appeared on 55 plays and finished with two solo tackles and two passes defensed. Also had a key hand in one of the game's deciding plays when he blocked a second-quarter punt that was recovered by Moses in the end zone for a TD. On the play, moved down toward the line of scrimmage from his jammer position on the perimeter. Came through unblocked from the left side of the rush to make a perfect block of P Bryan Anger's kick, deflecting it backward toward the end zone where Moses secured it. Marked the Packers' first blocked punt since Sept. 29, 2003 (Wilkins), and the first that was returned for a TD since Dec. 2, 1990 (S Ti-

AT A GLANCE ...





- In Week 8 of 2012 vs. Jacksvonille, he recorded the Packers' first blocked punt since Sept. 29, 2003 (LB Marcus Wilkins), and saw LB Dezman Moses make it the first to be returned for a TD since Dec. 2, 1990 (5 Tiger Greene).
- Earned first-team All-Western Athletic Conference honors as a junior and senior.
- Finished his career ranked first in school history in interception return yardage with 319 and tied for sixth with 11 INTs.
- Named to the Jim Thorpe Award watch list in 2010 and was an honorable mention All-America selection by The NFL Draft Report as a senior.
- Tied an NCAA record when he returned an interception 100 yards for a TD vs. Idaho in 2007.
- Was the first player to be drafted by the Packers out of New Mexico State in franchise history, and was the first Aggie drafted since S Siddeeg Shabazz (Oakland, seventh round) in 2003.
- Older brother, Reace, was a sixth-round draft choice of the Oakland Athletics in 2008, but recently retired from baseball and is pursuing a football career as a running back at Division II McMurry University in Texas, where his head coach is Hal Mumme, who was also Davon's head coach at NMSU.

ger Greene)...At Detroit (Nov. 18): Started his third straight game with the defense opening in its nickel alignment. Appeared on all 72 defensive plays and finished with two tackles (both solo), his first career sack and two passes defensed. Sack came in the fourth quarter when he dropped QB Matthew Stafford for a 3-yard loss. Contributed to a pass defense that limited Staford to just 17-of-39 passing for 266 yards, two INTs and a 54.0 rating (a season-low through 10 games).

2011: Played in just two games during the regular season, appearing on special teams, where he recorded one tackle... Was listed as a gameday inactive 12 times, and dressed but did not play for two others...Suffered a hamstring injury during the first week of training camp and missed key practices and preseason competition before returning for the team's third exhibition game at Indianapolis (Aug. 26)...Injured his ankle the following week in the preseason finale vs. Kansas City (Sept. 1), and was inactive for the season opener vs. New Orleans (Sept. 8... Vs. Denver (Oct. 2): Was active on gameday for the first time, but did not see any action...At Minnesota (Oct. 23): Was again part of the active roster as a reserve in the absence of Shields (concussion), making his NFL debut on special teams, but not recording any statistics... Vs. Detroit (Jan. 1): Appeared for the second time during the regular season, again seeing action on special teams, where he registered his first career tackle after running WR Stefan Logan out of bounds following a 14-yard return of a safety punt in the first quarter...2011 Draft: Was selected by the Packers in the fourth round with the 131st overall selection. Became the first player drafted by Green Bay out of New Mexico State in franchise history, and was the first Aggie selected since S Siddeeq Shabazz was drafted by Oakland in 2003 in the seventh round.

COLLEGE: Standout cornerback who earned first-team All-Western Athletic Conference honors as a junior and senior... Stepped into the starting lineup midway through his true freshman season and started every game the rest of his career for the Aggies, appearing in 50 games with 43 starts...Playmaker who finished his career ranked first in school history in interception return yardage with 319 and tied for sixth with 11 INTs...Returned three interceptions for touchdowns during his career, highlighted by a 100-vard return for a score vs. Idaho as a true freshman in 2007...Set a school single-season record with 171 return yards on four interceptions as a freshman, an average of 42.8 yards per return...Also recovered three fumbles during his career...Earned a degree in family consumer science...Senior season (2010): Earned first-team All-WAC honors, posting 57 tackles, two interceptions and 12 passes defensed...Received honorable mention All-America recognition from The NFL Draft Report...Started all 12 contests for the Aggies on his way to earning first-team All-WAC honors for the second straight season...Earned honorable mention All-America honors and was rated the best defensive back prospect in the WAC by The NFL Draft Report... Named to the watch list for the Jim Thorpe Award, which is presented annually to the top defensive back in college football...Registered 57 tackles (29 solo), two interceptions, including one for a TD, 12 passes defensed and a forced fumble...Matched his season high with eight stops (four solo), while adding a forced fumble and an interception vs. New Mexico (Oct. 9)...Closed out his college career with a 48-yard INT return for a TD in the third guarter vs. Hawaii (Nov. 27)...Junior season (2009): Started all 13 games and was named first-team All-WAC...Led the conference with 16 passes defensed and paced the team with four interceptions...Recorded two TDs on the season, a fumble return for a TD at Louisiana Tech (Oct. 17) and an INT for a score at Hawaii (Nov. 14)...Became the first Aggie since Gary Jessie in '95 to score on both in the same season...Registered a career-high 68 tackles (42 solo)...Led the team with seven tackles (six solo) and added his first INT of the season at San Diego State (Oct. 3)...Scooped up a fumble and returned it 38 yards at Louisiana Tech (Oct. 17), his first career fumble return for a TD...Returned an interception 58 yards for a TD, breaking the school record for career interception return yardage at Hawaii (Nov. 14)...Posted a career-high nine tackles (seven solo), along with a career-best four passes defensed at Boise State (Dec. 5)...Sophomore season (2008): Opened all 12 contests and recorded 40 tackles (26 solo), two interceptions, eight passes defensed and two fumble recoveries...Part of a pass defense that led the WAC and finished third in the nation by allowing just 159.4 yards per game...Recorded six tackles (four solo) and an INT that he returned 42 yards at Nevada (Oct. 11)...Came up with key play when he recovered a fumble near the red zone in the fourth guarter to help preserve the

Aggies' 34-33 victory at UTEP (Dec. 5)...Freshman season (2007): Appeared in all 13 games as a true freshman, moving into the starting lineup midway through the season to open up the final six contests...Set a school record with 171 interception return yards on a team-leading four INTs...Finished the season with 37 tackles (21 solo) and 12 passes defensed...In just his second career start vs. Idaho (Oct. 20), tied an NCAA record with a 100-yard INT return for a TD in the second quarter...Added another INT later in the quarter, returning it 64 yards to set a single-game conference record with 164 yards in INT returns...Earned WAC Defensive Player of the Week honors for the performance.

PERSONAL: Given name Davon Thomas House...Nicknamed "Devo"...Married, wife's name is Leatricia...Born in Van Nuys, Calif. ...Older brother, Reace, was a sixth-round draft choice of the Oakland Athletics in 2008, but retired from baseball in 2011 and is pursuing a football career at Division II McMurry University in Abilene, Texas...The head coach at McMurry is Hal Mumme, who was also Davon's head coach at NMSU...Reace was drafted as an outfielder in the 49th round of the 2007 MLB Draft by the Atlanta Braves, but was drafted the next year by the A's after attending the College of the Canyons (Calif.)...Sister, Vanessa, plays softball at San Jose State... High school: Earned All-Golden League honors and All-CIF recognition as a senior at Palmdale (Calif.) High...Helped the Falcons to a 9-2 overall record in 2006 on the way to their fifth Golden League title...Participated in the Next Level All-Star Game and was named the game's Most Valuable Player... Didn't play football until his junior season...Played flanker as a junior before moving to cornerback for his senior season... Also an All-Golden League selection in baseball and track and field...Community Involvement: Became extremely active in the Green Bay community upon his arrival in 2011, committing time to various charitable endeavors...Attended the annual Families of Children with Cancer holiday party... Has supported the Boys and Girls Club of the Fox Valley and also participated in the Edgar Bennett Celebrity Bowl-A-Thon...Played as part of a corporate foursome in the Green Bay Packers Golf Invitational and has participated in the last two Donald Driver Celebrity Softball games, taking home the home run derby title in 2012...Volunteered at a day care center in Las Cruces, N.M. ... Umpired youth baseball games when he was in high school... Hobbies/interests: Enjoys playing video games and poker and relaxing at home...Lists Ken Griffey Jr., Charles Woodson and Tramon Williams as his favorite athletes... Enjoys watching NFL Network and Discovery Channel, naming Deadliest Catch and River Monsters as his favorite TV shows...Names The Other Guys as his favorite movie and Lil Wayne as his favorite musical artist...Residence: Palmdale, Calif.

DAVON HOUSE'S PRO STATISTICS

				—т	ackle	s—				Inte	rcept	ions		F	umb	les
Year	Team	GP	GS	Tot	Solo	<u>Asst</u>	Sk	Yds	No	Yds	Lg	TD	PD	FF	FR	Yds
2011	Green Bay	2	0	0	0	0	0	0	0	0	Ō	0	0	0	0	0
2012	Green Bay	9	5	18	17	1	1	3	0	0	0	0	13	0	0	0
NFL to	otals (two years)	. 11	5	18	17	1	1	3	0	0	0	0	13	0	0	0
Inactiv	e for Packers' game	s in 2	011 a	nd 20	12 play	offs/			,							

Additional statistics: Blocked Bryan Anger punt attempt, vs. Jacksonville, 10/28/12. Career sacks — Matthew Stafford. Special teams tackles — 1 in 2011, 2 in 2012; NFL total: 3.

NFL debut: at Minnesota, 10/23/11 First NFL start: vs. Jacksonville, 10/28/12

HOUSE'S SINGLE-GAME CAREER HIGHS

CAREER HIGHS
<u>Tackles</u> Total
Solo
Passes defensed 3

CAREER TRANSACTIONS

■ 2011 Selected by Green Bay Packers in fourth round (131st overall) of '11 NFL Draft, April 30...Signed first contract, July 30.

DAVON HOUSE GAME-BY-GAME

201	1, G	REEN	BAY
	•		

	, _	00.	_		~		٥.								
Date	Opp		<u>65</u>	lot	50	As					Lg	וטו	<u> </u>	<u> </u>	FK.
09/08	NO-V	I					(inac	tive))					
09/18 at	Car-V	V					(inact	tive))					
09/25 at	Chi-V	V					(inact	tive))					
10/02	Den-\	N					(did	d not	pla	ıy)					
10/09 at	Atl-W	1					(inac	tive))					
10/16	StL-V	V					(inact	tive))					
10/23 at	Min-\	N 1	0	0	0	0	0	0	0	0	0	0	0	0	0
11/06 at	SD-W	/					(inact	tive))					
11/14	Min-\	N					(inac	tive))					
11/20	TB-W	1					(inact	tive))					
11/24 at	Det-V	V					(inact	tive))					
12/04 at	NYG-	W					(inact	tive))					
12/11	Oak-\	Ν					(inact	tive))					
12/18 at	KC-L						(did	d not	pla	ıy)					
12/25	Chi-V	V					(inact	tive))					
01/01	Det-V	V 1	0	0	0	0	0	0	0	0	0	0	0	0	0
'11 TOT	ALS	2	0	0	0	0	0	0	0	0	0	0	0	0	0
01/15	NYG-	L1					(inact	tive))					

2012, GREEN BAY

Date		GΡ	GS :	Tot		As						TD	PD	FF	FR
09/09	SF-L				(inact	ive	— 5	shou	ılde	r)				
09/13	Chi-W				(inact	ive	— 5	shou	ılde	r)				
09/24 at	Sea-L				(inact	ive	— 5	shou	ılde	r)				
09/30	NO-W				(inact	ive	— 5	shou	ılde	r)				
10/07 at	Ind-L				(inact	ive	— 5	shou	ılde	r)				
10/14 at	Hou-W				(inact	ive	— 5	shou	ılde	r)				
10/21 at	StL-W	1	0	1	1	0	0	0	0	0	0	0	3	0	0
10/28	Jax-W	1	1	2	2	0	0	0	0	0	0	0	2	0	0
11/04	Ari-W	1	1	5	4	1	0	0	0	0	0	0	1	0	0
11/18 at	Det-W	1	1	2	2	0	1	3	0	0	0	0	2	0	0
11/25 at	NYG-L	1	1	3	3	0	0	0	0	0	0	0	3	0	0
12/02	Min-W	1	0	2	2	0	0	0	0	0	0	0	2	0	0
12/09	Det-W	1	1	3	3	0	0	0	0	0	0	0	0	0	0
12/16 at	Chi-W	1	0	0	0	0	0	0	0	0	0	0	0	0	0
12/23	Ten-W	1	0	0	0	0	0	0	0	0	0	0	0	0	0
12/30 at	Min-L				(inact	ive	— 5	shou	ılde	r/hi	p)			
'12 TOT	TALS	9	5	18	17	1	1	3	0	0	0	0	13	0	0
01/05	Min-W					(i	nac	tive)							
01/12 at	SF-L ²					(i	nac	tive)							
PLAYO	FFS	-	-	-	-	-	-	-	-	-	-	-	-	-	-

NFC Wild Card Playoff; NFC Divisional Playoff

PACKERS AMONG THE BEST IN THE POSTSEASON

NFC Divisional Playoff

On the heels of 15 playoff appearances in the last 20 years, including three trips to the Super Bowl, the Packers own the second-best postseason winning percentage in National Football League history. They have won 30 of 48 playoff games, starting with their first-ever postseason contest – the 1936 NFL championship, a 21-6 victory over the Boston Redskins. The standings:

<u>Franchise</u>	<u>w</u>	<u>L</u>	Pct	Pts	Орр
Baltimore Ravens	14	7	.667	456	318
Green Bay Packers	30	18	.630	1,191	985
Pittsburgh Steelers	33	21	.611	1,283	1,123
Carolina Panthers	6	4	.600	219	203
San Francisco 49ers	28	19	.596	1,201	994
*New England Patriots		17	.585	904	834
*Oakland Raiders	25	18	.581	1,028	797
Dallas Cowboys	33	25	.569	1,355	1,098
*Washington Redskins	23	18	.561	819	707
Denver Broncos	18	17	.514	768	900
New York Giants		24	.500	865	889
Miami Dolphins		20	.500	789	875
Houston Texans		2	.500	91	84
Philadelphia Eagles		20	.487	757	720
Chicago Bears		18	.486	751	726
Buffalo Bills		15	.483	681	658
New York Jets		13	.480	510	508
*Indianapolis Colts		21	.475	794	820
*Arizona Cardinals		7	.462	305	361
Jacksonville Jaguars		6	.455	262	288
*St. Louis Rams		24	.442	770	944
Seattle Seahawks		12	.429	473	482
New Orleans Saints		8	.429	364	412
*Tennessee Titans		19	.424	579	762
Minnesota Vikings		27	.413	910	1,041
Tampa Bay Buccaneers		9	.400	230	279
Detroit Lions		11	.389	393	449
*San Diego Chargers		16	.385	488	592
Atlanta Falcons		12	.368	399	489
*Kansas City Chiefs		14	.364	347	475
Cleveland Browns		20	.355	629	728
Cincinnati Bengals	5	11	.313	300	362

*— Arizona totals include two games when franchise was in Chicago (won 28-21, lost 7-0) and three games when franchise was in St. Louis (lost 30-14, lost 35-23, lost 41-16); Indianapolis totals include 15 games when franchise was in Baltimore (won 8, lost 7, 264 points scored, 262 points allowed); Kansas City totals include one game while franchise was Dallas Texans (won 20-17); New England totals include two games when franchise was in Boston (won 26-8, lost 51-10); Oakland totals include 12 games when franchise was in Los Angeles (won 6, lost 6, 268 points scored, 224 points allowed); St. Louis Rams totals include one game when franchise was in Cleveland (won 15-14) and 32 games played when franchise was in Los Angeles (won 12, lost 20, 486 points scored, 683 points allowed); San Diego totals include one game when franchise was in Los Angeles (lost 24-16); Tennessee totals include 22 games when franchise was in Houston and known as the Oilers (won 9, lost 13, 371 points scored, 533 points allowed); Washington totals include one game when franchise was in Boston (lost 21-6).

HUGHES



KEVINHUGHES

TACKLE - SOUTHEASTERN LOUISIANA

Second NFL Season First Packers Season

Ht: 6-4 Wt: 304 • Born: August 6, 1988 • NFL Games Played/Started: 3/0 • Acquired: FA-13

PRO HIGHLIGHTS:

- > Signed by Green Bay as a free agent on Feb. 1, 2013, after spending six weeks on San Diego's practice squad in 2012
- > Appeared in three games for St. Louis in 2011, spending seven weeks on its 53-man roster.
- > Went to training camp with the Rams as a non-drafted free agent in 2011 and was waived in the final roster reduction.
- Was re-signed to the St. Louis practice squad for the first 10 weeks before being elevated to the active roster.

2012 SEASON: Signed to San Diego's practice squad on Nov. 21 and spent the final six weeks there before his contract expired after the season...Participated in training camp with St. Louis before being waived on Aug. 28...Appeared in three preseason games for the Rams.

2011 SEASON: Played in four preseason games for the Rams before being waived in the final roster cutdown... Was re-signed to the practice squad on Sept. 5...Signed to the active roster on Nov. 19...Activated on gameday in Weeks 11, 12 and 15 and appeared in all three games...Was a gameday inactive for the other four contests he was on the 53-man roster...Vs. Seattle (Nov. 20): Made his NFL debut, filling in at left tackle after Mark LeVoir was injured. Played the second half, helping the offense accumulate seven first downs in two quarters...2011 Draft: Signed by St. Louis as a non-drafted free agent on July 28.

COLLEGE: Was a three-year starter and four-year letterman for the Lions, finishing his career with 35 consecutive starts, including 22 at left tackle...Opened 36 games in all, 14 at RT and 22 at LT, including every game the last two years on the left side...Played in 44 career games...Earned his degree in general studies...Senior season (2010): Started all 11 games at left tackle...Named second-team All-Southland Conference and second-team All-Louisiana... Graded 80 percent or better in nine of 11 games...Recorded 47 knockdowns...Allowed just two sacks in 434 pass at-

AT A GLANCE ...

- Signed by Green Bay as a free agent on February 1, 2013.
- Was a member of San Diego's practice squad for the final six weeks of 2012.
- Spent seven weeks on St. Louis' active roster in 2011, appearing in three games.
- Was a three-year starter at tackle for Southeastern Louisiana, finishing his career with 35 consecutive starts.
- Earned second-team All-Southland Conference honors as a senior.

tempts on the season...Blocked for two quarterbacks who topped 1,000 yards (Tyler Beatty, 1,738; Brian Young, 1,012)...Recovered a fumble in the end zone for his first career touchdown vs. Texas State (Oct. 9)...Junior season (2009): Moved to left tackle before the season and started all 11 games at the new position... Earned honorable mention All-Southland Conference honors for the second straight season...Part of an offense that finished third in the Southland Conference in passing (282.9 yards per game)... Protected the blind side of QB Brian Babin, who finished third in the conference in passing (260.2 yards per game)... Helped offense total a season-high 565 yards (382 pass, 183 rush) in win vs. Union College (Sept. 10)... Sophomore season (2008): Started all 12 games at RT for the Lions...Earned honorable mention All-Southland Conference honors in his first season as a full-time starter...Redshirt freshman season (2007): Played in 10 games and started two, both at RT.

PERSONAL: Given name Kevin Michael Hughes Jr. ... Born in New Orleans...Married to Krystal...High school: Played his senior season at Amite (La.) High School after relocating following Hurricane Katrina...Previously played at Edna Karr High School (New Orleans) and was an All-District 4A selection as a junior...Hobbies/interests: Enjoys spending time with his wife and family...Is active at his local church...Residence: New Orleans.

KEVIN HUGHES' PRO GAMES PLAYED/STARTED

Year	Team GP	GS
2011	St. Louis	0

NFL debut: vs. Seattle, 11/20/11, with Rams

CAREER TRANSACTIONS

- ■2011 Signed by St. Louis Rams as a non-drafted free agent, July 29...Waived by Rams, Sept. 3...Signed by Rams to practice squad, Sept. 5...Signed from practice squad to active roster, Nov. 19.
- 2012 Waived by Rams, Aug. 27...Signed by San Diego Chargers to practice squad, Nov. 21.
- 2013 Signed by Green Bay Packers as a reserve/ future free agent, Feb. 1.



M.D. JENNINGS

SAFETY - ARKANSAS STATE

Third NFL Season Third Packers Season

Ht: 6-0 Wt: 187 • Born: July 25, 1988 • NFL Games Played/Started: 31/10 • Acquired: FA-11

PRO HIGHLIGHTS:

- ➤ Appeared in all 16 games in 2012, seeing his role expanded when he became the primary injury replacement for veteran Charles Woodson (collarbone) and went on to start the final nine regular-season games at free safety.
- > Registered the first defensive statistics of his career, finishing with 46 tackles (41 solo), six passes defensed and an INT that he returned for a touchdown.
- The INT came in the third quarter of a division showdown at Detroit (Nov. 18), and his 72-yard return for a score marked the longest INT return for a TD by a Packer since S Aaron Rouse's 99-yarder vs. Indianapolis, Oct. 19, 2008.
- ➤ Also factored on special teams for the second consecutive season, tallying a career-high 10 coverage tackles, a total that was tied for third on the club.
- Originally signed by Green Bay as a non-drafted free agent on July 28, 2011, and became one of 10 rookies and three non-drafted free agents to make the club's opening-day roster that season
- ➤ Was a healthy scratch for the season opener vs. New Orleans (Sept. 8), but played in each of the 15 regular-season games that followed, becoming the team's No. 3 safety after veteran Nick Collins suffered a season-ending neck injury in Week 2.
- ➤ Placed sixth on the team and third among rookies with nine special teams tackles in 2011, seeing eight of them come on the kickoff coverage team.

2012 SEASON: Saw significant action on both defense and special teams in his second season, appearing in all 16 games with 10 starts...Played from scrimmage for the first time in the season opener and then started his first career game as an extra DB in Week 7... Moved into the starting lineup permanently in Week 8 after Woodson suffered a broken collarbone in the second half at St. Louis (Oct. 21) the week prior...Started the final nine games at free safety, finishing the season with 46 tackles (41 solo), six passes defensed and an INT that he returned for a TD...Also contributed regularly on special teams for the second consecutive season, finishing with a career-high 10 tackles, tied for the third-highest total on the club... At Seattle (Sept. 24): Appeared in the game on both defense and special teams, but did not record any statistics. Was at the center of the controversial play that decided the game in Seattle's favor when he jumped to intercept a ball in the end zone as time expired. Despite what was ultimately ruled a simultaneous possession, an official review determined that the ball changed hands and was wrestled away by WR Golden Tate for a TD, giving the Seahawks a 14-12 victory (following PAT)...At St. Louis (Oct. 21): Received his first career start as the unit opened with three safeties. Appeared on 27 defensive plays, finishing with three solo tackles. Was also a key part of the well-executed surprise onside kick the Packers called late in the first quarter. On the play, teamed with CB Jarrett Bush to hit Rams CB Trumaine Johnson as he leapt to receive the ball, jarring it loose and allowing LB Jamari Lattimore to make the recovery... Vs. Jacksonville (Oct. 28): Started at FS with Morgan Burnett moving over to SS in the absence of the injured Woodson. Saw action on 65 plays and fin-

AT A GLANCE ...

- Saw the first scrimmage action of his career in 2012, appearing in all 16 games with 10 starts.
- aes 45
- Joined LBs Jamari Lattimore and Vic So'oto as the three non-drafted rookies to make the Packers opening-day roster in 2011.
- Tied for second among Packers rookies by playing in 15 games during his inaugural season, becoming a regular on special teams and posting nine tackles on the coverage units.
- Initials stand for "Melvin Delaine."
- Earned Sun Belt Conference Defensive Player of the Week honors for his performance at Auburn his senior year in 2010. Posted 11 tackles and a sack against the eventual national champion, and was the only player on his team to sack Heisman Trophy winner and future No. 1 overall draft pick QB Cam Newton.
- Lettered six times in baseball as a prep, having made the varsity team as a seventh grader in Calhoun City, Miss.

ished with seven tackles (six solo) and two passes defensed... At Detroit (Nov. 18): Made the most impactful play of his young career when he returned an interception 72 yards for a TD in the third quarter. INT was the first of his career and came when he picked off a QB Matthew Stafford throw that had been bobbled into the air by TE Tony Scheffler. He side-stepped a tackle attempt near the sideline early in the return and went untouched the rest of the way before being tackled into the end zone. The TD gave Green Bay a 14-10 lead and was the longest INT return for a TD by a Packer since S Aaron Rouse's 99-yarder vs. Indianapolis, Oct. 19, 2008.

2011: Made the club out of training camp as the team's No. 4 safety, joining LBs Lattimore and Vic So'oto as the three nondrafted free agents to make the opening-day roster in 2011... Put forth a strong preseason effort that included 15 tackles (10 solo) and an interception...Also displayed his versatility and value by recovering an onside kick in the third preseason game at Indianapolis (Aug. 26), allowing the Packers to drive for the game-winning FG...During the regular season, was one of only four rookies on the roster to appear in 15 or more games, joining WR Randall Cobb, LB D.J. Smith and TE Ryan Taylor... Became a factor on special teams, particularly on kickoff coverage, where he notched eight of his nine tackles, a total that ranked sixth on the team and third among rookies...Ascended to the No. 3 safety position on the depth chart following a season-ending neck injury to Collins in Week 2, but did not see the field on defense during the year... At Carolina (Sept. 18): Made his NFL debut, appearing only on special teams, but did not record any statistics... Vs. Minnesota (Nov. 14): Saw action on special teams, making a great effort by sustaining his block on S Eric Frampton all the way down the field, helping to spring Cobb's 80-yard punt return for a TD early in the first quarter...Vs. Tampa Bay (Nov. 20): Appeared on special teams, where he was credited with two tackles on the kickoff coverage unit. Also made a good block on S Corey Lynch at the start of Cobb's 55-yard punt return in the fourth quarter... At Detroit (Nov. 24): Bested his career high of two special teams tackles from the previous week by tying for a team high with three, recording all three stops on the kickoff team.

2012 REVIEW

COLLEGE: A four-year letterman and three-year starter who finished his career with 241 tackles, including 7½ for loss, eight interceptions and 15 passes defensed from the safety position...Named first-team All-Sun Belt Conference following his senior season in 2010 when he set or tied career highs in almost every statistical category... Earned his degree in physical education...Senior season (2010): Tallied a career-high 84 tackles (38 solo) and matched his career-best interception total with three...Was named the Sun Belt Conference Defensive Player of the Week for his efforts in the team's loss at eventual national champion Auburn (Sept. 4)...Led the team with 11 tackles against the Tigers, including 11/2 for loss and was the lone Red Wolf to sack eventual Heisman Trophy winner Cam Newton, also adding a forced fumble and a recovery in the game...Finished the season ranked No. 10 in the conference in tackles and tied for fourth in INTs...Junior season (2009): Started the first 11 games as part of a unit that ranked first in the conference in both yards allowed and scoring defense...Finished with 64 tackles (37 solo), an interception, six passes defensed and a team-high three fumble recoveries... Had a season-high 11 tackles at Louisville (Oct. 31)... Was also named to the Athletic Director's Honor Roll and the SBC Academic Honor Roll... Sophomore season (2008): Opened all 12 games in his first season as a starter, making 67 tackles. including three for loss, a team-high three interceptions and five passes defensed...Registered a career-high 13 tackles vs. Southern Miss (Sept. 13) and had six games with at least five tackles for an ASU defense that ranked No. 2 in the conference his sophomore year... Redshirt freshman season (2007): Saw action in 12 games as a reserve...Recorded 26 tackles

(12 solo), a sack and an interception on the season...First career sack came vs. SMU (Sept. 15) and first career INT came vs. Troy (Oct. 27).

PERSONAL: Given name Melvin Delaine Jennings... Born in Grenada, Miss. ... Has a 1-year old daughter, Malia... High school: Played CB, S and WR at Calhoun City (Miss.) High School...Was named first-team all-state after totaling 70 tackles, five INTs and 15 passes defensed his senior year for a team that went 12-1 and reached the third round of the state playoffs for Class 2A...Had 16 receptions for 363 yards (22.7 avg.) and four TDs on offense, while also returning two punts for TDs...Received second-team all-state honors as a junior after making 70 tackles and eight interceptions on the season...Lettered six times in baseball, having made the varsity team in seventh grade and also lettered twice in track, competing in a number of events...Excelled in academics. ranking No. 5 in his graduating class and receiving the United States National Minority Leadership Award in 2005...Community involvement: Attended the Packers PALS Program and Phoenix Fitness Fun Party in 2011...Volunteered at youth football camps and also at a prom-type gathering for senior citizens while in college... Hobbies/interests: Recalled his most memorable sports achievement as Arkansas State's 18-14 upset victory at Texas A&M during the 2008 season... Names Jerry Rice and Deion Sanders as his favorite athletes... Lists his favorite movie as Life and enjoys listening to hip-hop music...Residence: Calhoun City, Miss.

> 29 int 77 int 63 int

70 fum 41 int 27 int 35 fum 22 fum 5 int 99 int

50 int 80 int 58 int 9 int 1 fum 18 fum 25 fum 101 int 10 int 0 fum 31 fum 90 int

1 fum 77 int 50 int 34 fum 20 int 88 fum 33 int 26 int 18 fum 38 int 69 int 38 int 89 int 14 int

90 int

ALL-TIME D	EFENSIVE TOU	JCHDOWNS,	1950-2012
		,	

10/01/50	ChiB	R.Steiner	94 int	11/13/77+	- LARm	W.Buchanon
		W.Dryer	34 int	09/24/78	at SD	W.Buchanon
10/14/51	Phi	B.Summerhay		10/08/78	ChiB	S.Luke
11/02/52+	Phi	J.Martinkovic	17 fum	11/11/79+	- Min	M.Butler
11/23/52	DalT	A.Loomis	45 int	11/08/81+	NYG	E.Hood
10/18/53	BalC	V.Walker	54 int	01/16/83*	at DalC	M.Lee
11/08/53 at	ChiB	B.Dillon	49 int	10/02/83	TB	J.Anderson
12/12/53 at	LARm	C.Elliott	17 fum			M.Douglass
10/30/54 at	Phi	B.Dillon	42 int	10/17/83	Was	M.Douglass
10/14/56+	BalC	B.Dillon	42 int	09/23/84	at DalC	R.Brown
11/17/57+	LARm	B.Dillon	55 int	11/18/84-	- LARm	T.Lewis
09/28/58	ChiB	B.Dillon	37 int	10/13/85+	- Min	T.Lewis
11/13/60	DalC	R.Nitschke	43 int	11/10/85	at Min	M.Murphy
10/22/61 at	Min	D.Currie	21 int	12/15/85	at Det	M.Douglass
11/05/61 at	BalC	J.Whittenton	41 int	12/20/86	at NYG	K.Stills
09/30/62	ChiB	H.Adderley	50 int	10/28/90-		S.Patterson
11/22/62 at	Det	W.Davis	0 fum	10/27/91		B.Noble
10/25/64+	LARm	W.Wood	42 int	12/06/92+	- Det	T.Bennett
11/29/64 at	DalC	H.Jordan	60 fum	12/20/92	LARm	T.Bucklev
09/19/65 at	Pit	H.Adderlev	35 int	12/26/93	LARd	L.Butler
09/26/65+	BalC	H.Adderlev	44 int	01/08/94*	at Det	G.Teague
10/03/65	ChiB	L.Caffey	42 int	11/06/94-	- Det	B.Paup
11/21/65 at	Min	D.Hart	20 fum	10/22/95	Min	S.Jones
12/19/65 at	SF	H.Adderlev	13 int	01/06/96*	at SF	C.Newsome
09/10/66+	BalC	BJeter	46 int	09/15/96	SD	L.Butler
		L.Caffev	52 int	09/22/96	at Min	G.Koonce
10/16/66 at	ChiB	W.Wood	20 int	11/24/96	atLARm	D.Evans
10/23/66+	Atl	H.Adderley	68 int	09/01/97	ChiB	G.Wilkins
		D.Hart	40 int	10/05/97	TB	G.Wilkins
12/18/66 at	LARm	B.Jeter	75 int	11/02/97	Det	D.Sharper
10/08/67 at	Det	R.Nitschke	20 int	11/23/97	DalC	D.Sharper
10/30/67 at	StLC	H.Adderlev	12 int	12/20/97	Buf	D.Sharper
01/14/68 *	Oak	H.Adderley	60 int	09/06/98	Det	L.Butler
11/17/68+	NO	T.Brown	22 fum	11/09/98	at Pit	K.McKenzie
10/26/69	Atl	H.Adderley	80 int	12/27/98	at ChiB	K.McKenzie
11/16/69+	Min	D.Hart	85 int	09/26/99	Min	A.Edwards
10/25/70+	Phi	D.Hart	76 int	12/12/99	Car	K.McKenzie
10/08/72	ChiB	C.Williams	21 fum	12/03/00	at ChiB	T.Williams
11/05/72+	SF	K.Ellis	40 int	12/23/01	CleB	T.Williams
11/18/73 at	NE	K.Ellis	47 int	12/30/01	Min	M.McKenzie
12/02/73+	NO	J.Carter	42 int	09/22/02	at Det	M.Anderson
		A.Matthews	58 int	10/07/02		K.Gbaja-Biami
11/24/74	SD	K.Ellis	38 int	11/04/02	Mia	D.Sharper
10/12/75 at	:NO	M.McCoy	19 fum	11/10/02	Det	M.Anderson
09/12/76	SF	J.Gray	15 int	09/14/03	Det	A.Harris
11/07/76+	NO	F.Carr	10 int	12/07/03	ChiB	M.McKenzie

01/04/04	* Sea	A.Harris	52 int
10/17/04	at Det	D.Sharper	36 int
11/29/04	StLR	A.Carroll	40 fum
		M.Hawthorne	34 fum
12/19/04	Jax	D.Sharper	15 fum
01/02/05	at ChiB	D.Sharper	43 int
10/09/05	NO	A.Harris	22 int
		N.Barnett	95 int
09/24/06	at Det	M.Manuel	29 int
10/22/06	at Mia	C.Woodson	23 int
11/27/06	at Sea	A.Hodge	29 fum
12/31/06	at ChiB	N.Collins	55 int
40		P.Dendy	30 int
10/14/07	Was	C.Woodson	57 fum
11/04/07	at KC	C.Woodson	46 int
09/14/08	at Det	C.Woodson	41 int
		N.Collins	42 int
09/28/08	at TB	C.Woodson	62 int
10/19/08	Ind	N.Collins	62 int
		A.Rouse	99 int
11/09/08	at Min	N.Collins	59 int
11/16/08	ChiB	J.Hunter	54 fum
09/20/09	Cin	C.Woodson	37 int
10/05/09		C.Matthews	42 fum
11/26/09		C.Woodson	38 int
01/03/10	at Ari	C.Woodson	45 int
10/03/10	Det	C.Woodson	48 int
10/24/10	Min	D.Bishop	32 int
11/07/10	DalC	C.Matthews	62 int
01/15/11		T.Williams	70 int
01/23/11		B.Raji	18 int
02/06/11		N.Collins	37 int
10/02/11		C.Woodson	30 int
11/06/11		C.Peprah	40 int
11/06/11	at SD	T.Williams	43 int
12/04/11	at NYG	C.Matthews	38 int
12/11/11		E.Walden	5 fum
11/18/12		M.Jennings	72 int
12/09/12	Det	M.Daniels	43 fum
01/12/13	fat SF	S.Shields	52 int
* – denot	os plavoff	game	
+ - Milwa		game	
1 - 1411144	unce		

M.D	M.D. Jennings' Pro Statistics														
			—Т	ackle	s—				Inte	rcept	ions		F	umb	les
Year	Team GI	GS	Tot	Solo	<u>Asst</u>	Sk	Yds	No	Yds	Lg	TD	PD	FF	FR	Yds
2011	Green Bay1	5 0	0	0	0	0	0	0	0	Ō	0	0	0	0	0
2012	Green Bay10	3 10	46	41	5	0	0	1	72	72t	1	6	0	0	0
NFL totals (two years)31		10	46	41	5	0	0	1	72	72t	1	6	0	0	0
PLAY	OFFS		—T	ackle	s—				Inter	cepti	ons		F	umb	les
Year	Team GF	GS	Tot	Solo	Asst	Sk	Yds	No	Yds	Lg	TD	PD	FF	FR	Yds
2011	Green Bay	0	0	0	0	0	0	0	0	Ō	0	0	0	0	0
2012	Green Bay	2 0	5	3	2	0	0	0	0	0	0	2	0	0	0
Posts	eason	3 0	5	3	2	0	0	0	0	0	0	2	0	0	0

Additional statistics: Career interceptions — Matthew Stafford. Special teams tackles — 9 in 2011, 10 in 2012; NFL total: 19.

NFL debut: at Carolina, 9/18/11 First NFL start: at St. Louis, 10/21/12

First interception: at Detroit, 11/18/12 (M. Stafford)
Touchdowns (1): at Detroit, 11/18/12, 72-yard INT return
(M. Stafford)

CAREER TRANSACTIONS

2011 Signed by the Green Bay Packers as a non-drafted free agent, July 28.

JENNINGS '	SINGLE-GAME
CARE	ER HIGHS

<u>Tackles</u>

<u>Interceptions</u> 1, at Det. (11/18/12)

Passes defensed

M.D. Jennings Game-by-Game

2011, GREEN BAY

Date Opp GPGS Tot So As Sk Yd Int Yd Lg TD PD FF FR NO-W 09/08 (inactive) 0 0 0 0 09/18 at Car-W 1 0 0 0 0 0 0 09/25 at Chi-W 1 0 0 0 0 0 0 0 0 0 0 0 0 0 10/02 Den-W 1 0 0 0 0 0 0 0 0 0 0 0 0 0 10/09 at Atl-W 0 0 0 0 0 0 0 0 1 0 0 10/16 StL-W 1 0 0 0 0 0 0 0 0 0 0 0 0 0 10/23 at Min-W 1 0 0 0 0 0 0 0 0 0 0 0 0 0 11/06 at SD-W 1 0 0 0 n n 0 0 0 0 0 0 0 0 11/14 Min-W 1 0 0 0 0 0 0 0 0 0 0 0 0 0 11/20 TB-W 1 0 0 0 0 0 0 0 0 0 0 0 0 0 11/24 at Det-W 1 0 0 0 0 0 0 0 0 0 0 0 0 0 12/04 at NYG-W 1 0 Oak-W 1 0 0 12/25 Chi-W 1 0 0 0 0 0 0 0 0 0 0 0 0 0 01/01 Det-W 1 0 0 0 0 0 0 0 0 0 0 0 0 '11 TOTALS 15 0 0 0 0 0 0 0 0 0 0 0 0 01/15 NYG-L₁ 1 0 0 0 0 0 0 0 0 0 0 0 0 0

NFC Divisional Playoff

2012, GREEN BAY

Opp GPGS Tot So As Sk Yd Int Yd Lg TD PD FF FR Date 09/09 SF-I 1 0 0 0 0 n 0 0 0 0 Ω 0 0 09/13 Chi-W 1 0 0 0 Λ n 0 0 0 0 Λ 0 0 0 09/24 at Sea-L 1 0 0 0 0 0 0 0 0 0 0 0 0 0 09/30 NO-W 1 0 0 0 0 0 0 0 0 0 0 10/07 at Ind-L 0 0 0 0 0 0 0 0 0 0 10/14 at Hou-W 1 0 8 8 0 0 0 0 0 0 0 0 0 10/21 at StL-W 1 3 3 0 0 0 0 0 0 1 0 0 0 10/28 Jax-W 1 6 N n Ω 0 0 n 1 11/04 Ari-W 1 1 3 1 2 0 0 0 0 0 0 2 0 11/18 at Det-W 1 1 2 2 0 0 0 1 7272t 0 11/25 at NYG-L 1 1 5 4 1 0 0 0 0 0 0 0 0 12/02 Min-W 1 4 4 0 0 0 0 0 0 0 Det-W 1 4 0 0 12/09 4 0 0 0 0 12/16 at Chi-W 1 1 3 2 1 0 0 0 0 0 0 0 0 0 12/23 Ten-W 1 1 2 2 0 0 0 0 0 0 0 0 0 12/30 at Min-L 1 1 3 3 0 0 0 0 0 0 0 0 0 12 TOTALS 16 10 46 41 5 0 0 1 7272t 1 6 0 0 01/05 Min-W: 1 0 3 2 1 0 0 0 0 0 0 01/12 at SF-L2 1 0 2 1 1 0 0 0 0 0 0 1 0 0 5 3 2 0 0 0 0 0 0 2 0 0 **PLAYOFFS** 2 0 NFC Wild Card Playoff; NFC Divisional Playoff

PACKERS' LONGEST WINNING AND LOSING STREAKS, VS. ONE OPPONENT

	WINNING STREAKS, ALL-TIME
15	Chicago Cardinals1937-46
10	Detroit
	Chicago Bears 1994-98
	Detroit
9	San Francisco1996-2010
	Philadelphia
	Plttsburgh Pirates/Steelers 1933-46

WINNING STREAKS, ACTIVE

6	Oakland	,
	San Diego1993-2012	,
5	Chicago 2010-12	2
4	Detroit	,
	St Louis 2007-12	,

LOSING STREAKS, ALL-TIME

Detroit
L.A. Rams
Chicago Bears
Miami
Chicago Cardinals1946-49
Minnesota1975-78
San Francisco

LOSING STREAKS, ACTIVE

3	Pittsburgh	1998-2012
2	Cincinnati	2005-12
	New England	2006-12

* regular-season games only

8

10LY



JOHNNY JOLLY

DEFENSIVE TACKLE - TEXAS A&M

Fifth NFL Season Fifth Packers Season

Ht: 6-3 Wt: 325 • Born: February 21, 1983 • NFL Games Played/Started: 48/39 • Acquired: D6a-06

PRO HIGHLIGHTS:

- ➤ Veteran defensive lineman who returns to the club following a three-year hiatus due to an NFL-issued suspension for violation of the league's substance-abuse policy. Had his suspension lifted by the commissioner on March 4, 2013, and rejoined the team in early June for the conclusion of the offseason program.
- > Started all 16 games for the second straight season in 2009, making the move from tackle to end in defensive coordinator Dom Capers' 3-4 scheme.
- ➤ Led the defensive line with 75 tackles (33 solo), along with a career-high 11 passes defensed that season.
- ➤ His 11 passes defensed in 2009 set a franchise record for defensive linemen (since team began recording the stat in 1980), eclipsing the mark of teammate Cullen Jenkins (nine in 2007), and was the most by an NFL defensive lineman in 2009.
- ➤ With a blocked field goal, an interception and a fumble recovery in '09, became the first Packer since CB Doug Evans in 1993 to record all three in the same season. One of only six NFL players to block a field goal in both the 2008 and 2009 seasons.
- Continued to show his run-stopping ability in role at left end as he was part of the Packers' top-ranked rushing defense in the NFL in '09 (a franchise-record 83.3 yards per game), the first time in club history that the team was No. 1 in the league against the run.
- Started all 16 games at defensive tackle in 2008 and posted a career-best 82 tackles (50 solo). Also recorded the team's first blocked field goal in three years vs. Indianapolis (Oct. 19, 2008) that season.
- ➤ In 2007, had season cut short by shoulder injury after starting seven of that season's first 10 games, alternating with Corey Williams, having landed starting interior spot alongside veteran Ryan Pickett following an impressive training camp.
- ➤ Had come on strong late in his rookie 2006 campaign, catching the coaching staff's eye with his work in practice, prompting him to be active for the final four contests after playing in just two of the first 12 games.
- ➤ In 48 career games over four seasons, has 192 tackles (100 solo) with two sacks, four fumble recoveries and 22 passes defensed.
- > Posted three batted passes in his first NFL start, the '07 season opener, vs. Philadelphia (Sept. 9).
- ➤ Was the first of the Packers' two selections in the sixth round (183rd overall) in 2006, missed the team's first postdraft minicamp because of an ankle injury, the likely reason he wasn't drafted earlier.

2010 - 2012 SEASONS: Suspended by the commissioner for violating the league's substance-abuse policy.

2009 SEASON: Started all 16 games for the second straight season and led the defensive line with 75 tackles (33 solo)...Also started team's playoff game...Led the line with a career-high 11 passes defensed, the most by a Packers defensive lineman since

AT A GLANCE ...

Posted a career-high 11 passes defensed in 2009, the most by a Packers defensive lineman since the team began recording the statistic in 1980. The 11 passes defensed led all NFL defensive linemen in '09.



- With a blocked field goal, an interception and a fumble recovery in '09, became the first Packer since CB Doug Evans in 1993 to record all three in the same season.
- One of only six NFL players to block a field goal in both 2008 and 2009
- Was the only Packers defensive lineman to play in all 32 games in 2008-09.
- A three-year starter at Texas A&M who started the final 35 games of his college career.
- The Packers' second sixth-round draft pick from the Texas A&M defensive line in as many years, joining 2005 selection Michael Montgomery.

the team began recording the statistic in 1980...The 11 passes defensed also led all NFL defensive linemen...Part of top-ranked rushing defense in the NFL (a franchise-record 83.3 yards per game), the first time in team history that the Packers were No. 1 in the league against the run...Had an INT, a sack, and led the line with two fumble recoveries... Vs. Chicago (Sept. 13): Posted the first INT of his career when he made an athletic, one-handed pick of QB Jay Cutler's screen pass intended for RB Matt Forté at Green Bay's 12 midway through the second quarter to halt a Chicago scoring opportunity. Led the defensive line with a seasonhigh eight tackles (four solo)... At St. Louis (Sept. 27): Came up the middle to block Josh Brown's 48-yard FG attempt with his left hand on the Rams' first possession; the block was the first by a Packer since Jolly's block of an Adam Vinatieri 45-yard attempt vs. Indianapolis in Week 7 in 2008. Recovered a fumble by QB Marc Bulger on the next series to set up a Mason Crosby FG; LB Aaron Kampman forced the fumble on a sack and Jolly made a diving catch...Vs. Minnesota (Nov. 1): Recovered a fumble in the first quarter at the Minnesota 21: shotgun snap went off of QB Brett Favre's leg as he approached the line to change play call, and ball was knocked down the field by a couple of players before Jolly recovered. Added six tackles (two solo)... Vs. Dallas (Nov. 15): Led defensive line with five tackles (one solo), including a stop of RB Marion Barber for a 1-yard loss on the opening play of the second half. Was also credited with two QB hits, a pressure, and a season-high two passes defensed... Vs. Baltimore (Dec. 7): On the Ravens' opening drive of the game, forced a fumble by RB Ray Rice at the Green Bay 18 that S Nick Collins recovered...At Chicago (Dec. 13): Led the defensive line with five tackles (two solo) along with a QB hit and a pressure. Posted his only sack of the season when he brought Cutler down for a 4-yard loss early in the fourth quarter, but picked up a 15-yard face-mask penalty on the play as he attempted to strip the ball... Vs. Seattle (Dec. 27): Led the line with five tackles (four solo), including a stop of RB Julius Jones for a 2-yard loss on third-and-2 from the Green Bay 7; Seahawks were forced to settle for a FG. Posted two passes defensed, the first coming when he tipped a Matt Hasselbeck pass intended for Jones with his right hand, nearly gathering the ball in for an INT as he fell to the ground. The pass breakup was his 10th of the season, giving him the record for Green Bay defensive linemen...**At Arizona (NFC Wild Card, Jan. 10):** Started and led the defensive line with four tackles (three solo).

2008: Started all 16 games for first time as a pro at RDT and made a career-high 82 tackles (50 solo), which ranked second on the defensive line...Tied for the lead on the line with five passes defensed...At Tampa Bay (Sept. 28): Led the defensive line with six tackles (five solo), including a stop of RB Earnest Graham for a 1-yard loss in the fourth quarter... Vs. Indianapolis (Oct. 19): Posted three tackles, including two for loss, combining with Brandon Chillar to stop RB Dominic Rhodes for a 1-yard loss in the first quarter and with Nick Barnett to bring down RB Chad Simpson for a 2-yard loss in the fourth guarter. Also blocked Vinatieri's 45-yard FG attempt midway through the third guarter, the first blocked FG by the Packers since Nov. 6, 2005 (Jenkins, vs. Pittsburgh)...At Minnesota (Nov. 9): Led the team with a career-high 13 tackles (nine solo), including a stop of RB Chester Taylor for no gain in the second quarter... Vs. Houston (Dec. 7): Posted eight tackles (six solo) and recovered RB Steve Slaton's third-quarter fumble at the Green Bay 18, returning it 3 yards...Vs. Detroit (Dec. 28): Tied for the team lead with eight tackles, including a stop of RB Kevin Smith for a 1-yard loss early in the second quarter.

2007: Started at RDT to open the season, rapidly ascending to the spot after a standout training camp and preseason...Played in the first 10 games with seven starts, alternating with Williams, before Week 11 shoulder injury ended his season...Was placed on injured reserve on Dec. 11...Registered 31 tackles (14 solo) and five passes defensed, with one sack...Vs. Philadelphia (Sept. 9): Made first NFL start in season opener, batting away a teamigh three passes and making five tackles (one solo)...At Minnesota (Sept. 30): Picked up a Vikings fumble and returned

it 19 yards; Favre threw his record-setting 421st career TD pass to Greg Jennings on the following drive to give Green Bay a 7-0 lead...Vs. Washington (Oct. 14): Started and posted seven tackles (four solo), stopping Clinton Portis for a 2-yard loss in the first quarter...At Kansas City (Nov. 4): Provided a key block on Charles Woodson's 46-yard INT TD return in the fourth quarter, blasting RB Priest Holmes out of the way...Vs. Minnesota (Nov. 11): Started and sacked QB Brooks Bollinger in the fourth quarter for his first NFL sack...Vs. Carolina (Nov. 18): Made a key block on Tramon Williams' first-quarter 94-yard punt return for a TD, knocking down center Justin Hartwig at Green Bay's 4-yard line just after Williams scooped up the ball, but injured his shoulder on the play. Returned to the game, but exited for good before halftime and missed the rest of the season.

2006: Sixth-round pick played in six games and was inactive for the other 10... Was inactive for a pair of five-game stretches, sandwiched around two games played in Weeks 7-8...Then played in each of the final four contests (the Packers were 6-0 with him in uniform)...Played from scrimmage in five games (73 snaps), collecting four tackles (three solo) and breaking up one pass...At Miami (Oct. 22): Played his first pro contest and saw 20 plays on defense, coming away with his first career tackle... Vs. Arizona (Oct. 29): Played season-high 21 snaps and made a solo tackle... At Chicago (Dec. 31): Had a pass defensed and two stops (one solo)...2006 Draft: First of the Packers' two selections in the sixth round (183rd overall). Green Bay acquired the choice from St. Louis with a fourth-round pick (109) - obtained earlier in the draft from the Eagles - for a third-round choice (93). The Packers originally picked up that third-round pick (93) from Atlanta after swapping with the Falcons the second-round choice obtained from Denver in the Javon Walker trade on Day 1 of the draft.

Joh	INNY JOLLY'S PI	3 05	STA	ГІЅТ	ICS											
			—т	ackle	s—			1	Inte	rcept	ions		F	umb	les	
Year	Team GP	GS	Tot	Solo	Asst	Sk	Yds	No	Yds	Lg	TD	PD	FF	FR	Yds	
2006	Green Bay6	0	4	3	1	0	0	0	0	0	0	1	0	0	0	
2007	Green Bay10	7	31	14	17	1	7	0	0	0	0	5	0	1	19	
2008	Green Bay16	16	82	50	32	0	0	0	0	0	0	5	0	1	3	
2009	Green Bay16	16	75	33	42	1	4	1	2	2	0	11	1	2	0	
2010	Green Bay		F	Reserv	e/Susp	ende	d									
2011	Green Bay		F	Reserv	e/Susp	ende	d									
2012	Green Bay		F	Reserv	e/Susp	ende	d									
NFL to	otals (four years) 48	39	192	100	92	2	11	1	2	2	0	22	1	4	22	
PLAY	OFFS		—Т	ackle	s—				Inter	cepti	ons		F	umb	les	
Year	Team GP	GS	Tot	Solo	Asst	Sk	Yds	No	Yds	Lg	TD	PD	FF	FR	Yds	
2009	Green Bay1	1	4	3	1	0	0	0	0	0	0	0	0	0	0	
On inju	ured reserve for Packers' t	wo g	ames (during	'07 pl	ayoff:	S	I					I			

Additional statistics: Blocked FG vs. Indianapolis, 10/19/08, A.Vinatieri, 45 yards; blocked FG vs. St. Louis, 9/27/09, J. Brown, 48 yards. Career sacks — Brooks Bollinger, Jay Cutler. Career interceptions — Jay Cutler.

NFL debut: at Miami, 10/22/06

First NFL start: vs. Philadelphia, 9/9/07 First sack: vs. Minnesota, 11/11/07 (B.Bollinger)

First interception: vs. Chicago, 9/13/09 (J.Cutler)

CAREER TRANSACTIONS

2006 Selected by Green Bay Packers as first of two choices in sixth round (183rd overall) of '06 NFL Draft, April 30 (pick obtained from St. Louis with fourth-round phase for Packers' third round ception). Signed file

choice for Packers' third-round selection)...Signed first contract, July 7.

- 2007 Placed on injured reserve (shoulder), Dec. 11.
- 2010 Re-signed by Packers as restricted free agent, June 15...Placed on reserve/suspended by commissioner, July 16.
- 2013 Reinstated by commissioner, March 4.

Tackles

Passes defensed

ct, July 7.

JOLLY'S SINGLE-GAME

CAREER HIGHS

vs. Min. (11/11/07) and at Chi. (12/13/09)

COLLEGE: Played 47 games for Texas A&M, including 35 starts (in succession to close his career), recording 230 tackles (111 solo), 6½ sacks, 28 tackles for loss and 16 pass deflections...Majored in agriculture and life science...Senior season (2005): Named All-Big 12 honorable mention by the league's coaches...Started all 11 games at LDT, finishing third on team with 64 tackles (20 solo), including 4½ sacks and 11½ tackles for loss...Recorded a season-high 11 tackles, including two sacks and three stops for loss, vs. Baylor (Oct. 1)...In collegiate finale vs. Texas (Nov. 25), combined with linemate Michael Bennett to sack QB Vince Young for 12-yard loss...Junior season (2004): Saw a lot of double teams and a drop in statistics after breakout sophomore season, but still earned second-team All-Big 12 honors from the Dallas Morning News and honorable mention by league coaches and The Associated Press...Started all 12 games at LDT, finishing with 45 tackles (18 solo), including 26 stops in the team's last four games...Had season-high eight tackles at Texas (Nov. 26) and had two of his 31/2 tackles for loss vs. Tennessee in Cotton Bowl (Jan. 1, 2005)...Had four of his six pass deflections vs. Oklahoma (Nov. 6) and Heisman Trophy-winning QB Jason White...Sophomore season (2003): Moved into the starting lineup for good in the season opener and became the Aggies' defensive MVP...Recorded a career-high 95 tackles, including 54 solo and 12 tackles resulting in third-down stops... Also had 12 tackles for loss, including two sacks vs. Baylor (Oct. 11), and deflected eight passes...Posted a collegiate-high 13 tackles at Oklahoma (Nov. 8) and vs. Texas (Nov. 28)...Freshman

season (2002): As a reserve DT, appeared in 12 games and made 26 tackles (19 solo) with one stop for loss...Also caused and recovered a fumble...Had a season-high five tackles vs. Missouri (Nov. 16) and blocked a FG, one of two blocks on the season.

PERSONAL: Given name Johnny Ray Jolly Jr....Nicknamed "Bokev" by his mother...Born in Houston...Single...Has been involved in the lives of twin boys back home whom he calls his nephews; their mother, a woman Jolly refers to as a godsister and close family friend, was shot and killed in May 2007...Also helped move his mother into a new house he bought for her... High school: Three-time all-district defensive lineman at Forest Brook High School in Houston...Earned district MVP honors as a senior. helping team win district title...Made 95 tackles as a senior and 85 as a junior with five fumble recoveries... Community involvement: Has participated in events to benefit the Donald Driver Foundation and Al Harris Outreach Program...Spent time visiting sick children at St. Joseph Hospital in College Station, Texas... Has spoken to children at his hometown elementary school and helped run a full-week football camp in Houston with current and former NFL players Shaun Rogers (N.Y. Giants), Casey Hampton and Kevin Everett... Hobbies/interests: Likes to play basketball and video games on his Xbox LIVE and PlayStation 3 (especially "Halo"), bowling, playing pool and spending time with family... Residence: Houston, Texas.

JOHNNY JOLLY GAME-BY-GAME

2006, GREEN BAY

Date	Opp	GP	GS	Tot	So	As	Sk	Yd	<u>Int</u>	Υd	Lg	TD	PD	FF	FR
09/10	Chi-L					(inac	tive)						
09/17	NO-L					(inac	tive)						
09/24 at	Det-V	l				(inac	tive)						
10/02 at	Phi-L					(inac	tive)						
10/08	StL-L					(inac	tive)						
10/22 at	Mia-V	V 1	0	1	1	0	0	0	0	0	0	0	0	0	0
10/29	Ari-W	1	0	1	1	0	0	0	0	0	0	0	0	0	0
11/05 at	Buf-L					(inac	tive)						
11/12 at	Min-V	٧				(inac	tive)						
11/19	NE-L					(inac	tive)						
11/27 at	Sea-L					(inac	tive)						
12/03	NYJ-l					(inac	tive)						
12/10 at	SF-W	1	0	0	0	0	0	0	0	0	0	0	0	0	0
12/17	Det-V		0	0	0	0	0	0	0	0	0	0	0	0	0
12/21	Min-V	V 1	0	0	0	0	0	0	0	0	0	0	0	0	0
12/31 at	Chi-W	/ 1	0	2	1	1	0	0	0	0	0	0	1	0	0
'06 TOT	ALS	6	0	4	3	1	0	0	0	0	0	0	1	0	0

2007, GREEN BAY

	-	,				_										
Date		Opp	GF	GS	Tot	So	As	Sk	Yd	Int	Υd	Lg	TD	PD	FF	FR
09/09		Phi-W	1 1	1 1	5	1	4	0	0	0	0	0	0	3	0	0
09/16	at	NYG-V	N 1	1 1	4	3	1	0	0	0	0	0	0	0	0	0
09/23		SD-W	- 1	0	3	0	3	0	0	0	0	0	0	0	0	0
09/30	at	Min-V	V 1	1	2	1	1	0	0	0	0	0	0	0	0	1
10/07		Chi-L	1	1	3	0	3	0	0	0	0	0	0	1	0	0
10/14		Was-\	N 1	1	7	4	3	0	0	0	0	0	0	0	0	0
10/29	at	Den-V	V 1	0	- 1	1	0	0	0	0	0	0	0	0	0	0
11/04	at	KC-W	- 1	0	2	1	1	0	0	0	0	0	0	1	0	0
11/11		Min-V	V 1	1	3	2	1	1	7	0	0	0	0	0	0	0
11/18		Car-W	1 1	1	- 1	1	0	0	0	0	0	0	0	0	0	0
11/22	at	Det-W	1			(inac	tive	_	sho	ulde	r)				
11/29	at	Dal-L				(inac	tive	_	sho	ulde	r)				
12/09		Oak-V	V			(inac	tive	_	sho	ulde	r)				
12/16	at	StL-W	1			(inju	ıred	res	erve	-	- sh	oul	der)			
12/23	at	Chi-L				(inju	ıred	res	erve	e —	- sh	oul	der)			
12/30		Det-W	1			(iniı	ıred	res	erve	e —	- sh	oul	der)			
'07 T	ОΤ	ALS	10	7		14		1	7	0	0	0	0	5	0	1
01/12		Sea-V	l1			(iniı	ıred	res	erve	-	- sh	oul	der)			
01/20		NYG-I	2				ıred									
PLAY	O		-		-	-	-	-	-	-	-	-	-	-	-	-
				1/	VFC	Div	isio	nal	Play	off;	2NF	c	Cha	mpi	ons	hip

2008, GREEN BAY

Date	Opp	<u>ur</u>	<u>uə</u>	101	<u>30</u>	AS	OK	TU	IIII	<u>tu</u>	<u>Ly</u>	ID	ru	ГГ	<u>rn</u>
09/08	Min-W	/ 1	1	3	2	1	0	0	0	0	0	0	0	0	0
09/14 at	Det-W	1	1	3	2	1	0	0	0	0	0	0	0	0	0
09/21	Dal-L	1	1	5	4	1	0	0	0	0	0	0	0	0	0
09/28 at	TB-L	1	1	6	5	1	0	0	0	0	0	0	0	0	0
10/05	Atl-L	1	1	6	4	2	0	0	0	0	0	0	0	0	0
10/12 at	Sea-W	/ 1	1	3	1	2	0	0	0	0	0	0	1	0	0
10/19	Ind-W	1	1	3	1	2	0	0	0	0	0	0	0	0	0
11/02 at	Ten-L	1	1	4	2	2	0	0	0	0	0	0	1	0	0
11/09 at	Min-L	1	1	13	9	4	0	0	0	0	0	0	1	0	0
11/16	Chi-W	1	1	5	2	3	0	0	0	0	0	0	1	0	0
11/24 at	NO-L	1	1	2	1	1	0	0	0	0	0	0	0	0	0
11/30	Car-L	1	1	4	3	1	0	0	0	0	0	0	0	0	0
12/07	Hou-L	. 1	1	8	6	2	0	0	0	0	0	0	0	0	1
12/14 at	Jax-L	1	1	3	2	1	0	0	0	0	0	0	1	0	0
12/22 at	Chi-L	1	1	6	2	4	0	0	0	0	0	0	0	0	0
12/28	Det-W	1	1	8	4	4	0	0	0	0	0	0	0	0	0
'08 TOT	ALS	16	16	82	50	32	0	0	0	0	0	0	5	0	1

2009, GREEN BAY

Date	Opp	GP	GS	Tot	So	As	Sk	Yd	Int	Yd	Lg	TD	PD	FF	FR
09/13	Chi-W	1	1	8	4	4	0	0	1	2	2	0	1	0	0
09/20	Cin-L	1	1	4	1	3	0	0	0	0	0	0	0	0	0
09/27 at	StL-W	1	1	4	3	1	0	0	0	0	0	0	1	0	1
10/05 at	Min-L	1	1	6	4	2	0	0	0	0	0	0	0	0	0
10/18	Det-W	1	1	5	2	3	0	0	0	0	0	0	0	0	0
10/25 at	Cle-W	1	1	8	3	5	0	0	0	0	0	0	1	0	0
11/01	Min-L	- 1	1	6	2	4	0	0	0	0	0	0	0	0	1
11/08 at	TB-L	1	1	3	1	2	0	0	0	0	0	0	0	0	0
11/15	Dal-W	1	1	5	1	4	0	0	0	0	0	0	2	0	0
11/22	SF-W	1	1	- 1	0	1	0	0	0	0	0	0	2	0	0
11/26 at	Det-W	1	1	3	2	1	0	0	0	0	0	0	1	0	0
12/07	Bal-W	1	1	3	2	1	0	0	0	0	0	0	0	1	0
12/13 at	Chi-W	1	1	5	2	3	1	4	0	0	0	0	0	0	0
12/20 at	Pit-L	- 1	1	4	1	3	0	0	0	0	0	0	1	0	0
12/27	Sea-W	/ 1	1	5	4	1	0	0	0	0	0	0	2	0	0
01/03 at	Ari-W	- 1	1	5	1	4	0	0	0	0	0	0	0	0	0
'09 TOT	ALS	16	16	75	33	42	1	4	1	2	2	0	11	1	2
01/10 at	Ari-L1	1	1	4	3	1	0	0	0	0	0	0	0	0	0
									¹N	FC	Wil	d C	ard	Pla	voff



JONES

BRAD

LINEBACKER - COLORADO

Fifth NFL Season Fifth Packers Season

Ht: 6-3 Wt: 242 • Born: April 1, 1986 • NFL Games Played/Started: 51/23 • Acquired: D7-09

PRO HIGHLIGHTS:

- Made the offseason transition from outside to inside LB in 2012, and ultimately assumed starting duties at the "Mack" LB position following season-ending injuries to both Desmond Bishop (hamstring) and D.J. Smith (knee).
- Took over as the starter in Week 7 following the injury to Smith and went on to open the final 10 games, posting career highs in tackles (102), solo tackles (75), passes defensed (six) and forced fumbles (one). His tackle total ranked No. 3 on the team and he also added two sacks.
- ➤ Also started both playoff games and tied for the team lead with 16 tackles (13 solo) in the postseason.
- ➤ Reached unrestricted free agency in the spring of 2013, but was quickly re-signed to a new contract by the Packers, March 21.
- Over his four seasons, has played in 51 games with 23 starts and posted 182 tackles (124 solo), seven sacks, six passes defensed and a forced fumble.
- ➤ Returned to full health from a season-ending shoulder injury that forced him to miss the second half of 2010 and appeared in 15 games in 2011. Played extensively as one of the club's top contributors on special teams, and tied for third on the team with a career-high 11 coverage tackles on the season.
- ➤ Worked his way back into the rotation on defense and eventually started the regular-season finale and playoff game at OLB. Defensively, finished with 12 tackles (six solo) and a sack in the 2011 regular season.
- > Posted the team's lone sack in the Divisional playoff contest vs. the N.Y. Giants, and also became the first Packer since Cletidus Hunt in 2002 to block a FG attempt in a postseason game.
- > Started five of the first six games in 2010, and posted 37 tackles (20 solo), before aggravating a shoulder injury in Week 7 that had first bothered him in training camp. Was placed on injured reserve on Oct. 27.
- > Took over the starting job in 2009 during Week 12 of his rookie season after veteran Aaron Kampman sustained a season-ending knee injury the previous game.
- ➤ Started seven games and became only the fifth Packer (since 1982) to record four sacks as a rookie, with all of them coming in the final five games. Was one of only six NFL rookies in 2009 to post four or more sacks, joined in that group by teammate Clay Matthews.
- With his seven starts in '09, tied Patriots WR Julian Edelman for the most games started by a 2009 seventh-round draft choice.

2012 SEASON: Began practicing at ILB during the offseason program after spending his first three seasons exclusively at OLB...It was a move that paid off for both he and the club, as two of the team's top three ILBs entering the season were on injured reserve by Week 7...Starter Desmond Bishop suffered a severe hamstring injury in the preseason opener at San Diego (Aug. 9) and primary backup D.J. Smith sustained a season-ending knee injury at Houston in Week 6...Jones entered the starting lineup in Week 7 and never looked back... Started a career-high 10 games and rarely left the field, serving

AT A GLANCE ...

- Started a career-high 10 games as an injury replacement at inside LB in 2012, and established new career bests in almost every major statistical category.
- games as an de LB in 2012, eer bests in alal category.
- In previous seasons, had become a core player on special teams, posting a career-high 11 coverage tackles in 2011 and also becoming the first Packer in 10 years to block a FG in a playoff game.
- Played in 14 games with seven starts as a rookie in 2009, taking over the starting LOLB position in Week 12 vs. Detroit after Aaron Kampman sustained a season-ending knee injury in the previous game.
- Became only the fifth Packer (since 1982) to record four sacks as a rookie in '09.
- Was one of only six NFL rookies in 2009 to post four or more sacks, and was joined in that group by teammate Clay Matthews.
- Tied Patriots WR Julian Edelman for most games started by a 2009 seventh-round draft choice.
- Earned his degree in economics at Colorado and is just four classes shy of another degree in astrophysics.

as one of two ILBs in the nickel package and the lone LB in dime...Posted career highs in tackles (102), solo tackles (75), passes defensed (six) and forced fumbles (one), also adding two sacks... Eclipsed the double-digit tackle plateau in five of his 10 starts, including the final four to close out the regular season...Also started each of the two postseason games, tying for the team lead with 16 tackles (13 solo)...Recorded two tackles on special teams before being elevated to the starting lineup...Vs. San Francisco (Sept. 9): Did not record any statistics, but made a key block on a fourth-quarter punt return that allowed WR Randall Cobb to turn the corner and race down the sideline for a 75-yard TD...Vs. St. Louis (Oct. 21): Following the injury to Smith, started his first game of the season and the first of his career at ILB (had previously made 13 at OLB). Opened at the "Mack" LB position and appeared on 60 plays, finishing with eight tackles (two solo)... Vs. Jacksonville (Oct. 28): Led the defense with 12 tackles (nine solo), a sack and a forced fumble. Had his first sack of the season come when he joined fellow ILB A.J. Hawk on a blitz and came free inside to drop QB Blaine Gabbert for an 8-yard loss. Later in the first half, disengaged from a block and knocked the ball loose from RB Rashad Jennings. The fumble was recovered by S Morgan Burnett, the defense's first fumble recovery of the season and the first forced fumble of his career... Vs. Detroit (Dec. 9): Started and appeared on 83 defensive plays, finishing with a career-high 15 tackles (12 solo) and a QB pressure... At Chicago (Dec. 16): Posted a team-high 13 tackles (10 solo) and two passes defensed. Made a pair of no-gain stops on RB Matt Forté on back-to-back plays near the goal line late in the third quarter, twice thwarting the ball carrier on a defensive stand that would ultimately force a turnover. Also had a pair of passes defensed in coverage against the Bears' talented RB...Vs. Tennessee (Dec. 23): Registered 11 tackles (all solo), a sack and a pass defensed as part of a dominating defensive effort that held the Titans to just 180 total yards and seven points during the game. Sack came late in the fourth quarter when he surged through the line and dropped QB Jake Locker for a 6-yard loss... At San Francisco (NFC

Divisional, Jan. 12): Started the game and finished second on the defense with 11 tackles (all solo).

2011: Made a full recovery from the shoulder injury that dogged him in 2010, appearing in 15 games and becoming one of the club's most reliable players on special teams...Posted a career-best 11 tackles on the various coverage units...Also appeared in spot duty on defense throughout the season before reclaiming his starting post at ROLB for the team's playoff game...Registered the team's only sack in the playoffs and also blocked a FG attempt...Recorded 12 tackles (six solo) and a sack on defense during the regular season... At Carolina (Sept. 18): Saw 11 plays on defense and recorded two assisted tackles. Also posted a team-high three special teams tackles for the third time in his career (at St. Louis, Sept. 27, 2009; vs. Detroit, Oct. 18, 2009)...Vs. Minnesota (Nov. 14): Appeared on special teams and also on defense late in the game. Recorded a special teams tackle and was part of coverage units that limited the Vikings to a total of 69 return yards on a combined six returns (four kickoff, two punt). Also made a block upfield on LB Larry Dean on WR Randall Cobb's 80-yard punt return TD that gave Green Bay a 7-0 lead early in the first quarter... Vs. Detroit (Jan. 1): Started at LOLB with Clay Matthews on the inactive list (coaches' decision - rest), his first start since Week 7 of 2010. Appeared on a seasonhigh 36 plays and recorded six tackles (four solo) and his first sack of the season. Sack came in the fourth guarter when he beat RT Gosder Cherilus on a speed rush to the outside and dropped QB Matthew Stafford for a 7-yard loss, his first sack since Week 16 of the 2009 season... Vs. N.Y. Giants (NFC Divisional, Jan. 15): Started the playoff game at ROLB, and appeared on 34 plays. Finished with three tackles (two solo) and recorded the first sack of his postseason career. Sack came in the fourth quarter when he beat LT David Diehl and dropped QB Eli Manning for a 5-yard loss. Earlier in the game, became the first Packer since Hunt (Jan. 13, 2002) to block a FG in the postseason when he slipped outside of T Tony Ugoh and came clean through the right side of the placement protection, getting his hands on a 40-yard attempt by K Lawrence Tynes.

2010: Played in six games with five starts, tallying 37 tackles (20 solo) plus three special teams tackles...Dealt with a

right shoulder injury, initially sustained in training camp, by wearing a harness to play, but aggravated the injury in Week 7 vs. Minnesota and was placed on injured reserve, Oct. 27...

At Philadelphia (Sept. 12): After missing the final three

At Philadelphia (Sept. 12): After missing the final three preseason games, started the opener and was on the field for 57 snaps, registering five tackles (four solo)... Vs. Buffalo (Sept. 19): Tied for second on the team with nine tackles (four solo). Injured his left knee in the first half but did return... At Chicago (Sept. 27): Inactive with a knee injury... At Washington (Oct. 10): Returned to starting lineup and had six tackles (three solo), along with career-high four QB hits...Vs. Miami (Oct. 17): Started and took more snaps than any other OLB with Matthews inactive (hamstring) and Brady Poppinga sidelined in the first half with a knee injury. Had two tackles for loss among six stops (three solo), one when he drilled RB Ronnie Brown 5 yards behind the line of scrimmage on a third-down run to force a punt in the second quarter. Also chased WR Brian Hartline down from behind for a 3-yard loss on a third-quarter run... Vs. Minnesota (Oct. 24): Started and had his most productive game with a careerhigh 10 tackles (six solo) and a key QB hit, wrapping up Brett Favre just as he released the ball to help force an INT by Hawk. Aggravated his right shoulder injury during the game and was placed on injured reserve three days later.

2009: Played in 14 games with seven starts at LOLB, and started team's playoff contest...Posted 31 tackles (23 solo), four sacks, 11 QB hits and eight special teams tackles...Tied for third on the team with the four sacks, and became just the fifth rookie in team history (since 1982) to register four or more sacks...Was also one of only six NFL rookies to record four sacks in '09...Inactive for the first two games of the season as a healthy scratch...Began training camp on the physically unable to perform list after injuring his back during a conditioning test on July 31, but returned to practice on Aug. 17 and played in the final three preseason games...At St. Louis (Sept. 27): Made NFL debut, seeing time on special teams, and led the team with three tackles... Vs. Detroit (Oct. 18): Tied for team lead with three special teams tackles, matching his career high...Vs. Dallas (Nov. 15): Started his first game, opening at LOLB in place of an injured Kampman (concussion), and led the LBs with a season-high eight tackles (seven solo). Tackled

ALL-TIME SACKS,	1982-2012			P. Atm., '90
Gbaja-Biamila, K 74.5	Wayne, N 10.0	Jackson, G 4.5	Daniels, M 2.0	Hawthorne, M 1.0
White, R 68.5	Bishop, D 9.0	Stephen, S 4.5	Drost, J 2.0	Holmes, J 1.0
Harris, T55.0	Walden, E 9.0	Tuaolo, E 4.5	Edwards, A 2.0	House, D 1.0
Kampman, A 54.0	Lyon, B 8.0	Wynn, J 4.5	Hunter, J 2.0	Johnson, K 1.0
Matthews, C 42.5	Martin, C 8.0	Chillar, B 4.0	Johnson, J 2.0	Jordan, K 1.0
Johnson, E 41.5	Harris, B 7.5	Greene, T 4.0	Jolly, J 2.0	Lee, J 1.0
Bennett, T36.0	Jurkovic, J 7.5	Harris, A 4.0	Kuberski, B 2.0	Marshall, T 1.0
Paup, B 32.5	Koonce, G 7.5	Merrill, C 4.0	Lewis, C 2.0	McKenzie, M 1.0
Holliday, V 32.0	Simmons, W 7.5	Moses, D 4.0	McBride, T 2.0	Mitchell, R 1.0
Jenkins, C 29.0	Brown, G 7.0	Bowens, D 3.5	Nelson, B 2.0	Morris, J 1.0
Dotson, S 26.0	Diggs, N 7.0	Cole, C	Perry, N 2.0	Neill, B 1.0
Brown, R 25.5	Jones, B 7.0	Johnson, C 3.5	Prather, G 2.0	Shields, S 1.0
Jones, S 24.5	Jones, T 7.0	Pickett, R 3.5	Smith, D.J 2.0	So'oto, V 1.0
Butler, L 20.5	Scott, R 7.0	Roman, M 3.5	Waddy, J 2.0	Stills, K 1.0
Anderson, J 19.5	Winter, B 7.0	Wilson, C.J 3.5	Williams, Tra 2.0	Terrell, P 1.0
Douglass, M 19.0	Booker, V 6.5	Burnett, M 3.0	Bush, J 1.5	Thomas, B 1.0
Carreker, A 18.5	Evans, D 6.0	Carroll, A 3.0	Davey, D 1.5	Turner, R 1.0
McKenzie, K 18.5	Sharper, D 6.0	Greenwood, D 3.0	Jue, B 1.5	Vinson, F 1.0
Hunt, C 17.0	Williams, B 6.0	Humphrey, D 3.0	Lenon, P 1.5	Warren, S 1.0
Williams, C 17.0	Archambeau, L 5.5	Joyner, S 3.0	Leopold, B 1.5	Watts, E 1.0
Barnett, N 15.5	Braggs, B 5.5	LaBounty, M 3.0	Navies, H 1.5	Weddington, M 1.0
Noble, B 14.0	Neal, M 5.5	Peterson, K 3.0	Nickerson, H 1.5	Williams, Tyr 1.0
Hawk, A.J 13.5	Butler, M 5.0	Reynolds, J 3.0	Prior, M 1.5	Wingo, R 1.0
Brock, M 12.5	Holland, J 5.0	Boyarsky, J 2.5	Smith, J 1.5	Caldwell, D 0.5
Wilkins, G 12.5	Montgomery, M 5.0	McMichael, S 2.5	Smith, L 1.5	Clavelle, S 0.5
Woodson, C 11.5	Poppinga, B 5.0	Nwokorie, C 2.5	Browner, R 1.0	McGarrahan, S 0.5
Murphy, M 11.0	Zombo, F 5.0	Robinson, E 2.5	Cade, M 1.0	Spears, R 0.5
Patterson, S 11.0	Cumby, G 4.5	Truluck, R 2.5	Collins, N 1.0	Sullivan, C 0.5
Raji, B.J 10.5	Dent, B 4.5	Worthy, J 2.5	Hall, M 1.0	Williams, K 0.5
Thierry, J 10.0	Flanigan, J 4.5	Boyd, G 2.0	Harvey, M 1.0	

Fumbles

QB Tony Romo for a 3-yard loss in third guarter on fumbled snap...At Detroit (Nov. 26): Moved into the starting lineup for good with Kampman's season ending the previous game due to a torn ACL. Posted four tackles (one solo), along with a team-high two QB hits... Vs. Baltimore (Dec. 7): Recorded four tackles (three solo) and three QB hits. Posted the first sack of his career when he brought QB Joe Flacco down for a 4-yard loss on third down to force a punt on the Ravens' opening drive of the second half. Along with Matthews, became only the fourth rookie duo in franchise annals to each post a sack in the same game... At Pittsburgh (Dec. 20): Registered a career-high two sacks, with both coming in the third quarter. Along with Matthews, became first rookie tandem in franchise history (since 1982) to each post two sacks in the same game. Brought QB Ben Roethlisberger down on the opening drive of the second half for a 5-yard loss, and then sacked him again the next series for an 8-vard loss to help force the Steelers to settle for a FG. Finished the game with five tackles (all solo) and two QB hits...Vs. Seattle (Dec. 27): Posted seven tackles (six solo), a sack, a QB hit and two pressures. Pressured QB Matt Hasselbeck as he rolled out on third down on Seattle's opening drive to help force a pass into the right flat that was picked off by Hawk. Brought Hasselbeck down for an 8-yard sack on a third-and-8 in the fourth quarter to force a Seattle punt...At Arizona (NFC Wild Card, Jan. 10): Started and registered four tackles (two solo) and a QB hit...2009 Draft: Selected by the Packers in the seventh round (218th overall), becoming only the second LB ever drafted by Green Bay out of Colorado as he joined Mark Cooney (16th round, 1974). Became the first position player from the University of Colorado drafted by the Packers since DT Darius Holland was selected in the third round in 1995.

COLLEGE: Three-year starter at OLB who played in all 50 games during his career...Posted 252 tackles (157 solo), 9½ sacks, 22 tackles for loss, seven passes defensed and two forced fumbles during his four seasons...Was a teammate of K Mason Crosby for two seasons with the Buffaloes...Graduated

in December 2008 with a degree in economics and is just six credits shy of another degree in astrophysics... Senior season (2008): Started all 12 games, earning honorable mention All-Big 12 honors from both The Associated Press and the conference's coaches...Named CU's co-defensive player of the year, as selected by the team's coaches...Led the team with a career-high 14 tackles for loss and a career-best seven sacks to go along with 78 tackles...Also led the team with 14 QB hurries and forced two fumbles...Named CU's defensive player of the week for his performance vs. Kansas State (Oct. 18) as he posted four tackles, a forced fumble, and the second-most QB hurries in a single game in school history with seven...Finished his career with nine tackles, three for loss, and two sacks at Nebraska (Nov. 28)...Junior season (2007): Started all 13 games and recorded a career-high 82 tackles (52 solo), six for loss and two sacks...Matched his career high with 10 tackles, including two for loss, in Independence Bowl vs. Alabama (Dec. 30)...Sophomore season (2006): Started 11 of 12 games, with his only non-start coming when team opened up in nickel defense vs. Texas Tech (Oct. 14)...Finished third on the team with 72 tackles (41 solo), and posted five or more tackles in nine games...Posted his first career INT at Kansas (Oct. 28)...Redshirt freshman season (2005): Played in all 13 games, posting 20 tackles (16 solo), one for a loss, along with a QB hurry and a pass breakup.

PERSONAL: Given name Bradley Edward Jones...Born in Lansing, Mich. ...Single...Older brother, Preston, played RB at Arizona State (2004-07)...High school: At East Lansing (Mich.) High, was a first-team all-state selection and earned all-state Dream Team honors from the Detroit Free Press as a senior...Also named Defensive Player of the Year by the Lansing State Journal and was an All-Midwest selection by PrepStar, SuperPrep and Prep Football Report...Earned all-conference and all-area honors from the Lansing State Journal as a junior and senior...Osted 117 tackles, 18 tackles for loss, 11 sacks, wo fumble recoveries, five forced fumbles and four INTs as a senior...Also started at TE that season, catching 27 passes for

Interceptions

Brad Jones' Pro Statistics

				ackic	3				IIIICI	ccpi	0113			uiiib	103
Year	Team GP	GS	Tot	Solo	Asst	Sk	Yds	No	Yds	Lg	TD	PD	FF	FR	Yds
2009	Green Bay14	7	31	23	8	4	25	0	0	Ō	0	0	0	0	0
2010	Green Bay6	5	37	20	17	0	0	0	0	0	0	0	0	0	0
2011	Green Bay15	1	12	6	6	1	7	0	0	0	0	0	0	0	0
2012	Green Bay16	10	102	75	27	2	14	0	0	0	0	6	1	0	0
NFL to	otals (four years) 51	23	182	124	58	7	46	0	0	0	0	6	1	0	0
	, , ,														
PLAY	OFFS		—т	ackle	s—				Inter	cepti	ons		F	umb	les
PLAY Year		<u>GS</u>				Sk	Yds	No	Inter Yds		ons <u>TD</u>	<u>PD</u>		umb <u>FR</u>	
			Tot		Asst		<u>Yds</u> 0	No 0				PD 0			
<u>Year</u>	Team GP	1	<u>Tot</u> 4	Solo	Asst 2				Yds			PD 0 0			
<u>Year</u> 2009	Team GP Green Bay1	1	Tot 4 3	Solo 2	Asst 2		0		<u>Yds</u> 0	<u>Lg</u> 0		PD 0 0 0			
Year 2009 2011 2012	Team GP Green Bay. .1 Green Bay. .1	1 1 2	Tot 4 3	Solo 2 2	2 1	0	0 5		Yds 0 0	Lg 0 0		PD 0 0 0			

—Tackles—

Additional statistics: Blocked Lawrence Tynes FG attempt in 2011 playoffs vs. New York Giants, 1/15/12. Career sacks — Ben Roethlisberger (2), Joe Flacco, Blaine Gabbert, Matt Hasselbeck, Jake Locker, Matthew Stafford. Special teams tackles — 8 in 2009, 3 in 2010, 11 in 2011, 2 in 2012; NFL total: 24.

NFL debut: at St. Louis, 9/27/09 First NFL start: vs. Dallas, 11/15/09

First NFL sack: vs. Baltimore, 12/7/09 (J.Flacco)

JONES' SINGLE-GAME CAREER HIGHS Tackles

 Total
 15, vs. Det. (12/9/12)

 Solo
 12, vs. Det. (12/9/12)

 Sacks
 2, at Pit. (12/20/09)

Passes Defensed 2, at Chi. (12/16/12)

CAREER TRANSACTIONS

- 2009 Selected by Green Bay Packers in seventh round (218th overall) of '09 NFL Draft, April 26...Signed first contract, June 16.
- 2010 Placed on injured reserve (shoulder), Oct. 27.
- 2013 Re-signed by Packers, March 21.

JONES

501 yards and five TDs...Lettered four years in track, earning all-area honors as a junior, and one year in basketball...Ran the 200-meter dash and the 110 hurdles...Community involvement: Gave an inspirational talk to guests at the Sister Bay Lions Club in Door Co. and signed autographs for local Pals Program participants...Volunteered at the Boys and Girls Clubs of the Fox Valley in 2011...Played an Xbox game against soldiers overseas in the "Pro vs. GI Joe" military appreciation event...Has assisted in the "Campbell's Chunky Soup Click for Cans" competition and attended the holiday party for Fami-

lies of Children with Cancer in Green Bay each of the last two years...Along with Jordy Nelson and Nick Collins, served as a model for the unveiling of the 2010 Packers throwback jersey at Fan Fest...**Hobbies/interests**: Enjoys playing the viola... Has two dogs, an Irish wolfhound named Teddy and a French bulldog named Roofus...Lists James Baldwin as his favorite author, *Hook* as his favorite movie, and *Lost* as his favorite television show...Learned how to surf prior to the 2011 season... Residence: San Diego.

Brad Jones Game-By-Game

2009, GREEN BAY

Date	Opp	GP	GS	Tot	So	As	Sk	Yd	Int	Υd	Lg	TD	PD	FF	FR
09/13	Chi-W					(inac	tive)						
09/20	Cin-L					(inac	tive)						
09/27 at	StL-W	1	0	0	0	0	0	0	0	0	0	0	0	0	0
10/05 at	Min-L	1	0	0	0	0	0	0	0	0	0	0	0	0	0
10/18	Det-W	1 1	0	0	0	0	0	0	0	0	0	0	0	0	0
10/25 at	Cle-W	1	0	0	0	0	0	0	0	0	0	0	0	0	0
11/01	Min-L	1	0	0	0	0	0	0	0	0	0	0	0	0	0
11/08 at	TB-L	1	0	0	0	0	0	0	0	0	0	0	0	0	0
11/15	Dal-W	1	1	8	7	1	0	0	0	0	0	0	0	0	0
11/22	SF-W	1	0	1	1	0	0	0	0	0	0	0	0	0	0
11/26 at	Det-W	1	1	4	1	3	0	0	0	0	0	0	0	0	0
12/07	Bal-W	1	1	4	3	1	1	4	0	0	0	0	0	0	0
12/13 at	Chi-W	1	1	0	0	0	0	0	0	0	0	0	0	0	0
12/20 at	Pit-L	1	1	5	5	0	2	13	0	0	0	0	0	0	0
12/27	Sea-W	/ 1	1	7	6	1	1	8	0	0	0	0	0	0	0
01/03 at	Ari-W	1	1	2	0	2	0	0	0	0	0	0	0	0	0
'09 TOT	ALS	14	7	31	23	8	4	25	0	0	0	0	0	0	0
01/10 at	Ari-L	1	1	4	2	2	0	0	0	0	0	0	0	0	0
									¹N	FC I	Wil	d C	ard	Pla	off

2010, GREEN BAY

01/15 at Atl-W2

01/23 at Chi-W3

Pit-W

02/06

Date	Opp	GP	GS	Tot	So	As	Sk	Yd	Int	Υd	Lq	TD	PD	FF	FR
09/12 at	Phi-W	1	1	5	4	1	0	0	0	0	Õ	0	0	0	0
09/19	Buf-W	/ 1	1	9	4	5	0	0	0	0	0	0	0	0	0
09/27 at	Chi-L				(inac	tive	.—	kne	e)					
10/03	Det-W	1	0	1	0	1	0	0	0	0	0	0	0	0	0
10/10 at	Was-l	_ 1	1	6	3	3	0	0	0	0	0	0	0	0	0
10/17	Mia-L	1	1	6	3	3	0	0	0	0	0	0	0	0	0
10/24	Min-V	V 1	1	10	6	4	0	0	0	0	0	0	0	0	0
10/31 at	NYJ-V	V			(inju	red	rese	rve	_	sho	ulde	er)		
11/07	Dal-W	1			(inju	red	rese	rve	_	sho	oulde	er)		
11/21 at	Min-V	V			(inju	red	rese	rve	_	sho	oulde	er)		
11/28 at	Atl-L				(inju	red	rese	rve	_	sho	oulde	er)		
12/05	SF-W				(inju	red	rese	rve	_	sho	ulde	er)		
12/12 at	Det-L				(inju	red	rese	rve	_	sho	oulde	er)		
12/19 at	NE-L				(inju	red	rese	rve	_	sho	oulde	er)		
12/26	NYG-V	Ν			(inju	red	rese	rve	_	sho	oulde	er)		
01/02	Chi-W	1			(inju	red	rese	rve	_	sho	ulde	er)		
10 TOT	ALS	6	5	37	20	17	0	0	0	0	0	0	0	0	0
01/09 at	Phi-W	1			(inju	red	rese	rve	_	sho	ulde	er)		

NFC Wild Card Playoff; NFC Divisional Playoff; NFC Championship; Super Bowl XLV, North Texas

(injured reserve - shoulder)

(injured reserve - shoulder)

(injured reserve - shoulder)

2011, GREEN BAY

	,	-			_										
Date	Opp	GP	GS	Tot	So	As	Sk	Yd	Int	Υd	Lg	TD	PD	FF	FR
09/08	NO-W	1	0	0	0	0	0	0	0	0	0	0	0	0	0
09/18 at	Car-W	1	0	2	0	2	0	0	0	0	0	0	0	0	0
09/25 at	Chi-W	1	0	0	0	0	0	0	0	0	0	0	0	0	0
10/02	Den-V	V			(inac	tive	_	han	ıstri	ing))			
10/09 at	Atl-W	1	0	0	0	0	0	0	0	0	0	0	0	0	0
10/16	StL-W	1	0	0	0	0	0	0	0	0	0	0	0	0	0
10/23 at	Min-V	/ 1	0	0	0	0	0	0	0	0	0	0	0	0	0
11/06 at	SD-W	1	0	0	0	0	0	0	0	0	0	0	0	0	0
11/14	Min-V	/ 1	0	1	0	1	0	0	0	0	0	0	0	0	0
11/20	TB-W	1	0	- 1	1	0	0	0	0	0	0	0	0	0	0
11/24 at	Det-W	1	0	- 1	0	1	0	0	0	0	0	0	0	0	0
12/04 at	NYG-\	N 1	0	0	0	0	0	0	0	0	0	0	0	0	0
12/11	Oak-W	/ 1	0	0	0	0	0	0	0	0	0	0	0	0	0
12/18 at	KC-L	1	0	0	0	0	0	0	0	0	0	0	0	0	0
12/25	Chi-W	1	0	- 1	1	0	0	0	0	0	0	0	0	0	0
01/01	Det-W	1	1	6	4	2	1	7	0	0	0	0	0	0	0
'11 TOT	ALS	15	1	12	6	6	1	7	0	0	0	0	0	0	0
01/15	NYG-L	<u>.</u> 1	1	3	2	1	1	5	0	0	0	0	0	0	0
									¹N	FC I	Div	isio	nal	Pla	yoff

2012 GPFFN RAV

2012	, Gr	Z E	-	IA	D	H I	1								
Date	Opp	GP	GS	Tot	So	As	Sk	Yd	Int	Yd	Lg	TD	PD	FF	FR
09/09	SF-L	1	0	0	0	0	0	0	0	0	0	0	0	0	0
09/13	Chi-W	1	0	0	0	0	0	0	0	0	0	0	0	0	0
09/24 at	Sea-L	1	0	0	0	0	0	0	0	0	0	0	0	0	0
09/30	NO-W	1	0	0	0	0	0	0	0	0	0	0	0	0	0
10/07 at	Ind-L	1	0	0	0	0	0	0	0	0	0	0	0	0	0
10/14 at	Hou-W	V 1	0	2	2	0	0	0	0	0	0	0	0	0	0
10/21 at	StL-W	1	1	8	2	6	0	0	0	0	0	0	0	0	0
10/28	Jax-W	1	1	12	9	3	1	8	0	0	0	0	0	1	0
11/04	Ari-W	1	1	9	6	3	0	0	0	0	0	0	1	0	0
11/18 at	Det-W	1	1	6	3	3	0	0	0	0	0	0	0	0	0
11/25 at	NYG-L	. 1	1	8	6	2	0	0	0	0	0	0	0	0	0
12/02	Min-W	/ 1	1	8	7	1	0	0	0	0	0	0	1	0	0
12/09	Det-W	1	1	15	12	3	0	0	0	0	0	0	0	0	0
12/16 at	Chi-W	1	1	13	10	3	0	0	0	0	0	0	2	0	0
12/23	Ten-W	1	1	11	11	0	1	6	0	0	0	0	1	0	0
12/30 at	Min-L	1	1	10	7	3	0	0	0	0	0	0	1	0	0
'12 TOT	ALS	16	10	102	75	27	2	14	0	0	0	0	6	1	0
01/05	Min-W	<i>l</i> : 1	1	5	2	3	0	0	0	0	0	0	0	0	0
01/12 at	SF-L ²	1	1	11	11	0	0	0	0	0	0	0	0	0	0
PLAYO	FFS	2	2	16	13	3	0	0	0	0	0	0	0	0	0

NFC Wild Card Playoff; NFC Divisional Playoff

STARTERS ON INJURED RESERVE, 2000-12

Most starters from the season-opening depth chart placed on injured reserve by the Packers during the last 13 seasons:

6	2010	LB Nick Barnett, S Morgan Burnett, TE Jermichael Finley, RB Ryan Grant, LB Brad Jones, T Mark Tauscher
4	2012	RB Cedric Benson, T Bryan Bulaga, LB Nick Perry, LB D.J. Smith
	2008	LB Nick Barnett, S Atari Bigby, DE Cullen Jenkins, T Mark Tauscher
	2005	RB Ahman Green, WR Javon Walker, TE Bubba Franks, LB Robert Thomas
3	2009	CB Al Harris, LB Aaron Kampman, G/C Jason Spitz
	2002	T Chad Clifton, T Mark Tauscher, DE Joe Johnson
2	2003	S Antuan Edwards, DE Joe Johnson
	2001	S LeRoy Butler, DE John Thierry
	2000	LB Brian Williams, DT Santana Dotson
1	2011	S Nick Collins
	2007	DT Johnny Jolly
	2004	C Mike Flanagan
0	2006	



JAMES JONES

WIDE RECEIVER - SAN JOSE STATE

Seventh NFL Season Seventh Packers Season

Ht: 6-1 Wt: 208 • Born: March 31, 1984 • NFL Games Played/Started: 90/33 • Acquired: D3a-07

PRO HIGHLIGHTS:

- Led the NFL with 14 TD catches in 2012, the first Packer to lead the league in the category since WR Sterling Sharpe did so with his franchise-record 18 in 1994. The 14 TD grabs were tied for the fourth most in a season in franchise history.
- ➤ Recorded career highs in every category last season, hauling in 64 passes for 784 yards (12.3 avg.) and the 14 scores.
- Caught at least two TD passes in three straight games in 2012 (Weeks 4-6), joining WR Don Hutson (1943) as the only players in franchise history to accomplish that feat.
- ➤ Has caught at least five TD passes each of the past four seasons (2009-12), the first Packer to do so since WR Antonio Freeman accomplished the feat in six consecutive seasons (1996-2001)
- ➤ Has played in all 16 games each of the past four seasons, one of only six NFL wide receivers to do so over that span, and in five of his six seasons as a pro.
- ➤ Was the only offensive player on the Packers to play in all 64 regular-season games from 2009-12.
- > Is tied for No. 3 in the NFL with 21 TD catches since 2011.
- ➤ Has posted at least one 100-yard receiving game in each of his six seasons in the league (2007-12), joining WR Greg Jennings as the only Packers to do so over that span.
- Posted a career-high 16.7-yard receiving average in 2011, catching 38 passes for 635 yards and seven TDs.
- ➤ Registered 50 receptions for 679 yards (13.6 avg.) and five TDs in 2010 and tied for the team lead in the '10 postseason with two TD catches.
- In 2009, bounced back from an injury-plagued '08 season to catch five touchdown passes, plus another in the playoffs.
- ➤ Posted one of the top pass-catching seasons in Green Bay annals for a rookie in 2007, with his 47 catches and 676 yards both ranking fourth in club history. Reception total trailed only Sterling Sharpe (55, 1988), Billy Howton (53, 1952) and RB Gerry Ellis (48, 1980) in the team's rookie record book, while the yardage total trailed only Howton (1,231), James Lofton (818, 1978) and Sharpe (791).
- ➤ For his career, has played in 90 games with 33 starts and has caught 251 passes for 3,488 yards (13.9 avg.) and 34 TDs. Ranks No. 18 in franchise history in receptions, No. 13 in receiving yardage and No. 12 in receiving TDs.

2012 SEASON: Started a career-high 16 games and opened both playoff contests...Took advantage of injuries at wide receiver and increased opportunities to set career highs in receptions (64), receiving yards (784) and receiving TDs (14)...Led the league in TD catches, becoming the first Packer to do so since Sharpe in 1994 (18)...The 14 TD grabs were tied for the fourth most in a season in team history...Of his 64 receptions, 45 went for first downs, a 70.3 percentage that ranked No. 2 on the team...Led the team with 138 receiving yards on eight catches (17.3 avg.) with one TD in the playoffs...Vs. San Francisco (Sept. 9): Led the team with 1 receiving yards on four catches (20.3 avg.), scoring on a 10-yard TD pass in the fourth quarter...Vs. New Orleans

AT A GLANCE ...

 Led the NFL with 14 TD catches in 2012, the first Packer to lead the league in the category since WR Sterling Sharpe did so with his franchise-record 18 in 1994.



- Recorded career highs in every category last season, hauling in 64 passes for 784 yards (12.3 avg.) and the 14 scores.
- Caught at least two TD passes in three straight games in 2012 (Weeks 4-6), joining WR Don Hutson (1943) as the only players in franchise history to accomplish that feat.
- Has caught at least five TD passes each of the past four seasons (2009-12), the first Packer to do so since WR Antonio Freeman accomplished the feat in six consecutive seasons (1996-2001).
- Has played in all 16 games each of the past four seasons, one of only six NFL wide receivers to do so over that span, and in five of his six seasons as a pro.
- Held the No. 3 receiver spot his entire rookie season in 2007, catching 47 passes for 676 yards and two TDs, including a 79-yarder on Monday Night Football at Denver, the longest TD catch by a Green Bay rookie since Max McGee's 82-yarder in 1954.
- Finished his career at San Jose State ranked third all-time in receptions with 126.

(Sept. 30): Posted the second multi-TD game of his career, finishing with five catches for 56 yards (11.2 avg.) and two scores...At Indianapolis (Oct. 7): Finished with his second multi-TD game in as many weeks, hauling in four passes for 46 yards (11.5 avg.) and two TDs...At Houston (Oct. 14): Totaled three catches for 33 yards (11.0 avg.) and two TDs, joining Hutson (1943) as the only players in the history of the franchise to post three consecutive multi-TD receiving games. The two scores gave him seven TD grabs in the first six games, the most by a Packer since WR Billy Howton caught eight in the first six games in 1956... Vs. Jacksonville (Oct. 28): Posted a team-high seven receptions for 78 yards (11.1 avg.)... Vs. Arizona (Nov. 4): Led the team with four catches for 61 yards (15.3 avg.), including his career-high eighth TD grab of the season in the second guarter... At Chicago (Dec. 16): Hauled in a career-high three TD passes, finishing the afternoon with five receptions for 60 yards (12.0 avg.) in the division-clinching victory. It marked his fourth multi-TD game of the season and fifth of his career... Vs. Tennessee (Dec. 23): Posted his first 100-yard game of the season, tying for the team high with seven catches for a team-best 100 yards (14.3 avg.) and a TD...Vs. Minnesota (NFC Wild Card, Jan. 5): Finished with four catches for 51 yards (12.8 avg.), with three of the grabs going for first downs. That included key catches of 9 and 19 yards to convert third downs on the opening drive of the second half that ended with a TD to extend Green Bay's lead to 24-3... At San Francisco (NFC Divisional, Jan. 12): Posted a team-leading and playoff-careerhigh 87 receiving yards on four catches (21.8 avg.) with a TD. His long grab of 44 yards came on the offense's first scoring drive when he got behind both CB Chris Culliver and S Dashon Goldson and out-jumped both defenders, collecting the ball in mid-air and coming down with it at the San Francisco 18; RB DuJuan Harris would score on a TD run the next play.



2011: Played in all 16 games for the third straight season as well as the team's playoff contest...Caught 38 passes for 635 yards, a career-high 16.7-yard receiving average...Posted seven TD catches, one of three Packers to do so (Jordy Nelson, Jennings) as they became the first trio of WRs in franchise history to each catch seven-plus TD passes in the same season...Of his 38 receptions, 27 went for first downs, a 71.1 percentage that ranked No. 2 on the team among players with at least 10 catches...Averaged 30.9 yards on his TD catches... At Atlanta (Oct. 9): Led the team with a career-high 140 receiving yards on five catches (28.0 avg.), including a 70-yard TD catch in the third quarter that gave Green Bay a 15-14 lead, one they would not relinquish... At Detroit (Nov. 24): Paced the team with 94 receiving yards on three grabs (31.3 avg.), including his then-career-high-tying fifth TD catch of the season. The 65-yard grab, his fifth TD catch of 65-plus yards in his career, gave the Packers a 21-0 lead in the third quarter... Vs. Chicago (Dec. 25): Posted the first multi-TD game of his career, finishing with four receptions for 50 yards (12.5 avg.). His two TD catches (2 and 7 yards) gave him a then-careerbest seven for the season, topping his previous high of five set in 2009 and 2010... Vs. Detroit (Jan. 1): Caught a seasonhigh six passes for 89 yards (14.8 avg.). Made two catches for 56 yards (28.0 avg.) on the team's final drive of the game that helped set up the game-winning TD in the 45-41 victory.

2010: Appeared in all 16 games for the third time in his career with three starts...Registered 50 catches for 679 yards (13.6 avg.) and five TDs...Ranked third on the team in catches and second in receiving TDs...Of his 50 receptions, 33 (66.0 percent) went for first downs...Caught 11 passes for 144 yards (13.1 avg.) in the postseason and tied for the team lead with two TD receptions... Vs. Minnesota (Oct. 24): After being shut out the week before vs. Miami, bounced back with a team-high 107 yards receiving on four catches (26.8 avg.). On the Packers' first TD drive, hauled in a short pass before going 45 yards down the sideline to the Minnesota 1 to set up a RB Brandon Jackson TD run...Vs. Dallas (Nov. 7): Caught a career-high eight passes for 123 yards (15.4 avg.) and a TD, a 10-yard score that gave the Packers a commanding 35-7 lead... At New England (Dec. 19): Led the team with five receptions for 95 yards (19.0 avg.), highlighted by a 66-yard TD catch from QB Matt Flynn on the opening play of the second quarter...At Atlanta (NFC Divisional, Jan. 15): Posted 75 yards receiving and a TD on four grabs (18.8) avg.). With 42 seconds left in the first half, made a leaping 20-yard TD catch in the right corner of the end zone over CB Brent Grimes to give the Packers a 21-14 lead they would never relinquish...Vs. Pittsburgh (Super Bowl XLV, Feb. 6): Started as the team opened up in a four-WR set and finished second on the team with a career postseason-high five catches for 50 yards (10.0 avg.).

2009: Played in all 16 games with three starts and made 32 catches for 440 yards (13.8 avg.)...Was tied for second on the team with five TD catches, adding a sixth TD in the postseason...Was fifth on the team in receptions and fourth in yards... Vs. Detroit (Oct. 18): On the opening drive of the game, hauled in a pass deep down the right sideline from QB Aaron Rodgers at the Detroit 15, made a nice cutback move on S Marguand Manuel at the 10, and took it in for the 47yard TD...At Tampa Bay (Nov. 8): On the Packers' second play, beat CB Elbert Mack down the right sideline for a 74yard TD. Rodgers found him near midfield, and Jones took it the rest of the way for Green Bay's longest opening-drive TD since WR Antonio Freeman's 80-yard TD reception on Nov. 1, 1998, vs. San Francisco. Finished game with season-best four receptions for 103 yards (25.3 avg.), also a season high, the third 100-yard game of his career...At Arizona (NFC Wild Card, Jan. 10): Posted 50 receiving yards and a TD on three catches (16.7 avg.).

2008: Played in 10 games with two starts, and ranked sixth on the team with 20 receptions for 274 yards (13.7 avg.) and a TD...One of only three players, along with Jennings and Donald Driver, to post a 100-yard receiving game on the season... Inactive for six games, five of them due to a sprained right knee originally suffered in the preseason game at Denver (Aug. 22)...Also was in and out of three other contests after banging knee during play...At Jacksonville (Dec. 14): Caught four passes for a season-high 132 yards (33.0 avg.), the third-highest yardage output by a Packers receiver on the season, including receptions of 46, 40 and 34 yards.

2007: Played in all 16 games with nine starts, and appeared in both playoff contests...Started the first two games of the season as the No. 2 WR, then played as No. 3 for the next 12 games, after Jennings (hamstring) returned to the lineup; started other games in multiple-WR sets, plus the regular-season finale with both Driver and Jennings inactive...Finished fourth on the team with 47 catches for 676 yards - both totals good for third in the league among rookies, behind Kansas City's Dwayne Bowe (70-995) and Detroit's Calvin Johnson (48-756) - and two TDs...Reception and yardage totals also rank fourth in club history for a rookie... Vs. Philadelphia (Sept. 9): In his first NFL game, started as the No. 2 WR and caught four passes for 29 yards (7.3 avg.), including two 8-yard grabs on back-to-back plays... At Minnesota (Sept. 30): With the offense opening with a three-WR set, started and caught his first career TD, beating CB Marcus McCauley down the right sideline for a 33-yard score in the fourth quarter. The TD gave Green Bay a 23-9 lead in the eventual 23-16 victory; the pass marked QB Brett Favre's 422nd TD toss... At Denver (Oct. 29): Posted his first career 100-yard game and earned Diet Pepsi Rookie of the Week honors after catching three passes for 107 yards (35.7 avg.), including a career-long 79-yard TD. In the first quarter, on the first play of the Packers' second drive, caught a long pass down the right sideline and cut back across the field on his way to the 79-yard score. It marked the longest TD catch by a Packers rookie since 1954, when McGee caught an 82-yarder...2007 Draft: Selected with the first of Green Bay's two third-round picks, the 78th overall selection and the 14th WR drafted. Became the fifth player drafted by the Packers from San Jose State and the first since 1974, when LB Emanuel Armstrong was chosen in the 13th round. Highest draft selection out of San Jose State since TE Sean Brewer in 2001 (Cincinnati, 66th overall).

COLLEGE: In 44 games at San Jose State, started 21 and caught 126 passes for 1,496 yards (11.2 avg.) and 12 TDs... Also ran the ball 24 times for 126 yards (5.3 avg.) with one score and completed 3 of 7 passes for 58 yards and a TD...On special teams, returned 42 punts for 307 yards (7.3 avg.) and made nine tackles (six solo)...His 126 career catches stood third in school history at the end of his career, while his 1,496 yards receiving ranked 11th...Majored in sociology...Senior season (2006): Named second-team All-Western Athletic Conference and team MVP with a career-high 70 receptions for 893 yards (12.8 avg.) and 10 TDs, including four 100-yard games...Played in 13 games with 12 starts at split end...Reception total ranked 27th in the nation...His 70 catches were the fourth-highest total in school history (now fifth), and his 10 TDs are the third-best mark...Led the team with an average of 83.85 all-purpose yards per game and was involved in seven plays of 40-plus yards...Started season off strong at Washington (Sept. 2), catching nine passes for 130 yards (14.4 avg.) and a school-record-tying three TDs...Caught seven passes for 82 yards (11.7 avg.) vs. Stanford (Sept. 9), and had a 42yard TD run midway through the third quarter of 35-34 victory that was ESPN's "Play of the Day"...Had eight receptions for a career-high 134 yards (16.8 avg.) and a score vs. Utah State (Oct. 14)...Junior season (2005): Played in 11 games, starting three at split end...Ranked second on the team with 30 receptions for 278 yards (9.3 avg.) and a TD...Picked up 48 yards on eight carries (6.0 avg.) and 106 yards on 20 punt returns (5.3 avg.)... Sophomore season (2004): Started six of 11 games, ranking second on the team with 25 receptions for 317 yards (12.7 avg.) and a TD...Served as the team's primary punt returner for the first half of the season, with 11 punt returns for 80 yards (7.3 avg.)...Snared career-long 67-yard TD pass vs. Morgan State (Sept. 18) in his first 100-yard game (four catches, 102 yards)...Freshman season (2003): Saw limited action in nine games, with one reception for 8

yards at Florida (Aug. 30)...Played special teams, recording three tackles, and was a reserve long snapper.

PERSONAL: Given name James Deandre Jones... Nicknamed "Dingo," a moniker given to him by his college teammates in reference to the muscular professional wrestler The Dingo Warrior, when during his first college weight room workout he bench-pressed 225 pounds an impressive 16 times...Born in San Jose, Calif....Married to Tamika; the couple has a 1-year old-son, James Martell Lightning Jones... Voiced on draft day how excited he was to be selected, having come from very humble beginnings...At times he and his mother moved around to different homeless shelters, sometimes going to bed hungry and getting by however they could...In high school, in order to help his mother get back on her feet, moved in with his paternal grandmother, who forced him to take special education classes during his early high school years to keep up academically...High school: Played QB, WR and FS at Gunderson High in San Jose... Was his conference's MVP as a senior and a first-team All-Central Coast Section pick when he passed for 18 TDs and ran for 11 more, leading his team to a conference championship...Played in the 2002 Santa Clara County North-South All-Star Game... Also lettered in basketball and track...As a junior, averaged 18.2 points per game as a point guard to lead his team to a conference title and the third round of the playoffs...Upped his scoring average to 22 points per game as a senior...Registered a personal best of 6-8 in the high jump, good for third in the state meet as a senior... Community involvement: His humble beginnings influenced him to become actively involved in community events during his time in Green Bay...In 2010, helped build new and refurbish old playground equipment at local Nicolet Elementary School as part of local United Way's NFL Hometown Huddle project, and rang The Salvation Army bell and signed autographs as Green Bay receivers competed

J AMES	JONES'	Pro	S TATISTICS

			HEGENTING						1100111110					
Year	Team C	ìΡ	GS	No	Yds	Avg	Lg	TD	Att	Yds	Avg	Lg	TD	
2007	Green Bay	16	9	47	676	14.4	79t	2	0	0	0.0	Ō	0	
2008	Green Bay	10	2	20	274	13.7	46	1	0	0	0.0	0	0	
2009	Green Bay	16	3	32	440	13.8	74t	5	0	0	0.0	0	0	
2010	Green Bay	16	3	50	679	13.6	66t	5	0	0	0.0	0	0	
2011	Green Bay	16	0	38	635	16.7	70t	7	0	0	0.0	0	0	
2012	Green Bay	16	16	64	784	12.3	49	14	0	0	0.0	0	0	
NFL	totals (six years)	90	33	251	3,488	13.9	79t	34	0	0	0.0	0	0	
PLAY	OFFS				CEIVIN					JSHIN				

RECEIVING

	HEGEIVING					Hooming					
Team GP	GS	No	Yds	Avg	Lg	<u>TD</u>	Att	Yds	Avg	Lg	TD
Green Bay	0	3	42	14.0	31	0	0	0	0.0	Ō	0
Green Bay1	0	3	50	16.7	30t	1	0	0	0.0	0	0
Green Bay4	1	11	144	13.1	34	2	0	0	0.0	0	0
Green Bay1	0	1	16	16.0	16	0	0	0	0.0	0	0
Green Bay2	2	8	138	17.3	44	1	0	0	0.0	0	0
Postseason 10		26	390	15.0	44	4	0	0	0.0	0	0
	Green Bay. .2 Green Bay. .1 Green Bay. .4 Green Bay. .1 Green Bay. .2	Green Bay. 2 0 Green Bay. 1 0 Green Bay. 4 1 Green Bay. 1 0 Green Bay. 2 2	Green Bay. 2 0 3 Green Bay. 1 0 3 Green Bay. 4 1 11 Green Bay. 1 0 1 Green Bay. 2 2 8	Green Bay. 2 0 3 42 Green Bay. 1 0 3 50 Green Bay. 4 1 11 144 Green Bay. 1 0 1 16 Green Bay. 2 2 8 138	Green Bay. 2 0 3 42 14.0 Green Bay. 1 0 3 50 16.7 Green Bay. 4 1 11 144 13.1 Green Bay. 1 0 1 16 16.0 Green Bay. 2 2 8 138 17.3	Green Bay. 2 0 3 42 14.0 31 Green Bay. 1 0 3 50 16.7 30t Green Bay. 4 1 11 144 13.1 34 Green Bay. 1 0 1 16 16.0 16 Green Bay. 2 2 8 138 17.3 44	Green Bay. 2 0 3 42 14.0 31 0 Green Bay. 1 0 3 50 16.7 30t 1 Green Bay. 4 1 11 144 13.1 34 2 Green Bay. 1 0 1 16 16.0 16 0 Green Bay. 2 2 8 138 17.3 44 1	Green Bay. 2 0 3 42 14.0 31 0 0 Green Bay. 1 0 3 50 16.7 30t 1 0 Green Bay. 4 1 11 144 13.1 34 2 0 Green Bay. 1 0 1 16 16.0 16 0 0 Green Bay. 2 2 8 138 17.3 44 1 0	Green Bay. 2 0 3 42 14.0 31 0 0 0 Green Bay. 1 0 3 50 16.7 30t 1 0 0 Green Bay. 4 1 11 144 13.1 34 2 0 0 Green Bay. 1 0 1 16 16.0 16 0 0 0 Green Bay. 2 2 8 138 17.3 44 1 0 0	Green Bay. 2 0 3 42 14.0 31 0 0 0 0.0 Green Bay. 1 0 3 50 16.7 30t 1 0 0 0.0 Green Bay. 4 1 11 144 13.1 34 2 0 0 0.0 Green Bay. 1 0 1 16 16.0 16 0 0 0 0.0 Green Bay. 2 2 8 138 17.3 44 1 0 0 0.0	Green Bay. 2 0 3 42 14.0 31 0 0 0 0.0 0 Green Bay. 1 0 3 50 16.7 30t 1 0 0 0.0 0 Green Bay. 4 1 11 144 13.1 34 2 0 0 0.0 0 Green Bay. 1 0 1 16 16.0 16 0 0 0 0.0 0 Green Bay. 2 2 8 138 17.3 44 1 0 0 0.0 0

Additional statistics: Miscellaneous tackles — 1 in 2007, 2 in 2009, 1 in 2010, 1 in 2011, 1 in 2012; NFL total: 6. Fumbles-Lost — 3-2 in 2007, 3-1 in 2010, 1-0 in 2011; NFL total: 7-3.

NFL debut/first start: vs. Philadelphia, 9/9/07 First NFL reception: vs. Philadelphia, 9/9/07 (8 yards, B.Favre)

First touchdown: at Minnesota, 9/30/07 (33 yards, B.Favre)

CAREER TRANSACTIONS

- 2007 Selected by Green Bay Packers as first of two third-round choices (78th overall) in '07 NFL Draft, April 28...Signed first contract, July 31.
- 2011 Re-signed by Packers as unrestricted free agent, Aug. 2.

JONES' SINGLE-GAME CAREER HIGHS

RUSHING

Receiving

Receptions	8, vs. Dal. (11/7/10)
Yards	140, at Atl. (10/9/11)
Long	. 79t, at Den. (10/29/07)
Touchdowns	3, at Chi. (12/16/12)

with the Minnesota defensive line for holiday donations...His Love Jones 4 Kids Foundation focuses on the needs of children in the communities of Green Bay and San Jose, Calif., and also supports the efforts of the Milwaukee Rescue Mission...Hosts an annual "Never Think About Failure" football camp in San Jose and a "Toast To Success" dinner in Green Bay to raise money for his foundation and for underprivileged youth...Participated in the Packers Tailgate Tour in 2008 and 2010, traveling to several Wisconsin destinations and visiting residents and schools...Received the Nice Guy Award in 2008 at the annual Doug Jirschele Sports Awards Banquet in Clintonville, Wis. ... Spoke to students at Fort Howard Elementary School on standing up to peer pressure...In his first season, assisted with a skills camp for kids at the Boys and Girls Club,

helped to refurbish the Green Bay West H.S. football field as part of the Home Depot Neighborhood MVP Program, and helped with improvements at Golden House, a local domestic abuse shelter, as part of Hometown Huddle...Has participated in events to benefit Big Brothers Big Sisters and the Donald Driver Foundation...Has been a summertime volunteer coach for kids at football camps in Seattle, Wash., Portland, Ore., and St. Mary's, Calif. ... Hobbies/interests: Enjoys playing basketball...Is a mixed martial arts fan and has attended UFC fights in Las Vegas...Names Money Talks as his favorite movie and the Bible as his favorite book... Enjoys visiting the Bahamas...Residence: San Jose, Calif.

JAMES JONES GAME-BY-GAME

2007, GREEN BAY

Date	Орр	GP	GS	No	Yds	Avg	Lg	TD
09/09	Phi	1	1	4	29	7.3	8	0
09/16 at	NYG	1	1	4	75	18.8	46	0
09/23	SD	1	0	6	79	13.2	26	0
09/30 at	Min	1	1	4	49	12.3	33t	1
10/07	Chi	1	0	5	61	12.2	23	0
10/14	Was	1	0	0	0	0.0	0	0
10/29 at	Den	1	0	3	107	35.7	79t	1
11/04 at	t KC	1	1	3	32	10.7	12	0
11/11	Min	1	1	3	62	20.7	37	0
11/18	Car	1	1	3	25	8.3	13	0
11/22 at	Det	1	0	5	75	15.0	20	0
11/29 at	Dal	1	1	3	39	13.0	19	0
12/09	0ak	1	0	0	0	0.0	0	0
12/16 at	t StL	1	1	2	29	14.5	21	0
12/23 at	Chi	1	0	0	0	0.0	0	0
12/30	Det	1	1	2	14	7.0	8	0
'07 TO	TALS	16	9	47	676	14.4	79t	2
01/12	Sea	1	0	3	42	14.0	31	0
01/20	NYG^2	1	0	0	0	0.0	0	0
DI AVO	FFO	_	•	_			~ -	•

PLAYOFFS 2 0 3 42 14.0 31 0 NFC Divisional Playoff; NFC Championship

2008, GREEN BAY

Date Opp	GP	GS	No	Yds	Avg	Lg	TD
09/08 Min-V	V	(ina	ctive	— kr	ee)	
09/14 at Det-W	1	1	4	29	7.3	9t	1
09/21 Dal-L	1	1	0	0	0.0	0	0
09/28 at TB-L		(ina	ctive	— kr	ee)	
10/05 AtI-L	1	0	1	9	9.0	9	0
10/12 at Sea-W	1	(ina	ctive	— kr	ee)	
10/19 Ind-W	1	(ina	ctive	— kr	ee)	
11/02 at Ten-L		(ina	ctive)		
11/09 at Min-L	- 1	0	1	5	5.0	5	0
11/16 Chi-W	1	0	2	26	13.0	18	0
11/24 at NO-L		(ina	ctive	— kr	ee)	
11/30 Car-L	1	0	2	12	6.0	9	0
12/07 Hou-L	. 1	0	2	20	10.0	12	0
12/14 at Jax-L	1	0	4	132	33.0	46	0
12/22 at Chi-L	1	0	2	27	13.5	18	0
12/28 Det-W	1 1	0	2	14	7.0	9	0
'08 TOTALS 10 2 20 274 13.7 46 1							1

2009, GREEN BAY

Date	Opp	GP	GS	No	Yds	Avg	Lg	TD
09/13	Chi-W	1	0	0	0	0.0	0	0
09/20	Cin-L	1	0	2	24	12.0	16	0
09/27	at StL-W	/ 1	0	0	0	0.0	0	0
10/05	at Min-L	. 1	0	1	34	34.0	34	0
10/18	Det-W	/ 1	0	2	55	27.5	47t	1
10/25	at Cle-W	1	0	1	5	5.0	5t	1
11/01	Min-L	. 1	1	- 1	42	42.0	42	0
11/08	at TB-L	1	1	4	103	25.8	74t	1
11/15	Dal-W	1	0	3	17	5.7	8	0
11/22	SF-W	1	0	4	22	5.5	9	0
11/26	at Det-W	/ 1	0	4	35	8.8	21t	1
12/07	Bal-W	1	0	4	44	11.0	16	0
12/13	at Chi-W	/ 1	0	0	0	0.0	0	0
12/20	at Pit-L	1	0	2	36	18.0	24t	1
12/27	Sea-V	V 1	1	1	6	6.0	6	0
01/03	at Ari-W	1	0	3	17	5.7	8	0
'09 T	OTALS	16	3	32	440	13.8	74t	5
01/10	at Ari-L	1	0	3	50	16.7	30t	1
			1	NFC	Wil	d Car	d Pl	ayof

2010, GREEN BAY

ZOTO, CICLLIA DAT										
Date Opp GI	P	GS	No	Yds	Avg	Lg	TD			
09/12 at Phi-W	1	0	2	10	5.0	7	0			
09/19 Buf-W	1	0	3	32	10.7	30t	1			
09/27 at Chi-L	1	0	5	55	11.0	18	0			
10/03 Det-W	1	0	1	15	15.0	15	0			
10/10 at Was-L	1	0	4	65	16.3	35	0			
10/17 Mia-L	1	0	0	0	0.0	0	0			
10/24 Min-W	1	0	4	107	26.8	45	0			
10/31 at NYJ-W	1	0	0	0	0.0	0	0			
11/07 Dal-W	1	1	8	123	15.4	31	1			
11/21 at Min-W	1	0	3	51	17.0	39	1			
11/28 at Atl-L	1	0	5	44	8.8	18	0			
12/05 SF-W	1	0	2	8	4.0	7	0			
12/12 at Det-L	1	1	3	30	10.0	18	0			
12/19 at NE-L	1	1	5	95	19.0	66t	1			
12/26 NYG-W	1	0	4	36	9.0	13	1			
01/02 Chi-W	1	0	1	8	8.0	8	0			
'10 TOTALS 1	6	3	50	679	13.6	66t	5			
01/09 at Phi-W1	1	0	1	9	9.0	9t				
01/15 at Atl-W2	1	0	4	75	18.8	34	1			
01/23 at Chi-W3	1	0	1	10	10.0	10	0			
02/06 Pit-W4	1	1	5	50	10.0	21	0			

PLAYOFFS 4 1 11 144 13.1 34 2

2011, GREEN BAY

Date	Opp (àΡ	GS	No	Yds	Avg	Lg	TD		
09/08	NO-W	1	0	1	- 1	1.0	1	0		
09/18 at	Car-W	1	0	1	15	15.0	15	0		
09/25 at	Chi-W	1	0	4	24	6.0	13	0		
10/02	Den-W	1	0	3	48	16.0	18	1		
10/09 at	Atl-W	1	0	5	140	28.0	70t	1		
10/16	StL-W	1	0	1	35	35.0	35t	1		
10/23 at	Min-W	1	0	4	63	15.8	27	0		
11/06 at	SD-W	1	0	1	21	21.0	21t	1		
11/14	Min-W	1	0	1	9	9.0	9	0		
11/20	TB-W	1	0	0	0	0.0	0	0		
11/24 at	Det-W	1	0	3	94	31.3	65t	1		
12/04 at	NYG-W	/1	0	0	0	0.0	0	0		
12/11	0ak-W	1	0	2	29	14.5	21	0		
12/18 at	KC-L	1	0	2	17	8.5	9	0		
12/25	Chi-W	1	0	4	50	12.5	32	2		
01/01	Det-W	1	0	6	89	14.8	40	0		
'11 TO	TALS	16	0	38	635	16.7	70t	7		
01/15	NYG-L	1	0	1	16	16.0	16	0		
NFC Divisional Playoff										

2012, GREEN BAY

Date	Opp	GP	GS	No	Yds	Avg	Lq	TD
09/09	SF-L	1	1	4	81	20.3	49	1
09/13	Chi-W	1	1	2	-1	-0.5	4	0
09/24 at	Sea-L	1	1	5	55	11.0	14	0
09/30	NO-W	1	1	5	56	11.2	20	2
10/07 at	Ind-L	1	1	4	46	11.5	24	2
10/14 at	Hou-W	1	1	3	33	11.0	18t	2
10/21 at	StL-W	1	1	6	53	8.8	17	0
10/28	Jax-W	1	1	7	78	11.1	31	0
11/04	Ari-W	1	1	4	61	15.3	28t	1
11/18 at	Det-W	1	1	2	33	16.5	20	0
11/25 at	NYG-L	1	1	0	0	0.0	0	0
12/02	Min-W	1	1	2	40	20.0	32t	1
12/09	Det-W	1	1	2	27	13.5	16	0
12/16 at	Chi-W	1	1	5	60	12.0	29t	3
12/23	Ten-W	1	1	7	100	14.3	27	
12/30 at	Min-L	1	1	6	62	10.3	30	1
'12 TO	TALS	16	16	64	784	12.3	49	14
01/05 M	in-W₁	1	1	4	51	12.8	20	0
01/12 at	SF-L ²	1	1	4	87	21.8	44	1
PLAYO	FFS	2	2	8	138	17.3	44	1
NFC Wil	d Card	Pla	yoff;	2 NF	C Di	vision	al Pl	ayoff

NFC Wild Card Playoff; NFC Divisional Playoff; NFC Championship; Super Bowl XLV, North Texas

IMPOSTER

During the 1923 season, the Green Bay Press-Gazette published a major story announcing the Packers had signed Jack "Dollie" Gray, an end who'd received All-America honors at Princeton.

According to participation charts kept by George Calhoun, Gray started his only game played - a 24-3 loss to the Racine Legion at Bellevue Park.

Made suspicious by Gray's performance, Curly Lambeau checked the player's background, only to discover he was an imposter. Lambeau quickly gave the player - whoever he was - his walking papers.

However, because he did play in a game, the Packers still list him on their all-time roster.

KUHN

JOHN

FULLBACK SHIPPENSBURG

Eighth NFL Season Seventh Packers Season

PRO HIGHLIGHTS:

Has played in 92 games with the Packers (2007-12), the most by an offensive player on the roster over that span.

- ➤ Has appeared in 92 of 96 games (102 of 106 including playoffs) during his six seasons in Green Bay, appearing in all 16 regular-season contests in four of those seasons.
- ➤ Has scored a touchdown each of the last four postseasons (2009-12), the only player in the NFL to accomplish that feat over that span. Joined RB Dorsey Levens (five straight, 1994-98) and WR Antonio Freeman (1995-98) as the only players in team history to score a TD in four or more consecutive postseasons.
- ➤ Is the only player in franchise history to post a rushing TD and a receiving TD in two different postseason games (at Atlanta, Jan. 15, 2011; vs. Minnesota, Jan. 5, 2013).
- ➤ Was the only player on the team to have a rushing and receiving touchdown each season from 2008-11, the first Packer to achieve that feat in four straight seasons since RB Ahman Green (2001-04).
- ➤ Matched his career high with 15 catches in 2012 for a career-best 148 yards.
- ➤ Selected as a Pro Bowl starter in 2011, the first Green Bay fullback to earn Pro Bowl recognition since William Henderson in 2004, and was named a Pro Bowl alternate in 2012.
- ➤ Also earned second-team All-Pro honors from The Associated Press in 2011.
- ➤ Has successfully converted 20 of 27 opportunities (74.1 percent) on third-and-1 or fourth-and-1 during his career.
- ➤ Led the team with four rushing TDs in 2011 and led the running backs with six total TDs.
- Posted a career-high 281 rushing yards on 84 carries (3.3 avg.) in 2010.
- ➤ Helped block for RB Ryan Grant's back-to-back 1,200-yard seasons in 2008-09.
- ➤ A core member on special teams, he has posted 53 tackles during his career, with 47 of those coming in Green Bay.
- Claimed off waivers from Pittsburgh by the Packers in September 2007.
- > Spent time on the Steelers' practice squad in 2005-06 after signing with the team as a non-drafted free agent in '05, and played in nine games for Pittsburgh in '06.

2012 SEASON: Played in 14 games with three starts and appeared in both playoff contests...Rushed for 63 yards and a TD on 23 carries (2.7 avg.) and matched his career high with 15 receptions for a career-best 148 receiving yards (9.9 avg.)...Added three tackles on special teams...At Seattle (Sept. 24): Posted a season-high three receptions for 25 yards (8.3 avg.) and carried once for 2 yards...Vs. New Orleans (Sept. 30): His lone carry was a meaningful one as he took a direct snap from Brett Goode at his punt protector position on a fourth-and-1 play in the second quarter, burrowing forward for a 5-yard gain. The successful fake punt eventually led to a TD nine plays later that gave Green Bay a 21-7

AT A GLANCE ...

Ht: 6-0 Wt: 250 • Born: September 9, 1982 • NFL Games Played/Started: 101/18 • Acquired: W-07 (Pit)

- Last name is pronounced KOON.
- Has played in 92 games with the Packers (2007-12), the most by an offensive player on the roster over that span.

PRO BOWLS: 1

- Selected to the Pro Bowl in 2011, becoming the first Green Bay fullback to be honored since William Henderson in 2004. Also earned second-team All-Pro recognition from The Associated Press.
- Has played in 92 of 96 games (102 of 106 including playoffs) during his six seasons in Green Bay.
- Has scored a touchdown each of the last four postseasons (2009-12), the only player in the NFL to accomplish the feat over that span.
- Set or matched his career high in every offensive category in 2010.
- Finished his career at Shippensburg with 27 school records, including career rushing yards (4,685), carries (910), touchdowns (53), all-purpose yards (5,300) and 100-yard rushing games (26).
- In 2003, was the NCAA Division II co-leader in scoring with 22 total touchdowns (21 rushing, 1 receiving), a single-season school record.

lead...At Indianapolis (Oct. 7): Scored on a 2-yard burst off of LG to open the game's scoring late in the first quarter... At St. Louis (Oct. 21): Made the most of his opportunities with 16 yards on three carries (5.3 avg.) and a 16-yard catch... Vs. Jacksonville (Oct. 28): Missed the practice week after sustaining a hamstring injury late in the second half at St. Louis (Oct. 21). Was a gameday inactive for just the third time in his career and the first due to injury, snapping a streak of 46 consecutive games played (including playoffs)...At Detroit (Nov. 18): Returned to action after missing two games due to the hamstring injury... At N.Y. Giants (Nov. 25): Posted a season-high 17 rushing yards on four attempts (4.3 avg.) and added a career-high 49 receiving yards on three grabs (16.3 avg.), highlighted by his career-long 32-yard catch-and-run in the second quarter... Vs. Minnesota (NFC Wild Card, Jan. 5): Scored TDs on back-to-back possessions sandwiched around halftime, first on a 3-yard rushing TD that capped a two-minute drive before the break and then on a 9-yard reception that finished the offense's opening drive of the second half. With the scores, became the first player in franchise history to register a rushing TD and a receiving TD in two different postseason games (at Atlanta, Jan. 15, 2011). He also became the only player in the league to score at least one TD each of the past four postseasons (2009-12), joining Levens (five straight, 1994-98) and Freeman (1995-98) as the only players in team history to score a TD in four or more consecutive postseasons.

2011: Appeared in all 16 games for the fourth time in five seasons, making three starts...Also played in the team's playoff contest...Selected as the Pro Bowl starter and also earned second-team All-Pro recognition from AP...Matched his career high with six total TDs, the most among Green Bay's running backs, and led the team with four rushing TDs...Rushed for 78 yards on 30 carries (2.6 avg.) and added 15 receptions for 77 yards (5.1 avg.)...Helped clear the way for James Starks (578) and Grant (559) to become the first Green Bay tandem to each rush for 505-plus yards since Edgar Bennett and Dorsey Levens in 1996...Registered three tackles on special teams... **Vs. New Orleans (Sept. 8):** Carried twice for 5 yards, with

a 1-yard TD run, and caught two passes for 7 yards (3.5 avg.). Made one of the plays of the game on special teams when he helped keep WR Randall Cobb from hitting the ground after he spun out of a hit on a third-quarter kickoff return. Held Cobb up and helped him regain his balance, allowing him to advance the ball another 70 yards for a TD as he tied the NFL record with a 108-yard return... Vs. Tampa Bay (Nov. 20): Lone rush came on a goal-line carry in the fourth quarter that he took up the middle for a 2-yard TD. Made a clutch recovery of an onside kick with the Packers clinging to a 28-26 lead with five minutes remaining. On the ensuing drive, made an excellent pickup of blitzing CB Ronde Barber, allowing QB Aaron Rodgers time to find WR Jordy Nelson for a 40-yard TD that sealed the 35-26 win... Vs. Oakland (Dec. 11): Carried a season-high 10 times for a season-best 46 yards (4.6 avg.) as the offense matched its season-high rushing total with 136 yards on 24 carries (5.7 avg.). Saw his carries increase with RB James Starks (ankle) sidelined and rookie RB Brandon Saine departing in the second quarter (concussion)... Vs. N.Y. Giants (NFC Divisional, Jan. 15): Appeared on both offense and special teams before sustaining a knee injury in the third quarter that kept him out the remainder of the game. Scored the Packers' first TD with an 8-yard catch from Rodgers on the first play of the second quarter. Marked the third consecutive postseason that he scored a TD as he joined Saints WR Devery Henderson as the only players in the league to accomplish that feat from 2009-11.

2010: Played in all 16 games for the third time in his four seasons in Green Bay, starting two contests...With Grant lost for the season due to a Week 1 ankle injury, saw the most significant action of his career carrying the ball...Responded by posting 281 yards and four TDs on 84 attempts (3.3 avg.), along with 15 catches for 97 yards (6.4 avg.) and two TDs...His 281 rushing yards ranked No. 3 on the team...With a career-ingh-tying six total TDs, he ranked No. 2 on the team behind only WR Greg Jennings (12)...Converted 10 of 12 opportuni-

ties on third-and-1 or fourth-and-1, an 83.3 percentage that ranked No. 3 in the NFL among players with 10 attempts... Appeared in all four postseason games with one start, catching six passes for 53 yards (8.8 avg.) and a TD with 8 rushing yards and a score on six carries (1.3 avg.)...Added seven special teams tackles in the regular season and four more in the playoffs...At Chicago (Sept. 27): Started at RB for the first time in his career. Rushed for 31 yards on six carries (5.2 avg.) and caught two passes for 20 yards (10.0 avg.). Had a careerlong 18-yard run in the fourth quarter to set up a TD run by Rodgers...Vs. Dallas (Nov. 7): Turned in a career day with 50 yards on 13 carries (3.8 avg.), including a 17-yard pickup... At New England (Dec. 19): In what Head Coach Mike Mc-Carthy called the finest game of his career, caught three passes for 27 yards (9.0 avg.) and a TD and rushed for 21 yards on six carries (3.5 avg.). In the third quarter, caught a swing pass from QB Matt Flynn and made a cut inside to elude CB Kyle Arrington and LB Rob Ninkovich to score a 6-vard TD...Vs. N.Y. Giants (Dec. 26): Started at FB and posted a careerhigh three TDs, two rushing and one receiving. Was awarded two game balls for the performance, one for offense and another for his play on special teams. Had 22 yards on six carries (3.7 avg.) with two scores and a pair of receptions for 7 yards and another TD. Added a career-high four tackles on special teams...At Atlanta (NFC Divisional, Jan. 15): Started at FB, scoring on a 1-yard run in the first guarter and on a 7-yard reception in the third quarter. Became the first Packer to post a rushing TD and a receiving TD in a playoff game since WR James Lofton did so at Dallas on Jan. 16, 1983.

2009: Played in 14 games with six starts...Scored TDs on 20 percent (3 of 15) of his offensive touches, rushed eight times for 18 yards (2.3 avg.) and caught seven passes for 47 yards (6.7 avg.)...Also played in playoff contest and added another rushing TD...Helped block for Grant's second straight 1,200-yard season...One of only two players (RB Brandon Jackson) on the team to post a rushing and receiving TD on the season...

WHERE TITLETOWN MEETS TINSELTOWN

The 2008 release of *Leatherheads*, starring George Clooney and Renee Zellweger, was inspired by the tales of Johnny "Blood" McNally, who spent seven seasons in Green Bay. A member of the Pro Football Hall of Fame, Johnny "Blood" led the Packers to four championships (1929, '30, '31 and '36).

- Actor Matthew McConaughey's father was drafted by the Packers. The team selected James (Jim) McConaughey, an end, out of the University of Houston in the 27th round (319th overall) of the '53 draft. The elder McConaughey didn't see action in a league game.
- Alan Autry, who played Captain Bubba Skinner in the hit series In the Heat of the Night, also was drafted by Green Bay. GM/Head Coach Bart Starr drafted him in the 12th round (296th overall) of the 1975 draft. During training camp, Autry met director Robert Altman, who would give him a small part in the 1978 film Remember My Name. Autry's legal name was Carlos Brown (including his 1975-76 Packers tenure) until 1981, when he changed it while filming Southern Comfort, after meeting his biological father. Autry now owns a production company, and produced and starred in his first full-length film, The Legend of Jake Kincaid.
- The Packers were the subject of a 1937 MGM/UA movie, *Pigskin Champions* (left, Don Hutson and Arnie Herber collect autographs from one of their "co-stars," Pete Smith, while in Hollywood).



- Brett Favre made a cameo in the comedy *There's Something About Mary* (Cameron Diaz, Ben Stiller), as Mary's mysterious boyfriend.
- Gary Knafelc, Lambeau Field's former P.A. announcer who also caught
 the game-winning touchdown in the stadium's inaugural game, was an
 actor as well. Using the screen name Gary Kincaid, he had roles in Palm
 Springs Weekend (1963) among other films.
- Ray Nitschke had roles in *The Longest Yard* (1974), starring Burt Reynolds, and *Head* (1968).
- ■Offensive lineman Matt Willig appeared in all 16 games for the Packers during the 1998 season. Since his playing career ended in 2005, Willig has become a successful actor, having appeared in a number of popular television shows including Dexter, Chuck and Cold Case, and has also landed a handful of roles in various films.
- ■Former Packers wide receiver Greg Jennings showed his versatility when he made a guest appearance on the CBS television series Criminal Minds in May 2010. Jennings' brief speaking role saw him play a Behavioral Analysis Unit technician.
- Donald Driver, who recently finished his 14-year Packers career, won the 14th season of ABC's hit television show Dancing with the Stars in May 2012. He partnered with Peta Murgatroyd to defeat 11 other pairs and become the third football player to win the Mirror Ball Trophy.

Also registered 11 tackles on special teams...At St. Louis (Sept. 27): Rushed for a TD and caught a TD pass, becoming the first Packers FB to do both in a game since Henderson (Nov. 29, 1998, vs. Philadelphia). Scored from 1 yard out on a dive play in the second quarter and caught a play-action pass in the right flat from Rodgers in the fourth quarter and took it in for the 10-yard score ... At Cleveland (Oct. 25): Helped clear the way for Grant's season-high 148 yards on 27 carries (5.5 avg.), the second-best regular-season performance of Grant's career, and helped the team post a season-high 202 yards on 41 carries (4.9 avg.)... Vs. San Francisco (Nov. 22): Saw time on special teams, playing with a club cast on his broken hand sustained the previous week vs. Dallas...At Pittsburgh (Dec. 20): Inactive for the first time in his career, ending streak of 54 straight games played (45 in Green Bay)... At Arizona (NFC Wild Card, Jan. 10): Scored on a 1-yard plunge early in the fourth quarter to even the game at 38.

2008: Played in every game for the second straight season with three starts...Caught four passes for 21 yards (5.3 avg.) and two TDs, along with 10 rushing yards and a TD on eight carries (1.3 avg.)...Tied for fifth on the team with a career-high 12 special teams tackles...Converted 4 of 5 rushing attempts on third-and-1 for the season... At Seattle (Oct. 12): Scored first TD of his career on a 1-yard reception from Rodgers in the fourth quarter to put the Packers up 24-10... At New Orleans (Nov. 24): Posted first career rushing TD on a 1-yard plunge in the first quarter to put Green Bay up 7-0... Vs. Carolina (Nov. 30): Led team with a season-high three special teams tackles... Vs. Detroit (Dec. 28): Caught a 5-yard TD pass midway through the fourth quarter to put the Packers up 24-14. Blocked for Grant and RB DeShawn Wynn as they each rushed for 106 yards to become only the second Packers tandem since 1985 to rush for 100-plus yards in a game.

2007: Claimed off waivers Sept. 2 from Pittsburgh, and played in all 16 games, getting all the reps at FB during the last two games of the regular season with FB Korey Hall out due to a hip injury...Also played in both playoff contests, starting one...Gained more playing time from scrimmage in the second half of the season, particularly in run formations... Recorded 11 tackles on special teams...Vs. Philadelphia (Sept. 9): Played on special teams in debut with the Packers, coming away with two kick-coverage stops...At Dallas (Nov. 29): Made a key block on Grant's 62-yard TD run in the first quarter, penetrating the gap and knocking LB Akin Ayodele out of the way...Vs. Detroit (Dec. 30): Made his first start for Green Bay for Hall and had one catch for 5 yards.

2006: Spent the first half of the season on Pittsburgh's practice squad and was signed to the active roster on Oct. 31... Played in nine games as a FB and on special teams, compiling two rushes for 18 yards (9.0 avg.), one reception for 15 yards, and seven special teams tackles...Vs. Tampa Bay (Dec. 3): Registered two special teams tackles...Vs. Cleveland (Dec. 7): Ran for 16 yards on his first career rush...At Carolina (Dec. 17): Converted a third-and-9 with a season-long 15-yard catch...Vs. Baltimore (Dec. 24): Posted two special teams tackles.

2005: Released by the Steelers prior to the start of the regular season, but was signed to the team's practice squad on Nov. 30, where he spent the final five games of the season...2005 Draft: Signed as a non-drafted free agent by Pittsburgh on April 29.

COLLEGE: Finished his career at Shippensburg with 27 school records and four Pennsylvania State Athletic Conference (PSAC) records...Compiled 4,685 yards rushing on 910 carries (5.1 avg.), including 26 games with at least 100 yards

rushing, with 53 TDs and 5,300 all-purpose yards, all school records...Became the only player in school history to gain more than 1,000 yards rushing in three straight seasons... Earned first-team All-PSAC Western Division honors three times...Also was a first-team ESPN The Magazine/CoSIDA Academic All-American in 2003 and 2004...Graduated with a 3.293 GPA in December 2004 with a degree in chemistry... Senior season (2004): Rushed 293 times for 1,487 yards and 14 TDs, averaging 5.1 yards per carry and 136.8 yards per game, leading Shippensburg to its first PSAC Western Division title since 1988 and first appearance in the NCAA Division II playoffs since 1991...Chosen first-team American Football Coaches Association (AFCA) All-American and third-team Little All-American by AP...Junior season (2003): Named PSAC Western Division Offensive Player of the Year with 294 carries for 1,500 yards (5.1 avg.) and 21 TDs...Also caught 15 passes for 187 yards (12.5 avg.) and a TD...His 22 total TDs made him the NCAA Division II co-leader in scoring and broke the Shippensburg single-season record...Also set school single-season records for rushing attempts and yards...Named second-team All-American by both D2Football.com and Football Gazette...By topping 100 rushing yards in the season's first three games, ran his streak to 11 consecutive games with at least 100 yards...Carried the ball 244 consecutive times without a fumble, another school record... Sophomore season (2002): Named first-team All-PSAC Western Division, leading the conference with 100 points, the first Shippensburg player to reach that mark...Rushed for 1,368 yards (on 244 carries, 5.6 avg.) and 16 TDs, both school records he would break the following year...Added 13 catches for 117 yards (9.0 avg.)...In the season finale at California (Pa.) (Nov. 16), rushed for 230 yards and set the conference record for rushing TDs in a game with six...Redshirt freshman season (2001): Had 30 carries for 330 yards (11.0 avg.) and one TD, plus four receptions for 98 yards (24.5 avg.).

PERSONAL: Given name John Allen Kuhn...Last name is pronounced KOON...Born in York, Pa. ...Married to Lindsey... High school: A four-sport athlete at Dover H.S. in York County, Pa., was a member of the football, basketball, baseball and track teams... Community involvement: Spent a day with a boy named Colton from Chilton, Wis., in July 2010 as part of the Make-A-Wish Foundation...Took the 10-year-old boy shopping for gifts and for dinner and gave him tickets to a game at Lambeau Field...Remains close with Colton and his family to this day...Participated in the Green Bay Packers Golf Invitational to help raise money for the Make-A-Wish Foundation...In February 2010, went aboard the USS John C. Stennis, a nuclear-powered Navy supercarrier, to watch Super Bowl XLIV with more than 2.000 sailors...Participated in the local United Way NFL Hometown Huddle event in 2009, helping construct new and refurbish old playground equipment for Nicolet Elementary School in Green Bay... Has participated in the Edgar Bennett Celebrity Bowl-A-Thon and events to benefit the Donald Driver Foundation...Participated in the 2010 Packers Tailgate Tour, traveling to several Wisconsin destinations and visiting residents and schools...Is currently involved with the House of Hope in Green Bay and is hosting the Touchdowns for Hope gala in September 2013... Hobbies/interests: Is a two-time participant in the NFL's Business Management and Entrepreneurial Program at the Harvard Business School and the Wharton School of Business...In college, worked as an intern lab technician for the Pennsylvania Department of Environmental Protection and Johnson & Johnson...Enjoys golfing, bowling, going to movies, traveling and spending time with his wife and their English Bulldog, Buckwheat... Residence: York, Pa.

John Kuhn's Pro Statistics											
			RU	SHING	à		1	RE	CEIVII	NG	
Year Team GP	GS	Att	Yds	Avg	Lg	TD	No	Yds	Avg	Lg	TD
2005 Pittsburgh		Pı	ractice S	Squad							
2006 Pittsburgh 9	0	2	18	9.0	16	0	1	15	15.0	15	0
2007 Green Bay16	1	0	0	0.0	0	0	2	7	3.5	5	0
2008 Green Bay16	3	8	10	1.3	3	1	4	21	5.3	13	2
2009 Green Bay14	6	8	18	2.3	5	1	7	47	6.7	14	2
2010 Green Bay16	2	84	281	3.3	18	4	15	97	6.5	12	2
2011 Green Bay16	3	30	78	2.6	12	4	15	77	5.1	11	2
2012 Green Bay14	3	23	63	2.7	9	1	15	148	9.9	32	0
NFL totals (seven years) 101	18	155	468	3.0	18	11	59	412	7.0	32	8
Green Bay totals92	18	153	450	2.9	18	11	58	397	6.8	32	8
PLAYOFFS			DII	SHING				DE	CEIVII		
	00	A 44				TD	Na				TD
Year Team GP 2005 Pittsburgh	GS	Att D	Yds ractice S		<u>Lg</u>	TD	No	rus	<u>Avg</u>	Lg	<u>TD</u>
2005 Pittsburgh	1	0	0	0.0	0	0	0	0	0.0	0	0
	0	1	1	1.0	1t	1	1	-3	-3.0	-3	0
	1	6	8	1.3		1	6	-s 53	-3.0 8.8	-s 16	1
	1	0	8 2	2.0	4	0	0		8.0	16 8t	1
2011 Green Bay	0	1	_		_	U		8			1
2012 Green Bay	0	3	4	1.3	3t		2	15	7.5	9t	
Postseason 10	2	11	15	1.4	4	3	10	73	7.3	16	3

Additional statistics: Special teams tackles — 6 in 2006 with Pittsburgh, 11 in 2007, 12 in 2008, 11 in 2009, 7 in 2010, 4 in '10 playoffs, 3 in 2011, 3 in 2012, 1 in '12 playoffs; NFL total: 53; Green Bay total: 47. Fumbles-Lost — 1-0 in 2010. Miscellaneous fumble recoveries — 1 in 2008, 2 in 2010; NFL total: 3.

NFL debut: vs. Denver, 11/5/06, with Pittsburgh First NFL start: vs. Detroit, 12/30/07, with Green Bay First NFL touchdown: at Seattle, 10/12/08 (1-yard reception, A.Rodgers)

CAREER TRANSACTIONS

- ■2005 Signed by Pittsburgh Steelers as non-drafted free agent, April 29...Waived by Steelers, Sept. 3...Signed by Steelers to practice squad, Nov. 30.
- 2006 Re-signed by Steelers, Feb. 17...Waived by Steelers, Sept. 2...Signed by Steelers to practice squad, Sept. 3... Signed by Steelers to active roster, Oct. 31.
- 2007 Waived by Steelers, Sept. 1...Claimed off waivers by Green Bay Packers from Pittsburgh, Sept. 2.
- 2008 Re-signed by Packers as exclusive-rights free agent, March 19.
- 2009 Re-signed by Packers as restricted free agent, April 17.
- 2010 Re-signed by Packers as restricted free agent, April 15.
- 2011 Re-signed by Packers as unrestricted free agent, Aug. 1.

KUHN'S SINGLE-GAME CAREER HIGHS

Rushing

Attempts 13, vs. Dal. (11/7/10)
Yards 50, vs. Dal. (11/7/10)
Long 18, at Chi. (9/27/10)
Touchdowns 2, vs. NYG (12/26/10)

Receiving

Total Offense 66, at NYG (11/25/12)

- * Posted three receptions in '10 playoffs at Philadelphia, 1/9/11
- * Posted one touchdown in three playoff games; last: in '12 playoffs vs. Minnesota 1/5/13

JOHN KUHN GAME-BY-GAME

2006, PITTSBURGH																
•					_	RUSHII	NG—		1		—R	ECEIVIN	IG—		Total	
Date		Opponent	GP/GS	No	Yds	Avg	Lg	TD		No	Yds	Avg	Lg	TD	Offense	
09/07		Mia-W			(1	ractice	squad)									
09/16	at	Jax-L			(1	oractice	squad)									
09/25		Cin-L			(1	ractice	squad)									
10/08	at	SD-L			()	ractice	squad)									
10/15		KC-W			(t	oractice	squad)									
10/22	at	Atl-L			(1	ractice	squad)									
10/29	at	0ak-L			(t	oractice	squad)									
11/05		Den-L	1/0	0	0	0.0	0	0		0	0	0.0	0	0	0	
11/12		NO-W	1/0	0	0	0.0	0	0		0	0	0.0	0	0	0	
11/19	at	Cle-W	1/0	0	0	0.0	0	0		0	0	0.0	0	0	0	
11/27	at	Bal-L	1/0	0	0	0.0	0	0		0	0	0.0	0	0	0	
12/03		TB-W	1/0	0	0	0.0	0	0		0	0	0.0	0	0	0	
12/07		Cle-W	1/0	1	16	16.0	16	0		0	0	0.0	0	0	16	
12/17	at	Car-W	1/0	1	2	2.0	2	0		1	15	15.0	15	0	17	
12/24		Bal-L	1/0	0	0	0.0	0	0		0	0	0.0	0	0	0	
12/31	at	Cin-L	1/0	0	0	0.0	0	0		0	0	0.0	0	0	0	
'06 TO	TAL	.s	9/0	2	18	9.0	16	0	- [1	15	15.0	15	0	33	

2007.	2007, GREEN BAY														
					_	RUSHIN	IG—		1		—R	ECEIVI	NG—		Total
Date		Opponent	GP/GS	No	Yds	Avg	Lg	TD		No	Yds	Avg	Lg	TD	Offense
09/09		Phi-W	1/0	0	0	0.0	Ō	0		0	0	0.0	0	0	0
09/16	at	NYG-W	1/0	0	0	0.0	0	0		0	0	0.0	0	0	0
09/23		SD-W	1/0	0	0	0.0	0	0		0	0	0.0	0	0	0
09/30	at	Min-W	1/0	0	0	0.0	0	0		0	0	0.0	0	0	0
10/07		Chi-L	1/0	0	0	0.0	0	0		0	0	0.0	0	0	0
10/14		Was-W	1/0	0	0	0.0	0	0		0	0	0.0	0	0	0
10/29	at	Den-W	1/0	0	0	0.0	0	0		0	0	0.0	0	0	0
11/04	at	KC-W	1/0	0	0	0.0	0	0		0	0	0.0	0	0	0
11/11		Min-W	1/0	0	0	0.0	0	0		0	0	0.0	0	0	0
11/18		Car-W	1/0	0	0	0.0	0	0		0	0	0.0	0	0	0
11/22	at	Det-W	1/0	0	0	0.0	0	0		0	0	0.0	0	0	0
11/29	at	Dal-L	1/0	0	0	0.0	0	0		1	2	2.0	2	0	2
12/09		Oak-W	1/0	0	0	0.0	0	0		0	0	0.0	0	0	0
12/16	at	StL-W	1/0	0	0	0.0	0	0		0	0	0.0	0	0	0
12/23	at	Chi-L	1/0	0	0	0.0	0	0		0	0	0.0	0	0	0
12/30		Det-W	1/1	0	0	0.0	0	0		1	5	5.0	5	0	5
'07 TO	TAL	.S	16/1	0	0	0.0	0	0		2	7	3.5	5	0	7
01/12		Sea-W1	1/0	0	0	0.0	0	0		0	0	0.0	0	0	0
01/20		NYG-L2	1/1	0	0	0.0	0	0		0	0	0.0	0	0	0
PLAY	OFF	S	2/1	0	0	0.0	0	0		0	0	0.0	0	0	0
									ı		NFC L	Division	al Playo	ff, ² NFC	Championship

2008	GREEN	IRAV
2000,	GKEEN	

JOHN KUHN GAME-BY-GAME

				RUSHIN		1		—RI	ECEIVI	IG—		Total				
Date		Opponent	GP/GS	No	Yds	Avg	<u>Lg</u>	TD		No	Yds	Avg	Lg	TD	Offense	
09/08		Min-W	1/0	0	0	0.0	0	0		0	0	0.0	0	0	0	
09/14	at	Det-W	1/0	0	0	0.0	0	0		0	0	0.0	0	0	0	
09/21		Dal-L	1/0	0	0	0.0	0	0		0	0	0.0	0	0	0	
09/28	at	TB-L	1/0	0	0	0.0	0	0		0	0	0.0	0	0	0	
10/05		Atl-L	1/1	0	0	0.0	0	0		0	0	0.0	0	0	0	
10/12	at	Sea-W	1/0	0	0	0.0	0	0		1	1	1.0	1t	1	1	
10/19		Ind-W	1/0	1	3	3.0	3	0		0	0	0.0	0	0	3	
11/02	at	Ten-L	1/0	1	2	2.0	2	0		1	2	2.0	2	0	4	
11/09	at	Min-L	1/0	0	0	0.0	0	0		0	0	0.0	0	0	0	
11/16		Chi-W	1/0	2	4	2.0	3	0		0	0	0.0	0	0	4	
11/24	at	NO-L	1/0	2	1	0.5	1t	1		0	0	0.0	0	0	1	
11/30		Car-L	1/0	1	0	0.0	0	0		0	0	0.0	0	0	0	
12/07		Hou-L	1/0	0	0	0.0	0	0		0	0	0.0	0	0	0	
12/14	at	Jax-L	1/1	1	0	0.0	0	0		0	0	0.0	0	0	0	
12/22	at	Chi-L	1/1	0	0	0.0	0	0		1	13	13.0	13	0	13	
12/28		Det-W	1/0	0	0	0.0	0	0	\perp	1	5	5.0	5t	1	5	
'08 T	ОТАІ	9	16/3	Ω	10	13	3	1		4	21	53	13	2	31	

2009, GREEN BAY

2007, GREEN DAT															
					—Е	RUSHIN	IG—		- 1		—RE	CEIVI	NG—		Total
Date		Opponent	GP/GS	No	Yds	Avg	<u>Lg</u>	TD		No	Yds	Avg	Lg	TD	Offense
09/13		Chi-W	1/0	0	0	0.0	0	0		0	0	0.0	0	0	0
09/20		Cin-L	1/1	0	0	0.0	0	0		0	0	0.0	0	0	0
09/27	at	StL-W	1/1	1	1	1.0	1t	1		1	10	10.0	10t	1	11
10/05	at	Min-L	1/1	2	5	2.5	5	0		0	0	0.0	0	0	5
10/18		Det-W	1/0	1	2	2.0	2	0		1	1	1.0	1t	1	3
10/25	at	Cle-W	1/0	1	0	0.0	0	0		0	0	0.0	0	0	0
11/01		Min-L	1/1	2	7	3.5	4	0		2	22	11.0	14	0	29
11/08	at	TB-L	1/0	1	3	3.0	3	0		1	7	7.0	7	0	10
11/15		Dal-W	1/0	0	0	0.0	0	0		1	3	3.0	3	0	3
11/22		SF-W	1/0	0	0	0.0	0	0		0	0	0.0	0	0	0
11/26	at	Det-W	1/0	0	0	0.0	0	0		0	0	0.0	0	0	0
12/07		Bal-W	1/0	0	0	0.0	0	0		0	0	0.0	0	0	0
12/13	at	Chi-W	1/1	0	0	0.0	0	0		0	0	0.0	0	0	0
12/20	at	Pit-L			(i	nactive)									
12/27		Sea-W			(i	nactive)									
01/03	at	Ari-W	1/1	0	0	0.0	0	0		1	4	4.0	4	0	4
'09 TO	TAL	.S	14/6	8	18	2.3	5	1		7	47	6.7	14	2	65
01/10	at	Ari-L1	1/0	1	1	1.0	1t	1		1	-3	-3.0	-3	0	-2
														NFC W	ild Card Playoff

ЛОНІ	u l	Kuhn G	AME-R	v-G	ΔME										
		REEN BA			-11/11-										
2010,	0	KLLIV DA	` '		—Б	RUSHII	NG-		- 1		—RF	CEIVI	NG—		Total
Date		Opponent	GP/GS	No	Yds	Avq	<u>Lg</u>	TD		No	Yds	Avq	<u>Lg</u>	TD	Offense
09/12	at	Phi-W	1/0	2	15	7.5	12	1		0	0	0.0	0	0	15
09/19		Buf-W	1/0	9	36	4.0	12	0		0	0	0.0	0	0	36
09/27	at	Chi-L	1/1	6	31	5.2	18	0		2	20	10.0	10	0	51
10/03		Det-W	1/0	9	39	4.3	8	0		0	0	0.0	0	0	39
10/10	at	Was-L		3	12	4.0	7	0		2	5	2.5	4	0	17
10/17		Mia-L	1/0	5	9	1.8	5	0		0	0	0.0	0	0	9
10/24		Min-W		7	12	1.7	4	0		0	0	0.0	0	0	12
10/31	at	NYJ-W	1/0	8	21	2.6	6	0		0	0	0.0	0	0	21
11/07		Dal-W		13	50	3.8	17	0		2	12	6.0	8	0	62
11/21	at	Min-W		0	0	0.0	0	0		0	0	0.0	0	0	0
11/28	at	Atl-L		0	0	0.0	0	0		1	9	9.0	9	0	9
12/05		SF-W		6	13	2.2	4	1		1	4	4.0	4	0	17
12/12	at	Det-L		0	0	0.0	0	0		1	6	6.0	6	0	6
12/19	at	NE-L	, .	6	21	3.5	7	0		3	27	9.0	12	1	48
12/26		NYG-W	, .	6	22	3.7	8t	2		2	7	3.5	5t	1	29
01/02		Chi-W		4	0	0.0	1_	0		1	7	7.0	7	0	7
		.S		84	281	3.3	18	4		15	97	6.5	12	2	378
01/09	at	Phi-W ¹	, .	3	1	0.3	3	0		3	33	11.0	16	0	34
01/15	at			2	5	2.5	4	1		2	14	7.0	7t	1	19
01/23	at	•		1	2	2.0	2	0		1	6	6.0	6	0	8
02/06		Pit-W⁴		0	0	0.0	0	0		0	0	0.0	0	0	0
PLAY	OFF	S	4/1	6	8	1.3	4	1		6	53	8.8	16	1	61

6 8 1.3 4 1 6 53 8.8 16 1 61

NFC Wild Card Playoff; NFC Divisional Playoff; NFC Championship; Super Bowl XLV, North Texas

2011, GREEN BAY	Y
-----------------	---

2011, GREEN BAY															
					—Е	RUSHIN	NG—				—RE	CEIVI	NG—		Total
Date		Opponent	GP/GS	No	Yds	Avg	Lg	TD	- 1	No	Yds	Avg	Lg	TD	Offense
09/08		NO-W	1/0	2	5	2.5	4	1		2	7	3.5	7	0	12
09/18	at	Car-W	1/1	1	1	1.0	1t	1		1	7	7.0	7	0	8
09/25	at	Chi-W	1/0	0	0	0.0	0	0		1	7	7.0	7	0	7
10/02		Den-W	1/0	1	3	3.0	3	0		1	5	5.0	5	0	8
10/09	at	Atl-W	1/0	0	0	0.0	0	0		1	6	6.0	6	0	6
10/16		StL-W	1/1	2	1	0.5	1	0		0	0	0.0	0	0	1
10/23	at	Min-W	1/0	1	1	1.0	1	0		1	2	2.0	2t	1	3
11/06	at	SD-W	1/0	1	2	2.0	2	0		1	4	4.0	4	0	6
11/14		Min-W	1/0	0	0	0.0	0	0		2	9	4.5	9t	1	9
11/20		TB-W	1/0	1	2	2.0	2t	1		1	-1	-1.0	-1	0	1
11/24	at	Det-W	1/0	5	5	1.0	3	1		1	10	10.0	10	0	15
12/04	at	NYG-W	1/0	2	7	3.5	5	0		0	0	0.0	0	0	7
12/11		0ak-W	1/0	10	46	4.6	12	0		0	0	0.0	0	0	46
12/18	at	KC-L	1/1	2	0	0.0	0	0		1	11	11.0	11	0	11
12/25		Chi-W	1/0	0	0	0.0	0	0		0	0	0.0	0	0	0
01/01		Det-W	1/0	2	5	2.5	3	0		2	10	5.0	7	0	15
'11 TO	TAL	.S	16/3	30	78	2.6	12	4		15	77	5.1	11	2	155
01/15		NYG-L1	1/0	1	2	2.0	2	0		1	8	8.0	8t	1	10
									ı					NFC D	ivisional Playoff

2012, GREEN BAY

2012, OKLEN DAT																
					—F	RUSHII	NG—				—RE	CEIVI	NG—		Total	
Date		Opponent	GP/GS	No	Yds	Avg	Lg	TD	- 1	No	Yds	Avg	Lg	TD	Offense	
09/09		SF-L	1/0	0	0	0.0	0	0		0	0	0.0	Ō	0	0	
09/13		Chi-W	1/0	2	1	0.5	1	0		3	23	7.7	16	0	24	
09/24	at	Sea-L	1/0	1	2	2.0	2	0		3	25	8.3	10	0	27	
09/30		NO-W	1/1	1	5	5.0	5	0		0	0	0.0	0	0	5	
10/07	at	=		2	9	4.5	7	1		1	6	6.0	6	0	15	
10/14	at	Hou-W	1/0	2	6	3.0	5	0		0	0	0.0	0	0	6	
10/21	at	StL-W	1/0	3	16	5.3	9	0		1	16	16.0	16	0	32	
10/28		Jax-W		(i	nactive	— han	nstring)									
11/04		Ari-W		(i	nactive	- han	nstring)									
11/18	at	Det-W	1/0	1	-1	-1.0	-1	0		0	0	0.0	0	0	-1	
11/25	at	NYG-L	1/1	4	17	4.3	7	0		3	49	16.3	32	0	66	
12/02		Min-W	1/0	4	8	2.0	5	0		3	20	6.7	8	0	28	
12/09		Det-W	1/0	1	-5	-5.0	-5	0		0	0	0.0	0	0	-5	
12/16	at	Chi-W	1/1	2	5	2.5	4	0		0	0	0.0	0	0	5	
12/23		Ten-W	1/0	0	0	0.0	0	0		1	9	9.0	9	0	9	
12/30	at	Min-L	1/0	0	0	0.0	0	0		0	0	0.0	0	0	0	
'12 TO	TAL	.S	14/3	23	63	2.7	9	1		15	148	9.9	32	0	211	
01/05		Min-W₁	1/0	3	4	1.3	3t	1		2	15	7.5	9t	1	19	
01/12	at	SF-L ²	1/0	0	0	0.0	0	0		0	0	0.0	0	0	0	
PLAY	DFF	S	2/0	3	4	1.3	3t	1		2	15	7.5	9t	1	19	
										1/	VFC Wil	d Card	Playoff;	2NFC D	ivisional Play	off

T.J.
LANG
GUARD • EASTERN MICHIGAN
Fifth NFL Season
Fifth Packers Season

Ht: 6-4 Wt: 318 • Born: September 20, 1987 • NFL Games Played/Started: 59/34 • Acquired: D4-09

PRO HIGHLIGHTS:

- ➤ His 31 starts over the past two seasons are the most by a Green Bay offensive lineman.
- ➤ Has started 34 games in his first four seasons as a pro, opening contests at three different positions (27 at LG, five at RT, two at LT).
- In his first two seasons as a full-time starter (2011-12), helped the Packers rank No. 3 in the NFL in scoring (31.0 ppg) and No. 4 in overall offense (382.3 yards per game) over that soan.
- > Opened all 16 games in 2011 (15 at LG, one at RT), one of only two Green Bay offensive linemen (C Scott Wells) to start every regular-season game.
- ➤ Part of a prolific offense in '11 that set franchise records for points (560), total net yards (6,482), total net passing yards (4,924) and fewest giveaways (14).
- Served as a reserve at tackle and guard in 2010 while also getting limited action on defense as an emergency lineman in short-yardage situations due to injuries.
- Missed all of OTAs and minicamp in 2010 due to offseason wrist surgery.
- Started games at both tackle spots as a rookie in 2009 and became the first Green Bay rookie since Chad Clifton (2000) to start consecutive games at LT.
- Drafted by the Packers in the fourth round (No. 109 overall) of the 2009 NFL Draft, the team's first pick after the first round.
- > Showed his ability to play guard at the Texas vs. the Nation all-star game following his senior season.
- Signed a contract extension with the team on Aug. 14, 2012.

2012 SEASON: Started all 15 games he played in, opening 12 at LG and three at RT...Also started both playoff games at LG...Helped the offense rank No. 5 in the league in scoring (27.1) and No. 2 in fewest giveaways (16), which also was tied for the second-fewest turnovers in a season in franchise history...Part of a line that protected QB Aaron Rodgers on his way to leading the NFL in passer rating (108.0), TD percentage (7.1) and TD/INT ratio (4.88) and finishing No. 2 in passing TDs (39) and No. 3 in completion percentage (67.2)... Reduced his number of false starts from seven in 2011 to just one in 2012... Vs. San Francisco (Sept. 9): Opened at LG and was faced with the task of blocking Pro Bowl DE Justin Smith for much of the game. Helped limit Smith to one tackle and was part of a line that allowed Rodgers time to complete 30 of 44 passes for 303 yards and two TDs...Vs. New Orleans (Sept. 30): Helped the offense register 421 yards and a season-high 30 first downs. Part of a line that did not allow a sack and helped Rodgers connect on 31 of 41 passes for 319 yards and four TDs...At Houston (Oct. 14): Member of a line that turned in an outstanding all-around performance in the 42-24 win against what was the NFL's No. 3-ranked defense entering the game. Helped the offense produce 427 yards, including 338 passing yards and a franchise-recordtying six TD passes from Rodgers... At St. Louis (Oct. 21): Part of a line that didn't allow a sack in the final three quarters and protected Rodgers as he threw for 342 yards and three

AT A GLANCE ...

- His 31 starts over the past two seasons are the most by a Green Bay offensive lineman.
- Has started 34 games in his first four seasons as a pro, opening contests at three different positions (27 at LG, five at RT, two at LT).
- Served as reserve at tackle and guard in 2010 while also seeing limited action on defense as an emergency lineman in shortyardage situations.
- Started games at both tackle spots in 2009 and became the first Packers rookie to start consecutive games at left tackle since Chad Clifton in 2000.
- Began his college career as a defensive lineman, but converted to the offensive line as a sophomore and started 36 straight games (10 at RT, 26 at LT) over his final three years.
- Was just the third draft pick in franchise history from Eastern Michigan, and the first in 37 years (LB Dave Pureifory, 1972).

TDs with no INTs on 30-of-37 passing... Vs. Arizona (Nov. 4): Started at his customary LG spot but shifted out to RT in the second quarter after regular starter Bryan Bulaga sustained a hip injury. Remained at RT for the remainder of the game and was part of a run-blocking unit that pounded out 176 yards on 39 attempts (4.5 avg.), the most rushing yards by the Packers since Oct. 25, 2009, at Cleveland (202 yards)...At Detroit (Nov. 18): Started at RT for the first time on the season, his first of three consecutive starts at the position... Vs. Minnesota (Dec. 2): Started at RT and appeared on 31 plays before suffering an ankle injury that would sideline him for the remainder of the game...Vs. Detroit (Dec. 9): Was hampered by the ankle injury during the practice week and even though he dressed for the game, it was only as an emergency replacement and he did not play. It marked the first game missed due to injury in his career, snapping a streak of 45 consecutive games played (including playoffs)... At Chicago (Dec. 16): Returned to the field back at his customary LG spot with rookie Don Barclay starting at RT. Helped block for an offense that registered 391 total yards, highlighted by Rodgers' 291 passing yards and three TDs on 23-of-36 passing in the divisionclinching win... Vs. Tennessee (Dec. 23): Helped block for a unit that produced a season-high 460 yards and 55 points, the most points recorded by the Packers since they posted the same number in a 55-14 win vs. Tampa Bay on Oct. 2, 1983. Part of a line that allowed just one sack as Rodgers connected on 27 of 38 passes for 342 yards and three TDs. Also helped clear the way for a ground game that recorded its fifth consecutive 100-yard outing as well as a season-high four rushing TDs...At San Francisco (NFC Divisional, Jan. 12): Started at LG and was part of a line that allowed just one sack on the evening. Made a key second-level block on Pro Bowl LB NaVorro Bowman on RB DuJuan Harris' 18-yard TD run late in the first quarter, helping to create the cutback lane used by the RB for the score.

2011: In his first full season as a starter, opened all 16 games, one of only two offensive linemen (Wells) to do so, as well as the team's playoff contest...Started 15 games at LG and one at RT...Helped the offense set franchise records

for points (560), also the second most in NFL history, total net yards (6,482), total net passing yards (4,924) and fewest giveaways (14)...Blocked for Rodgers as he was named the NFL Most Valuable Player by The Associated Press after setting an NFL single-season record for passer rating (122.5) and team marks for touchdown passes (45), passing yards (4,643), yards per attempt (9.25), completion percentage (68.3) and 300-yard games (eight)... Vs. New Orleans (Sept. 8): Started his first career game at LG, the first time he had opened a game since he started at RT vs. Dallas on Nov. 15, 2009... Vs. Denver (Oct. 2): Blocked for Rodgers as he threw for a regular-season career-high 408 yards and four TDs and the offense racked up 507 yards. Line allowed just two sacks on the day, neither of which were charged to him...At Atlanta (Oct. 9): Helped maintain continuity for a line that saw young backups (Marshall Newhouse and Derek Sherrod) play most of the game with Clifton and Bryan Bulaga sidelined with injuries. Line allowed Rodgers time to complete 26 of 39 passes for 396 yards and two TDs...At Minnesota (Oct. 23): Had a solid outing against a talented Vikings front as Rodgers posted the second-highest passer rating of his career (146.5). Part of a line that helped burn the final 2:30 off the clock as RB James Starks rushed for 55 yards on six carries on the final drive of the 33-27 win... Vs. Minnesota (Nov. 14): Helped the offense rack up 38 points and provided time for Rodgers to complete 23 of 30 passes for 250 yards and four TDs. It marked Rodgers' third straight 140-plus rating game as he joined Kurt Warner (1999) as the only QBs in NFL history to accomplish that feat...At Detroit (Nov. 24): Helped silence a vaunted Detroit front, allowing Rodgers time to complete 22 of 33 passes for 307 yards and two TDs as he posted an NFLrecord 11th straight game with a 110-plus passer rating...At Kansas City (Dec. 18): Started at LG but moved to RT in the second half following injuries to both Bulaga (knee) and

Sherrod (leg). Was his first action at RT since the '09 campaign...Vs. Chicago (Dec. 25): Started at RT for the first time since Week 10 of 2009 with Bulaga sidelined. Part of a line that did not allow Rodgers to be sacked for the first time on the season...Vs. Detroit (Jan. 1): Started at his familiar LG spot with Clifton back in the lineup at LT, but kicked out to RT early in the second quarter after Clifton was removed (rest) and played the remainder of the game there. Protected OB Matt Flynn on his way to setting franchise records for passing yards (480) and TDs (six) as the offense recorded a season-high 550 yards in the 45-41 win...Vs. N.Y. Giants (NFC Divisional, Jan. 15): Started the first postseason contest of his career, opening at LG.

2010: Played in the final 12 regular-season games and all four postseason contests, primarily on special teams...Also saw limited action as an emergency defensive lineman...Was inactive (healthy scratch) for the first four games of the season...Entered training camp having missed all of OTAs and minicamp following wrist surgery in April... At Washington (Oct. 10): Made his season debut, appearing on special teams...Vs. Miami (Oct. 17): Saw action on defense in short-yardage situations and also played on special teams... Vs. Minnesota (Oct. 24): Saw limited time on defense for the second straight week with the defensive line depleted by injuries, recording an assisted tackle in four snaps... At N.Y. Jets (Oct. 31): Again called upon for limited reps on defense because of injuries... Vs. Dallas (Nov. 7): Played the final eight minutes of the game at LT in place of Clifton with the Packers holding a 45-7 lead...At Detroit (Dec. 12): Took over at LG for the second half for Jason Spitz, who had entered the game in the first quarter following an injury to starter Daryn Colledge (knee)...At Chicago (NFC Championship, Jan. 23): Took over at LT for three series in the first

BEST DRAFT CLASSES, FRANCHISE HISTORY

The 21 classes in Packers draft history that: 1) produced at least two players who started full-time by their second year; AND 2) produced players that compiled a collective winning record during their Packers tenure (ranked by starters, then by record):

J		,	1551 367					is terrare (runne			
	Starters,		Class' longest	Class							
	Year 2	Notable Choices	Packers tenure	W-L-T	Pct		tarters,		Class' longest	Class	
2006	5	*A.Hawk	Hawk	74-38-0	.661	Class	Year 2	Notable Choices	Packers tenure	W-L-T	Pct
		*D.Colledge	2006-pres.			2009	2	*B.Raji	Four players,	47-17-0	.734
		*G.Jennings						*C. Matthews	2009-pres.		
		*J. Spitz				100		T. Lang		Michael L.	
		*J. Jolly	Phones is			1994	2	*A.Taylor	Levens,	86-42-0	.672
1995	5	*C.Newsome	Henderson,	121-71-0	.630			*D.Levens	1994-2001		
		*W.Henderson	1995-2006					B.Schroeder			
		*B.Williams				1993	2	*G.Teague	Dotson,	107-53-0	.669
		*A.Freeman						*D.Evans	1993-2002		
		*A.Timmerman						E.Dotson	- HELDE		
1992	4	*T.Buckley	Brooks 1992-98	8, 83-45-0	.648	1997	2	*R.Verba	Sharper,	85-43-0	.664
		*R.Brooks	& Chmura			6- <u></u>		*D.Sharper	1997-2004		
		*E.Bennett	1993-99			2008	2	J.Nelson	Three players,	53-27-0	.663
		*M.Chmura		Property.		10 Feb.		*J.Finley	2008-pres.		
2000	4	*B.Franks	Clifton,	120-72-0	.625			*J.Sitton			
		*C.Clifton	2000-2011			1957	2	*P.Hornung	Hornung	84-44-2	.656
		*N.Diggs				1000		*R.Kramer	1957-62, 64-	66	. 19
		*M.Tauscher				1996	2	*T.Williams	Flanagan,	102-58-0	.638
		K.Gbaja-Biamila				把非利		*M.Rivera	1998-2005		
2010	3	*B. Bulaga	Seven players	, 36-12-0	.750			M.Flanagan			
		*M. Burnett	2010-pres.			1963	2	*D.Robinson	Robinson,	84-49-7	.632
		*M. Newhouse						*L.Aldridge	1963-72	47.0	
		J. Starks	F. 32		-	1990	2	*T.Bennett	Butler,	114-78-0	.594
1938	3	*C.Isbell	Tinsley,	62-20-3	.756			*L.Butler	1990-2001		
		*A.Uram	1938-39,					B.Paup			
		*P.Tinsley	1941-45			2002	2	*M.Anderson	Kampman,	73-55-0	.570
1958	3	*J.Taylor	Nitschke,	124-72-8	.633	1915		*A.Kampman	2002-2009		157.5
		*R.Nitschke	1958-72			1966	2	*J.Grabowski	Gillingham,	71-63-6	.529
		*J.Kramer	ALC: NO		Harris		166	*G.Gillingham	1966-74, 76	4 3	
1956	3	*F.Gregg	Starr,	121-85-8	.587	1941	2	*B.Kuusisto	Canadeo,	68-64-3	.515
		*B.Skoronski	1956-71					*T.Canadeo	1941-44, 46-	52	
		*B.Starr	The same of the sa		-	Sec. 25.					
1961	2	*H.Adderley	Adderley,	88-33-5	.727	No. of the			*—star	ted by sec	ond year
		*R. Kostelnik	1961-69							2 10	

half for starter Clifton, who left the game with a neck stinger before returning to action.

2009: Played in all 16 games with three starts, opening games at both tackle positions, and also played on special teams and in the playoff contest...Saw time primarily at LG during preseason... At St. Louis (Sept. 27): Made his debut from scrimmage when he came in at LT for Colledge for one play in the third guarter when Colledge's shoe came off and he had to leave the game...At Minnesota (Oct. 5): Came in at LT for most of the fourth quarter after Colledge, playing there for an injured Clifton (ankle), left with a knee injury...At Cleveland (Oct. 25): Started first game of NFL career, opening at LT in place of Clifton (ankle). Part of a line that did not allow a sack of Rodgers (career-high 155.4 rating) and blocked for RB Ryan Grant's season-high 148 yards on 27 carries (5.5 avg.). Team's 202 rushing yards were also a season best... Vs. Minnesota (Nov. 1): Started second straight game at LT, becoming the first Packers rookie to do so since Clifton in 2000...Vs. Dallas (Nov. 15): Started his third game of the season, and his first as a pro at RT...At Detroit (Nov. 26): Rotated in at RT for Tauscher for one series in the first half, then took over at LT on second drive of the second half for Clifton (hamstring). Played the remainder of the game there and helped allow just one sack of Rodgers on his way to 348 yards passing and three TDs...At Arizona (NFC Wild Card, Jan. 10): Played LT for most of the fourth quarter and overtime, coming in for Clifton (ankle) with just under 11 minutes remaining in regulation...2009 Draft: Taken by the Packers in the fourth round, No. 109 overall, the team's first pick after the first round. Became Green Bay's third draft pick from Eastern Michigan and first since LB Dave Pureifory in 1972 (D6b, 142).

COLLEGE: A four-year letterman, he originally came to Eastern Michigan as a defensive lineman and played one season there before successfully converting to the offensive side and starting his final three seasons at tackle...Started 36 games in all on offense, 10 at RT and 26 at LT, including every game the last two years on the left side...Majored in criminal justice...Senior season (2008): For the second straight year, started all 12 games at LT...Earned first-team All-Mid-American Conference honors and was a Super Sleeper Team selection by The NFL Draft Report... Also was a second-team all-conference pick by the league's coaches and earned the Harold E. Sponberg Award, given to his team's top down lineman scholar-athlete...Part of an offense that ranked 20th in the nation with 417.5 yards per game, including three games with more than 550 yards...Was named his team's offensive player of the week three times - vs. Toledo (Sept. 13), at Army (Oct. 11) and vs. Akron (Oct. 18)...Junior season (2007): Started all 12 games at LT...Named second-team All-MAC by The Gridiron Report...Part of an offensive line that ranked second in the MAC, allowing just 1.42 sacks per game...Selected for a "championship performance" by the coaching staff following season finale, when the Eagles tallied a season-best 441 yards, went 6 for 6 on fourth-down conversions, and rallied for 20 points in the fourth guarter for a 48-45 win at rival Central Michigan (Nov. 16)...Sophomore season (2006): Started all 12 games, the first 10 at RT and the final two at LT...In consultation with the coaching staff, switched from defensive to offensive line in the offseason with the team very thin up front on offense, and became a starter from Day 1... Switched to jersey No. 50 from No. 93 with position change... Named the Eagles' offensive player of the game at Louisiana-Lafayette (Sept. 30) and was singled out by the coaching staff twice for his special teams work - vs. Central Michigan (Sept. 23) and at Bowling Green (Oct. 14)...Freshman season (2005): Played in all 11 games on the defensive line, one of just seven true freshmen to see game action and earn a letter...Totaled 11 tackles (four solo) and a half tackle for loss...Started the season opener at Cincinnati (Sept. 1) as a 250-pound DT and had season-best two solo and two assisted tackles at Central Michigan (Sept. 24).

PERSONAL: Given name Thomas John Lang Jr. ... Nicknamed T.J. ...Born in Royal Oak, Mich. ...Single...Has a 2-year-old son, John...High school: Played on both the offensive and defensive lines at Birmingham (Mich.) Brother Rice H.S. ... As a senior and team captain, totaled 93 tackles (59 solo), including 8½ sacks, and recovered a fumble...Was nominated for Gatorade Player of the Year in Michigan and received special mention on the Division 2 all-state team from The Associated Press...Named first-team all-state in Division 2 by the Detroit Free Press, which also listed him as No. 33 on the Fab 50 list of the top players in the state... Was named his team's Lombardi Award winner as the most outstanding lineman and won the defensive line award at the University of Michigan 2004 summer camp...As a junior, was named his team's most improved lineman and helped lead the team to the state finals...Began his prep career at Lakeland H.S. in White Lake, Mich., earning letters in both football and baseball... Community involvement: Attended the annual holiday party for the Families of Children with Cancer...Participated in the Green Bay Packers Golf Invitational in Kohler, Wis. ... Participated in the local United Way NFL Hometown Huddle event, helping build new and refurbish old playground equipment for Nicolet Elementary School in Green Bay...Has also attended the annual PALS Halloween Party and rung bells for The Salvation Army during the holidays... Hobbies/interests: Enjoys fishing, golf and being outdoors...Names Entourage and Dexter as two of his favorite TV shows, and Dumb and Dumber as his favorite movie...Attended the NCAA men's basketball championship game in Detroit in 2009 and visited Las Vegas in 2010...Residence: Novi, Mich.

T.J. Lang's Pro Games Played/Started

Year	Team GP	GS
2009	Green Bay 16	3
2010	Green Bay	0
2011	Green Bay 16	16
2012	Green Bay	15
NFL to	otals (four years)59	34
Posts	eason	3

CAREER TRANSACTIONS

■2009 Selected by Green Bay Packers in fourth round (109th overall) in '09 Draft, April 26...Signed first contract, July 7.

■ 2012 Signed contract extension, Aug. 14.

Additional statistics: Miscellaneous tackles — 1 in 2009, 2 in 2011; NFL total: 3. Miscellaneous fumble recoveries — 1 in 2011, 1 in 2012 playoffs.

NFL debut: vs. Chicago, 9/13/09 First NFL start: at Cleveland, 10/25/09 LATTIMORE



JAMARI LATTIMORE

LINEBACKER - MIDDLE TENNESSEE STATE

Third NFL Season Third Packers Season

Ht: 6-2 Wt: 230 • Born: October 6, 1988 • NFL Games Played/Started: 23/0 • Acquired: FA-11

PRO HIGHLIGHTS:

- ➤ A core special teams player who was voted by teammates as one of six playoff captains prior to the 2012 postseason, serving as one of two representatives for the special teams.
- > Originally made the team as an outside linebacker in 2011, but spent his first offseason transitioning to the inside positions, where he played in 2012.
- > Played in a career-high 14 games in 2012, tying for fourth on the club with a career-best 10 special teams tackles, also recovering an onside kick.
- > Signed by the Packers as a non-drafted free agent on July 28, 2011, and became one of three undrafted rookies to make the club's opening-day roster out of training camp.
- ➤ Made the team after playing in each of the four preseason games, registering eight tackles (four solo) and a sack during exhibition play.
- > Made the transition from collegiate DE to professional OLB upon his arrival to Green Bay.
- ➤ Appeared in nine games as a rookie in 2011, seeing almost all of his playing time come on special teams, where he collected four coverage tackles during the season.

2012 SEASON: Emerged in just his second season as one of the club's leaders on special teams, playing in a careerhigh 14 games and appearing on all four core units... Tied for fourth on the team with a career-high 10 coverage tackles and also recovered an onside kick at St. Louis in Week 7...Was voted by his teammates as one of six playoff captains prior to the start of the 2012 postseason, joining CB Jarrett Bush as the two representatives for the special teams... Made the transition from OLB to ILB during the offseason program, his second position switch in as many years (collegiate DE to LB as a rookie in 2011)...Provided depth at both inside positions throughout the season... At St. Louis (Oct. 21): Recorded his first coverage stop of the season and also recovered a surprise onside kick by K Mason Crosby in the first quarter. The recovery was the end of a hustle play that saw him come from the opposite side of the field to corral the ball after Rams CB Trumaine Johnson lost control of it. The possession led to a 47-yard Crosby FG that extended Green Bay's lead to 10-3... Vs. Jacksonville (Oct. 28): Was part of another impactful play when the punt return unit blocked a second-quarter attempt by P Bryan Anger and saw LB Dezman Moses fall on it for a TD. Teamed with LB Robert Francois to occupy blockers when they rushed off the left edge, freeing CB Davon House to make the clean block of Anger's kick... At Detroit (Nov. 18): Led the team with a career-high three coverage tackles, making two on the kickoff team and one on a punt return... Vs. Minnesota (NFC Wild Card, Jan. 5): Served as a postseason captain for the first time, appearing in the game on special teams, but did not record any statistics.

2011: One of 10 rookies and three non-drafted free agents to make the club out of training camp, he appeared in nine games during his inaugural season, mostly on special teams...Played extensively from scrimmage during the preseason, where he saw action in all four games and finished with eight tackles

AT A GLANCE ...

- Has evolved into one of the club's core players on special teams, having played in a career-high 14 games in 2012 and tying for fourth on the team with a careerbest 10 coverage tackles, also recovering an onside kick.
- **57**
- Was voted by his teammates as one of six postseason captains on the eve of the 2012 playoffs, joining CB Jarrett Bush as the two representatives for the special teams units.
- Made the transition from outside linebacker as a rookie in 2011 to the inside in 2012 and continues to provide depth at both positions.
- Joined S M.D. Jennings and LB Vic So'oto as one of three rookie free agents to make the Packers' opening-day roster in 2011.
- Was named the Sun Belt Conference Defensive Player of the Year as a senior in 2010 after posting a career-high 68 tackles (15 for loss), 11½ sacks, two forced fumbles, two blocked kicks and a fumble recovery.
- Finished No. 2 all-time in Middle Tennessee State school history with 20½ career sacks despite only playing three seasons, a mark that trailed only former Packers teammate Erik Walden's career total of 22½.

(four solo) and a sack...Did not trigger the stat sheet defensively during the regular season, but was an effective coverage player on special teams, where he recorded four tackles...Suffered a shoulder injury in the season's early going but battled back and appeared in the final four regular-season games, in addition to the team's playoff game...Vs. New Orleans (Sept. 8): Became the first non-drafted rookie to see game action for the Packers in 2011, making his NFL debut on special teams in the season opener. Made an excellent block on WR Randall Cobb's NFL record-tying 108-yard KR-TD, when he flattened LB Will Herring at the beginning of the return...At Chicago (Sept. 25): Made two tackles in kickoff coverage and was awarded a special teams game ball as he helped limit the Bears' returners to a 21.3-yard average on three returns... Vs. Denver (Oct. 2): Inactive (shoulder)...Vs. St. Louis (Oct. 16): Returned to action, appearing on special teams, but aggravated the shoulder injury and was forced to miss the next two games...Vs. Oakland (Dec. 11): Returned to the field once again after missing two games with the shoulder injury and an additional four as a healthy scratch. Saw action on a season-high 18 defensive plays but did not record any statistics...At Kansas City (Dec. 18): Played on special teams and recorded a tackle in punt coverage when he corralled CB Javier Arenas after a 17-yard return that saw him wiggle away from a pair of other tackles.

COLLEGE: A three-year letterman and two-time all-conference selection for the Blue Raiders, he appeared in 38 games with 26 starts at DE during his career...Finished his career having made 137 tackles, including 30 for loss, 20½ sacks, four fumble recoveries, three forced fumbles and an interception...Sack total of 20½ ranked No. 2 in school history despite his only having played three seasons...Trailed only former Packers teammate and MTSU alum Erik Walden's career total of 22½...Earned his degree in criminal justice...Senior

season (2010): Named the Sun Belt Conference Defensive Player of the Year and was voted first-team all-conference by the coaches and media after finishing with a career-high 68 tackles, including 15 tackles for loss, 111/2 sacks, 10 QB hurries, two forced fumbles, two blocked kicks and a fumble recovery...His sack total tied the single-season school record... Played in all 13 contests on the season with 12 starts...Set the school record and tied the Sun Belt mark with four sacks at Louisiana-Lafayette (Sept. 25), adding eight tackles and a forced fumble...Recorded five tackles and three sacks vs. Louisiana-Monroe (Oct. 23)...Junior season (2009): Earned second-team All-Sun Belt honors from the coaches and media...Started all 13 contests and finished the season with 47 tackles, including 9½ for loss, and 5½ sacks...Finished second nationally with three fumble recoveries and added an interception and a forced fumble...Posted three sacks and a forced fumble at Maryland (Sept. 19)...Posted two sacks and tied for the team lead with six tackles vs. Western Kentucky (Oct. 24)...Registered his first career INT vs. Louisiana-Lafayette (Nov. 14) and returned it 20 yards for a TD while adding a fumble recovery...Sophomore season (2008): Saw action in all 12 games with one start...Posted 22 tackles,

5½ tackles for loss and 3½ sacks...Recorded a season-high two sacks vs. North Texas (Nov. 22)...Started out as a LB but moved to DE...Enrolled in January that year and participated in spring practice...**Freshman season (2007):** Spent the season at Dodge City (Kan.) Community College...Led the team with nine sacks while adding 60 tackles and an interception...Earned honorable mention all-conference recognition.

PERSONAL: Given name Jamari Lattimore; nickname is "Latt"...Born in Miami...Single...High school: Named team MVP as a senior at Miami Lakes (Fla.) High School... Voted honorable mention 6A-4A All-Dade...Played LB, DE, TE, WR and T...Also lettered two years in track, competing in the 100 meters, 200 meters, 400 meters, 4x100-meter relay and 4x400-meter relay...Community involvement: Helped build homes and worked with special-needs children while in college...Hobbies/interests: Enjoys playing video games, naming "Call of Duty" as his favorite...Lists LeBron James as his favorite athlete, Family Guy as his favorite TV show and Transformers as his favorite movie...Enjoys listening to Rick Ross, Tl and Jay-Z...Residence: Atlanta.

JAMARI LATTIMORE'S PRO STATISTICS

			—т	ackle	s—				Inte	rcept	ions		F	umb	les
Year Tea	m GP	GS	Tot	Solo	<u>Asst</u>	Sk	Yds	No	Yds	Lg	TD	PD	FF	FR	Yds
2011 Gree	n Bay9	0	0	0	0	0	0	0	0	Ō	0	0	0	0	0
2012 Gree	n Bay	0	0	0	0	0	0	0	0	0	0	0	0	0	0
NFL totals (two years)23	0	0	0	0	0	0	0	0	0	0	0	0	0	0
PLAYOFFS	1		—Т	ackle	s—				Inter	cepti	ons		F	umbl	es
Year Tea	m GP	GS	Tot	Solo	Asst	Sk	Yds	No	Yds	Lg	TD	PD	FF	FR	Yds
2011 Gree	n Bay1	0	0	0	0	0	0	0	0	Ō	0	0	0	0	0
2012 Gree	n Bay 2	0	0	0	0	0	0	0	0	0	0	0	0	0	0
Postseaso	n 3	0	0	0	0	0	0	0	0	0	0	0	0	0	0

Additional statistics: Special teams tackles — 4 in 2011, 10 in 2012; NFL total: 14. Recovered onside kick at St. Louis, 10/21/12.

NFL debut: vs. New Orleans, 9/8/11

CAREER TRANSACTIONS

■ 2011 Signed by the Green Bay Packers as a non-drafted free agent, July 28.

JAMARI LATTIMORE GAME-BY-GAME

2011. GREEN BAY

	,	-			_										
Date	Opp	GP	GS	Tot	So	As	Sk	Υd	Int	Υd	Lg	TD	PD	FF	FR
09/08	NO-W	1	0	0	0	0	0	0	0	0	0	0	0	0	0
09/18 at	Car-W	1	0	0	0	0	0	0	0	0	0	0	0	0	0
09/25 at	Chi-W	1	0	0	0	0	0	0	0	0	0	0	0	0	0
10/02	Den-V	V			(inac	ctive	_	sho	ulde	er)				
10/09 at	Atl-W	1	0	0	0	0	0	0	0	0	0	0	0	0	0
10/16	StL-W	1	0	0	0	0	0	0	0	0	0	0	0	0	0
10/23 at	Min-W	1			(inac	ctive	_	sho	ulde	er)				
11/06 at	SD-W				(inac	ctive	_	sho	ulde	er)				
11/14	Min-W	1				((inac	tive)						
11/20	TB-W					((inac	tive)						
11/24 at	Det-W					((inac	tive)						
12/04 at	NYG-V	Ν				((inac	tive)						
12/11	Oak-W	/ 1	0	0	0	0	0	0	0	0	0	0	0	0	0
12/18 at	KC-L	1	0	0	0	0	0	0	0	0	0	0	0	0	0
12/25	Chi-W	1	0	0	0	0	0	0	0	0	0	0	0	0	0
01/01	Det-W	1	0	0	0	0	0	0	0	0	0	0	0	0	0
'11 TO	TALS	9	0	0	0	0	0	0	0	0	0	0	0	0	0
01/15	NYG-L	±1	0	0	0	0	0	0	0	0	0	0	0	0	0

NFC Divisional Playoff

2012, GREEN BAY

Date	Opp (GP (GS :	Tot	So	As	Sk	Yd	<u>Int</u>	Yd	Lg	TD.	PD	FF	FR
09/09	SF-L				(inac	tive	-	ank	le)					
09/13	Chi-W	1	0	0	0	0	0	0	0	0	0	0	0	0	0
09/24 at	Sea-L				(inac	tive	—	ank	le)					
09/30	NO-W	1	0	0	0	0	0	0	0	0	0	0	0	0	0
10/07 at	Ind-L	1	0	0	0	0	0	0	0	0	0	0	0	0	0
10/14 at	Hou-W	1	0	0	0	0	0	0	0	0	0	0	0	0	0
10/21 at	StL-W	1	0	0	0	0	0	0	0	0	0	0	0	0	0
10/28	Jax-W	1	0	0	0	0	0	0	0	0	0	0	0	0	0
11/04	Ari-W	1	0	0	0	0	0	0	0	0	0	0	0	0	0
11/18 at	Det-W	1	0	0	0	0	0	0	0	0	0	0	0	0	0
11/25 at	NYG-L	1	0	0	0	0	0	0	0	0	0	0	0	0	0
12/02	Min-W	1	0	0	0	0	0	0	0	0	0	0	0	0	0
12/09	Det-W	1	0	0	0	0	0	0	0	0	0	0	0	0	0
12/16 at	Chi-W	1	0	0	0	0	0	0	0	0	0	0	0	0	0
12/23	Ten-W	1	0	0	0	0	0	0	0	0	0	0	0	0	0
12/30 at	Min-L	1	0	0	0	0	0	0	0	0	0	0	0	0	0
12 TO	TALS 1	14	0	0	0	0	0	0	0	0	0	0	0	0	0
01/05	Min-W	1	0	0	0	0	0	0	0	0	0	0	0	0	0
01/12 at	SF-L ²	1	0	0	0	0	0	0	0	0	0	0	0	0	0
PLAYO	FFS	2	0	0	0	0	0	0	0	0	0	0	0	0	0
		1/	IFC	Wi	ld C	ard	Pla	yoff	; ² N	FC I	Div	isio	nal	Pla	yoff

MANNING



TERRELL MANNING

LINEBACKER - NORTH CAROLINA STATE

Second NFL Season Second Packers Season

Ht: 6-2 Wt: 237 • Born: April 16, 1990 • NFL Games Played/Started: 5/0 • Acquired: D5-12

PRO HIGHLIGHTS:

- ➤ Battled injuries beginning in training camp and wound up appearing in five games as a rookie in 2012. Played exclusively on special teams, where he posted three tackles.
- Made a push to contribute on special teams late in the season and was active for both of the team's playoff contests, tying for the team lead with two coverage tackles.
- > Overcame a digestive illness during training camp that saw him suffer a significant weight loss, but still managed to appear in all four preseason games and finish with 10 tackles (eight solo) and a sack.

2012 SEASON: Persevered through a difficult rookie season, one that started with a digestive illness in training camp and saw him later beset by head and shoulder injuries during the regular season... Was limited to just five games of action, playing exclusively on special teams and recording three coverage tackles...Also worked his way into the lineup for each of the team's two postseason contests, tying for the team lead with two stops on special teams... Vs. San Francisco (Sept. 9): Made his NFL debut on special teams, but suffered a concussion late in the game that would hold him out of action the following week... At St. Louis (Oct. 21): Returned to the gameday lineup following a season-ending knee injury suffered by fellow LB D.J. Smith at Houston (Oct. 14). Appeared on special teams, where he recorded his first tackle as a member of the kickoff coverage unit... Vs. Arizona (Nov. 4): Played on special teams and tallied a tackle on kickoff coverage. Suffered a shoulder injury late in the game and did not return. The injury sidelined him for the ensuing five games...Vs. Tennessee (Dec. 23): Returned to the gameday lineup and played on special teams, where he recorded a tackle on the kickoff team...Vs. Minnesota (NFC Wild Card, Jan. 5): Played in the game on special teams and tied for the team lead with two tackles, one each on the kickoff and punt coverage units. Was one of the first players down the field covering P Tim Masthay's fourth-quarter punt that was muffed by returner Marcus Sherels. Was unable to fall on the fumble, but knocked Sherels away from the ball so it could be recovered by LB Dezman Moses.

COLLEGE: A two-year starter and three-year letterwinner who elected to forego his final season at the collegiate level... During his career, appeared in 36 games with 26 starts, finishing with 207 tackles (128 solo), including 26 for loss, 101/2 sacks, five interceptions, five forced fumbles and five fumble recoveries...Majored in African studies...Junior season (2011): Earned second-team All-Atlantic Coast Conference honors from the league's media following his junior season... Started all 11 games in which he appeared, missing two contests with a knee injury in the season's first half, but returned for the final eight and finished fourth on the team with a careerhigh 83 tackles (51 solo)...Solo-tackle total was also a career high, as were his 13 tackles for loss, 51/2 sacks (tied for the team lead), three interceptions and three fumble recoveries... Also forced two fumbles, tying a career high...Watched as the team dropped both of the games in which he was sidelined, yielding 40-plus points in each contest...Returned to help the team go 6-2 over its final eight games, averaging nine tackles per game and posting 11 tackles for loss, five sacks, two INTs,

AT A GLANCE ...

Second-year man who dealt with injuries as a rookie in 2012 and will look to contribute on special teams, also competing for playing time at ILB.



- Selected in the fifth round (No. 163 overall) of the 2012 NFL Draft (23rd linebacker taken), as General Manager Ted Thompson traded up for the third time on draft weekend to take a defensive player. The club surrendered a sixth-rounder and two seventhround choices to move up to take him.
- A two-year starter and three-year letterwinner at North Carolina State who elected to forego his final season at the collegiate level, he appeared in 36 games with 26 starts during his career, finishing with 207 tackles (128 solo), including 26 for loss, 10½ sacks, five interceptions, five forced fumbles and five fumble recoveries.
- Returned from an early-season injury to help the Wolfpack post a 6-2 record over their final eight games in 2011, joining fellow 2012 draft choices Luke Kuechly (Carolina), Zach Brown (Tennessee), and Sean Spence (Pittsburgh) as players to earn ACC Linebacker of the Week honors multiple times during the regular season.
- Had a memorable senior season in high school, earning his conference's defensive player of the year award after recording an impressive 219 tackles, five sacks, three INTs, four forced fumbles and two fumble recoveries for Laurinburg (N.C.) High in 2007.

two forced fumbles and three recoveries during that span... One of the veteran leaders on a defensive unit that ranked No. 4 in the conference in both total defense (354.9 ypg.) and rushing defense (131.2 ypg.) at season's end... Appeared on 16 plays vs. South Alabama (Sept. 17), but suffered a knee injury that would require surgery and force him to miss the next two contests...Returned to action vs. Central Michigan (Oct. 8) and made 10 tackles (four solo, one for loss), including his first full sack of the season...Had one of his better performances in a 13-0 shutout win over North Carolina (Nov. 5), finishing with a team-leading 11 tackles (seven solo, one for loss) and a sack. Outing earned him ACC Linebacker of the Week honors for the first time in his career and the game marked the Wolfpack's first shutout against North Carolina since Sept. 19, 1970...Made a significant impact in the team's 37-13 upset win over No. 7-ranked Clemson (Nov. 19), tallying nine tackles (seven solo), including three for loss, and two critical fumble recoveries, a single-game career high. Recovered each loose ball inside the Clemson 20-yard line and both possessions led to Wolfpack scores...Earned ACC Linebacker of the Week for the second time in four games after recording seven tackles (five solo, two for loss), a sack and both a forced and recovered fumble vs. Maryland (Nov. 26). Helped key a comeback that saw the Wolfpack overcome a 41-14 third-quarter deficit en route to a 56-41 victory, marking the largest second-half comeback in ACC history...Sophomore season (2010): Started all 13 of the team's games, a career high, and finished with 76 tackles (46 solo), including 11 for loss, five sacks, an interception, two forced fumbles and two fumble recoveries as a redshirt sophomore...Tackle total ranked fourth on the team and the sack number was good for second... The Wolfpack finished the season 9-3 with a victory over No. 22-ranked West Virginia in the Champs Sports Bowl, just the school's second nine-win season since 1994... A steady contributor to a defensive unit that finished the season ranked No. 2 in the ACC in

rushing defense at 114.3 yards per game...Tallied four tackles (three solo) and enjoyed the first multi-sack outing of his career vs. Cincinnati (Sept. 16), twice dropping Bearcats QB Zach Collaros in a 30-19 win that gave N.C. State its first 3-0 start since 2002...Posted nine tackles (six solo, one for loss), an INT and a forced fumble at Clemson (Nov. 6)...Finished with eight tackles (four solo), including a season-high three for loss and his fifth sack of the season at North Carolina (Nov. 20). North Carolina had assumed possession at their own 5-yard line with 36 seconds remaining in the game, trailing by two, but Manning sacked QB T.J. Yates in the end zone for a safety, essentially ending the game...Redshirt freshman season (2009): Saw his first action as a redshirt freshman, appearing in all 12 games with two starts and posting 48 tackles (31 solo), including two for loss, an interception, four passes defensed and a forced fumble...Made his collegiate debut vs. South Carolina (Sept. 3) on both defense and special teams. Recorded an assisted tackle on defense...Saw his most extended action of the season in a 48-snap appearance at Wake Forest (Oct. 3). Finished with six tackles (five solo)...Had what was statistically the best game of his rookie season at Florida State (Oct. 31), posting a season-best eight tackles (six solo), two passes defensed and his first career interception of then-FSU and current Minnesota Vikings QB Christian Ponder. Also forced his first career fumble during the game.

PERSONAL: Given name Darren Terrell Manning...Name is pronounced tuh-RELL...Nickname is "T-Time"...Born in Laurinburg, N.C. ...Single...Held a job at a furniture store in

Laurinburg during high school, assisting both in the warehouse and on deliveries... High school: A highly recruited prep prospect who lettered three times in football at Laurinburg (N.C.) High School...Was rated a four-star recruit and the No. 6 weakside LB in the country by Scout.com...Was also listed as the No. 3 player in the state and the No. 15 OLB in the country by Rivals.com...Earned his conference's Defensive Player of the Year award and was also an all-conference and all-region selection after recording an astounding 219 tackles, five sacks, three interceptions, four forced fumbles, two fumble recoveries and a blocked field goal his senior year in 2007...Suffered a severe knee injury in his final high school game, one that forced him to redshirt during his first year of college while he rehabilitated it... Was also an all-region and all-conference choice after collecting 130 tackles, three INTs and three fumble recoveries his junior year...Lettered twice in both track and basketball...Community involvement: Has volunteered at football camps and signed autographs for kids in his hometown...Served as a guest coach at the Junior Power Pack football clinic in Green Bay... Hobbies/ interests: Enjoys spending time with friends and family, including his eight siblings, of which he is the oldest boy... Attributes his large family to his aspirations of one day owning and operating a day care for children...Also likes bowling and hunting...Names his favorite athletes as Kobe Bryant and Lawrence Taylor and says watching highlights of Taylor had the biggest influence on him as a player...Lists Edgar Allan Poe as his favorite poet, Gangs of New York as his favorite movie and 50 Cent as his favorite recording artist...Residence: Laurinburg, N.C.

TERRELL MANNING'S PRO STATISTICS

				—т	ackle	s—			1	Inter	cepti	ons		F	umb	oles
<u>Year</u>	<u>Team</u>	GP	GS	Tot	Solo	Asst	Sk	Yds	No	Yds	Lg	TD	PD	FF	FR	Yds
2012	Green Bay	5	0	0	0	0	0	0	0	0	0	0	0	0	0	0
PLAY	OFFS				ackle					Inter	cepti	ons		F	umb	oles
Year	<u>Team</u>	GP	GS	Tot	Solo	<u>Asst</u>	Sk	Yds	No	Yds	Lg	TD	PD	FF	FR	Yds
2012	Green Bay	2	0	0	0	0	0	0	0	0	Ō	0	0	0	0	0

Additional statistics: Special teams tackles — 3 in 2012, 2 in '12 playoffs.

NFL debut: vs. San Francisco, 9/9/12

CAREER TRANSACTIONS

2012 Selected by Green Bay Packers in fifth round (163rd overall) of '12 NFL Draft, April 28 (pick obtained from New England for Packers' sixth-round selection and Packers' two seventh-round picks)...Signed first contract, May 11.

TERRELL MANNING GAME-BY-GAME

2012, GREEN BAY

Date	Opp	GP	GS	Tot	So	As	Sk	Yd	Int	Υd	Lq	TD	PD	FE	FR
09/09	SF-L	1	0	0	0	0	0	0	0	0	Ō	0	0	0	0
09/13	Chi-W	1				(ina	ctiv	e —	CO	ncus	ssic	n)			
09/24 at	Sea-L							(ina	ctiv	e)					
09/30	NO-W	1						(ina	ctiv	e)					
10/07 at	Ind-L							(ina	ctiv	e)					
10/14 at	Hou-V	٧						(ina	ctiv	e)					
10/21 at	StL-W	/ 1	0	0	0	0	0	0	0	0	0	0	0	0	0
10/28	Jax-W	/ 1	0	0	0	0	0	0	0	0	0	0	0	0	0
11/04	Ari-W	1	0	0	0	0	0	0	0	0	0	0	0	0	0
11/18 at	Det-W	1				(in	acti	ve –	- s	noul	dei	r)			
11/25 at	NYG-I	L				(in	acti	ve –	- s	noul	dei	r)			
12/02	Min-V	V				(in	acti	ve –	– s	noul	dei	r)			

Date	Орр (GP (GS :	Tot	So	As	Sk	Yd	<u>Int</u>	Υd	Lg	TD	PD	FF	FR
12/09	Det-W					(in	acti	ve –	– st	oul	der)			
12/16 at	Chi-W					(in	acti	ve –	– st	oul	der)			
12/23	Ten-W	1	0	0	0	0	0	0	0	0	0	0	0	0	0
12/30 at	Min-L							(inac	tive	:)					
'12 TOT		_	_												
12 101	ALS	5	0	0	0	0	0	0	0	0	0	0	0	0	0
01/05			0	0	0	0	0	0	0	0	0	0	0	0	0
	Min-W		_	_	_	_	_	0 0	0 0 0	0 0	_	0 0	0 0	0	_
01/05	Min-W SF-L ²	1 2	0	0 0	0 0	0 0	0 0	0	0 0	0	0 0	0 0	0 0	0 0	0

PACKERS SPRING MINICAMP HISTORY

Dan Devine coached collegiately for 16 years before Green Bay hired him in 1971. Shortly after his arrival, he implemented a college tradition: spring practice. That April, Devine took his new players to the University of Texas at Arlington and the Packers' first minicamp, where he got his first look at No. 1 draft choice John Brockington. In 1977, the Packers' revolutionary indoor facility allowed spring practice in Green Bay. However, the team migrated to Arizona in '94, so the Don Hutson Center could be finished.

1971 ... University of Texas at Arlington 1972-76 ... Saguaro High School, Phoenix 1977-93 ... Indoor Practice Facility, Green Bay 1994 Scottsdale (Ariz.) Community College 1995-present Don Hutson Center, Green Bay MASTHAY



TIM MASTHAY

PUNTER KENTUCKY

Fourth NFL Season Fourth Packers Season

Ht: 6-1 Wt: 200 • Born: March 16, 1987 • NFL Games Played/Started: 48/0 • Acquired: FA-10

PRO HIGHLIGHTS:

- ➤ Earned roster spot after winning training-camp battle in 2010 and has gone on to have three of the most productive seasons by a punter in franchise history.
- ➤ Bested his own franchise record by posting a 38.9-yard net average in 2012, improving upon that number for the second consecutive season as he now holds the top three single-season marks in club history (since 1976).
- ➤ Tied Sean Landeta's (1998) franchise record by landing a career-high 30 punts inside the 20-yard line in 2012 (No. 7 in the NFL).
- ➤ Also spearheaded a stingy punting unit that ranked No. 5 in the NFL in opponent return average (7.5) in 2012 and allowed the third-fewest return yards in the league with 179, the second-lowest total in franchise history (113 in 2007).
- ➤ After clearing the career 150-punt mark in 2012, his 44.2yard gross average now qualifies for No. 1 in franchise history.
- ➤ Improved upon what was a promising first-year campaign by delivering then-franchise records for gross (45.6 avg.) and net (38.6 avg.) punting averages in 2011.
- ➤ Became the first punter in franchise history to land four punts inside the 20-yard line in consecutive games when he did so in Weeks 12 and 13 in 2011.
- Finished 2011 in a similar fashion to his run at the end of 2010, posting a gross average of 48.1 yards and a net average of 43.6, while dropping 19 punts inside the 20-yard line over the final 10 games of the season.
- ➤ Posted a 37.6-yard net average in 2010, which matched what was then the best mark by a Green Bay punter since 1976 (Jon Ryan, 2007) and placed 25 punts inside the 20 on the season, the most by a Packer since Josh Bidwell registered 26 in 2002.
- ➤ Was especially productive over the final nine games of the regular season in 2010, ranking No. 3 in the NFL in net average (39.9), No. 9 in gross average (44.2), and tied for No. 4 in punts inside the 20 (20) over that span.
- Carried his production into the playoffs as he tied the franchise playoff record (since 1976) with five punts inside the 20 at Chicago in the NFC Championship Game, matching the previous mark set by Craig Hentrich at San Francisco (Jan. 11, 1998).
- Signed with the Packers on Jan. 14, 2010, and battled Australian Chris Bryan for the punting position during training camp, earning the job with a strong showing in the Family Night scrimmage as well as his 41.5-yard gross average and 38.0-yard net on four punts during his first preseason.
- ➤ Entered the NFL as a non-drafted free agent with the Colts in 2009 and went through the offseason program and the early portion of training camp with the club before being released Aug. 11 of that year.

2012 SEASON: Showed continued improvement and consistency, refining specific areas of his game and turning in another solid season...Punted 70 times for 3,043 yards (43.5 avg., 38.9 net), landing a career-high and franchise-reord-tying 30 inside the 20-yard line (Landeta, 1998)...During the season, had the 150th punt of his career, hitting the qualifying thresh-

AT A GLANCE ...

- Posted a 37.6-yard net average in 2010, which matched the best mark by a Packers punter since 1976 (Jon Ryan, 2007). Went on to improve upon that number, upping it to 38.6 in 2011 and then 38.9 in 2012, twice establishing a new franchise record.
- In addition to a successful season in the net-punting department, he also set a new franchise record with a 45.6-yard gross average in 2011, eclipsing the 45.0-yard mark set by Craig Hentrich in 1997. After clearing the career 150-punt mark in 2012, his 44.2yard gross average now qualifies for No. 1 in franchise history.
- Placed a career-high 30 punts inside the 20-yard line in 2012, tying Sean Landeta's franchise record set in 1998.
- In the 2010 NFC Championship Game at Chicago, tied the franchise playoff record (since 1976) with five punts inside the 20, matching Hentrich's mark set on Jan. 11, 1998, at San Francisco.
- Has now played three career games at MetLife Stadium in New Jersey, and claimed NFC Special Teams Player of the Week honors following two of those outings (Week 8, 2010; Week 13, 2011).
- A first-team All-Southeastern Conference selection by both the media and the league's coaches as a senior at Kentucky after posting a career-high 45.2-yard average on his 53 punts, the second-highest single-season mark in school history.
- Was an all-state football player, all-state soccer player, all-region baseball player and four-year letterman in basketball at Murray (Ky.) High School.

old to make his career punting average of 44.2 yards rank No. 1 in franchise history...Also led a punt team that allowed the third-fewest return yards in the NFL (179) and ranked No. 5 in opponent return average (7.5)...The 179 yards allowed were the second fewest in franchise history (113 in 2007)...Had just five of his attempts go into the end zone for touchbacks, tying for the second fewest in club annals for a player with 70-plus punts in a season...Also completed a shovel pass on a fake FG attempt in Week 2 vs. Chicago, a play that went for a 27-yard TD...Had one tackle on special teams...Vs. San Francisco (Sept. 9): Opened the season with a difference-making performance against the 49ers. Punted six times for 289 yards (48.6 avg., 41.5 net), landing four of them inside the 20-yard line and three of them inside the 10. Limited the 49ers to just one return and left them with an average starting position at their own 16-yard line following his six attempts... Vs. Chicago (Sept. 13): Followed up the opener with a memorable performance in a Thursday night contest against the division rival. Punted five times for 238 yards (47.6 avg., 42.0 net), landing three inside the 20-yard line and limiting WR Devin Hester to just 8 yards on two returns (4.0 avg.). Highlight play of his night came from his role as the team's holder for placements. Flipped a shovel pass to TE Tom Crabtree on a fake FG attempt late in the second guarter that went for a 27-yard TD to convert a fourth-and-26. Was credited with his first career TD pass, becoming the first Green Bay punter to throw one since Ron Widby threw a 68-yarder to WR Dave Davis at Houston on Nov. 19, 1972... Vs. Arizona (Nov. 4): Finished with six punts for 255 yards (42.5 avg., 36.0 net), landing three inside the 20-yard line. Contributed to a fieldposition battle that the Packers won by 263 yards (579-316). Saw a fourth-quarter punt muffed by CB Patrick Peterson at the Arizona 10-yard line that was recovered by CB Jarrett Bush at

who punted in 1966-69 season: in addition to 1970-71

the 2...At Minnesota (Dec. 30): Punted three times for 128 yards (42.7 avg., 30.7 net). Had his final punt in the second quarter downed by LB Robert Francois at the Vikings' 11-yard line, his franchise-record-tying 30th of the season to be downed inside the opponent's 20...Vs. Minnesota (NFC Wild Card, Jan. 5): Tied his postseason career high with eight punts, landing three inside the 20-yard line and forcing five fair catches... Helped cause a turnover with his kick early in the fourth quarter that was muffed by CB Marcus Sherels and recovered by LB Dezman Moses. Also held for K Mason Crosby's 20-yard FG in the second quarter, a successful conversion that set a new franchise record, as it was his sixth consecutive make in the playoffs (all of which were held by Masthay).

2011: Punted 55 times for 2,506 yards, setting the franchise record for gross average (45.6) and what was then a career high in net average (38.6), and landing 23 of his kicks inside the opponent's 20-yard line...Bested the previous gross-punting mark of 45.0 set by Craig Hentrich in 1997 and topped the net-average record of 37.6 he had shared with Ryan (2007) after 2010... Similar to his inaugural campaign, grew stronger as the season wore on and was especially effective in the final 10 games when he posted averages of 48.1 (gross) and 43.6 (net), dropping 19 of his 34 attempts inside the 20...Also became the first punter in team history to have back-to-back games with four or more punts inside the 20, doing so in Weeks 12 and 13...Served as the team's holder for the second consecutive season, helping Crosby to a career-high 85.7 field goal percentage... Vs. St. Louis (Oct. 16): Punted five times for 222 yards (44.4 avg.), including a then-career-long 67-yarder in the fourth quarter that was the longest by a Green Bay player since Ryan's 72-yarder vs. Detroit on Dec. 30, 2007. Recorded his lone special teams tackle of the season when he took down WR Austin Pettis after a 39-yard return early in the fourth quarter... At Minnesota (Oct. 23): Set career highs in both gross (59.3) and net (55.3) averages (min. three attempts), landing three punts inside the 20-yard line, helping to limit Minnesota to an average starting position at their own 20 on 11 possessions. Net average was the highest by a Packer with three or more attempts since the NFL began tracking net punting in 1976. Was also the highest gross average by a Green Bay punter with three or more attempts since Don Chandler's 59.7 mark on Oct. 10, 1965. Most critical of his kicks was a 64-yarder that came late in the fourth guarter when the Packers punted from their own 34-yard line holding a narrow 33-27 advantage. Had to rush to get the ball off as it was nearly blocked by DE Everson Griffen, booming the kick deep into Vikings territory and getting a roll that took it to the Minnesota 2-yard line. Also held for Crosby's franchise-record 58-yard FG in the third quarter... Vs. Tampa Bay (Nov. 20): Had three punts for 163 yards (54.3 avg., 42.3 net), landing one inside the 20. Also recorded his first career carry when LB Jacob Cutrera came free on a rush, forcing Masthay to pull the

ball down and run. Cutrera punched the ball out, but Masthay recovered it in stride and advanced 6 yards for a first down... At Detroit (Nov. 24): Punted five times for 207 yards (41.4) avg., 37.8 net), dropping a season-high four punts inside the Detroit 20-yard line, a key factor in the Packers winning the game's field-position battle by more than 150 yards. Average starting position for the Lions following his five punts was their own 16-yard line and he was instrumental in limiting return man WR Stefan Logan to just one return that resulted in a 2-yard loss...At N.Y. Giants (Dec. 4): Earned NFC Special Teams Player of the Week honors for the second time in his career after punting five times for 221 yards (44.2 avg., 44.2 net), landing four of his kicks inside the 20-vard line for the second consecutive week, and not allowing the Giants a single return. Became the first punter in franchise history to drop four or more punts inside the 20 in back-to-back games since the statistic began being recorded in 1976. The Giants' average starting position following his five punts was at their own 13-yard line and their possessions that followed his punts ended with an INT, three punts of their own and a FG. Marked his second career game at MetLife Stadium and he won NFC Special Teams Player of the Week honors following both of them...At Kansas City (Dec. 18): Punted five times for 267 yards (53.4 avg., 46.2 net), dropping three inside the 20 and seeing his career-long 71-yard kick come in the second quarter. The gross and net averages were both career highs (min. four attempts) and ranked No. 4 and No. 3 respectively in franchise history (since 1976).

2010: Handled all punting duties during the regular season, registering a 43.9-yard gross average and a 37.6-yard net average...His net average tied the best mark by a Packers punter (since 1976) to that point, matching Ryan's net average in 2007...Also served as the holder for all placements and field goals...Dropped 25 punts inside the 20 on the season, the most by a Green Bay punter since Hentrich's 26 in 2002... After getting off to a slow start, was one of the most effective punters in the league over the second half of the season...Ranked No. 3 in the NFL in net average (39.9), No. 9 in gross average (44.2), and tied for No. 4 in punts inside the 20 (20) over the final nine contests...Posted a 40.2-yard gross average and a 34.7-yard net average on 18 punts in the postseason...At Philadelphia (Sept. 12): Posted a 41.5-yard average with a net average of 38.0 on four punts in his NFL debut. Helped limit WR DeSean Jackson to just 14 yards on a pair of returns...At N.Y. Jets (Oct. 31): Dropped five punts inside the 20, tying David Beverly (vs. Chicago, Oct. 28, 1978) for the single-game franchise record (since 1976) on his way to earning NFC Special Teams Player of the Week honors. Became just the second punter in franchise history to receive that recognition, joining Hentrich (Week 11, 1994, vs. N.Y. Jets). Despite punting eight times on the afternoon, the Jets did not record any punt-return yardage, the first time the Packers had allowed no return yards since vs. Tampa

E	ЭΛ.	CKE	DC	WHO	HAV	E DIINITER	. 1970-2012

Foot	<u>Name</u>	<u>Years</u>	No	Yds	Avg	LG	В	Foot	<u>Name</u>	<u>Years</u>	No	Yds	Avg	LG	<u>B</u>
R	Dale Livingston	1970	6	199	33.2	52	0	R	Craig Hentrich	1994-97	289	12,355	42.8	70	2
R	Ken Duncan	1971	6	216	36.0	47	0	R	Sean Landeta	1998	65	2,788	42.9	72	0
R	Ron Widby	1972-73	121	5,128	42.4	64	2	L	Chris Hanson	1999	4	157	39.3	44	0
R	Paul Staroba	1973	12	373	31.1	49	0	R	Louie Aguiar	1999	75	2,954	39.4	64	0
L	Randy Walker	1974	69	2,648	38.4	58	0	R	Ryan Longwell	1999-2000, '03	4	107	26.8	30	0
R	Steve Broussard	1975	29	922	31.8	51	3	R	Josh Bidwell	2000-03	308	12,659	41.1	68	0
R	David Beverly	1975-80	495	18,785	37.9	65	2	R	Bryan Barker	2004	66	2,644	40.1	64	0
R	Chester Marcol	1980	1	33	33.0	33	0	L	B.J. Sander	2005	64	2,508	39.2	53	0
R	Ray Stachowicz	1981-82	124	5,017	40.5	72	2	R	Ryan Flinn	2005	6	218	36.3	42	0
L	Bucky Scribner	1983-84	154	6,465	42.0	70	1	R	Jon Ryan	2006-07	144	6,403	44.5	72	2
L	Joe Prokop	1985	56	2,210	39.5	66	0	R	Derrick Frost	2008	48	2,021	42.1	65	0
R	Don Bracken	1985-90	368	14,602	39.7	65	5	L	Jeremy Kapinos	2008-09	83	3,558	42.9	58	1
R	Bill Renner	1986-87	35	1,334	38.1	50	3	R	Tim Masthay	2010-12	196	8,663	44.2	71	1
R	Paul McJulien	1991-92	122	4,859	39.8	67	2								
R	Bryan Wagner	1992-93	104	4,396	42.3	60	0			NOT	E: Does	not include	Donny	Ander	son,

Bay (Nov. 16, 2003). The Jets' best starting field position following a punt was their own 23, which proved critical in the Packers' 9-0 victory...At Detroit (Dec. 12): Posted then-career highs (min. four attempts) with a 50.5-yard gross avg. and a net avg. of 43.4. Placed three punts inside the 20 and booted a career-long 62-yarder in the first quarter. Became the first punter in franchise history to post a 50-yard average in a game with eight or more attempts. Posted four 50-yard punts on the afternoon, becoming the first to do so since Ryan recorded the same number at Minnesota (Nov. 12, 2006)... Vs. Chicago (Jan. 2): With a playoff berth on the line, had a strong showing in challenging conditions against the league's best return man in Hester. Dropped four of his eight punts inside the 20 and recorded a 36.6-yard net avg. Limited Hester to just two returns, with neither going beyond the Chicago 30. Repeatedly pinned the Bears deep in their own territory, highlighted by two kicks in the fourth quarter that were downed at the Chicago 3 and 2, respectively. Combined with his effort at the N.Y. Jets in Week 8, became the first punter in franchise history to post four-plus punts inside the 20 in two games in a season...At Atlanta (NFC Divisional, Jan. 15): Was limited to holding on PATs and FGs. It marked the first time in franchise history that the Packers did not punt during a postseason contest...At Chicago (NFC Championship, Jan. 23): A key contributor in the victory, punting eight times with a gross average of 41.8 and a net average of 34.5. Limited Hester to a 5.3-yard return average and a long return of 11 yards on three returns. His 65-yard punt in the third quarter was a franchise postseason record. Biggest punt came with 3:07 remaining and the Packers holding a 21-14 lead. From the Green Bay 24, drilled a 58-yard punt to the Chicago 18 that Hester returned 11 yards before being brought down by CB Brandon Underwood at the Bears' 29 for a 47-yard net...Vs. Pittsburgh (Super Bowl XLV, Feb. 6): Punted six times, registering a 40.5-yard gross average and a 36.3-yard net average. Helped limit the Steelers to just 5 total punt return yards.

COLLEGE: A four-year letterman who appeared in 50 games during his career at Kentucky, improving his punting average in each season and also handling the team's kickoff duties and

serving as the holder on placements...Finished his career with the third-highest gross punting average in school history (40.2) after raising his average almost 10 yards from his freshman to his senior year...Earned a B.S. in economics and was named an Academic All-American by CoSIDA following both the 2007 and 2008 seasons...Senior season (2008): A first-team All-SEC selection by both the media and the league's coaches after playing in all 13 games and posting a career-high 45.2-yard average on his 53 punts, the second-highest single-season mark in school history...Named UK's Special Teams Player of the Year... Dropped 13 of his punts inside the 20-yard line and placed second in the SEC with 23 touchbacks as the team's primary kickoff man...Was also the recipient of the program's Jerry Claiborne Award, given annually to the player who best exemplifies academic success and displays a team-oriented attitude throughout the season...Junior season (2007): Earned the first of his two consecutive UK Special Teams Player of the Year awards, averaging 39.8 vards on his 50 punts, landing a career-best 16 of them inside the 20, and also leading the SEC with 23 touchbacks on kickoffs...Sophomore season (2006): Averaged 39.2 vards on 50 punts, downing 13 of them inside the 20, and enjoyed his first full season of kickoff responsibilities, seeing 12 of them downed for touchbacks...Also engineered two successful fake punts his sophomore year that ultimately led to TD drives for the Wildcats, the first coming on a 17-yard rush vs. South Carolina (Oct. 7) and the other on a 10-yard pass vs. Clemson in the Music City Bowl (Dec. 29)...Freshman season (2005): Played in 11 games as a true freshman and punted a career-high 54 times for a 36.4-yard average.

PERSONAL: Given name Timothy James Masthay...Last name is pronounced MASS-tay...Born in Pittsburgh, Pa. .. Married, wife's name is Amanda...The couple has a 1-year old daughter, Emory Grace...Brother, Tom, ran track at Kentucky, and their grandfather, Maurice Masthay, played football at UCLA...Is a close friend and former college teammate of Denver Broncos TE Jacob Tamme...Was inducted into the Murray (Ky.) High School Football Hall of Fame as well as its Baseball Hall of Fame...During the 2011 offseason, became the first foot-

TIM MASTHAY'S PRO STATISTICS

			_	-Gross	-	—Op	p—	Net			In		
Year	<u>Team</u>	G	No	Yds	Avg	Ret	Yds	Avg	TB	FC	20	LG	Blk
2010	Green Bay	16	71	3,114	43.9	31	341	37.6	5	18	25	62	0
2011	Green Bay	16	55	2,506	45.6	24	305	38.6	4	10	23	71	0
2012	Green Bay	16	70	3,043	43.5	24	179	38.9	5	26	30	65	1
NFL to	tals (three years).	48	196	8,663	44.2	79	825	38.4	14	54	78	71	1
PLAY	OFFS		_	-Gross	: —	—Op	р—	Net			In		
PLAYO Year	OFFS <u>Team</u>	G	No	-Gross <u>Yds</u>	— Avg	—Op	p— <u>Yds</u>	Net Avg	<u>TB</u>	FC	In 20	LG	Blk
					_	— O p <u>Ret</u> 10	p— <u>Yds</u> 58	_	<u>TB</u> 2	<u>FC</u> 2		LG 65	Blk 0
Year	Team	4	No	Yds	Avg	Ret	Yds	Avg					
<u>Year</u> 2010	<u>Team</u> Green Bay	1	<u>No</u> 18	<u>Yds</u> 723	Avg 40.2	10	<u>Yds</u> 58	Avg 34.7		2	20 7	65	0

Additional statistics: Special teams tackles — 1 in 2011, 1 in 2012; NFL total: 2. 1 rush for 6 yards in 2011. Passing: 1 of 2 for 27 yards, TD in 2012. Fumbles-Lost — 2-0 in 2011. Miscellaneous fumble recoveries — 1 in 2011.

NFL debut: at Philadelphia, 9/12/10

CAREER TRANSACTIONS

- **2009** Signed by Indianapolis Colts as non-drafted free agent, May 1... Waived by Colts, Aug. 11.
- **2010** Signed by Green Bay Packers as reserve/future free agent, Jan. 14.
- **2012** Signed contract extension, Aug. 3.

MASTHAY'S SINGLE-GAME CAREER HIGHS

Punting

Punts* 8, three times (last: vs. Chi., 1/2/11) Gross Avg. (min. 4 att.) 53.4, at KC (12/18/11) Net Avg. (min. 4 att.) 46.2, at KC (12/18/11) Punts Inside the 20 5, at NYJ (10/31/10) Long. 71, at KC (12/18/11)

* Posted eight in '12 playoffs vs. Minnesota, 1/5/13

ball player in school history to have his jersey retired (No. 2)... Is also currently working toward a master's degree in sports administration through the correspondence program offered by the Center for Sports Administration at Ohio University... High school: One of the most decorated and dynamic athletes in Kentucky high school history, he graduated as an all-state football player, all-state soccer player, all-region baseball player and four-year letterman in basketball at Murray High School... Appeared as a K, P, WR and KR in football, earning first-team all-state honors following his senior season in 2004 from both The Associated Press and the Louisville Courier-Journal...Converted 7 of 8 field goals and booted 41 of his 66 kickoffs for touchbacks...On offense, totaled 49 catches for 1,121 yards and 15 TDs, leading all receivers in his classification and ranking third overall in the state...Also returned two kickoffs for TDs and ran back an INT for a score...Participated in football for the first time as a junior in 2003 and was an honorable mention allstate selection... Was a four-year letterman as a center midfielder in soccer, garnering first-team all-state acclaim as a senior and second-team all-state as a junior...Pitched and played CF in baseball where he was an all-region choice and lettered all four years...Averaged 18 points per game in basketball...Was voted the outstanding male student by peers in his senior class... Community involvement: Extremely active in the commu-

nity, working with The Salvation Army, YMCA and Habitat for Humanity in Green Bay...Read to students at Oneida Elementary School during Dr. Seuss Week in 2011... Has also appeared in each of the last two Donald Driver Charity Softball games and competed in the first annual "Rivalry Cup," a golf match pitting current and former Packers against similarly eligible Chicago Bears at Medinah Country Club in Illinois...The golf event benefited each of the respective clubs' foundations...Participated in the Switch 2 Health/Play 60 program, speaking to students at Little Chute Middle School on the importance of staying active and eating healthy...Made a Bellin Health hospital visit around the holidays in 2012...Also was part of a corporate foursome at the Green Bay Packers Golf Invitational and the Lombardi Golf Classic in Milwaukee... Hobbies/interests: Enjoys watching movies, playing golf and also playing cards with teammates, spending time with friends and family, listening to contemporary Christian music and reading, listing C.S. Lewis and N.T. Wright as his favorite authors and Lewis' Mere Christianity. the novel 1984, Jerry Kramer's Instant Replay, Michael Lewis' Moneyball and Steven Levitt's Freakonomics among his favorite titles...Joined teammates in throwing out the first pitch at the Milwaukee Brewers' Opening Day in 2011 following the Packers' victory in Super Bowl XLV...Residence: Oneida, Wis.

TIM MASTHAY GAME-BY-GAME

2010, GREEN BAY

			(Gros	s	Net			In		
Date Opp	G	No	Yds	Avg	Ret	Yds Avq	TB	FC	20	LG	Blk
09/12 at Phi-W	1	4	166	41.5	2	14 38.0	0	2	0	48	0
09/19 Buf-W	1	3	121	40.3	- 1	0 33.7	1	1	0	45	0
09/27 at Chi-L	1	3	150	50.0	3	93 19.0	0	0	0	58	0
10/03 Det-W	1	3	123	41.0	_ 1	15 36.0	0	1	1	52	0
10/10 at Was-L	1	6	284	47.3	3	47 36.2	1	1	1	57	0
10/17 Mia-L	1	5	190	38.0	2	23 33.4	0	1	2	42	0
10/24 Min-W	1	2	90	45.0	- 1	13 38.5	0	1	1	51	0
10/31 at NYJ-W	1	8	352	44.0	_ 1	0 41.5	1	3	5	55	0
11/07 Dal-W	1	2	99	49.5	2	4 47.5	0	0	2	55	0
11/21 at Min-W	1	5	196	39.2	- 1	5 38.2	0	3	2	47	0
11/28 at Atl-L	1	2	88	44.0	0	0 44.0	0	0	0	53	0
12/05 SF-W	1	3	130	43.3	2	31 33.0	0	0	1	51	0
12/12 at Det-L	1	8	404	50.5	4	37 43.4	1	2	3	62	0
12/19 at NE-L	1	4	165	41.3	3	11 38.5	0	1	2	58	0
12/26 NYG-W	1	5	208	41.6	3	13 39.0	0	1	1	54	0
01/02 Chi-W	1	8	348	43.5	2	35 36.6	1	1	4	56	0
'10 TOTALS 1	16	71 3	3114	43.9	31	341 37.6	5	18	25	62	0
01/09 at Phi-W1	1	4	146	36.5	2	15 32.8	0	1	1	48	0
01/15 at Atl-W2	1	0	0	-	-		-	-	-	-	-
01/23 at Chi-W3	1	8	334	41.8	4	38 34.5	1	0	5		0
02/06 Pit-W4	1	6	243	40.5	4	5 36.3	1	1	1	51	0
PLAYOFFS	4	18	723	40.2	10	58 34.7	2	2	7	65	0
		1150 14		I D		// ANIEO E				n	

'NFC Wild Card Playoff; 'NFC Divisional Playoff; 'NFC Championship; 'Super Bowl XLV, North Texas

2011, GREEN BAY

					,	aros	S		net			ın		
Date		Opp	G	No	Yds	Avg	Ret	Yds	Avg	TB	FC	20	LG	Blk
09/08		NO-W	1	4	170	42.5	2	92	14.5	1	0	0	52	0
09/18	at	Car-W	1	3	116	38.7	2	11	35.0	0	1	1	47	0
09/25	at	Chi-W	1	6	229	38.2	2	30	33.2	0	1	1	47	0
10/02		Den-W	1	1	49	49.0	0	0	49.0	0	0	0	49	0
10/09	at	Atl-W	1	2	85	42.5	- 1	3	41.0	0	1	1	43	0
10/16		StL-W	1	5	222	44.4	2	56	29.2	1	1	1	67	0
10/23	at	Min-W	1	3	178	59.3	2	12	55.3	0	0	3	65	0
11/06	at	SD-W	1	2	108	54.0	2	23	42.5	0	0	0	55	0

				(Gros	s		Net			In		
Date	Opp	G	No	Yds	Avg	Ret	Yds	Avg	TB	FC	20	LG	Blk
11/14	Min-W	1	2	99	49.5	2	13	43.0	0	0	0	52	0
11/20	TB-W	1	3	163	54.3	1	16	42.3	1	0	1	63	0
11/24 at	Det-W	1	5	207	41.4	1	-2	37.8	1	2	4	55	0
12/04 at	NYG-W	1	5	221	44.2	0	0	44.2	0	3	4	55	0
12/11	0ak-W	1	1	40	40.0	0	0	40.0	0	0	0	40	0
12/18 at	KC-L	1	5	267	53.4	3	36	46.2	0	0	3	71	0
12/25	Chi-W	1	4	176	44.0	2	7	42.3	0	0	3	51	0
01/01	Det-W	1	4	176	44.0	2	8	42.0	0	1	1	51	0
'11 TOT	ALS 1	6	55	2506	45.6	24	305	38.6	4	10	23	71	0
01/15	NYG-L1	1	2	79	39.5	0	0	29.5	- 1	0	0	43	0

2012, GREEN BAY

					(Gros	s		Net			In		
Date		Opp	G	No	Yds	Avg	Ret	Yds	Avg	TB	FC	20	LG	Blk
09/09		SF-L	1	6	289	48.2	1	20	41.5	1	3	4	60	0
09/13		Chi-W	1	5	238	47.6	2	8	42.0	1	1	3	57	0
09/24	at	Sea-L	1	6	267	44.5	2	5	43.7	0	2	3	55	0
09/30		NO-W	1	2	82	41.0	1	4	39.0	0	0	1	47	0
10/07	at	Ind-L	1	7	316	45.1	2	13	43.3	0	5	4	58	0
10/14	at	Hou-W	1	4	171	42.8	- 1	19	30.4	0	2	3	55	- 1
10/21	at	StL-W	1	3	116	38.7	0	0	38.7	0	3	2	42	0
10/28		Jax-W	1	5	225	45.0	1	0	41.0	1	2	1	65	0
11/04		Ari-W	1	6	255	42.5	4	19	36.0	1	1	3	46	0
11/18	at	Det-W	1	4	176	44.0	1	0	44.0	0	1	2	56	0
11/25	at	NYG-L	1	4	154	38.5	- 1	0	38.5	0	1	0	49	0
12/02		Min-W	1	4	166	41.5	2	1	41.3	0	2	1	44	0
12/09		Det-W	1	3	133	44.3	0	0	37.7	1	1	1	53	0
12/16	at	Chi-W	1	5	208	41.6	3	42	33.2	0	0	1	51	0
12/23		Ten-W	1	3	119	39.7	1	12	35.7	0	2	0	53	0
12/30	at	Min-L	1	3	128	42.7	2	36	30.7	0	0	1	59	0
'12 T	TC	ALS 1	16	70	3043	43.5	24	179	38.9	5	26	30	65	<u>0</u>
01/05		Min-W1	1	8	302	37.8	3	25	34.6	0	5	3	46	0
01/12	at	SF-L ²	1	4	188	47.0	1	0	47.0	0	2	2	52	0
PLAY	O	FS	2	12	490	40.8	4	25	38.8	0	7	5	52	0
				NEC	Wild C	ard F	Dlave	off- 2	VFC.	Divi	ein	nal	Pla	voff

50TH ANNIVERSARY TEAM (1969)

Don Hutson	nd
Boyd Dowler	nd
Cal HubbardTac	kle
Fred "Fuzzy" Thurston . Gu	ard
Jim RingoCen	iter
Jerry KramerGu	ard
Forrest Gregg Tac	kle

Bart Starr...... Quarterback Paul Hornung ..Running Back Clarke Hinkle...Running Back Jim Taylor.....Running Back Larry Craig ... End
Lavvie Dilweg ... End
Willie Davis ... End
Robert "Cal" Hubbard . Tackle
Henry Jordan ... Tackle

Dave Hanner Tackle

Ray Nitschke ... Linebacker
Dave Robinson .. Linebacker
Bill Forester ... Linebacker
Herb Adderley ... Def. Back
Jesse Whittenton .. Def. Back
Bobby Dillon ... Def. Back
Willie Wood ... Def. Back

¹NFC Divisional Playoff



PRO HIGHLIGHTS:

- ➤ Became the first player in franchise history to earn Pro Bowl recognition in each of his first four seasons in the NFL (2009-12).
- Returned to the ROLB position for the 2012 campaign and was en route to what would have been his finest statistical season when a hamstring injury suffered in Week 10 sidelined him for Weeks 11-14.
- Finished the 2012 season having started all 12 games in which he appeared, registering 60 tackles (45 solo), 13 sacks, four passes defensed and a forced fumble, earning his fourth consecutive bid to the Pro Bowl.
- ➤ Made three sacks during the 2012 postseason, upping his total to 7½ in just eight career games and moving him up to second all-time in franchise playoff history behind DE Reggie White (eight).
- > Started all 15 games in which he played for the second consecutive season in 2011, finishing with 69 tackles (49 solo), six sacks and three forced fumbles.
- ➤ Also showed the diversity and development of his skill set in his third season, setting new career highs with three interceptions and nine passes defensed. The INT total was tied for the most by a Green Bay LB since 1984.
- Scored a touchdown on a fumble return in 2009 and returned interceptions for TDs in both 2010 and 2011, becoming the first player in franchise history to score a defensive TD in each of his first three seasons in the league.
- For his career, has played in 58 games with 55 starts in four seasons, registering 270 tackles (191 solo), 42½ sacks, four interceptions, 23 passes defensed, seven forced fumbles and three fumble recoveries.
- ➤ At the conclusion of 2011, his 29½ career sacks tied LB Tony Bennett's franchise record for the most sacks by a Packer in his first three seasons in the NFL.
- Named first-team All-Pro by The Associated Press in 2010, the first Green Bay LB to earn that honor since Tim Harris in 1989. Finished second to Pittsburgh safety Troy Polamalu in the AP's Defensive Player of the Year voting in '10.
- ➤ Was voted the 2010 NFL Defensive MVP by Pro Football Weekly and Defensive Player of the Year by Sporting News, while also earning NFC Defensive Player of the Year honors from the Committee of 101.
- Finished fourth in the NFL with 13½ sacks in 2010, adding a career-high 83 tackles (55 solo), and helped the Packers rank tied for No. 2 in the NFL with 47 sacks as a team, Green Bay's highest finish in the category since sacks began to be recorded as a team stat in 1963.
- ➤ Added a franchise single-postseason record 3½ sacks in the 2010 playoffs. Also became the first Packer to record a sack in each of his first three playoff contests.
- ➤ Became the only Packer (since 1982) to record a doubledigit sack total in each of his first two seasons in the league.
- > Only NFL player to post 10-plus sacks and a defensive TD in each of his first two seasons in the league.
- > Burst onto the scene in 2009 with a franchise rookie-record 10 sacks, becoming the first Packers rookie since WR James

AT A GLANCE ...

One of the most dynamic, impactful and versatile defenders in the NFL, he became the first player in franchise history to earn Pro Bowl recognition in each of his first four seasons in the league (2009-12).



- Is the only player in franchise history to score a defensive TD (interception or fumble return) in each of his first three seasons in the league
- Named first-team All-Pro by The Associated Press in 2010, the first Green Bay LB to earn that honor since Tim Harris in 1989.
 Finished second to Pittsburgh safety Troy Polamalu in the AP's Defensive Player of the Year voting in 2010.
- Entered Southern California as a walk-on linebacker in 2004 and finished his career by earning second-team All-Pac-10 honors as a senior in 2008.
- Father, Clay Jr., played linebacker for 19 seasons in the NFL with the Cleveland Browns (1978-93) and Atlanta Falcons (1994-96), and his grandfather, Clay Sr., played defensive end for four seasons with the San Francisco 49ers (1950, 53-55).
- When Clay took the field for the first time with the Packers in the '09 opener, the Matthews family became only the second one with three generations of NFL players, joining the Pynes (George Pyne Jr., George Pyne III and Jim Pyne).

Lofton in 1978 to be selected to the Pro Bowl.

- ➤ Was selected to the Pro Football Weekly/PFWA All-Rookie team, earned Pepsi NFL Rookie of the Week honors twice (Weeks 6 and 10), and finished third in the AP's NFL Defensive Rookie of the Year voting.
- ► His 17 sacks in his first 20 games were the most by an NFL player to start a career at that time, topping the previous mark of 16½ set by San Diego's Leslie O'Neal (1986, 1988) and the N.Y. Jets' John Abraham (2000-01).
- ➤ Rookie campaign got off to a slow start when a hamstring injury sidelined him for the first three preseason games, but went on to play in all 16 regular-season games and the team's playoff contest in 2009.
- ➤ Became the first player GM Ted Thompson moved up into the first round to select in the 10 drafts he had run to that point (five each with Seattle and Green Bay). The Packers acquired the pick from the Patriots, along with a fifth-round pick (No. 162 overall), in exchange for Green Bay's second-round choice (No. 41 overall) and two third-round selections (Nos. 73 and 83).

2012 SEASON: Made the offseason transition back to his original position of ROLB and flourished in his return to what is the blindside for most QBs...Was on track to have what would have been his most prolific statistical season when a hamstring injury sustained in the second half of a Week 10 contest vs. Arizona sidelined him for the ensuing four games, the most extended hiatus of his career...Finished the regular season having played in 12 games (all starts), posting 60 tackles (45 solo), 13 sacks, four passes defensed and a forced fumble...Selected to the Pro Bowl, becoming the first player in franchise history to be named to the all-star game in each of his first four seasons in the league...Was also named a second-team All-Pro by The Associated Press...The sack total was the second highest of his

career and ranked fifth in the NFL and second in the NFC, despite his missing a month of action...Marked his third double-digit sack season, placing him third all-time in team history in that category behind DEs Kabeer Gbaja-Biamila and Reggie White (four)...Also started both playoff games and added three sacks, bringing his career total to 7½, trailing only White for the most in franchise postseason history (eight)... Vs. San Francisco (Sept. 9): Finished the season opener with four tackles (three solo) and 21/2 sacks. Beat LT Joe Staley twice for sacks of QB Alex Smith during the game, the seventh multi-sack outing of his career... Vs. Chicago (Sept. 13): Had one of the most dominant outings of his career, finishing with seven tackles (six solo) and a career-high 31/2 sacks and a pass defensed. Combined with his efforts in Week 1, the six sacks matched his personal best for the most sacks in a two-game span in his career (also had six in Weeks 1-2 of 2010). The 31/2 sacks were the most in a game by a Green Bay defender since DE Kabeer Gbaja-Biamila had four at Chicago on Jan. 2, 2005, and the yardage total (29) was the second highest of his career and helped result in a net passing total of 74 yards for the Bears... At Houston (Oct. 14): Did not trigger the sack column but was a menace in the run game and was a key part of a front that limited Pro Bowl RB Arian Foster to a career-low 1.7-yard average (min. 15 att.) on 17 carries for 29 yards. Had back-to-back plays to thwart a drive in the first quarter, first beating LT Duane Brown to trip up Foster for a 1-yard loss in the backfield and then exploding between C and LG to force QB Matt Schaub into a throwaway on third down that forced a punt... Vs. Arizona (Nov. 4): Started the game and appeared on 35 plays before suffering a hamstring injury in the third quarter. Fell awkwardly while wrapping up QB John Skelton and limped off following the play and did not return... At Chicago (Dec. 16): Returned to action after more than a month off and made his presence felt almost immediately. Finished with seven tackles (all solo), two sacks and a pass defensed. Made both of his sacks on stunts through the middle of the Bears' protection unit. Also was active in the run game, twice tackling RB Matt Forté behind the line of scrimmage for losses... Vs. Minnesota (NFC Wild Card, Jan. 5): Delivered another difference-making performance in the postseason, setting the tone for a defense that dominated the Vikings for the first three quarters as the Packers mounted a 24-3 lead. Finished with five tackles (four solo), two sacks, six QB hits and a forced fumble that he also recovered. Beat T Matt Kalil around the edge on Minnesota's first drive of the third quarter, punching the ball free from QB Joe Webb and quickly recovering it. Also helped cause another turnover later in the quarter as he diagnosed a play-action bootleg to his side, breaking down on Webb in the open field and forcing a wild throw that was intercepted by CB Sam Shields downfield.

2011: Voted a Pro Bowl starter for the NFC for the second consecutive season and became the first Packer since RB John Brockington (1971-73) to be named to the all-star game in each of his first three seasons in the NFL...Was again one of two OLBs to earn All-NFC honors from *Pro Football Weekly/PFWA*... Started each of the first 15 games before being rested in the regular-season finale with the No. 1 seed in the playoffs secured... For the season, tallied 69 tackles (49 solo), six sacks and three forced fumbles...Marked his third straight season leading the team in sacks and despite the lower total, his combined 38½ QB knockdowns and hurries still ranked No. 4 in the NFL ac-

cording to STATS LLC...Also showed continued development in pass coverage, registering new career highs with nine passes defensed and three interceptions, one of which he returned for a TD...The TD return came at the N.Y. Giants in Week 13 when he intercepted QB Eli Manning and raced 38 yards down the sideline, becoming the first player in franchise history to score a defensive TD in each of his first three seasons in the league... Also joined Miami's Kevin Burnett as the only two NFL LBs to return an interception for a TD in both 2010 and 2011... Vs. New Orleans (Sept. 8): Recorded five tackles (three solo, one for loss), and was an integral part of a short-yardage defensive stand to help preserve a victory in the season opener for the second consecutive year. On the game's final play, got clear of T Charles Brown and fought off a block from TE David Thomas to lay the initial hit on RB Mark Ingram at the goal line as time expired to preserve the 42-34 win... Vs. St. Louis (Oct. 16): Credited with two tackles (one solo), a career-high three passes defensed and his second sack of the season in the team's 24-3 win. Registered his first sack since Week 2 on the Rams' final drive of the game after he lined up on the inside and darted past LG Jacob Bell to drop Bradford for a 7-vard loss that resulted in a turnover on downs and allowed Green Bay to run out the remaining time... Vs. Minnesota (Nov. 14): Posted six tackles (five solo) and a season-high two sacks, the sixth multi-sack game of his career. Sacked QB Christian Ponder on the Vikings' opening drive of the game, also jarring the ball loose, but it was recovered by Minnesota. Second sack came in the third quarter when he ripped his way past RT Phil Loadholt and chased Ponder before slamming him down for an 11-yard loss on a drive that ended with a turnover on downs...At N.Y. Giants (Dec. 4): Had arguably his best all-around performance of the season. Finished with three tackles (two solo) and forced two turnovers with a sack-fumble and his then-career-high second INT. Became the first Packers LB since Nick Barnett in 2003 to record an INT in back-to-back games when he intercepted Manning on the first play of the second quarter, returning it 38 yards for a TD, his second career INT-TD. On the play, stepped in front of Manning's pass intended for RB Ahmad Bradshaw in the right flat, catching the ball in stride and going untouched down the sideline to give Green Bay its first lead, 14-10. With the return, became the first player in franchise history to score a defensive TD (fumble or INT return) in each of his first three seasons in the league and tied Mike Douglass for first place in franchise history for TD returns among LBs. Later in the quarter, recorded his sixth sack of the season when he fought past RT Kareem McKenzie and hit Manning, forcing the ball out as the QB cocked his arm back to release it. NT B.J. Raji picked up the ball and upon review, it was ruled a fumble, robbing the Giants of yet another possession. With the sack, tied LB Tony Bennett's team record for most sacks in his first three seasons with 291/2... At Kansas City (Dec. 18): Matched his career high with nine tackles (six solo) and a QB hit. Stayed home on an end-around to RB Dexter McCluster in the second quarter, forcing the elusive RB to the inside where LB D.J. Smith and DE C.J. Wilson tackled him for a 1-vard loss. Also maintained close coverage on McCluster on a third-down red-zone play in the fourth guarter, tackling him at the Packers' 2-yard line to force a FG...Vs. Chicago (Dec. 25): Once again made a series of impactful plays during the game, finishing with eight tackles (six solo, one for loss), a QB hit, a forced fumble, and added to his career high with his third INT of the season. Tackle for loss and forced fumble came when he blew up a

PACKERS SACKS LEADERS, 1982-2012

Most Seasons Leading Team

- 5 Tim Harris, 1986-90 Reggie White, 1993, 95-98 Kabeer Gbaja-Biamila, 2001-05
- 4 Clay Matthews, 2009-12
- 3 Ezra Johnson, 1982-83, 85
 Aaron Kampman, 2006-08
 2 Tony Bennett, 1991-92
- 1 Mike Douglass, 1984 Sean Jones, 1994 Keith McKenzie, 1999 John Thierry, 2000

Most Consecutive Seasons Leading Team

- 5 Tim Harris, 1986-90
- Kabeer Gbaja-Biamila, 2001-05
- 4 Reggie White, 1995-98 Clay Matthews, 2009-12
- 3 Aaron Kampman, 2006-08
- 2 Ezra Johnson, 1982-83 Tony Bennett, 1991-92

MATTHEWS

second-quarter screen pass from QB Josh McCown to RB Kahlil Bell. On the play, had dropped in coverage but diagnosed the screen, racing forward and slipping past G Chris Spencer to hit Bell for a 3-yard loss and jar the ball loose, but it was recovered by McCown. Six plays later in the drive, he made another turnover play when he noticed FB Tyler Clutts releasing behind him into the right flat and stepped back from his rush, jumping to intercept McCown who tried to complete it to the FB, his third INT of the season...Vs. Detroit (Jan. 1): Was listed as a gameday inactive as the coaching staff chose to rest him in advance of the postseason with the team having already clinched the NFC's No. 1 seed. Snapped a streak of 29 consecutive starts including playoffs that dated back to Week 6 of the 2010 regular season.

2010: Appeared in 15 games, starting all of those at LOLB, along with four starts there in the postseason...Selected as a Pro Bowl starter for the first time...Named first team All-Pro by AP, the first Green Bay linebacker to earn that honor since Harris in 1989...Finished second to Polamalu in the AP's Defensive Player of the Year voting...Was named NFL Defensive MVP by Pro Football Weekly, and also earned NFC Defensive Player of the Year recognition from Sporting News and the Committee of 101...Earned All-NFC recognition from Pro Football Weekly... Led the team with 131/2 sacks, which ranked No. 2 in the NFC and No. 4 in the NFL...Posted a career-high 83 tackles (55 solo), good for fourth on the team, and led the team with 40 QB hits...Added his first career INT, which he returned for a TD, four passes defensed and two forced fumbles...Led the defense with 31/2 sacks in the playoffs, a franchise record for a single postseason... Added 20 tackles (18 solo), a fumble recovery, a forced fumble and a pass defensed...Didn't play at all during the preseason due to a left hamstring injury sustained in the Family Night Scrimmage on Aug. 7...A re-aggravation of that injury would force him to miss the Week 6 contest vs. Miami... At Philadelphia (Sept. 12): Led the team with a then-career-high three sacks and a career-best nine tackles (eight solo). Added four QB hits, a forced fumble and a pass defensed. Dropped QB Kevin Kolb for an 8-yard loss on the Eagles' third play, and sacked the QB once more in the second quarter, forcing a fumble that went out of bounds on third down; Kolb sustained a concussion on the play. Added a sack of QB Michael Vick in the third quarter, and then on a fourth-and-1 on the final drive of the game, dove to wrap up Vick for no gain with assistance from Barnett and Brad Jones to preserve the 27-20 win... Vs. Buffalo (Sept. 19): Posted his second straight three-sack game, becoming the first player in team history (since 1982) to do so. Earned NFC Defensive Player of the Week honors for the performance, which included seven tackles (four solo). Set a team record for the most sacks in the first two games of a season with six. Dropped QB Trent Edwards for a 13-yard loss on third down of the Bills' opening possession. and added two more sacks in the second half to total 33 yards in losses, the most by a Packer since White's 35 yards on two

sacks vs. Minnesota (Oct. 22, 1995)... At Washington (Oct. 10): Recorded six tackles (five solo), 1½ sacks, six QB hits and a pass defensed, but injured his left hamstring late in the third quarter and did not return. Split a 7-yard sack with Raji in the second guarter and dropped QB Donovan McNabb for a 2-yard loss on the Redskins' next possession... Vs. Miami (Oct. 17): Tested his injured hamstring in pregame warm-ups after not practicing all week, but was inactive for the first time in his career...Vs. Minnesota (Oct. 24): Returned to action, playing every snap and registering six tackles (one solo), two QB hits and a pressure... At N.Y. Jets (Oct. 31): Posted five tackles (four solo), a sack, three QB hits and two pressures. Recorded a 6-yard sack of former college teammate Mark Sanchez late in the fourth quarter on third down, using a spin move inside to beat veteran T Damien Woody...Vs. Dallas (Nov. 7): Earned NFC Defensive Player of the Week honors for the second time on the season with five tackles (three solo), a sack, three QB hits and a 62-yard TD return on his first career interception. Dropped QB Jon Kitna for an 8-yard loss early in the second quarter, giving him 101/2 sacks on the season to become the first player in team history to record 10-plus sacks in each of his first two seasons. In the fourth quarter, intercepted a Kitna pass near the line after it was tipped by LB A.J. Hawk and returned it 62 yards for a TD. With the score, became first player in NFL history to post a double-digit sack total and a defensive score in each of his first two seasons in the league... Vs. N.Y. Giants (Dec. 26): Had six tackles (five solo), including one for a loss, two QB hits, three QB pressures and a forced fumble. With Green Bay holding a 31-17 lead late in the third quarter, hustled down the field after a 21-yard run by RB Brandon Jacobs to punch the ball from his arms near the sideline, a fumble that was recovered by S Nick Collins at the Green Bay 27... Vs. Chicago (Jan. 2): Recorded four tackles (three solo), a sack and two QB hurries. Sacked QB Jay Cutler for a 6-yard loss in the fourth quarter, giving him 131/2 sacks for the season, the most since DE Aaron Kampman's 151/2 in 2006... At Philadelphia (NFC Wild Card, Jan. 9): Posted three tackles (all solo), a sack and four QB hits. Sacked Vick for a 12-yard loss early in the second quarter to force a punt...At Atlanta (NFC Divisional, Jan. 15): Registered a playoff career-high two sacks, along with five tackles (four solo), two QB hits and a fumble recovery. Became the first Packer since Kampman (at Philadelphia, Jan. 11, 2004) to post two sacks in a playoff game. Brought down QB Matt Ryan for a 4-yard loss on the Falcons' second possession, and sacked him once more for a 9-yard loss late in the first half. Recovered a Ryan fumble in the fourth quarter...At Chicago (NFC Championship, Jan. 23): Recorded a postseason career-high eight tackles (six solo), two QB hits and a half-sack. Split a 5-yard sack of Cutler with DE Cullen Jenkins in the first quarter to force a punt... Vs. Pittsburgh (Super Bowl XLV, Feb. 6): Despite not recording at least a half-sack for the first time in his playoff career, made arguably the game's most impactful play. On the first play of the fourth quarter,

A FRANCHISE FIRST

Packers LB Clay Matthews has enjoyed a meteoric rise since Green Bay traded up to select him as the second of two first-round picks in the 2009 NFL Draft. A one-time collegiate walk-on, he has developed into one of the most dynamic and impactful defensive players in the league. The early portion of Matthews' career in Green Bay has been defined by an instinctive, all-out style that features a knack for game-changing plays.

His popularity amongst fans is equaled by the respect he garners from players, coaches and media alike, and it is that combination that has made him a recurring candidate for several postseason awards.

In 2009, Matthews became the first Green Bay rookie since WR James Lofton in 1978 to be selected to the Pro Bowl, and has gone on to be voted to the all-star team every year since. In doing so, he **became the first player in franchise history** to earn the honor in each of his first four seasons in the league and is one of only six active players to have achieved the feat.

A look at the other five current players to have gone to the Pro Bowl in each of their first four seasons:

Player	Position	<u>Team</u>	Years
Charles Woodson	CB	Oakland Raiders	1998-2001
Adrian Peterson	RB	Minnesota Vikings	2007-12
Joe Thomas	T	Cleveland Browns	2007-12
Patrick Willis	LB	San Francisco 49ers	2007-12
Jake Long	T	Miami Dolphins	2008-11
Clay Matthews	LB	Green Bay Packers	2009-12

after diagnosing a run to his side, instructed DE Ryan Pickett to force the play to the outside. Slipped behind a block attempt by TE David Johnson to meet RB Rashard Mendenhall, hitting him high on his right side, almost directly on the ball. Jarred the ball loose before finishing the hit by taking Mendenhall to the ground. LB Desmond Bishop recovered the ball at the Green Bay 38 and rumbled 7 yards before being tackled. The Packers cashed in on the turnover with an 8-yard TD pass from QB Aaron Rodgers to WR Greg Jennings eight plays later, extending their lead to 28-17, ultimately the difference in the game. Finished the contest with four tackles (all solo), including one for a loss, two QB hits and a pass defensed.

2009: Played in all 16 games with 13 starts at ROLB, and started the team's playoff contest... Was named to the Pro Bowl, becoming the first Packers rookie since Lofton in 1978 to earn the recognition... Was initially a first alternate but earned the trip as an injury replacement for Chicago LB Lance Briggs...Was also selected to the Pro Football Weekly/PFWA All-Rookie team... Finished third in AP Defensive Rookie of the Year voting...Led the team with 10 sacks, the most by a Packers rookie in franchise history since stat became official in 1982...Became only the second Green Bay rookie to lead the team in sacks (Harris, 1986)...His 10 sacks ranked second in the NFL among rookies behind only Washington's Brian Orakpo (11.0)...Led the team with three fumble recoveries, which led all NFL rookies, including one he returned for a TD...Registered 58 tackles (42 solo), a forced fumble, six passes defensed, and a team-leading 35 QB hits...Sidelined for first three preseason games due to an injured hamstring that he aggravated in Aug. 6 night practice...Originally suffered hamstring injury during USC Pro Day and aggravated it in May during OTAs...Vs. Cincinnati (Sept. 20): Posted the first sack of his career when he brought down QB Carson Palmer for a 9-yard loss in the second guarter...At Minnesota (Oct. 5): Started the first game of his career, opening at ROLB as team came out in nickel package. Late in the second quarter, stripped Pro Bowl RB Adrian Peterson of the ball on a rushing play and went untouched down the right sideline for a 42-yard TD; at the time, the score was the longest fumble return for a TD by a Packers rookie in franchise history... Vs. Detroit (Oct. 18): Started for the first time in Green Bay's base defense at ROLB, and posted a season-high two sacks, the first Green Bay rookie to do so since Vonnie Holliday (Nov. 15, 1998, at N.Y. Giants). Added five tackles (four solo), and was in on two stops for a loss. Earned Pepsi NFL Rookie of the Week honors, voted on by fans at NFL.com, for his performance... Vs. Dallas (Nov. 15): Recovered two fumbles to become the first Packers rookie to do so in a game since DB Val Joe Walker on Nov. 26, 1953, at Detroit. Second one came on a CB Charles Woodson sack/forced fumble

of QB Tony Romo; scooped ball up at the Dallas 7 and returned 4 yards to the 3 to set up a Rodgers TD pass to TE Spencer Havner three plays later. Also posted sack of Romo in the second quarter when he beat veteran LT Flozell Adams. Earned Pepsi NFL Rookie of the Week honors for the performance...At Baltimore (Dec. 7): Matched his season high with two sacks and added six tackles (all solo) and three QB hits on his way to earning NFC Defensive Player of the Week recognition... At Pittsburgh (Dec. 20): Recorded a season-high eight tackles (six solo), two sacks, three QB hits, two pressures and a tackle for loss. Became first rookie in team history to post three two-sack games in a season, and it gave him a sack in four straight games, a team rookie record...At Arizona (NFC Wild Card. Jan. 10): Led the LBs with seven tackles (five solo) and added three QB hits and two pressures. Beat LT Jeremy Bridges off the edge to sack QB Kurt Warner on first-quarter flea-flicker; also forced a fumble on the sack, but Bridges recovered. With the Packers trailing 17-0 early in the second quarter and the Cardinals threatening again, recovered fumble by WR Larry Fitzgerald that was forced by Woodson at the Arizona 19; returned the fumble 29 yards out to Green Bay's 48. Became first NFL rookie in playoff history (since sacks became a stat in 1982) to record a sack, a forced fumble and a defensive fumble recovery in the same game...2009 Draft: Drafted by the Packers with the second of two first-round picks (No. 26 overall), the first time Green Bay had two selections in the first round since 1993. Became the first player Thompson moved up into the first round to select in the 10 drafts he had run to that point (five each with Seattle and Green Bay). Was the third LB selected in the first round by the Packers in the last seven drafts, joining Barnett (2003) and Hawk (2006). Became the first LB ever selected out of Southern California by Green Bay in the first round.

COLLEGE: Former walk-on went on to play in four straight Rose Bowls and the 2009 Senior Bowl...Finished his career with 96 tackles, including 5½ sacks and 13½ tackles for loss in 50 games played with 10 starts...Graduated with a degree in international relations...Senior season (2008): Earned second-team All-Pacific-10 honors and honorable mention All-American honors from Pro Football Weekly in his only season as a starter...Was also a first-team Academic All-Pac-10 choice... Opened the final 10 games of the season as a stand-up RDE, and was available to play any of the LB positions...Played in all 13 games and registered 56 tackles, including nine for loss, with 41/2 sacks, two fumble recoveries, two forced fumbles, two passes defensed and a blocked FG...Even with his increased role on defense, continued to be a valuable contributor on special teams. winning USC's Co-Special Teams Player of the Year Award for the third straight season...Won the Trojans' Co-Lifter of the Year

ALL-TIME TEAM, 1957

ALL-TIME TEAM, 1946

Lavvie Dilweg End Arnie Herber . . . Quarterback Johnny (Blood) McNally. Halfback Verne Lewellen . . . Halfback Clarke Hinkle Fullback

Don Hutson ... End La Cal Hubbard ... Tackle Ar

Cal Hubbard.....Tackle
Mike Michalske....Guard
Charley BrockCenter
Buckets Goldenberg...Guard
Cub Buck....Tackle

Lavvie Dilweg End Arnie Herber ... Quarterback Johnny (Blood) McNally. Halfback Tony Canadeo ... Halfback Clarke Hinkle ... Fullback

NOTABLE GREEN BAY-AREA STREETS NAMED AFTER PACKERS

Brett Favre Pass	Brett Favre
Donald Driver Way	Donald Driver
Hinkle Street	Clarke Hinkle
Holmgren Way	Mike Holmgren
Hubbard Street	Cal Hubbard
Hutson Street	Don Hutson
Isbell Street	Cecil Isbell
Lambeau Street	Curly Lambeau
Lewellen Road	Verne Lewellen
Lombardi Avenue	Vince Lombardi

 Reggie White Way
 Reggie White

 Starr Court
 Bart Starr

 Tony Canadeo Run
 Tony Canadeo

NOTE — The Main Street Bridge, connecting Green Bay's east and west sides, was renamed the **Ray Nitschke** Memorial Bridge; Canadeo Street, named after **Tony Canadeo**, no longer exists after construction of new housing in the late 1980s.

MATTHEWS

Award...Played in the Senior Bowl for the South squad...Had two fumble recoveries and a forced fumble to go along with his game-best six tackles, including a sack, at Virginia (Aug. 30)... Posted six tackles, a sack, a forced fumble and a pass defensed vs. Ohio State (Sept. 13)...Recorded five tackles and a collegiate career-high 11/2 sacks at Arizona (Oct. 25)...Junior season (2007): Played in all 13 games with two starts, serving as a key backup and special teams contributor...Won USC's Co-Special Teams Player of the Year award for the second consecutive season...Posted 17 tackles, three for loss, two forced fumbles, one pass defensed and two blocked FGs...Registered three tackles, including one for a loss, and forced two fumbles in Rose Bowl victory vs. Illinois (Jan. 1)...Sophomore season (2006): Earned a scholarship in the fall and served as a key contributor on special teams, winning USC's Co-Special Teams Player of the Year Award... Was also a second-team Academic All-Pac-10 selection...Played in all 13 games and registered 15 tackles and a sack...Posted season-high four tackles and the first sack of his career at Stanford (Nov. 4)...Redshirt freshman season (2005): Played in 12 of 13 games, missing the season opener at Hawaii (Sept. 3) due to an injury...Posted 12 tackles on defense and also saw time on special teams.

PERSONAL: Given name William Clay Matthews III...
Born in Northridge, Calif. ...Single...Comes from a football
family...Father, Clay Jr., played LB in the NFL for 19 seasons
with the Cleveland Browns (1978-93) and the Atlanta Falcons
(1994-96), and was a four-year letterman (1974-77) at Southern

California...Grandfather, Clay Sr., played DE for four seasons (1950, 53-55) with the San Francisco 49ers... His older brother, Kyle, lettered on USC's 2003 national championship team, and younger brother, Casey, was a fourth-round draft choice of the Philadelphia Eagles in 2011...Uncle, Bruce, played OL for 19 seasons (1983-2001) with the Houston Oilers/Tennessee Titans, was inducted into the Pro Football Hall of Fame in 2007 and currently coaches the offensive line for the Titans...Cousin, Kevin, played C at Texas A&M, and is now with the Washington Redskins, and has two younger brothers, Jake and Mike, who are currently offensive linemen at A&M... High school: Four-year letterman at Agoura High in Agoura Hills, Calif. ... Earned All-CIF first-team honors at LB as a senior in 2003...Played for father in high school as Clay Jr. was team's defensive coordinator, but did not start until his senior year...Also played TE...Lettered two years in basketball... Community involvement: Visited with students at St. Mark's Lutheran School in Green Bay as a reward for being one of the top donors in the in-school food drive... Also hosted a youth skills football camp in Green Bay during the summer of 2012... Hobbies/interests: Interned at NFL Network in the summer of 2006...Hobbies include watching movies, spending time with his family, fishing and hunting...His favorite TV shows are Entourage, Eastbound & Down, Game of Thrones and Workaholics...Residence: Agoura Hills, Calif.

Intercentions

Eumblee

CLAY MATTHEWS' PRO STATISTICS

—Tackies—									IIIIei	ruilibles					
Year	Team GP	GS	Tot	Solo	Asst	Sk	Yds	No	Yds	Lg	TD	PD	FF	FR	Yds
2009	Green Bay16	13	58	42	16	10	63	0	0	0	0	6	1	3	46
2010	Green Bay15	15	83	55	28	13½	931/2	1	62	62t	1	4	2	0	0
2011	Green Bay15	15	69	49	20	6	29	3	47	38t	1	9	3	0	0
2012	Green Bay12	12	60	45	15	13	831/2	0	0	0	0	4	1	0	0
NFL to	otals (four years) 58	55	270	191	79	42 ½	269	4	109	62t	2	23	7	3	46

PLAY	OFFS		—Т	ackle	s—			Interceptions						Fumbles			
Year	Team GP	GS	Tot	Solo	<u>Asst</u>	Sk	Yds	No	Yds	Lg	TD	PD	FF	FR	Yds		
2009	Green Bay1	1	7	5	2	1	4	0	0	Ō	0	0	1	1	29		
2010	Green Bay4	4	20	18	2	3½	271/2	0	0	0	0	1	1	1	0		
2011	Green Bay1	1	5	3	2	0	0	0	0	0	0	0	0	0	0		
2012	Green Bay2	2	12	7	5	3	23	0	0	0	0	1	1	1	0		
Posts	eason 8	8	44	33	11	71/2	541/2	0	0	0	0	2	3	3	29		

Additional statistics: Career sacks — Jay Cutler (7½), Christian Ponder (4), Trent Edwards (3), Alex Smith (2½), Sam Bradford (2), Daunte Culpepper (2), Joe Flacco (2), Kevin Kolb (2), Ben Roethlisberger (2), Donovan McNabb (1½), Drew Brees, Brett Favre, Shaun Hill, Jon Kitna, Andrew Luck, Jake Locker, Eli Manning, Cam Newton, Carson Palmer, Tony Romo, Mark Sanchez, Matthew Stafford, Drew Stanton, Michael Vick.

NFL debut: vs. Chicago, 9/13/09 First NFL start: at Minnesota, 10/5/09 First sack: vs. Cincinnati, 9/20/09 (C.Palmer) First interception: vs. Dallas, 11/7/10 (J.Kitna)
 MATTHEWS' SINGLE-GAME CAREER HIGHS

 Tackles

 Total.
 .9, three times

 (last: at Min., 12/30/12)

 Solo
 .8, at Phi. (9/12/10)

 Sacks
 .3½, vs. Chi. (9/13/12)

 Interceptions
 .1, four times (last: vs. Chi., 12/25/11)

Touchdowns (3): at Minnesota, 10/5/09, 42-yard fumble return; vs. Dallas, 11/7/10, 62-yard interception return; at N.Y. Giants, 12/4/11, 38-yard interception return.

CAREER TRANSACTIONS

- 2009 Selected by Green Bay Packers as second of two choices in first round (26th overall) of '09 NFL Draft, April 26 (pick obtained from New England along with a fifth-round choice for Packers' second-round selection and Packers' two third-round picks)...Signed first contract, July 30.
- 2013 Signed contract extension, April 17.

CLAY MATTHEWS GAME-BY-GAME

Date	Opp	GP	GS	Tot	So	As	Sk	Yd	Int	Υd	Lg	TD	PD	FF	FR
09/13	Chi-W	1	0	1	1	0	0	0	0	0	0	0	0	0	0
09/20	Cin-L	1	0	- 1	1	0	1	9	0	0	0	0	1	0	0
09/27 at	StL-W	1	0	1	1	0	0	0	0	0	0	0	1	0	0
10/05 at	Min-L	1	1	5	1	4	0	0	0	0	0	0	0	1	1
10/18	Det-W	-1	1	5	4	1	2	13	0	0	0	0	1	0	0
10/25 at	Cle-W	1	1	3	3	0	0	0	0	0	0	0	0	0	0
11/01	Min-L	1	1	5	4	1	0	0	0	0	0	0	1	0	0
11/08 at	TB-L	1	1	4	3	1	0	0	0	0	0	0	0	0	0
11/15	Dal-W	1	1	3	1	2	1	3	0	0	0	0	0	0	2
11/22	SF-W	1	1	3	1	2	0	0	0	0	0	0	1	0	0
11/26 at	Det-W	1	1	3	2	1	1	8	0	0	0	0	0	0	0
12/07	Bal-W	1	1	6	6	0	2	14	0	0	0	0	1	0	0
12/13 at	Chi-W	1	1	5	4	1	1	2	0	0	0	0	0	0	0
12/20 at	Pit-L	1	1	8	6	2	2	14	0	0	0	0	0	0	0
12/27	Sea-W	1	1	5	4	1	0	0	0	0	0	0	0	0	0
01/03 at	Ari-W	1	1	0	0	0	0	0	0	0	0	0	0	0	0
'09 TOT	ALS	16	13	58	42	16	10	63	0	0	0	0	6	1	3
01/10 at	Ari-L	1	1	7	5	2	1	4	0	0	0	0	0	1	1
									¹N	FC	Wil	d C	ard	Pla	yoff

2011, GREEN BAY

Date	Opp (GΡ	GS	Tot	So	As	Sk	Yd	Int	Yd	Lg	TD	PD	FF	FR
09/08	NO-W	1	1	5	3	2	0	0	0	0	0	0	0	0	0
09/18 at	Car-W	1	1	7	4	3	1	0	0	0	0	0	1	0	0
09/25 at	Chi-W	1	1	5	4	1	0	0	0	0	0	0	0	0	0
10/02	Den-W	1	1	3	1	2	0	0	0	0	0	0	0	0	0
10/09 at	Atl-W	1	1	4	3	1	0	0	0	0	0	0	0	0	0
10/16	StL-W	1	1	2	1	1	1	7	0	0	0	0	3	0	0
10/23 at	Min-W	1	1	6	6	0	1	2	0	0	0	0	1	0	0
11/06 at	SD-W	1	1	1	1	0	0	0	0	0	0	0	0	0	0
11/14	Min-W	1	1	6	5	1	2	20	0	0	0	0	0	1	0
11/20	TB-W	1	1	2	2	0	0	0	0	0	0	0	0	0	0
11/24 at	Det-W	1	1	5	4	1	0	0	1	7	7	0	2	0	0
12/04 at	NYG-W	11	1	3	2	1	1	0	1	38	38t	1	1	1	0
12/11	Oak-W	1	1	3	1	2	0	0	0	0	0	0	0	0	0
12/18 at	KC-L	1	1	9	6	3	0	0	0	0	0	0	0	0	0
12/25	Chi-W	1	1	8	6	2	0	0	1	2	2	0	1	1	0
01/01	Det-W					(inac	tive)						
'11 TO			15	69	49	20	6	29	3	47	38t	1	9	3	0
01/15	NYG-L	1	1	5	3	2	0	0	0	0	0	0	0	0	0

0 0 0 0 0 0 0 0 0 0 'NFC Divisional Playoff

2010, GREEN BAY

Date	Opp	GP	GS	Tot	So	As	Sk	Υd	Int	Υd	Lq	TD	PD	FF	FR
09/12 at	Phi-W	1	1	9	8	1	3	11	0	0	0	0	1	1	0
09/19	Buf-W	1	1	7	4	3	3	33	0	0	0	0	0	0	0
09/27 at	Chi-L	1	1	5	3	2	0	0	0	0	0	0	0	0	0
10/03	Det-W	1	1	4	3	1	1	4	0	0	0	0	0	0	0
10/10 at	Was-L	. 1	1	6	5	1	1½	51/2	0	0	0	0	0	0	0
10/17	Mia-L				(inac	tive	_	han	nstr	ing))			
10/24	Min-W	/ 1	1	6	1	5	0	0	0	0	0	0	0	0	0
10/31 at	NYJ-W	/ 1	1	5	4	1	1	6	0	0	0	0	0	0	0
11/07	Dal-W	1	1	5	3	2	1	8	1	62	62t	1	2	0	0
11/21 at	Min-W	/ 1	1	5	4	1	1	1	0	0	0	0	0	0	0
11/28 at	Atl-L	1	1	5	2	3	0	0	0	0	0	0	0	0	0
12/05	SF-W	1	1	7	5	2	0	0	0	0	0	0	0	0	0
12/12 at	Det-L	1	1	5	3	2	1	19	0	0	0	0	0	0	0
12/19 at	NE-L	1	1	4	2	2	0	0	0	0	0	0	1	0	0
12/26	NYG-V	V 1	1	6	5	1	0	0	0	0	0	0	0	1	0
01/02	Chi-W	1	1	4	3	1	1	6	0	0	0	0	0	0	0
10 TOT	ALS	15	15	83	55	28	13½	931/2	1	62	62t	1	4	2	0
01/09 at	Phi-W	- 1	1	3	3	0	1	12	0	0	0	0	0	0	0
01/15 at	AtI-W2	1	1	5	4	1	2	13	0	0	0	0	0	0	1
01/23 at	Chi-W	1	1	8	7	1	1/2	21/2	0	0	0	0	0	0	0
02/06	Pit-W4	1	1	4	4	0	0	0	0	0	0	0	1	1	0
PLAYO	FFS	4	4	20	18	2	31/2	27½	0	0	0	0	1	1	1

NFC Wild Card Playoff; 2NFC Divisional Playoff; 2NFC Championship; 4Super Bowl XLV, North Texas

2012, GREEN BAY

2012	., Gi	, L	-	14		_ '									
Date	Opp	GP	GS	Tot	So	As	Sk	Yd	<u>Int</u>	Yd	Lg	TD	PD	FF	FR
09/09	SF-L	1	1	4	3	1	21/2	14½	0	0	0	0	0	0	0
09/13	Chi-W	1	1	7	6	1	31/2	29	0	0	0	0	1	0	0
09/24 at	Sea-L	1	1	6	4	2	0	0	0	0	0	0	0	0	0
09/30	NO-W	1	1	7	5	2	1	10	0	0	0	0	0	0	0
10/07 at	Ind-L	1	1	3	2	1	1	0	0	0	0	0	0	1	0
10/14 at	Hou-W	V 1	1	5	4	- 1	0	0	0	0	0	0	0	0	0
10/21 at	StL-W	1	1	4	2	2	- 1	9	0	0	0	0	1	0	0
10/28	Jax-W	1	1	4	4	0	0	0	0	0	0	0	1	0	0
11/04	Ari-W	1	1	0	0	0	0	0	0	0	0	0	0	0	0
11/18 at	Det-W				(inad	ctive	-	han	nstr	ing))			
11/25 at	NYG-L				(inad	ctive	-	han	nstr	ing))			
12/02	Min-W	/			(inad	ctive	-	han	nstr	ing))			
12/09	Det-W				(inad	ctive	-	han	nstr	ing))			
12/16 at	Chi-W	1	1	7	7	0	2	14	0	0	0	0	1	0	0
12/23	Ten-W	1	1	4	3	- 1	- 1	0	0	0	0	0	0	0	0
12/30 at	Min-L	1	1	9	5	4	1	7	0	0	0	0	0	0	0
'12 TOT	ALS	12	12	60	45	15	13	831/2	0	0	0	0	4	1	0
01/05	Min-W	<i>l</i> ¹ 1	1	5	4	- 1	2	16	0	0	0	0	0	1	1
01/12 at	SF-L ²	1	1	7	3	4	1	7	0	0	0	0	1	0	0
PLAYO	FFS	2	2	12	7	5	3	23	0	0	0	0	1	1	1
		1.6	MEC	14/	14 (-	וחו	waf	F. 281	EC	ni.	inin	mal	DIA	

NFC Wild Card Playoff; NFC Divisional Playoff

EARNING THE HONOR

While the Packers achieved the ultimate team success on the field in 2010, winning the franchise's 13th world championship and fourth Super Bowl, there were also a number of individual accolades that accompanied the collective accomplishment.

When the initial voting for the Pro Bowl was released, five Green Bay players (T Chad Clifton, S Nick Collins, WR Greg Jennings, LB Clay Matthews and CB Charles Woodson) were named to the NFC's all-star team. Following the addition of three alternates (WR Donald Driver, LB A.J. Hawk, and CB Tramon Williams), the Packers' list grew to eight players. The eight selections tied for the second most in team history and was the largest representation the organization had on the Pro Bowl roster since it sent nine in 1967.

Fortunately, though, none of the Packers' selections ever appeared in the game (played Jan. 30, 2011), as they were preoccupied with preparations for the upcoming Super Bowl XLV on Feb. 6.

A look at the most-represented Packers teams in the Pro Bowl since its inception in 1951:

Number of Players Selected	Season	<u>Players</u>
9	1962	LB B.Forester, T F.Gregg, G J.Kramer, TE R.Kramer, RB T.Moore, C J.Ringo, QB B.Starr,
		FB J.Taylor, S W.Wood
9	1967	CB H.Adderley, K D.Chandler, DE W.Davis, WR B.Dowler, T F.Gregg, DB B.Jeter,
		G J.Kramer, LB D.Robinson, S W.Wood
8	1960	LB D.Currie, LB B.Forester, T F.Gregg, RB P.Hornung, DT H.Jordan, C J.Ringo,
		QB B.Starr, FB J.Taylor
8	1961	LB B.Forester, T F.Gregg, DT H.Jordan, E Max McGee, C J.Ringo, QB B.Starr,
		FB J.Taylor, DE J.Whittenton
8	1963	CB H.Adderley, DE W.Davis, T F.Gregg, DT H.Jordan, G J.Kramer, C J.Ringo,
		FB J.Taylor, DB J.Whittenton
8	1966	CB H.Adderley, DE W.Davis, T F.Gregg, DT H.Jordan, LB D.Robinson, T B.Skoronski,
		QB B.Starr, S W.Wood
8	2010	T C.Clifton, S N.Collins, WR D.Driver, LB A.Hawk, WR G.Jennings,
		LB C.Matthews, CB T.Williams, CB C.Woodson



JERRONMCMILLIAN

SAFETY - MAINE

Second NFL Season Second Packers Season

Ht: 5-11 Wt: 203 • Born: April 2, 1989 • NFL Games Played/Started: 16/0 • Acquired: D4b-12

PRO HIGHLIGHTS:

- ➤ Made marked contributions in his first season in 2012, becoming one of four rookies to appear in all 16 games, playing extensively on both special teams and defense.
- ➤ Defensively, amassed 30 tackles (21 solo), an INT, a fumble recovery and tied for fourth on the club with 13 passes defensed.
- Flashed playmaking ability at different points during the season, joining fellow S Morgan Burnett as the only two players on the team to record both an INT and a fumble recovery in 2012.
- > Ranked sixth on the club and led all Packers rookies with six tackles on special teams.

2012 SEASON: Joined T Don Barclay, CB Casey Hayward and LB Dezman Moses as the only four rookies to appear in all 16 games...Played on both defense and special teams... Was thrust into more extended action along with second-year S M.D. Jennings when an injury sidelined veteran S Charles Woodson (collarbone) for the final nine games of the regular season...Saw limited action, but did play in both playoff games...Finished the season with 30 tackles (21 solo), an INT, a fumble recovery, and tied for fourth on the club with 13 passes defensed...Joined Burnett as the only two players to have both an INT and a fumble recovery during the season... Also ranked sixth overall and led all Packers rookies with six tackles on special teams...Vs. Chicago (Sept. 13): Saw his role increase significantly after becoming the No. 1 SS in the nickel defense when Woodson moved down into the slot CB. Appeared on 44 plays and finished with three tackles (one solo), two passes defensed and picked off QB Jay Cutler for the first INT of his career in the fourth quarter... At Houston (Oct. 14): Finished with two solo tackles and a pass defensed. Pass defensed came late in the fourth guarter when he tipped a QB T.J. Yates pass and the deflection was secured by Hayward for an INT...Vs. Arizona (Nov. 4): Rotated in the secondary, appearing on 36 plays and finishing with three tackles (all solo) and a season-high three passes defensed...At Detroit (Nov. 18): Had a productive outing with three tackles (all solo), two passes defensed and his first career fumble recovery. One of his passes defensed came when he batted down a fourth-and-15 throw from QB Matthew Stafford to TE Tony Scheffler on an attempted comeback drive late in the fourth quarter, forcing a turnover on downs. Was credited with his first career fumble recovery when he snagged a lateral out of mid-air as WR Calvin Johnson tried to keep a desperation play alive on the final play of regulation.

COLLEGE: A two-time All-Colonial Athletic Association selection, he started 36 of 46 career games for the Black Bears including 35 straight to close out his career...Finished with 231 tackles (151 solo), 6½ sacks, nine INTs, 22 passes defensed, four forced fumbles and a fumble recovery...Earned his degree in child development/family relations...Senior season (2011): Started all 13 contests, earning second-team All-American honors from Phil Steele and honorable mention All-American recognition from College Sporting News...Was a first-team All-CAA selection as well as an All-We England honoree...Finished second on the team with a career-high 92 tackles (61 solo) and second in tackles for loss with a

AT A GLANCE ...

- One of four rookies to appear in all 16 games in 2012, seeing time on special teams and in the rotation on defense.
- 22
- Tied for fourth on the club with 13 passes defensed and joined fellow S Morgan Burnett as the only two players on the team to record both an INT and a fumble recovery
- Was a first-team All-Colonial Athletic Conference selection and was named second-team All-American by Phil Steele as a senior.
- Finished second on the team in both tackles (92) and tackles for loss (11½) as a senior.
- Started all 35 games for the Black Bears over his final three seasons and helped the team advance to the NCAA quarterfinals and finish with a No. 8 national ranking (FCS) in 2011.
- Joined Daren Stone (sixth round, 2007, Atlanta) as the only safeties in school history to be selected in the NFL Draft.
- Became the first player ever drafted by the Packers out of the University of Maine.

career-best 111/2...Added a career-high 31/2 sacks, an interception and six passes defensed...Helped Maine advance to the NCAA quarterfinals and finish the season ranked No. 8 in the nation...Registered a season-high 11 tackles (six solo) vs. Bryant (Sept. 3)... Posted seven tackles (six solo) and an interception vs. Delaware (Oct. 1)...Recorded seven tackles (five solo) at James Madison (Oct. 8), highlighted by a career-high three tackles for loss...Registered 10 tackles (nine solo) and a sack at Villanova (Oct. 29)...Junior season (2010): Started all 11 contests and earned second-team All-CAA honors...Was named the team's Defensive Player of the Year...Registered 58 tackles (43 solo), including 5½ stops for loss, a sack, two INTs, two forced fumbles, a fumble recovery and a career-best eight passes defensed...Recorded a career-high 13 tackles (seven solo), a forced fumble, a fumble recovery and a pass defensed vs. Albany (Sept. 2)...Posted eight tackles (six solo) and a sack vs. Villanova (Oct. 16)...Sophomore season (2009): Started all 11 games... Tied for third in the conference with a career-high five interceptions...Posted 55 tackles (34 solo), including 31/2 tackles for loss, two sacks, five passes defensed and two forced fumbles...Recorded a career-high two interceptions at Albany (Sept. 19)...Registered a season-high 11 tackles (five solo) and a forced fumble vs. Delaware (Oct. 3)...Recorded seven tackles (four solo) and an interception at Hofstra (Oct. 10), returning the pick 36 yards, his career long...Posted six tackles (four solo), a sack and a forced fumble vs. Richmond (Oct. 17)...Redshirt freshman season (2008): Appeared in 11 games with one start...Totaled 26 tackles (13 solo), an interception and three passes defensed... Earned his first collegiate start vs. James Madison (Sept. 27), opening at SS against the top-ranked Dukes. Posted a seasonhigh seven tackles (three solo)...Intercepted his first career pass at Delaware (Oct. 11), giving Maine possession at its own 46 to help set up a 31-yard FG that pushed the Black Bears' lead to 20-10 with 3:42 remaining.

PERSONAL: Given name Jerron Darrell McMillian... Name is pronounced juh-RON mick-MILL-in...Nicknamed

"Ron"...Born in Newark, N.J. ...Single...Says part of the reason he chose to attend Maine was because it was the only school to offer him a scholarship...Worked at Enterprise Rent-A-Car for two summers during college...High school: Earned all-state, all-county and all-conference recognition as a safety at Hillside (N.J.) High...Served as team captain... Played S and OB and also returned punts and kickoffs...Was a three-year letterman in basketball...Named to the school's academic honor roll...Community involvement: Attended the Jerry Parins Cruise for Cancer in 2012...Hobbies/interests: Enjoys playing spades and video games...Prior to his arrival in Green Bay, listed hitting a grand slam in a Little League baseball playoff game as his most memorable sports

moment...Names Michael Jordan, Kobe Bryant and Sean Taylor as his favorite athletes...Lists *The Simpsons* and *Rugrats* as his favorite TV shows, *To Kill a Mockingbird* as his favorite book, and *The Wood*, *Love & Basketball* and *The Five Heartbeats* as his favorite movies...Enjoys listening to 2Pac... Residence: Hillside. N.J.

JERRON McMillian's Pro Statistics

				Inter	cepti		Fumbles							
Year	Team	GP GS	Tot Solo	Asst	Sk Y	/ds	No	Yds	Lg	TD	PD	FF	FR	Yds
2012	Green Bay	16 0	30 21	9	0	0	1	0	0	0	13	0	1	0
PLAY	OFFS		—Tackle	es—				Inter	cepti	ons		F	umb	les
Year	Team	GP GS	Tot Solo	Asst	Sk Y	/ds	No	Yds	Lg	TD	PD	FF	FR	Yds
2012	Green Bav	2 0	1 1	0	0	0	0	0	Ō	0	0	0	0	0

Additional statistics: Special teams tackles — 6 in 2012.

NFL debut: vs. San Francisco, 9/9/12 First interception: vs. Chicago, 9/13/12 First fumble recovery: at Detroit, 11/18/12

CAREER TRANSACTIONS

■2012 Selected by Green Bay Packers as second of two fourth-round selections (133rd overall) of '12 NFL Draft, April 28 (free agency compensatory pick)... Signed first contract, May 10.

McMILLIAN'S SINGLE-GAME

CAREER HIGHS
<u>Fackles</u>
Total
(last: vs. Min., 12/2/12)
Solo
vs. Ari. (11/4/12) and at Det. (11/18/12)
nterceptions 1, vs. Chi., (9/13/12)

Passes Defensed 3, vs. Ari. (11/4/12)

JERRON McMillian Game-by-Game

2012, GREEN BAY

	-, –.				_										
Date	Opp	GP	GS	Tot	So	As	Sk	Yd	Int	Υd	Lg	TD	PD	FF	FR
09/09	SF-L	1	0	1	1	0	0	0	0	0	0	0	0	0	0
09/13	Chi-W	/ 1	0	3	1	2	0	0	1	0	0	0	2	0	0
09/24 at	Sea-L	. 1	0	2	2	0	0	0	0	0	0	0	1	0	0
09/30	NO-W	1	0	3	1	2	0	0	0	0	0	0	1	0	0
10/07 at	Ind-L	1	0	1	0	1	0	0	0	0	0	0	1	0	0
10/14 at	Hou-V	V 1	0	2	2	0	0	0	0	0	0	0	1	0	0
10/21 at	StL-W	/ 1	0	2	1	1	0	0	0	0	0	0	0	0	0
10/28	Jax-W	/ 1	0	2	2	0	0	0	0	0	0	0	0	0	0
11/04	Ari-W	- 1	0	3	3	0	0	0	0	0	0	0	3	0	0
11/18 at	Det-W	/ 1	0	3	3	0	0	0	0	0	0	0	2	0	1
11/25 at	NYG-I	L 1	0	1	1	0	0	0	0	0	0	0	0	0	0
12/02	Min-V	V 1	0	3	2	1	0	0	0	0	0	0	0	0	0

Date	Opp	GP	GS	Tot	So	As	Sk	Yd	Int	Υd	Lg	TD	PD	FF	FR
12/09	Det-W	1	0	1	1	0	0	0	0	0	0	0	1	0	0
12/16 at	Chi-W	1	0	1	0	1	0	0	0	0	0	0	0	0	0
12/23	Ten-W	/ 1	0	0	0	0	0	0	0	0	0	0	1	0	0
12/30 at	Min-L	- 1	0	2	1	1	0	0	0	0	0	0	0	0	0
'12 TOT	ALS	16	0	30	21	9	0	0	1	0	0	0	13	0	1
'12 TOT 01/05	ALS Min-W	_	0	30	21 1	9	0	0	0	0	0	0	13	0	0
	Min-W	<i>I</i> ¹ 1	_	1		0	_	_	_	0	_	0 0	0	_	0 0
01/05	Min-W SF-L ²	/· 1 1	0	1	1	0	0	0	0	0	0	0	0	0	0 0 0

PACKERS HELMETS

- The Packers added their first and only helmet logo in 1961, the Lombardi "G" emblem. Since, the club has made no significant changes to its helmet.
- Only two other teams have made no significant changes (including color alterations) since the "G" first went on the Packers helmet in '61. The Baltimore/ Indianapolis Colts have sported their blue horseshoe since 1959. The Cleveland Browns shifted to "bald" helmets in 1960. The Pittsburgh Steelers introduced their unique helmets, with one bald side, the year after the Packers added the "G", in 1962.
- Designed for Lombardi by equipment manager Dad Braisher, the "G" is one of the most recognizable team marks in sports, borrowed by several colleges and high schools, including Grambling State and the University of Georgia.
- The actual raised helmet "G" oval measures 3.125 inches at its tallest point, and 5 inches at its
 widest point. The thick decal is applied to each Riddell helmet by current equipment manager
 Red Batty and his staff.
- The middle white stripe is exactly 1 inch wide; the two green stripes are each 11/16 of an inch.



MILLER



JORDAN MILLER

DEFENSIVE TACKLE - SOUTHERN

First NFL Season First Packers Season

Ht: 6-1 Wt: 316 • Born: February 1, 1988 • NFL Games Played/Started: 1/0 • Acquired: FA-12

PRO HIGHLIGHTS:

- > Signed by Green Bay to the practice squad on Oct. 23, 2012, and later to the active roster on Dec. 11, 2012.
- > Spent the final three weeks of the regular season on the active roster, dressing twice and making his NFL debut in the fourth guarter vs. Tennessee (Dec. 23).
- > Participated in Bears training camp in both 2011 and 2012 before being waived in the final roster reduction each year.
- > Spent the first 16 weeks of the 2011 season on the Bears' practice squad before being signed to the active roster for the final game of the season at Minnesota (Jan. 1).

2012 SEASON: Went through the 2012 training camp and preseason with the Chicago Bears, the team he originally signed with as a non-drafted free agent in July 2011... Appeared in all four preseason games with Chicago, posting five tackles (four solo, one for loss) before being released at the final roster reduction, Aug. 31...Joined the Packers as a member of the practice squad on Oct. 23 and was signed to the active roster, Dec. 11...Dressed for the team's Week 15 contest at Chicago, but did not play...Made his NFL debut the following week in the second half of a win vs. Tennessee, but was relegated to the gameday inactive list for the regularseason finale and both playoff contests... At Chicago (Dec. 18): Dressed for the game, but did not play... Vs. Tennessee (Dec. 23): Made his NFL debut on defense in the second half with the Packers holding a comfortable lead, but did not record any statistics.

2011: Spent the first 16 games on the Bears' practice squad before being signed to the active roster on Dec. 27...Was a gameday inactive for the regular-season finale at Minnesota (Jan. 1)...Played in three preseason games and registered one solo tackle and one sack...Dropped QB Jarrett Brown for a 6-yard loss in the fourth quarter of a preseason win vs. Cleveland (Sept. 1).

COLLEGE: Three-year letterwinner at Southern after joining the program as a walk-on...Spent a year as a student at Prince George's Community College (Md.) before enrolling at Southern...Totaled 90 tackles (42 solo), 15½ sacks, two fumble recoveries and a forced fumble in 31 career games...Majored in psychology and only needs to accumulate eight more hours in order to earn his degree...Senior season (2010):

AT A GLANCE ...

 Has spent time as a member of both the Chicago Bears and Green Bay Packers during his young career in the NFL.



- Started his career as a non-drafted free agent with the Bears in July 2011. Was waived by the Bears in the final roster reduction of training camp in both 2011 and 2012 following productive preseason auditions.
- Spent the 2011 campaign on the Bears' practice squad before being signed to the active roster for the final week of the regular season.
- Played in 31 games over his three-year career at Southern and totaled 90 tackles, 30 tackles for loss and 15½ sacks.
- Walked on at Southern after spending a year away from football at Prince George's Community College (Md.).
- A late bloomer who only began playing football as a senior in high school.

Played in 11 games and led the team with 15 tackles for loss and seven sacks...Also tallied 32 tackles (20 solo)...His efforts earned him the team's Defensive MVP award...Made his first sack of the season, vs. Arkansas Pine-Bluff (Oct. 2)...Followed up that performance with five stops (two solo), including two for loss, and two sacks in win vs. Mississippi Valley State (Oct. 9)...Made three solo tackles for loss and recorded a sack vs. Alabama State (Nov. 13)...Saved his best performance of the season for the Bayou Classic, recording five tackles (three solo), three tackles for loss and three sacks against Grambling State (Nov. 27)...Junior season (2009): Earned a scholarship prior to the season...Appeared in all 11 games for the Jaguars, accumulating 54 tackles (19 solo), 12 tackles for loss and 51/2 sacks...Also forced a fumble and had two fumble recoveries...Made six tackles (three solo), including two for loss. in a win vs. Tennessee State (Sept. 19)...Had the first multisack game of his career with two sacks for a loss of 15 yards, and seven tackles (four solo) in win vs. Fort Valley State (Oct. 17)...Followed that performance up with another seven-tackle (two solo) effort that included two stops for loss and a sack vs. Prairie View A&M (Oct. 22)...Tied his season high with seven tackles (two solo) and a sack in the Bayou Classic vs. Grambling State (Nov. 28)...Sophomore season (2008): Appeared in nine games, tallying four tackles (three solo) and three sacks in his first collegiate season...Made a splash in the

JORDAN MILLER'S PRO STATISTICS

	—Tackles—									Inter	F	Fumbles				
Year	<u>Team</u>	GP	GS	Tot	Solo	<u>Asst</u>	Sk	Yds	No	Yds	Lg	TD	PD	FF	FR	Yds
2012	Green Bay	1	0	0	0	0	0	0	0	0	0	0	0	0	0	0
Inactiv	e for Packers' two g	games	durii	ng 201	2 play	offs			ļ					Į.		

NFL debut: vs. Tennessee, 12/23/12

CAREER TRANSACTIONS

- 2011 Signed by the Chicago Bears as a non-drafted free agent, July 27...Waived by Bears, Sept. 4...Signed by Bears to practice squad, Sept. 5...Signed by Bears to active roster, Dec. 27.
- 2012 Waived by Bears, Sept. 1...Signed by Green Bay Packers to practice squad, Oct. 23...Signed by Packers to active roster, Dec. 11.

first game of his career with two tackles (one solo) and a sack at FBS-foe Houston (Aug. 30)...Recorded a sack for an 11yard loss in win at Jackson State (Oct. 4)...Posted a sack for his only tackle against Alabama State (Nov. 15)...Freshman season (2007): Walked on at Southern but was ineligible, as he only completed one of the required two years at junior

PERSONAL: Given name Jordan Nicolas Miller...Nicknamed "Millz"...Born in Nashville, Tenn. ...Brother, Jonathan Miller, plays basketball at Eastern Illinois...Brother, David Miller, is the lead singer for the Washington D.C.-based musical group Ndelible...Cousin, Pete Miller, is a running back at West Virginia... High school: Lettered once in football and twice in basketball at Largo (Md.) H.S. ... Played football for the first time as a senior and became a full-time starter with just six games left in his high school career... Community involvement: Is heavily involved with his local church, as

his father, David Miller, is a pastor... Hobbies/interests: Enjoys bowling, a sport in which he regularly scores between 190-230...Also enjoys playing basketball...Worked for his father's construction company for six years... As a young entrepreneur, started a small-scale lawn-mowing operation at the age of 13 and employed kids throughout the neighborhood... Enjoys listening to hip-hop, neo-soul and R&B music...Says that former Ravens LB Ray Lewis influenced him as an athlete, citing Lewis' intensity and overall approach to the "craft" of football...Lists Michael Jordan and Stephen Curry as his favorite athletes, Family Guy as his favorite TV show and The Count of Monte Cristo as his favorite movie...Considers his three-sack performance in the 2010 Bayou Classic, the annual Thanksgiving Weekend tilt between Southern and Grambling State, his most memorable sports achievement... Enjoys visiting Virginia Beach, Va. ... Residence: Upper Marlboro, Md.

JORDAN MILLER GAME-BY-GAME

2012, GREEN BAY

Date Opp GP GS Tot So As Sk Yd Int Yd Lg TD PD FF FR
09/09 SF-L (not with team)
09/13 Chi-W (not with team)
09/24 at Sea-L (not with team)
09/30 NO-W (not with team)
10/07 at Ind-L (not with team)
10/14 at Hou-W (not with team)
10/21 at StL-W (not with team)
10/28 Jax-W (practice squad)
11/04 Ari-W (practice squad)
11/18 at Det-W (practice squad)
11/25 at NYG-L (practice squad)
12/02 Min-W (practice squad)
12/09 Det-W (practice squad)
12/16 at Chi-W (did not play)
12/23 Ten-W 1 0 0 0 0 0 0 0 0 0 0 0 0 0
12/30 at Min-L (inactive)
12 TOTALS 1 0 0 0 0 0 0 0 0 0 0 0 0 0
01/05 Min-W ¹ (inactive)
01/12 at SF-L2 (inactive)
PLAYOFFS

NFC Wild Card Playoff; NFC Divisional Playoff

LAMBEAU'S TWIN FLAGS

The twin American flags above Lambeau Field enter their 10th season in 2013. The impressively sized flags, 15 feet by 25 feet, were raised May 28, 2004, on Memorial Day

Located on top of the stadium's indoor club seats on the north end of the facility, the flags are the culmination of the desire to improve Lambeau Field's honoring of America, an effort first discussed in Fall 2003, at the end of the stadium's 32-month renovation.

"Once the Lambeau Field redevelopment project was complete and we had our first games in the stadium, we realized the old flag and flagpole appeared a bit small compared to the larger size of the new facility," said Packers then-CEO Bob Harlan.

"We needed something more prominent to appropriately honor our country and decided to upgrade that component of the stadium. We also heard from a few fans that they had trouble locating the flag during the anthem, so this will definitely help in that area, too.

'The new, larger flags are a great way to honor America and the timing worked out for it to be done for Memorial Day weekend."

The flags are positioned atop 72-foot high flagpoles which are stationed on top of the northeast and northwest corners of the stadium, above the club seats. All told, the flags are flying at 180 feet above ground.

Once the plans were set, the team worked with Kocken and Associates, of De Pere, Wis., on the design and engineering of the project. A major challenge of the design was ensuring both the structure and the flagpoles themselves could withstand the extreme wind load from the two large flags at that height.

Physical preparation for the new flagpoles began months prior with structural work, including reinforcing the area above the ceiling and on the roof with additional steel and concrete to support the extra load

The two flags fly 24 hours a day, seven days a week, and are illuminated by spotlights at night.



MOSES



DEZMAN MOSES

LINEBACKER - TULANE

Second NFL Season Second Packers Season

Ht: 6-2 Wt: 249 • Born: January 4, 1989 • NFL Games Played/Started: 16/6 • Acquired: FA-12

PRO HIGHLIGHTS:

- ➤ One of four non-drafted rookies to make the opening-day roster in 2012, he went on to appear in all 16 games with six starts, posting 39 tackles (14 solo), four sacks, a forced fumble and a pass defensed.
- > Started the season as the No. 4 OLB relegated mostly to special teams duty, but worked his way into the rotation and became a prominent contributor following a season-ending wrist injury to first-round pick Nick Perry.
- ➤ Entered the starting lineup at ROLB in Week 11 after regular starter Clay Matthews suffered a hamstring injury and went on to start the next four games in his stead.
- ➤ His sack total ranked third on the club, and he was one of 15 players on the team to record a sack in 2012, the secondhighest total in the NFL in 2012 that also tied a franchise record (1987).
- ➤ Made notable contributions on special teams, tying for second among rookies with five coverage tackles, also making recoveries of a blocked punt for a TD during the regular season, and a muffed punt in the playoffs.

2012 SEASON: Gained attention throughout the team's offseason program for his performance in practices and carried that momentum through a strong preseason, becoming one of four non-drafted players to make the opening-day roster (also T/G Don Barclay, WR Jarrett Boykin, S Sean Richardson)... Joined Barclay, CB Casey Hayward and S Jerron McMillian as the only four rookies to play in all 16 games...Finished with 39 tackles (14 solo), four sacks, a forced fumble and a pass defensed...Started the season playing mostly on special teams, but worked his way into the rotation at OLB and saw increased playing time following a season-ending wrist injury to fellow rookie Perry, who did not return to action after Week 6...Also entered the starting lineup after the veteran Matthews suffered a hamstring injury in Week 9 and missed the ensuing four games...Upon Matthews' return in Week 15, assumed starting duty at LOLB, rotating with veteran Erik Walden...Sack total led all Packers rookies and ranked third overall on the club... Was one of 15 players on the team to record a sack, the second-highest total in the NFL that also tied a franchise record (1987)...Was also a difference-maker on special teams, tving for second among rookies and seventh on the club with five coverage tackles...Recovered a blocked punt in the end zone for a TD in Week 8, becoming the first Packer to do so since 1990...Also recovered a muffed punt in the postseason... Vs. San Francisco (Sept. 9): Made his NFL debut on special teams and appeared briefly on defense, where he was credited with one assisted tackle... At St. Louis (Oct. 21): Played six snaps on defense, finishing with one solo tackle. Was credited with his first career sack after running QB Sam Bradford out of bounds after an aborted shotgun snap late in the second quarter...Vs. Jacksonville (Oct. 28): Scored his first career TD after recovering a blocked punt in the end zone in the second quarter. The punt was blocked by CB Davon House and after the ball was bobbled by several players, Moses dove to secure the ball to give the Packers a 14-3 lead (following PAT). With the recovery, became the first Packer since S Tiger Greene on Dec. 2, 1990, to return a blocked punt for a TD...At Detroit

AT A GLANCE ...

- A non-drafted free agent who undertook the transition from collegiate DE to professional OLB and went on to make significant contributions on both defense and special teams as a rookle in 2012
- r-50 6e
- One of four rookies to appear in all 16 games, he became part of a rotation with veteran Erik Walden at the LOLB position following a season-ending injury to rookie first-round pick Nick Perry (wrist), and later a fill-in starter at ROLB for four games in place of the injured Clay Matthews (hamstring).
- Recovered a blocked punt in the end zone for a TD in Week 8 vs. Jacksonville, becoming the first Packer since S Tiger Greene on Dec. 2, 1990, to return a blocked punt for a score.
- Started his collegiate career at the University of Iowa before transferring to Tulane, where he became an all-conference defensive end and finished fifth in school history with 15½ career sacks, despite playing only two seasons at the school.
- Was initially a part of the 2007 recruiting class at lowa that also included current teammates T Bryan Bulaga and DE Mike Daniels.

(Nov. 18): Started in place of the injured Matthews at ROLB and appeared on 56 plays. Finished with three tackles (one solo), four QB hits, a sack and the first forced fumble of his career. Was credited with his second sack of the season when he slapped the ball from QB Matthew Stafford's hand, forcing a fumble that was recovered by DE Mike Daniels and ultimately resulted in a FG for Green Bay on the last play of the half... At N.Y. Giants (Nov. 25): Once again started in place of the injured Matthews, appearing on all 65 defensive plays. Recorded a team-leading and season-high 11 tackles (six solo), including the defense's lone sack, a 6-yard takedown of QB Eli Manning in the second quarter... Vs. Minnesota (NFC Wild Card, Jan. 5): Had a productive outing in his playoff debut, appearing on 29 defensive plays in rotation with both Walden and Matthews, finishing with four tackles (three solo) and a QB hit. Consistently set a hard edge in the run game (all four of his stops came against the run), where the defense helped limit RB Adrian Peterson to 99 yards on 22 carries (4.5 avg.). Also saw action on special teams, where he fell on a muffed punt by Vikings' CB Marcus Sherels at the Minnesota 39-yard line.

COLLEGE: Initially began his collegiate career at the University of Iowa before transferring and playing his final two years at Tulane...A two-year letterman for the Green Wave, he played in 23 games with 22 starts and finished his career there with 114 tackles, 241/2 tackles for loss, and six forced fumbles...Ranked fifth in school history with 151/2 sacks despite playing just two seasons at Tulane... Appeared in 15 games over the course of two seasons at Iowa...Was a member of the same 2007 recruiting class that featured fellow Packers teammates Bryan Bulaga and Mike Daniels...Majored in sociology and is three classes short of getting his degree... Senior season (2011): Earned second-team All-Conference USA and All-Louisiana honors after starting all 13 games at defensive end...Led the team with 91/2 sacks in 2011...Posted two sacks vs. UTEP (Oct. 15)...Recorded six tackles and 11/2 sacks at East Carolina (Oct. 29)...Tied career highs with nine tackles and two sacks at Rice (Nov. 19)...Redshirt junior season (2010): Played in 10 games with nine starts for Tulane... Named honorable mention All-Conference USA and second-team All-Louisiana after making 51 stops, including 11½ tackles for loss, and six sacks...Led team with three forced fumbles...Recorded a career-best 10 tackles at Houston (Sept. 25) in his first game at Tulane...Earned C-USA Defensive Player of the Week after making six tackles and 1½ sacks at Rutgers (Oct. 2)...Posted nine stops, two sacks, a fumble recovery and an interception at Marshall (Nov. 27)...Sophomore season (2008): Appeared in four contests and made three tackles for lowa...Freshman season (2007): Participated in 11 games for the Hawkeyes...Posted eight tackles, including one for a loss, and returned two kickoffs for 15 yards...Recorded three tackles in a win vs. Syracuse (Sept. 8).

PERSONAL: Given name Dezman Mirrill Moses; born in Mount Holly, N.J. ...Single...One of his cousins, Darnell Jennings, was a wide receiver at Western Michigan (1997-2000), and another, Terrance Howard, played running back at Notre Dame (1998-01)...High school: A four-year letterman in football, baseball and basketball at Willingboro (N.J.) High, where he played wide receiver and linebacker...Earned firsteam all-county, all-conference, and All-South Jersey honors as a senior after recording 87 tackles and five interceptions

(returning two for TDs) and catching 35 passes for 596 yards (17.0 avg.) and 10 touchdowns...Named second-team allcounty and all-conference after posting 75 tackles and seven interceptions as a junior...Earned third-team all-conference honors as a freshman and sophomore...Played drums for two years in his high school band...Community involvement: Volunteered at youth impact football camps in the New Orleans area while at Tulane...Hobbies/interests: Hobbies include playing and watching basketball, naming the Lakers as his favorite team, and also going to batting cages...Lists his favorite athletes as Michael Jordan and Ray Lewis...Attended a game between the Los Angeles Lakers and Philadelphia 76ers in the 2000 NBA Finals...Began golfing this past offseason...Named his favorite television shows as SportsCenter, Lie to Me, Family Matters and The Fresh Prince of Bel-Air...Favorite book is To Kill a Mockingbird and favorite musical artist is Jay-Z... Worked as a paperboy for the Burlington (PA) County Times in high school...Residence: Willingboro, N.J.

DEZMAN MOSES' PRO STATISTICS

				—Ta	ackle	s—				Inter	cepti	ons		F	umb	les
Year	Team			Tot						Yds		TD	PD	FF	FR	Yds
2012	Green Bay	16	6	39	14	25	4	10	0	0	0	0	1	1	0	0
PLAY	OFFS				ackle					Inter	cepti	ons		F	umb	les
Year	<u>Team</u>	GP	GS	Tot	Solo.	<u>Asst</u>	Sk	Yds	No	Yds	Lg	TD	PD	FF	FR	Yds
2012	Green Bay	2	1	7	5	2	0	0	0	0	0	0	0	0	0	0

Tackles

Additional statistics: Career sacks — Sam Bradford, Jake Locker, Eli Manning, Matthew Stafford. Special teams tackles — 5 in 2012. Recovered blocked punt vs. Jacksonville, 10/28/12. Recovered muffed punt vs. Minnesota, 1/5/13.

NFL debut: vs. San Francisco, 9/9/12 First NFL start: at Detroit, 11/18/12

First sack: at St. Louis, 10/21/12 (S.Bradford)

Touchdowns (1): vs. Jacksonville, 10/28/12, blocked punt recovery in the end zone.

CAREER TRANSACTIONS

2012 GREEN BAY

■ 2012 Signed by Green Bay Packers as a non-drafted free agent, May 4.

DEZMAN MOSES GAME-BY-GAME

2012	., G			IV		_									
Date	Opp	GP	GS	Tot	So	As	Sk	Yd	Int	Υd	Lg	TD	PD	FF	FR
09/09	SF-L	1	0	1	0	1	0	0	0	0	0	0	0	0	0
09/13	Chi-W	1	0	1	0	1	0	0	0	0	0	0	0	0	0
09/24 at	Sea-L	1	0	0	0	0	0	0	0	0	0	0	0	0	0
09/30	NO-W	1	0	0	0	0	0	0	0	0	0	0	0	0	0
10/07 at	Ind-L	1	0	1	0	1	0	0	0	0	0	0	0	0	0
10/14 at	Hou-V	V 1	0	1	0	1	0	0	0	0	0	0	0	0	0
10/21 at	StL-W	/ 1	0	1	1	0	1	0	0	0	0	0	0	0	0
10/28	Jax-W	1	0	1	0	1	0	0	0	0	0	0	0	0	0
11/04	Ari-W	1	0	4	0	4	0	0	0	0	0	0	0	0	0
11/18 at	Det-W	1	1	3	1	2	1	1	0	0	0	0	0	1	0
11/25 at	NYG-I	_ 1	1	11	6	5	1	6	0	0	0	0	1	0	0
12/02	Min-V	V 1	1	4	3	1	0	0	0	0	0	0	0	0	0

Date	Opp	GP	GS	Tot	So	As	Sk	Yd	Int	Yd	Lq	TD	PD	FF	FR
12/09	Det-W	1	1	5	0	5	0	0	0	0	Õ	0	0	0	0
12/16 at	Chi-W	1	0	4	2	2	0	0	0	0	0	0	0	0	0
12/23	Ten-W	1	1	1	1	0	1	3	0	0	0	0	0	0	0
12/30 at	Min-L	1	1	1	0	1	0	0	0	0	0	0	0	0	0
'12 TOT	ALS	16	6	39	14	25	4	10	0	0	0	0	1	1	0
01/05	Min-W	<i>l</i> 1 1	1	4	3	1		0	0	0	0	0	0	0	0
01/12 at	SF-L ²	1	0	3	2	1	0	0	0	0	0	0	0	0	0
PLAYO	FFS					2	0	0	0		0			0	0
		1	NFC	: Wi	ld C	Card	Pla	yoff	; 2N	FC	Div	isio	nal	Pla	yoff

MOSES' SINGLE-GAME

CAREER HIGHS

Total......11, at NYG (11/25/12)

. 1, four times

(last: vs. Ten., 12/23/12)



MATTHEW MULLIGAN

TIGHT END - MAINE

Fifth NFL Season First Packers Season

Ht: 6-4 Wt: 267 • Born: January 18, 1985 • NFL Games Played/Started: 50/20 • Acquired: FA-13

PRO HIGHLIGHTS:

- Signed by Green Bay as a free agent on April 9, 2013.
- For his career, has appeared in 50 games with 20 starts for the New York Jets and St. Louis Rams. During that time, he recorded 14 receptions for 144 yards (10.3 avg.) and one touchdown.
- ➤ In 2012, played in all 16 games for the Rams, catching eight passes for 84 yards (10.5) and his first career TD.
- Appeared in 34 games during his three seasons with the Jets (2009-11), highlighted by the 2011 campaign when he played in all 16 games (nine starts) and posted five receptions for 58 yards (11.6 avg.).
- ➤ Waived by the Tennessee Titans at the end of training camp in 2009 and was claimed by the Jets. Inactive for two weeks before being waived by the Jets and signed back to the practice squad. Spent nine games on the practice squad before being signed to the Jets' active roster on Dec. 2.
- ➤ Prior to that, spent time on the Titans' and Miami Dolphins' practice squads (2008) and went to training camp with the Dolphins (2008).
- ➤ Entered the NFL as a non-drafted free agent with the Dolphins in 2008.

2012 SEASON: Played in all 16 games for the Rams with nine starts...Posted career highs in receptions (eight), receiving yards (84) and touchdowns (one)...Added a blocked punt and a miscellaneous tackle...Vs. Washington (Sept. 16): Played the best game of his career, catching his first career TD, blocking a punt and matching his career high with two catches for 14 yards (7.0 avg.). Late in the third quarter, he shed a block and came right up the middle to block a Sav Rocca punt deep in Redskins' territory. Four plays later, he caught his first career TD, a 1-yard pass from QB Sam Bradford to give the Rams a fourth-quarter lead. The TD would prove to be the deciding score in the 31-28 win...At Miami (Oct. 14): Matched

AT A GLANCE ...

 Has played in 50 games (20 starts) in his four-year NFL career and recorded 14 receptions for 144 yards (10.3 avg.).



- Spent the 2012 season with the St. Louis Rams and appeared in all 16 games (nine starts), posting eight receptions for 84 yards (10.5 avg.) and one touchdown, all career highs.
- Blocked a Sav Rocca punt near the end of the third quarter in Week 2 vs. Washington and caught his first career TD pass four plays later. The TD gave St. Louis a fourth-quarter lead and its first win of the 2012 season.
- Appeared in 34 games (11 starts) during his three years with the N.Y. Jets (2009-11), totaling six receptions for 60 yards (10.0 avg.).
- Entered the league as a non-drafted free agent with the Miami Dolphins in 2008.
 - Did not play high school football but played one season at Husson College (Bangor, Maine) before transferring to the University of Maine

his career high with two receptions for 15 yards (7.5 avg.)... **Vs. New England (Oct. 28):** Posted a season-high 18 receiving yards on one reception.

2011 SEASON: Appeared in all 16 games for the first time in his career, making nine starts for the Jets...Caught five passes for 58 yards (11.6 avg.) and also saw time on special teams...Vs. Jacksonville (Sept. 18): Set a career high with two receptions for 8 yards (4.0 avg.) in win...Vs. Kansas City (Dec. 11): Returned a kickoff for a career-high 20 yards in win...At Miami (Jan. 1): Recorded a 41-yard catch, the longest reception of his career, on a trick play in the first quarter. On the play, WR Jeremy Kerley lined up in the backfield at QB. Kerley took the snap, faked an option to the left and rolled to his right, where he found Mulligan down the field on the right side. Mulligan caught the pass and raced down the sideline for the long gain.

LPD 20

THE USS GREEN BAY

The U.S. Navy on July 15, 2006, christened a 684-foot warship, and dubbed it the USS Green Bay at a shipyard in the New Orleans area.

Constructed in Avondale, La., at a shipyard owned by Northrop Grumman, it is the second Navy vessel to be called the Green Bay, following a small gunboat that patrolled the seas during the Vietnam era.

The newest Green Bay, used to carry troops for rapid deployment, launch and recovery, will become a significant part of the U.S. amphibious fleet.

Former Green Bay Packers quarterback Bart Starr appeared in a video that was played at the July 15, 2006, christening ceremony. And Nancy Croy, principal at Green Bay's Lombardi Middle School – named after Starr's legendary coach Vince Lombardi – traveled to attend the christening as part of the school's relationship with the Navy.

Members of the Packers' front office, including President and CEO Mark Murphy, toured the ship in November 2008 during the team's road trip to New Orleans for a game against the Saints.

Commissioned Jan. 24, 2009, it can carry 360 Navy sailors and as many as 800 Marines. The ship is assigned to the U.S. Pacific Fleet; its home home port is at the naval base in San Diego, Calif.

COMMUNITY

MULLIGAN

DRAFT & FREE AGENTS

2012 REVIEW

ECORDS & HISTORY

LAMBEAU

MISC.

2010 SEASON: Played in 13 games for the Jets and made one start...Did not record any offensive statistics but did return a kickoff 8 yards...Vs. Baltimore (Sept. 13): Started the season opener as part of a two-TE set, but did not record any statistics...Vs. Buffalo (Jan. 1): Returned a short kickoff 8 yards in the third quarter, the first kickoff return of his career.

2009 SEASON: Spent training camp with the Titans before being waived in the final roster reduction...Claimed off waivers the next day by the Jets but was inactive for the first two contests of the season...Waived by the Jets on Sept. 22 but signed to their practice squad the following day...Spent nine games on the practice squad before being signed by the Jets again, prior to the Week 15 game at Buffalo...Played in five games with one start, and appeared in all three Jets post-season games...Caught one pass for 2 yards...At Buffalo (Dec. 3): Made his NFL debut, with the Jets...At Tampa Bay (Dec. 13): Made his first NFL start and recorded his first NFL reception, a 2-yard grab near the end of the third quarter from QB Kellen Clemens...At Cincinnati (Jan. 9, AFC Wild Card): Made his NFL playoff debut, with the Jets.

2008 SEASON: Released by the Dolphins prior to the start of the regular season, but was signed to the team's practice squad the next day, where he spent the first eight games of the season...Released from the Dolphins' practice squad but was signed two weeks later to the Titans' practice squad, where he spent the final six games of the season...2008 Draft: Signed as a non-drafted free agent by Miami on May 2.

COLLEGE: Was a two-year starter and letterman for the Black Bears, finishing his career with 21 games played and 18 starts...Made 23 catches for 268 yards (11.7 avg.) and two TDs ... fin his career...Earned his degree in business...Senior season (2007): Started all 11 games, catching 13 passes for 157 yards (12.1 avg.) and two TDs... Totaled three receptions

for 39 yards (13.0 avg.) at FBS foe Connecticut (Sept. 8)... Hauled in three passes for 40 yards (13.3 avg.) and his first career TD vs. No. 3-ranked (FCS) Massachusetts (Sept. 22)... Recorded two receptions for 26 yards (13.0 avg.) and a TD in win vs. Rhode Island (Nov. 10)...Junior season (2006): Played in 10 games with seven starts at tight end for the Black Bears...Totaled 10 receptions for 111 yards (11.1 avg.), including seven for 94 yards (13.4 avg.) in the final three games of the season...Made two receptions for 44 yards, including a career-long catch of 28 yards vs. Northeastern (Nov. 4)...Recorded a season-high three receptions for 25 yards (8.3 avg.) at Massachusetts (Nov. 11)...Sophomore season (2005): Did not see any game action after transferring to Maine... Freshman season (2004): Played seven games at Husson College...Made 13 receptions for 300 yards (23.1 avg.) in his first season of competitive football... Basketball: Played one season at Husson College (2003-04) and averaged 6.1 points and 4.5 rebounds in 21 games played.

PERSONAL: Given name Matthew Ben Mulligan... Nicknamed "Mully"...Born in Bangor, Maine...Married, wife's name is Stephanie...The couple has an infant daughter, Clara...High school: Played four years of basketball, two years of soccer and one year of baseball, tennis and track and field at Penobscot Valley High School in Howland, Maine... Did not play football in high school as Penobscot Valley does not field a football team...Was an honorable mention allstate selection in both basketball and soccer... Community involvement: Was named the St. Louis Rams Community Player of the Week for the week of Dec. 4, 2012...Participated in Hometown Huddle, a day of service in which the Rams worked with seven United Way agencies... Has also shown kids how to work out and answered fitness questions as part of the NFL Play 60 program...Joined members of the Missouri Veterans Home St. Louis and visited with veterans residing in the home, signing holiday cards for soldiers overseas...

MATTHEW MULLIGAN'S PRO STATISTICS

Year	<u>Team</u>	GP	GS	No	Yds	Avg	Lg	TD
2009	N.Y. Jets	5	1	1	2	2.0	2	0
2010	N.Y. Jets	. 13	1	0	0	0.0	0	0
2011	N.Y. Jets	. 16	9	5	58	11.6	41	0
2012	St. Louis	. 16	9	8	84	10.5	18	1
NFL to	otals (four years)	50	20	14	144	10.3	41	1
	OFFS					EIVIN		
<u>Year</u>	<u>Team</u>	<u>GP</u>	GS	No	Yds	Avg	Lg	<u>TD</u>

0 0 0.0 0 0

0 0 0.0 0 0

0 0.0 0 0

MULLIGAN'S SINGLE-GAME CAREER HIGHS

receiving	
Receptions	2, three times
	(last: at Mia., 10/14/12)
Yards	41, at Mia. (1/1/12)
Long	41, at Mia. (1/1/12)
Touchdowns	1 vs Was (9/16/12)

Additional statistics: Kickoff returns — 1 for 8 yards in 2010, 1 for 20 yards in 2011; NFL total: 2 for 28 yards. Miscellaneous fumble recoveries — 1 in 2011. Miscellaneous tackles — 1 in 2012. Blocked Sav Rocca punt attempt, vs. Washington, 9/16/12.

RECEIVING

NFL debut: at Buffalo, 12/3/09

N.Y. Jets.

2010 N.Y. Jets......1

Postseason 4

First NFL start: at Tampa Bay, 12/13/09

First NFL reception: at Tampa Bay, 12/13/09 (2 yards, K.Clemens) First touchdown: vs. Washington, 9/16/12 (1 yard, S.Bradford)

CAREER TRANSACTIONS

- 2008 Signed by Miami Dolphins as a non-drafted free agent, May 2...Waived by Dolphins, Aug. 30...Signed by Dolphins to practice squad, Sept. 1...Released from Dolphins practice squad, Nov. 4...Signed by Tennessee Titans to practice squad, Nov. 19.
- 2009 Re-signed by Titans as a reserve/future free agent, Jan. 12...Waived by Titans, Sept. 5...Claimed off waivers by New York Jets, Sept. 6...Waived by Jets, Sept. 22...Signed by Jets to practice squad, Sept. 24...Signed by Jets from practice squad to active roster, Dec. 2.
- 2012 Did not receive qualifying offer from the Jets, March 13...Signed by St. Louis Rams as free-agent, March 26.
- 2013 Released by Rams, March 22...Signed by Green Bay Packers, April 9.

MULLIGAN

Helped raise money for the St. Louis Area Foodbank and the St. Louis Sports Commission as part of the Taste of the NFL in St. Louis event...Also attended the Jets' Taste of the NFL in New York City dedicated to fighting hunger in the New York metropolitan area...Attended the United Way Gridiron Gala

and visited the Goryeb Children's Hospital at Morristown (N.J.) Memorial...Hobbies/interests: Is an active sportsman and enjoys the outdoors...Lists hunting, fishing and snowmobiling as his favorite activities...Participates in several church functions...Residence: Lincoln, Maine.

MATTHEW MULLIGAN GAME-BY-GAME

20	09	. N	I.Y	′	JE.	ΓS

2009, N.Y. JE15											
Date Opp G	ìΡ	GS	No '	Yds	Avg	Lg	TD				
09/13 at Hou-W		(i	nac	tive)							
09/20 NE-W		(i	nac	tive)							
09/27 Ten-W		()	orac	tice	squa	d)					
10/04 at NO-L		()	orac	tice	squa	d)					
10/12 at Mia-L		()	orac	tice	squa	d)					
10/18 Buf-L		()	orac	tice	squa	d)					
10/25 at Oak-W		()	orac	tice	squa	d)					
11/01 Mia-L		<u>(</u>	orac	tice	squa	<u>d)</u>					
11/15 Jax-L		()	orac	tice	squa	d)					
11/22 at NE-L		()	orac	tice	squa	d)					
11/29 Car-W		()	orac	tice	squa	d)					
12/03 at Buf-W	1	0	0	0	0.0	0	0				
12/13 at TB-W	1	1	1	2	2.0	2	0				
12/20 Atl-L	1	0	0	0	0.0	0	0				
12/27 at Ind-W	1	0	0	0	0.0	0	0				
01/03 Cin-W	1	0	0	0	0.0	0	0				
'09 TOTALS	5	1	1	2	2.0	2	0				
01/09 at Cin-W	1	0	0	0	0.0	0	0				
01/17 at SD-W2	1	0	0	0	0.0	0	0				
01/24 at Ind-L3	1	0	0	0	0.0	0	0				
PLAYOFFS	3	0	0	0	0.0	0	0				
AFC Wild											
	PΙ	ayoff	; ³Al	FC C	hamp	oions	ship				

2010, N.Y. JETS

	•	,				_			
Date		Opp	GP	GS	No	Yds	Avg	Lg	TD
09/13		Bal-L	1	1	0	0	0.0	0	0
09/19		NE-W	1	0	0	0	0.0	0	0
09/26	at	Mia-W	/ 1	0	0	0	0.0	0	0
10/03	at	Buf-W	1 1	0	0	0	0.0	0	0
10/11		Min-V	/ 1	0	0	0	0.0	0	0
10/17	at	Den-V	V 1	0	0	0	0.0	0	0
10/31		GB-L	1	0	0	0	0.0	0	0
11/07	at	Det-W	1 1	0	0	0	0.0	0	0
11/14	at	Cle-W		(ina	ctive)			
11/21		Hou-V	V 1	0	0	0	0.0	0	0
11/25		Cin-W	1	0	0	0	0.0	0	0
12/06	at	NE-L		(ina	ctive)			
12/12		Mia-L		(ina	ctive)			
12/19	at	Pit-W	1	0	0	0	0.0	0	0
12/26	at	Chi-L	1	0	0	0	0.0	0	0
01/02		Buf-W	1 1	0	0	0	0.0	0	0
'10 T	OT	ALS	13	1	0	0	0.0	0	0
01/08	at	Ind-W	1	0	0	0	0.0	0	0
01/16	at	NE-W	2	(ina	ctive)			
01/23	at	Pit-I 3		- (ina	ctive)			

PLAYOFFS 1 0 0 0 0.0 0 0

'AFC Wild Card Playoff; 'AFC Divisional Playoff; 'AFC Championship

2011, N.Y. JETS

2011	, IW.		•	_	•			
Date	Opp	GP	GS	No	Yds	Avg	Lg	TD
09/11	Dal-W	1	1	0	0	0.0	0	0
09/18	Jax-W	1	0	2	8	4.0	6	0
09/25 at	Oak-L	1	0	0	0	0.0	0	0
10/02 at	Bal-L	1	0	0	0	0.0	0	0
10/09 at	NE-L	1	1	1	4	4.0	4	0
10/17	Mia-W	1	1	0	0	0.0	0	0
10/23	SD-W	1	1	0	0	0.0	0	0
11/06 at	Buf-W	1	1	0	0	0.0	0	0
11/13	NE-L	1	0	0	0	0.0	0	0
11/17 at	Den-L	1	0	0	0	0.0	0	0
11/27	Buf-W	1	0	0	0	0.0	0	0
12/04 at	Was-V	V 1	1	1	5	5.0	5	0
12/11	KC-W	1	0	0	0	0.0	0	0
12/18 at	Phi-L	1	1	0	0	0.0	0	0
12/24	NYG-L	. 1	1	0	0	0.0	0	0
01/01 at	Mia-L	1	1	1	41	41.0	41	0
'11 TO	TALS	16	9	5	58	11.6	41	0

2012, ST. LOUIS

20 I	_	, Э І		L	U	13			
Date		Opp	GP	GS	No	Yds	Avg	Lg	TD
09/09	at	Det-L	1	1	0	0	0.0	0	0
09/16		Was-\	N 1	0	2	14	7.0	13	1
09/23	at	Chi-L	1	0	1	12	12.0	12	0
09/30		Sea-W	/ 1	0	0	0	0.0	0	0
10/04		Ari-W	1	1	0	0	0.0	0	0
10/14	at	Mia-L	1	0	2	15	7.5	9	0
10/21		GB-L	1	0	0	0	0.0	0	0
10/28		NE-L	1	1	1	18	18.0	18	0
11/11	at	SF-T	1	1	0	0	0.0	0	0
11/18		NYJ-L	. 1	1	0	0	0.0	0	0
11/25	at	Ari-W	1	1	1	15	15.0	15	0
12/02		SF-W	1	0	0	0	0.0	0	0
12/09	at	Buf-W	1	1	0	0	0.0	0	0
12/16		Min-L	1	0	0	0	0.0	0	0
12/23	at	TB-W	1	1	0	0	0.0	0	0
12/30	at	Sea-L	1	1	1	10	10.0	10	0
'12 T	ОТ	ALS	16	9	8	84	10.5	18	1

AFTER TI	HE BYE, 19	90-20	12						
Season	After bye	Pct	Before bye	Overall	Season	After bye	Pct	Before bye	Overall
2011	8-1	.889	7-0	15-1	2000	6-3	.667	3-4	9-7
1997	8-1	.889	5-2	13-3	1992	7-4	.636	2-3	9-7
2007	8-2	.800	5-1	13-3	2006	7-4	.636	1-4	8-8
2001	8-2	.800	4-2	12-4	1994	6-4	.600	3-3	9-7
1996	7-2	.778	6-1	13-3	1993	8-6	.571	1-1	9-7
2003	7-2	.778	3-4	10-6	2010	4-3	.571	6-3	10-6
2009	9-3	.750	2-2	11-5	1999	6-7	.462	2-1	8-8
2004	6-2	.750	4-4	10-6	1990	4-6	.400	2-4	6-10
2012	5-2	.714	6-3	11-5	1991	3-7	.300	1-5	4-12
1998	7-3	.700	4-2	11-5	2005	3-8	.273	1-4	4-12
2002	6-3	.667	6-1	12-4	2008	2-7	.222	4-3	6-10
1995	8-4	.667	3-1	11-5					



NEAL DEFENSIVE END - PURDUE

Fourth NFL Season Fourth Packers Season

MIKE

Ht: 6-3 Wt: 285 • Born: June 26, 1987 • NFL Games Played/Started: 20/1 • Acquired: D2-10

PRO HIGHLIGHTS:

- ➤ Appeared in a career-high 11 games in 2012, finishing with 18 tackles (10 solo) and ranking second on the team behind LB Clay Matthews with a career-best 4½ sacks.
- ➤ Was limited to just nine games over the course of his first two seasons, missing all but two games of his rookie campaign in 2010 with abdominal/shoulder injuries and then suffering a knee sprain in training camp that sidelined him until midseason in 2011.
- In the small sample of playing time when healthy his rookie year, flashed potential by recording five tackles, a sack and a forced fumble.
- ➤ Injured his right shoulder in Week 5 and was eventually placed on injured reserve leading into Week 8 in 2010.
- > Made the transition to end after starting his last two seasons at Purdue at left defensive tackle.

2012 SEASON: Joined the team after serving a fourgame suspension for violating the NFL's performance-enhancing drug policy...Returned in Week 5 at Indianapolis, providing an immediate boost to the pass rush...Set career highs for games played (11), tackles (18), solo tackles (10) and sacks (4½), seeing the sack total rank second to Matthews (13) for the most on the club...Suffered a shoulder injury in Week 13 that forced him to be inactive the following week vs. Detroit (Dec. 9)...At Indianapolis (Oct. 5): Made his awaited 2012 debut in his home state after going through a week of practice and being activated the day before the game. Flashed the play-making ability that made him a promising prospect when healthy his rookie season, appearing on 32 plays and recording a sack and three QB hits during the game. The sack came on a stunt with Matthews in the second quarter, when he went around the outside and corralled QB Andrew Luck for a 9-vard loss, moving Indianapolis from Green Bay's 26-yard line back to the 35 where an ultimate 53-yard FG attempt was unsuccessful. Sack was the second of his career and first since Oct. 10, 2010, at Washington... Vs. Arizona (Nov. 4): Substituted on 24 defensive plays and finished with two solo tackles, including his second sack of the season. Sack came on a third down on the Cardinals' opening possession when he dropped QB John Skelton for a 10-vard loss... At Chicago (Dec. 16): Returned to the action after missing the previous week's game with a shoulder injury. Delivered an impactful performance as a pass rusher, appearing on 18 plays and finishing with three tackles (two solo) and a career-high 11/2 sacks. Tallied his first sack when he pursued QB Jay Cutler toward the front of the pocket and sacked him for a 5-yard loss. Later added the halfsack on the Bears' final drive when he teamed with DE Jerel Worthy to drop Cutler for a 9-yard loss... Vs. Minnesota (NFC Wild Card, Jan. 5): Played on 27 defensive snaps and had two assisted tackles. Was especially disruptive as a pass rusher, tallying three pressures and two QB hits of Joe Webb. One of his pressures came early in the second quarter when he pursued Webb to the opposite side of the field and wrapped him up for a sack, only to have the QB lob the ball away on his way to the ground, a play that was flagged for intentional grounding and forced a Minnesota punt.

AT A GLANCE ...

- Enjoyed the healthiest season of his young career in 2012, appearing in 11 games with one start and setting career highs in every statistical category, in
 - highs in every statistical category, including his 4½ sacks that ranked second on the club.
- Limited to just nine games as a pro due to injuries over the course of his first two seasons (2010-11).
- Earned honorable mention All-Big Ten honors as a senior for the Boilermakers.
- Highest-drafted player out of Purdue by the Packers since G/LB Tom Bettis in 1955 (fifth overall pick).
- Posted several team weightlifting records at Purdue, including a 510-pound bench press and a 615-pound squat.
- Father, Michael, played defensive tackle at Weber State from 1986-87, and went to training camp with the N.Y. Giants in 1988.

2011: Suffered a knee injury during a non-contact drill early in training camp that required surgery and kept him out of action for the first nine games of the regular season...Returned to the lineup for the Week 11 matchup with the Tampa Bay Buccaneers, and went on to play in final six games and the team's postseason contest, finishing with five tackles (three solo)...Vs. Tampa Bay (Nov. 20): Made his season debut, his first action since Week 5 of 2010. Played on defense, seeing time as a situational rusher on passing downs, but did not record any statistics...Vs. Chicago (Dec. 25): Appeared on 22 plays and had his most productive game of 2011, recording three tackles (two solo)...Vs. N.Y. Giants (NFC Divisional, Jan. 15): Made his postseason debut, appearing on 17 plays and posting one solo tackle.

2010: Due to injuries, played in just two games as a reserve end and nickel pass rusher, recording five tackles (two solo), a sack and a forced fumble...Missed the first three games with an abdominal injury, making his NFL debut in Week 4, and then the following week injured his right shoulder and was placed on injured reserve on Oct. 26... Vs. Detroit (Oct. 3): In first NFL action, played 26 snaps on defense and caused a turnover with a hit 3 yards in the backfield on Lions RB Jahvid Best, forcing a fumble that DT Ryan Pickett recovered. The turnover led to a TE Jermichael Finley TD reception that put the Packers ahead to stay, 14-7... At Washington (Oct. 10): After Pickett left with a sprained ankle on the first series, played 53 snaps and had five tackles (two solo), including a sack of QB Donovan McNabb for a 9-yard loss in the third quarter. Also was stout against the run, helping the defense hold the Redskins to just 51 rushing yards on 21 carries (2.4 avg.), with a long of 8...2010 Draft: Taken in the second round (No. 56 overall), the first Purdue player drafted by the Packers since RB Edwin Watson (seventh round, 1998) and the highest taken by Green Bay since G/LB Tom Bettis in 1955 (fifth overall pick). Also the highest-drafted defensive player from Purdue since OLB Anthony Spencer was selected 26th overall by Dallas in 2007

DRAFT & FREE AGENTS

COLLEGE: Played in 46 games with 23 starts as a fouryear letterman for the Boilermakers, with all of the starts coming in his final two seasons...Finished his career with 99 tackles (56 solo), including 26 tackles for loss, and 13 sacks...Played in a pair of all-star games, the East-West Shrine Game and the Senior Bowl, following his senior campaign...Posted several team weightlifting records, including a 510-pound bench press and a 615-pound squat...Graduated with a degree in health and fitness...Senior season (2009): Earned honorable mention All-Big Ten honors from the media... Was a team co-captain... Started all 12 games at LDT...Posted 35 tackles (20 solo) and ranked second on the team with 51/2 sacks...Finished third on the team with 111/2 tackles for loss, and added one forced fumble and two fumble recoveries...Helped limit No. 7 Buckeyes to just 66 rushing yards on 28 carries (2.4 avg.) in 26-18 upset win vs. Ohio State (Oct. 17)...Matched career high with two sacks at Michigan (Nov. 7)...Posted career-high six tackles (four solo) and game-high 21/2 tackles for loss in final college game at Indiana (Nov. 21)...Junior season (2008): Played in all 12 games with 11 starts, posting 33 tackles (18 solo)...Ranked second on the team with 51/2 sacks and third with 10 tackles for loss...Established career high with two sacks among five tackles (four solo) at Northwestern (Oct. 18)...Sophomore season (2007): Played in all 13 games and posted 22 tackles (10 solo)...Added two sacks and 3½ tackles for loss, along with one pass defensed...Posted the first sack of his career at Toledo (Sept. 1)...Registered season-high five tackles (two

solo), including 1½ for loss and a sack, in Motor City Bowl win vs. Central Michigan (Dec. 26)...Redshirt freshman season (2006): Appeared in nine games as a reserve...Posted nine tackles (eight solo), including one for a loss, and a pass breakup...Missed five games in the middle of the season due to a turf toe injury...Had a season-high three tackles (all solo) and a pass breakup in Champs Sports Bowl vs. Maryland (Dec. 29).

PERSONAL: Given name Michael Jamel Neal...Single... Born in Gary, Ind. ... Father, Michael, was a two-time allconference DT at Weber State (1986-87), where he played for longtime college head coach Mike Price...Father also went to training camp with the N.Y. Giants in 1988... High school: First-team all-state selection as a senior at Merrillville (Ind.) High...Posted 59 tackles, including 24 for loss and 12 sacks, along with 20 QB hurries, six passes defensed and a blocked kick that season...Ranked as No. 29 strongside DE in the nation and the No. 6 player in Indiana by Rivals.com...Registered 49 tackles, including 14 for loss and four sacks, with three pass breakups and a fumble recovery as a junior...Also played TE...Lettered twice in basketball...Community involvement: Participated in a Q&A session and threw footballs to guests at an event for the Green Bay Traffic Club... Hobbies/ interests: Enjoys going to church, watching movies and playing video games...Lists Joel Osteen as his favorite author and Men of Honor as his favorite movie...Likes to collect sneakers, particularly Air Jordans...Residence: Merrillville, Ind.

М	OST E	XPERIENCED F	PACKER	S PLAYERS IN	NFL	10	7	46	SEFERICE.
Ехр	Year	Player	Pos	In Green Bay	Ехр	Year	Player	Pos	In Green Bay
17	1983	Jan Stenerud	<u> </u>	1980-83	12	1932	Jug Earp	OL	1922-32
	2007	Brett Favre	OB	1992-2007		1945	Joe Laws	В	1934-45
16	1971	Bart Starr	QB	1956-71		1967	Don Chandler	K	1965-67
	2000	Raleigh McKenzie	G/C	1999-2000		1967	Max McGee	E	1954, 57-67
	2002	Hardy Nickerson	LB	2002		1969	Willie Davis	DE	1960-69
	2002	Frank Winters	C	1992-2002		1971	Willie Wood	S	1960-71
15	1972	Ray Nitschke	LB	1958-72		1976	Dave Osborn	RB	1976
	1989	Dave Brown	СВ	1988-89		1977	Bob Kowalkowski	G	1977
	1994	Steve McMichael	DT	1994		1984	Larry McCarren	C	1973-84
	1996	Jim McMahon	QB	1995-96		1989	John Anderson	LB	1978-89
	2003	Wesley Walls	TE	2003		1991	Mark Murphy	DB	1980-91
	2004	Bryan Barker	Р	2004		1996	Ken Ruettgers	Т	1985-96
	2012	Charles Woodson	CB	2006-12		1997	Steve Bono	QB	1997
14	1961	Emlen Tunnell	В	1959-61		1997	Mark Collins	СВ	1997
	1970	Forrest Gregg	T	1956-70		1997	Seth Joyner	LB	1997
	1971	Zeke Bratkowski	QB	1963-68, 71		2001	LeRoy Butler	CB/S	1990-2001
	1975	John Hadl	QB	1974-75		2004	Doug Pederson	QB	1996-98, 2001-04
	1993	Tunch Ilkin	T	1993		2006	William Henderson	FB	1995-2006
	1998	Reggie White	DE	1993-98		2007	Rob Davis	LS	1997-2007
	2009	Al Harris	CB	2003-09		2009	Ahman Green	RB	2000-06, 2009
	2012	Donald Driver	WR	1999-2012		2011	Chad Clifton	Т	2000-2011
	2012	Jeff Saturday	C	2012		2012	Ryan Pickett	DT	2006-Pres.
13	1945	Buckets Goldenbe	rg G/B	1933-45	SEA	SONS D	LAYED, PACKERS UN	IEORA	1
	1964	Dave Hanner	DT	1952-64			art (OB), Alabama		
	1969	Henry Jordan	DT	1959-69	10		rett (QB), Southern Mi		
	1971	Lou Michaels	DE	1971	15		e, Ray (LB), Illinois		
	1972	Carroll Dale	WR	1965-72			Forrest (T), Southern M		
	1985	Lynn Dickey	QB	1976-77, 79-85	17		Donald (WR), Alcorn St		
	1996	Sean Jones	DE	1994-96	12		perg, Buckets (G/B), W		
	1997	Eugene Robinson	S	1996-97	13		Dave (DT), Arkansas.		
	1998	Mike Prior	S	1993-98	12		on, John (LB), Michigar		
	2002	Eric Metcalf	RB/KR	2002	12		eRoy (CB/S), Florida S		
							son, William (FB), Nort		
							be (B), lowa		
							en, Larry (C), Illinois		
							Max (E), Tulane		
							Willie (S), Southern Cal		
							Chad (T), Tennessee.		
-						Cinton,	chac (1), remiessee.		

MIKE NEAL'S PRO STATISTICS

				—Т	ackle	s—			1	Inter	cepti	ons		F	umb	les
Year	Team C	GP (GS	Tot	Solo	<u>Asst</u>	Sk	Yds	No	Yds	Lg	TD	PD	FF	FR	Yds
2010	Green Bay	2	0	5	2	3	1	9	0	0	Ō	0	0	1	0	0
2011	Green Bay	7	0	5	3	2	0	0	0	0	0	0	0	0	0	0
2012	Green Bay	.11	1	18	10	8	41/2	35½	0	0	0	0	0	0	0	0
NFL to	tals (three years)	20	1	28	15	13	5 ½	441/2	0	0	0	0	0	1	0	0
PLAY	OFFS			—Т	ackle	s—				Inter	cepti	ons		F	umb	les
Year	Team C	<u> 3P</u>	GS	Tot	Solo	Asst	Sk	Yds	No	Yds	Lg	TD	PD	FF	FR	Yds
2011	Green Bay	1	0	1	1	0	0	0	0	0	Ō	0	0	0	0	0
2012	Green Bay	2	0	2	0	2	0	0	0	0	0	0	0	0	0	0
Dooto		2	^	2	4	2	^	0	•	^	•	^	0	^	^	0

On injured reserve for Packers' four games in 2010 playoffs

Additional statistics: Career sacks — Jay Cutler (1½), Jake Locker, Andrew Luck, John Skelton, Donovan McNabb.

NFL debut: vs. Detroit, 10/3/10 First NFL start: at Minnesota, 12/30/12 First sack: at Washington, 10/10/10 (D.McNabb)

NEAL'S SINGLE-GAME CAREER HIGHS

Tackles Total Solo	 5, at Was. (10/10/10) 2, six times ast: vs. Ten., 12/23/12)
Sacks	 1½, at Chi. (12/16/12)

CAREER TRANSACTIONS

Selected by Green Bay Packers in the second round (56th overall) of '10 NFL Draft, April 23...Signed first contract, July 26...Placed on injured reserve (shoulder), Oct. 26.

■ 2012 Placed on reserve/suspended by commissioner, Aug. 31...Activated from exempt/reserve-suspended, Oct. 6.

MIKE NEAL GAME-BY-GAME

2010, GREEN BAY

Date Opp GP GS To	ot So As Sk Yd Int Yd Lg TD PD FF FR
09/12 at Phi-W	(inactive — side)
09/19 Buf-W	(inactive — side/rib)
09/27 at Chi-L	(inactive — side/rib)
10/03 Det-W 1 0	0 0 0 0 0 0 0 0 0 1 0
10/10 at Was-L 1 0	5 2 3 1 9 0 0 0 0 0 0 0
10/17 Mia-L	(inactive — shoulder)
10/24 Min-W	(inactive — shoulder)
10/31 at NYJ-W	(injured reserve — shoulder)
11/07 Dal-W	(injured reserve — shoulder)
11/21 at Min-W	(injured reserve — shoulder)
11/28 at Atl-L	(injured reserve — shoulder)
12/05 SF-W	(injured reserve — shoulder)
12/12 at Det-L	(injured reserve — shoulder)
12/19 at NE-L	(injured reserve — shoulder)
12/26 NYG-W	(injured reserve — shoulder)
01/02 Chi-W	(injured reserve — shoulder)
'10 TOTALS 2 0	5 2 3 1 9 0 0 0 0 0 1 0
01/09 at Phi-W1	(injured reserve — shoulder)
01/15 at Atl-W2	(injured reserve — shoulder)
01/23 at Chi-W3	(injured reserve — shoulder)
02/06 Pit-W4	(injured reserve — shoulder)
PLAYOFFS	
AUTO U	THE COURSE OF TH

¹NFC Wild Card Playoff; ²NFC Divisional Playoff; ³NFC Championship; ⁴Super Bowl XLV, North Texas

2011, GREEN BAY

Date	Opp	GP GS	Tot So	As	Sk	<u>Il</u> bY	nt Yo	<u>l Lg</u>	TD I	ו סיי	FF F	FR
09/08	NO-W	1	((inac	tive	— kr	nee)					
09/18 at	Car-W	I	((inac	tive	— kr	nee)					
09/25 at	Chi-W	1	((inac	tive	— kr	nee)					
10/02	Den-V	V		inac	tive	— kr	nee)					
10/09 at	Atl-W		((inac	tive	— kr	nee)					
10/16	StL-W	/	((inac	tive	— kr	nee)					
10/23 at	Min-V	V	((inac	tive	— kr	nee)					
11/06 at	SD-W			inac	tive	— kr	nee)					

Date	Opp (GP G	S To	t So	As	Sk	Yd	Int	Yd	Lg	TD	PD	FF	FR
11/14	Min-W				(inac	ctive	_	kne	e)					
11/20	TB-W	1	0 (0 (0	0	0	0	0	0	0	0	0	0
11/24 at	Det-W	1	0 (0 (0	0	0	0	0	0	0	0	0	0
12/04 at	NYG-W	/ 1	0 (0 (0	0	0	0	0	0	0	0	0	0
12/11	0ak-W	1	0 (0 (0	0	0	0	0	0	0	0	0	0
12/18 at	KC-L	1	0 2	1	1	0	0	0	0	0	0	0	0	0
12/25	Chi-W	1	0 3	3 2	1	0	0	0	0	0	0	0	0	0
01/01	Det-W	1	0 (0 (0	0	0	0	0	0	0	0	0	0
'11 TOT	ALS	7	0 5	3	2	0	0	0	0	0	0	0	0	0
01/15	NYG-L	1	0 1	1	0	0	0	0	0	0	0	0	0	0
								¹N	FC	Div	isio	nal	Pla	voff

2012, GREEN BAY

Date Opp	GP (GS	Tot	So	As	Sk	Yd	Int	Υd	Lg	TD	PD	FF	FR
09/09 SF-L				(rese	erve	/susp	oen	ded))				
09/13 Chi-W	/			(rese	erve	/susp	oen	ded))				
09/24 at Sea-L				(rese	erve	/sus	oen	ded)				
09/30 NO-W	/			Ì	rese	erve	/sus	oen	ded)				
10/07 at Ind-L	1	0	1	1	0	1	9	0	0	0	0	0	0	0
10/14 at Hou-\	N 1	0	3	2	1	0	0	0	0	0	0	0	0	0
10/21 at StL-V	/ 1	0	1	1	0	0	0	0	0	0	0	0	0	0
10/28 Jax-V	/ 1	0	1	0	1	0	0	0	0	0	0	0	0	0
11/04 Ari-W	1	0	2	2	0	1	10	0	0	0	0	0	0	0
11/18 at Det-W	/ 1	0	1	0	1	0	0	0	0	0	0	0	0	0
11/25 at NYG-	L 1	0	0	0	0	0	0	0	0	0	0	0	0	0
12/02 Min-V	V 1	0	2	0	2	0	0	0	0	0	0	0	0	0
12/09 Det-V	/			(inac	tive	- 5	sho	ulde	r)				
12/16 at Chi-W	/ 1	0	3	2	1	1½	91/2	0	0	0	0	0	0	0
12/23 Ten-V	V 1	0	3	2	1	1	7	0	0	0	0	0	0	0
12/30 at Min-L	. 1	1	1	0	1	0	0	0	0	0	0	0	0	0
12 TOTALS	11	1	18	10	8	41/2	35½	0	0	0	0	0	0	0
01/05 Min-V	V: 1	0	2	0	2	0	0	0	0	0	0	0	0	0
01/12 at SF-L2	1	0	0	0	0	0	0	0	0	0	0	0	0	0
PLAYOFFS	2	0	2	0	2	0	0	0	0	0	0	0	0	0
	1/1	IFC	: Wi	ld C	ard	Pla	yoff;	2 N	FC I	Divi	sio	nal	Pla	off

Son

Ä



JORDY NELSON

WIDE RECEIVER - KANSAS STATE

Sixth NFL Season Sixth Packers Season

Ht: 6-3 Wt: 217 • Born: May 31, 1985 • NFL Games Played/Started: 73/25 • Acquired: D2a-08

PRO HIGHLIGHTS:

- ➤ Ranks No. 2 in the NFL with 22 TD catches since 2011, trailing only Patriots TE Rob Gronkowski (28) over that span.
- ➤ His 22 TD catches in 2011-12 were the most by a Packer over a two-year span since WR Antonio Freeman posted 26 TDs in 1997-98.
- ➤ Has an average of 17.2 yards per catch since 2011, No. 2 in the NFL over that span among players with 100 or more receptions behind only Buccaneers WR Vincent Jackson (18.9).
- ➤ Is tied for No. 2 among active NFL players with three career TD catches of 80-plus yards.
- > Ranks No. 2 in the NFL in TD catches at home since 2011 with 14, trailing only Gronkowski (16).
- Caught 49 passes for 745 yards (15.2 avg.) and seven TDs in 2012 despite missing four full games and most of two others due to a hamstring injury.
- ➤ Registered career bests in every category in 2011, catching 68 passes for 1,263 yards (18.6 avg.) and 15 TDs.
- ➤ Ranked No. 3 in the league with the 15 TD catches, and became only the third player in team annals to hit that mark, joining WRs Sterling Sharpe (18 in 1994) and Don Hutson (17 in 1942).
- ➤ His 18.6-yard receiving average ranked No. 2 in the league in 2011 among players with 50-plus catches and No. 5 in single-season franchise history.
- ➤ Has a 29.1-yard average on his 28 career TD receptions, good for No. 5 in the league among active players with 25 or more TD catches.
- ➤ Registered three TD catches of 80-plus yards from Week 16 of 2010 through Week 6 of 2011, becoming the first NFL player since the 1970 AFL-NFL merger to post three 80-yard TD grabs over an eight-game span in the regular season.
- > Posted two 80-yard TD catches in 2011, which tied the single-season franchise mark held by four other players.
- ➤ Became just the fourth receiver in Super Bowl history to register nine-plus receptions for at least 140 yards and a TD when he hauled in nine passes for 140 yards and a score vs. Pittsburgh in Super Bowl XLV.
- ➤ Tied WR Greg Jennings for the team lead with a leaguehigh 21 catches in the 2010 playoffs, which topped WRs Robert Brooks (1995) and Antonio Freeman (1997) for the franchise single-postseason mark. The tandem became the first WR teammate duo in NFL history to each post 20 receptions in the same postseason.
- ➤ Posted a kick return of 45-plus yards in each of his first three seasons in Green Bay (2008-10), becoming the first Green Bay player to do so since Corey Harris (1992-94).
- ➤ Has played in 73 of a possible 80 games during his career (81 of 88 including playoffs).
- Signed a contract extension with the club on Oct. 1, 2011.

2012 SEASON: Played in 12 regular-season games with a career-high 10 starts and caught 49 passes for 745 yards

AT A GLANCE ...

 Ranks No. 2 in the league with 22 TD catches since 2011, trailing only Patriots TE Rob Gronkowski (28) over that span.



- Has an average of 17.2 yards per catch since 2011, No. 2 in the NFL over that span among players with 100 or more receptions behind only Buccaneers WR Vincent Jackson (18.9).
- Posted career highs in every receiving category in 2011, catching 68 passes for 1,263 yards (18.6 avg.) and 15 TDs on his way to being named a Pro Bowl alternate.
- Is one of only three players in franchise history to catch 15 or more TDs in a season, joining WRs Sterling Sharpe (18 in 1994) and Don Hutson (17 in 1942).
- Led the team with nine receptions for 140 yards and a TD in the Super Bowl XLV win over Pittsburgh, becoming just the fourth NFL wide receiver ever to post nine catches for 140 yards and a score in a Super Bowl.
- Became the first NFL player since the 1970 AFL-NFL merger to post three 80-yard TD grabs over an eight-game span in the regular season (Week 16, 2010-Week 6, 2011).
- Consensus All-America selection at Kansas State and one of three finalists for the Biletnikoff Award in 2007.
- Went from being a walk-on safety as a freshman in 2003 to posting the most prolific single season in Kansas State history with 122 receptions for 1,606 yards in '07.

(15.2 avg.) and seven TDs...Of his 49 receptions, 36 went for first downs, a 73.5 percentage that ranked No. 1 on the team...Missed four full games and most of two others due to a hamstring injury...Appeared in both playoff games and posted eight receptions for 97 yards (12.1 avg.)... Vs. New Orleans (Sept. 30): Paced the team with eight catches for 93 yards (11.6 avg.) and a TD. With the Packers trailing 27-21 in the fourth quarter, he beat a jam from CB Patrick Robinson at the line, caught a slant from QB Aaron Rodgers and fought his way past Robinson and CB Corey White for an 11-yard TD that proved to be the winning score... At Houston (Oct. 14): Had a dominant performance in the prime-time matchup, matching his career highs with nine catches and three TDs, along with a game-high 121 receiving yards (13.4 avg.). It marked his second three-TD outing over a seven-game stretch (Week 17 in 2011 vs. Detroit) as he became the first NFL player to accomplish that feat since Redskins WR Santana Moss (2005-06) and the first Packer to do so since WR Sterling Sharpe (1994)... At St. Louis (Oct. 21): Led the team in receiving for the second straight week, finishing the game with eight grabs for a season-high 122 yards (15.3 avg.) and a TD. Beat CB Janoris Jenkins down the right sideline in the first quarter for a 52-yard gain on what was a defensiveoffsides free play... Vs. Jacksonville (Oct. 28): Sustained a hamstring injury during the practice week and was listed as a gameday inactive. It marked the first regular-season game he had missed since Week 9 of 2009 (knee) and snapped his consecutive-games-played streak (including playoffs) at 53... Vs. Arizona (Nov. 4): Returned to action but sustained an ankle injury catching a pass in the red zone on the offense's second drive of the game and did not return... At N.Y. Gi-

ants (Nov. 25): Had one of the team's lone highlights, beat-

ing CB Corey Webster on a stop-and-go double move down the right sideline for a 61-yard TD on the offense's fourth play from scrimmage. Finished with two catches for a team-high 71 yards (35.5 avg.)... Vs. Minnesota (Dec. 2): Started the game and appeared on 11 plays, but suffered a hamstring injury following a 10-yard catch in the first quarter and did not return. The injury would sideline him for the next three games (Weeks 14-16)... At Minnesota (Dec. 30): Returned to action and finished with three catches for 87 yards (29.0 avg.) and a TD. Raced past CB Marcus Sherels in the third quarter, caught the ball near midfield and ran the rest of the way before being pushed out of bounds at the Minnesota 8 for a seasonlong 73-yard grab. Later drew a pass-interference penalty on CB A.J. Jefferson on a play near the goal line late in the fourth quarter, setting up a first-and-goal from the 2. Made a backshoulder catch on the next play for the 2-yard TD that tied the game at 34 with 2:54 remaining... Vs. Minnesota (NFC Wild Card, Jan. 5): Finished with three catches for 51 yards (17.0 avg.). Posted receptions of 22 and 23 yards that set up a 3-yard TD run by FB John Kuhn just before halftime that gave the Packers a 17-3 edge at the break.

2011: Played in all 16 games for the second straight sea-

son with nine starts, while also playing in the team's playoff contest...Enjoyed a breakout season that saw him post career highs in receptions (68), receiving yards (1,263) and TD catches (15) on his way to being named a Pro Bowl alternate... His TD total ranked No. 3 in the NFL in 2011 and was also good for No. 3 in franchise history behind Sharpe (18 in 1994) and Hutson (17 in 1942)...The yardage output ranked No. 9 in the NFL...Finished No. 2 in the NFL (min. 50 catches) with an 18.6-yard receiving average, trailing only Giants WR Victor Cruz (18.7)...His 18.6-yard average was the best by a Packer since James Lofton's 22.0-yard average in 1984 and was good for No. 5 in franchise history (min. 50 receptions)...Averaged 33.8 yards per touchdown catch on the season, which was good for No. 5 in the NFL among players with at least seven TD grabs...Posted two TD receptions of at least 80 yards, which tied four other players for the single-season franchise mark... At Carolina (Sept. 18): Made his lone reception on the afternoon a memorable one, an 84-vard catch-and-run TD with just over two minutes remaining to extend Green Bay's lead to 30-16 in the 30-23 win... Vs. St. Louis (Oct. 16): Posted a career-long 93-yard catch-and-run for a TD in the second quarter, the fourth-longest catch in franchise history. The play made him the first NFL player since the 1970 merger to register three catches of at least 80 yards over an eight-game span in the regular season. Added an 11-yard catch to register his second career 100-yard game with two grabs for 104 yards (52.0 avg.)...At San Diego (Nov. 6): Led the team with five receptions for 105 yards (21.0 avg.) and a score, his second 100-yard outing in three games... Vs. Minnesota (Nov. 14):

the club with five catches for 63 yards (12.6 avg.). His yardage total helped him eclipse his previous career high of 582 yards in 2010... Vs. Tampa Bay (Nov. 20): Continued his torrid stretch with six catches for 123 yards (20.5 avg.) and two TDs. Became the first Packer to register multiple TD catches in back-to-back games since TE Tyrone Davis in 1998 and was the first WR to do so since Antonio Freeman in 1996... At N.Y. Giants (Dec. 4): Caught four passes for 94 yards (23.5 avg.) with his most meaningful play coming on the final drive of the game. With the contest tied at 35, ran a stop-and-go double move on CB Will Blackmon along the left sideline before hauling in a 27-yard pass at the New York 29 to help set up Mason Crosby's game-winning 31-yard FG as time expired... Vs. Chicago (Dec. 25): Recorded a team-high six grabs for 115 yards (19.2 avg.) and two TDs as he surpassed the 1,000-yard receiving plateau for the first time in his career... Vs. Detroit (Jan. 1): Capped off the finest season of his career in style, posting regular-season career highs with nine catches for 162 yards (18.0 avg.) and three TDs. Became just the second player in franchise history to register at least eight receptions/150 receiving vards/three receiving TDs in a game. joining WR Javon Walker (at Indianapolis, Sept. 26, 2004).

2010: Played in all 16 contests for the first time in his career with four starts...Posted 45 catches, good for fourth on the team, for 582 yards, which ranked third on the team... Recorded two TD catches for the third straight season... Led the team with a 22.5-yard average on 22 kickoff returns, with a long of 51... Was especially productive over the final 12 games with 39 receptions for 529 yards (13.6 avg.), including all six of his 25-yard catches... Tied Jennings for the team lead with a league-high 21 catches in the playoffs, which topped Brooks (17 in 1995) and Freeman (17 in 1997) for the franchise postseason mark...His 286 receiving yards in the playoffs ranked No. 3 in franchise postseason history behind only Freeman (308 in 1997) and Jennings (303 in 2010)... At Philadelphia (Sept. 12): Posted a 31.2-yard average on five kickoff returns, the best mark by a Packer with five-plus returns since WR Roell Preston's 32.0-yard average on eight returns vs. Minnesota (Oct. 5, 1998). Had returns of 51 and 40 yards in the second half, the first time in his career he had two 40-yard returns in the same game, and was awarded a game ball by the coaching staff... At N.Y. Jets (Oct. 31): Posted a season-high five catches for 55 yards (11.0 avg.). Made a clutch reception in the fourth quarter, hauling in a 14yard pass over the middle to convert a third down. The catch helped set up Mason Crosby's second FG, a 41-yarder that put Green Bay up 6-0 with just under four minutes left... At Atlanta (Nov. 28): Matched his season high for receptions with five for 61 yards (12.2 avg.), including a 10-yard bullet in the back of the end zone on fourth down from Rodgers with 56 seconds remaining that tied the game at 17-17... Vs. N.Y. Giants (Dec. 26): Caught four passes for a then-career-high

LEADING ON THE FIELD, AT THE CHECKOUT COUNTER

Posted the first multi-TD-catch game of his career and paced

Packers quarterback Aaron Rodgers continued to cement his place among the top quarterbacks in the league in 2012. He completed 371 of 552 passes (67.2 percent) for 4.295 yards and 39 TDs with just eight INTs for a 108.0 passer rating, the second consecutive season he has led the league in that category. Rodgers was also selected to the Pro Bowl for the second straight season and third time in four seasons.

Off the field, his popularity among the fan base was reflected by his finish as the runaway leader among jerseys sold in the Packers Pro Shop. The Pro Shop is housed in the Lambeau Field Atrium, and boasts worldwide distribution through www.packersproshop.com.

The following is a list of the top five sellers along with customized authentic and replica jerseys that fans can put their own name and numbers on.

Rank	<u>Player</u>	% of Total Sales
1	Aaron Rodgers	27.5
2	Clay Matthews	19.9
3	Customized Replicas	11.8
4	Donald Driver	10.0
5	Jordy Nelson	7.7
6	Randall Cobb	6.1

124 yards (31.0 avg.), highlighted by a season-long 80-yard reception for a TD in the first quarter. On the play, beat S Antrel Rolle down the middle of the field and streaked into the end zone...At Atlanta (NFC Divisional, Jan. 15): Started and posted eight receptions for 79 yards (9.9 avg.) and a TD. Four of the grabs came on third down to pick up first downs, including an 8-yard catch to the Atlanta 8 that converted a thirdand-3. Punctuated that drive with a 6-yard TD reception... Vs. Pittsburgh (Super Bowl XLV, Feb. 6): Led the team with a career-high nine receptions for 140 yards (15.6 avg.) and a TD. Became just the fourth receiver in Super Bowl history with nine-plus receptions for at least 140 yards and a TD, joining Washington's Ricky Sanders (XXII), San Francisco's Jerry Rice (Super Bowl XXIII and XXIX) and New England's Deion Branch (XXXVIII). The nine catches tied RB Edgar Bennett (at Dallas, Jan. 16, 1994) and Freeman (vs. Denver, Jan 25, 1998) for the most by a Packer in the postseason and tied the third-highest total by any NFL player in a Super Bowl. His vardage total was the most by an individual in any of the franchise's five Super Bowl appearances and was the fourth-highest single-game total in team postseason history. Scored his TD from 29 yards out on a third-and-1 on the offense's second drive of the game when he ran a go route along the right sideline against CB William Gay, jumping up to haul the ball in at the 3-yard line before falling into the end zone.

2009: Played in 13 games and posted 22 receptions for 320 yards (14.5 avg.) and two TDs...Also returned 25 kickoffs for a 25.4-yard average and 17 punts for a 5.3-yard average...His kickoff-return average ranked sixth in the NFC and 11th in the NFL...Inactive at Cleveland (Oct. 25), vs. Minnesota (Nov. 1) and at Tampa Bay (Nov. 8) with a knee injury sustained vs. Detroit (Oct. 18)...At Minnesota (Oct. 5): Caught three passes for 47 yards (15.7 avg.), including a short pass over the middle in the fourth quarter that he took 33 yards for a TD...Vs. Detroit (Oct. 18): Returned one kickoff for 29 yards, but sustained a sprained knee on his first punt return of the game, a muffed catch that he recovered at the Green Bay 22; the injury sidelined him for the remainder of the game and the next three contests... Vs. Dallas (Nov. 15): Returned from the knee injury and posted season-high four receptions for 32 yards (8.0 avg.)...At Pittsburgh (Dec. 20): Caught four passes for a season-high 71 yards (17.8 avg.)...At Arizona (Jan. 3): Posted the longest catch of his career to that point when he beat CB Michael Adams deep down the middle and made a leaping 51-yard grab at Arizona's 1-yard line; Rodgers took it in for a TD on a QB sneak on the next play. Returned three kickoffs for a 29.7-yard average, highlighted by a career-long 54-yard return late in the fourth quarter. Became first Packer since AFL-NFL merger in 1970 to post a 50-plusyard reception and a 50-plus-yard kickoff return in the same game...At Arizona (NFC Wild Card, Jan. 10): Caught an 11-yard TD pass late in the third quarter, making the grab at Arizona's 5 from a scrambling Rodgers and then beating CB Bryant McFadden to the end zone.

2008: Played in all 16 games with two starts, the only rookie on the roster to appear in every contest...Finished fourth on the team with 33 receptions for 366 yards (11.1 avg.) and two TDs...Also returned 11 kickoffs for 208 yards (18.9 avg.)... Was named the team's Rookie of the Year by the Packers Hall

of Fame...At Detroit (Sept. 14): Caught first NFL pass, a 29-yard TD reception from Rodgers in the second quarter... Vs. Dallas (Sept. 21): Established season high with four receptions for 42 yards (10.5 avg.), all of them coming in the second half. Would match reception total twice in the next three games... At Tennessee (Nov. 2): Started his first career game as the Packers opened up in three-WR set and had two catches for 34 yards (17.0 avg.). Posted 40-yard kickoff return in the second quarter...2008 Draft: Selected in the second round (36th overall), the third WR taken. The choice was obtained from the N.Y. Jets, along with a fourth-round selection (113th overall), in exchange for Green Bay's first-round pick (30th overall). Was only the third player from Kansas State ever selected by the Packers, and the highest selection since HB Veryl Switzer (fourth overall) in 1954. Became first top-40 selection from KSU in the draft since CB Terence Newman was selected fifth overall by the Dallas Cowboys in 2003.

COLLEGE: Went from being a walk-on safety as a freshman in 2003 to posting the most prolific single season in Kansas State history with 122 receptions for 1,606 yards in 2007 on his way to earning consensus All-America honors... Finished his career ranked No. 2 in school history with 206 receptions for 2,822 yards, trailing only Kevin Lockett, who caught 217 passes for 3,032 yards and went on to be selected in the second round by the Kansas City Chiefs in 1997... Became just the fifth player in school history to eclipse the 2,000-yard career receiving mark and tied Quincy Morgan's school record for 100-yard receiving games with 10...Showed his versatility by returning two of his six career punt returns for TDs, an 89-yarder and a 92-yarder, and threw two passes as a senior, both for TDs...Made the switch to WR in the spring of 2005, and made an immediate impact as he led the team in receptions, yards and receiving TDs as a sophomore...Majored in social science... Senior season (2007): A consensus All-American who was named to nine first-team All-America squads...Swept first-team All-Big 12 honors from The Associated Press, the league's coaches, Rivals.com, the Kansas City Star and the Waco Tribune-Herald...One of three finalists for the Biletnikoff Award, given annually to the top receiver in the nation...Also earned honorable mention recognition from the league's coaches as a punt/kick returner despite returning just five punts on the season...Started all 12 games and posted school single-season records with 122 receptions for 1,606 yards (13.2 avg.)...Registered a school-record eight 100-yard receiving games...Caught eight or more passes in 10 of 12 games and 10 or more passes six times...Ranked second in the Big 12 and nationally in receptions and yardage...Was one of just two receivers in the country to record 1,600 yards receiving, joining Texas Tech's Michael Crabtree...Returned five punts for 264 yards (52.8 avg.) and two TDs...Broke his own school single-game receiving yardage record set earlier in the season with 214 yards on 14 grabs (15.3 avg.) at Iowa State (Nov. 3)...Tied his own single-game record for receptions with 15 catches for 165 yards (11.0 avg.) and a TD at Fresno State (Nov. 24) in the final game of his career...Junior season (2006): Played in all 13 games with nine starts despite battling a knee injury all season...Still managed to lead the Wildcats in both receptions and receiving yards for the second straight year...Caught 39 passes for 547 yards (14.0 avg.) and a TD...Posted four or more receptions in seven games...

NFC CENTRAL CO	МР	osi.	TE ST	ANDI	NGS,	19	78-200	01	
	—Div	ision-	-8.		-Ov	erall-	_		—Central Titles—
<u>w</u>	<u>L</u>	I	Pct	W	L	I	Pct	No	<u>Years</u>
Minnesota99	80	1	.553	203	172	1	.541	7	1978, 1980, 1989, 1992, 1994, 1998, 2000
Chicago99	80	0	.553	200	176	0	.532	8	1984-88, 1990-91, 2001
Green Bay 100	76	2	.567	192	180	4	.516	3	1995-97
Detroit 81	100	0	.448	160	215	1	.427	2	1983, 1993
Tampa Bay 67	110	1	.379	146	229	1	.390	3	1979, 1981, 1999

Sophomore season (2005): Started all 11 games and earned second-team All-Big 12 honors from the *Kansas City Star...* Picked up honorable mention All-Big 12 recognition from the conference's coaches and *AP...* Selected as Kansas State's most improved offensive player...Led the Wildcats in receptions (45), receiving yards (669) and receiving TDs (eight)...Ranked tied for third in the Big 12 in TD catches, seventh in yards per game (60.8) and 11th in receptions per game (4.1), despite playing in an offense that attempted the league's fewest passes (318)...Became the only receiver in school history to catch a TD pass in each of the first seven games of a season...Redshirt freshman season (2004): Did not see any playing time as a safety.

PERSONAL: Given name Jordy Ray Nelson...Born in Manhattan, Kan. ...Married to Emily, who played basketball at Bethel College (Kan.): the couple has a 3-year-old son. Rov-

al...Wife runs mentoring program at Fort Howard Elementary School in Green Bay...He won a national AAU championship in the 400 meters as a 10-year-old...Parents, Alan and Kim, are lifelong farmers who opened Nelson's Landing, a sports bar/restaurant in Leonardville, Kan., in 2007 ... Growing up, his family had season tickets to Kansas State football...High school: Second-team all-state selection for all divisions as a senior at both QB and DB at Riley County (Kan.) High School... Earned first-team 3A all-state honors from the Topeka Capital-Journal at QB...Connected on 62 percent of his passes for 1,029 yards and eight TDs as a senior...Also rushed for 1,572 yards, averaging 9.8 yards per carry with 25 TDs...Named Flint Hills Player of the Year by the Manhattan Mercury...Was a two-time first-team All-Mid-East League selection...Played in the 2003 Kansas Shrine Bowl...Named first-team all-state as a senior in basketball for all divisions by the Topeka-Capital Journal...Set school career records for blocks (161), steals

JORDY NELSON'S PRO STATISTICS

			RECEIVING						RUSHING					
Year	Team GP	GS	No	Yds	Avg	Lg	TD	Att	Yds	Avg	Lg	TD		
2008	Green Bay16	2	33	366	11.1	29t	2	0	0.0	0	0	0		
2009	Green Bay	0	22	320	14.5	51	2	0	0.0	0	0	0		
2010	Green Bay 16	4	45	582	12.9	80t	2	0	0.0	0	0	0		
2011	Green Bay	9	68	1,263	18.6	93t	15	0	0.0	0	0	0		
2012	Green Bay	10	49	745	15.2	73	7	0	0.0	0	0	0		
NFL	totals (five years)73	25	217	3.276	15.1	93t	28	0	0.0	0	0	0		

		PUNT RETURNS										
Year	Team No	Yds	Avg	Lg	TD	No	FC	Yds	Avg	Lg	TD	
2008	Green Bay	208	18.9	45	0	0	0	0	0.0	Ō	0	
2009	Green Bay	635	25.4	54	0	17	6	90	5.3	14	0	
2010	Green Bay	496	22.5	51	0	0	0	0	0.0	0	0	
2011	Green Bay 0	0	0.0	0	0	0	1	0	0.0	0	0	
2012	Green Bay 0	0	0.0	0	0	0	0	0	0.0	0	0	
NFI t	otals (five years) 58	1 339	23 1	54	0	17	7	90	5.3	14	0	

PLAYOFFS		RECEIVING						RUSHING					
Year Team G	P GS	No	Yds	Avg	Lg	TD	Att	Yds	Avg	Lg	TD		
2009 Green Bay	.1 0	1	11	11.0	11t	1	0	0.0	0	0	0		
2010 Green Bay	.4 3	21	286	13.6	38	2	0	0.0	0	0	0		
2011 Green Bay	.1 0	3	39	13.0	17	0	0	0.0	0	0	0		
2012 Green Bay	.2 0	8	97	12.1	23	0	0	0.0	0	0	0		
Postseason	8 3	33	433	13.1	38	3	0	0.0	0	0	0		

PLAY	PLAYOFFS KI				KICKOFF RETURNS					PUNT RETURNS					
Year	<u>Team</u>	No	Yds	Avg	Lg	TD	No	FC	Yds	Avg	Lg	TD			
2009	Green Bay	4	79	19.8	28	0	0	0	0	0.0	Ō	0			
2010	Green Bay	1	19	19.0	19	0	0	0	0	0.0	0	0			
2011	Green Bay	0	0	0.0	0	0	0	0	0	0.0	0	0			
2012	Green Bay	0	0	0.0	0	0	0	0	0	0.0	0	0			
Posts	eason	5	98	19.6	28	0	0	0	0	0.0	0	0			

Additional statistics: Special teams tackles — 3 in 2011. Miscellaneous tackles — 3 in 2008, 1 in 2011, 1 in 2012; NFL total: 5. Recovered onside kick vs. Denver, 10/2/11. Miscellaneous fumble recoveries — 1 in 2010. Fumbles-Lost — 3-1 in 2009, 1-0 in '09 playoffs, 3-3 in 2010: NFL totals: 6-4.

NFL debut: vs. Minnesota, 9/8/08 First NFL start: at Tennessee, 11/2/08

First NFL reception/TD: at Detroit, 9/14/08 (29 yards,

A.Rodgers)

CAREER TRANSACTIONS

■ 2008 Selected by Green Bay Packers with first of three second-round selections (36th overall) of '08 NFL Draft, April 26...Signed first contract, July 27.

■ 2011 Signed contract extension, Oct. 1.

NELSON'S SINGLE-GAME CAREER HIGHS

Receiving	
Receptions*	9,
vs. Det. (1/1/12)	and at Hou. (10/14/12)
	. 162, vs. Det. (1/1/12)
Long	93t, vs. StL (10/16/11)
Touchdowns	
vs. Det. (1/1/12)	and at Hou. (10/14/12)

Kickoff Returns

Returns	/, vs. Det. ((10/3/10)
Yards	156, at Phi. (9/12/10)
Long	54, at Ari.	(1/3/10)

* Posted nine receptions in '10 playoffs vs. Pittsburgh, 2/6/11

(225) and assists (325)...Named Flint Hills Player of the Year in basketball by the Manhattan Mercury...Won 3A track titles in the 100, 200, 400 and long jump at the 2003 state meet... Set division records in the 100 meters (10.63) and 200 meters (21.64)... Community involvement: In 2009 and 2012, traveled the state as a member of the Packers' annual Tailgate Tour, making scheduled and surprise visits to various communities...Along with his wife, is involved with Young Life in Green Bay...Received the Nice Guy Award at the annual Doug Jirschele Sports Awards Banquet in Clintonville, Wis. ... Joined teammates in visiting a fifth-grade class at a local elementary school to congratulate students for raising \$2,000 for the Bay Area Humane Society...With his fellow Green Bay receivers, participated in a holiday bell-ringing contest against the Minnesota Vikings' defensive linemen to see which group could raise the most in donations...Signed autographs and interacted with kids at the City of Green Bay's annual Kids Day...

Participated in the Donald Driver Celebrity Softball Game, the Edgar Bennett Celebrity Bowl-A-Thon and the Greg Jennings Celebrity Golf Tournament...Appeared at Families of Children with Cancer holiday party and at events to benefit Family Services of Northeast Wisconsin and the Boys and Girls Clubs of the Fox Valley...Along with teammates S Nick Collins and LB Brad Jones, served as a model for the unveiling of the 2010 Packers throwback jersey at Fan Fest...Was honored on Feb. 17, 2011, when it was declared "Jordy Nelson Day" in Kansas by Governor Sam Brownback... Hobbies/interests: Enjoys working on the family farm and listening to country music... Also enjoys playing cards with teammates, and says he has learned 12-15 new games since joining the Packers...Residence: Green Bay.

JORDY NELSON GAME-BY-GAME

2008, G	RE	Εľ	N I	ЗΑ	Υ		
Date Opp	GP	GS	No	Yds	Avg	Lg	TD
09/08 Min-	-W 1	0	0	-	-	-	-
09/14 at Det-	W 1	0	1	29	29.0	29t	1
09/21 Dal-	L 1	0	4	42	10.5	14	0
09/28 at TB-I	_ 1	0	4	31	7.8	11	0
10/05 AtI-I	_ 1	0	1	14	14.0	14	0
10/12 at Sea-	-W 1	0	4	42	10.5	14	0
10/19 Ind-	W 1	0	2	19	9.5	11	0
11/02 at Ten-	L 1	1	2	34	17.0	24	0
11/09 at Min-	-L 1	1	2	17	8.5	9	0
11/16 Chi-	W 1	0	1	19	19.0	19	0
11/24 at NO-	L 1	0	3	21	7.0	8	0
11/30 Car-	L 1	0	2	28	14.0	23	0
12/07 Hou	-L 1	0	3	25	8.3	10	1
12/14 at Jax-	L 1	0	1	9	9.0	9	0
12/22 at Chi-	L 1	0	2	27	13.5	15	0
12/28 Det-	W 1	0	1	9	9.0	9	0

'08 TOTALS 16 2 33 366 11.1 29t 2

2009, GREEN BAY

2007, OKLEH DAT										
Date	Opp C	ìΡ	GS	No	Yds	Avg	Lg	TD		
09/13	Chi-W	1	0	0	0	0.0	0	0		
09/20	Cin-L	1	0	1	11	11.0	11	0		
09/27 at	StL-W	1	0	3	46	15.3	24	0		
10/05 at	Min-L	1	0	3	47	15.7	33t	1		
10/18	Det-W	1	0	0	0	0.0	0	0		
10/25 at	Cle-W		(inad	tive	e — I	knee)				
11/01	Min-L		ina(tive	e — I	knee)				
11/08 at	TB-L		ina(tive	e — I	knee)				
11/15	Dal-W	1	0	4	32	8.0	10	0		
11/22	SF-W	1	0	3	21	7.0	8	1		
11/26 at	Det-W	1	0	1	19	19.0	19	0		
12/07	Bal-W	1	0	1	5	5.0	5	0		
12/13 at	Chi-W	1	0	0	0	0.0	0	0		
12/20 at	Pit-L	1	0	4	71	17.8	27	0		
12/27	Sea-W	1	0	1	17	17.0	17	0		
01/03 at	Ari-W	1	0	1	51	51.0	51	0		
'09 TOT	TALS 1	13	0	22	320	14.5	51	2		
01/10 at	Ari-L	1	0	1	11	11.0	11t	1		
			1	NFC	Wile	d Car	d Pla			

2010, OKLEN DAT										
Date	Opp 0	ìΡ	GS	No	Yds	Avg	Lg	TD		
09/12 at	Phi-W	1	0	1	7	7.0	7	0		
09/19	Buf-W	1	0	2	26	13.0	15	0		
09/27 at	Chi-L	1	0	3	20	6.7	8	0		
10/03	Det-W	1	0	0	0	0.0	0	0		
10/10 at	Was-L	1	0	3	42	14.0	25	0		
10/17	Mia-L	1	1	4	64	16.0	24	0		
10/24	Min-W	1	0	4	25	6.3	8	0		
10/31 at	NYJ-W	1	0	5	55	11.0	19	0		
11/07	Dal-W	1	1	4	42	10.5	27	0		
11/21 at	Min-W	1	0	3	20	6.7	8	0		
11/28 at	AtI-L	1	0	5	61	12.2	28	1		
12/05	SF-W	1	1	2	15	7.5	9	0		
12/12 at	Det-L	1	0	2	26	13.0	18	0		
12/19 at	NE-L	1	1	1	16	16.0	16	0		
12/26	NYG-W	1	0	4	124	31.0	80t	1		
01/02	Chi-W	1	0	2	39	19.5	25	0		
'10 TOT	TALS '	16	4	45	582	12.9	80t	2		
01/09 at	Phi-W1	1	0	0	0	0.0	0	0		
01/15 at	AtI-W ²	1	1	8	79	9.9	14	1		
01/23 at	Chi-W3	1	1	4	67	16.8	22	0		
02/06	Pit-W⁴	1	1	9	140	15.6	38	1		
PLAYO	FFS	4	3	21	286	13.6	38	2		

2010, GREEN BAY

NFC Wild Card Playoff: NFC Divisional Playoff; NFC Championship; Super Bowl XLV, North Texas

2012, GREEN BAY

Date	Opp (ìΡ	GS	No	Yds	Avg	Lg	TD	
09/09	SF-L	1	1	5	64	12.8	28	0	
09/13	Chi-W	1	1	6	84	14.0	26	0	
09/24 at	Sea-L	1	1	2	19	9.5	13	0	
09/30	NO-W	1	0	8	93	11.6	18	1	
10/07 at	Ind-L	1	0	2	29	14.5	19	0	
10/14 at	Hou-W	1	1	9	121	13.4	41t	3	
10/21 at	StL-W	1	1	8	122	15.3	52	1	
10/28	Jax-W			ctive	-	hamst	ring)	
11/04	Ari-W	1	1	0	0	0.0	0	0	
11/18 at	Det-W		1	3	45	15.0	19	0	
11/25 at	NYG-L	1	1	2	71	35.5	61t	1	
12/02	Min-W	1	1	1	10	10.0	10	0	
12/09	Det-W	-	(inac	tive	-	hamst	ring)	
12/16 at	Chi-W	-	(inac	tive	-	hamst	ring)	
12/23	Ten-W	-	(inac	tive	-	hamst	ring)	
12/30 at	Min-L	1	1	3	87	29.0	73	1	
'12 TO	TALS	12	10	49	745	15.2	73	7	
01/05	Min-W	1	0	3	51	17.0	23	0	
01/12 at	SF-L ²	1	0	5	46	9.2	12	0	
PLAYO	FFS	2	0	8	97	12.1	23	0	
NFC Wild Card Playoff; NFC Divisional Playoff									

2011 CDEEN BAV

20 I	ı, G	K L		A 1	DA			
Date	Opp	GP	GS	No	Yds	Avg	Lg	TD
09/08	NO-V	V 1	1	6	77	12.8	36	1
09/18	at Car-V	V 1	0	1	84	84.0	84t	1
09/25	at Chi-V	V 1	0	3	40	13.3	18	0
10/02	Den-	W 1	1	5	91	18.2	50t	1
10/09	at Atl-W	/ 1	0	3	17	5.7	9	0
10/16	StL-V	V 1	1	2	104	52.0	93t	1
10/23	at Min-	N 1	0	4	52	13.0	16	0
11/06	at SD-V	/ 1	0	5	105	21.0	64	1
11/14	Min-	N 1	1	5	63	12.6	23	2
11/20	TB-W	/ 1	0	6	123	20.5	40t	2
11/24	at Det-V	V 1	1	4	26	6.5	15	0
12/04	at NYG-	W 1	0	4	94	23.5	33	0
12/11	Oak-	N 1	1	3	81	27.0	37t	1
12/18	at KC-L	- 1	1	2	29	14.5	22	0
12/25	Chi-V	V 1	1	6	115	19.2	55t	
01/01	Det-V	V 1	1	9	162	18.0	58t	3
'11 TO	OTALS	16	9	68	1263	18.6	93t	15
01/15	NYG-	Ŀ1	0	3	39	13.0	17	0

NFC Divisional Playoff

MARSHALL NEWHOUSE

TACKLE - TEXAS CHRISTIAN

Fourth NFL Season
Fourth Packers Season

PRO HIGHLIGHTS:

- ➤ Has played in all 32 regular-season games with 29 starts over the past two seasons, opening 26 at LT and three at RT.
- > Started every game at left tackle in 2012, one of only two offensive linemen (Josh Sitton) to open all 16 contests last season.
- > Joined Sitton as the only players on the team to play every offensive snap in 2012.
- ➤ In his first two seasons as a starter (2011-12), helped the Packers rank No. 3 in the NFL in scoring (31.0 ppg) and No. 4 in total offense (382.3 yards per game) over that span.
- ➤ In two seasons as a starter, has been flagged for holding just two times (both in 2012).
- Seeing his first action as a pro, he played in all 16 contests with 13 starts in 2011, opening 10 games at LT and three at RT with veteran Chad Clifton and second-year man Bryan Bulaga missing time due to injuries.
- His 13 starts in 2011 were the most by a Packers offensive tackle.
- ➤ Part of a prolific offense in '11 that set franchise records for points (560), total net yards (6,482), total net passing yards (4,924) and fewest giveaways (14).
- ➤ Was listed as a gameday inactive for the first 14 contests of his rookie season in 2010 before being placed on season-ending injured reserve due to a back injury sustained in practice.
- ➤ Was selected by the Packers with the final pick of the fifth round (No. 169 overall), a compensatory choice awarded to the team for the loss of DT Colin Cole.

2012 SEASON: Started all 16 regular-season contests and both playoff games at LT...Was one of only two offensive linemen (Sitton) to open all 16 games in the regular season and also joined Sitton as the only players on the team to play every offensive snap...Helped the offense rank No. 5 in the league in scoring (27.1) and No. 2 in fewest giveaways (16), which also was tied for the second-fewest turnovers in a season in franchise history...Helped protect QB Aaron Rodgers as he led the league in passer rating (108.0), TD percentage (7.1) and TD/ INT ratio (4.88) and finished No. 2 in passing TDs (39) and No. 3 in completion percentage (67.2)... Vs. San Francisco (Sept. 9): Opened the season as a starter for the first time in his career and had a strong outing against the formidable LB/ DE tandem of Aldon Smith and Justin Smith. Helped limit the duo to four tackles and a sack (that came on a rollout outside of the pocket). Part of a line that allowed Rodgers time to complete 30 of 44 passes for 303 yards and two TDs...Vs. New Orleans (Sept. 30): Helped the offense register 421 yards and a season-high 30 first downs. Part of a line that did not allow a sack and helped Rodgers connect on 31 of 41 passes for 319 yards and four TDs...At Houston (Oct. 14): Member of a line that turned in an outstanding all-around performance in the 42-24 win against what was the NFL's No. 3-ranked defense entering the game. Helped the offense produce 427 yards, including 338 passing yards and a franchise-record-tying six TD passes from Rodgers...At St. Louis (Oct. 21): Spent much of the game matched up with emerging DE Robert Quinn, limiting him to just one tackle (a 4-yard sack) and protecting Rodgers as he threw

AT A GLANCE ...

Ht: 6-4 Wt: 319 • Born: September 29, 1988 • NFL Games Played/Started: 32/29 • Acquired: D5b-10

- Started every game at left tackle in 2012, one of only two offensive linemen (Josh Sitton) to open all 16 contests last season.
- 2, h
- In his first two seasons as a starter (2011-12), helped the Packers rank No. 3 in the NFL in scoring (31.0 ppg) and No. 4 in total offense (382.3 yards per game) over that span.
- Played in all 16 games with 13 starts in 2011, opening 10 contests at LT and three at RT. His 13 starts were the most by a Green Bay offensive tackle.
- Gameday inactive (healthy scratch) for the first 14 contests of his rookie campaign before sustaining a back injury in Dec. 22 practice. Was placed on injured reserve on Dec. 31, 2010.
- A three-year starter at left tackle for the Horned Frogs, he earned first-team All-Mountain West honors as a senior.
- As a senior, was a member of a TCU squad that posted the school's first undefeated regular season (12-0) in 71 years as well as its first-ever BCS bowl game appearance.
- His cousin, Robert Newhouse, played fullback for the Dallas Cowboys for 12 seasons (1972-83) and ranks fifth on the franchise's all-time rushing list.

for 342 yards and three TDs with no INTs on 30-of-37 passing... Vs. Minnesota (Dec. 2): Faced the task of squaring off with Pro Bowl DE Jared Allen and held him mostly in check as the offense racked up 435 total yards and 152 rushing yards on 36 carries (4.2 avg.)... Vs. Tennessee (Dec. 23): Helped block for a unit that produced a season-high 460 yards and 55 points, the most points recorded by the Packers since they posted the same number in a 55-14 win vs. Tampa Bay on Oct. 2, 1983. Part of a line that allowed just one sack as Rodgers connected on 27 of 38 passes for 342 yards and three TDs. Also helped clear the way for a ground game that recorded its fifth consecutive 100-yard outing as well as a season-high four rushing TDs...At Minnesota (Dec. 30): Was again matched up with Allen and limited him to just one tackle, a sack that was not charged to him. Part of a line that paved the way for 405 total yards and 34 points, the highest point total by Green Bay at Minnesota since 2004...At San Francisco (NFC Divisional, Jan. 12): Helped control the talented Smith tandem as neither player registered a sack and the line as a whole surrendered just one in the game.

2011: Expected to provide depth at tackle in his second season, he appeared in all 16 games with 13 starts, opening 10 at LT and three at RT...Also played in team's playoff contest...Was pressed into starting duty with injuries to Clifton and Bulaga... His 13 starts were the most by a Green Bay offensive tackle on the season...Helped the offense set franchise records for points (560), also the second most in NFL history, total net yards (6,482), total net passing yards (4,924) and fewest giveaways (14)...Blocked for Rodgers as he was named the NFL Most Valuable Player by The Associated Press after setting an NFL single-season record for passer rating (122.5) and team marks for touchdown passes (45), passing yards (4,643), yards per attempt (9.25), completion percentage (68.3) and 300-yard games (eight)... Vs. New Orleans (Sept. 8): Made his pro debut, seeing action on special teams as part of the placement-protection units...At Chicago (Sept. 25): Came on in relief of an injured Bulaga (knee) at RT just eight minutes into the game and

played there the remainder of the contest. Helped the line allow just two sacks on what was a 392-yard day for the offense... Vs. Denver (Oct. 2): Made his first career start, opening at RT in place of Bulaga. Blocked for Rodgers as he threw for a regularseason career-high 408 yards and four TDs and the offense racked up 507 yards. Was matched up with AP Defensive Rookie of the Year Von Miller for much of the day... At Atlanta (Oct. 9): Started for the second straight week at RT, but made the difficult in-game switch to LT on the second possession when Clifton sustained a significant hamstring injury. Rookie Derek Sherrod came in at RT, and with the Packers trailing 14-0 at the time, the two young players helped Rodgers throw for 396 yards, the fourth-highest single-game passing output on the road in franchise history, in the 25-14 win... Vs. St. Louis (Oct. 16): Made his first career start at LT in place of Clifton, blocking for Rodgers' 316-yard, three-TD effort... At Minnesota (Oct. 23): Started at LT and was matched up with NFL sack leader Allen for much of the game. Had an up-and-down outing, but was not flagged for any penalties and helped the offense rack up 421 yards...Vs. Minnesota (Nov. 14): Helped the offense post 38 points and provided time for Rodgers to complete 23 of 30 passes for 250 yards and four TDs. It marked his third straight 140-plus rating game as Rodgers joined Kurt Warner (1999) as the only QBs in NFL history to accomplish that feat... At Detroit (Nov. 24): Had one of his finest performances of the season at LT, limiting veteran DE Kyle Vanden Bosch to just four tackles and no sacks as Rodgers threw for 307 yards and two TDs on the way to his NFL-record 11th straight 110-plus passer rating game...Vs. Chicago (Dec. 25): Acquitted himself well at LT despite being matched against Pro Bowl DE Julius Peppers, who was not credited with a tackle. Part of a line that didn't allow Rodgers to be sacked for the only time all season... Vs. Detroit (Jan. 1): Started at RT with Clifton returning to the lineup, but moved back to LT in the second quarter with Clifton on a snap count. Helped protect QB Matt Flynn on his way to setting franchise records for passing yards (480) and TDs (six) as the offense recorded a season-high 550 yards in the 45-41 win... Vs. N.Y. Giants (NFC Divisional, Jan. 15): Did not start, but made his playoff debut in a rotation with Clifton at LT early on before permanently replacing him in the third quarter.

2010: Was inactive as a healthy scratch for the first 14 games before sustaining a back injury in practice on Dec. 22...Inactive vs. N.Y. Giants (Dec. 26) before being placed on injured reserve on Dec. 31...Appeared in all four preseason games, seeing action at both tackle and guard...2010 Draft: Was selected by the Packers with the final pick of the fifth round (No. 169 overall) with a compensatory choice awarded to the team for the loss of Cole. Was the first offensive lineman to be drafted by Green Bay out of TCU since T Charles Wrenn (14th round) in 1953.

COLLEGE: Played in all 52 games during his college career, starting every game but one at left tackle in his final three seasons for the Horned Frogs...Appeared in a bowl game each of his four seasons at TCU...As a senior, was a member of a TCU team that posted the school's first undefeated regular season in

71 years as well as its first-ever BCS bowl bid, an appearance in the Fiesta Bowl vs. Boise State...Played in the East-West Shrine Game following his senior season, where he appeared at multiple spots along the offensive line in practices and during the game...Earned his degree in advertising and public relations, with a minor in art...Senior season (2009): Played in all 13 games with 12 starts at LT and earned first-team All-MWC honors...Named a third-team All-American by Rivals.com and was an honorable mention All-America selection by SI.com... Appeared on the Rotary Lombardi Award Watch List...Member of a TCU team that finished 12-0 in the regular season, the first undefeated regular season for the school in 71 years... The Horned Frogs' lone defeat came to Boise State in the Fiesta Bowl, the first BCS bowl appearance in school history...Part of a TCU offense that ranked in the top 10 nationally in scoring (38.3 points per game), total offense (456.7 yards per game), and rushing (239.5 yards per game)...Also part of a line that helped the Horned Frogs rank sixth nationally in allowing only 12 sacks (0.92 per game)...Junior season (2008): Started all 13 contests at LT for the second straight season... Earned second-team All-MWC honors...Helped Horned Frogs average 220.2 yards per game on the ground, good for No. 11 in the country, and score 39 rushing TDs, which was tied for No. 5 in the nation... Sophomore season (2007): Started all 13 games at LT and earned honorable mention All-MWC honors... Led the team in knockdown blocks and overall blocking grade... Freshman season (2006): Played in all 13 games as the only true freshman to appear on offense.

PERSONAL: Given name Marshall Edward Newhouse... Born in Dallas, Texas...Single...Father, John, played RB at the University of Houston and was a part of three Cotton Bowl teams (1977, 1979-80)...Cousin, Robert Newhouse, played FB for 12 seasons with the Dallas Cowboys (1972-83) and ranks fifth on the franchise's all-time rushing list ... Cousin, WR Reggie Newhouse, played at Baylor and was with the Arizona Cardinals for two seasons (2004-05)...Cousin, FB Rod Newhouse, played at Rice...High school: Earned first-team all-district 10-5A honors as a senior at Lake Highlands High in Dallas...Received Offensive Line MVP honors as a senior while also earning Most Outstanding Offensive Blocker award... A two-vear letterman in football, also lettered in track and field, weightlifting and wrestling...Was the 2006 UIL Texas state shot put champion...Competed in powerlifting and earned a third-place finish in the 2005 state championship...Community involvement: Played video games with troops overseas in 2011 and 2012 as part of the "Pro vs. GI Joe" program...Participated in the Green Bay Packers Golf Invitational in Kohler, Wis. ... Went on a week-long mission trip to Haiti in May 2011 through Mission of Hope... Volunteered with FrogHouse, a Habitat for Humanity project, at TCU...Hobbies/interests: Enjoys reading, fishing, playing video games, watching movies and drawing...His favorite TV shows are Family Guy, Seinfeld and House...Lists James Patterson as his favorite author and Talib Kweli as his favorite musical artist...Residence: Fort Worth, Texas.

Marshall Newhouse's Pro Games Played/Started

Year	<u>Team</u>	GP	GS
2010	Green Bay	0	0
2011	Green Bay	. 16	13
2012	Green Bay	. 16	16
NFL to	tals	.32	29
Postse	ason	3	2
On injur	Green Bay		in 2010

playoffs

NFL debut: vs. New Orleans, 9/8/11 First NFL start: vs. Denver, 10/2/11

CAREER TRANSACTIONS

2010 Selected by Green Bay Packers with second of two fifth-round selections (169th overall) of '10 NFL Draft, April 24...Signed first contract, June 23.



NICK PERRY

LINEBACKER - SOUTHERN CALIFORNIA

Second NFL Season Second Packers Season

Ht: 6-3 Wt: 265 • Born: April 12, 1990 • NFL Games Played/Started: 6/5 • Acquired: D1-12

PRO HIGHLIGHTS:

- ➤ Top draft choice that made the difficult transition from playing defensive end in college to stand-up outside linebacker at the pro level. Opened five of the first six contests of his rookie season in 2012, collecting 29 tackles (18 solo) and two sacks from the LOLB position.
- A true power player who showed little difficulty physically adjusting to the NFL before suffering a knee injury in Week 6 at Houston (Oct. 14), and later having surgery on a lingering wrist ailment that ultimately ended his season. Placed on injured reserve, Nov. 7.
- ➤ Drafted by the Packers with the No. 28 overall selection in the first round. Was the first defensive player from Southern California to be selected in the first round of the NFL Draft since the Packers picked Clay Matthews with the No. 26 overall selection in 2009.

2012 SEASON: Was plugged in at LOLB in the team's rookie minicamp following the draft and remained there all the way into the regular season... Undertook the difficult task of transitioning from playing down as a 4-3 defensive end in college to a stand-up OLB in the Packers' 3-4 front...His ability to anchor and set the edge against the run allowed the coaching staff to move LB Clay Matthews back to the ROLB spot, where he again delivered elite production as a pass rusher...Started five of the first six games at LOLB and made 29 tackles (18 solo) and two sacks...Despite starting all but one game in which he played, was typically rotated with veteran LB Erik Walden...Suffered a wrist injury early in the season and attempted to play through it with a soft cast... Was later sidelined by a knee injury in the team's Week 6 contest at Houston, after which he received a second opinion on his wrist and underwent season-ending surgery... Was placed on injured reserve, Nov. 7... Vs. San Francisco (Sept. 9): Made his NFL debut as the starter at LOLB, and finished tied for second on the defense with a season-high nine tackles (seven solo)...At Seattle (Sept. 24): Started at LOLB and tallied eight tackles (two solo) and his first career sack. Sack

AT A GLANCE ...

■ The franchise's top draft choice in 2012, he held the starting role at the LOLB position opposite LB Clay Matthews before succumbing to a wrist injury that ended his rookie season in Week 6.



- Earned first-team All-Pacific-12 recognition as a junior at USC in 2011, registering a team-high and career-best 9½ sacks. His sack total led the Pac-12 and was tied for No. 14 nationally.
- Was one of six finalists for the Hendricks Award, which is given to the nation's top defensive end, and was named second-team All-American by CBSSports.com.
- Led the team with eight sacks as a redshirt freshman in 2009 on his way to earning Pac-10 All-Freshman Team honors from multiple publications.
- Was a first-team All-USA selection by USA Today and a Parade All-American at Martin Luther King High in Detroit.
- As a senior at King, posted a state-record 36 sacks as he helped lead the team to a 14-0 record and a state championship. Attended Detroit's Mackenzie High for his first three seasons before the school closed.
- Became the fifth first-round pick out of the University of Southern California in team history, joining Al Carmichael (1953), Ken Reuttgers (1985), John Michels (1996) and Matthews (2009).

came in the third quarter when he chased down QB Russell Wilson for a 19-yard loss, forcing a third-and-32 on a drive that ultimately ended with a punt...At Indianapolis (Oct. 5): Did not start, but saw his snaps split almost evenly with Walden and finished with seven tackles (four solo) and a sack. The sack was bittersweet as he came free off the left side and delivered a jarring hit to QB Andrew Luck, knocking the ball loose on what was nitially an 8-yard loss. The play was flagged as officials ruled that he led with the crown of his helmet on the hit and a 15-yard unneccessary roughness penalty was enforced, nullifying the fumble and lost yardage...At Houston (Oct. 14): Started and appeared on 10 plays, making a solo tackle. Suffered a knee injury early in the second quarter and did not return.

Date	Орр	Rookie Starter	Pos	Result	Date		Орр	Rookie Starter	Pos	Result
09/09/12	SF	Nick Perry	LB	L, 30-22	09/13/87		LARm	Johnny Holland	LB	L, 20-0
09/12/10 at	Phi	Morgan Burnett	S	W, 27-20	09/07/86		HouO	Burnell Dent	LB	W, 31-3
		Sam Shields	CB		09/08/85	at	NE	Ken Ruettgers	T	L, 26-20
09/09/07	Phi	Korey Hall	FB	W, 16-13	09/09/84		StLC	Alphonso Carreker	DE	W, 24-23
		Brandon Jackson	RB					Tom Flynn	S	
		James Jones	WR					Donnie Humphrey	DE	
09/10/06	ChiB	A.J. Hawk	LB	L, 26-0	09/03/78	at	Det	John Anderson	LB	W, 13-7
		Tony Moll	G					Mike Hunt	LB	
		Jason Spitz	G					James Lofton	WR	
09/11/05 at	Det	Nick Collins	S	L, 17-3	09/18/77	at	NO	Mike Butler	DE	W, 24-20
		William Whitticker	G		09/12/76		SF	Mark Koncar	T	L, 26-14
09/07/03	Min	Nick Barnett	LB	L, 30-25				Mike C. McCoy	DB	
09/03/00	NYJ	Na'il Diggs	LB	L, 20-16				Tom Perko	LB	
09/12/99	Oak	Mike McKenzie	CB	W, 28-24	09/21/75		Det	Bill Bain	G	L, 30-16
09/06/98	Det	Vonnie Holliday	DE	W, 38-19	09/17/73		NYJ	Tom MacLeod	LB	W, 23-7
09/03/95	StLR	Craig Newsome	CB	L, 17-14	09/17/72	at	CleB	Willie Buchanon	CB	W, 26-10
09/06/92	Min	Robert Brooks	WR	L, 23-20				Leland Glass	WR	
		Mark D'Onofrio	LB		09/19/71		NYG	John Brockington	RB	L, 42-40
09/04/88	LARm	Chuck Cecil	S	L, 34-7						
		Shawn Patterson	DE							
		Sterling Sharpe	WR							

COLLEGE: A three-year letterman and two-year starter who appeared in 37 games during his three seasons (22 starts) and totaled 103 tackles (62 solo), 211/2 sacks, six passes defensed, five forced fumbles and two fumble recoveries for the Trojans... Junior season (2011): Started all 12 games at DE and led the team with a career-high 91/2 sacks...His sack total was tied for No. 14 nationally and led the Pacific-12...Finished the season with 54 tackles (31 solo), including a team-high 13 for a loss, three passes defensed, three forced fumbles and a fumble recovery...Was one of six finalists for the Hendricks Award, which is given to the country's top defensive end... Was named first-team All-Pac-12 and was a second-team All-America selection by CBSSports.com...Also earned all-conference honors from CBSSports.com, ESPN.com, CollegeFootballNews.com and Phil Steele...Won USC's 2011 Defensive Lineman of the Year award...Registered five tackles, a sack and a forced fumble vs. Minnesota (Sept. 3)...Recorded a career-high 10 tackles, a sack and an additional tackle for loss vs. Arizona (Oct. 1)... Posted a sack, a fumble recovery and a forced fumble at California (Oct. 13)...Registered a career-high 21/2 sacks vs. Washington (Nov. 12)...Recorded four tackles, two sacks and a forced fumble in USC's 38-35 upset win of No. 4-ranked Oregon (Nov. 19)... Sophomore season (2010): Played in 12 games with nine starts at DE, missing the season opener at Hawaii with a sprained ankle...Posted 25 tackles (15 solo), including 7½ for loss, four sacks, three passes defensed, two forced fumbles and a fumble recovery on the season...Registered two tackles and a sack at Washington State (Sept. 25)...Recorded two tackles, a sack and a forced fumble at Stanford (Oct. 9)...Posted two tackles and a sack vs. California (Oct. 16)...Registered a sack. a pass defensed and a forced fumble that he recovered, the first recovery of his career, and returned 8 yards to set up a USC touchdown vs. Notre Dame (Nov. 27)...Redshirt freshman season (2009): Appeared in all 13 contests with one start at DE as a redshirt freshman...Led the team with eight sacks... Finished the season with 24 tackles (16 solo), including nine tackles for loss...Was a first-team Freshman All-American by the Football Writers Association of America, Sporting News,

Phil Steele's College Football and CollegeFootballNews.com... Earned Pac-10 All-Freshman Team recognition from ESPN.com and Sporting News...In his collegiate debut, registered four tackles and two sacks vs. San Jose State (Sept. 5). His total of three tackles for loss was a career high...Matched his season high with two sacks at Washington (Sept. 19)...Posted his third two-sack game in his fourth college contest vs. Washington State (Sept. 26)...Contributed three tackles and a sack at Notre Dame (Oct. 17)...Registered two tackles and a sack vs. Boston College (Emerald Bowl, Dec. 26).

PERSONAL: Given name Nicholas Joel Perry...Born in Detroit...Single...Uncle, Gilvanni Johnson, played WR at the University of Michigan from 1982-85...Upon his arrival in Green Bay, listed playing in the state championship at Ford Field in 2007 as the biggest sporting event he had participated in... Worked at the USC administration office the summer before his junior year, doing programming and data entry...High school: Recorded a state-record 36 sacks and 147 tackles as a senior at Martin Luther King High in Detroit, helping lead the team to a 14-0 mark and a state championship...His honors that season included first-team All-USA by USA Today, Parade All-American, PrepStar All-American, first-team All-American from EA Sports and All-Midwest from SuperPrep...Earned first-team all-state recognition...Named all-metro, all-city and Dream Team MVP by Detroit News...Also played tight end as a senior, catching 14 passes for 310 yards (22.1 avg.) and eight TDs...Attended Mackenzie High in Detroit for his first three seasons of high school before the school closed, earning all-metro and all-city honors as a junior when he registered 75 tackles and 11 sacks...Also lettered twice in basketball...Community involvement: Has spoken to kids at schools in Detroit and to youth football teams in the area... Hobbies/interests: Became interested in ceramics after taking a class on the subject one summer in college...Enjoys fishing and riding go-karts... Lists Barry Sanders as his favorite athlete and The Simpsons and Spartacus as his favorite TV shows...Names Gladiator as his favorite movie and enjoys listening to all types of music.

NICK PERRY'S PRO STATISTICS

				—т	ackle	s—			l	Inter	cept	ions		F	umb	oles
Year	<u>Team</u>	GP	GS	Tot	Solo	<u>Asst</u>	Sk	Yds	No	Yds	Lg	TD	PD	FF	FR	Yds
2012	Green Bay	6	5	29	18	11	2	27	0	0	Ō	0	0	0	0	0
On inju	ired reserve for Pack	rers'	two g	ames	in 201	2 play	offs		ı					ı		

Additional statistics: Career sacks — Andrew Luck, Russell Wilson.

NFL debut/first start: vs. San Francisco, 9/9/12 First sack: at Seattle, 9/24/12 (R.Wilson)

CAREER TRANSACTIONS

2 Selected by Green Bay Packers in the first round (28th overall) of '12 NFL Draft, April 26...Signed first contract, May 14...Placed on injured reserve (wrist), Nov. 7.

PERRY'S SINGLE-GAME CAREER HIGHS

 Tackles

 Total.
 9, vs. SF (9/9/12)

 Solo.
 7, vs. SF (9/9/12)

NICK PERRY GAME-BY-GAME

2012. GREEN BAY

201	_	, 0			IW		_									
Date		Opp	GP	GS	Tot	So	As	Sk	Yd	Int	Yd	Lg	TD	PD	FF	FR
09/09		SF-L	1	1	9	7	2	0	0	0	0	0	0	0	0	0
09/13		Chi-W	1	1	0	0	0	0	0	0	0	0	0	0	0	0
09/24 8	at	Sea-L	1	1	8	2	6	1	19	0	0	0	0	0	0	0
09/30		NO-W	1	1	4	4	0	0	0	0	0	0	0	0	0	0
10/07 a	at	Ind-L	1	0	7	4	3	1	8	0	0	0	0	0	0	0
10/14 a	at	Hou-V	V 1	1	1	1	0	0	0	0	0	0	0	0	0	0
10/21 a	at	StL-W	1				(inac	tive	_	kne	e)				
10/28		Jax-W	1				(inac	tive	_	kne	e)				
11/04		Ari-W					(ina	ctiv	e —	kn	ee/v	/ris	t)			
11/18 a	at	Det-W	1			(inju	red	rese	rve	_	wri	st)			
11/25 a	at	NYG-L				ì	iniu	red	rese	rve	_	wri	st)			
12/02		Min-W	V					red								

Date	Орр	GP C	S Tot	So As	Sk	Yd Ir	nt Yd	Lq 1	D P	ם פ	EE E	FR
12/09	Det-W	1		(inju	red r	eserv	/e —	wris	t)			
12/16 at	Chi-W	1		(inju	red r	eserv	/e —	wris	t)			
12/23	Ten-V	V		(inju	red r	eserv	/e —	wris	t)			
12/30 at	Min-L			(inju	red r	eser	/e —	wris	t)			
'12 TOT	ALS	6	5 29	18 11	2	27	0 0	0	0	0	0	0
01/05	Min-V	V١		(inju	red r	eserv	/e —	wris	t)			
01/12 at	SF-L ²			(inju	red r	eserv	/e —	wris	t)			
PLAYO	FFS	-			-	-		-	-	-	-	-
		¹N	FC W	ild Card	Play	yoff;	NFC	Divis	sion	al F	Play	off

DEFENSIVE TACKLE OHIO STATE

13th NFL Season Eighth Packers Season

RYAN PICKETT

PRO HIGHLIGHTS:

- ➤ Begins his 13th NFL season and eighth in Green Bay as a primary run-stuffer and unsung veteran leader on the defancive line
- ➤ Has unselfishly rotated between both nose tackle and left defensive end since the Packers' implementation of the 3-4 alignment in 2009.
- ➤ Was impressively available and reliable during what was his 12th season in 2012, starting all 16 games for the first time since 2008 and ranking fourth on the club with 75 tackles (27 solo), his highest total since '08.
- ➤ Played more predominantly over the center in 2011, starting all 14 games in which he appeared, leading the defensive line with 54 tackles (24 solo) and adding two passes defensed.
- ➤ Started the first 13 games of the season before suffering a concussion in the Week 14 matchup vs. Oakland (Dec. 11) that forced him to miss the next two games. Returned for the regular-season finale and playoff contest.
- ➤ Played in 14 games with 12 starts in 2010, finishing with 53 tackles (27 solo), a sack, a fumble recovery and a pass defensed.
- ➤ Missed two games in the middle of the season because of an ankle injury, but returned to play the final seven games and all four postseason contests. Worked primarily at LDE in 2010 with B.J. Raji moving into the starting role at NT.
- ➤ Was a key part of the Packers' No. 1-ranked rushing defense in '09 (team-record 83.3 yards allowed per game), the first time in franchise annals that Green Bay led the league in run defense. Part of a defense that held opponents to under 90 net rushing yards a league-high 12 times on the season, also a franchise record.
- Was designated as the team's franchise player on Feb. 24, 2010, but agreed to a contract extension with the Packers on March 12, 2010.
- ➤ Though many of his contributions don't always show up on the stat sheet, does have 464 tackles (224 solo) in 103 regularseason games in Green Bay over seven seasons, posting five or more tackles 48 times (52 including playoffs). Now has 872 tackles (419 solo) with 9½ sacks and 34 passes defensed for his career.
- ➤ Battled through hamstring and triceps injuries to start every game in '08 and has played in 178 of a possible 192 regular-season games during his career, missing just nine contests due to injury.
- ➤ Prior to Week 16 of 2007, had not missed a game since midway through his rookie season, and had not missed a start since Week 4 of 2003.
- Took over DT Grady Jackson's old starting job after signing as an unrestricted free agent on March 17, 2006, coming over from St. Louis, where he spent his first five seasons and was a first-round draft choice (29th overall) in 2001, turning pro after his junior year at Ohio State.
- Came to Green Bay off his best statistical season in 2005, in which he led all of the league's defensive linemen with 115 tackles, 10 more than runner-up Aaron Kampman. Having ap-

AT A GLANCE ...

Ht: 6-2 Wt: 340 • Born: October 8, 1979 • NFL Games Played/Started: 178/156 • Acquired: UFA-06 (StL)

- Has played in 178 of a possible 192 regularseason games during his 12-year career, missing just nine contests due to injury.
- 1 Had another productive season in 2012, starting all 16 games for the first time since 2008 and leading the defensive line with 75 tackles (27 solo), his highest total since the team switched to the 3-4 defense in 2009.
- Key component of Packers' No. 1-ranked rushing defense in 2009 (franchise-record 83.3 yards allowed per game), the first time in team history that Green Bay led the league in that category.
- A first-round draft choice (29th overall) in 2001 who turned pro after his junior year at Ohio State, and became a starter in his second season in St. Louis.
- Came to Green Bay off a career year in 2005, when he led all NFL defensive linemen with 115 tackles, 10 more than former Packers linemate and runner-up Aaron Kampman.
- An All-American at Zephyrhills (Fla.) High School who did not stay close to home like older brother Booker, who played at Miami (Fla.).

peared in eight playoff games with the Packers, has the experience of playing in 14 postseason contests, including Super Bowl XXXVI while a rookie with St. Louis and Super Bowl XLV in 2010 with Green Bay.

2012 SEASON: Showed impressive durability by starting all 16 games in the trenches in what was his 12th season... Marked the first time since 2008 that he'd played every game and he was the only Packers DL to do so in 2012...Ranked fourth on the club with 75 tackles (27 solo), his highest total since 2008, which also marked the last season before the defense switched to a 3-4 alignment...Also added a pass defensed... At Seattle (Sept. 24): Turned in an excellent performance, finishing with a season-high-tying 10 tackles (four solo) and helping to spearhead a defense that allowed just 91 yards in the second half and only 238 total yards during the game...At Houston (Oct. 14): Started at NT in the absence an injured Raji (ankle) and appeared on 32 plays, leading a run defense that limited the Texans to just 99 yards on 31 carries (3.2 avg.). Recorded three tackles (two solo) as part of the effort that held Pro Bowl RB Arian Foster to a career-low (min. 15 attempts) 1.7-yard average on 17 carries (29 yards)... Vs. Jacksonville (Oct. 28): Started at LDE with Raji making his return to the lineup. Made seven tackles (two solo) as part of a run defense that limited Jacksonville to just 62 yards on 20 carries (3.1 avg.) during the game... At Detroit (Nov. 18): A recipient of one of the defensive game balls after turning in a well-rounded performance that saw him finish with three tackles (one solo) and a pair of key pressures that resulted in big plays. The first came when he shot between C and RG and flushed QB Matthew Stafford outside the pocket where he was sacked for a 9-yard loss by S Morgan Burnett. The second saw him walk back RG Stephen Peterman into Stafford's face late in the second quarter, forcing a hurried throw that was intercepted by CB Casey Hayward...Vs. Minnesota (NFC Wild Card, Jan. 5): Started his 11th career postseason contest and appeared on 33 plays, posting three tackles (one solo). All three of his tackles came in the run game, where he and the defensive line set the tone for a unit that allowed standout RB Adrian Peterson just 99 yards on 22 attempts (4.5 avg.), his second-lowest yardage total since Week 7 of the regular season.

2011: Started all 14 games in which he appeared, leading the defensive line with 54 tackles (24 solo)...Also added two passes defensed...Opened the first 13 games of the season at what was listed as LDE, but played various techniques and was predominantly lined up over the center as one of two defensive linemen in the team's nickel defense...Suffered a concussion vs. Oakland in Week 14 and was sidelined for the next two games...Returned to open the season finale and divisional playoff game...Vs. New Orleans (Sept. 8): Had a productive day, leading the defensive line with six tackles (two solo) and was part of the swarm at the goal line that stopped RB Mark Ingram's progress and sealed the win as time expired. On the play, shot underneath RT Zach Strief, clearing a lane for LB Clay Matthews and Burnett to apply the hit to Ingram...At Chicago (Sept. 25): Started and finished with one tackle, but made significant, if not statistically glamorous, contributions, occupying blockers up front as the run defense yielded just 13 yards on 12 carries (1.1 avg.), the fourth-lowest singlegame total in franchise history. Lone tackle went for a loss when he lined up over the nose and shed C Roberto Garza, moving laterally down the line of scrimmage to drop RB Matt Forté for a 2-yard loss...At Atlanta (Oct. 9): Posted five tackles (one solo) and was an integral part in helping to limit the effectiveness of standout RB Michael Turner, who finished with 56 yards on his 16 carries (3.5 avg.), including just 20 rushing yards in the second half...At Detroit (Nov. 24): Made four tackles (one solo) and also recorded a pass defensed when he was on the front end of one of the game's most impactful turnover plays in the second guarter. On the play, lined up at LDE, first engaging a block, but then sliding laterally into a zone coverage where he read Stafford and got his hand on a thrown ball, deflecting it high into the air for Matthews to intercept it. The Green Bay offense would score the game's first points two plays later... Vs. Oakland (Dec. 11): Finished with four tackles (three solo), but suffered a concussion during the game and did not return... Vs. Detroit (Jan. 1): Returned to the field after missing the previous two games and tallied three tackles (one solo)... Vs. N.Y. Giants (NFC Divisional, Jan. 15): Led the defensive line with seven tackles (three solo, one for loss) and also added a pressure.

2010: Appeared in 14 games with 12 starts at LDE, making the transition to end after working at NT in '09...Registered 53 tackles (27 solo), a sack, a pass defensed and a fumble recovery...Started all four postseason contests and led the defensive line with 14 tackles (five solo) in the playoffs...At Philadelphia (Sept. 12): Posted four tackles (two solo), seeing significant action as one of only three healthy defensive linemen for the bulk of the game...At Chicago (Sept. 27): Recorded four tackles (one solo), a QB hit and a pass defensed. Helped limit the Bears to just 77 yards rushing, with 37 of those yards coming on three scrambles by QB Jay Cutler...Vs. Detroit

(Oct. 3): Registered four tackles (three solo) and a fumble recovery, falling on RB Jahvid Best's fumble forced by DE Mike Neal in the second quarter. The turnover led to a TE Jermichael Finley TD catch three plays later. The fumble recovery was his first since his first season in Green Bay (at Chicago, Dec. 31, 2006)...At Washington (Oct. 10): Started, but sustained a sprained ankle on the Redskins' second play from scrimmage. Did not return, and was inactive the following week vs. Miami (Oct. 17)... Vs. Minnesota (Oct. 24): Returned to the starting lineup, but aggravated the injury seven plays into the game and did not return. Sidelined once more the next week at the N.Y. Jets (Oct. 31) and re-aggravated the ankle again vs. Dallas (Nov. 7)...At Minnesota (Nov. 21): After bye week, returned to the field and had a pair of tackles (one solo)... At Detroit (Dec. 12): Recorded a season-high 10 tackles (seven solo), his highest total since posting a career-high 12 at Seattle (Nov. 27, 2006). Forced QB Drew Stanton out of bounds for a 2-yard sack late in the first half... Vs. N.Y. Giants (Dec. 26): Registered five tackles (one solo) as the defense limited the Giants to just 90 yards on 21 carries, one of only three times on the season that New York didn't rush for 100 yards...At Chicago (NFC Championship, Jan. 23): Recorded five tackles (two solo) as the unit limited the Bears to just 83 yards rushing and a 7.7 conversion rate (1 of 13) on third down... Vs. Pittsburgh (Super Bowl XLV, Feb. 6): Finished with four tackles (two solo) while also having a hand in one of the game's biggest plays with the Steelers trailing 21-17 but in Green Bay territory. On the first play of the fourth quarter, slipped inside of pulling C Doug Legursky and dove into RB Rashard Mendenhall's left hip. Matthews converged on the right side, jarring the ball loose, and the fumble was recovered by LB Desmond Bishop. The Packers would score a TD eight plays later to extend their lead to 28-17.

2009: Played in 13 games with nine starts at NT; only nonstarts came when team opened up in nickel...Also played in team's playoff contest...Part of top-ranked rushing defense in the NFL (a franchise-best 83.3 yards per game), the first time in franchise history that the team was No. 1 against the run... Posted 47 tackles (25 solo) and a pass defensed...Inactive for three games late in the season due to a hamstring injury... At St. Louis (Sept. 27): Led the line with six tackles (two solo), including a stop of RB Steven Jackson for a 2-yard loss on first-quarter run...At Minnesota (Oct. 5): Didn't start as team opened in nickel, but led the defensive line with seasonhigh seven tackles (six solo). Helped limit Peterson to just 55 yards on 25 carries (2.2 avg.)... Vs. Minnesota (Nov. 1): Led the line with seven tackles (five solo) to match his career high. Along with LB A.J. Hawk, stopped Peterson for a 1-yard loss on fourth-and-1 from Green Bay's 7 midway through the second guarter... Vs. Baltimore (Dec. 7): Posted four tackles (two solo) and a QB hit, but sustained a hamstring injury with under nine minutes remaining in the game and did not return. Injury would go on to sideline him for three of final four regular-season games...At Arizona (NFC Wild Card, Jan. 10): Didn't start as team opened in nickel, but registered two tackles (one solo).

PACKERS CHEERLEADERS

The Green Bay Packers once had official cheerleaders, but after the 1988 season the decision was made not to reinstate them. While some Packers fans supported the official cheerleaders, many were opposed or indifferent, at best.

Helping the Packers make the decision to discontinue the program was a television news poll in which fans were generally split over whether they wanted the program to continue.

Bob Harlan, then the Packers' executive vice president of administration, was quoted in an official release Feb. 7, 1989, saying: "In general terms, the poll disclosed there were as many fans who expressed opposition to the return of the cheerleaders as there were those in favor of restoring them. On that basis, we felt the appropriate decision at this time would be to continue without them."

At this time, there are no plans to return to official cheerleaders.

For several years, the team has used cheering squads from two local schools, St. Norbert College in De Pere, Wis., and the University of Wisconsin-Green Bay. Compared to other stadiums, though, they are not as much a part of the gameday experience at Lambeau Field.

2008: Started all 16 games for the fourth time in five seasons, opening up every game at LDT...Was third on the defensive line with 81 tackles (38 solo), the sixth time in his career he posted 80-plus stops...Tied for lead on the line with five passes defensed...Posted 11/2 sacks, his most in a single season as a Packer...Vs. Minnesota (Sept. 8): Returned to the starting lineup after missing entire preseason with hamstring injury suffered just prior to the start of training camp... Vs. Atlanta (Oct. 5): Led defensive line with seven tackles (four solo), including a stop of Turner for a 3-yard loss in the first quarter...At Seattle (Oct. 12): Registered three tackles (one solo), but left game midway through third quarter with triceps injury and did not return...Vs. Indianapolis (Oct. 19): Started after being limited all week in practice with triceps injury, which required a harness for protection during game. Registered three tackles (one solo) and batted down a QB Peyton Manning pass on third down in the second guarter to force a Colts punt...At Tennessee (Nov. 2): Finished second on the defensive line with seven tackles (five solo), registered his first sack of the season when he brought down QB Kerry Collins for a 4-yard loss early in the third quarter, and batted down a Collins pass intended for TE Bo Scaife in overtime... Vs. Houston (Dec. 7): Tied for lead on defensive line with a season-high nine tackles (two solo)... At Chicago (Dec. 22): Shared a sack of QB Kyle Orton in the third guarter with DE Michael Montgomery for a 4-yard loss on third down. Tied for lead on the defensive line with seven tackles (five solo).

2007: Started 14 games, plus both playoff contests, recording 63 tackles (38 solo), with one sack and one pass defensed...Inactive for final two regular-season games with a groin injury, snapping a string of 74 consecutive starts (77 including playoffs) dating back to early 2003 and 101 straight games played (107 including playoffs) dating back to midway through his rookie season...Didn't even miss the preseason opener, having arrived in Pittsburgh (Aug. 11) the morning of the game following the birth of his son, Ryan Jr. ... At Minnesota (Sept. 30): Made his first sack of the season and first as a Packer, felling QB Kelly Holcomb for a 6-yard loss in fourth quarter; made a season-high seven total tackles (six solo)... At Denver (Oct. 29): With time running out, stopped Cutler for no gain at the Green Bay 4-yard line on a QB draw. Denver was forced to kick a FG that tied the score 13-13 and led to an OT period; QB Brett Favre connected with WR Greg Jennings on the first play for an 82-yard score and the victory... At St. Louis (Dec. 16): Made six tackles (one solo) but missed a good part of the second half after suffering a groin injury and then missed the next two games... Vs. Seattle (NFC Divisional, Jan. 12): Returned to the starting lineup for the postseason and made six tackles (four solo), including stop of RB Shaun Alexander for a 1-yard loss in third guarter.

2006: An unrestricted free agent signed from St. Louis, he started all 16 games in his first year with the Packers and was often called the most consistent defensive lineman by the team's coaches...Collected 92 tackles (45 solo), one fumble recovery and a career-best seven passes defensed... Was held to fewer than five tackles just four times all season and had six or more on eight occasions... At Philadelphia (Oct. 2): Played in spite of an ankle injury suffered the week prior at Detroit...At Seattle (Nov. 27): Tied a regular-season career high with 12 tackles (six solo), including three for loss. Also helped to end the Seahawks' first possession by tipping a pass that was intercepted by CB Charles Woodson, setting up a Packers TD...Vs. N.Y. Jets (Dec. 3): Combined with LB Nick Barnett to stop RB Cedric Houston for minus-1 yard; on the next play, nearly intercepted a pass, his sixth pass breakup of the year... At Chicago (Dec. 31): Recovered a QB Rex Grossman fumble, his first career fumble recovery.

2005: Assembled the finest season statistically in his NFL career in his final year in St. Louis...Started all 16 games for a second straight season and posted a career-high 115 tackles (61 solo), which led all NFL defensive linemen...Also tied his career high with two sacks...At Arizona (Sept. 18): Teamed with DE Leonard Little to share a fourth-quarter sack of QB Kurt Warner...Vs. New Orleans (Oct. 23): Led team in tackles with 11 (five solo)...Vs. Jacksonville (Oct. 30): Led team in tackles for second straight week with nine (six solo) and shared a sack of QB Byron Leftwich with LB Chris Claiborne...At Houston (Nov. 27): Got a sack of his own, dropping QB David Carr on a key third down to force the Texans to settle for a FG in the Rams' eventual 33-27 win...Vs. Washington (Dec. 4): Tied his career high with 12 tackles (six solo).

2004: Started all 16 regular-season contests and two playoff games, finishing with 81 tackles (36 solo) and two sacks, and playing his best football late in the year and into the postseason...Led the team in tackles twice and led or tied for tackle lead among defensive linemen on three other occasions, all in final month of regular season and playoffs...At Carolina (Dec. 12): Led team in tackles with 11 (five solo), one shy of regular-season career high...Vs. N.Y. Jets (Jan. 2): Posted 10 tackles (five solo), including a sack of QB Chad Pennington in OT of regular-season finale...At Atlanta (NFC Divisional, Jan. 15): Established postseason high of 13 tackles (seven solo), surpassing his regular-season best by one.

2003: Started 13 games at NT and finished with 74 tackles (26 solo) and one sack...At Chicago (Nov. 16): Recorded a season-high 10 tackles (two solo)...Vs. Carolina (NFC Divisional, Jan. 10): Had seven tackles (four solo), the seventh time on the season (six times in the regular season) he posted seven or more.

2002: Started 14 games at LDT and turned in breakout year with 107 stops (59 solo) to lead St. Louis' defensive line and finish second on the team...His six tackles for loss also were second on the Rams...At Denver (Sept. 8): Made his first career start in the season opener, leading the defensive line with 10 tackles (four solo) and getting a half-sack of QB Brian Griese...At Washington (Nov. 24): Reached double figures in tackles again with 10 stops (four solo)...At Philadelphia (Dec. 1): Established regular-season career high with 12 tackles (five solo).

2001: Took a reserve role on the defensive line and played special teams...Saw action in 11 regular-season and three postseason contests, making 24 stops (10 solo) with a half-sack...At Atlanta (Dec 2): Tallied five tackles (four solo), his rookie high...At Carolina (Dec. 23): Matched rookie best with five stops (one solo)...Vs. New England (Super Bowl XXXVI, Feb. 3): Posted two assisted tackles in Super Bowl loss to Patriots...2001 Draft: Selected after his junior season by St. Louis Rams as the third of three first-round selections (29th overall). First Ohio State defensive lineman picked in the first round since Dan Wilkinson was selected first overall by Cincinnati in '94.

COLLEGE: A three-year starter at Ohio State (1998-2000), he played both DT positions...Totaled 109 tackles (72 solo), eight sacks and 20 stops for loss in 37 career games... Majored in general studies...Junior season (2000): Played LDT and had 39 tackles (21 solo), three sacks and two forced fumbles...Sophomore season (1999): Started every game at RDT and was named All-Big Ten honorable mention with a career-high 48 tackles (34 solo) and three sacks... Freshman season (1998): Played in every game and started the final nine contests at RDT, with 22 stops (17 solo), two sacks, and five tackles for loss.

PERSONAL: Given name Ryan Lamont Pickett...Last name is pronounced PICK-ett...Nicknamed "Big Grease"... Born in Zephyrhills, Fla. ... Married to Jennifer; the couple has four daughters, Esther, 9, Abigail, 8, and Lydia, 5, and Phebe, 1, and two sons, Ryan Jr., 6, and Caleb, 2...Older brother, Booker, played football at the University of Miami (Fla.)... High school: A consensus All-America selection and allstate player at Zephyrhills (Fla.) High School, he recorded 119 tackles and seven sacks as a senior...Named one of top 25 players in the nation by the National Recruiting Advisor...Community involvement: With his wife, partnered with Acts 1:8 Ministries to start the Tackle a Tower program in 2008, donating resources with each tackle he records to help build water towers in Ugandan villages and spread word of the Gospel to the local people...Thus far the program has helped build more than 50 water towers in Uganda, with a goal of more than 100...Also spoke to a group of troops in San

Diego before their deployment to Afghanistan...Participated in the All-Pro Dad program, sharing pointers with other fathers, and the annual Families of Children with Cancer holiday party, playing games and singing songs with kids...Also served as a celebrity chef for the Big Brothers Big Sisters annual Taste of the Town event the past two years and has participated in dinners to benefit the Donald Driver Foundation...Traveled to Los Angeles during the spring of 2012 for a taping of Dancing with the Stars, supporting teammate and eventual competition champion Driver...Hosted the first annual Ryan Pickett Celebrity Golf Classic at Barona Creek Golf Club in Lakeside, Calif., in June 2013...Hobbies/interests: Enjoys playing with his kids, reading the Bible, watching movies and playing golf... Residence: De Pere, Wis.

RYAI	N PICKETT'S PRO	s S	TAT	ISTIC	cs										
			—Т	ackle	es—			1	Inter	cepti	ons		Fu	ımb	les
Year	Team GP	GS	Tot	Solo	Asst	Sk	Yds	No	Yds	Lg	TD	PD	FF	FR	Yds
2001	St. Louis11	0	24	10	14	1/2	0	0	0	0	0	1	0	0	0
2002	St. Louis16	14	107	59	48	1/2	1/2	0	0	0	0	5	0	0	0
2003	St. Louis16	13	81	29	52	1	6	0	0	0	0	5	0	0	0
2004	St. Louis16	16	81	36	45	2	14	0	0	0	0	2	0	0	0
2005	St. Louis16	16	115	61	54	2	11	0	0	0	0	3	1	0	0
2006	Green Bay16	16	92	45	47	0	0	0	0	0	0	7	0	1	0
2007	Green Bay14	14	63	38	25	1	6	0	0	0	0	1	0	0	0
2008	Green Bay16	16	81	38	43	1½	6	0	0	0	0	5	0	0	0
2009	Green Bay13	9	47	25	22	0	0	0	0	0	0	1	0	0	0
2010	Green Bay14		52	27	25	1	2	0	0	0	0	1	0	1	0
2011	Green Bay14		54	24	30	0	0	0	0	0	0	2	0	0	0
2012	Green Bay16		75	27	48	0	0	0	0	0	0	1	0	0	0
	otals (12 years) 178			419		9½		0	0	0	0	34	1	2	0
Greer	n Bay totals 103	97	464	224	240	3½	14	0	0	0	0	18	0	2	0
DI AV	0550		-		_								-		
PLAY		00	-	ackle	-	OI-	V-I-	NI-	Inter			DD		umb	
<u>Year</u> 2001	Team GP		3		Asst 3	<u>5k</u>	Yds 0	No	Yds 0	<u>Lg</u> 0	TD	PD 0	FF 0	0	Yds 0
2001	St. Louis	0	3 7	0 4	ა 3	0	0	0	0	0	0	2	0	0	0
2003	St. Louis		20	11	ა 9	0	0	0	0	0	0	0	0	0	0
2004			11	7	4	0	0	0	0	0	0	0	0	0	0
2007	Green Bay		2	1	1	0	0	0	0	0	0	0	0	0	0
2009	Green Bay1		14	5	9	0	0	0	0	0	0	0	0	0	0
	Green Bay4	4	7	3	4	0	0	0	0	0	0	0	0	•	-
2011	Green Bay1	ı	6	2	4	0	0	0	0	0	0	0	0	0	0
2012 Boots	Green Bay2	12	70	33	37	0	0	0	0	0	0	2	0	0	0
	eason 16		70 40	33 18	22	0	0	0	0	0	0	0	0	0	0
Green	n Bay totals10	9	40	18	22	U	U	U	U	U	U	U	U	U	U

Additional statistics: Career sacks — David Carr, Kerry Collins, Jay Fiedler, Matt Hasselbeck, Kelly Holcomb, Chad Pennington, Drew Stanton, Chris Chandler (½), Brian Griese (½), Byron Leftwich (½), Kyle Orton (½), Kurt Warner (½).

NFL debut: at Philadelphia, 9/9/01, with St. Louis First NFL start: at Denver, 9/8/02, with St. Louis First NFL sack: at Atlanta, 12/2/01 (C.Chandler, shared with L.Fletcher), with St. Louis

CAREER TRANSACTIONS

- 2001 Selected by St. Louis Rams as third of three firstround selections (29th overall) in '01 NFL Draft, April 21...Signed first contract, July 29.
- 2006 Signed by Green Bay Packers as unrestricted free agent, March 17.
- 2010 Designated franchise player by Packers, Feb. 24... Signed contract extension, March 12.

PICKETT'S SINGLE-GAME CAREER HIGHS

<u>Sacks</u> 1, six times (last: at Det., 12/12/10)

* Posted 13 total tackles (seven solo) in '03 playoffs at Atlanta, 1/15/04

RYAN PICKETT GAME-BY-GAME

2001, ST. LOUIS

_00:	, 0		_	_												
Date	Opp	GP	GS	Tot	So	As	Sk	Υd	Int	Yd	Lg	TD	PD	FF	FR	
09/09 at	Phi-W	1	0	0	0	0	0	0	0	0	0	0	0	0	0	
09/23 at	SF-W					(i	nact	ive)								
09/30	Mia-W					(i	nact	ive)								
10/08 at			0	3	2	1	0	0	0	0	0	0	0	0	0	_
10/14	NYG-\		0	3	1	2	0	0	0	0	0	0	0	0	0	
10/21 at	NYJ-V	V 1	0	2	0	2	0	0	0	0	0	0	0	0	0	
10/28	NO-L					(i	nact	ive)								
11/11	Car-W	1				(i	nact	ive)								_
11/18 at	NE-W					(i	nact	ive)								
11/26	TB-L	1	0	1	1	0	0	0	0	0	0	0	0	0	0	
12/02 at	Atl-W	1	0	5	4	1	1/2	0	0	0	0	0	1	0	0	
12/09	SF-W	1	0	1	0	1	0	0	0	0	0	0	0	0	0	
12/17 at	NO-W	1	0	1	0	1	0	0	0	0	0	0	0	0	0	
12/23 at	Car-W	1	0	5	1	4	0	0	0	0	0	0	0	0	0	
12/30	Ind-W	1	0	3	1	2	0	0	0	0	0	0	0	0	0	
01/06	Atl-W	1	0	0	0	0	0	0	0	0	0	0	0	0	0	
'01 TOT	ALS	11	0	24	10	14	1/2	0	0	0	0	0	1	0	0	
01/20	GB-W	- 1	0	0	0	0	0	0	0	0	0	0	0	0	0	
01/27	Phi-W	2 1	0	1	0	1	0	0	0	0	0	0	0	0	0	
02/03	NE-L ³	1	0	2	0	2	0	0	0	0	0	0	0	0	0	
PLAYO	FFS	3	0	3	0	3	0	0	0	0	0	0	0	0	0	

3 0 3 0 0 0 0 0 0 0 0 0 0 0 0 NFC Divisional Playoff; *NFC Championship; Super Bowl XXXVI, New Orleans

2002, ST. LOUIS

Date	Орр	GP	GS	Tot	So	As	Sk	Yd	Int	Yd	Lg	TD	PD	FF	FR	
09/08 at	Den-L	1	1	10	4	6	1/2	1/2	0	0	0	0	0	0	0	
09/15	NYG-L	1	0	5	3	2	0	0	0	0	0	0	0	0	0	
09/23 at	TB-L	1	0	2	2	0	0	0	0	0	0	0	0	0	0	
09/29	Dal-L	1	1	4	1	3	0	0	0	0	0	0	2	0	0	
10/06 at	SF-L	1	1	9	7	2	0	0	0	0	0	0	0	0	0	
10/13	0ak-W	1	1	5	3	2	0	0	0	0	0	0	0	0	0	
10/20	Sea-W	1	1	4	4	0	0	0	0	0	0	0	1	0	0	
11/03 at	Ari-W	1	1	6	3	3	0	0	0	0	0	0	0	0	0	
11/10	SD-W	1	1	6	2	4	0	0	0	0	0	0	0	0	0	
11/18	Chi-W	1	1	5	5	0	0	0	0	0	0	0	1	0	0	
11/24 at	Was-L	1	1	10	4	6	0	0	0	0	0	0	0	0	0	
12/01 at	Phi-L	1	1	12	5	7	0	0	0	0	0	0	0	0	0	
12/08 at	KC-L	1	1	6	3	3	0	0	0	0	0	0	0	0	0	
12/15	Ari-W	1	1	6	3	3	0	0	0	0	0	0	0	0	0	
12/22 at	Sea-L	1	1	9	5	4	0	0	0	0	0	0	0	0	0	
12/30	SF-W	1	1	8	5	3	0	0	0	0	0	0	1	0	0	
'02 TOT	ALS	16	14	107	59	48	1/2	1/2	0	0	0	0	5	0	0	

2003. ST. LOUIS

200	•	,	•	_	_		_									
Date		Opp	GP	GS	Tot	So	As	Sk	Yd	<u>Int</u>	Yd	Lg	TD	PD	FF	FR
09/07	at	NYG-L	1	1	1	1	0	0	0	0	0	0	0	0	0	0
09/14		SF-W	1	0	1	0	1	0	0	0	0	0	0	0	0	0
09/21 :	at	Sea-L	1	0	7	3	4	1	6	0	0	0	0	1	0	0
09/28		Ari-W	1	0	0	0	0	0	0	0	0	0	0	0	0	0
10/13		Atl-W	1	1	6	2	4	0	0	0	0	0	0	1	0	0
10/19		GB-W	1	1	4	2	2	0	0	0	0	0	0	0	0	0
10/26	at	Pit-W	1	1	2	2	0	0	0	0	0	0	0	1	0	0
11/02	at	SF-L	1	1	7	2	5	0	0	0	0	0	0	0	0	0
11/09		Bal-W	1	1	8	3	5	0	0	0	0	0	0	0	0	0
11/16	at	Chi-W	1	1	10	2	8	0	0	0	0	0	0	1	0	0
11/23	at	Ari-W	1	1	5	3	2	0	0	0	0	0	0	0	0	0
11/30		Min-W	1	1	7	3	4	0	0	0	0	0	0	0	0	0
12/08	at	Cle-W	1	1	7	3	4	0	0	0	0	0	0	0	0	0
12/14		Sea-W	1	1	6	0	6	0	0	0	0	0	0	0	0	0
12/21		Cin-W	1	1	4	0	4	0	0	0	0	0	0	0	0	0
12/28	at	Det-W	1	1	6	3	3	0	0	0	0	0	0	1	0	0
'03 TC	TC	ALS	16	13	81	29	52	1	6	0	0	0	0	5	0	0
01/10		Car-L	1	1	7	4	3	0	0	0	0	0	0	2	0	0

2004, ST. LOUIS

Date	Opp	GP	GS	Tot	So	As	Sk	Yd	Int	Yd	Lg	TD	PD	FF	FR
09/12	Ari-W	1	1	6	3	3	0	0	0	0	Ō	0	0	0	0
09/19 at	Atl-L	1	1	8	1	7	0	0	0	0	0	0	0	0	0
09/26	NO-L	1	1	4	2	2	0	0	0	0	0	0	0	0	0
10/03 at	SF-W	1	1	4	3	1	0	0	0	0	0	0	1	0	0
10/10 at	Sea-W	/ 1	1	5	2	3	0	0	0	0	0	0	0	0	0
10/18	TB-W	1	1	3	1	2	0	0	0	0	0	0	0	0	0
10/24 at	Mia-L	1	1	5	3	2	1	7	0	0	0	0	1	0	0
11/07	NE-L	1	1	3	1	2	0	0	0	0	0	0	0	0	0
11/14	Sea-W	/ 1	1	3	2	1	0	0	0	0	0	0	0	0	0
11/21 at	Buf-L	1	1	5	3	2	0	0	0	0	0	0	0	0	0
11/29 at	GB-L	1	1	2	1	1	0	0	0	0	0	0	0	0	0
12/05	SF-W	1	1	4	1	3	0	0	0	0	0	0	0	0	0
12/12 at	Car-W	1	1	11	5	6	0	0	0	0	0	0	0	0	0
12/19 at	Ari-L	1	1	7	2	5	0	0	0	0	0	0	0	0	0
12/27	Phi-L	1	1	1	1	0	0	0	0	0	0	0	0	0	0
01/02	NYJ-V	V 1	1	10	5	5	1	7	0	0	0	0	0	0	0
'04 TOT	ALS	16	16	81	36	45	2	14	0	0	0	0	2	0	0
01/08 at	Sea-W	<i>l</i> : 1	1	7	4	3	0	0	0	0	0	0	0	0	0
01/15 at	AtI-L ²	1	1	13	7	6	0	0	0	0	0	0	0	0	0
PLAYO	FFS	2	2	20	11	9	0	0	0	0	0	0	0	0	0
			184	EC 1	Nild	Cal	rd D	lave	·ff.	NE	~ n	ivie	ion	al D	lavof

NFC Wild Card Playoff; NFC Divisional Playoff

2005, ST. LOUIS

Date Opp	GP	GS	Tot	So	As	Sk	Yd	<u>Int</u>	Yd	Lg	TD	PD	FF	FR
09/11 at SF-L	- 1	1	7	6	1	0	0	0	0	0	0	0	0	0
09/18 at Ari-V	/ 1	1	9	4	5	1/2	41/2	0	0	0	0	0	1	0
09/25 Ten-	N 1	1	7	4	3	0	0	0	0	0	0	0	0	0
10/02 at NYG	L 1	1	5	2	3	0	0	0	0	0	0	0	0	0
10/09 Sea-	_ 1	1	4	1	3	0	0	0	0	0	0	0	0	0
10/17 at Ind-I	. 1	1	5	5	0	0	0	0	0	0	0	0	0	0
10/23 NO-\	V 1	1	11	5	6	0	0	0	0	0	0	0	0	0
10/30 Jax-	V 1	1	9	6	3	1/2	11/2	0	0	0	0	1	0	0
11/13 at Sea-	_ 1	1	9	2	7	0	0	0	0	0	0	1	0	0
11/20 Ari-L	- 1	1	6	3	3	0	0	0	0	0	0	1	0	0
11/27 at Hou-	W 1	1	10	5	5	1	5	0	0	0	0	0	0	0
12/04 Was	L 1	1	12	6	6	0	0	0	0	0	0	0	0	0
12/11 at Min-	L 1	1	8	5	3	0	0	0	0	0	0	0	0	0
12/18 Phi-I	. 1	1	7	4	3	0	0	0	0	0	0	0	0	0
12/24 SF-L	- 1	1	3	1	2	0	0	0	0	0	0	0	0	0
01/01 at Dal-\	V 1	1	3	2	1	0	0	0	0	0	0	0	0	0
'05 TOTALS	16	16	115	61	54	2	11	0	0	0	0	3	1	0

2006, GREEN BAY

2000	, 0					_										
Date	Opp	GP	GS	Tot	So	As	Sk	Yd	Int	Yd	Lg	TD	PD	FF	FR	
09/10	Chi-L	1	1	6	4	2	0	0	0	0	0	0	0	0	0	
09/17	NO-L	1	1	4	2	2	0	0	0	0	0	0	0	0	0	
09/24 at	Det-W	/ 1	1	3	1	2	0	0	0	0	0	0	0	0	0	
10/02 at	Phi-L	1	1	6	3	3	0	0	0	0	0	0	0	0	0	
10/08	StL-L	1	1	3	0	3	0	0	0	0	0	0	0	0	0	
10/22 at	Mia-W	<i>l</i> 1	1	6	5	1	0	0	0	0	0	0	0	0	0	
10/29	Ari-W	1	1	6	4	2	0	0	0	0	0	0	1	0	0	
11/05 at	Buf-L	1	1	7	3	4	0	0	0	0	0	0	0	0	0	
11/12 at	Min-V	V 1	1	5	2	3	0	0	0	0	0	0	2	0	0	
11/19	NE-L	1	1	8	3	5	0	0	0	0	0	0	0	0	0	
11/27 at	Sea-L	1	1	12	6	6	0	0	0	0	0	0	2	0	0	
12/03	NYJ-L	. 1	1	6	2	4	0	0	0	0	0	0	1	0	0	
12/10 at	SF-W	1	1	5	5	0	0	0	0	0	0	0	1	0	0	
12/17	Det-W	/ 1	1	5	2	3	0	0	0	0	0	0	0	0	0	
12/21	Min-V	V 1	1	8	3	5	0	0	0	0	0	0	0	0	0	
12/31 at	Chi-W	1 1	1	2	0	2	0	0	0	0	0	0	0	0	1	
'06 TOT	ALS	16	16	92	45	47	0	0	0	0	0	0	7	0	1	

NFC Divisional Playoff

01/12

01/20

PICKETT

RYAN PICKETT GAME-BY-GAME

2007, GREEN BAY

Date	Opp (ŝΡ	GS	Tot	So	As	Sk	Yd	Int	Yd	Lg	TD	PD	FF	FR	
09/09	Phi-W	1	1	4	3	1	0	0	0	0	0	0	0	0	0	
09/16 at	NYG-W	1	1	4	2	2	0	0	0	0	0	0	0	0	0	
09/23	SD-W	1	1	3	1	2	0	0	0	0	0	0	0	0	0	
09/30 at	Min-W	1	1	7	6	1	1	6	0	0	0	0	0	0	0	
10/07	Chi-L	1	1	6	3	3	0	0	0	0	0	0	1	0	0	
10/14	Was-W	1	1	2	2	0	0	0	0	0	0	0	0	0	0	
10/29 at	Den-W	1	1	2	2	0	0	0	0	0	0	0	0	0	0	
11/04 at	KC-W	1	1	6	5	1	0	0	0	0	0	0	0	0	0	
11/11	Min-W	1	1	0	0	0	0	0	0	0	0	0	0	0	0	
11/18	Car-W	1	1	7	6	1	0	0	0	0	0	0	0	0	0	
11/22 at	Det-W	1	1	5	3	2	0	0	0	0	0	0	0	0	0	
11/29 at	Dal-L	1	1	6	3	3	0	0	0	0	0	0	0	0	0	
12/09	0ak-W	1	1	5	1	4	0	0	0	0	0	0	0	0	0	
12/16 at	StL-W	1	1	6	1	5	0	0	0	0	0	0	0	0	0	
12/23 at	Chi-L				(inac	tive	_	groi	n)						
12/30	Det-W				(inac	tive	_	groi	n)						
'07 TOT	ALS 1	14	14	63	38	25	1	6	0	0	0	0	1	0	0	

NFC Divisional Playoff; NFC Championship

PLAYOFFS 2 2 11 7 4 0 0 0 0 0 0 0 0

2008, GREEN BAY

Date	Opp	CD	GS.	Tot	50	As	Sk	٧d	Int	٧٨	l۸	ΤŊ	DΠ	EE	FR
			<u>us</u>		_				_	_	_	_	_	LL.	
09/08	Min-W	1	1	4	1	3	0	0	0	0	0	0	0	0	0
09/14 at	Det-W	1	1	7	4	3	0	0	0	0	0	0	0	0	0
09/21	Dal-L	1	1	3	2	1	0	0	0	0	0	0	0	0	0
09/28 at	TB-L	1	1	5	2	3	0	0	0	0	0	0	0	0	0
10/05	Atl-L	1	1	7	4	3	0	0	0	0	0	0	0	0	0
10/12 at	Sea-W	1	1	3	1	2	0	0	0	0	0	0	0	0	0
10/19	Ind-W	1	1	3	1	2	0	0	0	0	0	0	1	0	0
11/02 at	Ten-L	1	1	7	5	2	1	4	0	0	0	0	1	0	0
11/09 at	Min-L	1	1	8	3	5	0	0	0	0	0	0	1	0	0
11/16	Chi-W	1	1	2	2	0	0	0	0	0	0	0	1	0	0
11/24 at	NO-L	1	1	7	4	3	0	0	0	0	0	0	0	0	0
11/30	Car-L	1	1	3	1	2	0	0	0	0	0	0	0	0	0
12/07	Hou-L	1	1	9	2	7	0	0	0	0	0	0	0	0	0
12/14 at	Jax-L	1	1	2	0	2	0	0	0	0	0	0	1	0	0
12/22 at	Chi-L	1	1	7	5	2	1/2	2	0	0	0	0	0	0	0
12/28	Det-W	1	1	4	1	3	0	0	0	0	0	0	0	0	0
'08 TOT	ALS	16	16	81	38	43	11/2	6	0	0	0	0	5	0	0

2009, GREEN BAY

2009,	Gh	ζE	Ŀ	N	В	ΑY									
Date 0	pp (GP (GS	Tot	So	As	Sk	Yd	Int	Υd	Lg	TD	PD	FF	FR
09/13 C	hi-W	1	1	4	2	2	0	0	0	0	0	0	0	0	0
09/20 C	in-L	1	1	3	2	1	0	0	0	0	0	0	0	0	0
09/27 at S	tL-W	1	1	6	2	4	0	0	0	0	0	0	0	0	0
10/05 at N	lin-L	1	0	7	6	1	0	0	0	0	0	0	0	0	0
10/18 D	et-W	1	1	4	1	3	0	0	0	0	0	0	0	0	0
10/25 at C	le-W	1	1	1	0	1	0	0	0	0	0	0	0	0	0
11/01 N	lin-L	1	0	7	5	2	0	0	0	0	0	0	0	0	0
11/08 at T	B-L	1	1	3	2	1	0	0	0	0	0	0	1	0	0
11/15 D	al-W	1	0	1	0	1	0	0	0	0	0	0	0	0	0
11/22 S	F-W	1	1	3	1	2	0	0	0	0	0	0	0	0	0
11/26 at D	et-W	1	1	3	1	2	0	0	0	0	0	0	0	0	0
12/07 B	al-W	1	1	4	2	2	0	0	0	0	0	0	0	0	0
12/13 at C	hi-W				(ina	ctive	·	han	nstr	ing)					
12/20 at P	it-L	1	0	1	1	0	0	0	0	0	0	0	0	0	0
12/27 S	ea-W				(ina	ctive		han	nstr	ing)					
01/03 at A	ri-W				(ina	ctive		han	nstr	ing)					
'09 TOTA	LS ·	13	9	47	25	22	0	0	0	0	0	0	1	0	0
01/10 at A	ri-L	1	0	2	1	1	0	0	0	0	0	0	0	0	0
									1	NFC) W	'ild	Car	d P	layoff

2010, GREEN BAY

Date	Opp	GP	GS	Tot	So	As	Sk	Yd	Int	Υd	Lq	TD	PD	FF	FR
09/12 at	Phi-W	1	0	4	2	2	0	0	0	0	Õ	0	0	0	0
09/19	Buf-W	1	1	5	3	2	0	0	0	0	0	0	0	0	0
09/27 at	Chi-L	1	1	4	1	3	0	0	0	0	0	0	1	0	0
10/03	Det-W	1	1	4	3	1	0	0	0	0	0	0	0	0	1
10/10 at	Was-L	. 1	1	0	0	0	0	0	0	0	0	0	0	0	0
10/17	Mia-L				(inac	tive	_	ank	le)					
10/24	Min-W	/ 1	1	1	0	1	0	0	0	0	0	0	0	0	0
10/31 at	NYJ-V	V			(inac	tive	—	ank	le)					
11/07	Dal-W	1	1	2	1	1	0	0	0	0	0	0	0	0	0
11/21 at	Min-W	/ 1	0	2	1	1	0	0	0	0	0	0	0	0	0
11/28 at	Atl-L	1	1	2	1	1	0	0	0	0	0	0	0	0	0
12/05	SF-W	1	1	5	3	2	0	0	0	0	0	0	0	0	0
12/12 at	Det-L	1	1	10	7	3	1	2	0	0	0	0	0	0	0
12/19 at	NE-L	1	1	5	2	3	0	0	0	0	0	0	0	0	0
12/26	NYG-V	V 1	1	5	1	4	0	0	0	0	0	0	0	0	0
01/02	Chi-W	1	1	3	2	1	0	0	0	0	0	0	0	0	0
'10 TOT	ALS	14	12	52	27	25	1	2	0	0	0	0	1	0	1
01/09 at	Phi-W	1	1	4	1	3	0	0	0	0	0	0	0	0	0
01/15 at	AtI-W2	1	1	1	0	1	0	0	0	0	0	0	0	0	0
01/23 at	Chi-W	₃ 1	1	5	2	3	0	0	0	0	0	0	0	0	0
02/06	Pit-W4	1	1	4	2	2	0	0	0	0	0	0	0	0	0
PLAYO	FFS	4	4	14	5	9	0	0	0	0	0	0	0	0	0

NFC Wild Card Playoff; NFC Divisional Playoff; NFC Championship; Super Bowl XLV, North Texas

2011. GREEN BAY

2011	, Gr		_	IV												
Date	Opp C			Tot	So	As	Sk	Yd	<u>Int</u>	Yd	<u>Lg</u>	TD	PD	FF	FR	
09/08	NO-W	1	1	6	2	4	0	0	0	0	0	0	0	0	0	
09/18 at	Car-W	1	1	1	0	1	0	0	0	0	0	0	0	0	0	
09/25 at	Chi-W	1	1	1	1	0	0	0	0	0	0	0	0	0	0	
10/02	Den-W	1	1	5	2	3	0	0	0	0	0	0	0	0	0	
10/09 at	Atl-W	1	1	5	1	4	0	0	0	0	0	0	0	0	0	
10/16	StL-W	1	1	2	1	1	0	0	0	0	0	0	0	0	0	
10/23 at	Min-W	1	1	5	4	1	0	0	0	0	0	0	0	0	0	
11/06 at	SD-W	1	1	6	2	4	0	0	0	0	0	0	1	0	0	
11/14	Min-W	1	1	3	1	2	0	0	0	0	0	0	0	0	0	
11/20	TB-W	1	1	5	3	2	0	0	0	0	0	0	0	0	0	
11/24 at	Det-W	1	1	4	1	3	0	0	0	0	0	0	1	0	0	
12/04 at	NYG-W	1	1	4	2	2	0	0	0	0	0	0	0	0	0	
12/11	0ak-W	1	1	4	3	1	0	0	0	0	0	0	0	0	0	
12/18 at	KC-L				(inac	tive	_	con	cus	sio	1)				
12/25	Chi-W				(inac	tive	_	con	cus	sio	1)				
01/01	Det-W	1	1	3	1	2	0	0	0	0	0	0	0	0	0	
'11 TO	TALS 1	14	14	54	24	30	0	0	0	0	0	0	2	0	0	Ξ
01/15	NYG-L1	1	1	7	3	4	0	0	0	0	0	0	0	0	0	

'NFC Divisional Playoff

2012, GREEN BAY

2012	, 0	, L	-	ı												
Date	Opp	GP	GS	Tot	So	As	Sk	Yd	<u>Int</u>	Yd	Lg	TD	PD	FF	FR	
09/09	SF-L	1	1	2	0	2	0	0	0	0	0	0	0	0	0	
09/13	Chi-W	1	1	3	0	3	0	0	0	0	0	0	0	0	0	
09/24 at	Sea-L	1	1	10	4	6	0	0	0	0	0	0	0	0	0	
09/30	NO-W	1	1	3	0	3	0	0	0	0	0	0	0	0	0	
10/07 at	Ind-L	1	1	5	0	5	0	0	0	0	0	0	0	0	0	
10/14 at	Hou-V	V 1	1	3	2	1	0	0	0	0	0	0	0	0	0	
10/21 at	StL-W	1	1	4	3	1	0	0	0	0	0	0	0	0	0	
10/28	Jax-W	1	1	7	2	5	0	0	0	0	0	0	0	0	0	
11/04	Ari-W	1	1	4	1	3	0	0	0	0	0	0	0	0	0	
11/18 at	Det-W	1	1	3	1	2	0	0	0	0	0	0	0	0	0	
11/25 at	NYG-L	. 1	1	4	1	3	0	0	0	0	0	0	0	0	0	
12/02	Min-W	/ 1	1	3	1	2	0	0	0	0	0	0	0	0	0	
12/09	Det-W		1	10	5	5	0	0	0	0	0	0	0	0	0	
12/16 at	Chi-W	1	1	6	2	4	0	0	0	0	0	0	0	0	0	
12/23	Ten-W	/ 1	1	1	1	0	0	0	0	0	0	0	0	0	0	
12/30 at	Min-L	1	1	7	4	3	0	0	0	0	0	0	1	0	0	
'12 TOT	ALS	16	16	75	27	48	0	0	0	0	0	0	1	0	0	
01/05	Min-W	<i>l</i> : 1	1	3	1	2	0	0	0	0	0	0	0	0	0	
01/12 at	SF-L ²	1	1	3	1	2	0	0	0	0	0	0	0	0	0	
PLAYO	FFS	2	2	6	2	4	0	0	0	0	0	0	0	0	0	

NFC Wild Card Playoff; NFC Divisional Playoff



ANDREW QUARLESS

TIGHT END PENN STATE

Fourth NFL Season Fourth Packers Season

Ht: 6-4 Wt: 252 • Born: October 6, 1988 • NFL Games Played/Started: 23/5 • Acquired: D5a-10

PRO HIGHLIGHTS:

- ➤ Missed the entire 2012 season as he continued his rehabilitation from a significant knee injury sustained at the N.Y. Giants in Week 13 of the 2011 season.
- ➤ Played in 23 games with five starts in his first two seasons (2010-11), catching 24 passes for 274 yards (11.4 avg.) and one TD.
- ➤ Appeared in 10 contests with two starts in 2011, but saw his season cut short in Week 13 when he sustained the severe knee injury covering a kickoff in the fourth quarter.
- ➤ Made noticeable strides as a blocker in '11, playing regularly as part of two-TE sets and out of the backfield in a FB role. Caught three passes for 36 yards (12.0 avg.) on the season.
- Also saw time on special teams in 2011, contributing two tackles.
- ➤ Took on a larger role than expected as a rookie in 2010 when starter Jermichael Finley was lost for the season due to a knee injury in Week 5.
- ➤ Produced two 50-yard receiving games in '10 and finished his rookie season with 21 catches for 238 yards (11.3 avg.) and a TD, adding five catches for 46 yards (9.2 avg.) in the postseason.
- ➤ Was taken with the first of Green Bay's two fifth-round picks in 2010, the 154th overall selection and the 11th tight end selected. Became the first Penn State TE drafted in team history.

2012 SEASON: Missed the entire offseason and training camp while rehabilitating his knee injury...Was placed on reserve/physically unable to perform on Aug. 27...Was activated from reserve/physically unable to perform on Nov. 7...Returned to practice with the club, but continued soreness in the knee led to him being placed on season-ending injured reserve on Dec. 1.

2011: Appeared in 10 contests with two starts and caught three passes for 36 yards (12.0 avg.) on the season...Added two tackles on special teams...Was sidelined for two games early in the season (Weeks 5-6) due to a knee injury sustained vs. Denver in Week 4...At Minnesota (Oct. 23): Recorded his first reception of the season on the first drive of the second quarter, a 21-yard grab on a drive that culminated with K Mason Crosby's 39-yard FG...Vs. Minnesota (Nov. 14): Recorded one catch for 8 yards, a reception that gave Green Bay a first-and-goal from the Vikings' 4 early in the fourth quarter. QB Aaron Rodgers hit WR Jordy Nelson two plays later on a TD pass to extend the lead to 38-7...Vs. Tampa Bay (Nov. 20): Made his first coverage tackle of the season

AT A GLANCE ...

 Sidelined for the entire 2012 campaign as he continued his rehabilitation from a significant knee injury sustained at the N.Y. Giants in Week 13 of the 2011 season.



- Played in 23 games with five starts in his first two seasons (2010-11).
- Finished his rookie season of 2010 with 21 catches for 238 yards (11.3 avg.) and a TD.
- Posted career highs in Week 14 of 2010 at Detroit with five receptions for 62 yards. The yardage total the most by a Green Bay rookie TE since Ron Kramer's 68 yards at Detroit on Nov. 27, 1958.
- Holds the Penn State records for receptions by a tight end in a career (87) and single season (41 in 2009). Finished his career ranked second in school history for receiving yards by a tight end with 1.146.
- Capped his college career with a Penn State bowl-record eight receptions in Capital One Bowl vs. LSU (Jan. 1) and then caught game-winning TD pass in final seconds of East-West Shrine Game.

when he brought down WR Sammie Stroughter at the Tampa Bay 24 on a second-quarter kickoff return... At N.Y. Giants (Dec. 4): Started as part of a two-TE set and made one catch, a 7-yarder that picked up a first down on a third-quarter TD drive. Suffered a severe knee injury while covering a kickoff late in the fourth quarter and did not return. Was placed on injured reserve on Dec. 7.

2010: Played in 13 games with three starts and posted 21 receptions for 238 yards (11.3 avg.) and a TD, plus one special teams tackle...Added five catches for 46 yards (9.2 avg.) in the postseason, playing in all four games with one start... Inactive (healthy scratch) for the season's first two games and also missed one game due to a shoulder injury (vs. Dallas, Week 9)...At Chicago (Sept. 27): Made his NFL debut, playing on special teams and on offense... Vs. Detroit (Oct. 3): Made his first career start as Packers opened in two-TE set... At Washington (Oct. 10): Pressed into action following injuries to Finley and Donald Lee, he had four catches for 51 yards (12.8 avg.), including two grabs of 9 and 21 yards on the final drive of regulation, setting up a late FG attempt... Vs. Minnesota (Oct. 24): Caught two passes for 16 yards (8.0 avg.), including his first career TD, a juggling 9-yard catch in the back of the end zone ... At N.Y. Jets (Oct. 31): Left the game with an injured shoulder and missed the following contest vs. Dallas (Nov. 7)... At Detroit (Dec. 12): Bounced back from an early fumble after a 12-yard reception to lead

NOTABLE PLAYERS WHO APPEARED ON ACTIVE ROSTER BUT DID NOT PLAY

Andruzzi, Joe (G), Southern Conn. St... 1997 Bouman, Todd (QB), St. Cloud St.... 2006 Brohm, Brian (QB), Louisville. 2008 Brooks, Aaron (QB), Virginia... 1999 1993 Brunell, Mark (QB), Washington 1974 Carlson, Dean (QB), Iowa State. Claridge, Dennis (OB), Nebraska. .1964 Curtin, Brennan (T), Notre Dame. .2002 Detmer, Ty (QB), Brigham Young .. 1992, 94 Ferragamo, Vince (QB), Nebraska .. 1985 Ferrario, Bill (G), Wisconsin.....2001 the team with career highs of five catches and 62 yards (12.4 avg.), including grabs of 20 and 11 yards from QB Matt Flynn on the opening drive of the second half to set up a FG. Yardage total was the most for a Green Bay rookie TE since Ron Kramer's 68 yards at Detroit on Nov. 27, 1958... At Philadelphia (NFC Wild Card, Jan. 9): Caught two passes for 27 yards (13.5 avg.), his postseason highs, including a 15-yarder on the Packers' first play from scrimmage... 2010 Draft: Selected with the first of Green Bay's two fifth-round picks, 154th overall and the 11th TE. Became the first Penn State player drafted by the Packers since 2001 (CB Bhawoh Jue, third round) and the first Penn State TE drafted in team history.


COLLEGE: Finished his career as Penn State's all-time leader in receptions among tight ends...In 49 career games, including 29 starts, caught 87 passes to break the previous school record for a TE held by Ted Kwalick (1966-68)...Totaled 1,146 yards for a 13.2-yard average and eight TDs... His yardage total made him one of only three TEs in school history to top 1,000 career receiving yards, and he finished his career ranked second in school history behind Kwalick's 1,343...He also fell two TDs short of Kwalick's career mark of 10...Graduated in December 2009 with a degree in telecommunications...Senior season (2009): Concluded his collegiate career with by far his best year, nearly doubling his career totals for both receptions and yards coming in...Won the starting job and started all 13 games, catching 41 passes for 536 yards (13.1 avg.) and three TDs for the Big Ten's second-ranked offense...Was the only Penn State player to catch a pass in every game and caught at least three passes in eight contests...Earned honorable mention All-Big Ten recognition and was named to the John Mackey Award midseason watch list...His 41 catches broke the school's single-season record for a TE held by Tony Stewart (38 in 2000) and his 536 yards were the most by a Penn State TE since 1977 (Mickey Shuler Sr., 600)...Was a standout during East-West Shrine Game practices and caught the game-winning TD pass with

six seconds left, lifting the East to a 13-10 win...At Michigan (Oct. 24), caught two passes for career-high 91 yards (45.5 avg.) and a TD - a career-long 60-yard catch-and-run, the second-longest pass play on the season by the Nittany Lions and the longest completion to a Penn State TE in six years... In the Capital One Bowl in Orlando vs. LSU (Jan. 1), broke the school record for receptions in a bowl game with a career-high eight catches for 88 yards in 19-17 victory...Junior season (2008): Played in 12 of 13 games, with one start, serving a one-game suspension vs. Oregon State (Sept. 6) for a violation of team rules...Lost his starting job to Mickey Shuler Jr. and caught just 11 passes for 117 yards (10.6 avg.) and one TD... Recorded season highs with four receptions for 50 yards (12.5) avg.) vs. Temple (Sept. 20)...Sophomore season (2007): Started seven of 11 games played, catching 14 passes for 205 yards (14.6 avg.) and two TDs, with five receptions going for 20 yards or longer...Sat out the season's first two games vs. Florida International (Sept. 1) and vs. Notre Dame (Sept. 8) for a team rules violation...Made season debut vs. Buffalo (Sept. 15) with two receptions, both for TDs, of 21 and 4 yards... Posted season highs with three receptions for 48 yards (16.0) avg.) vs. lowa (Oct. 6)...Freshman season (2006): Earned freshman All-Big Ten honors from Sporting News, playing in 13 games with eight starts and catching 21 passes for 288 yards (13.7 avg.) and two TDs...Fifteen of his receptions came in the season's final five games...Recorded his first two collegiate receptions, for 12 yards (6.0 avg.), vs. Youngstown State (Sept. 16)...Established regular-season career high with five receptions for 62 yards at Wisconsin (Nov. 4)...Caught four passes for season-high 87 yards (21.8 avg.) and his first collegiate TD, a 17-yarder, vs. Michigan State (Nov. 18).

PERSONAL: Given name Andrew Christopher Quarless...Last name is pronounced QUAR-liss...Nicknamed "Drew"...Born in Brooklyn, N.Y. ...Has a 3-year-old son... High school: At Uniondale (N.Y.) High, was rated the 11th TE prospect in the nation by Scout.com and the 13th by Rivals.

MORE ABOUT THE FROZEN TUNDRA

- The Lambeau Field playing surface underwent an offseason makeover prior to the 2007 season that brought the latest technology to the hallowed ground and made future in-season re-sodding unnecessary.
- In a project that took several months to complete, DD GrassMaster, a natural grass surface reinforced with man-made fibers developed by Desso DLW Sports Systems, was installed on top of a completely new drainage and heating system. The new surface and underlying systems represent the latest developments in field management.
- The new grass surface wasn't entirely new for the players, though. It was identical to the surface on the team's Clarke Hinkle Field. That surface, installed prior to 2005 training camp, had garnered rave reviews from the players. The team again used the surface in 2009 for the new Nitschke Field.
- According to the Packers' fields manager, Allen Johnson, the Packers had been following the evolution of the relatively new system for several years, going back to its development on European soccer fields.
- DD GrassMaster's advantage mainly is attributed to the sand-based soil, which allows superior drainage and softer, more consistent footing over the previous clay-based field. Because a sand-based root zone has less stability, the system employs millions of strands of polyethylene and polypropylene materials eight inches below the surface with one inch exposed on the top. This gives the field firm footing and eliminates clumps of sod tearing from the surface. Even after a full season's wear late in the year, the footing remains excellent due to the soil-strengthening strands.
- The Packers and Denver Broncos are the only two NFL teams to use the system in their respective stadiums. However, the surface



has gained increasing popularity overseas and is used by some of Europe's top soccer clubs, including Arsenal, Liverpool and Manchester City.

- Due to the enhanced drainage capabilities, fans at Lambeau no longer notice a perceptible crown on the field. A slight slope exists, about a half-degree decline, to assist with water and snow removal when the field is covered with a tarp.
- Also included in the '07 project was a new service path encircling the field. Cement was replaced with a rubberized surface, similar to the one adjacent to the Don Hutson Center on the side of Hinkle Field. The rubberized path still allows for equipment use, but is safer for players who run far out of bounds.

com...As a senior, earned second-team all-state and first-team all-county honors as he posted 600 receiving yards, 325 rushing yards and nine TDs...During his junior season, caught 39 passes for 843 yards and six TDs, and also recorded 50 tackles and 16 sacks on defense...Began his prep career at Holy Trinity H.S. in Hicksville, N.Y....Community involvement: Took part in the United Way's annual Hometown Huddle project in October 2011 at the Bay Beach Wildlife Sanctuary...Attended the annual Families of Children with Cancer party, participated in the Edgar Bennett Celebrity Bowl-A-Thon, and helped coach

at a local Oneida Nation football clinic...Also was part of the United Way's annual Hometown Huddle project, helping to refurbish existing and construct new playground equipment at Tank Elementary School...At Penn State, worked with local Special Olympics and Habitat for Humanity programs... Hobbies/interests: Enjoys watching standup comedy and is a fan of Martin Lawrence's TV shows...Also enjoys writing music and playing video games, naming "Call of Duty" one of his favorites...Residence: New York, N.Y.

QUARLESS' SINGLE-GAME CAREER HIGHS

Receptions 5, at Det. (12/12/10) Yards 62, at Det. (12/12/10) Long 23, vs. Mia. (10/17/10)

Touchdowns ...1, vs. Min. (10/24/10)

Receiving

Andrew Quarless' Pro Statistics

RECEIVING

Year	<u>Team</u>	GP	GS	No	Yds	Avg	Lg	TD
2010	Green Bay	. 13	3	21	238	11.3	23	1
2011	Green Bay	. 10	2	3	36	12.0	21	0
2012	Green Bay		Rese	erve - F	PUP/In	jured F	Reser	ve
NFL to	otals (three years)	23	5	24	274	11.4	23	1

PLAYOFFS RECEIVING

On injured reserve for Packers' game during 2011 playoffs On injured reserve for Packers' two games during 2012 playoffs

Additional statistics: Special teams tackles — 1 in 2010, 2 in 2011; NFL total: 3. Miscellaneous tackles — 1 in 2010. Fumbles-Lost — 1-1 in 2010.

NFL debut: at Chicago, 9/27/10 First NFL start: vs. Detroit, 10/3/10

First NFL reception: at Washington, 10/10/10 (13 yards, A.Rodgers) First touchdown: vs. Minnesota, 10/24/10 (9 yards, A.Rodgers)

CAREER TRANSACTIONS

2010 Selected by Green Bay Packers as the first of two fifth-round selections (154th overall) of '10 NFL Draft, April 24...Signed first contract, July 12.

■ 2011 Placed on injured reserve (knee), Dec. 7.

■ 2012 Placed on reserve/physically unable to perform (knee), Aug. 27....Activated from reserve/physically unable to perform (return to practice), Nov. 7...Placed on injured reserve (knee), Dec. 1.

Andrew Quarless Game-by-Game

2010, GREEN BAY

		, Gi							
Date		Opp	GΡ	GS	No	Yds	Avg	Lg	TD
09/12	at	Phi-W		(ina	ctive)		
09/19		Buf-W	•	(ina	ctive)		
09/27	at	Chi-L	1	0	0	0	0.0	0	0
10/03		Det-W	1	1	0	0	0.0	0	0
10/10	at	Was-L	. 1	0	4	51	12.8	21	0
10/17		Mia-L	1	0	1	23	23.0	23	0
10/24		Min-W	/ 1	0	2	16	8.0	9t	1
10/31	at	NYJ-V	V 1	0	0	0	0.0	0	0
11/07		Dal-W	(i	nact	ive	— sl	houlde	er)	
11/21	at	Min-W	<i>l</i> 1	0	1	14	14.0	14	0
11/28	at	Atl-L	1	1	3	35	11.7	19	0
12/05		SF-W	1	0	1	4	4.0	4	0
12/12	at	Det-L	1	1	5	62	12.4	20	
12/19	at	NE-L	1	0	2	12	6.0	10	0
12/26		NYG-V	V 1	0	1	16	16.0	16	0
01/02		Chi-W	1	0	1	5	5.0	5	0
'10 TC	T	ALS	13	3	21	238	11.3	23	0 1
01/09	at	Phi-W	1	1	2	27	13.5	15	
01/15	at	AtI-W2	1	0	2	14	7.0	8	0
01/23	at	Chi-W	3 1	0	0	0	0.0	0	0
02/06		Pit-W	1	0	1	5	5.0	5	0

PLAYOFFS 4 1 5 46 9.2 15 0

*NFC Wild Card Playoff; *NFC Divisional
Playoff; *NFC Championship;
*Super Bowl XLV. North Texas

2011. GREEN BAY

201	1	, GR	ŖΕ	.Er	N I	ВΑ	Υ		
Date		Opp (GΡ	GS	No	Yds	Avg	Lg	TD
09/08		NO-W	1	0	0	0	0.0	0	0
09/18	at	Car-W	1	0	0	0	0.0	0	0
09/25	at	Chi-W	1	0	0	0	0.0	0	0
10/02		Den-W	1	0	0	0	0.0	0	0
10/09	at	Atl-W		(i	nact	ive -	– kne	e)	
10/16		StL-W		(i	nact	ive -	– kne	e)	
10/23	at	Min-W	1	0	1	21	21.0	21	0
11/06	at	SD-W	1	1	0	0	0.0	0	0
11/14		Min-W	1	0	1	8	8.0	8	0
11/20		TB-W	1	0	0	0	0.0	0	0
11/24	at	Det-W	1	0	0	0	0.0	0	0
12/04	at	NYG-V	V 1	1	1	7	7.0	7	0
12/11		0ak-W	(i	njur	ed r	eser	/e —	knee	;)
12/18	at	KC-L	(i	njur	ed r	eser	/e —	knee	;)
12/25		Chi-W	(i	njur	ed r	eser	/e —	knee	e)
01/01		Det-W	(i	njur	ed r	eser	/e —	knee	e)
'11 T	OT	ALS	10	2	3	36	12.0	21	0
01/15		NYG-L							;)

njured reserve — knee) *NFC Divisional Playoff

2012, GREEN BAY

2012,	GRE	EIN DAY
Date C	Opp GP	GS No Yds Avg Lg TD
09/09	SF-L	(PUP — knee)
09/13	Chi-W	(PUP — knee)
09/24 at S	Sea-L	(PUP — knee)
09/30 N	W-0	(PUP — knee)
10/07 at I	nd-L	(PUP — knee)
10/14 at F	lou-W	(PUP — knee)
10/21 at S	StL-W	(PUP — knee)
10/28 J	lax-W	(PUP — knee)
11/04 A	Ari-W	(PUP — knee)
11/18 at E	Det-W	(PUP — knee)
11/25 at N	VYG-L	(PUP — knee)
12/02 N	Vin-W ((injured reserve — knee)
12/09 E	Det-W ((injured reserve — knee)
12/16 at C	Chi-W ((injured reserve — knee)
12/23 T	Ten-W ((injured reserve — knee)
12/30 at N	Min-L ((injured reserve — knee)
12 TOT/	ALS -	<u> </u>
01/05 N	Vin-W₁ ((injured reserve — knee)
01/12 at S	SF-L ² ((injured reserve — knee)

 RAII



PRO HIGHLIGHTS:

- ➤ Has emerged as one of the top players in the league at his position over the past three seasons, and earned his first trip to the Pro Bowl in 2011, the first Packers defensive tackle since Bob Brown in 1972 to receive the honor.
- Earned Pro Bowl alternate status for his performance in 2012 after starting all 14 games in which he appeared and posting 46 tackles (26 solo) and a pass defensed.
- > Started all 16 games for the second consecutive year in 2011 (joining S Morgan Burnett as the only two Green Bay defensive players to do so in 2011), and registered 43 tackles (19 solo), three sacks, three passes defensed and a fumble recovery.
- ➤ Was named a Pro Bowl alternate in 2010 and was selected to USA Today's All-Joe Team, which honors unheralded players in the league, while also earning All-NFC honors from Pro Football Weekly.
- Led all NFL nose tackles with 6½ sacks in 2010, the most recorded by a NT since Minnesota's Ken Clarke posted seven in 1990 (according to STATS LLC) and was the only Green Bay defensive lineman to open every game, posting a career-high 66 tackles (36 solo).
- > Added 12 tackles, a sack, two passes defensed and an interception in the 2010 postseason, highlighted by an 18-yard INT return for a score at Chicago in the NFC Championship Game that put Green Bay up 21-7 in the eventual 21-14 victory.
- ➤ Played in 14 games with one start as a rookie in '09 and was named to the Pro Football Weekly/PFWA All-Rookie team, becoming the first Green Bay defensive lineman to earn the recognition since DE Vonnie Holliday in 1998.
- ➤ Was part of a defensive-line rotation that year that helped the Packers lead the NFL in run defense for the first time in franchise history, allowing a team-record 83.3 yards per game.
- ➤ Rookie campaign got off to a slow start when he didn't sign a contract until Aug. 14, which caused him to miss the first two weeks of practice. Sprained his ankle in the preseason finale at Tennessee (Sept. 3), which sidelined him for the first two regular-season games.

2012 SEASON: Started all 14 games in which he appeared, missing a pair of contests in the first half of the season following an ankle injury suffered at Indianapolis in Week 5 (Oct. 7)...Snapped a streak of 57 consecutive games played (including playoffs) dating back to Weeks 1-2 of his rookie season in 2009...Posted 46 tackles (26 solo) and a pass defensed during the regular season, and was named an alternate for the Pro Bowl...Also started both playoff contests, tallying five tackles (two solo)...At Seattle (Sept. 24): Finished with six tackles (two solo), helping to key a run defense that limited standout RB Marshawn Lynch to a 3.9-yard average on 25 carries during the game... At Indianapolis (Oct. 5): Started and appeared on the first 15 defensive snaps. Rolled his ankle while engaged in a block in the second quarter and did not return... Vs. Jacksonville (Oct. 28): Returned to action after missing the previous two games. Started at NT and led the defensive line by appearing on 52 plays, tallying three tackles (one solo). Helped limit the Jacksonville rushing attack

AT A GLANCE ...

- Last name is pronounced RAH-jee.
- Earned his first bid to the Pro Bowl in 2011, becoming the first Green Bay defensive tackle since Bob Brown in 1972 to be voted to the all-star team.



- Has played in 53 games since 2010 (including playoffs), tied for the fourth most in the NFL by a defensive lineman over that span.
- Led all NFL nose tackles with 6½ sacks in 2010, the most recorded by a nose tackle since Minnesota's Ken Clarke posted seven in 1990 (according to STATS LLC).
- With an 18-yard INT return for a touchdown at Chicago in the NFC Championship Game, became the first defensive lineman in franchise playoff history to post an INT for a score and the first NFL defensive lineman to do so in the postseason since Jacksonville's Clyde Simmons (Dec. 28, 1996).
- Named to the Pro Football Weekly/PFWA All-Rookie team in 2009, the first Packers defensive lineman to be selected since DE Vonnie Holliday in 1998.
- Was a first-team All-Atlantic Coast Conference selection in 2008, when he became the first Boston College DT to lead his team in sacks (eight) in 23 years.
- Nearly one-third (32½ of 105, 31 percent) of his tackles in college were behind the line of scrimmage.

to 62 yards on 20 attempts (3.1 avg.), including just 16 in the second half... Vs. Detroit (Dec. 2): Posted a season-high eight tackles (five solo), his highest output in that department since he recorded the same number vs. Miami in Week 6 of 2010... At Chicago (Dec. 16): Turned in yet another active performance against both the run and pass, appearing on 43 plays and recording three tackles (two solo), three pressures and a QB hit. Forced a tackle for loss on Chicago's second possession when he slipped into the backfield between G James Brown and T J'Marcus Webb, pushing RB Matt Forté into the arms of LB Clay Matthews for a 3-yard loss. Also drew a holding call against G Gabe Carimi that wiped out a 7-yard gain by Forté late in the second quarter... At Minnesota (Dec. 30): Delivered a strong individual performance against the Vikings' vaunted rushing attack, finishing with five solo tackles (including two for loss) and two pressures. One of his tackles for loss came in the first quarter when he dropped RB Adrian Peterson in the backfield for a 2-yard loss. Had another one in the fourth quarter when he dragged Peterson down for a 1-yard loss behind the line...Vs. Minnesota (NFC Wild Card, Jan. 5): Had another solid outing as part of a defense that effectively limited Peterson (22 carries, 99 yards, 4.5 avg.) and held the Vikings in check while the Packers mounted a 24-3 lead over the first three quarters. Posted two tackles (one solo), two pressures and a QB hit.

2011: Earned his first career trip to the Pro Bowl, becoming the first Green Bay DT since Brown in 1972 to earn the acclaim...Started all 16 games for the second consecutive season...Joined Burnett as the only two players on defense to start every game...Finished with 43 tackles (19 solo), three sacks, three passes defensed and his first career fumble recovery...Also saw his role in the goal-line offense continue to

evolve as he was given his first career carry and scored a TD on the play... Vs. New Orleans (Sept. 8): Started and displayed his impressive physical conditioning by appearing on 67 of the unit's 76 defensive plays. Credited with four tackles (three solo) and a pass defensed. Was also part of the goal-line stand at the end of the game, pushing forward inside of G Jahri Evans to force RB Mark Ingram outside and into the grasp of Matthews and Burnett, short of the goal line as time expired... At Carolina (Sept. 18): Started and made four tackles (three solo, one for loss) and his first sack of the young season. On the sack, clubbed his way past LG Travelle Wharton, beating him up the field and tripping up QB Cam Newton for a 12-yard loss... At Minnesota (Oct. 23): Led the defensive line with six tackles (two solo) and a sack. Saw his second sack of the season come when he chased QB Christian Ponder out of bounds for a zero-yard sack. Also drew a holding call against C Joe Berger on a fourth-quarter play that negated a 7-yard scramble by Ponder... Vs. Tampa Bay (Nov. 20): Credited with an assisted tackle and a pass defensed. Personal highlight of the game came on the offensive side of the ball, when he lined up in the backfield on a second-and-goal from the 1-yard line on the 15th play of the Packers' opening possession. Took a handoff from QB Aaron Rodgers and surged forward for a 1-yard TD to put the Packers ahead 7-0, the first offensive TD of his career. With the TD, became just the fourth NFL DL since the AFL-NFL merger in 1970 to score a rushing TD in a regular-season game... At Detroit (Nov. 24): Posted two tackles (one solo) and his third sack of the season. On the sack, lined up on the nose and fought past RG Stephen Peterman, chasing QB Matthew Stafford forward into the pocket and dropping him for a 3-yard loss. Also appeared on offense for the second consecutive week, seeing time in the backfield on consecutive goal-line plays in the third quarter. Threw an excellent lead block on LB Stephen Tulloch to pave the way for FB John Kuhn to score a 1-yard TD, capping an 11-play, 77-yard drive... At N.Y. Giants (Dec. 4): Started in his home state and finished with two tackles (one solo) and his first career fumble recovery. Alertly picked up a ball that had been jarred loose following a Matthews sack, but was believed to have been an incomplete pass. Replay reviews showed QB Eli Manning's arm had not come forward with the ball and the possession was awarded to the Packers.

2010: Started all 16 contests at NT, the only Packer on the defensive line to open every game...Paced the line with a career-high 66 tackles (36 solo), and his career-best 6½ sacks led all NFL nose tackles...Four of his sacks came in the final five regular-season contests...Selected as a Pro Bowl alternate and was named to *USA Today's* All-Joe Team, which salutes unheralded players...Earned All-NFC recognition from *Pro Football Weekly*...Also started all four playoff games and posted 12 tackles (six solo), a sack, two passes defensed and an INT returned for a TD...At Philadelphia (Sept. 12): With the Packers down to three healthy defen-

sive linemen, led the group with 58 snaps. Posted three solo stops and a sack, coming up big on back-to-back plays in the second quarter. Stuffed a run by FB Leonard Weaver for no gain, and then followed that up by beating RG Nick Cole to the inside and fighting off C Jamaal Jackson to drop QB Kevin Kolb for a 9-yard loss... Vs. Detroit (Oct. 3): Recorded two tackles (one solo), a sack, a QB hit and a pressure. Threw QB Shaun Hill to the turf for a 9-yard sack on Detroit's first play from scrimmage...At Washington (Oct. 10): Registered six tackles (three solo) and a half-sack, combining with Matthews in the second quarter to dump QB Donovan McNabb for a 7-yard loss. Helped the defense limit the Redskins to just 51 rushing yards on 21 carries (2.4 avg.)... Vs. Miami (Oct. 17): Posted a career-high eight tackles (seven solo) and a pass defensed... At N.Y. Jets (Oct. 31): New Jersey native played in his home state for the first time, helping limit RBs LaDainian Tomlinson and Shonn Greene to just 76 yards on 22 carries (3.5 avg.). Was matched up with three-time Pro Bowl C Nick Mangold and forced him into committing two penalties...Vs. San Francisco (Dec. 5): Recorded four tackles (two solo), a sack, a QB hit and a pressure. Crashed through a pair of blockers to sack QB Troy Smith for a 6-yard loss in the fourth quarter... At New England (Dec. 19): Turned in one of the finest games of his career in a return to the region where he played as a collegian. Posted six tackles (five solo), a career-best two sacks, two QB hits and a pressure in Sunday night contest. Used an upfield rush to walk Pro Bowl G Logan Mankins back before shedding him to sack QB Tom Brady for a 7-yard loss in the first guarter. On a third-and-9 late in the third quarter, shot between Mankins and C Dan Koppen before overpowering RB Danny Woodhead en route to sacking Brady for a 10-yard loss... Vs. N.Y. Giants (Dec. 26): Registered four tackles (three solo), a sack, a QB hit and two pressures. Brought Manning down for a 5-yard loss in the third quarter... At Atlanta (NFC Divisional, Jan. 15): Posted two tackles (one solo), a sack, a QB hit and a pressure, helping limit Pro Bowl RB Michael Turner to just 39 yards on 10 carries (3.9 avg.). Appeared on offense for the first time as part of "Elephant" goal-line formation that also featured an extra offensive lineman (G T.J. Lang). Lined up in the backfield next to FB Quinn Johnson and in front of Kuhn, clearing out the right side as he blocked LB Mike Peterson to clear a hole for Kuhn to score on a 1-vard run. Early in the fourth guarter, used an outside rush to blow past LG Justin Blalock and wrapped up QB Matt Ryan, his former college teammate, for a 10-yard sack, his first career sack in the postseason...At Chicago (NFC Championship, Jan. 23): Made perhaps the game's biggest play in the fourth quarter, intercepting QB Caleb Hanie and rumbling 18 yards for a TD to give Green Bay a 21-7 lead in eventual 21-14 win. With less than seven minutes remaining, dropped into coverage out of a dime-personnel grouping as CB Sam Shields blitzed from the outside. Stepped in front of a short pass intended for RB Matt Forté and sprinted to the end zone, beating Hanie across the goal line for the TD

BEST HOME RECORDS, 10-YEAR STRETCH, NFL/AFL HISTORY

10-year span	Home(s)	W	<u>L</u>	<u>T</u>	Pct	
1923-32	Bellevue Park, City Stadium	51	6	6	.895	
1924-33	Bellevue Park, City Stadium, Borchert Field	50	6	6	.893	
1967-76	Oakland Coliseum	60	8	2	.877	
1922-31	Hagemeister Park, Bellevue Park, City Stadium	50	7	6	.877	
1993-2002	Lambeau Field, Milwaukee County Stadium	69	11	0	.863	
1968-77	Oakland Coliseum	59	9	2	.862	
1971-80	Three Rivers Stadium	63	11	0	.851	
1994-2003	Lambeau Field, Milwaukee County Stadium	68	12	0	.850	
2003-12	Gillette Stadium	68	12	0	.850	
1972-81	Three Rivers Stadium	63	12	0	.840	
		1923-32 Bellevue Park, City Stadium 1924-33 Bellevue Park, City Stadium, Borchert Field 1967-76 Oakland Coliseum 1922-31 Hagemeister Park, Bellevue Park, City Stadium 1993-2002 Lambeau Field, Milwaukee County Stadium 1968-77 Oakland Coliseum 1971-80 Three Rivers Stadium 1994-2003 Lambeau Field, Milwaukee County Stadium 1994-2003 Gillette Stadium 2003-12 Gillette Stadium	1923-32 Bellevue Park, City Stadium 51 1924-33 Bellevue Park, City Stadium, Borchert Field 50 1967-76 Oakland Coliseum 60 1922-31 Hagemeister Park, Bellevue Park, City Stadium 59 1993-2002 Lambeau Field, Milwaukee County Stadium 69 1971-80 Three Rivers Stadium 63 1994-2003 Lambeau Field, Milwaukee County Stadium 68 2003-12 Gillette Stadium 68	1923-32 Bellevue Park, City Stadium 51 6 1924-33 Bellevue Park, City Stadium, Borchert Field 50 6 1967-76 Oakland Coliseum 50 7 1922-31 Hagemeister Park, Bellevue Park, City Stadium 50 7 1993-2002 Lambeau Field, Milwaukee County Stadium 69 11 1968-77 Oakland Coliseum 59 9 1971-80 Three Rivers Stadium 63 11 1994-2003 Lambeau Field, Milwaukee County Stadium 68 12 2003-12 Gillette Stadium 68 12	1923-32 Bellevue Park, City Stadium 51 6 6	1923-32 Bellevue Park, City Stadium 51 6 6 .895

NOTE — Entering 2013, the Packers are 54-26 (.675) over the last 10 years (2003-12) at home (all at Lambeau), the sixth-best mark in the NFL and second in the NFC over that span. The New England Patriots own the league's best home record (68-12, .850) over the last 10 seasons. From 1921-71, tie games were not included in winning percentage.

that proved to be the difference in the game. Became the first defensive lineman in franchise playoff history to post an INT for a score and the first NFL defensive lineman to do so since Jacksonville's Clyde Simmons (Dec. 28, 1996). Also posted three tackles (two solo), four QB hits and two QB pressures... Vs. Pittsburgh (Super Bowl XLV, Feb. 6): Played nearly twice as many snaps as any other defensive lineman, appearing on 60 plays. Credited with two assisted tackles, four pressures and a QB hit, as he created a consistent disruption in the middle of the pocket for QB Ben Roethlisberger.

2009: Played in 14 games with one start, seeing most of his time at both end spots and as a down lineman in nickel...Also appeared in team's playoff contest...Named to the Pro Football Weekly/PFWA All-Rookie team...Saw increased time at NT in the final four games of the season with Ryan Pickett battling a hamstring injury...Registered 36 tackles (24 solo) and a sack on the season...Part of top-ranked rushing defense in the NFL (a franchise-record 83.3 yards per game), the first time in team history that the Packers finished No. 1 in the league against the run...Inactive for first two games of the season, vs. Chicago (Sept. 13) and vs. Cincinnati (Sept. 20), due to sprained ankle sustained in preseason finale at Tennessee (Sept. 3)...Signed with the team on Aug. 14 after missing the first two weeks of camp, and practiced for the first time on Aug. 17... At St. Louis (Sept. 27): Made NFL debut, seeing time at LDE, and posted an assisted tackle... Vs. Detroit (Oct. 18): Combined with Matthews to bring RB Kevin Smith down for a 1-yard loss on a fourth-and-1 run late in the first quarter. Saw limited action before tweaking his ankle in the third quarter, and did not return (coach's decision)... Vs. San Francisco (Nov. 22): Posted first career sack, bringing down QB Alex Smith for a 1-yard loss early in the second quarter... At Detroit (Nov. 26): Registered three tackles (two solo), including one for a loss. Broke through up the middle to put a huge hit on Smith for a 4-yard loss in the second quarter. Posted his first career pass defensed, batting down a Stafford pass later in the quarter...At Chicago (Dec. 13): Saw most significant action of the season at NT with Pickett inactive (hamstring), and posted two solo tackles and a QB pressure... At Pittsburgh (Dec. 20): Didn't start as team opened in nickel, but played his most snaps of the season as he worked at NT and as a down lineman in nickel. Matched season high with four tackles (one solo) and added a QB pressure... Vs. Seattle (Dec. 27): Started the first game of his career, opening at NT in place of an injured Pickett (hamstring). Recorded three tackles (two solo), including a stop of RB Julius Jones for a 4-yard loss late in the third quarter...2009 Draft: Selected with the No. 9 overall pick, just the franchise's third top-10 draft selection in the previous 17 years. Became the 15th player drafted by the Packers out of Boston College and the second in four years, joining CB Will Blackmon (2006, D4b). Also joined OL Bob Hyland as a fellow BC product selected with the No. 9 overall pick by the Packers (1967). Became only the second BC defensive player selected in the top 10, joining DE Mike Mamula (1995, Philadelphia, No. 7 overall).

COLLEGE: A three-year starter for the Eagles, posted 105 tackles (59 solo), 121/2 sacks, 321/2 tackles for loss, and nine passes defensed during his career...Nearly one-third of his tackles (321/2 of 105, 31 percent) were behind the line of scrimmage...Graduated with a degree in sociology...Senior season (2008): Was named first-team All-Atlantic Coast Conference, totaling a team-high eight sacks and 16 tackles for loss among 42 total tackles (22 solo) while starting all 13 games...Also batted down five passes...Received several All-American honors – second team by Rivals.com, third team by The Associated Press and Scout.com, and honorable mention from Pro Football Weekly and Sl.com...Became the first DT to lead the Eagles in sacks since Mike Ruth in 1985...Received the Mary M. and William H. Sullivan Jr. '37 scholarship...Led a defense that ranked seventh in the nation in run defense, allowing just 91.2 yards per game on the ground...Posted two sacks on back-to-back plays at Wake Forest (Nov. 22)... Finished his career with five tackles (tying his career high of four solo), including three for loss, one sack and one deflected

B.J.	Raji's Pro	ST.	ATIS	TIC	5											
				—Т	ackle	s—			1	Inter	cept	ions		F	umb	les
Year	<u>Team</u>	GP	GS	Tot	Solo	Asst	Sk	Yds	No	Yds	Lg	TD	PD	FF	FR	Yds
2009	Green Bay	14	1	36	24	12	1	1	0	0	0	0	1	0	0	0
2010	Green Bay	16	16	66	36	30	61/2	491/2	0	0	0	0	2	0	0	0
2011	Green Bay	16	16	43	19	24	3	15	0	0	0	0	3	0	1	1
2012	Green Bay	14	14	46	26	20	0	0	0	0	0	0	1	0	0	0
NFL to	otals (four years).	60	47	191	105	86	101/2	65½	0	0	0	0	7	0	1	1
PLAY	OFFS			—Т	ackle	s—				Inter	cepti	ons		F	umb	les
Year	<u>Team</u>	GP	GS	Tot	Solo	<u>Asst</u>	Sk	Yds	No	Yds	Lg	TD	PD	FF	FR	Yds
2009	Green Bay	1	0	1	0	1	0	0	0	0	0	0	0	0	0	0
2010	Green Bay	4	4		6		1	9	1	18	18t	1	2	0	0	0
2011	Green Bay				1		0	0	0	0	0	0	0	0	0	0
2012	Green Bay	2	2	5	2	3	0	0	0	0	0	0	0	0	0	0
_	eason		7	22	9	13		9		18	18t		2	0	0	0

Additional statistics: Career sacks — Tom Brady (2), Shaun Hill, Kevin Kolb, Eli Manning, Cam Newton, Christian Ponder, Alex Smith, Troy Smith, Matthew Stafford, Donovan McNabb (½). Rushing — 1 for 1 yard, TD in 2011.

NFL debut: at St. Louis, 9/27/09

First NFL start: vs. Seattle, 12/27/

First NFL start: vs. Seattle, 12/27/09 First NFL sack: vs. San Francisco, 11/22/09 (A.Smith)

Touchdowns (1 reg. season, 1 playoffs): at Chicago in '10 playoffs, 1/15/11, 18-yard INT return (C.Hanie); vs. Tampa Bay, 11/20/11, 1-yard run.

CAREER TRANSACTIONS

2009 Selected by Green Bay Packers as first of two choices in first round (9th overall) of '09 NFL Draft. April 26... Signed first contract. Aug. 14.

RAJI'S SINGLE-GAME CAREER HIGHS Tackles

pass in Music City Bowl vs. Vanderbilt (Dec. 31)...Redshirt season (2007): Redshirted due to academic ineligibility... On the eve of the season opener, found out about a clerical error by an academic advisor in the calculation of his credits... Spent the season practicing on the scout team...Junior season (2006): Started all 12 games and received second-team All-ACC honors...Posted 23 tackles (16 solo), 81/2 tackles for loss, three sacks, one forced fumble and three batted passes...Sophomore season (2005): Started all 12 games and recorded 27 tackles (20 solo), 6½ tackles for loss, 1½ sacks and one batted pass...Established collegiate high of six tackles (three solo), including one tackle for loss, vs. Wake Forest (Oct. 15)...Freshman season (2004): Worked his way into the DT rotation as a true freshman and posted 13 tackles (six solo) with 1½ tackles for loss.

PERSONAL: Given name Busari Raji Jr. ...Last name is pronounced RAH-jee...Nicknamed B.J. ...Born in New York City...Single...Brother, Corey, played basketball at Boston College and has split the last two seasons playing professionally in both Luxembourg and France...Appeared in ESPN promotional ads for the 2011 ESPY Awards, pitted in a fictional dance-off against John Wall of the NBA's Washington Wizards...Also appeared opposite teammates Matthews and

Rodgers in national State Farm advertisements, featuring his trademark dance move...Parents, Mamie and Busari Sr., are Pentecostal ministers...High school: An all-state, all-North Jersey and all-county honoree as a senior at Westwood Regional High (Washington Township, N.J.), when he recorded 75 tackles, 7½ sacks and four forced fumbles...A three-year starter at both G and DT, was a two-time All-Bergen County Scholastic League selection... Was selected to play in the 2004 Governor's Bowl, which pits the top seniors in New Jersey against those from New York...Was part of a state championship team as a freshman in 2000, and also lettered in basketball his freshman and sophomore years...Community involvement: Participated in the "Pro vs. GI Joe" event, playing an Xbox game against a solider overseas; also spent time with soldier's family and local military in attendance... Coached youth football and youth basketball in New Jersey... Hobbies/interests: Enjoys playing video games and watching movies, naming Life as his favorite film... Has also recently learned how to play different card games and calls himself an aspiring poker shark...Has an appreciation for the history of the NFL and enjoys meeting former players and contributors... Also has an interest in player personnel and has expressed a desire to potentially pursue the field following his playing career...Residence: Washington Township, N.J.

B.J. RAJI GAME-BY-GAME

2009	', G	REEN	В	AY				
Data	0	OD OC T-4	0-	A - CI-	Val last	Valla.	TO DO	

	Opp	<u>GP</u>	<u>65</u>	<u>10t</u>	50	AS	SK	Yα	<u>inτ</u>	<u>Y Q</u>	Lg	<u> 10</u>	<u> </u>	<u>FF</u>	<u>FK</u>
	Chi-W	1				(ina	ctiv	e —	an	kle)					
	Cin-L					(ina	ctiv	e —	an	kle)					
at	StL-W	/ 1	0	1	0	1	0	0	0	0	0	0	0	0	0
at	Min-L	. 1	0	4	2	2	0	0	0	0	0	0	0	0	0
	Det-W	1 1	0	1	1	0	0	0	0	0	0	0	0	0	0
at	Cle-W	1	0	2	2	0	0	0	0	0	0	0	0	0	0
	Min-L	. 1	0	2	2	0	0	0	0	0	0	0	0	0	0
at	TB-L	1	0	3	2	1	0	0	0	0	0	0	0	0	0
	Dal-W	1	0	3	2	1	0	0	0	0	0	0	0	0	0
	SF-W	1	0	1	1	0	1	1	0	0	0	0	0	0	0
at	Det-W	1 1	0	3	2	1	0	0	0	0	0	0	1	0	0
	Bal-W	1	0	3	2	1	0	0	0	0	0	0	0	0	0
at	Chi-W	1	0	2	2	0	0	0	0	0	0	0	0	0	0
at	Pit-L	1	0	4	1	3	0	0	0	0	0	0	0	0	0
	Sea-V	<i>l</i> 1	1	3	2	1	0	0	0	0	0	0	0	0	0
at	Ari-W	1	0	4	3	1	0	0	0	0	0	0	0	0	0
)TA	LS	14	1	36	24	12	1	1	0	0	0	0	1	0	0
at	Ari-L	1	0	1	0	1	0	0	0	0	0	0	0	0	0
	at at at at at at	Chi-W Cin-L at StL-W at Min-L Det-W at Cle-W Min-L at TB-L Dal-W SF-W at Det-W at Det-W at Chi-W at Pit-L Sea-W	Chi-W Cin-W Cin-W Cin-W Cin-W 1 at St.L-W 1 at Min-L 1 at Cle-W 1 min-L 1 at TB-L 1 Dal-W 1 SF-W 1 at Det-W 1 at Det-W 1 at Chi-W 1 at Pit-L 1 at Chi-W 1 at At Ti-L 1 at At Ti-L 1 at Ti-L 1 at Ti-L 1 at Chi-W 1 at Chi-W 1 at At At-W 1 at At-M 1	Chi-W Cin-L at StL-W 1 0 at Min-L 1 0 Det-W 1 0 Min-L 1 0 at TB-L 1 0 Dal-W 1 0 at TB-L 1 0 Dal-W 1 0 at Det-W 1 0 at TB-L 1 0 Dal-W 1 0 Bal-W 1 0 at Det-W 1 0 Bal-W 1 0 Sea-W 1 1 Sea-W 1 1 Sea-W 1 1 Outlined Tal-M 1 0 TALLS 14 1	Chi-W Cin-L at StL-W 1 0 1 at Min-L 1 0 4 Det-W 1 0 1 at Cle-W 1 0 2 Min-L 1 0 2 at TB-L 1 0 3 Dal-W 1 0 1 at Det-W 1 0 3 Bal-W 1 0 3 Bal-W 1 0 3 Bal-W 1 0 3 Bal-W 1 0 3 At Chi-W 1 0 2 at Tit-L 1 0 4 Sea-W 1 1 3 at Ari-W 1 0 4 JTALS 14 1 36	Chi-W Cin-L at StL-W 1 0 1 0 at Min-L 1 0 4 2 Det-W 1 0 1 1 at Cle-W 1 0 2 2 Min-L 1 0 2 2 at TB-L 1 0 3 2 Dal-W 1 0 1 3 2 SF-W 1 0 1 1 at Det-W 1 0 3 2 Bal-W 1 0 3 2 Bal-W 1 0 3 2 at Chi-W 1 0 3 2 at Chi-W 1 0 3 2 at Chi-W 1 0 3 2 at Ari-W 1 0 4 1 Sea-W 1 1 3 2 at Ari-W 1 0 4 3	Chi-W Cin-L Cin-L Cin-L Cin-L Cin-L Cin-L Cin-C Cin-L Cin-C Cin-L Cin-C C Cin-C C Cin-C C Cin-C C C C C C C C C C C C C C C C C C C	Chi-W Cin-L (inactiv. (ina	Chi-W Cin-L (inactive — (inact	Chi-W Cin-L Cin-L Cin-L Cin-L Cin-C Cin-L Cinactive — and (inactive — and (ina	Chi-W Cin-L Cin-L Cin-W Cin-L Cin-C C Cin-C Cin-C C Cin-C C Cin-C Cin-C C Cin-C C Cin-C C Cin-C C C Cin-C C C C C C C C C C C C C C	Chi-W Cin-L Cinactive — ankle) (inactive — ankle) (Chi-W Cin-L (inactive — ankle) (Chi-W Cin-L (inactive — ankle) (Cin-L Cinactive — ankle; at StL-W 1 0 1 0 1 0 0 0 0 0 0 0 0 0 0 Det-W 1 0 1 1 0 0 0 0 0 0 0 0 0 0 Det-W 1 0 1 1 0 0 0 0 0 0 0 0 0 0 Distribution 1 0 2 2 0 0 0 0 0 0 0 0 0 0 Air Cle-W 1 0 2 2 0 0 0 0 0 0 0 0 0 0 0 Air TB-L 1 0 2 2 0 0 0 0 0 0 0 0 0 0 0 Dal-W 1 0 3 2 1 0 0 0 0 0 0 0 0 0 0 SF-W 1 0 1 1 0 1 1 0 0 0 0 0 0 0 0 0 0 TB-W 1 0 3 2 1 0 0 0 0 0 0 0 0 0 0 Air TB-L 1 0 3 2 1 0 0 0 0 0 0 0 0 0 0 Air TB-L 1 0 3 2 1 0 0 0 0 0 0 0 0 0 0 Air TB-L 1 0 3 2 1 0 0 0 0 0 0 0 0 0 0 Air TB-L 1 0 3 2 1 0 0 0 0 0 0 0 0 0 0 Air TB-L 1 0 3 2 1 0 0 0 0 0 0 0 0 0 0 Air TB-L 1 0 3 2 1 0 0 0 0 0 0 0 0 0 0 Air TB-L 1 0 3 2 1 0 0 0 0 0 0 0 0 0 0 Air TB-L 1 0 3 2 1 0 0 0 0 0 0 0 0 0 0 Air TB-L 1 0 3 2 1 0 0 0 0 0 0 0 0 0 0 SE-W 1 1 3 3 2 1 0 0 0 0 0 0 0 0 0 0 SE-W 1 1 3 3 2 1 0 0 0 0 0 0 0 0 0 0 SE-W 1 1 3 3 2 1 0 0 0 0 0 0 0 0 0 0 TB-L 1 0 4 3 1 0 0 0 0 0 0 0 0 0 0 TB-L 1 1 3 6 24 12 1 1 0 0 0 0 0 0 0 0 0

NFC Wild Card Playoff

2010, GREEN BAY

Date Opp	GP	GS	Tot	So	As	Sk	Yd	Int	Υd	Lg	TD	PD	FF	FR
09/12 at Phi-W	1	1	3	3	0	1	9	0	0	Ō	0	0	0	0
09/19 Buf-W	1	1	3	1	2	0	0	0	0	0	0	0	0	0
09/27 at Chi-L	1	1	3	0	3	0	0	0	0	0	0	0	0	0
10/03 Det-W	1	1	2	1	1	1	9	0	0	0	0	0	0	0
10/10 at Was-L	. 1	1	6	3	3	1/2	31/2	0	0	0	0	0	0	0
10/17 Mia-L	1	1	8	7	1	0	0	0	0	0	0	1	0	0
10/24 Min-W	1	1	5	2	3	0	0	0	0	0	0	0	0	0
10/31 at NYJ-W	/ 1	1	3	2	1	0	0	0	0	0	0	0	0	0
11/07 Dal-W	1	1	3	1	2	0	0	0	0	0	0	0	0	0
11/21 at Min-W	1	1	5	2	3	0	0	0	0	0	0	0	0	0
11/28 at AtI-L	1	1	4	2	2	0	0	0	0	0	0	0	0	0
12/05 SF-W	1	1	4	2	2	1	6	0	0	0	0	0	0	0
12/12 at Det-L	1	1	3	1	2	0	0	0	0	0	0	0	0	0
12/19 at NE-L	1	1	6	5	1	2	17	0	0	0	0	0	0	0
12/26 NYG-V	V 1	1	4	3	1	1	5	0	0	0	0	0	0	0
01/02 Chi-W	1	1	4	1	3	0	0	0	0	0	0	1	0	0
'10 TOTALS	16	16	66	36	30	61/2	49½	0	0	0	0	2	0	0
01/09 at Phi-W	1	1	5	3	2	0	0	0	0	0	0	1	0	0
01/15 at Atl-W2	1	1	2	1	1	1	9	0	0	0	0	0	0	0
01/23 at Chi-W	₃ 1	1	3	2	1	0	0	1	18	18t	1	1	0	0
02/06 Pit-W4	1	1	2	0	2	0	0	0	0	0	0	0	0	0
PLAYOFFS	4	4	12	6	6	1	9	1	18	18t	1	2	0	0

NFC Wild Card Playoff; NFC Divisional Playoff; NFC Championship; Super Bowl XLV, North Texas

2011 CDEEN DAY

2011	, Gr	T E	-	IA	D	H I	1								
Date	Opp	GP	GS	Tot	So	As	Sk	Yd	Int	Yd	Lg	TD	PD	FF	FR
09/08	NO-W	1	1	4	3	1	0	0	0	0	0	0	2	0	0
09/18 at	Car-W	1	1	4	3	1	1	12	0	0	0	0	0	0	0
09/25 at	Chi-W	1	1	1	0	1	0	0	0	0	0	0	0	0	0
10/02	Den-W	/ 1	1	3	1	2	0	0	0	0	0	0	0	0	0
10/09 at	Atl-W	1	1	3	2	1	0	0	0	0	0	0	0	0	0
10/16	StL-W	1	1	4	1	3	0	0	0	0	0	0	0	0	0
10/23 at	Min-W	/ 1	1	6	2	4	1	0	0	0	0	0	0	0	0
11/06 at	SD-W	1	1	2	1	1	0	0	0	0	0	0	0	0	0
11/14	Min-W	/ 1	1	1	0	1	0	0	0	0	0	0	0	0	0
11/20	TB-W	1	1	1	0	1	0	0	0	0	0	0	1	0	0
11/24 at	Det-W	1	1	2	1	1	1	3	0	0	0	0	0	0	0
12/04 at	NYG-V	۷1	1	2	1	1	0	0	0	0	0	0	0	0	1
12/11	Oak-W	1	1	2	1	1	0	0	0	0	0	0	0	0	0
12/18 at	KC-L	1	1	2	1	1	0	0	0	0	0	0	0	0	0
12/25	Chi-W	1	1	3	1	2	0	0	0	0	0	0	0	0	0
01/01	Det-W	1	1	3	1	2	0	0	0	0	0	0	0	0	0
'11 TOT	ALS	16	16	43	19	24	3	15	0	0	0	0	3	0	1
01/15	NYG-L	±1	1	4	1	3	0	0	0	0	0	0	0	0	0
										NFC	D	ivisi	iona	I P	layoff

2012 GREEN BAY

-01-	., 🔾	_	_			_									
Date	Opp	GP	GS	Tot	So	As	Sk	Yd	<u>Int</u>	Yd	Lg	TD	PD	FF	FR
09/09	SF-L	1	1	2	1	1	0	0	0	0	0	0	0	0	0
09/13	Chi-W	1	1	5	2	3	0	0	0	0	0	0	0	0	0
09/24 at	Sea-L	1	1	6	2	4	0	0	0	0	0	0	0	0	0
09/30	NO-W	1	1	2	1	1	0	0	0	0	0	0	0	0	0
10/07 at	Ind-L	1	1	1	1	0	0	0	0	0	0	0	0	0	0
10/14 at	Hou-W	1				(ir	acti	ve -	— a	ınkl	e)				
10/21 at	StL-W					(ir	acti	ve -	— a	ınkl	e)				
10/28	Jax-W	1	1	3	1	2	0	0	0	0	0	0	0	0	0
11/04	Ari-W	1	1	0	0	0	0	0	0	0	0	0	0	0	0
11/18 at	Det-W	1	1	1	1	0	0	0	0	0	0	0	0	0	0
11/25 at	NYG-L	. 1	1	4	3	1	0	0	0	0	0	0	0	0	0
12/02	Min-W	1	1	4	1	3	0	0	0	0	0	0	0	0	0
12/09	Det-W	1	1	8	5	3	0	0	0	0	0	0	0	0	0
12/16 at	Chi-W	1	1	3	2	1	0	0	0	0	0	0	0	0	0
12/23	Ten-W	1	1	2	1	1	0	0	0	0	0	0	1	0	0
12/30 at	Min-L	1	1	5	5	0	0	0	0	0	0	0	0	0	0
12 TOT	ALS	14	14	46	26	20	0	0	0	0	0	0	1	0	0
01/05	Min-W	h 1	1	2	1	1	0	0	0	0	0	0	0	0	0
01/12 at	SF-L ²	1	1	3	1	2	0	0	0	0	0	0	0	0	0
PLAYO	FFS	2	2	5	2	3	0	0	0	0	0	0	0	0	0
			NI	C V	Vild	Car	d P	layo	ff;	NFO	C D	ivis	iona	ı P	layoff

RICHARDSON



PRO HIGHLIGHTS:

- ➤ One of four non-drafted free agents to emerge from training camp to make the team's opening-day roster in 2012.
- > Battled a hamstring injury early in the regular season before appearing in five games, but then suffered a neck injury that landed him on injured reserve. Dec. 1.
- > Saw almost all of his playing time come on special teams where he made an immediate impact upon returning to action, collecting four coverage tackles in his five games.
- Made the team following a strong preseason in which he led the club with 16 tackles (12 solo) and a fumble recovery.

2012 SEASON: Created a role for himself amidst a young group of safeties in training camp who competed for playing time behind starters Morgan Burnett and Charles Woodson... Established himself on special teams, where his combination of size and speed made him a factor on the various coverage units...Also took advantage of extended playing time late in games to lead the club with 16 tackles (12 solo) and a fumble recovery during the preseason...Joined T Don Barclay, WR Jarrett Bovkin and LB Dezman Moses as the four non-drafted free agents to make the opening-day roster in 2012...Suffered a hamstring injury just before the start of the regular season and was a gameday inactive for the first six games...Returned to play in five games in the middle of the season before sustaining a neck injury at the N.Y. Giants in Week 12 and ultimately landing on injured reserve on Dec. 1...For the season, posted four tackles on special teams and a solo stop in limited action on defense... At St. Louis (Oct. 21): Returned to practice during the week and made his NFL debut on special teams against the Rams, but did not record any statistics... Vs. Jacksonville (Oct. 28): Once again played on special teams, making his first career coverage tackle as a member of the kickoff team... Vs. Arizona (Nov. 4): Appeared on special teams and led the coverage units with two tackles, one each on both the kickoff and punt teams...At Detroit (Nov. 18): Saw the first scrimmage action of his career in the second half, coming on in place of M.D. Jennings, who was being treated for cramps. Appeared on 15 defensive plays and finished with one solo tackle. Also posted a tackle on the kickoff coverage unit.

COLLEGE: A four-year letterman for the Commodores who started 31 consecutive games and finished his career with 256 tackles, including 18 tackles for loss, three sacks, an INT and 10 passes defensed...College teammate of Packers CB Casey Hayward...Majored in human organization development and earned his degree this past offseason...Senior season (2011): Started all 13 games and finished second on the team with 63 total tackles...Posted his first career interception in a win vs. Ole Miss (Sept. 17)...Contributed six tackles and a sack vs. Georgia (Oct. 15)...Tied his career high with 10 stops and added a sack at Florida (Nov. 5)...Junior season (2010): Set career highs in tackles (98) and tackles for loss (seven)...Ranked fourth in the SEC in solo tackles (5.2 per game)...Recorded four or more tackles in every game...Posted double-digit tackles in three consecutive games vs. LSU (Sept. 11), at Ole Miss (Sept. 18) and at Connecticut (Oct. 2)...Contributed three passes defensed at Arkansas (Oct. 30)...Named team's Defensive Player

AT A GLANCE ...

 An intriguing defensive and special teams prospect who saw his rookie season limited by injuries and appeared in just five games.



- Was one of four non-drafted free agents to make the club's opening-day roster in 2012, joining T Don Barclay, WR Jarrett Boykin and LB Dezman Moses.
- Made the team on the strength of a solid preseason that saw him lead the defense with 16 tackles (12 solo) and a fumble recovery.
- Started the final 31 games of his college career at Vanderbilt, where he was a teammate of Packers CB Casey Hayward on a squad quarterbacked by Aaron Rodgers' younger brother, Jordan.
- Was born on the grounds of Fort Campbell, the U.S. Army base on the Kentucky/Tennessee border. His mother, Sandra, served in the Army and has been a registered nurse for close to 20 years.

of the Week after a nine-tackle performance vs. Tennessee (Nov. 20)... Sophomore season (2009): Started 10 games and earned the team's Hustle Award following the season... Finished second on the team with 43 solo tackles and registered 84 stops overall... Posted 10 tackles and forced a fumble vs. Mississippi State (Sept. 19)... Named the team's Defensive Player of the Week after making 11 stops vs. Kentucky (Nov. 14)... Freshman season (2008): One of just three true freshmen to play for the Commodores, appearing in 12 games... Named team's top special teams player for the game vs. Florida (Nov. 8) and win at Kentucky (Nov. 15)... Recovered a muffed punt for a touchdown in a win over Boston College in the Gaylord Music City Bowl (Dec. 31).

PERSONAL: Given name Seandre Antonio Richardson... Born at the U.S. Army Base at Fort Campbell in Clarksville, Tenn. ... His mother, Sandra, served in the Army and has been a nurse for more than 18 years...Single...Brother, Darnell Jr., plays football at Alabama State...Is also a family friend of retired NBA center Theo Ratliff...Received a key to the city of his hometown, Linden, Ala., after signing with the Packers...High school: Starred at QB, RB, WR, S and CB for Linden (Ala.) High...Lettered four years in football and basketball and also participated in track for one year...Posted 101 tackles and three interceptions as a senior...Led the basketball team in rebounding... Earned school's leadership award and was the first person from Linden High to receive a Division I scholarship... Community involvement: Heavily involved in the community, working at a nursing home in high school and the Murtha O'Bryan Center in Nashville, mentoring youths and volunteering to help at homeless shelters during the holidays...Coached young Packers fans at the 2013 Junior Power Pack Clinic... Hobbies/interests: Enjoys playing basketball, spending time with his family and friends, hunting, fishing and riding four-wheelers...Lists his favorite athlete as Kobe Bryant, favorite TV show as Meet the Browns, favorite movie as Life and favorite musical artist as Lil Wayne.

SEAN RICHARDSON'S PRO STATISTICS

				—Т	ackle	s—				Inter	cepti	ons		F	umb	les
Year	<u>Team</u>	GP	GS	Tot	Solo	<u>Asst</u>	Sk	Yds	No	Yds	Lg	TD	PD	FF	FR	Yds
2012	Green Bay	5	0	1	1	0	0	0	0	0	Ō	0	0	0	0	0
On init	ired reserve for Paci	kers'	two a	ames	durina	2012	plavo	ffs								

Additional statistics: Special teams tackles — 4 in 2012.

NFL debut: at St. Louis, 10/21/12

CAREER TRANSACTIONS

■2012 Signed by Green Bay Packers as non-drafted free agent, May 8...Placed on injured reserve (neck), Dec. 1.

SEAN RICHARDSON GAME-BY-GAME

2012, GREEN BAY

-011	-, -:	_			_	_									
Date	Opp	GP	GS	Tot	So	As	Sk	Υd	Int	Υd	Lg	TD	PD	FF	FR
09/09	SF-L							(ina	ctive	:)					
09/13	Chi-W							(ina	ctive	(:					
09/24 at	Sea-L					(ina	ctiv	ė —	har	nst	ring)			
09/30	NO-W					(ina	ctiv	e —	har	nst	ring)			
10/07 at	Ind-L					(ina	ctiv	e —	har	nst	ring)			
10/14 at	Hou-W	/				(ina	ctiv	e —	har	nst	ring)			
10/21 at	StL-W	1	0	0	0	0	0	0	0	0	0	0	0	0	0
10/28	Jax-W	1	0	0	0	0	0	0	0	0	0	0	0	0	0
11/04	Ari-W	1	0	0	0	0	0	0	0	0	0	0	0	0	0
11/18 at	Det-W	1	0	1	1	0	0	0	0	0	0	0	0	0	0
11/25 at	NYG-L	. 1	0	0	0	0	0	0	0	0	0	0	0	0	0
12/02	Min-W	1			(inju	red	rese	rve	_	nec	k)			

Date	Opp	GP (GS T	ot S	o As	Sk	Yd	Int	Υd	Lg '	TD I	PD	FF I	FR
12/09	Det-W	I			(inju	red	rese	rve -	_	necl	k)			
12/16 at	Chi-W	1			(inju	red	rese	rve -	-	necl	K)			
12/23	Ten-V	V			(inju	red	rese	rve -	-	necl	k)			
12/30 at	Min-L				(inju	red	rese	rve -	_	necl	K)			
'12 TOT	ALS	5	0	1	1 0	0	0	0	0	0	0	0	0	0
01/05	Min-V	V1			(inju	red	rese	rve -	-	necl	K)			
01/12 at	SF-L ²				(inju	red	rese	rve -	_	necl	K)			
PLAYO	FFS	-	-	-		-	-	-	-	-	-	-	-	-
		481	FO 1	4/21-1	0	DI-		SAIF	~ -			-1 -	M	-44

NFC Wild Card Playoff; NFC Divisional Playoff

MOST PRO BOWLS WITH THE PACKERS, BY POSITION

Quai	terbacks	
9	Brett Favre	1992-93, 1995-97, 2001-03, 2007
4	Bart Starr	1960-62, 1966
3	Aaron Rodgers	2009, 2011-12
	Larry Craig	1939, 1941-42
	Cecil Isbell	1938, 1941-42
Runn	ing Backs	
5	Jim Taylor	1960-64
4	Ahman Green	2001-04
3	John Brockington	1971-73
	Clarke Hinkle	1938-40
2	Paul Hornung	1050 60

Billy Grimes.....

5-97, 2001-03, 2007	4	Clay Matthews	2009-12
1960-62, 1966		Bill Forester	1959-62
2009, 2011-12	3	Fred Carr	1970, 1972, 1975
1939, 1941-42		Dave Robinson	1966-67, 1969
1938, 1941-42		Roger Zatkoff	1954-56
	Defen	sive Backs	
1960-64	8	S Willie Wood	1962, 1964-70
2001-04	5	CB Herb Adderley	1963-67
1971-73	4	S LeRoy Butler	1993, 1996-98
1938-40		DB Bobby Dillon	1955-58
1959-60		CB Charles Woodson	2008-11
1950-51	3	S Nick Collins	2008-10

Linebackers

Special Teams



W	ide Receivers
7	James Lofton1978, 1980-85
5	Sterling Sharpe1989-90, 1992-94
4	Donald Driver 2002, 2006-07, 2010
	Billy Howton1952, 1955-57
	Don Hutson1938, 1940-42
T:	uha Eusla

Tie	ght Ends
3	Mark Chmura1995, 1997-98
	Paul Coffman1982-84
	Bubba Franks2001-03
1	Keith Jackson1996
	Ron Kramer

	Non Kramer		1902
01	ffensive Line		
9	T Forrest Gregg	.1959-64,	1966-68
7	C Jim Ringo		1957-63
5	G Gale Gillingham	1969-71	1973-74

De	efensive Line
6	DE Reggie White 1993-98
5	DE Willie Davis 1963-67
4	DT Henry Jordan 1960-63, 1966

A speedy quarterback in a run-oriented Southern Cal offense, Willie Wood went undrafted in 1960. After signing Wood as a free agent, Vince Lombardi moved him to defense, where he launched a Hall of Fame career that included eight Pro Bowl selections.

2	K Chester Marcol1972, 1974
1	KR Roell Preston
	ST Travis Jervey
	KR Steve Odom
	K Don Chandler

MOS	T PRO BOWLS, WITH GREEN BAY
9	QB Brett Favre1992-93, 1995-97, 2001-03, 2007
	T Forrest Gregg1959-64, 1966-68
8	S Willie Wood
7	WR James Lofton
	C Jim Ringo
6	DE Reggie White1993-98
5	CB Herb Adderley
	DE Willie Davis
	G Gale Gillingham
	WR Sterling Sharpe1989-90, 1992-94
	FB Jim Taylor
4	S LeRoy Butler
	LB Fred Carr
	DB Bobby Dillon1955-58
	WR Donald Driver
	LB Bill Forester
	RB Ahman Green 2001-04
	WR Billy Howton
	E Don Hutson
	QB Cecil Isbell
	DT Henry Jordan
	LB Clay Matthews
	QB Bart Starr
	CB Charles Woodson

RODGERS



AARON RODGERS

QUARTERBACK - CALIFORNIA

Ninth NFL Season Ninth Packers Season

Ht: 6-2 Wt: 225 • Born: December 2, 1983 • NFL Games Played/Started: 85/78 • Acquired: D1-05

PRO HIGHLIGHTS:

- ➤ Ranks No. 1 in NFL history (min. 1,500 attempts) with a career passer rating of 104.9, more than eight points ahead of No. 2 Steve Young (96.8).
- ➤ Also ranks No. 1 in league history in career INT percentage (1.73) and TD/INT ratio (3.72, 171/46) and ranks No. 2 in career completion percentage (65.7).
- ➤ In the franchise record books for a single season, holds four of the top five marks for passer rating (2009-12), two of the top three for passing TDs (2011-12), three of the top four for completion percentage (2010-12) and two of the top three for passing yards (2009, 2011).
- ➤ Posted 21,332 passing yards from 2008-12, the most in NFL history by a QB in his first five seasons as a starter.
- ➤ In 78 career regular-season starts (52-26 record), has posted 28 games with 300-plus passing yards, 43 without an interception and 46 with a 100-plus passer rating.
- ➤ Has been selected to the Pro Bowl three of the last four seasons (2009, 2011-12) and was named the NFC's starting QB each of the past two seasons.
- ➤ Has helped the Packers average 28.1 points per game in his 78 career regular-season starts, No. 1 among NFL quarter-backs since 1950 (min. 50 starts).
- ➤ Has registered a 100-plus passer rating each of the past four seasons (2009-12), joining Young (1991-94) as the only QBs in NFL history to accomplish that feat.
- > Set an NFL record among QBs whose careers started since 1970 with 43 games with a plus-100 passer rating in his first 75 starts, topping Tony Romo's mark of 40.
- > When he hit the 150-TD mark for his career (Week 7 of 2012, at St. Louis), he had thrown just 42 INTs to that point, the fewest in NFL history as he surpassed Dan Marino's mark of 69 INTs at the time of his 150th career TD pass.
- Leads the league with 43 zero-INT games since 2008. Enters the 2013 season having not had a two-INT game in 39 straight regular-season starts, the longest streak by a QB since the 1970 AFL-NFL merger.
- Also enters the 2013 season having not thrown an INT in 144 consecutive passing attempts in the regular season, the longest current streak in the league.
- ➤ Since taking over as the starter in 2008, ranks No. 1 in the NFL in passer rating (105.6) and yards per attempt (8.19) and No. 2 in the league in passing yards (21,332), passing TDs (170), INT percentage (1.7) and 25-yard passes (183).
- ➤ Is the only QB in NFL history to register two seasons with 500-plus attempts and seven or fewer INTs (2009 and 2011) and is the only 4,000-yard passer in league annals to throw six or fewer INTs (2011).
- ➤ Is the lone NFL QB since the merger to post four or more consecutive 110-plus rating games in three straight seasons (Weeks 3-4, 6-7 in 2009; Week 9, Weeks 11-13 in 2010; Weeks 1-7, 9-12 in 2011).
- > Threw a TD pass in 35 consecutive regular-season games at home from 2008-12, the second-longest streak in NFL his-

AT A GLANCE ...

 His career passer rating of 104.9 ranks No. 1 in NFL history (min. 1,500 attempts), more than eight points ahead of No. 2 Steve Young (96.8).



- Ranks No. 1 in league history in career INT percentage (1.73) and TD/INT ratio (3.72, 171/46) and ranks No. 2 in career completion percentage (65.7).
- Posted 21,332 passing yards from 2008-12, the most in NFL history by a QB in his first five seasons as a starter.
- In 78 career regular-season starts (52-26 record), has posted 28 games with 300-plus passing yards, 43 without an interception and 46 with a 100-plus passer rating.
- Has been selected to the Pro Bowl three of the last four seasons (2009, 2011-12) and was named the starting QB for the NFC each of the past two seasons.
- In 2011, set an NFL record with a 122.5 passer rating and set franchise records for TD passes (45), passing yards (4,643), completion percentage (68.3), yards per attempt (9.25), TD/INT ratio (7.50) and 300-yard games (eight) on his way to earning NFL Most Valuable Player honors from The Associated Press.
- Became only the fourth QB in NFL history to throw for 300 yards and three TDs with no INTs in a Super Bowl, taking home game MVP honors for Green Bay's win over Pittsburgh in Super Bowl XIV
- Went 17-5 as a starter at Cal, taking over in Week 5 of the 2003 season. Threw 43 TDs with only 13 interceptions over the course of his career and finished with a 150.27 career passing efficiency mark, the best in school history.

tory behind only Marino's 39-game streak from 1983-88.

- ➤ His combined passer rating of 114.9 from 2011-12 was the best two-season passer rating in NFL history (min. 700 attempts), topping Peyton Manning's 113.0 rating from 2004-05.
- > Set the franchise record for the most passing TDs over a two-season span with 84 from 2011-12, which is also No. 2 in NFL history behind only Drew Brees' 89 from 2011-12.
- Led the league in passer rating (108.0), TD percentage (7.1) and TD/INT ratio (4.88, 39/8) in 2012 and finished No. 2 in passing TDs (39) and No. 3 in completion percentage (67.2).
- Threw 25 TD passes in the first nine games in 2012, becoming the first QB in NFL history to throw 25-plus TD passes in the opening nine contests of two different seasons (28 TDs in 2011).
- ➤ Set the NFL single-season record for passer rating with a 122.5 rating in 2011, topping the previous mark held by Manning (121.1 in '04). Was the first Packer to lead the league in the category since the system was implemented in 1973.
- In 2011, set league records for the most 100-plus rating games (13), most 110-plus rating games (12) and tied the NFL mark for the most 140-plus rating games (four).
- ➤ Also in 2011, set franchise records for TD passes (45), passing yards (4,643), completion percentage (68.3), yards per attempt (9.25), TD/INT ratio (7.50), 300-yard games (eight), and tied the team mark for INT percentage (1.20) on his way to earning NFL Most Valuable Player honors from The Associated Press.

➤ Became only the fourth QB in NFL annals to throw for 300 yards/three TDs/zero INTs in a Super Bowl, taking home game MVP honors for Green Bay's win over Pittsburgh in Super Bowl XLV.

➤ Is the only QB in NFL history to throw for more than 4,000 yards in each of his first two seasons (2008-09) as a starter.

➤ Has a 110.1 passer rating in divisional games, the best career passer rating in league history since the NFL went to a divisional format in 1967.

➤ With 18 career rushing TDs, ranks No. 2 in franchise history among QBs behind only Tobin Rote (29). Joins Rote (1954-56) as the only QBs in team annals to post three straight seasons with four-plus rushing TDs (2008-10).

➤ Has rushed for 250-plus yards each of the past four seasons (2009-12), joining Rote (five straight, 1954-58) as the only QBs in team history to accomplish that feat.

➤ Has been named NFC Offensive Player of the Week seven times in his career (Weeks 13 and 16 of 2010; Weeks 1, 4 and 9 in 2011; Weeks 4 and 6 in 2012) and NFC Offensive Player of the Month six times (October 2009, December 2010, September, October and November 2011, and October 2012).

2012 SEASON: Started all 16 regular-season games and both playoff contests...Selected to the Pro Bowl for the second straight season and third time in four seasons...Named the starting QB for the NFC squad for the second consecutive season but did not participate in the game due to ankle and knee injuries...Earned second-team All-Pro honors from AP...Was named to the All-NFC team by Pro Football Weekly/PFWA... Completed 371 of 552 passes (67.2 percent) for 4,295 yards and 39 TDs with just eight INTs for a 108.0 passer rating...Led the league in passer rating for the second straight season and also led the league in TD percentage (7.1) and TD/INT ratio (4.88, 39/8)...Became the first NFL quarterback to lead the league in passer rating in back-to-back seasons since Peyton Manning did so in three straight seasons (2004-06)...Threw 39 TD passes, good for No. 2 in the league and tied for No. 2 in single-season team annals behind only his 45 in 2011... Threw 25 TD passes in the opening nine games of the season, becoming the first QB in NFL history to throw 25-plus TD passes in the first nine games in two different seasons (28 TD passes in 2011)...Finished No. 3 in the league in completion percentage (67.2), good for No. 2 in team history behind only his 68.3 percentage in '11...Ranked No. 1 in the NFL in passer rating (110.8) and yards per attempt (9.01) on third down... Finished No. 2 in the league in passer rating (109.9) and TD percentage (36.4) in the red zone...Ranked No. 4 in the NFL in passer rating (117.4) and No. 2 in TD passes (14) against the blitz...Vs. San Francisco (Sept. 9): Opened the season by completing 30 of 44 passes for 303 yards and two TDs with one INT. It marked one of only two 300-yard passing games by a QB against the 49ers on the season... Vs. New Orleans (Sept. 30): Earned NFC Offensive Player of the Week honors for his performance, connecting on 31 of 41 passes for 319 yards and four TDs. Helped the offense produce a season-high 30 first downs, the most by the Packers since they had 31 at Detroit on Nov. 12, 1989...At Indianapolis (Oct. 7): Completed 21 of 33 passes for 243 yards and three TDs with one INT. Led the team in rushing with a regular-season careerhigh 57 yards on five carries (11.4 avg.)... At Houston (Oct. 14): Had one of the finest performances of his prolific career, completing 24 of 37 passes for 338 yards and a career-high six TDs. The six TD passes tied Matt Flynn (vs. Detroit, Jan. 1, 2012) for the single-game franchise record. Became just the fourth QB in NFL history to throw for 330-plus yards, six TDs and no INTs in a game, joining Tom Brady, Mark Rypien and Y.A. Tittle. Was named the NFC Offensive Player of the Week for his performance... At St. Louis (Oct. 21): Continued his momentum by throwing for 342 yards and three TDs on 30-

of-37 passing with no INTs. His 81.1 completion percentage was the second highest of his career and set a team record among QBs with 35-plus attempts in a game. His three TD passes gave him 16 between Weeks 4-7, a franchise record for the most TD passes over a four-game span. His 5-yard TD pass to WR Randall Cobb in the third quarter was the 150th in Rodgers' career in the regular season. With the TD pass, he broke Marino's record (69) for the fewest career INTs (42) at the time of his 150th career TD pass. Reached the 150-TD mark in his 76th career game, the second-best mark in NFL history behind only Marino (62)... Vs. Jacksonville (Oct. 28): Connected on 22 of 35 passes for 186 yards and two TDs, the second of which moved him past Bart Starr for No. 2 all-time in franchise history with 153. The two TD throws gave him 21 TD passes in the first eight games as he became the first QB in NFL history to throw for 20-plus TDs in the opening eight games of back-to-back seasons. Also set the franchise record for the most TD passes over a five-game span with 18...At Detroit (Nov. 18): Completed 19 of 27 passes for 236 yards and two TDs with one INT. His 106.4 passer rating was his ninth consecutive 100-plus rating in indoor games (including postseason). Threw a game-winning 22-yard TD pass to Cobb with 1:55 remaining to give Green Bay a 21-20 lead in the 24-20 win... At Chicago (Dec. 16): Led an efficient offensive effort to help the Packers clinch their second straight NFC North title. The win marked Green Bay's 12th straight in the division, tied for the longest streak in the league since realignment in 2002. Connected on 23 of 36 attempts for 291 yards and three TDs with no INTs. Fired all three of his TD passes to WR James Jones on a series of four possessions between the second and third quarters that turned a 7-0 deficit into a 21-7 lead...Vs. Tennessee (Dec. 23): Led the Packers to a 55-7 win, a point total that was tied for the third most in franchise history and the most since Oct. 2, 1983 (55 vs. Tampa Bay). Threw for 342 yards and three TDs with no INTs on 27-of-38 passing for a 125.1 passer rating before being relieved early in the fourth quarter ... At Minnesota (Dec. 30): Threw for a season-high 365 yards and four TDs with no INTs on 28of-40 passing. The 131.8 passer rating was the fifth highest of his career on the road as the Packers put up 34 points, their most in Minnesota since 2004... Vs. Minnesota (NFC Wild Card, Jan. 5): Continued his postseason efficiency, completing 23 of 33 passes for 274 yards and a TD with no INTs in what was the first home playoff victory of his career as a starter. Finished with a 104.9 passer rating, his fifth of 100-plus in seven postseason starts.

2011: Started 15 contests, resting the final game, and earned league MVP honors...Also started the team's playoff contest...Completed 343 of 502 passes (68.3 percent) for 4,643 yards and 45 TDs with just six INTs... Was also named first-team All-Pro by AP, Pro Football Weekly/PFWA, Sporting News and Sports Illustrated... Selected to the Pro Bowl for the second time, getting the starting nod for the NFC squad...Was named the Professional Athlete of the Year by Sporting News, the Male Athlete of the Year by AP, the NFC Offensive Player of the Year by the Committee of 101, the NFL Offensive Player of the Year by Sporting News, and the NFL MVP by Sports Illustrated...Won the Bert Bell Award from The Maxwell Club as the most outstanding Professional Player of the Year...Was named the NFC Offensive Player of the Month for September, October and November...Marked four straight months that he won the award (also December 2010), making him the first NFL player to accomplish that feat since the league began recognizing players on a monthly basis in 1986...Set the NFL single-season record with a 122.5 passer rating, topping the previous mark of 121.1 by Manning in '04...Became the first Green Bay QB to lead the NFL in passer rating since the system was implemented in 1973...Set league records for the most 100-plus passer rating games (13), most 110-plus rating games (12) and tied the NFL mark for the most 140-plus rat-

ing games (four)...Set franchise records for TD passes (45), passing yards (4,643), completion percentage (68.3), yards per attempt (9.25), TD/INT ratio (7.50) and 300-yard games (eight), and tied Starr's record (1966) for interception percentage (1.20)...Tied QB Brett Favre's franchise record (1996) for the most games with four-plus TD passes (five)...Became just the third QB in league history to have 10 games with three-plus TD passes, joining Brady (2007) and Marino (1984)...Tied an NFL record with at least two TD passes in 13 straight games (Games 1-13)...Started the season with 11 consecutive 110plus rating games, the longest single-season streak in NFL history as he topped Young's mark of seven straight in 1994... Became the first 4,000-yard passer in NFL history to throw six or fewer INTs...His yards per attempt of 9.25 ranked No. 4 by an NFL quarterback since the 1970 AFL-NFL merger...Ranked No. 2 in the league with a 113.3 passer rating on third down, connecting on 80 of 122 passes (65.6 percent) for 1,136 yards and nine TDs with two INTs...Against the blitz, led the NFL with a 131.4 passer rating, a 68.0 completion percentage, and an average of 12.0 yards per attempt...His 131.4 rating against the blitz ranked No. 2 in the NFL since 1993, according to STATS LLC, behind only Manning's 136.8 rating in 2004... Led the league with a 107.3 passer rating in the red zone... Vs. New Orleans (Sept. 8): Connected on 27 of 35 passes for 312 yards and three TDs with no INTs on his way to earning NFC Offensive Player of the Week honors. Was locked in from the start, completing 14 of 15 passes in the first quarter for 188 yards and three TDs, becoming just the second QB in NFL history to throw three TDs in the first quarter of a season opener (Buffalo's Jack Kemp - Sept, 13, 1964). The yardage mark in the opening quarter was also his personal best in any quarter of a game in his career... At Carolina (Sept. 18): Became the first QB in franchise history to throw for 300-plus yards in each of the first two games of the season when he posted 308 yards and two TD passes on 19-of-30 passing... Vs. Denver (Oct. 2): Had arguably the most statistically impressive performance of his career, accounting for six TDs (four passing, two rushing) and throwing for a career-high 408 yards on 29-of-38 passing. Became the first QB in NFL history to throw for 400 yards and four TDs and also have two rushing TDs in the game. Became the first QB in franchise annals to eclipse the 400-yard passing mark on more than one occasion (404, vs. N.Y. Giants, Dec. 26, 2010) and now owns two of the five 400-yard performances in team history. Earned NFC Of-

fensive Player of the Week honors for the outing... At Atlanta (Oct. 9): Completed 26 of 39 attempts for 396 yards and two TDs, tying a team record by completing passes to 12 different receivers. The 396 yards passing was the fourth-highest total on the road in franchise history. Threw for 269 yards in the second half, the most by a Green Bay QB in a second half since 1991...Vs. St. Louis (Oct. 16): Matched his single-season career high with his fifth 300-yard game in just the sixth contest of the season. Threw for 316 yards and three scores, highlighted by his career-long 93-yard TD pass to WR Jordy Nelson in the second quarter... At Minnesota (Oct. 23): Posted the second-highest QB rating of his career (146.5), throwing for 335 yards and three TDs on 24-of-30 passing. Completed his first 13 passes of the game, which matched his career-best streak and was the longest by a Packers QB since Favre's 13 at Minnesota on Oct. 23, 2005... At San Diego (Nov. 6): Earned NFC Offensive Player of the Week honors for the third time on the season, completing 21 of 26 passes for 247 yards and four TDs for a 145.8 passer rating. Set an NFL single-season record with his eighth straight 110-plus rating game, topping the mark of seven by Young in 1994. Posted a season-high 52 rushing yards on eight carries (6.5 avg.)... Vs. Minnesota (Nov. 14): Joined Kurt Warner (1999) as the only two QBs in NFL history to post three consecutive 140plus rating games in a single season by completing 23 of 30 passes for 250 yards and four TDs, good for a 140.1 rating. Broke Favre's franchise record for 110-rating games (eight, 2007) and consecutive games with at least two TD passes (eight, 1994), doing each for the ninth time on the season... At Detroit (Nov. 24): Further extended his league record by registering his 11th consecutive 110-plus rating game as he completed 22 of 33 passes for 307 yards and two TDs... At N.Y. Giants (Dec. 4): Connected on 29 of 46 attempts for 369 yards and four TDs in a hostile road environment. Set new franchise records by posting his eighth 300-yard passing game and ninth three-plus TD game. Extended his NFL record of consecutive games with a 100-plus passer rating to 12... Vs. Oakland (Dec. 11): Became the fastest player to reach the 4,000-yard passing plateau in franchise history by topping the mark in his 13th game of the season. It also tied him for the second fastest in league annals behind only Saints QB Drew Brees (12 games in 2011). Connected on 17 of 30 passes for 281 yards and two TDs, joining Manning (2004) and Brady (2010-11) as the only QBs in NFL history to throw at least

RODGERS' 2011 A SEASON TO REMEMBER

In what was his fourth year as the starter under center for the Packers in 2011, quarterback Aaron Rodgers turned in one of the finest seasons by any player at the position in the history of the National Football League. Rodgers was voted the Pro Bowl starter for the NFC and earned Most Valuable Player honors from *The Associated Press* following the season, winning the vote by a nearly unanimous 48-2 margin.

During the regular season, he completed 343 of 502 attempts for 4,643 yards and 45 touchdowns against just six interceptions, netting a cumulative passer rating of 122.5. Rodgers' marks for yardage, touchdowns, completion percentage, yards per attempt and 300-yard games were all new franchise records. Even more impressive was that he accomplished all of that despite appearing in just 15 games (he was rested for the regular-season finale in Week 17).

A look at some of the superlatives from Rodgers' fantastic season:

- 122.5 QB rating set a new NFL record, as did his 13 games with a 100-plus passer rating.
- Joined Tom Brady and Dan Marino as the only three QBs, at the time, to throw three-plus TD passes in a game 10 or more times in a season.*
- Tied the NFL record shared by Brady and Peyton Manning by throwing at least two TD passes in 13 consecutive games.
- Set an NFL record with 11 consecutive games with a 110-plus QB rating.
- Became the only QB in NFL history to have more than one season with 500plus pass attempts and fewer than seven INTs.
- Experienced a torrid stretch over a three-game span in the middle of the season when he became just the second QB in NFL history (Kurt Warner) to record three consecutive games with a 140-plus passer rating.
- With his career-high 408-yard outing in Week 4 vs. Denver, he became the first QB in NFL history to register 400 passing yards/four passing TDs/two rushing TDs in a game.
- * Drew Brees threw three-plus TD passes in a game 11 times in 2012



two TD passes in 13 consecutive games...At Kansas City (Dec. 18): Set a franchise record with his 40th TD pass of the season, topping Favre's mark of 39 set in 1996. Set the mark with a 2-yard TD toss to WR Donald Driver in the third quarter, becoming just the seventh QB in NFL history to eclipse the 40-TD mark in a season...Vs. Chicago (Dec. 25): Threw a season-high five TD passes en route to leading the Packers to their franchise-record 14th regular-season win...Vs. Detroit (Jan. 1): Listed as inactive as the coaching staff elected to rest him with home-field advantage throughout the playoffs having been secured the previous week.

2010: Started 15 contests, missing one game with a concussion, and was named a first alternate for the Pro Bowl...Completed 312 of 475 passes (65.7 percent) for 3,922 yards, 28 TDs and 11 INTs for a 101.2 rating as he became the first QB in franchise history to post a 100-plus passer rating in backto-back seasons...The rating ranks fifth in team annals behind only Starr's mark of 105.0 in 1966 and his own marks of 122.5 in 2011, 108.0 in 2012 and 103.2 in '09...Ranked third in the NFL in passer rating, seventh in yards, tied for sixth in TDs and second in 25-yard passes (40)...Was named FedEx Air NFL Player of the Year and NFC Offensive Player of the Month for December/January and twice earned NFC Offensive Player of the Week honors (Weeks 13 and 16)...Finished third among NFL QBs with a career-high 356 rushing yards on 64 carries (5.6 avg.), the most by a Green Bay signal-caller since Don Majkowski posted 358 in 1989...Tied for the team lead with four rushing TDs, his third straight campaign with four-plus rushing TDs as he became the first Packers QB since Rote (1954-56) to do so...Ranked No. 1 in the NFL (min. 100 attempts) with a 104.5 passer rating against the blitz, completing 111 of 167 attempts (66.5 percent) for 1,503 yards and 11 TDs with five INTs...Registered a 110-plus passer rating in four consecutive games (Week 9, Weeks 11-13) to become the first NFL QB since the 1970 merger to post four straight 110-plus rating games in back-to-back seasons (Weeks 3-4, 6-7 in 2009)...Posted a 109.8 passer rating in four postseason contests, completing 90 of 132 passes (68.2 percent) for 1,094 yards and nine TDs with two INTs...The yardage total ranks fourth in NFL history for a single postseason behind only Eli Manning (1,219 in 2011), Warner (1,147 in 2008) and Joe Flacco (1,140 in 2012), while the TD total is tied for No. 4 in league annals behind only Joe Montana (1989), Warner (2008) and Flacco (2012), who all threw 11 TDs...At Washington (Oct. 10): Had 27 completions on a season-high 46 attempts for 293 yards and a TD with one INT. Sustained a concussion on the Packers' final play from scrimmage in OT while being hit by DE Jeremy Jarmon on a throw that was picked off by S LaRon Landry at the Green Bay 39; the turnover led to Washington's game-winning FG...Vs. Miami (Oct. 17): Missed some practice time during the week due to the concussion, but returned to make his 38th straight start. Finished with 313 yards on 18-of-33 passing with a TD and an INT. Threw a thencareer-long 86-yard TD pass to WR Greg Jennings late in the first quarter, the longest regular-season completion by a Green Bay QB since Favre's 99-yard scoring strike to WR Robert Brooks at Chicago on Sept. 11, 1995. On the final possession

of regulation, engineered a 69-yard drive that he capped off with a sneak up the middle on fourth-and-goal from the 1 to send the game into OT...At Minnesota (Nov. 21): Threw four TD passes and connected on 22 of 31 passes for 301 vards and a season-high 141.3 passer rating...At Atlanta (Nov. 28): Completed 26 of 35 attempts for 344 yards and a TD while adding a season-high 51 rushing yards and a TD on a career-high 12 carries... Vs. San Francisco (Dec. 5): Earned NFC Offensive Player of the Week honors as he completed 21 of 30 passes for 298 yards and three TDs for a 135.1 passer rating. Didn't throw an INT for the fifth straight game, the first Packers QB to do so since Starr in 1966. Had a pair of TD passes of 55-plus vards for the first time in his career. connecting with Jennings for a 57-yard score in the second quarter and with Driver on a 61-yard TD in the third quarter... At Detroit (Dec. 12): Threw for 46 yards on 7-of-11 passing before departing due to a concussion. With just over three minutes remaining in the first half, scrambled for an 18-yard gain to the Green Bay 43 but took hits from S Amari Spievey and LB Landon Johnson, with his head hitting the turf. Took three more snaps before being replaced by Flynn for the remainder of the game. Prior to his exit, saw his career-long streak of 181 attempts without an INT come to an end when a deep pass in the first quarter bounced out of Jennings' arms and into Spievey's. It was his first INT since his final throw of the first half vs. Minnesota in Week 7, a streak that put him at No. 2 in the team record books behind only Starr (294, 1964-65)... At New England (Dec. 19): Inactive due to the concussion, which snapped a streak of 45 consecutive starts that was the fourth-longest streak in the league among active QBs at that point... Vs. N.Y. Giants (Dec. 26): Returned to action and turned in one of the best outings of his career on his way to earning NFC Offensive Player of the Week honors. Threw for 404 yards, at the time a regular-season career high, on 25-of-37 passing while matching his career high at that point with four TD passes. His yardage total was the most by a Green Bay QB in the regular season since Dickey's 418-yard game vs. Tampa Bay (Oct. 12, 1980), and it was the first 400-yard, four-TD, zero-INT performance in franchise annals. It also marked the 10th time in his career that he threw three-plus TDs and zero INTs in a game, the most in NFL history by a QB within three seasons of his first start (Warner, nine, 1999-2001). Led the Packers to 515 total yards, the most since the team posted 548 at Oakland (Dec. 22, 2003)...At Atlanta (NFC Divisional, Jan. 15): Had one of the finest playoff games by a QB in NFL playoff history, connecting on 31 of 36 passes for 366 yards and three TDs. His 136.8 passer rating was the highest in league postseason history among QBs with 35-plus attempts. The 31 completions and 86.1 completion percentage were franchise single-game postseason records, and the completion percentage ranks No. 1 in NFL history for QBs with 35-plus attempts. Became the first QB in NFL playoff history to throw for 350 yards, three TDs and zero INTs and rush for a TD in a game. Completed all 10 of his third-down passing attempts for 151 yards. Helped lead the Packers to a franchise postseason-record 48 points. Combined with the 45-point outing at Arizona in the 2009 Wild Card contest, the Packers became the first team in NFL history to record 45 points in a

MOST DIVISION TITLES, 1995-2012

12	New England AFC East 1996-97, 2001, '03-07, '09-12
9	Green Bay NFC Central 1995-97, NFC North 2002-04, '07, '11-12
	Pittsburgh AFC Central 1995-97, 2001; AFC North 2002, '04, '07-08, '10
	Indianapolis AFC East 1999; AFC South 2003-07, '09-10
6	Philadelphia NFC East 2001-04, '06, '10
	Seattle AFC West 1999; NFC West 2004-07, '10
5	DenverAFC West 1996, '98, 2005, '11-12
	San Francisco NFC West 1995, '97, 2002, '11-12
	N.Y. Giants NFC East 1997, 2000, '05, '08, '11
	Dallas NFC East 1995-96, '98, 2007, '09
	San Diego AEC West 2004 '06-08 '09

4	BaltimoreAFC North 2003, '06, '11-12	
	Atlanta NFC West 1998; NFC South 2004, '10, '12	
	New Orleans NFC West 2000; NFC South 2006, '09, '11	
	Chicago NFC Central 2001; NFC North 2005-06, '10	
	Kansas CityAFC West 1995, '97, 2003, '10	
	Minnesota NFC Central 1998, 2000; NFC North 2008-09	
	Tampa Bay NFC Central 1999; NFC South 2002, '05, '07	
3	Carolina NFC West 1996; NFC South 2003, '08	
	Oakland AFC West 2000-02	
	St. Louis	

Tennessee..... AFC Central 2000; AFC South 2002, '08

game in consecutive postseasons. His three TD passes gave him 10 in his first three postseason starts, the most in NFL history as he surpassed Jeff George, Daryle Lamonica and Marino (nine each). Along with his 121.4 rating at Arizona in the '09 playoffs and his 122.5 rating at Philadelphia the week before, became the first QB in NFL history to register a 120-plus rating in each of his first three postseason starts. Also became the first QB in NFL postseason history to throw for three-plus TDs in each of his first three playoff starts... Vs. Pittsburgh (Super Bowl XLV, Feb. 6): Closed out his torrid postseason by earning Super Bowl MVP honors with a masterful performance in the world championship game. Completed 24 of 39 passes for 304 yards and three TDs. Joined Montana, Young and Jake Delhomme as the only QBs to throw for 300 yards and three scores with no INTs in a Super Bowl. First TD pass came on a perfectly placed throw to Nelson for a 29-yard score. Threaded a pass into the hands of Jennings for a 21-yard TD in the second quarter with S Ryan Clark just missing the ball and S Troy Polamalu's hard shot from behind failing to knock it free from the WR's arms. Found Jennings once more in the back right corner of the end zone in the third quarter to extend the lead to 28-17. Perhaps his best throw of the game came on the Packers' clock-killing drive late in the fourth guarter. On third-and-10 from the Green Bay 25, fired the ball to Jennings down the seam just beyond the outstretched arms of CB lke Taylor as he hit the WR in stride for a 31-yard gain and a new set of downs. The drive burned 5:19 off the clock and set up a 23-yard Mason Crosby FG to extend the lead to 31-25, forcing Pittsburgh to drive for a TD instead of a game-tying FG.

2009: Selected to the Pro Bowl for the first time in his career... Started every game for the second straight season and completed 350 of 541 passes (64.7 percent) for 4,434 yards, 30 TDs and seven INTs for a 103.2 rating, which ranked fourth in the NFL...Ranked fourth in the league in passing yards, fourth in TD passes and first in INT percentage (1.29), the latter mark second at the time in team history to Starr's 1.20 in 1966 as Rodgers posted 12 games without an INT to break Starr's franchise mark of 11 in 1964...Nearly broke Dickey's single-season team record for passing yards set in 1984 (4,458) while joining Favre (1998-99) as the only QBs in team history to post backto-back 4,000-yard seasons and joining Dickey and Favre as the only Green Bay QBs to hit 30 TDs in one season...Had a 133.5 rating on third down, which led the league and was the highest since Warner (137.3) in 1999; third-down production included an NFL-best 14 TDs, no INTs and a league-high 1,710 yards, the most yards by an NFL QB since the stat began to be kept in 1991...Tied for NFL lead (with Donovan McNabb and Romo) with 17 completions of 40-plus yards...Was tied for second in the league (with Romo and Brees) with 39 completions of 25plus yards, trailing only Eli Manning's 42...Rushed for 316 yards and five TDs on 58 carries (5.4 avg.), the second-most yards by any QB in 2009 (David Garrard, 323) and the most runs of 10plus yards with 14...His five rushing TDs were the most since Majkowski posted the same number in '89...Became the first QB in NFL history to throw 30 or more TDs and seven or fewer INTs and rush for five TDs in the same season... Earned NFC Offensive Player of the Month honors for October... At Minnesota (Oct. 5): Threw for a season-high 384 yards on 26-of-37 passing for a 110.6 rating. Was intercepted for the first time on the season when CB Antoine Winfield picked off his pass intended for Jennings on the right sideline at the Minnesota 23 early in the second quarter; the INT snapped a then-career-best streak of 159 passing attempts without one, then the third longest in team history behind Starr (294 in 1964-65) and Favre (163 in 2001-02)... Vs. Detroit (Oct. 18): Completed 29 of 37 passes for 358 yards, two TDs and one INT for a 113.7 rating, giving him two career firsts - back-to-back games with 350plus yards and three straight contests with a 110.0 rating or better. His 78.3 completion percentage was the second-best single-game performance in team history at the time (min. 35

attempts), trailing only Favre's 79.5 percent on 31-of-39 passing at Minnesota on Nov. 21, 1998... At Cleveland (Oct. 25): Completed 15 of 20 passes for 246 yards, three TDs and no INTs for a 155.4 passer rating, the best single-game rating in franchise history (min. 20 attempts). His fourth straight game with a 110.0-plus passer rating made him only the second QB in team history to accomplish the feat in the same season (Starr, Sept. 18-Oct. 9, 1966)... Vs. San Francisco (Nov. 22): Posted 344 yards passing and a season-high 32 completions on 44 attempts with two TDs and no INTs for a 108.0 rating. Threw for 274 yards in the first half alone, his career-high yardage mark for any half in the regular season... At Pittsburgh (Dec. 20): Threw for 383 vards and three TDs with no INTs on 26-of-48 passing for a 101.3 rating. The 48 attempts without an INT were the most in a single game in team history. On third down, was 8 of 13 for 217 yards and three TDs for 145.0 rating...At Arizona (NFC Wild Card, Jan. 10): Posted team playoffrecord 423 yards and four TDs on 28-of-42 passing with one INT for a 121.4 rating. The four TD passes matched a franchise playoff mark held by Starr (at Dallas, Jan. 1, 1967) and Dickey (vs. St. Louis, Jan. 8, 1983). The yardage total was tied for No. 5 in NFL playoff history at the time, and his 319 yards passing after halftime set an NFL playoff record, eclipsing the previous mark of 274 yards set by Marino (at Buffalo, Dec. 30, 1995). Became one of only six QBs in the Super Bowl era to throw for 400 yards/four TDs in a postseason game, and one of only two signal callers to post 400 yards/four TDs and a rushing TD in a playoff game (Peyton Manning, vs. Denver, Jan. 9, 2005). Completed six passes of 25-plus yards as he helped team come back from 21-point deficit in the second half to tie the game, with the longest score coming on a 30-yarder to Jones on fourth-and-5 early in the fourth quarter.

2008: Took over as the starter after waiting patiently for three years for his opportunity behind Favre...Became the first QB other than Favre to start a Packers game since Majkowski (Sept. 20, 1992), starting all 16 games and ranking third in the NFC and sixth in the NFL with a 93.8 passer rating...Completed 341 of 536 passes (63.6 percent) for 4,038 yards, 28 TDs and 13 INTs...Under center for 1,039 of 1,049 (99.1 percent) offensive plays...Ranked fourth in the league in both TD passes and passing yards...Became just the fourth QB in team history to surpass 4,000 yards in one season (Favre, Dickey, Majkowski) and only the second in NFL history to throw for 4,000 yards in the first season that he started a game (Warner, St. Louis, 1999)...Third in the NFL with a 105.8 passer rating on third down, including 14 TDs, which trailed only Rivers' 15... Completed 16 passes of 40-plus yards, tied for first in the NFL with Brees...Tied for fifth in the league with 48 completions of 20-plus yards...Third on the team with 207 rushing yards on 56 carries (3.7 avg.), and tied for the team lead with four rushing TDs...Vs. Minnesota (Sept. 8): Started first NFL game and completed 18 of 22 passes for 178 yards and a TD with no INTs. His 81.8 completion percentage ranks as the secondbest mark in league history by a QB in his first start (min. 20 attempts), behind only former Jacksonville QB Rob Johnson's 83.3 percentage (20 of 24) in 1997. Scored first career rushing TD on a 1-yard plunge in the fourth guarter to give Green Bay a 24-12 lead...At Detroit (Sept. 14): Posted first 300-yard passing day in NFL career and threw three TD passes. Connected on 24 of 38 passes for 328 yards...At Tampa Bay (Sept. 28): Sprained his right shoulder in third quarter on 7-yard scramble as he dove to extend the ball for a first down. On next series, hit Jennings for a 48-yard TD pass, but then sat out the following series with the injury. Returned for one more series late in the fourth quarter before exiting the game for good. Finished the afternoon 14 of 27 for 165 yards and two TDs, but had a string of 157 consecutive passes without an INT snapped, the fifth-longest streak in team history... Vs. Atlanta (Oct. 5): Started despite being limited all week in practice as he recovered from sprained right shoulder. Recorded the second 300-yard passing game of his pro career as he connected on 25 of 37 passes for 313 yards and three TDs...Vs. Detroit (Dec. 28): Completed 21 of 31 passes for 308 yards and three TDs for a season-high 132.2 passer rating, matching his season best with the three TD passes. With Lions having just scored a TD to narrow Green Bay's lead to 24-21, connected on season-long pass when he found Driver deep down the right sideline midway through the fourth quarter for a 71-yard score. The pass also put him over the 4,000-yard mark for the season.

2007: Serving as Favre's backup for the third straight season, he appeared in two regular-season games and completed 20 of 28 passes (71.4 percent) for 218 yards with one TD and no INTs for a 106.0 rating, plus seven rushes for 29 yards... Put together his best preseason as a pro, completing 37 of 59 passes (62.7 percent) with three TDs in four appearances... Vs. Minnesota (Nov. 11): Saw his first action of the regular season, entering with 3:56 remaining and completing both of his passes for 17 yards, including a 15-yarder to Jones on his first throw...At Dallas (Nov. 29): Was inserted into the game in the second quarter after Favre suffered elbow and shoulder injuries. Completed 18 of 26 passes for 201 yards and one TD for a 104.8 passer rating, plus had five rushes for 30 yards. On the Packers' final drive of the first half, found Jennings for a 43-yard catch-and-run and connected with him again on an 11yard TD (Rodgers' first TD pass as a pro). In the third quarter, led a 12-play, 69-yard drive that finished with a 1-yard Ryan Grant TD plunge; on the series, completed all six passes for 61 yards, including throws of 22 and 17 yards. In the fourth, led the team's final scoring drive that culminated in a 52-yard Crosby FG...Injured a hamstring the following week in practice and was inactive for the final four regular-season games before recovering to serve as Favre's backup in the postseason... Vs. Seattle (NFC Divisional, Jan. 12): Played the final series of playoff game, but did not attempt a pass.

2006: Served as the No. 2 QB for the team's first 10 games. playing in two contests... Was on injured reserve (foot) for the final six games...In the preseason, served as the No. 2 QB for all four games...Completed 22 of 38 passes for 323 yards and three TDs, including an 85-yard pass to Jennings, vs. Atlanta (Aug. 19)...Before sustaining a season-ending broken foot in Week 11, had taken 36 regular-season offensive snaps and completed 6 of 15 passes (40.0 percent) for 46 yards, with no TDs or INTs, for a 48.2 rating...At Philadelphia (Oct. 2): Made his season debut in place of an injured Favre (neck/head): nearly engineered a TD drive on the last series of the game, completing 2 of 3 passes for 14 yards, but the Packers were held out of the end zone on a goal-line stand... Vs. New England (Nov. 19): Saw the most extensive action of his career to date when he was inserted into the lineup for an injured Favre (elbow), and played the last two offensive snaps of the first half and the entire second half. Completed 4 of 12 passes and had a 6-yard scramble on a third-and-6. Played the second half with a foot injury he sustained toward the start of the third quarter; post-game tests revealed a fracture that caused him to miss the rest of the season. Was placed on injured reserve on Nov. 21.

2005: Saw action in three games as a rookie; he was active but did not play in the 13 other contests...Completed 9 of 16 attempts (56.3 percent) for 65 yards, with one INT, and a 39.8 passer rating...Also credited with two rushes for 7 yards, including a kneel-down on the season's final snap, after Favre was given a curtain call...Got an extended look in the preseason opener vs. San Diego (Aug. 11), replacing Favre; endured a malfunctioning helmet radio, four offensive penalties and two sacks, and as a result the coaching staff didn't get a great look at him in his rainy preseason debut...Struggled as the No. 2 QB the following week at Buffalo (Aug. 20), going 4 for 9 for 21 yards, with one sack and an INT; his two best plays were carries (22, 9 yards)...Ended preseason on a good

note, though, at Tennessee (Sept. 1); orchestrated an important scoring drive, converting two third downs, before hitting TE Ben Steele on a 12-yard TD... Vs. New Orleans (Oct. 9): Made his NFL debut in 52-3 win. Entered on the Packers' initial series of the fourth guarter and completed his lone attempt, his first career pass, to FB Vonta Leach for no gain... At Baltimore (Dec. 19): Got his most extensive playing time in 48-3 Monday night loss. Came off the bench toward the end of the third quarter and finished the contest, going 8 for 15 with one INT, plus one carry for 8 yards... Vs. Seattle (Jan. 1): Took the game's final kneel-down, his only play, after replacing Favre, who had started the drive ... 2005 Draft: Selected by the Packers in the first round with the No. 24 overall pick. Was the second QB taken after Alex Smith (49ers) at No. 1, the eighth QB drafted by the Packers in the first round and the first since Rich Campbell, also from Cal, in 1981. Also joined Campbell as the only Cal players drafted by Green Bay in the first round. Passed on his final year of eligibility and was considered one of the top QB prospects in the country with numerous football observers rating him as the No. 1 pick in the draft.

COLLEGE: A two-year starter and letterman at California, he completed 424 of 665 passes (63.8 percent) for 5,469 yards, with 43 TDs and 13 INTs while playing in 25 games with 22 starts...His 150.3 career passer rating and 1.95 INT percentage are both tops in school history...Threw for 250-plus yards 10 times and had 160 rushes for 336 yards (2.1 avg.) and eight TDs...With scant Division I interest after two highly successful prep seasons, began his college career at Butte College, near Chico, Calif. ... It was there that Cal coach Jeff Tedford noticed Rodgers while watching video of a teammate, TE Garrett Cross (who later, too, became a Cal Golden Bear, and then a Green Bay Packer)... After watching him practice and feeling confident in his ability to thrive in Berkeley, Tedford offered Rodgers a scholarship and launched the beginning of two immensely successful seasons... Majored in American studies...Junior season (2004): Started all 12 games for the Bears, including the Holiday Bowl vs. Texas Tech (Dec. 30)...Finished with 209 completions in 316 attempts (66.1 percent) for 2,566 yards and 24 TDs, with eight INTs...Helped the team reach its highest national ranking (No. 4) since 1952, produce its best regular-season record (10-1) in 54 years and record the most conference wins (seven) in 55 years...Led an offense that ranked first in the conference in passing efficiency (167.39, fourth nationally), total offense (494.7 ypg, fifth), scoring offense (37.3 ppg, sixth) and rushing offense (260 ypg, fifth)...Offense was second-highest scoring in school history...Named first-team All-Pacific-10, and received honorable mention All-America honors from AP, College & Pro

GREEN BAY PACKERS, 1969-2012 FIRST-TEAM AP ALL-PRO & PRO BOWL STARTER

2011	Aaron Rodgers, QB
	Charles Woodson, CB
2010	Clay Matthews, LB
2009	Charles Woodson, CB
2004	William Henderson, FB
2000	Darren Sharper, S
1998	LeRoy Butler, S
	Antonio Freeman, WR
	Reggie White, DE
1997	LeRoy Butler, S
	Brett Favre, QB
1996	LeRoy Butler, S
	Brett Favre, QB
1995	Brett Favre, QB
	Reggie White, DE
1992	Sterling Sharpe, WR
1989	Tim Harris, LB
	Sterling Sharpe, WR
1969	Gale Gillingham, G

Football Newsweekly and SportsIllustrated. com...Also was a second-team Pac-10 All-Academic choice...Was one of 15 players to receive letters from the Heisman Trophy Committee in November, and was named to the watch lists for the Walter Camp Foundation Player of the Year Award, the Maxwell Award and the Davey O'Brien Award... Served as team co-captain and was chosen as Cal's co-Offensive MVP...Finished second in the conference in passing efficiency (154.4), behind Southern California's Matt Leinart; the efficiency mark ranked eighth among all NCAA passers in 2004 and was the second-best achievement in Cal annals (164.5. Dave Barr, 1993)...Fired three or more TDs four times on the season... Completed a single-game school-record 23 consecutive passes at USC (Oct. 9) to tie an NCAA mark, running his school-record string to 26 straight completions dating back to previous game at Oregon State (Oct. 2). Finished USC game 29 of 34 for 85.3 percent, another school record...Sophomore season (2003): Upon transferring from Butte College, played in three of the Golden Bears' first four games before taking over as the starter in Game 5 at Illinois (Sept. 20), leading Cal to a 7-3 record as a starter... Authored one of the finest quarterbacking seasons of any sophomore in Pac-10 history, throwing for 2,903 yards and 19 TDs, with only five INTs, on 215-of-349 passing (61.6 percent)...The passing yardage total

ranked second on Cal's all-time list (now fourth) and his INT percentage of 1.43 set a school record (breaking old mark of 1.69 set by Gary Graumann in 1977)...Additionally, his passer efficiency rating (146.6) ranked fourth in school annals, and with 210 yards rushing, his 3,113 total yards ranked second... Registered 300 or more yards through the air five times, tying Pat Barnes' school record...Authored two major INT-free streaks: the first came as he started his Cal career with 98 straight passes without an INT, the second came later in the season as he threw 105 times without a pick, ending at Oregon (Nov. 8)...Over the last five games of the season, completed 68.2 percent of his passes (105 of 154) for 1,596 yards (319.1 ypg), 12 TDs and two INTs...Was clutch in the school's final two contests, throwing for 348 yards vs. Washington (Nov. 15) and 359 at Stanford (Nov. 22), both must-wins in order for Cal to clinch its first bowl berth since 1996...In the Stanford contest, registered 414 yards of total offense (359 passing, 55 rushing) to record the highest total in the 106-year history of the "Big Game"; it was the fourth-highest total offense output in team history...Stretched streak of 300-yard passing games to three in Insight Bowl vs. Virginia Tech (Dec. 26), throwing for collegiate-high 394 in 52-49 win and putting up 424 yards of total offense, third best in school annals...Served as one of two offensive team captains...Freshman season (2002): During his one year at Butte College in Oroville, Calif., led the Roadrunners to a 10-1 record, a NorCal Conference championship and a No. 2 national ranking...Passed for 2,408 yards and 28 TDs, with only four INTs, on 164 completions in 265 attempts (61.9 percent)...Also carried 101 times for 294 yards and seven TDs...Authored single-game school records for TDs (six) and all-purpose yards (440)...Earned third-team All-America mention from J.C. Grid-Wire, in addition to NorCal Conference and region MVP honors...Voted MVP in Holiday Bowl victory over San Joaquin Delta (Junior College) with a 251-yard, two-TD pass performance...Listed in SuperPrep's JuCo 100, ranking him 41st among all junior college players nationally.



PERSONAL: Given name Aaron Charles Rodgers...Born in Chico, Calif. ... Nicknamed "A-Rod"... Single... Father, Ed, played offensive guard at Chico State from 1973-76 and then lined up for three-plus seasons (three games in 1978, 1979-81) with the Twin City Cougars, a semi-pro football team in Marysville, Calif.; Cougars captured the 1980 semi-pro national championship by defeating the Delavan (Wis.) Red Devils, 37-20...Younger brother, Jordan, played quarterback at Vanderbilt and is now a rookie with the Jacksonville Jaguars... High school: A two-time all-section choice (2000-01) at Pleasant Valley High School in Chico, Calif., passing for 4,419 yards over the course of his junior and senior seasons and setting the single-season school record for passing yards his senior year (2,303)...Also pitched for his high school baseball team as a senior... Community involvement: Has become particularly active with the Midwest Athletes Against Childhood Cancer (MACC) Fund and recently eclipsed the \$1 million mark in total monies raised through various campaigns and events... Has hosted the fundraising banquet, "An Evening with Aaron Rodgers," in Milwaukee in each of the last four offseasons on behalf of the organization...In December 2011, hosted "A Pack Lunch with Aaron Rodgers," where MACC Fund donors joined him for an afternoon lunch hour in Green Bay...In 2009, worked with The Salvation Army to have "Twelve's Day of Christmas," a benefit partnering with Shopko to give holiday gifts to underprivileged children... Co-hosted a charity golf tournament with Young Life from 2006-08...Plays annually in the Andy North and Friends Golf Getaway, an event that raises money and awareness for the University of Wisconsin Paul P. Carbone Comprehensive Cancer Center...A scratch golfer, plays regularly and has played in the American Century Celebrity Golf Championship in Lake Tahoe, Nev., nine times... Has participated in the Edgar Bennett Celebrity Bowl-A-Thon, the Vince Lombardi Golf Classic and the 2009 ESPY Celebrity Golf Classic...While at Cal, he and WR Geoff McArthur participated in fundraiser "Touchdown for Kids," with money donated to local youth programs for every TD pass connection authored by the two...Hobbies/interests: Worked a summer job in 2004 washing windows in the San Francisco Bay area with Cal punter David Lonie, who was briefly with the Packers prior to the 2007 season...An avid indie rock and country music listener, his favorite solo artists include Ben Harper, Mat Kearney and Pete Murray, and he lists his favorite bands as Anberlin and Counting Crows...Is also an ardent Milwaukee Brewers fan and enjoys attending their games...Recorded a series of promotional ads for the club

during 2012 spring training...Lists the Bible as his favorite book and Land of the Lost, The Princess Bride, and Tombstone as his favorite movies...Game of Thrones, Jeopardy and South Park are among his favorite TV shows...His offseason travels have featured trips to Australia, Cabo San Lucas, the Kentucky Derby, and the ESPY Awards in Los Angeles, where he served as a presenter multiple times...Residence: Chico, Calif....Residence: Chico, Calif...

AARON RODGERS' PRO STATISTICS

PASSING						Yds/					Yds	
Year Team GP	GS	Att	Cmp	Pct	Yds	Att	TD	Int	Lg	Sk	Lst	Rating
2005 Green Bay 3	0	16	9	56.3	65	4.1	0	1	16	3	28	39.8
2006 Green Bay 2	0	15	6	40.0	46	3.1	0	0	16	3	18	48.2
2007 Green Bay 2	0	28	20	71.4	218	7.8	1	0	43	3	24	106.0
2008 Green Bay 16	16	536	341	63.6	4,038	7.5	28	13	71t	34	231	93.8
2009 Green Bay 16	16	541	350	64.7	4,434	8.2	30	7	83t	50	306	103.2
2010 Green Bay 15	15	475	312	65.7	3,922	8.3	28	11	86t	31	193	101.2
2011 Green Bay 15	15	502	343	68.3	4,643	9.2	45	6	93t	36	219	122.5
2012 Green Bay 16	16	552	371	67.2	4,295	7.8	39	8	73	51	293	108.0
NFL totals (eight years) 85	78 2	2.665	1.752	65.7	21.661	8.1	171	46	93t	2111	1.312	104.9

PLAYOFFS							Yds/					Yds	
Year Team	GP	GS	Att	Cmp	Pct	Yds	Att	TD	<u>Int</u>	Lg	Sk	Lst	Rating
2007 Green Bay	1	0	0	0		0	0.0	0	0	Ō	0	0	
2009 Green Bay	1	1	42	28	66.7	423	10.1	4	1	44	5	19	121.4
2010 Green Bay	4	4	132	90	68.2	1,094	8.3	9	2	38	8	53	109.8
2011 Green Bay	1	1	46	26	56.5	264	5.7	2	1	21	4	23	78.5
2012 Green Bay	2	2	72	49	68.1	531	7.4	3	1	44	4	33	97.6
Postseason	9	8	292	193	66.1	2,312	7.9	18	5	44	21	128	103.6

Additional statistics: Fumbles-Lost — 2-2 in 2005, 1-1 in 2006, 10-3 in 2008, 10-4 in 2009, 1-1 in '09 playoffs, 4-1 in 2010, 2-1 in '10 playoffs, 4-0 in 2011, 1-1 in '11 playoffs, 5-4 in 2012, 1-0 in '12 playoffs; NFL total: 36-15. Fumble recoveries — 5 in 2008, 4 in 2009, 1 in 2010, 2 in 2011, 1 in 2012, 1 in '12 playoffs; NFL total: 13. Miscellaneous tackles — 2 in 2008, 1 in 2009, 2 in '10 playoffs, 1 in '11 playoffs; NFL total: 3.

NFL debut: vs. New Orleans, 10/9/05 First NFL start: vs. Minnesota, 9/8/08

First passing TD: at Dallas, 11/29/07 (11 yds., G.Jennings)

First rushing TD: vs. Minnesota, 9/8/08 (1 yd.) First INT: at Baltimore, 12/19/05 (C.Williams)

RUSHING

Year	Team Att	Yds	Avg	Lg	TD
2005	Green Bay	7	3.5	8	0
2006	Green Bay	11	5.5	6	0
2007	Green Bay 7	29	4.1	13	0
2008	Green Bay 56	207	3.7	21	4
2009	Green Bay 58	316	5.4	35	5
2010	Green Bay 64	356	5.6	27	4
2011	Green Bay 60	257	4.3	25	3
2012	Green Bay 54	259	4.8	27t	2
NFL to	tals	1.442	4.8	35	18

PLAYOFFS

Year	Team Att	Yds	Avg	Lg	TD
2009	Green Bay	13	4.3	13	1
2010	Green Bay 14	54	3.9	25	2
2011	Green Bay	66	9.4	16	0
2012	Green Bay5	40	8.0	17	0
Postse	eason 29	173	6.0	25	3

RODGERS' SINGLE-GAME CAREER HIGHS

Passing
Attempts 48, at Pit. (12/20/09)
Completions 34, at Chi. (9/27/10)
Yards*
Touchdowns 6, at Hou. (10/14/12)
Long
vs. StL (10/16/11) to J.Nelson
Rushing
Attempts 12, at Atl. (11/28/10)
Yards* 57, at Ind. (10/7/12)
Touchdowns 2, vs. Den. (10/2/11)
05 10 144 100

* Posted 423 passing yards in '09 playoffs at Arizona, 1/10/10

* Posted 66 rushing yards in '11 playoffs vs. N.Y. Giants, 1/15/12

CAREER TRANSACTIONS

- 2005 Selected by Green Bay Packers in first round (24th overall) of '05 NFL Draft, April 23...Signed first contract,
- 2006 Placed on injured reserve (foot), Nov. 21.
- 2008 Signed contract extension, Oct. 31.
- ■2013 Signed contract extension, April 26.

RODGERS

-1-1101	RODGE	RS GA	ME-BY-	GAN	IE								
2005, 0	REEN B	AY											
_	_				SING—					_		HING-	
Date	Opponent	GP/GS	Att Cmp		Pct	TD	INT	LG	SK	Rtg	Att	Yds	TD
	t Det-L			ot play)									
09/18	Cle-L			ot play)									
09/25	TB-L			ot play)									
	t Car-L			ot play)	1000				_	70.0			
10/09	NO-W	1/0	1 1		100.0	0	0	0	0	79.2	0	0	(
	t Min-L			ot play)									
	t Cin-L			ot play)									
11/06 11/13 a	Pit-L it Atl-W			ot play)									
11/13 a	it Atl-W Min-L			ot play) ot play)									
	it Phi-L												
	it Chi-L			ot play)									
12/04 a	Det-W			ot play) ot play)									
	it Bal-L	1/0	15 8		53.3	0	1	16	3	36.8	1	8	(
12/15	Chi-L	1/0		ot play)	55.5	U	'	10	J	30.0	'	U	,
01/01	Sea-W	1/0	0 0	λι μιαγ <i>)</i> 0		0	0	0	0		1	-1	(
'05 TOTA		3/0	16 9	65	56.3	0	1	16	3	39.8	2	7	
		0,0		-	00.0	•	•		•	00.0	_	•	•
006, C	REEN B	AY		D.4.0	21110						BUG		
Date	Opponent	GP/GS	Att Cmp		SING— Pct	TD	INT	LG	SK	Rtq	—RUS	HING- Yds	_
09/10	Chi-L	<u>ur/us</u>		ot play)	FUL	ID	IIVI	LG	<u>SK</u>	nıy	Att	Tus	11
09/17	NO-L			ot play)									
	it Det-W			ot play)									
	t Phi-L	1/0	3 2		66.7	0	0	11	0	77.1	0	0	(
10/02	StL-L	1/0		ot play)	00.7	- 0	0			11.1	- 0		
	it Mia-W			ot play)									
10/29	Ari-W			ot play)									
	it Buf-L			ot play)									
	t Min-W			ot play)									
11/19	NE-L	1/0	12 4		33.3	0	0	16	3	42.4	2	11	
11/27 a	t Sea-L		injured rese		oot)	-	-		-		_		
12/03	NYJ-L		injured rese										
12/10 a	it SF-W		injured rese										
12/17	Det-W		injured rese	erve — f	oot)								
12/21	Min-W		injured rese	erve — f	oot)								
	t Chi-W		injured rese										
'06 TOT	ALS	2/0	15 6	46	40.0	0	0	16	3	48.2	2	11	(
007, 0	REEN B	AY											
					SING—							HING-	
Date 00/00	Opponent	GP/GS	Att Cmp		Pct	TD	INT	LG	SK	Rtg	Att	Yds	TE
09/09	Phi-W			ot play)									
	t NYG-W			ot play)									
09/23	SD-W			ot play)									
	t Min-W			ot play)									
10/07	Chi-L			ot play)									
10/14	Was-W			ot play)									
	t Den-W			ot play)									
,	t KC-W	1/0		ot play)	100.0	0		4.5	0	100.1		-	_
11/11	Min-W	1/0	2 2		100.0	0	0	15	0	102.1	2	-1	(
11/18	Car-W			ot play)									
	t Det-W	1/0		ot play)	640	4	0	40	2	1040	r	20	
	t Dal-L	1/0		201	64.3	1	0	43	3	104.8	5	30	(
12/09	Oak-W		(inactive										
	t StL-W t Chi-L		(inactive										
12/23 a 12/30	t Uni-L Det-W		(inactive -										
		2/0	28 20			1	0	43	3	106.0	7	29	(
	M S												
'07 TOTA	Sea-W	1/0	0 0			0	0	0	0		0	0	(

0 -- 0 0 0 0 °NFC Divisional Playoff; NFC Championship

2008,	G	REEN BA	Υ												
					-	-PASS	SING-						-RUS	HING-	_
Date		Opponent	GP/GS	Att	Cmp	Yds	Pct	TD	INT	LG	SK	Rtg	Att	Yds	TD
09/08		Min-W	1/1	22	18	178	81.8	1	0	56	0	115.5	8	35	1
09/14	at	Det-W	1/1	38	24	328	63.2	3	0	62	1	117.0	4	25	0
09/21		Dal-L	1/1	39	22	290	56.4	0	0	50	5	80.1	5	10	1
09/28	at	TB-L	1/1	27	14	165	51.9	2	3	48t	3	55.9	2	8	0
10/05		AtI-L	1/1	37	25	313	67.6	3	1	44t	2	109.4	2	4	0
10/12	at	Sea-W	1/1	30	21	208	70.0	2	0	45t	2	111.5	6	23	1
10/19		Ind-W	1/1	28	21	186	75.0	1	0	24	0	104.2	3	8	0
11/02	at	Ten-L	1/1	41	22	314	53.7	1	1	52	4	76.7	2	11	0
11/09	at	Min-L	1/1	26	15	142	57.7	0	0	19	4	72.9	1	1	0
11/16		Chi-W	1/1	30	23	227	76.7	2	1	29	0	105.8	1	1	0
11/24	at	NO-L	1/1	41	23	248	56.1	2	3	29	2	59.8	8	36	1
11/30		Car-L	1/1	45	29	298	64.4	3	1	46	2	96.3	5	26	0
12/07		Hou-L	1/1	30	19	295	63.3	2	1	63	2	104.2	1	4	0
12/14	at	Jax-L	1/1	32	20	278	62.5	1	1	46	3	87.8	5	22	0
12/22	at	Chi-L	1/1	39	24	260	61.5	2	1	35	0	87.6	2	-6	0
12/28		Det-W	1/1	31	21	308	67.7	3	0	71t	4	132.2	1	-1	0
'08 TO	TAI	s	16/16	536	341	4038	63.6	28	13	71t	34	93.8	56	207	4

2009,	2009, GREEN BAY														
•					-	-PASS	SING-						-RUS	HING-	_
Date		Opponent	GP/GS	Att	Cmp	Yds	Pct	TD	INT	LG	SK	Rtg	Att	Yds	TD
09/13		Chi-W	1/1	28	17	184	60.7	1	0	50t	4	92.0	3	7	0
09/20		Cin-L	1/1	39	21	261	53.8	1	0	26	6	83.4	4	43	0
09/27	at	StL-W	1/1	23	13	269	56.5	2	0	53	2	126.9	8	38	1
10/05	at	Min-L	1/1	37	26	384	70.3	2	1	62t	8	110.6	2	16	0
10/18		Det-W	1/1	37	29	358	78.4	2	1	47t	5	113.7	3	9	0
10/25	at	Cle-W	1/1	20	15	246	75.0	3	0	71t	0	155.4	4	23	0
11/01		Min-L	1/1	41	26	287	63.4	3	0	42	6	108.5	5	52	0
11/08	at	TB-L	1/1	35	17	266	48.6	2	3	74t	6	57.6	3	26	1
11/15		Dal-W	1/1	36	25	189	69.4	1	0	24	4	91.1	5	15	1
11/22		SF-W	1/1	45	32	344	71.1	2	0	64t	2	108.0	7	13	0
11/26	at	Det-W	1/1	39	28	348	71.8	3	0	68	1	124.7	1	5	0
12/07		Bal-W	1/1	40	26	263	65.0	3	2	29	1	87.8	4	30	0
12/13	at	Chi-W	1/1	24	16	180	66.7	0	0	25	3	88.9	3	6	0
12/20	at	Pit-L	1/1	48	26	383	54.2	3	0	83t	1	101.3	3	22	1
12/27		Sea-W	1/1	23	12	237	52.2	1	0	40	1	103.0	1	9	0
01/03	at	Ari-W	1/1	26	21	235	80.8	1	0	51	0	117.1	2	2	1
'09 TO	TAL	_S	16/16	541	350	4434	64.7	30	7	83t	50	103.2	58	316	5
01/10	at	Ari-L ₁	1/1	42	28	423	66.7	4	1	44	5	121.4	3	13	1
	NFC Wild Card Playoff														

2010,	GREEN	BAY
-------	-------	-----

AARON RODGERS GAME-BY-GAME

	OTO, GREEN BAT												
			-	-PASS	SING—						—RUS	HING-	-
Date Oppone	nt GP/GS	Att	Cmp	Yds	Pct	TD	INT	LG	SK	Rtg	Att	Yds	TD
09/12 at Phi-W	1/1	31	19	188	61.3	2	2	32t	3	73.1	5	9	0
09/19 Buf-W	1/1	29	19	255	65.5	2	0	34	0	116.3	5	20	1
09/27 at Chi-L	1/1	45	34	316	75.6	1	1	28	0	92.5	2	20	1
10/03 Det-W	1/1	17	12	181	70.6	3	2	48	2	105.3	3	20	0
10/10 at Was-L	1/1	46	27	293	58.7	1	1	35	4	75.7	4	30	0
10/17 Mia-L	1/1	33	18	313	54.5	1	1	86t	5	84.5	4	14	1
10/24 Min-W	1/1	34	21	295	61.8	2	2	45	0	84.8	3	14	0
10/31 at NYJ-W	1/1	34	15	170	44.1	0	0	30	2	59.7	3	5	0
11/07 Dal-W	1/1	34	27	289	79.4	3	0	33	1	131.5	5	41	0
11/21 at Min-W	1/1	31	22	301	71.0	4	0	47	3	141.3	3	21	0
11/28 at Atl-L	1/1	35	26	344	74.3	1	0	35	1	114.5	12	51	1
12/05 SF-W	1/1	30	21	298	70.0	3	0	61t	4	135.1	4	39	0
12/12 at Det-L	1/1	11	7	46	63.6	0	1	12	2	34.7	2	25	0
12/19 at NE-L		(ina	ctive -	– concu	ission)								
12/26 NYG-W	1/1	37	25	404	67.6	4	0	80t	2	139.9	2	26	0
01/02 Chi-W	1/1	28	19	229	67.9	1	1	46	2	89.7	7	21	0
'10 TOTALS	15/15	475	312	3922	65.7	28	11	86t	31	101.2	64	356	4
01/09 at Phi-W	1/1	27	18	180	66.7	3	0	20	2	122.5	3	4	0
01/15 at Atl-W2	1/1	36	31	366	86.1	3	0	34	2	136.8	2	13	1
01/23 at Chi-W3	1/1	30	17	244	56.7	0	2	26	1	55.4	7	39	1
02/06 Pit-W ₄	1/1	39	24	304	61.5	3	0	38	3	111.5	2	-2	0
PLAYOFFS	4/4	132	90	1094	68.2	9	2	38	8	109.8	14	54	2
	1 N	FC Wild	l Card	Playoff;	2NFC D	ivisiona	Playoft	; NFC	Cham	oionship;	Super Bow	I XLV, N	orth Texas

AARON RODGERS GAME-BY-GAME

2011, GR	EEN	BAY
----------	-----	-----

—PASSING—												—RUS	HING-	-	
Date		Opponent	GP/GS	Att	Cmp	Yds	Pct	TD	INT	LG	SK	Rtg	Att	Yds	TD
09/08		NO-W	1/1	35	27	312	77.1	3	0	36	2	132.1	4	1	0
09/18	at	Car-W	1/1	30	19	308	63.3	2	0	84t	1	119.9	5	13	0
09/25	at	Chi-W	1/1	38	28	297	73.7	3	1	25	2	111.4	1	3	0
10/02		Den-W	1/1	38	29	408	76.3	4	1	61	2	134.5	9	36	2
10/09	at	AtI-W	1/1	39	26	396	66.7	2	0	70t	4	117.0	1	-1	0
10/16		StL-W	1/1	29	18	316	62.1	3	1	93t	1	119.3	7	15	0
10/23	at	Min-W	1/1	30	24	335	80.0	3	0	79t	4	146.5	2	8	0
11/06	at	SD-W	1/1	26	21	247	80.8	4	0	64	4	145.8	8	52	0
11/14		Min-W	1/1	30	23	250	76.7	4	0	25	3	140.3	6	21	0
11/20		TB-W	1/1	34	23	299	67.6	3	1	40t	2	112.3	5	28	0
11/24	at	Det-W	1/1	33	22	307	66.7	2	0	65t	2	116.6	1	-1	0
12/04	at	NYG-W	1/1	46	28	369	60.9	4	1	33	2	106.2	4	32	0
12/11		Oak-W	1/1	30	17	281	56.7	2	1	37t	3	96.7	0	0	0
12/18	at	KC-L	1/1	35	17	235	48.6	1	0	41	4	80.1	3	32	1
12/25		Chi-W	1/1	29	21	283	72.4	5	0	55t	0	142.7	4	18	0
01/01		Det-W				(inactive	e)								
'11 TO	TAL	.s	15/15	502	343	4643	68.3	45	6	93t	36	122.5	60	257	3
01/15		NYG-L	1/1	46	26	264	56.5	2	1	21	4	78.5	7	66	0

NFC Divisional Playoff

DITCHING

2012, GREEN BAY

—PASSING—							-RUS	HING-	_							
Date		Opponent	GP/GS	Att	Cmp	Yds	Pct	TD	INT	LG	SK	Rtg	Att	Yds	TD	
09/09		SF-L	1/1	44	30	303	68.2	2	1	49	3	93.3	5	27	0	
09/13		Chi-W	1/1	32	22	219	68.8	1	1	26t	5	85.3	3	-6	0	
09/24	at	Sea-L	1/1	39	26	223	66.7	0	0	31	8	81.5	2	17	0	
09/30		NO-W	1/1	41	31	319	75.6	4	1	20	0	119.9	5	13	0	
10/07	at	Ind-L	1/1	32	20	235	62.5	3	1	31t	5	103.0	5	57	0	
10/14	at	Hou-W	1/1	37	24	338	64.9	6	0	48t	2	133.8	2	17	0	
10/21	at	StL-W	1/1	37	30	342	81.1	3	0	52	3	132.2	2	0	0	
10/28		Jax-W	1/1	35	22	186	62.9	2	0	31	2	95.7	3	4	0	
11/04		Ari-W	1/1	30	14	218	46.7	4	1	72t	1	96.9	8	33	0	
11/18	at	Det-W	1/1	27	19	236	70.4	2	1	40	3	106.4	1	3	0	
11/25	at	NYG-L	1/1	25	14	219	56.0	1	1	61t	5	81.9	3	22	0	
12/02		Min-W	1/1	35	27	286	77.1	1	1	33	2	98.0	4	15	0	
12/09		Det-W	1/1	24	14	173	58.3	0	0	38	3	80.7	3	32	1	
12/16	at	Chi-W	1/1	36	23	291	63.9	3	0	31	3	116.8	4	14	0	
12/23		Ten-W	1/1	38	27	342	71.1	3	0	34	1	125.1	4	11	1	
12/30	at	Min-L	1/1	40	28	365	70.0	4	0	73	5	131.8	0	0	0	
'12 TO	TAL		16/16	552	371	4295	67.2	39	8	73	51	108.0	54	259	2	
01/05		Min-W	1/1	33	23	274	69.7	1	0	32	3	104.9	2	12	0	
01/12	at	SF-L ²	1/1	39	26	257	66.7	2	1	44	1_	91.5	3	28	0	
PLAY	OFF	S	2/2	72	49	531	68.1	3	1	44	4	97.6	5	40	0	

DASSING


NFC Wild Card Playoff; NFC Divisional Playoff

PACKERS QUARTERBACKS, 1948-2012

Moss, Perry, Illinois1948	Concannon, Jack, Boston College 1974
Heath, Stan, Nevada1949	Hadl, John, Kansas1974-75
Christman, Paul, Missouri 1950	Milan, Don, Cal Poly-San Luis O1975
O'Malley, Tom, Cincinnati1950	Brown, Carlos, Pacific1975-76
Rote, Tobin, Rice1950-56	Johnson, Randy, Texas A&I1976
Thomason, Bobby, Virginia Military 1951	Dickey, Lynn, Kansas St 1976-77, 79-85
Parilli, Babe, Kentucky 1952-53, 57-58	Dowling, Brian, Yale1977
Garrett, Bob, Stanford1954	Whitehurst, David, Furman1977-83
Brackins, Charlie, Prairie View A&M 1955	Douglass, Bobby, Kansas1978
Held, Paul, San Jose State1955	Sproul, Dennis, Arizona State 1978
Starr, Bart, Alabama1956-71	Pisarkiewicz, Steve, Missouri 1980
McHan, Lamar, Arkansas	Troup, Bill, South Carolina
Roach, John, S. Methodist1961-63	Campbell, Rich, California1981-84
Bratkowski, Zeke, Georgia 1963-68, 71	Wright, Randy, Wisconsin1984-88
Claridge, Dennis, Nebraska 1965	Zorn, Jim, Cal Poly-Pomona1985
Horn, Don, San Diego State1967-70	Ferragamo, Vince, Nebraska1986
Stevens, Bill, Texas-El Paso 1968-69	Fusina, Chuck, Penn State1986
Norton, Rick, Kentucky1970	Shield, Joe, Trinity (Conn.)
Patrick, Frank, Nebraska1970-72	Gillus, Willie, Norfolk State
Hunter, Scott, Alabama 1971-73	Risher, Alan, Louisiana State 1987
Tagge, Jerry, Nebraska1972-74	Majkowski, Don, Virginia1987-92
Del Gaizo, Jim, Tampa	Kiel, Blair, Notre Dame1989-91

Dilweg, Anthony, Duke 1989-90 Detmer, Ty, Brigham Young..... 1993, 95 Brunell, Mark, Washington.....1994 Rubley, T.J., Tulsa.....1995 McMahon, Jim, Brigham Young . . . 1995-96 Pederson, Doug, N.E. La. . . 1996-98, 2001-04 Bono, Steve, UCLA......1997 Hasselbeck, Matt, Boston Coll. ... 1999-2000 Wuerffel, Danny, Florida2000 O'Sullivan, J.T., UC Davis2004 Rodgers, Aaron, California2005-12 Martin, Ingle, Furman.....2006 Nall, Craig, Northwestern (La.) St....2003-04, 07 Flynn, Matt, Louisiana State.....2008-11 Harrell, Graham, Texas Tech.....2012

Quarterbacks who played in at least one official Packers game



JEREMY **R055**

WIDE RECEIVER - CALIFORNIA

First NFL Season First Packers Season

Ht: 6-0 Wt: 215 • Born: March 16, 1988 • NFL Games Played/Started: 5/0 • Acquired: FA-12

PRO HIGHLIGHTS:

- Played in the final five regular-season games and both playoff contests for Green Bay in 2012 after originally joining the team as a member of the practice squad on Oct. 17.
- > Posted a 25.8-yard average on four punt returns in the regular season, highlighted by a 58-vard return vs. Tennessee in Week 16, and a 28.7-yard average on three kickoff returns.
- Was with the Indianapolis Colts during the 2012 preseason, but was waived by the club on Sept. 1.
- > Spent the 2011 training camp with the New England Patriots and the final 13 games of the '11 season on the Colts' practice squad.
- Entered the league with New England as a non-drafted free agent in July 2011.

2012 SEASON: Played in the final five regular-season games and both playoff contests after spending five games on the Packers' practice squad...Saw time primarily on special teams and limited action on offense...Signed to the practice squad on Oct. 17 and then was signed to the active roster on Dec. 1...Posted a 25.8-yard average on four punt returns in the regular season and a 28.7-yard average on three kickoff returns...Returned two kickoffs for 28 yards (14.0 avg.) in the postseason...Was with the Colts during the preseason before being released by the club on Sept. 1... Vs. Minnesota (Dec. 2): Made his NFL debut, seeing time on special teams...At Chicago (Dec. 16): Appeared in the game on special teams and was part of one of the game's most memorable plays when the punt return unit attempted a throwback play with just under eight minutes remaining in the game. Peeled away from his blocking responsibilities at the start of the return in an effort to catch a cross-field lateral from WR Randall Cobb. With coverage players closing in, he bobbled the throw from Cobb and it was recovered by S Anthony Walters at the Green Bay 16, ultimately resulting in a Chicago FG...Vs. Tennessee (Dec. 23): Played on special teams, assuming kick-return duties when Cobb departed in the third quarter due to a knee/ankle injury and did not return. After a fair catch on his first opportunity, he took full advantage of the second, breaking off to the left side of the field and knifing his way through the coverage team for a 58-vard return to the Tennessee 7 early in the fourth quarter. It was the longest punt return by a Packer since Cobb's 75-yard TD in the 2012 season opener and set up a Ryan Grant TD run on the very next play. Also got one snap on offense, his first action from scrimmage as a pro...At Minnesota (Dec. 30): Became the team's primary return man with Cobb inactive due to the injury. Returned two punts for 41 yards (20.5 avg.), including a 32-yarder in the second quarter that gave the offense the ball at the Minnesota 42 and set up the Packers' first TD drive. Also returned three kickoffs for 86 yards (28.7 avg.), highlighted by the first of his career that he returned for 44 yards, trailing only Cobb's 46yard return at Houston in Week 6 as the longest by a Packer on the season...Vs. Minnesota (NFC Wild Card, Jan. 5): Was the team's primary kickoff returner and had two returns for 28 yards (14.0 avg.), even though the second one consisted of him picking up the ball and stepping out of bounds on a squib kick late in the fourth quarter...At San Francisco

AT A GLANCE ...

- Played in the final five regular-season games and both playoff contests for Green Bay in 2012 after originally joining the team as a member of the practice squad on Oct. 17.
- Posted a 25.8-yard average on four punt returns in the regular season, highlighted by a 58-yard return vs. Tennessee in Week 16, and a 28.7-yard average on three kickoff returns.
- Spent the 2011 training camp with the New England Patriots and the final 13 games of the '11 season on the practice squad of the Indianapolis Colts.
- Entered the league with New England as a non-drafted free agent in July 2011.
- Finished his Cal career ranked No. 2 on the school's all-time punt return average list with a 15.2-yard average (31 returns, 471 yards, one TD), behind only the 16.7-yard average posted by WR DeSean Jackson (2005-07).

(NFC Divisional, Jan. 12): Started out handling both punt and kickoff return duties. Muffed a punt from P Andy Lee that was recovered at the Green Bay 9 early in the second quarter and then was replaced by Cobb on both return units for the remainder of the contest.

2011: Was with the Patriots during the preseason after signing with the club as a non-drafted free agent on July 27...Was waived by New England on Aug. 31... Spent the final 13 games of the season on Indianapolis' practice squad after signing with the Colts on Sept. 28...2011 NFL Draft: Signed by the Patriots as a non-drafted free agent on July 27.

COLLEGE: Played in 43 games with 14 starts during his four-year career at Cal...Finished his career ranked No. 2 on the school's all-time punt return average list with an average of 15.2 yards per return (31 returns, 471 yards, one TD), behind only the 16.7-yard average posted by WR DeSean Jackson (2005-07)...Caught 57 passes for 764 yards (13.4 avg.) and three TDs...Also contributed 42 kick returns for 851 yards (20.3 avg.) as well as 25 rushes for 201 yards (8.0 avg.) and two scores... Totaled 2,287 all-purpose yards during his career, an average of 53.2 yards per contest... Also threw a 30-yard TD pass on his only career passing attempt at Oregon State (Nov. 15, 2008)...Majored in social work...Senior season (2010): Played in 10 games and made two starts, missing the final two contests due to injury...Ranked third in the Pacific-10 and 18th nationally in punt return average (12.7)... Brought back 22 punts for a career-high 279 yards...Ranked No. 2 on the team with a 21.6-yard average on kickoff returns, bringing back 11 kickoffs for 238 yards...Added 18 receptions for 210 yards (11.7 avg.) and nine rushes for 91 yards (10.1 avg.) that included the first two rushing TDs of his career... Contributed 818 all-purpose yards (91 rushing, 210 receiving, 279 punt return, 238 kick return), a career-high average of 81.8 all-purpose yards per contest...Posted a season-high 140 all-purpose yards vs. Arizona State (Oct. 23), with a career-high-tying three catches for 44 yards (14.7 avg.), one rush for 19 yards that was the first rushing score of his career, and four punt returns for a season-high 77 yards (19.3 avg.)... Junior season (2009): Started in seven of his 13 appear-

ances, finishing third on the team with a career-high 860 allpurpose yards (48 rushing, 344 receiving, 192 punt return, 276 kick return)...His career-best 344 receiving yards came on a career-high 22 receptions (15.6 avg.)...Totaled career-best 73 receiving yards in win at Minnesota (Sept. 19), catching passes of 35 and 31 yards on a fourth-quarter drive that gave Cal the lead...Had the best performance of his career in win vs. Washington State (Oct. 24), tallying 228 all-purpose yards (61 receiving, 92 punt return, 75 kick return) with a 76-yard punt return TD, a 61-yard reception and a 54-yard kick return, all career bests...Sophomore season (2008): Played in all 13 games with five starts, finishing with 609 all-purpose vards (62 rushing, 210 receiving, 337 kick return)...Posted a seasonhigh 56 receiving yards on three receptions (18.7 avg.) and a season-high 141 all-purpose yards (85 kick return) at Arizona (Oct. 18)...Threw the only TD pass of his career, a 30-yard strike to Nyan Boateng, at Oregon State (Nov. 15)...Redshirt freshman season (2007): Appeared in seven games but did not record any statistics.

PERSONAL: Given name Jeremy Spencer Ross...Nicknamed "J-Ross"...Born in San Diego, Calif. ...Single...High school: Was an all-region selection by PrepStar and a thirdteam all-state choice as a senior at Laguna Creek High School in Elk Grove, Calif. ... Named the Delta League MVP as a senior when he rushed for 964 yards on 99 carries (9.7 avg.) and caught 45 passes for 718 yards (16.0 avg.)...Also lettered four years in track and field, where he ran the 100- and 200-meter dashes and the 4x100 relay, and in basketball... Community involvement: Is a supporter of HOPE worldwide in Green Bay...Hobbies/interests: Enjoys watching movies, listing Hook as his favorite...Names Jerry Rice and Michael Jordan as his favorite athletes...Lists The Walking Dead and Curb Your Enthusiasm as his favorite TV shows and the Bible as his favorite book...Enjoys listening to Andy Mineo, Lecrae and Drake..Residence: Richmond, Calif.

JEREMY Ross' Pro Statistics

					REC	CEIVIN	IG			RI	JSHIN	G	
Year	<u>Team</u>	GP	GS	No	Yds	Avg	Lg	TD	Att	Yds	Avg	Lg	TD
2012	Green Bay	5	0	0	0	0.0	0	0	0	0	0.0	0	0

			KICKO	;		Р	UNT F	RETUR	NS			
Year	<u>Team</u>	No	Yds	Avg	Lg	TD	No	FC	Yds	Avg	Lg	TD
2012	Green Bay	3	86	28.7	44	0	4	1	103	25.8	58	0

PLAY	OFFS			REC	CEIVIN		RUSHING						
Year	<u>Team</u>	GP	GS	No	Yds	Avg	Lg	TD	Att	Yds	Avg	Lg	TD
2012	Green Bay	2	0	0	0	0.0	Ō	0	0	0	0.0	0	0

PLATUFFS		KICKOFF RETURNS					PUNI RETURNS						
Year	<u>Team</u>	No	Yds	Avg	Lg	TD	No	FC	Yds	Avg	Lg	TD	
2012	Green Bay	2	28	14.0	28	0	1	0	0	0.0	0	0	

Additional statistics: Fumbles-Lost — 1-1 in 2012 playoffs.

NFL debut: vs. Minnesota, 12/2/12

CAREER TRANSACTIONS

Signed by New England Patriots as non-drafted free agent, July 27...Waived by Patriots, Aug. 31...Signed by Indianapolis Colts to practice squad, Sept. 28.

2012 Re-signed by Colts as reserve/future free agent, Jan. 5...Waived by Colts, Sept. 1...Signed by Green Bay Packers to practice squad, Oct. 17...Signed by Packers to active roster, Dec. 1.

ROSS' SINGLE-GAME CAREER HIGHS

Kickoff Returns

Returns 3, at Min. (12/30/12)

Punt Returns

Returns vs. Ten. (12/23/12) and at Min. (12/30/12) Yards 62, vs. Ten. (12/23/12) Long. 58, vs. Ten. (12/23/12)

JEREMY ROSS GAME-BY-GAME

2012 GREEN BAY

2012, GREEN DAT										
Date Opp GP	GS No Yds Avg Lg TD	Date	Opp	GP	GS	No '	Yds	Avg	Lg '	TD
09/09 SF-L	(not with team)	12/09	Det-W	/ 1	0	0	0	0.0	0	0
09/13 Chi-W	(not with team)	12/16 at	Chi-W	1	0	0	0	0.0	0	0
09/24 at Sea-L	(not with team)	12/23	Ten-V	V 1	0	0	0	0.0	0	0
09/30 NO-W	(not with team)	12/30 at	Min-L	. 1	0	0	0	0.0	0	0
10/07 at Ind-L	(not with team)	'12 TOT	ALS	5	0	0	0	0.0	0	0
10/14 at Hou-W	(not with team)	01/05	Min-V	V: 1	0	0	0	0.0	0	0
10/21 at StL-W	(practice squad)	01/12 at	$SF-L^2$	1	0	0	0	0.0	0	0
10/28 Jax-W	(practice squad)	PLAYO	FFS	2	0	0	0	0.0	0	0
11/04 Ari-W	(practice squad)	NFC Wi	ild Card	l Pla	yoff	: NF	C Div	risiona	ıl Pla	yoff
11/18 at Det-W	(practice squad)									
11/25 at NYG-L	(practice squad)									
12/02 Min-W 1	<u>0 0 0 0.0 0 0</u>									





DEREK SHERROD

TACKLE - MISSISSIPPI STATE

Third NFL Season Third Packers Season

G

Ht: 6-5 Wt: 321 • Born: April 23, 1989 • NFL Games Played/Started: 5/0 • Acquired: D1-11

PRO HIGHLIGHTS:

- ➤ Did not play at all in 2012, spending the entire season on reserve/physically unable to perform as he continued his rehabilitation from the broken leg he sustained in Week 15 at Kansas City in 2011.
- > Appeared in five games as a rookie in 2011, seeing time at tackle with injuries to veteran LT Chad Clifton and second-year RT Bryan Bulaga.
- > Saw his most significant action in Week 5 at Atlanta when he played RT for most of the game with Bulaga sidelined and Clifton exiting on the second series.
- ➤ Also got time at LT in Week 14 vs. Oakland as part of a rotation with second-year T Marshall Newhouse.
- ➤ Had his debut season cut short in Week 15 at Kansas City when he sustained a broken leg after another player fell into the back of his leg.
- > Selected by Green Bay in the first round with the No. 32 overall selection, the first Mississippi State offensive lineman in school history to be selected in the opening round.

2012 SEASON: Missed the entire offseason program and training camp due to his broken leg...Was placed on reserve/physically unable to perform on Aug. 31 and remained there for the rest of the season.

2011: Played in five contests as a rookie, seeing time at both tackle spots...Was a gameday inactive for the opening three contests of the season and dressed but did not play in six others...Suffered a broken leg at Kansas City in Week 15 and was placed on injured reserve on Dec. 20... Vs. Denver (Oct. 2): Dressed for the first time as a pro due to the absence of Bulaga (knee). Entered the game at LT late in the fourth guarter in place of Clifton (rest)...At Atlanta (Oct. 11): Saw the most extensive action of his career with Bulaga out and Clifton departing during the second series with a significant hamstring injury. Played RT with Newhouse shifting over to LT. In a hostile road environment, helped the offense to scores on five of the next six possessions (three FGs, two TDs)...Vs. Oakland (Dec. 11): Received increased reps during the practice week and saw action as part of a rotation with Newhouse at LT. Helped block for an offense that racked up 391 yards in a 46-16 win...At Kansas City (Dec. 18): Came on in relief at RT for an injured Bulaga (knee) on the opening drive of the second half. Played the remainder of the third quarter, but was injured at the end of a pass play early in the fourth when he was engaged in blocking DE Tyson Jackson and LB Tamba Hali landed on the back of his right leg. Suffered a broken leg and was carted off the field. Was placed on injured reserve on Dec. 20...2011 Draft: Selected by the Packers in the first round with the No. 32 overall pick. Became the first Mississippi State offensive lineman in school history to be drafted in the first round, and was the first Bulldog since 1996 (WR Eric Moulds, Buffalo) to be selected in the first round. Was the first player drafted by the Packers from Mississippi State since DB Henry Monroe was selected in the seventh round in 1979.

COLLEGE: One of the most accomplished offensive linemen in Mississippi State history, he played in 47 career games

AT A GLANCE ...

- Last name is pronounced Sher-ROD.
- Was sidelined for the entire 2012 season as he continued his rehabilitation from the broken leg he sustained at Kansas City in Week 15 of 2011.
 - Played in five games as a rookie in 2011 before seeing his debut campaign cut short by the injury.
- Was a first-team All-America selection by CBSSports.com and Rivals.com in 2010 and earned first-team All-SEC honors from the coaches and the media.
- Named a National Football Foundation Scholar-Athlete and was a finalist for the William V. Campbell Trophy.
- Became the first Bulldog offensive lineman in school history to be drafted in the first round, and was the first Mississippi State player since 1996 (WR Eric Moulds, Buffalo) to be selected in the first round.

for the Bulldogs with 35 starts at tackle, working his way into the offensive-line rotation as a true freshman in '07...Earned his bachelor's degree in business administration in August 2010 and took post-graduate classes focusing on financial risk management, insurance and financial planning in the fall semester in 2010... Senior season (2010): Started all 13 games at left tackle for the Bulldogs, earning All-America recognition from seven different services, the most ever by an MSU player...Was a first-team All-America choice by CBSsports.com and Rivals.com, while earning second-team recognition from The Associated Press. Scout.com. Sl.com. Walter Camp, and Phil Steele...Named first-team All-SEC by the coaches and media... Named the conference's Offensive Lineman of the Week four times on the season...Voted a team captain...Helped the Bulldogs finish second in the conference and 16th in the nation in rushing offense with an average of 215.8 yards per game...Helped MSU rush for over 200 yards eight times on the season, part of a ground game that featured three different 500-yard rushers...Registered a school season-record 92.8 percent grade for blocking consistency, grading at least 90 percent in nine contests...Did not allow any of the 23 sacks given up by the offensive line...Named a National Football Foundation Scholar-Athlete and was also a finalist for the William V. Campbell Trophy, an honor awarded to a college football player with the best combination of academics, community service and on-field performance that is commonly referred to as the "Academic Heisman"...Junior season (2009): Opened all 12 games at left tackle, earning third-team All-America honors and first-team All-SEC recognition from The NFL Draft Report...Blocked for a rushing attack that led the conference and finished 13th in the nation with an average of 227.6 yards per game...Helped RB Anthony Dixon rush for a school single-season record 1,391 yards on 257 carries (5.4 avg.)...Did not allow a sack all season as the line gave up 20 on the year, a marked improvement from the 36 allowed in '08...Sophomore season (2008): Appeared in 11 games, starting the final 10 contests at left tackle...Finished the season with a team-high 92 knockdowns...Allowed just two of the team's 36 sacks...Freshman season (2007): Played in all but two games, appearing in 11 contests as a true freshman at

SHERROD

right tackle...Helped block for Dixon, who posted 1,066 yards on 287 carries (3.7 avg.)...Contributed to a line that gave up only 21 sacks.

PERSONAL: Given name Derek Lee Sherrod...Last name is pronounced Sher-ROD...Born in Chula Vista, Calif. ... Single...Older brother, Dezmond, earned a Super Bowl ring as a member of the Pittsburgh Steelers' practice squad in 2008... High school: At Caledonia (Miss.) High, was a first-team allstate selection by the Mississippi Association of Coaches and the Clarion-Ledger...One of only 16 offensive linemen to earn a spot on the Atlanta Journal-Constitution's Super Southern 100 team...Ranked the No. 13 offensive tackle in the nation by Rivals.com...Named the Gatorade Mississippi Player of the Year as a senior...A four-year starter on the offensive line and a three-year regular as a defensive lineman... Earned allarea recognition three times from the Columbus Commercial Dispatch...Was selected to play in the Mississippi-Alabama All-Star Classic and the Offense-Defense All-American Bowl in Fort Lauderdale, Fla., following his senior season...Allowed

just one sack as a senior and was credited with 32 pancake blocks...Also posted 79 tackles, six sacks and four fumble recoveries as a defensive lineman...Added three blocked kicks...Earned second-team all-state recognition from the Mississippi Coaches Association as a junior...Registered 93 tackles, four sacks and three fumble recoveries as well that season...Also lettered all four seasons in basketball and once in track...Posted a 3.5 grade point average...Community involvement: Took part in the United Way's annual Hometown Huddle project in October 2011 at the Bay Beach Wildlife Sanctuary...Served breakfast at a local elementary school while in college...Also participated in a kids' fair at the school and read to students to promote literacy...Organized a Thanksgiving food drive...Hobbies/interests: Enjoys watching movies, playing video games, listening to music and playing disc golf...Lists The Colbert Report, Tosh.O and Game of Thrones as his favorite TV shows...Names Anchorman as his favorite movie and 2 Chainz, Lil Wavne and Eminem as his favorite musical acts...Residence: Columbus, Miss.

DEREK SHERROD'S PRO GAMES PLAYED/STARTED

Year	Team GP	GS
2011	Green Bay 5	0
2012	Green Bay0	0
	otals (two years) 5	0

On injured reserve for Packers' one game in 2011 playoffs

On reserve/physically unable to perform for 2012 season

Additional statistics: Miscellaneous tackles — 1 in 2011.

NFL debut: vs. Denver, 10/2/11

CAREER TRANSACTIONS

- 2011 Selected by Green Bay Packers in first round (32nd overall) of '11 NFL Draft, April 28... Signed first contract, July 30...Placed on injured reserve (leg), Dec. 20.
- 2012 Placed on reserve/physically unable to perform (leg), Aug. 31.

MODERN INSTANT REPLAY "CHALLENGE" SYSTEM, BY THE NUMBERS


After being first introduced in 1999 as a Referee Replay Review to aid officiating, the instant replay system was extended on a one-year basis in 2000 before being approved for the next three years through 2003. It was later extended on a five-year basis in March 2004, and then finally installed permanently in March 2007.

Plays can either be reviewed by an on-site NFL replay official or on behalf of a coach's challenge. The following is a look at the results of instant replay over the past 14 regular seasons:

		Total Replay	Coaches'	
<u>Year</u>	Games	Reviews	Challenges	Reversals
1999	248	195	133	57
2000	248	247	179	84
2001	248	258	191	89
2002	256	294	208	94
2003	256	255	184	66
2004	256	283	233	88
2005	256	295	223	92
2006	256	311	237	107
2007	256	327	250	122
2008	256	315	229	117
2009	256	328	228	126
2010	256	361	252	133
2011	256	390	209	172
2012	256	435	157	170
TOTAL	3,560	4,294	2,913	1,517

PLAYERS SELECTED BY GREEN BAY FROM THE ASSOCIATED PRESS NATIONAL CHAMPION, 1972-2013

		- 1	Vationa	Drafted				Nationa	l Drafted
<u>Player</u>	Pos	<u>School</u>	Title	by Packers	<u>Player</u>	Pos	School	<u>Title</u>	by Packers
Eddie Lacy	RB	Alabama	2012	2013	George Teague	S	Alabama	1992	1993
Matt Flynn	QB	LSU	2007	2008	Joe Garten	C/G	Colorado	1990	1991
DeShawn Wynn	RB	Florida	2006	2007	Buddy Aydelette	T	Alabama	1979	1980
Kenny Peterson	DT	Ohio State	2002	2003	Rich Wingo	LB	Alabama	1978	1979
Najeh Davenport	FB	Miami (Fla.)	2001	2002	Keith Wortman	G	Nebraska	1971	1972
Torrance Marshall	LB	Oklahoma	2000	2001	Jerry Tagge	QB	Nebraska	1971	1972
Tyrone Williams	CB	Nebraska	1995	1996					



SAM SHIELDS

CORNERBACK MIAMI

Fourth NFL Season Fourth Packers Season



Ht: 5-11 Wt: 184 • Born: December 8, 1987 • NFL Games Played/Started: 39/21 • Acquired: FA-10

PRO HIGHLIGHTS:

- Worked his way into the starting lineup after the beginning of the regular season in 2012, taking over as the No. 2 CB in the team's base defense following veteran Charles Woodson's transition to safety.
- ➤ Started Weeks 2-6 at RCB before suffering a shin/ankle injury at Houston (Oct. 14) that sidelined him for the next six games. For the season, appeared in 10 games with eight starts and registered career highs with 38 tackles (27 solo) and 16 passes defensed, also ranking second on the club with three interceptions, in addition to his first career sack.
- ➤ Also opened both of the team's 2012 postseason contests and posted 12 tackles (all solo), two INTs (including one he returned for a TD), and five passes defensed.
- ➤ Has now made four INTs in seven career playoff games, a total that ties him with CB Herb Adderley, DB Joe Laws, CB Craig Newsome and S Eugene Robinson for the most all-time in franchise postseason history.
- ➤ Appeared in 15 games with seven starts in 2011, collecting 36 tackles (32 solo), a career-high four INTs, 14 passes defensed and a forced fumble.
- ➤ A true speedster who made a major impact as a non-drafted rookie in 2010, earning the nickel CB job despite playing the position only one year in college. Finished his first season with 27 tackles (22 solo), two INTs and nine passes defensed.
- ➤ With the exception of two missed games due to injury, held the nickel job throughout the regular season and playoffs in 2010, recording two interceptions in the regular season and two more in the NFC Championship at Chicago, the final one sealing the conference title in the game's final minute and sending the Packers to the Super Bowl.
- ➤ Also contributed as a return man and punt-team gunner, utilizing the speed that made him a productive receiver and special teamer his first three seasons at Miami.
- Made the transition to cornerback as a senior and progressed rapidly as a rookie under the tutelage of position coach Joe Whitt Jr., who considered him a potential high draft pick based on raw talent alone.

2012 SEASON: Played in 10 games with eight starts... Emerged from a training-camp competition that featured a host of players battling for the No. 2 CB position opposite Tramon Williams following Woodson's move to safety... Made a push late in camp and worked his way into the starting lineup for the team's Week 2 contest vs. Chicago...Opened the ensuing five games at RCB before suffering a shin/ankle injury at Houston in Week 6 that cost him the next six games...Returned for the Week 14 contest vs. Detroit and then started the final three games of the regular season and both playoff contests...For the season, achieved new career highs with 38 tackles (27 solo) and 16 passes defensed, while also adding three INTs and his first career sack...Also continued to contribute on special teams, where he made four tackles on the coverage units...Played especially well down the stretch following his return from the injury, particularly in the playoffs where he picked off passes in each game, including one he returned

AT A GLANCE ...

 Has established himself as one of the team's top cover men and will compete for starting duty among a young and talented cornerback group in 2013.



- Entered the NFL as a non-drafted free agent who earned the nickel cornerback job in 2010 as a rookie despite playing defense for just one season in college. Played primarily wide receiver and special teams his first three seasons at Miami.
- Was one of the club's top performers during the 2012 postseason, recording interceptions in both the Wild Card and Divisional games (including one he returned for a TD), and his career total of four INTs is now tied for the most in franchise playoff history.
- In 2010, matched his regular-season total with two interceptions in the NFC Championship at Chicago, becoming just the fifth player in franchise history to record two interceptions in a playoff game.
- Also in that game, became the first NFL rookie (since 1982) to register two INTs and a sack in a postseason contest.
- Was honored with Miami's Most Improved Player Award as a senior and was voted the team's Special Teams Player of the Year as a junior after bursting on the scene as a collegian with the most pass receptions by a Hurricane freshman since Reggie Wayne nine years prior.

for a TD at San Francisco in the Divisional round...Posted 12 tackles (all solo), five passes defensed and the two INTs in the postseason...Vs. Chicago (Sept. 13): Reclaimed starting duties at CB on the strength of his outing in the season opener. Opened the game at RCB and played a key role in helping to limit Chicago to just 74 net passing yards... At Indianapolis (Oct. 5): Started at RCB and finished with a career-high seven tackles (five solo) and two passes defensed...At Houston (Oct. 14): Had a solid day in coverage, tallying four tackles (three solo) and his first INT of the season. The INT came on Houston's first drive of the fourth quarter when he dove to intercept a low throw from QB Matt Schaub. Suffered an injury on Houston's next play from scrimmage when in pursuit of a run play, he was inadvertently kicked in the lower leg by a teammate and did not return... Vs. Detroit (Dec. 2): Returned to action following a seven-week hiatus due to the ankle injury. Did not start the game, but replaced Davon House in the first quarter and went on to see action on 58 plays in an impressive return. Recorded five tackles (three solo) and two passes defensed, including his second INT of the season. Also contributed on special teams, where he made a tackle on kickoff coverage, running down WR Stefan Logan as he attempted to get to the outside following a 20-yard return in the second quarter...At Chicago (Dec. 18): Reassumed his starting role in the base defense and had one of the finest games of his young career. Was matched regularly with talented rookie WR Alshon Jeffery. Finished with three tackles (two solo) and three passes defensed, while also drawing three offensive pass interference penalties against Jeffery during the game... Vs. Minnesota (NFC Wild Card, Jan. 5): Started his third career postseason game, appearing on 62 plays and tying for the team lead with seven tackles (all solo), an INT and two passes defensed. Picked off a pass in the third quarter when he ran with WR Devin Aromashodu deep down the sideline, leaping to

intercept QB Joe Webb's errant throw...At San Francisco (NFC Divisional, Jan. 12): Turned in another excellent individual performance in spite of the team's losing effort. Posted five tackles (all solo), three passes defensed and an INT that he returned for his first career TD. Started the game with a bang on the 49ers' opening drive, trailing TE Vernon Davis as QB Colin Kaepernick first attempted to scramble before making an off-balance throw. Shields jumped in front of Davis to intercept it at the Green Bay 48-yard line and raced up the sideline, evading a tackle by Kaepernick and going the rest of the way untouched for the score to give Green Bay an early 7-0 lead. The INT was the fourth of his career in the postseason, tying him with Adderley, Laws, Newsome and Robinson for the most in franchise playoff history.

2011: Returned to his role as the team's nickel CB and appeared in a career-high 15 contests with seven starts...Was inactive for the Week 7 contest at Minnesota with a concussion suffered on an INT return in the second half of the previous week's game vs. St. Louis (Oct. 16)...Posted 36 tackles (32 solo), a career-high four interceptions, 14 passes defensed and his first career forced fumble...Chipped in six tackles on special teams...Vs. New Orleans (Sept. 8): Saw extensive action as the Packers spent most of the game in the nickel defense. Started the game as the third CB and appeared on 72 plays, finishing with six tackles (five solo) and three passes defensed, also forcing his first career fumble. Recorded the forced fumble when he stripped WR Devery Henderson following a 9-yard gain in the third quarter and the ball rolled out of bounds. Made one of the more unsung plays of the game on special teams, serving as the "safety" on the kickoff coverage team and showed his impressive speed by coming from the opposite side of the field to track down RB Darren Sproles and run him out of bounds following a 57-yard return in the third quarter, likely saving a TD...Vs. Denver (Oct. 2): Had an INT early in the fourth quarter. On the INT, was in single coverage on WR Brandon Lloyd. Circled through the end zone and used his speed to bring it out and advance it for a career-long 60yard return to the Denver 46-yard line... Vs. St. Louis (Oct. 16): Posted six tackles (five solo) and also matched his rookie season total by recording his second INT. INT came when he picked off an underthrown ball by QB Sam Bradford in the end zone. Attempted to return the ball out of the end zone, running horizontally and was sideswiped by WR Brandon Gibson, who delivered a punishing hit that caused him to suffer a concussion and be removed from the game... At Minnesota (Oct. 23): Missed the practice week while dealing with lingering effects of the concussion, and was inactive on gameday for the first time since Week 5 of the 2010 regular season... Vs. Detroit (Jan. 1): Started as the No. 2 CB with Woodson (coaches' decision - rest) on the inactive list for the regular-season finale. Finished with five tackles (four solo), a pass defensed and a game-clinching INT in the waning moments of the fourth quarter to seal the 45-41 win. On the play, stepped in front of a QB Matthew Stafford throw intended for WR Nate Burleson at the Packers' 20-yard line, returning the INT 2 yards. INT was the defense's 31st of the season, matching the highest total by the franchise since 1962. Effectively ended the game, helping the Packers secure a perfect division record for the first time since the modern format was adopted in 1967 and finish the season with an unblemished 8-0 record at home for the first time since 2002.

2010: Played in 14 games with six starts, missing two early-season contests with a calf injury...Also played in all four postseason games with two starts...In the regular season, posted 27 tackles (22 solo) with two INTs and nine passes defensed, and returned 21 kickoffs for 452 yards (21.5 avg.) with a long of 49...Added 13 tackles (eight solo) with two INTs, a sack, a forced fumble and five passes defensed in the playoffs...At Philadelphia (Sept. 12): Started at nickel CB in his first NFL game and teamed with S Morgan Burnett to

become the first Packers rookie DB tandem to open the season since the 1970 AFL/NFL merger... Vs. Miami (Oct. 17): Returned to the lineup after missing previous two games with a calf injury and had four tackles (three solo) and a pass defensed... Vs. Dallas (Nov. 7): Notched his first pro INT with a leaping, one-handed grab of QB Jon Kitna's deep sideline throw intended for WR Miles Austin. Also took over as kickoff returner to open the second half and posted a season-long 49-yard return, starting from 6 yards deep in the end zone... At New England (Dec. 19): Had a 45-yard kickoff return among six attempts for 128 yards total (21.3 avg.)...At Philadelphia (NFC Wild Card, Jan. 9): Started as the Packers opened in nickel and recorded three tackles (all solo) and two passes defensed, one a superb play on a deep ball to WR Jeremy Maclin that he knocked away just as the ball hit the receiver's hands...At Chicago (NFC Championship, Jan. 23): Turned in his biggest performance of the year with four tackles (all solo), a sack, a forced fumble and two INTs. Used as a surprise blitzer, sacked QB Jay Cutler for an 8-yard loss late in the first half, forcing a fumble that Bears RB Matt Forté recovered. Later, in the fourth guarter, came on a blitz from QB Caleb Hanie's blind side, forcing a bad throw that was intercepted and returned for a TD by NT B.J. Raji. His two INTs came at nearly the same spot on the field, the first a leaping pick on Cutler's deep ball to WR Johnny Knox just before halftime, keeping the Bears scoreless at the time. The second came with Hanie facing fourth-and-5 from the Green Bay 29, as Shields undercut Knox for the game-clinching INT with 37 seconds left. Became just the fifth player in franchise history to record two INTs in a playoff game, and became the first NFL rookie (since 1982, when sacks became official) to record two INTs and a sack in a postseason contest... Vs. Pittsburgh (Super Bowl XLV, Feb. 6): Had two tackles (one solo), but sustained a shoulder injury during the second guarter and was used sparingly the rest of the way...2010 Draft: Signed by Green Bay as a non-drafted free agent on April 30.

COLLEGE: Four-year letterman for the Hurricanes who played his first three seasons at WR before moving to CB for his senior campaign...Also showed his talents as a return man and special teams player...Caught 75 passes for 971 yards (12.9 avg.) and seven TDs as a receiver in his career...Ran track one year, as a sophomore...Earned his degree in liberal arts...Senior season (2009): Started 10 of 12 games at CB and ranked sixth on the team with 41 tackles...Registered six tackles in win vs. Georgia Tech (Sept 17)...Posted career-high seven tackles, a fumble recovery and a forced fumble at Wake Forest (Oct. 31)...Had an 84-yard kickoff return vs. Wisconsin (Dec. 29) in the Champs Sports Bowl that set up Miami's first TD...Was awarded the Nick Chickillo Most Improved Player Award at the team's annual awards banguet...Junior season (2008): Played in all 13 games as either a WR or a gunner on special teams...Voted UM's Special Teams Player of the Year...Posted 11 receptions for 124 yards (11.3 avg.)... Made a season-high three catches for 32 yards (10.7 avg.) at Virginia (Nov. 1), including a crucial third-down catch for 13 yards that kept Miami's game-tying 95-yard drive alive in the OT win...Sophomore season (2007): Started five of the 10 games he played in, posting 27 receptions for 346 yards (12.8 avg.) and three TDs...Registered career-high 117 receiving yards on six catches (19.5 avg.), including a 51-yard grab, vs. Texas A&M (Sept. 20)...Led the team with five receptions for 80 yards (16.0 avg.) and a TD at North Carolina (Oct. 6)... Hauled in a team-best six receptions for 81 yards (13.5 avg.) at Virginia Tech (Nov. 17)...Freshman season (2006): Played in all 13 games with seven starts as a true freshman in 2006...Named honorable mention Freshman All-America by Sporting News...Posted 37 receptions (third on the team) for 501 yards (second) and four TDs (tied for team lead)... His 37 catches were the most by a Miami true freshman since Reggie Wayne caught 48 passes in 1997...Made his first start in a three-WR formation at Louisville (Sept. 16) and caught three passes for 63 yards (21.0 avg.), including a 49-yarder... Recorded his first career TD when he hauled in a 37-yard TD pass from S Lovon Ponder on a trick play vs. North Carolina (Oct. 7)... Caught six passes for 88 yards (14.7 avg.) and two TDs at Duke (Oct. 21), the only multi-TD game of his career... Started in the MPC Computers Bowl vs. Nevada (Dec. 31) and had his first 100-yard game as a Hurricane, leading the team with four receptions for 101 yards (25.3 avg.)... Caught a 78-yard TD pass that proved to be the winning score in the bowl game and marked the team's longest pass of the season... Was selected to the 2006 Atlantic Coast Conference Academic Football Team.

PERSONAL: Given name Samuel George Shields III... Born in Sarasota, Fla. ...Single...Has a 5-year-old daughter, Samyla...**High school:** One of the nation's top recruits at WR

coming out of Booker High in Sarasota, Fla., he was rated the No. 17 WR by Rivals.com and No. 9 by ESPN.com...Caught 67 passes for 1,201 yards (17.9 avg.) and 22 TDs as a senior, leading his school to the Class 3A state championship game...Of his 67 receptions, 44 went for either TDs or first downs...Also returned two punts for TDs and averaged 44 yards per kickoff return...Was rated No. 16 on the *Orlando Sentinel* Florida Top 100 list, and was ranked the No. 5 WR on the *Florida Times-Union* Super 75...Also lettered twice in baseball and track and field...**Community involvement:** Has participated in both the Donald Driver Celebrity Softball Game and the Edgar Bennett Celebrity Bowl-A-Thon...Also signed autographs for participants in the Bellin Health Kids Clinic...**Hobbies/interests:** Lists Michael Jordan as his favorite athlete and *House of Payne* as his favorite TV show...Residence: Miami.

SAN	SHIELDS' PRO	ST	ATIS'	TICS												
			—Т	ackle	s—			1	Inter	cepti	ions		F	umb	les	
Year	Team GP	GS	Tot	Solo	<u>Asst</u>	Sk	Yds	No	Yds	Lg	TD	PD	FF	FR	Yds	
2010	Green Bay14	6	27	22	5	0	0	2	0	0	0	9	0	0	0	
2011	Green Bay15	7	36	32	4	0	0	4	68	60	0	14	1	0	0	
2012	Green Bay10	8	38	27	11	1	8	3	32	32	0	16	0	0	0	
NFL to	otals (three years)39	21	101	81	20	1	8	9	100	60	0	39	1	0	0	

			кіско	FF RET	;	PUNT RETURNS							
Year	<u>Team</u>	No	Yds	Avg	Lg	TD	No	FC	Yds	Avg	Lg	TD	
2010	Green Bay	. 21	452	21.5	49	0	0	0	-1		-1	0	
2011	Green Bay	0	0	0.0	0	0	0	0	0	0.0	0	0	
2012	Green Bay	0	0	0.0	0	0	1	0	0	0.0	0	0	
NFL t	otals (three years)	. 21	452	21.5	49	0	1	0	-1	-1.0	-1	0	

PLAY	OFFS	—Tackles—							Interceptions					Fumbles		
Year	Team G	P GS	Tot	Solo	Asst	Sk	Yds	No	Yds	Lg	TD	PD	FF	FR '	Yds	
2010	Green Bay	.4 2	13	12	1	1	10	2	40	32	0	5	1	0	0	
2011	Green Bay	.1 0	0	0	0	0	0	0	0	0	0	1	0	0	0	
2012	Green Bay	.2 2	12	12	0	0	0	2	52	52t	1	5	0	0	0	
Posts	eason	7 4	25	24	1	1	10	4	92	52t	1	11	1	0	0	

PLAY	OFFS		KICKO	FF RET	URNS	i	PUNT RETURNS						
Year	<u>Team</u>	No	Yds	Avg	Lg	TD	No	FC	Yds	Avg	Lg	TD	
2010	Green Bay	1	9	9.0	9	0	0	0	0	0.0	Ō	0	
2011	Green Bay	2	43	21.5	22	0	0	0	0	0.0	0	0	
2012	Green Bay	0	0	0.0	0	0	0	0	0	0.0	0	0	
	eason				22	0	0	0	0	0.0	0	0	

Additional statistics: Career interceptions — Matthew Stafford (2), Sam Bradford, Jon Kitna, Jake Locker, Eli Manning, Kyle Orton, Carson Palmer, Matt Schaub. Career sacks — Jake Locker. Special teams tackles — 1 in 2010, 6 in 2011, 1 in '11 playoffs, 4 in 2012; NFL total: 11.

NFL debut/first start: at Philadelphia, 9/12/10 First interception: vs. Dallas, 11/7/10 (J.Kitna) Touchdowns (1): at San Francisco in '12 playoffs, 1/12/13, 52-yard INT return (C.Kaepernick)

CAREER TRANSACTIONS

- 2010 Signed by Green Bay Packers as non-drafted free agent, April 30.
- 2013 Re-signed by Packers as restricted free agent, June 3.

SHIELDS' SINGLE-GAME CAREER HIGHS

	0		-17 1111	טו וכ			
Tackles	;						
Total*							
	at Ind.	(10/7)	12) and	at M	in. (12/3	0/1:
Solo*			,			four t	

(last: at Min., 12/30/12)

Passes defensed 3, four times (last: at Chi., 12/16/12)

Kickoff Returns

Returns 6, at NE (12/19/10)
Yards
Long

- * Posted two interceptions in '10 playoffs at Chicago, 1/23/11
- * Posted seven tackles (all solo) in '12 playoffs vs. Minnesota, 1/5/13

SHIELDS

SAM SHIELDS GAME-BY-GAME

2	01	10	G	RF	FΝ	BA	V

2010, GREEN DAT														
Date Opp C	ìΡ	GS	Tot	So	As	Sk	Yd	Int	Yd	Lg	TD	PD	FF	FR
09/12 at Phi-W	1	1	3	1	2	0	0	0	0	0	0	0	0	0
09/19 Buf-W	1	0	2	2	0	0	0	0	0	0	0	0	0	0
09/27 at Chi-L	1	1	1	0	1	0	0	0	0	0	0	0	0	0
10/03 Det-W				(inac	tive	_	calf)					
10/10 at Was-L				(inac	tive	_	calf)					
10/17 Mia-L	1	0	4	3	1	0	0	0	0	0	0	1	0	0
10/24 Min-W	1	1	0	0	0	0	0	0	0	0	0	0	0	0
10/31 at NYJ-W	1	0	1	1	0	0	0	0	0	0	0	0	0	0
11/07 Dal-W	1	0	1	1	0	0	0	1	0	0	0	2	0	0
11/21 at Min-W	1	1	2	2	0	0	0	0	0	0	0	2	0	0
11/28 at Atl-L	1	0	2	2	0	0	0	0	0	0	0	0	0	0
12/05 SF-W	1	0	0	0	0	0	0	0	0	0	0	1	0	0
12/12 at Det-L	1	1	5	4	1	0	0	0	0	0	0	0	0	0
12/19 at NE-L	1	0	4	4	0	0	0	0	0	0	0	1	0	0
12/26 NYG-W	1	0	2	2	0	0	0	1	0	0	0	1	0	0
01/02 Chi-W	1	1	0	0	0	0	0	0	0	0	0	1	0	0
'10 TOTALS 1	14	6	27	22	5	0	0	2	0	0	0	9	0	0
01/09 at Phi-W1	1	1	3	3	0	0	0	0	0	0	0	2	0	0
01/15 at Atl-W2	1	0	4	4	0	0	0	0	0	0	0	1	0	0
01/23 at Chi-W3	1	1	4	4	0	1	10	2	40	32	0	2	1	0
02/06 Pit-W4	1	0	2	1	1	0	0	0	0	0	0	0	0	0
PLAYOFFS	4		13		1	1	10		40		0	5	1	0
	1 N	FC	Will	10	ard	Plau	off.	2NF	C F	ivi	sion	al E	Dlav	off.

NFC Wild Card Playoff; NFC Divisional Playoff; NFC Championship; Super Bowl XLV, North Texas

2012, GREEN BAY

Date Opp	GP	GS	Tot	So	As	Sk	Yd	Int	Yd	Lq	TD	PD	FF	FR
09/09 SF-L	1	0	1	1	0	0	0	0	0	0	0	0	0	0
09/13 Chi-W	1	1	1	0	1	0	0	0	0	0	0	1	0	0
09/24 at Sea-L	1	1	4	4	0	0	0	0	0	0	0	2	0	0
09/30 NO-W	1	1	5	4	1	0	0	0	0	0	0	1	0	0
10/07 at Ind-L	1	1	7	5	2	0	0	0	0	0	0	3	0	0
10/14 at Hou-V	V 1	1	3	2	1	0	0	1	0	0	0	1	0	0
10/21 at StL-W				(ina	ctive	-	shir	ı/ar	kle)					
10/28 Jax-W				(inac	tive	_	ank	le)					
11/04 Ari-W				(inac	tive	_	ank	le)					
11/18 at Det-W				(inac	tive	_	ank	le)					
11/25 at NYG-L	-			(inac	tive	_	ank	le)					
12/02 Min-W	/			(inac	tive	—	ank	le)					
12/09 Det-W	1	0	5	3	2	0	0	1	32	32	0	3	0	0
12/16 at Chi-W	1	1	3	2	1	0	0	0	0	0	0	3	0	0
12/23 Ten-W	/ 1	1	2	1	1	1	8	1	0	0	0	1	0	0
12/30 at Min-L	1	1	7	5	2	0	0	0	0	0	0	1	0	0
'12 TOTALS	10	8	38	27	11	1	8	3	32	32	0	16	0	0
01/05 Min-W	<i>l</i> : 1	1	7	7	0	0	0	1	0	0	0	2	0	0
01/12 at SF-L2	1	1	5	5	0	0	0	1	52	52t	1	3	0	0
PLAYOFFS	2	2	12	12	0	0	0	2	52	52t	1	5	0	0

NFC Wild Card Playoff; NFC Divisional Playoff

2011, GREEN BAY

Date	Opp G	P (GS	Tot	So	As	Sk	Yd	Int	Υd	Lq	TD	PD	FF	FR
09/08	NO-W	1	1	6	5	1	0	0	0	0	Õ	0	3	1	0
09/18 at	Car-W	1	1	1	1	0	0	0	0	0	0	0	0	0	0
09/25 at	Chi-W	1	1	3	3	0	0	0	0	0	0	0	1	0	0
10/02	Den-W	1	0	0	0	0	0	0	1	60	60	0	1	0	0
10/09 at	Atl-W	1	0	2	2	0	0	0	0	0	0	0	1	0	0
10/16	StL-W	1	0	6	5	1	0	0	1	0	0	0	1	0	0
10/23 at	Min-W				(inac	tive	_	con	cus	sio	n)			
11/06 at	SD-W	1	1	3	3	0	0	0	0	0	0	0	1	0	0
11/14	Min-W	1	1	0	0	0	0	0	0	0	0	0	0	0	0
11/20	TB-W	1	0	2	2	0	0	0	0	0	0	0	0	0	0
11/24 at	Det-W	1	1	3	3	0	0	0	0	0	0	0	0	0	0
12/04 at	NYG-W	1	0	2	2	0	0	0	0	0	0	0	1	0	0
12/11	Oak-W	1	0	0	0	0	0	0	1	6	6	0	2	0	0
12/18 at	KC-L	1	0	0	0	0	0	0	0	0	0	0	1	0	0
12/25	Chi-W	1	0	3	2	1	0	0	0	0	0	0	1	0	0
01/01	Det-W	1	1	5	4	1	0	0	1	2	2	0	1	0	0
'11 TOT	ALS 1	5	7	36	32	4	0	0	4	68	60	0	14	1	0
01/15	NYG-L1	1	0	0	0	0	0	0	0	0	0	0	1	0	0

SPORTS ILLUSTRATED'S TOP 20 VENUES OF THE 20TH CENTURY (JUNE 7, 1999)

NFC Divisional Playoff

- 1) Yankee Stadium, Bronx
- Augusta National, Augusta, Ga.
- Michie Stadium, West Point
- Cameron Indoor Stadium, Duke University, Durham, N.C.
- Bislett Stadium, Oslo, Norway Wrigley Field, Chicago
- Roland Garros, Paris
- Lambeau Field, Green Bay

In Green Bay, where the local time is always 1963, the citizens worship their Packers with religious fervor, and Lambeau Field is their ageless cathedral. The benches are aluminum, the grass (when not iced over) is resplendent, and the fans are rabid but realistic without being rude. No wonder Packers players leap into the stands after scoring touchdowns. On a truly cold day you can feel the spirit of Vince Lombardi – even if you can't feel your toes.



- Fenway Park, Boston
- Saratoga Race Course, New York 10)
- Pebble Beach, California
- Wembley Stadium, London
- The Pit, University of New Mexico, Albuquerque 13)
- Boston Marathon Course 14)
- Camden Yards, Baltimore
- Lamade Stadium, Williamsport, Pa.
- Daytona International Speedway, Daytona, Fla.
- Notre Dame Stadium, South Bend, Ind. St Andrews, Scotland
- 20) Rose Bowl, Pasadena, Calif.



GUARD - CENTRAL FLORIDA

Sixth NFL Season Sixth Packers Season

JOSH SITTON

Ht: 6-3 Wt: 318 • Born: June 16, 1986 • NFL Games Played/Started: 73/64 • Acquired: D4b-08

PRO HIGHLIGHTS:

- ➤ Was named to his first career Pro Bowl in 2012, becoming the first Green Bay guard to be selected since Marco Rivera in 2004
- ➤ Went to the Pro Bowl as a replacement for 49ers G Mike lupati, who was unavailable due to San Francisco participating in Super Bowl XLVII.
- > One of only two Green Bay linemen (T Marshall Newhouse) to start all 16 games in 2012 and joined Newhouse as the only players on the team to play every offensive snap last season.
- ➤ Was selected as a Pro Bowl alternate in both 2010 and 2011 and was named the Offensive Lineman of the Year by the NFL Alumni Association in 2010.
- ➤ According to STATS LLC, has given up just 8½ sacks in his four seasons (2009-12) as a starter.
- Started 62 of a possible 64 games over the past four seasons (2009-12), the most by a Packers offensive lineman over that span.
- ➤ Helped the Packers average 28.8 points a game from 2009-12, No. 3 in the NFL during that time, and 375.4 yards a game over that span, No. 5 in the league.
- Part of a prolific offense in '11 that set franchise records for points (560), total net yards (6,482), total net passing yards (4,924) and fewest giveaways (14).
- ➤ Was also the only Packer on either side of the ball to not miss a snap from 2009-10.
- ➤ Was a key cog in RB Ryan Grant's career-best 1,253-yard season in 2009, the sixth-best single-season rushing output in franchise history.
- Likely would have started at RG as a rookie in 2008 if not for a preseason knee injury, which limited him to 11 games of duty primarily on extra points and field goals.
- > Signed a contract extension with the club in September 2011.

2012 SEASON: Started all 16 regular-season contests and both playoff games at RG...Selected to his first career Pro Bowl, the first Green Bay guard to receive that honor since Rivera in 2004...Named to the all-star game as a replacement for lupati, whose San Francisco team was preparing for the Super Bowl...Was one of only two Green Bay offensive linemen (Newhouse) to open all 16 games in the regular season and also joined Newhouse as the only players on the team to play every offensive snap...Helped the offense rank No. 5 in the league in scoring (27.1) and No. 2 in fewest giveaways (16), which also was tied for the second-fewest turnovers in a season in franchise history...Helped protect QB Aaron Rodgers as he led the league in passer rating (108.0), TD percentage (7.1) and TD/INT ratio (4.88) and finished No. 2 in passing TDs (39) and No. 3 in completion percentage (67.2)... Vs. San Francisco (Sept. 9): Helped control an active 49ers front, allowing Rodgers time to complete 30 of 44 passes for 303 yards and two TDs...Vs. New Orleans (Sept. 30): Helped the offense register 421 yards and a season-high 30 first downs. Part of a line that did not allow a sack and helped Rodgers connect on 31 of 41 passes for 319 yards and four

AT A GLANCE ...

- Last name is pronounced SITT-en.
- Was named to his first career Pro Bowl in 2012, becoming the first Green Bay guard to be selected since Marco Rivera in 2004.
- One of only two linemen (T Marshall Newhouse) to start all 16 games in 2012 and joined Newhouse as the only players on the team to play every offensive snap last season.
- Started 62 of a possible 64 games over the past four seasons (2009-12) at right guard, the most by a Packers offensive lineman over that span.
- Was named 2010 Offensive Lineman of the Year by the NFL Alumni Association and was selected as a Pro Bowl alternate in 2010 and 2011.
- According to STATS LLC, has allowed only 8½ sacks in his four seasons as a starter.
- Capped off college career by helping lead Central Florida to its first conference championship in school history, and helped the Knights' offense set single-season school records for points (501) and rushing yards (3,287) as a senior.

TDs...At Houston (Oct. 14): Member of a line that turned in an outstanding all-around performance in the 42-24 win against what was the NFL's No. 3-ranked defense entering the game. Helped the offense produce 427 yards, including 338 passing yards and a franchise-record-tying six TD passes from Rodgers. Matched up with Pro Bowl DE J.J. Watt for much of the contest and was not responsible for either of Watt's sacks during the game...At St. Louis (Oct. 21): Helped create time for Rodgers to throw for 342 yards and three TDs with no INTs on 30-of-37 passing... At Detroit (Nov. 18): Part of a line that helped Rodgers complete 19 of 27 passes for 236 yards and two TDs with one INT for a 106.4 passer rating, his ninth consecutive 100-plus rating indoors (including playoffs). Sitton was the lone OL to start all nine of those contests... Vs. Minnesota (Dec. 2): Part of a line that helped the offense rack up 435 total vards and 152 rushing vards on 36 carries (4.2 avg.). Maintained stability on the right side of the line with rookie Don Barclay taking over at RT for T.J. Lang in the second quarter after Lang left with an ankle injury in the second quarter and did not return... At Chicago (Dec. 16): Battled a hip injury late in the week, but still started at RG and played every snap in the division-clinching win. Helped the offense post 391 total yards, led by Rodgers' 291 yards and three TDs on 23-of-36 passing...Vs. Tennessee (Dec. 23): Helped block for a unit that produced a season-high 460 yards and 55 points, the most points recorded by the Packers since they posted the same number in a 55-14 win vs. Tampa Bay on Oct. 2, 1983. Part of a line that allowed just one sack as Rodgers connected on 27 of 38 passes for 342 yards and three TDs. Also helped clear the way for a ground game that recorded its fifth consecutive 100-yard outing as well as a season-high four rushing TDs...At San Francisco (NFC Divisional, Jan. 15): Blocked for an offense that produced four scoring drives (three TDs, one FG) in nine possessions.

2011: Started all 14 games in which he appeared and was named a Pro Bowl alternate for the second consecutive sea-

son...Also started team's playoff game...Missed Weeks 13-14 due to a sprained knee suffered at Detroit in Week 12... Helped the offense set franchise records for points (560), also the second most in NFL history, total net yards (6,482), total net passing yards (4,924) and fewest giveaways (14)... Blocked for QB Aaron Rodgers as he was named the NFL Most Valuable Player by The Associated Press after setting an NFL single-season record for passer rating (122.5) and team marks for touchdown passes (45), passing yards (4,643), yards per attempt (9.25), completion percentage (68.3) and 300-yard games (eight)...Vs. Denver (Oct. 2): Blocked for Rodgers as he threw for 408 yards and four TDs and the offense racked up 507 yards. Line allowed just two sacks on the day, neither of which were charged to him...At Atlanta (Oct. 9): Helped maintain continuity for a line that saw young backups (Newhouse and Derek Sherrod) play most of the game with tackles Chad Clifton and Bryan Bulaga sidelined with injuries. Line allowed Rodgers time to complete 26 of 39 passes for 396 yards and two TDs...At Minnesota (Oct. 23): Had a solid outing against a talented Vikings front as Rodgers posted the secondhighest passer rating of his career (146.5). Part of a line that helped burn the final 2:30 off the clock as RB James Starks rushed for 55 yards on six carries on the final drive of the 33-27 win. Limited perennial Pro Bowl DT Kevin Williams to just two tackles... Vs. Minnesota (Nov. 14): Helped the offense rack up 38 points and provided time for Rodgers to complete 23 of 30 passes for 250 yards and four TDs. It marked his third straight 140-plus rating game as Rodgers joined Kurt Warner (1999) as the only QBs in NFL history to accomplish that feat... At Detroit (Nov. 24): Started the game and often faced off against standout DT Ndamukong Suh, whom he kept contained for the balance of the first half before suffering a knee injury. Left the game just before halftime after another player fell on the back of his leg and did not return... At N.Y. Giants (Dec. 4): Was ruled out of the game early in the week and was inactive for the first time since Week 3 of 2008, ending a starting streak that had spanned 48 games (including playoffs). Also was sidelined for the next game vs. Oakland (Dec. 11)...At Kansas City (Dec. 18): Returned to practice during the week and assumed his starting role at RG, taking all 57 offensive snaps... Vs. Detroit (Jan. 1): Had one of his

better performances of the season as he was matched against Suh for much of the game, limiting him to just one tackle, a sack that was not charged to Sitton. Protected QB Matt Flynn on his way to setting franchise records for passing yards (480) and TDs (six) as the offense recorded a season-high 550 yards in the 45-41 win.

2010: Started all 16 games as well as all four postseason contests at RG...Named NFL Offensive Lineman of the Year by the NFL Alumni Association and was selected as a Pro Bowl alternate...Part of a unit that ranked No. 9 in the NFL in overall offense and No. 5 in the league in passing... According to STATS LLC, did not allow a sack all season and was flagged for holding only one time... At Chicago (Sept. 27): Part of a line that did not allow a sack for the second straight week and also saw limited action as a defensive lineman in goal-line situations for the first time in his career... Vs. Detroit (Oct. 3): Was often matched up with Suh, the 2010 AP Defensive Rookie of the Year, and limited him to just three tackles on the afternoon... Vs. Washington (Oct. 10): Blocked for team's season-high 157 yards on just 17 carries (9.2 avg.), the first time in franchise history that the Packers rushed for more than 150 yards on fewer than 20 attempts in a regular-season game...Vs. N.Y. Giants (Dec. 26): Part of an offense that recorded 27 first downs and 515 yards against a Giants defense that entered the game ranked No. 2 in the NFL. The yardage total was the most by the Packers since a 548-yard outing at Oakland (Dec. 22, 2003)... At Philadelphia (NFC Wild Card, Jan. 9): Blocked for Starks, who posted 123 yards on 23 carries (5.3 avg.), the most by a rookie in franchise postseason history... Vs. Pittsburgh (Super Bowl XLV, Feb. 6): Helped provide a consistent pocket and time for Rodgers to throw for 304 yards and three TDs en route to the QB earning Super Bowl MVP honors.

2009: Started all 16 games at RG, the only Packers offensive lineman to open every game at one spot...Part of a line that blocked for Grant's career-high 1,253 rushing yards, his second straight 1,200-yard season, and member of an offense that ranked No. 6 in total yards...Won starting RG position in training camp...Vs. Detroit (Oct. 18): Helped block for Packers'

THE FLEDGLING LEGEND RECEIVES ITS NAME

Green Bay Packers

FOOTBALL NEWS

RELEASE TUESDAY, SEPTEMBER 7, 1965 PM.....

.....GREEN BAY, WIS.

Green Bay City Stadium will officially become Lambeau Field Saturday night, September 11 before the St. Louis Cardinals game.

Dedication ceremonies will begin at 7:45 with Green Bay Mayor Donald Tilleman making the formal dedication. Don Lambeau, son of the Packer founder, will acknowledge the naming of the stadium in honor of his father.

Don Hutson, player, coach and long time friend of Lambeau, will give the dedication speech.

There will also be remarks by Dominic Olejniczak, president of the Packers and by Clarence Nier, Stadium Commission president.

Earl L. "Curly" Lambeau, founder of the Packers and a pioneer of the National Football League, was head coach, general manager and vice president of the team for 33 years. He died June 1 of this year.



435 yards of total offense. Part of line that protected Rodgers on his way to 358 passing yards, giving him back-to-back games with 350-plus yards for the first time in his career... At Cleveland (Oct. 25): Part of a line that did not allow a sack of Rodgers all afternoon and blocked for Grant's seasonhigh 148 yards on 27 carries (5.5 avg.). Team's 202 yards on the ground were also a season best... Vs. San Francisco (Nov. 22): Helped offense put up season-best 484 total yards, including 129 yards on 21 carries (6.1 avg.) from Grant, Part of line that did not allow any sacks of Rodgers in the first half as he threw for 274 yards in the opening half, his career high for any half in the regular season... Vs. Seattle (Dec. 27): Started and helped block for team's 153 rushing yards and five TDs on 32 carries (4.8 avg.). It was the first time the Packers posted five rushing TDs in a game since Oct. 9, 1988, vs. New England...At Arizona (NFC Wild Card, Jan. 10): Started and helped offense post team playoff-record 493 total yards, including franchise-best 423 yards passing from Rodgers.

2008: Played in 11 games with two starts...Inactive for first three games due to a sprained knee sustained in preseason at Denver (Aug. 22)...Aside from his two starts, primarily saw time on PATs and FGs, along with some spot duty at RG...At Seattle (Oct. 12): Made NFL debut, seeing time on PATs and FGs...At Tennessee (Nov. 2): Started first career NFL game, opening at RG with the offensive line shuffling due to Clifton's absence (illness)... Vs. Detroit (Dec. 28): Started at RG with Jason Spitz shifting over to LG and Daryn Colledge starting at RT. Blocked for team's season-high 211 rushing yards, and helped pave the way for RBs Grant and DeShawn Wynn to each post 106 yards rushing, only the second time since 1985 that a Packers RB tandem each rushed for 100-plus yards in the same game...2008 Draft: Selected by the Packers with their second fourth-round selection (135th overall, 22nd OL), a free agency compensatory pick. Became only the second draft pick from Central Florida in franchise history, joining WR Charles Lee, who was taken in the seventh round in 2000. Only the second offensive lineman from UCF ever drafted, joining C Mike Mabry, selected in the seventh round by Baltimore in 2003.

COLLEGE: Played in 50 games with 43 starts, joining classmate Keith Shologan as the only players in the program's history at the time to appear in 50 career games...Played for an 0-11 team as a true freshman and capped his career by helping lead the Golden Knights to their first conference championship in school history as a senior with a 7-1 record in conference (10-4 overall)...Showed his versatility by starting at both guard spots and at right tackle during his career... Was a teammate of former Packers S Atari Bigby for one season and Bears WR Brandon Marshall for two seasons...Majored in criminal justice...Senior season (2007): Started all 14 games and named first-team All-Conference USA by the league's coaches and media...Capped off career by helping to lead UCF to its first conference championship in school history...Helped the Knights' offense set school records for points (501) and rushing yards (3,287) in a season...Blocked for Kevin Smith as he

recorded the second-best rushing yardage total in NCAA history with 2,567 yards, trailing only Barry Sanders' 2,628 yards in 1988...Smith set a major college record with 450 rushing attempts, topping the mark of 405 carries by Marcus Allen at Southern California in 1981... Was part of a line that helped Smith post 100-yard games 13 times on the year, including six 200-plus-yard games...Started games at RT and both G spots during the season...Junior season (2006): Started all 12 games at RT...Opened holes for Smith as he ranked third in the conference with 103.8 rushing yards per game and posted four 100-yard games on the season... Sophomore season (2005): Started all 13 games at RT and graded out as one of the top linemen on the team...Helped pave the way for Smith as he set a school rushing record for a freshman with 1,178 yards and nine TDs...Blocked for Smith's five 100yard rushing games...Freshman season (2004): Played in all 11 games with four starts at RG as a true freshman...Made collegiate debut in season opener at No. 21 Wisconsin (Sept. 4)...One of six linemen to letter on the offensive line.

PERSONAL: Given name Josh James Sitton...Last name is pronounced SITT-en...Born in Jacksonville, Fla. ...Single... High school: Four-year letterwinner at Pensacola (Fla.) Catholic High and three-year starter... Earned second-team allstate and first-team all-area honors as an offensive lineman as a senior...Allowed just three sacks over two seasons as an offensive lineman...Added 50 tackles and six sacks as a defensive lineman as a senior...Also lettered twice in basketball... Community involvement: Hosted the Josh Sitton Holiday Shopping Event in 2012, buying gifts for children to help support the PALS Program of Brown County...Attended the annual holiday party for Families of Children with Cancer... Was part of the Packers Tailgate Tour in 2011, making scheduled and surprise visits to various communities around the state...Participated in the Green Bay Packers Golf Invitational in Kohler, Wis. ... Visited the Sacred Heart Children's Hospital in Pensacola, Fla. ... Played in the Tom Coughlin Jay Fund Celebrity Golf Classic at TPC Sawgrass in May 2011...Played in the Donald Driver Celebrity Softball Game and was a celebrity guest at fundraising dinner for the Donald Driver Foundation... Helped coach participants at the Packers' Women's Association Football 101 event...Traveled to Montana to attend the Doug Betters Whitefish Winter Classic, an annual event held by the former Miami Dolphins DE who today is a quadriplegic as the result of a 1998 skiing accident...In summer 2010, was a quest instructor at a football camp at Pensacola Catholic... Visited children's hospitals and participated in Habitat for Humanity during college... Hobbies/interests: Enjoys hunting, fishing, watching movies and listening to music, naming country, rock and southern rock as his favorite genres...Lists King of Queens as his favorite TV show and Lynyrd Skynyrd as his favorite band...Says his favorite food is anything with cheese in it...Also recently took up curling and racquetball... Attended his first Mardi Gras in 2010...Once worked as a telemarketer...Residence: Pensacola, Fla.

JOSH SITTON'S PRO GAMES PLAYED/STARTED

Year	Team GP	GS
2008	Green Bay	2
2009	Green Bay 16	16
2010	Green Bay 16	16
2011	Green Bay 14	14
2012	Green Bay 16	16
NFL to	otals (five years)	64
Posts	eason 8	8

CAREER TRANSACTIONS

- 2008 Selected by Green Bay Packers as second of two fourth-round selections (135th overall) of '08 NFL Draft, April 27 (free agency compensatory pick)... Signed first contract, July 24.
- 2011 Signed contract extension, Sept. 2.

Additional statistics: Miscellaneous tackles — 2 in 2009. Miscellaneous fumble recoveries — 1 in 2009.

NFL debut: at Seattle, 10/12/08 First NFL start: at Tennessee, 11/2/08 STARKS



JAMES STARKS

RUNNING BACK - BUFFALO

Fourth NFL Season Fourth Packers Season

Ht: 6-2 Wt: 218 • Born: February 25, 1986 • NFL Games Played/Started: 22/4 • Acquired: D6-10

PRO HIGHLIGHTS:

- ➤ Posted a combined 833 rushing yards in 2011-12, the most by a Packer over that span, despite being limited to just six games because of injuries in 2012.
- Led the team with 578 rushing yards on 133 carries (4.3 avg.) in 2011, while also leading the running backs with 29 receptions for 216 yards (7.4 avg.).
- Limited to just three games as a rookie in 2010 as he worked his way back from a hamstring injury, but burst onto the scene with a league-leading 315 rushing yards in the 2010 postseason.
- ➤ Those 315 yards in the '10 playoffs were the third most ever by a rookie RB in the postseason behind only Washington's Timmy Smith (342 in 1987) and Baltimore's Jamal Lewis (338 in 2000).
- ➤ Posted 73 yards on 18 carries in his NFL debut vs. San Francisco in Week 13 of 2010, the highest yardage total by a Green Bay rookie RB in his first game since Ralph Earhart had 78 in his debut at Boston (Sept. 17, 1948).
- Originally injured his hamstring during OTAs in May of his rookie campaign, and spent the entire preseason and the first nine regular-season games on the physically unable to perform list
- > Selected by the Packers in the sixth round (193rd overall), the 13th running back taken in the draft and the first running back drafted into the NFL from his school.

2012 SEASON: Appeared in six regular-season contests with two starts, missing time due to toe and knee injuries... Rushed for 255 yards and a TD on 71 carries (3.6 avg.) and added four receptions for 31 yards (7.8 avg.)...Sidelined for one postseason game due to the knee injury and dressed but did not play in the other playoff contest...Sustained a turf toe injury in the preseason opener at San Diego (Aug. 9) that would sideline him for the remainder of the preseason as well as the first five games of the regular season... At Houston (Oct. 14): Was active on gameday for the first time on the season and made his debut in the second half, picking up 11 yards on five carries (2.2 avg.)... Vs. Arizona (Nov. 4): Started and saw extensive action, rushing for 61 yards on 17 carries (3.6 avg.). It marked the most carries he had received in a regular-season game since his NFL debut vs. San Francisco (Dec. 5, 2010)... At Detroit (Nov. 18): Assumed lead RB duties coming off his impressive showing against the Cardinals and gained 74 yards on a regular-season career-high 25 carries (3.0 avg.)...At N.Y. Giants (Nov. 25): Led the team with 35 rushing yards on eight attempts (4.4 avg.)... Vs. Minnesota (Dec. 2): Shared the rushing load with RB Alex Green and posted a team-high 66 rushing yards on 15 carries (4.4 avg.). Bounced a third-quarter run to the outside off right tackle and went untouched down the sideline for a 22-yard TD. Added two catches for 16 yards (8.0 avg.). Sustained a knee injury late in the game that would sideline him for the next four games and the Wild Card contest vs. Minnesota.

2011: Played in 13 games with two starts and led the team with 578 yards and a TD on 133 carries (4.3 avg.)...Also led the Green Bay running backs with 29 receptions for 216 yards

AT A GLANCE ...

■ Led the team with 833 rushing yards over the past two seasons (2011-12), highlighted by his club-high 578 rushing yards on 133 carries (4.3 avg.) in 2011.



- Posted a league-leading 315 rushing yards in the 2010 postseason, third most ever by a rookie RB in the postseason behind only Washington's Timmy Smith (342 in 1987) and Baltimore's Jamal Lewis (338 in 2000).
- Rushed for 123 yards at Philadelphia in a 2010 NFC Wild Card contest, the most by a Green Bay rookie in team postseason history.
- Recorded 73 yards on 18 carries in his NFL debut vs. San Francisco in Week 13, the highest yardage total by a Green Bay rookie RB in his first game since Ralph Earhart had 78 in his debut at Boston (Sept. 17, 1948).
- In three years, became the University at Buffalo's all-time leader in rushing yards (3,140), rushing TDs (34) and points scored (222). Missed his senior season due to a shoulder injury that required surgery.
- Set single-season school records at Buffalo for carries (272), rushing yards (1,333), points scored (102) and all-purpose yards (1,694) in 2008 despite missing two-plus games with injuries.
- Became first running back drafted into the NFL from his school and the first player drafted by the Packers out of Buffalo.

(7.4 avg.)...Appeared in team's playoff contest...Sidelined for three games with an ankle injury... Vs. New Orleans (Sept. 8): Led the team with 57 yards on 12 carries (4.8 avg.) and scored his first career regular-season TD on a 17-yard run in the second quarter...At Carolina (Sept. 18): Carried nine times for a regular-season career-high 85 yards (9.4 avg.) and added three catches for 30 yards (10.0 avg.). Posted a career-long 40-yard run in the second half, the longest run by a Packer since RB Brandon Jackson's 71-yarder at Washington (Oct. 10, 2010)... Vs. Denver (Oct. 2): Made his first career regular-season start in the absence of an injured Ryan Grant (kidney) and rushed for 63 yards on 13 carries (4.8 avg.). Added five receptions for 38 yards (7.6 avg.)...At Minnesota (Oct. 23): Led the team with 75 yards on 13 carries, a 5.8-yard average that was a career high (min. 10 attempts). Carried six times for 55 yards to run the final 2:30 off the clock in the 33-27 win despite eight- and nine-man fronts by Minnesota... Vs. Tampa Bay (Nov. 20): Tied for the team lead with six catches for 53 yards (8.8 avg.), career highs in both categories. Added 38 yards rushing on 11 carries (3.5 avg.). Suffered a knee injury at the tail end of a carry with just over three minutes remaining and did not return...At Detroit (Nov. 24): Started just four days later and carried four times for 19 yards (4.8 avg.). Rested for most of the second half with the game in hand...At N.Y. Giants (Dec. 4): Carried three times for 5 yards (1.7 avg.), but sustained an ankle injury in the first half and did not return. The injury would sideline him for the next two games as well as the regular-season finale.

2010: Appeared in just three regular-season contests as a rookie as a hamstring injury sidelined him for most of the regular season, but started all four postseason games... Rushed for 101 yards on 29 carries (3.5 avg.) and caught two passes for 15 yards (7.5 avg.) during the regular season...

Led the NFL with 315 rushing yards on 81 carries (3.9 avg.) in the playoffs, the third-highest postseason total by a rookie behind only Smith (342 in '87) and Lewis (338 in '00)...Returned two kickoffs for 25 yards (12.5 avg.) during the regular season and five for 70 yards (14.0 avg.) in the postseason... Originally sustained hamstring injury during OTAs in May, and was placed on active/PUP at the start of training camp...Later transferred to reserve/PUP at the first roster reduction on Aug. 31, where he would stay for the first nine games...Activated from reserve/PUP on Nov. 9... Was inactive for two games following his activation plus another two contests in December...Vs. San Francisco (Dec. 5): Served as the backup to Jackson and responded with 73 yards on 18 carries (4.1 avg.). Yardage total was the most by a Green Bay rookie RB in his debut since Earhart's 78 at Boston (Sept. 17, 1948). Carried the ball nine times for 35 yards on a 17-play, 74-yard drive in the fourth quarter that milked 8:35 off the clock. Shook loose for a 16-vard gain by bouncing out around the right end... At Philadelphia (NFC Wild Card, Jan. 9): Posted the top rushing total by a Packers rookie in franchise playoff history, racking up 123 yards on 23 carries (5.3 avg.). The vardage total was the third highest in team postseason annals behind only Grant (201, vs. Seattle, Jan. 12, 2008) and Ahman Green (156, at Philadelphia, Jan. 11, 2004)... At Chicago (NFC Championship, Jan. 23): Continued to provide a consistent rushing threat for the Packers' balanced attack, posting 74 yards on 22 carries (3.4 avg.). Scored the first TD of his pro career on a 4-yard run early in the second quarter to put Green Bay ahead 14-0... Vs. Pittsburgh (Super Bowl XLV, Feb. 6): Became the first rookie RB to start the Super Bowl since Indianapolis' Joseph Addai in 2006. Carried 11 times for 52 yards (4.7 avg.), providing a complement to an Aaron Rodgers-led passing attack. His impressive average per carry came against the league's No. 1-ranked rushing defense in the regular season, a unit that allowed opponents a 3.0-yard average...2010 NFL Draft: Drafted by the Packers in the sixth round (No. 193 overall), the 13th running back taken in the draft and the first player ever drafted out of Buffalo by Green Bay. Became the first running back in school history to be drafted.

COLLEGE: Finished his career as the University at Buffalo's all-time leader in rushing yards (3,140), rushing touchdowns (34) and points scored (222) despite missing his senior campaign due to a shoulder injury...Played 36 games in three seasons, rushing 698 times for 3,140 yards (4.5 avg.) with 34 TDs, adding 127 receptions for 898 yards (7.1 avg.) and three more scores...Reception total ranks eighth on the school's all-time list...His 3,140 yards broke the previous record of 3,103 held by Anthony Swan (1994-97), his 34 rushing TDs broke the previous record of 29 by Lee Jones (1965-67) and Swan, and his 222 points topped the previous record of 184 by Alan Bell (1989-92)...His 12 100-yard rushing games fell one shy

of Swan's mark, and his 698 carries are also second to Swan (812) in school annals...One of only four players in school history to generate more than 4,000 all-purpose yards, finishing with 4,045...Had his most decorated year as a junior in 2008, when he set single-season school records for carries (272), rushing yards (1,333), all-purpose yards (1,694) and points scored (102)... Was recruited as a QB, converted to CB during his redshirt season in 2005 and then became a part-time starter at RB in '06...Graduated with a degree in sociology... Senior season (2009): Sat out the entire season after undergoing surgery on his shoulder in August...Was limited by the shoulder injury during spring camp in March, tried to play through it and aggravated the problem, which turned out to be a torn labrum...Began the year as a preseason All-America and All-Mid-American Conference selection and was on the Doak Walker Award watch list as one of the nation's top running backs...Junior season (2008): Despite missing two-plus games with injuries, set single-season school records with 1,333 rushing yards on 272 carries (4.9 avg.)...Yardage total topped O.D. Underwood's 1,189 yards in 1986, while the attempts topped his own mark from the previous season... Earned honorable mention All-America from The NFL Draft Report and was named first-team All-MAC by the league's coaches and media...Ranked third in the MAC and 15th in the nation in rushing with 111.1 yards per game, topping 100 yards six times, one shy of the single-season school record held by Swan (1996) and Underwood (1986)...Rushed for 16 TDs, tying a school record first set by Jones in 1966...Scored at least one TD in each of the final nine games and multiple TDs in four straight...Added a receiving TD, as he ranked second on the team with 52 receptions for 361 yards (6.9 avg.)...Also set school records for points scored (102) and all-purpose yards (1,694), beating Jones' point total of 96 (1966) and Andre Forde's yardage mark of 1,556 (2002)... Earned MAC East Division Offensive Player of the Week honors with 30 carries for season-high 185 yards and two TDs at Ohio (Oct. 28), one a 56-yarder in the fourth guarter to clinch the win... Sophomore season (2007): Earned All-MAC second-team honors for the second straight year with 251 carries (a single-season school record he would break the following year) for 1,103 yards (4.4 avg.) and 12 TDs...Added 41 receptions for 311 yards (7.6 avg.) and two more TDs...Named MAC East Offensive Player of the Week with 183 yards rushing on career-high 36 carries with two TDs, including a 72-yarder, vs. Ohio (Oct. 4)...Named MAC East Offensive Player of the Week for the second straight week with a career-high 231 yards and three TDs on 34 carries vs. Toledo (Oct. 13), earning an ESPN "helmet sticker" on the network's day-end wrap-up show. The 231 yards ranked third on the school's all-time single-game list at the time, behind 266 from Bell (vs. Duquesne, 1991) and 232 from Underwood (vs. Rochester, 1986)... Redshirt freshman season (2006): Moved from CB to RB and started

MULTIPLE 100-YARD RUSHERS IN SAME GAME

In the 2008 regular-season finale, two Packers topped 100 yards rushing, a feat which has been accomplished only twice by the team in the past 24 seasons. Ryan Grant (106) and DeShawn Wynn (106 yards) became the fifth pair in Packers history to accomplish the feat.

• Multiple Packers players with 100 yards rushing in the same game:

Date		Орр	Players	Att	Yds
12/16/73	at	ChiB	John Brockington	22	142
			MacArthur Lane	19	101
11/23/80	at	Min.	Eddie Lee Ivery	24	145
			Gerry Ellis	15	101
12/01/85		TB	Eddie Lee Ivery	13	109
			Gerry Ellis	9	101
10/29/06		Ari.	Ahman Green	21	106
			Vernand Morency	11	101
12/28/08		Det.	Ryan Grant	19	106
			DeShawn Wynn	7	106

six of 12 games played, leading the team in rushing with 704 yards and six TDs on 175 carries (4.0 avg.), good for second-team All-MAC honors...Finished second on the team with 34 catches for 226 yards (6.7 avg.)...Ran for a season-high 162 yards and three TDs on 24 carries vs. Kent State (Nov. 4) to earn MAC East Player of the Week honors.

PERSONAL: Given name James Darell Starks...Nicknamed "Buck"...Born in Niagara Falls, N.Y. ...Single...Says his two uncles, who are pastors, have been a big influence on him as an athlete...High school: As a QB at Niagara Falls High, was a three-time team captain...Ran for 1,048 yards and threw for more than 600 yards as a senior, earning All-Western New York honors...Played for coach Joe Shifflet, a former University at Buffalo football player...Also played shooting quard on a basketball team that included future Syracuse stars Paul Harris and Jonny Flynn...Was a four-year letterman in basketball as well as track, running sprints and relays and competing in the jumping events...Community involvement: Was given a key to the city of Niagara Falls on Feb. 23, 2011, his birthday, following the Packers' Super Bowl XLV victory...Participated in the Edgar Bennett Celebrity Bowl-A-Thon, which raises money for a cancer-related charity...Has worked as a counselor at sports camps, made hospital visits and worked with a local Boys and Girls Club among his charitable endeavors...Hobbies/interests: Enjoys drawing and playing basketball...Lists Above The Rim as his favorite movie and R&B and rap as his favorite types of music...Residence: Niagara Falls, N.Y.

JAME	es Starks' Pro	St#	ATIS	TICS									
					RU	ISHING	3		1	RE	CEIVI	١G	
Year	Team G	P (GS	Att	Yds	Avg	Lg	TD	No	Yds	Avg	Lg	TD
2010	Green Bay	.3	0	29	101	3.5	16	0	2	15	7.5	12	0
2011	Green Bay	13	2	133	578	4.3	40	1	29	216	7.4	17	0
2012	Green Bay	.6	2	71	255	3.6	22t	1	4	31	7.8	9	0
NFL t	otals (three years)2	2	4	233	934	4.0	40	2	35	262	7.5	17	0

			KICKO	FF RET	URNS		1	Р	UNT F	ETUR	NS	
Year	<u>Team</u>	No	Yds	Avg	Lg	TD	No	FC	Yds	Avg	Lg	TD
2010	Green Bay	2	25	12.5	17	0	0	0	0	0.0	Ō	0
2011	Green Bay	0	0	0.0	0	0	0	0	0	0.0	0	0
2012	Green Bay	0	0	0.0	0	0	0	0	0	0.0	0	0
NFI t	otals (three years)									0.0	0	0

PLAY	OFFS				RU	ISHING	G		1	RE	CEIVII	NG	
Year	<u>Team</u>	GP	GS	Att	Yds	Avg	Lg	TD	No	Yds	Avg	Lg	TD
2010	Green Bay	4	4	81	315	3.9	27	1	3	15	5.0	8	0
2011	Green Bay	1	0	6	43	7.2	29	0	4	24	6.0	12	0
2012	Green Bay	0	0	0	0	0.0	0	0	0	0	0.0	0	0
Posts	season	5	4	87	358	4.1	29	1	7	39	5.6	12	0

PLAY	OFFS		кіскої	FF RET	URNS	PUNT RETURNS								
Year	<u>Team</u>	No	Yds	Avg	Lg	TD	No	FC	Yds	Avg	Lg	TD		
2010	Green Bay	5	70	14.0	20	0	0	0	0	0.0	Ō	0		
	Green Bay			0.0	0	0	0	0	0	0.0	0	0		
	Green Bay		0	0.0	0	0	0	0	0	0.0	0	0		
Posts	eason	5	70	14.0	20	0	0	0	0	0.0	0	0		

Additional statistics: Fumbles-Lost — 2-1 in 2011, 1-0 in 2012; NFL total: 3-1. Miscellaneous fumble recoveries — 1 in 2011.

NFL debut: vs. San Francisco, 12/5/10 First NFL start: vs. Denver, 10/2/11

First NFL touchdown: vs. New Orleans, 9/8/11 (17-yard run)

CAREER TRANSACTIONS

■2010 Selected by Green Bay Packers in sixth round (193rd overall) of '10 NFL Draft, April 24...Signed first contract, June 23...Placed on reserve/physically unable to perform (hamstring), Aug. 31...Activated from reserve/physically unable to perform, Nov. 9.

STARKS' SINGLE-GAME CAREER HIGHS

<u>Rusning</u>	
Attempts*	. 25, at Det. (11/18/12)
Yards	85, at Car. (9/18/11)
Long	40, at Car. (9/18/11)
Touchdowns	
vs. NO (9/8/11)	and vs. Min. (12/2/12)

Receiving Recention

Receptions	. 6, vs. IB (11/20/11)
Yards	53, vs. TB (11/20/11)
Long	17, vs. TB (11/20/11)

<u>Total Offense</u> 115, at Car. (9/18/11)

* Also posted 25 attempts in '10 playoffs at Atlanta, 1/15/11

JAME	S	STARKS (GAME	B	(G	AME										
2010.	G	REEN BA	Υ													
,					—Б	RUSHIN	NG-		1		—RE	CEIVI	NG—		Total	
Date		Opponent	GP/GS	No	Yds	Avg	Lg	TD		No	Yds	Avg	Lg	TD	Offense	
09/12	at	Phi-W		(1	PUP —	hamstr	ing)									
09/19		Buf-W		(1	PUP —	hamstr	ing)									
09/27	at	Chi-L		(1	PUP —	hamstr	ing)									
10/03		Det-W		(1	PUP —	hamstr	ing)									
10/10	at	Was-L		(1	PUP —	hamstr	ing)									
10/17		Mia-L		(1	PUP —	hamstr	ing)									
10/24		Min-W		(1	PUP —	hamstr	ing)									
10/31	at	NYJ-W		(1	PUP —	hamstr	ing)									
11/07		Dal-W		(1	PUP —	hamstr	ing)									
11/21	at	Min-W		(i	nactive	- ham	string)									
11/28	at	Atl-L		(i	nactive	- ham	string)									
12/05		SF-W	. 1/0	18	73	4.1	16	0		0	0	0.0	0	0	73	
12/12	at	Det-L	1/0	6	8	1.3	7	0		0	0	0.0	0	0	8	
12/19	at	NE-L			(i	nactive)										
12/26		NYG-W			(i	nactive)										
01/02		Chi-W	1/0	5	20	4.0	6	0		2	15	7.5	12	0	35	
		.S		29	101	3.5	16	0		2	15	7.5	12	0	116	
01/09		Phi-W ₁		23	123	5.3	27	0		2	9	4.5	8	0	132	
01/15	at	Atl-W ²	1/1	25	66	2.6	13	0		0	0	0.0	0	0	66	
01/23	at	Chi-W ³		22	74	3.4	16	1		1	6	6.0	6	0	80	
02/06		Pit-W ₄		11	52	4.7	14	0		0	0	0.0	0	0	52	
PLAYO)FF	S	. 4/4	81	315	3.9	27	1	I	3	15	5.0	8	0	330	
			NEC	: Wild	Card P	avoff. 2N	IFC Divi	cional Pla	avoff.	NFC C	hamnin	nchin: 4	Sunar F	ROWL XI V	/ North Toyas	

NFC Wild Card Playoff; NFC Divisional Playoff; NFC Championship; Super Bowl XLV, North Texas

2011, GREEN BAY

					—Е	RUSHII	NG—			—R	ECEIVI	NG—		Total
Date		Opponent	GP/GS	No	Yds	Avg	Lg	TD	No	Yds	Avg	Lg	TD	Offense
09/08		NO-W	1/0	12	57	4.8	17t	1	(0 (0.0	0	0	57
09/18	at	Car-W	1/0	9	85	9.4	40	0	3	3 30	10.0	11	0	115
09/25	at	Chi-W	1/0	11	5	0.5	8	0	3	3 9	3.0	5	0	14
10/02		Den-W	1/1	13	63	4.8	22	0	5	38	7.6	16	0	101
10/09	at	Atl-W	1/0	12	40	3.3	11	0	2	2 19	9.5	11	0	59
10/16		StL-W	1/0	13	49	3.8	15	0	2	2 17	8.5	9	0	66
10/23	at	Min-W	1/0	13	75	5.8	20	0	3	3 24	8.0	13	0	99
11/06	at	SD-W	1/0	13	66	5.1	20	0	1	1 9	9.0	9	0	75
11/14		Min-W	1/0	13	63	4.8	15	0	3	3 11	3.7	7	0	74
11/20		TB-W	1/0	11	38	3.5	20	0	6	5 53	8.8	17	0	91
11/24	at	Det-W	1/1	4	19	4.8	12	0	(0 0	0.0	0	0	19
12/04	at	NYG-W	1/0	3	5	1.7	6	0	(0 (0.0	0	0	5
12/11		0ak-W			(inact	ive — a	ankle)							
12/18	at	KC-L			(inact	ive — a	ankle)							
12/25		Chi-W	1/0	6	`13	2.2	5	0	1	l 6	6.0	6	0	19
01/01		Det-W			(inact	ive — a	ankle)							
'11 TO	TAL	S	13/2	133	578	4.3	40	1	29	216	7.4	17	0	794
01/15		NYG-L1	1/0	6	43	7.2	29	0	4	1 24	6.0	12	0	67
												1	NFC Div	isional Playoff

2012, GREEN BAY

2012,	G	KEEN DA	l T											
					—Е	RUSHII	NG—			—RI	CEIVI	NG—		Total
Date		Opponent	GP/GS	No	Yds	Avg	Lq	TD	No	Yds	Avq	Lq	TD	Offense
09/09		SF-L			(i	nactive	— toe)				-	•		
09/13		Chi-W			(ì	nactive	— toe)							
09/24	at	Sea-L			(i	nactive	— toe)							
09/30		NO-W			(i	nactive	— toe)							
10/07	at						— toe)							
10/14	at	Hou-W	1/0	5	11`	2.2	4	0	0	0	0.0	0	0	11
10/21	at	StL-W			(0	lid not	play)							
10/28		Jax-W	1/0	1	8`	8.0	8	0	1	9	9.0	9	0	17
11/04		Ari-W	1/1	17	61	3.6	14	0	0	0	0.0	0	0	61
11/18	at	Det-W	1/0	25	74	3.0	11	0	1	6	6.0	6	0	80
11/25	at	NYG-L	1/1	8	35	4.4	8	0	0	0	0.0	0	0	35
12/02		Min-W	1/0	15	66	4.4	22t	1	2	16	8.0	9	0	82
12/09		Det-W			(i	nactive	- knee)							
12/16	at	Chi-W			(ì	nactive	- knee)							
12/23		Ten-W			(i	nactive	- knee)							
12/30	at	Min-L			(ì	nactive	— knee)							
'12 TO		S		71	255	3.6	22t	1	4	31	7.8	9	0	286
01/05		Min-W ₁			(i	nactive	- knee)							-
01/12	at	SF-L ¹			Ċ	lid not	play)							
PLAY	OFF	S		-	-	-	-	-	-	-	-	-	-	-

TAYLOR



RYAN TAYLOR

TIGHT END NORTH CAROLINA

Third NFL Season Third Packers Season

Ht: 6-3 Wt: 254 • Born: November 16, 1987 • NFL Games Played/Started: 31/1 • Acquired: D7a-11

PRO HIGHLIGHTS:

- ➤ Has appeared in 31 regular-season games during his two seasons as a pro and has registered 18 tackles on special teams, No. 3 on the team over that span behind only CB Jarrett Bush (29) and S M.D. Jennings (19).
- > Played in all 16 contests in 2012 and finished fifth on the team with eight special teams tackles.
- > Appeared in 15 games in 2011, second most among Packers rookies behind only LB D.J. Smith.
- ➤ A key contributor on special teams in '11, he finished fifth on the team with 10 tackles, which was also second among Green Bay rookies behind only Smith (11).
- > Saw his first career action on offense vs. Oakland in Week 14 of the 2011 season following the season-ending knee injury sustained by TE Andrew Quarless the previous week at the N.Y. Giants.
- > Scored a TD on his first offensive snap, a 4-yard grab from QB Aaron Rodgers against the Raiders.
- ➤ Was drafted by the Packers with the first of two seventhround picks (218th overall), the first player drafted by Green Bay out of North Carolina since DT Vonnie Holliday (first round, 1998).

2012 SEASON: Played in all 16 regular-season contests with one start and also appeared in both playoff games...Continued to be a core member of Green Bay's special teams, recording eight tackles during the regular season and an additional stop in the playoffs...Made one reception for 11 yards...At Seattle (Sept. 24): Saw 19 snaps on offense, many of which came in the second half as part of multiple-TE formations, and added two tackles on special teams... At Indianapolis (Oct. 7): Had a hand in the team's longest offensive play, a 41-vard run by RB Alex Green late in the fourth quarter. Lined up in the backfield as part of an inverted-wishbone formation and threw a good block on LB Jerrell Freeman that allowed Green to get to the second level... Vs. Arizona (Nov. 4): Had a strong showing on special teams, starting with the opening kickoff when he helped corral RB William Powell at the Arizona 16-yard line. After the Cardinals' ensuing three-and-out, made a devastating block on S Rashad Johnson, taking the defender off his feet to help spring WR Randall Cobb for a 28-yard punt return... At Chicago (Dec. 16): Made his first pro start as part of a three-TE formation... Vs. Tennessee (Dec. 23): Made his first reception of the season, an 11-yard grab that resulted in a first down late in the third quarter. Added a tackle in punt coverage... Vs. Minnesota (NFC Wild Card, Jan. 5): Appeared on both offense and special teams, recording a coverage tackle as a member of the kickoff team. Also made the first postseason catch of his career, and even though he was tackled for no gain, he remained inbounds to keep the clock running late in the fourth quarter as the Packers closed out the win.

2011: Played in 15 regular-season games as well as the team's playoff contest...Finished No. 5 on the team with 10 special teams tackles...His one reception went for a 4-yard TD...lnactive for the season opener vs. New Orleans (Sept. 8)...At Carolina (Sept. 18): Made his pro debut in his home

AT A GLANCE ...

Has appeared in 31 regular-season games during his two seasons as a pro and has registered 18 tackles on special teams, No. 3 on the team over that span.



- Played in all 16 contests in 2012 and finished fifth on the team with eight special teams tackles.
- Appeared in 15 games in '11, second most among Green Bay rookies behind only LB D.J. Smith (16), and finished No. 5 on the team and No. 2 among Packers rookies with 10 tackles on special teams.
- Set a North Carolina single-season school record for receptions by a tight end with 36 in 2010.
- Played on offense (TE), defense (LB) and special teams in the same game, vs. North Carolina State in 2008.
- Was special teams captain for the Tar Heels for two seasons (2008, 2010), having missed the 2009 season due to a knee injury.

state, registering two tackles on special teams, one on each of the coverage units... At Minnesota (Oct. 23): Played on special teams and his block on LB Kenny Onatolu helped spring Cobb's 42-yard punt return in the third guarter... At San Diego (Nov. 6): Made two tackles on special teams, one each in punt and kickoff coverage...Vs. Minnesota (Nov. 14): Recorded a stop on special teams and made a key block on FB Ryan D'Imperio to help create a wide lane used by Cobb at the beginning of his 80-yard punt return for a TD early in the first quarter... Vs. Oakland (Dec. 11): Saw his first playing time on offense in the absence of Quarless (knee). Made an immediate impact by catching a 4-yard TD pass from Rodgers on his first career offensive snap. Ran a quick hook route just beyond the goal line and reached to his left for his first career grab, one that gave Green Bay a 14-0 lead late in the first quarter...Vs. N.Y. Giants (NFC Divisional, Jan. 15): Appeared on offense and special teams. Saw extended action in a fullback role in the second half after John Kuhn departed with a knee injury. Made a key lead block on LB Mathias Kiwanuka on RB James Starks' game-long 29-yard run in the third quarter...2011 Draft: Drafted by the Packers with the first of two seventh-round picks, the 218th overall selection and the 11th TE taken. Became the first player drafted by the Packers from North Carolina since DT Vonnie Holliday (first round, 1998).

COLLEGE: An all-way player early in his college career as a tight end, linebacker and special teams contributor who emerged as his team's primary threat at tight end as a senior... Was a special teams captain for two seasons at North Carolina, in 2008 and 2010, the two years sandwiched around the 2009 season he lost due to a knee injury...Played in 48 games with five starts during his career, with all five starts coming at tight end as a senior...Interestingly, his position coach at North Carolina during his freshman 2006 season was John Gutekunst, father of Packers director of college scouting Brian Gutekunst, and his position coach his final two college seasons was Allen Mogridge, who was also Starks' position coach for his freshman season in 2006 at Buffalo...Earned his degree in communications...Senior season (2010): A special teams captain for a second time, he developed into a valuable con-

tributor at H-back and then became the offense's primary threat at TE when Zack Pianalto was lost to an injury at midseason... With a strong finish to his career, during which he established personal highs for receptions and yards in each of his last three games, set a school record for most receptions in a season by a TE with 36, for 330 yards (9.2 avg.) and two TDs...Established career highs for the third straight game with nine receptions for 85 yards (9.4 avg.), with a long of 18 vs. Tennessee (Dec. 30) in the Music City Bowl...Redshirt season (2009): Redshirted after injuring his knee in fall camp...Junior season (2008): Named one of two special teams captains...Played in all 13 games and posted 19 tackles, mostly on special teams, but also as a reserve LB...Also returned two kickoffs for 18 yards... Sophomore season (2007): Played in 11 games, primarily on special teams, and recorded five tackles...Recovered a blocked punt to set up a TD and was named one of the team's special teams players of the week vs. James Madison (Sept. 1)...Freshman season (2006): One of four true freshmen to receive playing time...Played in 11 games, primarily on special teams...Had four tackles (two solo).

PERSONAL: Given name Ryan Lawrence Taylor...Born in Winston-Salem, N.C. ...Single...High school: A two-time all-conference selection at Mount Tabor High in Winston-

Salem, helping lead the team to the guarterfinals of the 4A state championships his last two seasons...Set school singleseason records with 64 receptions for 1,180 yards (18.4 avg.) and 13 TDs as a senior...Also rushed 13 times for 85 yards (6.5 avg.) and three TDs and returned nine kickoffs for 177 yards (19.7 avg.) and 16 punts for 111 yards (6.9 avg.)...As a junior, caught 54 passes for 995 yards (18.4 avg.) and 12 TDs...Also played DE and turned down lacrosse scholarship offers to stick with football...Community involvement: Played video games with troops overseas as part of the "Pro vs. GI Joe" program...Participated in the Green Bay Packers Golf Invitational in Kohler, Wis. ... While in college, volunteered with Habitat for Humanity and Big Brothers Big Sisters and visited the burn unit of a hospital on campus... Hobbies/interests: Enjoys playing golf, target shooting and fishing...Lists five-time Pro Bowl TE Wesley Walls as his favorite athlete, having worked out with the former Packer (2003) in Charlotte during the summers...Lists Entourage as his favorite TV show and Braveheart and The Last of the Mohicans as his favorite movies...Enjoys reading Malcolm Gladwell books...Names George Strait, Kings of Leon, and Mumford and Sons as his favorite musical acts...Enjoys visiting Lake George, N.Y., where his family has had a home for 60-plus years...Residence: Charlotte, N.C.

RYAN TAYLOR'S PRO STATISTICS

Year	Team	GP	GS	No	Yds	Avg	Lg	TD					
2011	Green Bay	. 15	0	1	4	4.0	4t	1					
2012	Green Bay	. 16	1	1	11	11.0	11	0					
NFL to	otals (two years)	31	1	2	15	7.5	11	1					
							RECEIVING						
PLAY	OFFS				REC	EIVIN	IG						
PLAY Year	OFFS <u>Team</u>	GP	GS	No		EIVIN Avg		TD					
<u>Year</u>			<u>GS</u>	<u>No</u> 0				TD					
<u>Year</u> 2011	Team	1				Avg							

TAYLOR'S SINGLE-GAME CAREER HIGHS

Receiving Receptions

Additional statistics: Special teams tackles — 10 in 2011. 8 in 2012: NFL total: 18.

NFL debut: at Carolina, 9/18/11 First NFL start: at Chicago, 12/16/12

First NFL reception/touchdown: vs. Oakland, 12/11/11 (4 yards, A.Rodgers)

CAREER TRANSACTIONS

2011 Selected by Green Bay Packers as the first of two choices in seventh round (218th overall) of '11 NFL Draft, April 30 (pick obtained from Miami with No. 179 in exchange for picks No. 174 and No. 231)...Signed first contract, July 29.

RYAN TAYLOR GAME-BY-GAME

2011, GREEN BAY

ZUII, GREEN DAI											
Date		Opp	GP	GS	No	Yds	Avg	Lg	TD		
09/08		NO-W		(inad	ctive	— hi	p)			
09/18	at	Car-W	/ 1	0	0	0	0.0	0	0		
09/25	at	Chi-W	/ 1	0	0	0	0.0	0	0		
10/02		Den-V	V 1	0	0	0	0.0	0	0		
10/09	at	Atl-W	1	0	0	0	0.0	0	0		
10/16		StL-W	/ 1	0	0	0	0.0	0	0		
10/23	at	Min-V	V 1	0	0	0	0.0	0	0		
11/06	at	SD-W	1	0	0	0	0.0	0	0		
11/14		Min-V	V 1	0	0	0	0.0	0	0		
11/20		TB-W	1	0	0	0	0.0	0	0		
11/24	at	Det-W	/ 1	0	0	0	0.0	0	0		
12/04	at	NYG-V	W 1	0	0	0	0.0	0	0		
12/11		Oak-V	V 1	0	1	4	4.0	4t	1		
12/18	at	KC-L	1	0	0	0	0.0	0	0		
12/25		Chi-W	/ 1	0	0	0	0.0	0	0		
01/01		Det-W	/ 1	0	0	0	0.0	0	0		
<u>'11 T</u>	OT	ALS	15	0	1	4	4.0	4t	1		
01/15		NYG-I	Ŀ 1	0	0	0	0.0	0	0		

NFC Divisional Playoff

2012, GREEN BAY

RECEIVING

Date	Opp	<u>GP</u>	GS	No	Yds	Avg	Lg	TD
09/09	SF-L	1	0	0	0	0.0	0	0
09/13	Chi-W	1	0	0	0	0.0	0	0
09/24 at	Sea-L	1	0	0	0	0.0	0	0
09/30	NO-W	1	0	0	0	0.0	0	0
10/07 at	Ind-L	1	0	0	0	0.0	0	0
10/14 at	Hou-V	V 1	0	0	0	0.0	0	0
10/21 at	StL-W	1	0	0	0	0.0	0	0
10/28	Jax-W	1	0	0	0	0.0	0	0
11/04	Ari-W	1	0	0	0	0.0	0	0
11/18 at	Det-W	1	0	0	0	0.0	0	0
11/25 at	NYG-\	N 1	0	0	0	0.0	0	0
12/02	Min-V	/ 1	0	0	0	0.0	0	0
12/09	Det-W	1	0	0	0	0.0	0	0
12/16 at	Chi-L	1	1	0	0	0.0	0	0
12/23	Ten-W	/ 1	0	1	11	11.0	11	0
12/30 at	Min-V	/ 1	0	0	0	0.0	0	0
'12 TOT	ALS	16	1	1	11	11.0	11	0
01/05	Min-V	<i>l</i> ¹ 1	0	1	0	0.0	0	0
01/12 at	SF-L ²	1	0	0	0	0.0	0	0
PLAYO	FFS	2	0	1	0	0.0	0	0

NFC Wild Card Playoff; NFC Divisional Playoff

VAN ROTEN



PRO HIGHLIGHTS:

- > Signed by Green Bay as a non-drafted free agent on July 25, 2012, and spent the opening five games on the Packers' practice squad.
- > Was signed to the active roster on Oct. 13 and appeared in seven regular-season games and both playoff contests.
- > As a rookie in 2012, saw time on special teams and as an extra blocker on offense.
- ➤ Participated in the rookie minicamps of the San Diego Chargers and the N.Y. Jets in May 2012 as a tryout player, but was not signed by either team.

2012 SEASON: Appeared in seven regular-season games and both playoff contests as a rookie, seeing time on special teams and as an extra blocker on offense... Was released by the team in the final roster cutdown on Aug. 31, but was signed to Green Bay's practice squad on Sept. 2... After spending the opening five games on the team's practice squad, was signed to the active roster on Oct. 13 after RB Cedric Benson was placed on injured reserve with a foot injury... Vs. Jacksonville (Oct. 28): Was on the active gameday roster for the first time in his career, but did not see any action...At Detroit (Nov. 18): Made his NFL debut on special teams as a member of the kickoff return unit... Vs. Detroit (Dec. 9): Appeared on special teams and also got five snaps on offense as an extra blocker both on the line of scrimmage and in the backfield...Vs. Minnesota (NFC Wild Card, Jan. 5): Made his playoff debut, seeing time on special teams and three snaps as an extra blocker on offense....2012 NFL Draft: Signed by the Packers as a non-drafted free agent on July 25, 2012. Participated in the rookie minicamps of the San Diego Chargers and the N.Y. Jets in May 2012 as a tryout player, but was not signed by either team.

COLLEGE: Was a three-year starter for the Quakers, opening all 30 games over his final three seasons at left tack-le... Twice earned first-team All-lvy League recognition and was an honorable mention selection one season... Helped the Quakers win back-to-back lvy League titles in 2009 and 2010 with the team posting a perfect 7-0 mark in the conference each season... Earned his degree in economics with a marketing concentration... Senior season (2011): Started all 10 games at LT and was one of just five unanimous first-team All-lvy League selections... Helped the Quakers rank No. 3 in the conference in scoring at 24.9 points per game...Junior season (2010): Opened all 10 games at LT and helped Penn to its second straight lvy League championship with a perfect 7-0 record...Earned first-team All-lvy honors for the first time

AT A GLANCE ...

Signed by Green Bay as a non-drafted free agent on July 25, 2012, and spent the opening five games on the Packers' practice squad.



- Was signed to the active roster on Oct. 13 and appeared in seven regular-season games and both playoff contests.
- Participated in the rookie minicamps of the San Diego Chargers and the N.Y. Jets in May 2012 as a tryout player, but was not signed by either team.
- Was a three-year starter at left tackle at the University of Pennsylvania, where he helped the Quakers to back-to-back Ivy League championships in 2009 and 2010.
- Earned first-team All-lvy League honors as a junior and senior.

in his career...Helped the Quakers rank No. 6 in the nation in rushing offense (243.6) and lead the conference in total offense (387.1), scoring (29.0), rushing and sacks allowed (0.6 per game)...Blocked for an offense that gained 600 total yards, including 396 on the ground, in a 52-10 win at Princeton (Nov. 6)...Sophomore season (2009): Started all 10 games at LT for the Quakers as they won their first Ivy League title since 2003 with a perfect 7-0 mark...Helped the offense rank No. 1 in the conference in sacks allowed per game (1.2) and No. 3 in rushing (148.5)...Freshman season (2008): Did not see any action as a true freshman.

PERSONAL: Given name Gregory John Van Roten... Last name is pronounced van RO-ten...Born in Rockville Centre, N.Y. ... Father, Thomas, played baseball at St. John's University in New York, and younger brother, Michael, plays football at the University of Chicago... High school: Was a team captain as a senior at Chaminade High School in Mineola, N.Y. ... Earned All-Catholic High School Football League honors in 2007...Participated in the 2008 Empire State Outback Bowl...Also lettered two seasons in lacrosse... Community involvement: Attended the annual holiday party for Families of Children with Cancer...Participated in an NFL Hometown Huddle event by helping to build a playground in Milwaukee... Hobbies/interests: Enjoys reading and playing the guitar... Names Patrick Ewing as his favorite athlete, Dumb and Dumber as his favorite movie and Led Zeppelin as his favorite band... Lists Breaking Bad, The Walking Dead and Mad Men as his favorite TV shows and East of Eden as his favorite book...Delivered pizzas when he was in college and worked at the United Stations Radio Networks in New York City the summer before his senior year of college...Residence: Rockville Centre, N.Y.

GREG VAN ROTEN'S PRO GAMES PLAYED/STARTED

Year	<u>Team</u>	GP	GS
2012	Green Bay	7	0
	eason		0

NFL debut: at Detroit, 11/18/12

CAREER TRANSACTIONS

2012 Signed by Green Bay Packers as non-drafted free agent, June 25...Waived by Packers, Aug. 31...Signed by Packers to practice squad, Sept. 2...Signed by Packers to active roster, Oct. 13.



J.J. WILLIAMS

TIGHT END - ARKANSAS

Third NFL Season Third Packers Season

Ht: 6-2 Wt: 245 • Born: September 10, 1988 • NFL Games Played/Started: 26/2 • Acquired: D5-11

PRO HIGHLIGHTS:

- ➤ Has appeared in 26 games with two starts during his first two seasons in Green Bay and has caught nine passes for 70 yards (7.8 avg.), along with five tackles on special teams.
- In 2012, posted seven receptions for 57 yards (8.1 avg.) and three tackles on special teams.
- ➤ Played in 13 contests as a rookie in '11 and caught two passes for 13 yards (6.5 avg.).
- > Was also a regular on special teams and registered two stops in 2011.
- Took on an increased role on offense as a rookie following fellow TE Andrew Quarless' season-ending knee injury sustained at the N.Y. Giants in Week 13.
- ➤ Selected by the Packers in the fifth round of the 2011 NFL Draft (No. 141 overall). His fifth-round selection marked the earliest an Arkansas TE had ever been drafted, besting the seventh-round selection of Jim Collier in 1961 by the N.Y. Giants.

2012 SEASON: Appeared in 13 regular-season contests with two starts and also played in one playoff game...Caught seven passes for 57 yards (8.1 avg.) and added three tackles on special teams...Missed game at Houston (Oct. 14) due to a hamstring injury and was a healthy scratch for two other contests... At Seattle (Sept. 24): Caught one pass for 11 yards and recorded a tackle on special teams. Appeared on 37 plays, seeing time in various multiple-TE sets and lined up in the backfield as a lead blocker...At Indianapolis (Oct. 7): Made his first pro start as part of a three-TE formation. Caught two passes for 20 yards (10.0), the first multiple-catch outing of his career...At Houston (Oct. 14): Sustained a hamstring injury in practice the week leading up to the game and was a gameday inactive... Vs. Jacksonville (Oct. 28): Started his second career game as a second TE...At N.Y. Giants (Nov. 25): Made the first kickoff return of his career when he caught an intentionally high kick by K Lawrence Tynes just before halftime and advanced it 12 yards...Vs. Tennessee (Dec. 23): Played a season-high 44 snaps with fellow TE Tom Crabtree sidelined due to a hamstring injury. Finished with a career-high three receptions for 20 yards (6.7 avg.) and added a tackle on special teams... Vs. Minnesota (NFC Wild Card, Jan. 5): Played on offense and special teams in his playoff debut and recorded a special teams tackle.

2011: Played in 13 games as a rookie and caught two passes for 13 yards (6.5 avg.)...Also saw regular action on special teams and posted three tackles...Inactive (healthy scratch) for three regular-season games and the team's playoff contest vs. the N.Y. Giants... Vs. New Orleans (Sept. 8): Made his pro debut, seeing time on special teams and offense as part of various multiple-TE sets... Vs. Denver (Oct. 2): Registered his first career tackle on special teams, teaming with fellow rookie TE Ryan Taylor to bring down WR Quan Cosby at the Denver 16 on the opening kickoff... At Atlanta (Oct. 9): Saw increased playing time with Quarless (knee) sidelined. Made his first reception as a pro, a 7-yard grab from QB Aaron Rodgers in the second quarter... Vs. Detroit (Jan. 1): Played on special teams and offense, recording a 6-yard catch from QB Matt Flynn late in the third quarter...2011 Draft: Was selected by the Packers in the fifth round with the No. 141 overall choice. The pick was ob-

AT A GLANCE ...

 Has appeared in 26 games with two starts during his first two seasons in Green Bay and has caught nine passes for 70 yards (7.8 avg.), along with five tackles on special teams.



- Posted a career-high three receptions in the Week 16 win vs. Tennessee in 2012.
- In 2010, became the first Arkansas TE to win the John Mackey Award, an honor given to the nation's top tight end.
- Received the 2010 Disney Spirit Award, which is given to the most inspirational figure in college football.
- Finished his Arkansas career with 152 receptions, then the secondhighest total in school history and the most by a non-wide receiver.
- Set the single-season school record for catches by a tight end with 61 as a sophomore in 2008.
- Earned Arkansas Super Team honors from The Associated Press as a linebacker at Central Arkansas Christian School in North Little Rock.

tained from Denver, along with a sixth-round choice (No. 186), for one of Green Bay's fourth-round picks (No. 129) and one of their seventh-round choices (No. 204). His fifth-round selection marked the earliest an Arkansas TE had ever been drafted, besting the seventh-round selection of Jim Collier in 1961 by the N.Y. Giants.

COLLEGE: The most productive tight end in Arkansas history, he was also recognized as the top player in the nation at his position as a senior in 2010... Talented pass-catcher became the first Razorbacks tight end to win the John Mackey Award, an honor given to the country's top tight end...Finished his career with 152 receptions, the second-highest total in school history at the time and the most by a non-wide receiver, and 1.855 receiving yards, then eighth on the Razorbacks' all-time list...Played in 51 games with 32 starts during his career...Earned a degree in communications...Senior season (2010): Started all 13 contests and led the team with 54 receptions, the fourth-highest single-season total in school history at that point...Posted 627 yards receiving and a career-best four TDs...Earned first-team All-SEC recognition from The Associated Press and the conference's coaches...Added first-team All-American accolades from The NFL Draft Report and third-team recognition from AP... Helped Arkansas to its first BCS bowl bid in school history with an appearance in the Sugar Bowl vs. Ohio State...Junior season (2009): Appeared in 13 games and started nine... Earned second-team All-SEC honors from the conference's coaches and was named to the Lombardi and Mackey award watch lists... Ranked third on the team in catches (32) and fourth in receiving yards (411), and added three TD receptions...Had a career-high 137 yards receiving on seven receptions (19.6 avg.) vs. South Carolina (Nov. 7), earning National Tight End of the Week honors from the College Football Performance Awards...Sophomore season (2008): Played in 12 contests with eight starts, earning first-team All-SEC honors from AP and second-team honors from the conference's coaches...Became the first Mackey Award semifinalist in school history...Earned honorable mention All-American recognition from Sl.com...Posted career highs in receptions (61) and receiving yards (723), leading the team in WILLIAMS

each of those categories as well as touchdowns (three)...The 61 receptions set a single-season school record for TEs...Ranked sixth nationally among TEs in receptions and receiving yards... Named the team MVP by the Little Rock Touchdown Club... Set a school record for TEs with 10 receptions vs. Mississippi (Oct. 25) for a season-high 129 yards (12.9 avg.)...Matched his season high with 129 yards receiving on six grabs (21.5 avg.) vs. Tulsa (Nov. 1)...Freshman season (2007): Played in 13 games with two starts as a true freshman, appearing in every game but the Cotton Bowl...Was named to the SEC All-Freshman Team...Ranked third on the team with an average of 18.8 yards per catch on five receptions...Helped block for a pair of 1,000-yard rushers in future pros Darren McFadden (1,830) and Felix Jones (1,162).

PERSONAL: Given name David Edward Williams Jr. ... Goes by D.J. ...Born in Fort Worth, Texas...Single...Moved to Arkansas with his mother, Vicky, and sisters, Vanessa and Valerie, as they left the family's home in Dallas to escape an abusive father...Spent time living with his mom and sisters at a battered women's shelter when they first moved to Arkansas...The adversity he had overcome was recognized when he received the 2010 Disney Spirit Award, which is given to the most inspirational figure in college football...**High school:** Earned Arkansas Super Team honors from AP as a linebacker at Central Arkansas Christian School in North Little Rock...Also selected to the All-Arkansas squad by the *Arkansas Democrat-Gazette.*...Ranked the No.

9 tight end in the nation and the No. 4 player in Arkansas by Rivals.com...Limited to only eight games as a senior due to an injury, but still recorded 103 tackles, eight sacks and two forced fumbles...Caught 51 passes for 688 yards (13.5 avg.) and eight TDs as a junior...Also recorded 132 tackles and had 82 yards on 19 carries (4.3 avg.) that season...Posted 80 tackles, seven sacks and a fumble recovery as a sophomore as his team won the state championship...Lettered four years in basketball and two years in track... Community involvement: Named to the SEC's Football Community Service Team in 2010...One of 106 student-athletes nominated for the Allstate AFCA Good Works Team in 2009, which honors college football players who make outstanding contributions in the areas of volunteerism and civic involvement...Spent time volunteering with the Big Brothers Big Sisters program, local Boys & Girls Clubs and children's hospitals...Was active in Razorback Relief: Operation Haiti, in which the Northwest Arkansas community packaged more than 1.4 million meals for the starving population of Haiti still suffering from the earthquake...Spoke to 1,200 elementary school children as part of drug-awareness week... Hobbies/interests: Is a big music fan and enjoys playing the piano and making beats... Lists Celine Dion and Tupac as his favorite musical acts...Names Michael Jordan and Kobe Bryant as his favorite athletes...Lists House as his favorite TV show, Blink as his favorite book and The Shawshank Redemption as his favorite movie...Residence: Little Rock, Ark.

D.J. WILLIAMS' PRO STATISTICS

				RECEIVING						
Year	Team (GP	GS	No	Yds	Avg	Lg	TD		
2011	Green Bay	13	0	2	13	6.5	7	0		
2012	Green Bay	13	2	7	57	8.1	12	0		
NFL to	otals (two years)	26	2	9	70	7.8	12	0		

 Year
 Team
 GP
 GS
 No
 Yds
 Avg
 Lg
 TD

 2012
 Green Bay
 ...
 ...
 1
 0
 0
 0
 0
 0
 0
 0
 0
 0
 0
 0
 0
 0
 0
 0
 0
 0
 0
 0
 0
 0
 0
 0
 0
 0
 0
 0
 0
 0
 0
 0
 0
 0
 0
 0
 0
 0
 0
 0
 0
 0
 0
 0
 0
 0
 0
 0
 0
 0
 0
 0
 0
 0
 0
 0
 0
 0
 0
 0
 0
 0
 0
 0
 0
 0
 0
 0
 0
 0
 0
 0
 0
 0
 0
 0
 0
 0
 0
 0
 0
 0
 0
 0
 0
 0
 0
 0
 0
 0
 0
 <t

WILLIAMS' SINGLE-GAME CAREER HIGHS

Additional statistics: Special teams tackles — 2 in 2011, 3 in 2012, 1 in '12 playoffs; NFL total: 5.

NFL debut: vs. New Orleans, 9/8/11 First NFL start: at Indianapolis, 10/7/12

First NFL reception: at Atlanta, 10/9/11 (7 yards, A.Rodgers)

CAREER TRANSACTIONS

011 Selected by Green Bay Packers in the fifth round (141th overall) of '11 NFL Draft, April 30 (pick obtained from Denver with No. 186 in exchange for picks No. 129 and No. 204)...Signed first contract, July 29.

D.J. WILLIAMS GAME-BY-GAME

2011, GREEN BAY Date Opp GP GS No Yds A

Date		Opp	G	P	GS	No	Yds	Avg	Lg '	TD
09/08		NO-W		1	0	0	0	0.0	0	0
09/18	at	Car-W	1	1	0	0	0	0.0	0	0
09/25	at	Chi-W	1	1	0	0	0	0.0	0	0
10/02		Den-V	V	1	0	0	0	0.0	0	0
10/09	at	Atl-W		1	0	1	7	7.0	7	0
10/16		StL-W	1	1	0	0	0	0.0	0	0
10/23	at	Min-V	V	1	0	0	0	0.0	0	0
11/06	at	SD-W		1	0	0	0	0.0	0	0
11/14		Min-V	V	1	0	0	0	0.0	0	0
11/20		TB-W				(ii	nacti	ve)		
11/24	at	Det-W	1			(iı	nacti	ve)		
12/04	at	NYG-V	N			(iı	nacti	ve)		
12/11		Oak-V	V	1	0	0	0	0.0	0	0
12/18	at	KC-L		1	0	0	0	0.0	0	0
12/25		Chi-W	1	1	0	0	0	0.0	0	0
01/01		Det-W	1	1	0	1	6	6.0	6	0
'11 TO	TC	ALS	1	3	0	2	13	6.5	7	0
01/15 NYG-L: (inactive)										
WEO Divisional Plans										

NFC Divisional Playoff

2012, GREEN BAY

Date	Opp	GP	GS	No	Yds	Avg	Lg	TD
09/09	SF-L	1	0	0	0	0.0	0	0
09/13	Chi-W	1	0	1	6	6.0	6	0
09/24 at	Sea-L	1	0	1	11	11.0	11	0
09/30	NO-W				(inac	tive)		
10/07 at	Ind-L	1	1	2	20	10.0	12	0
10/14 at	Hou-W	1	(inad	ctive	-	hams	tring	1)
10/21 at	StL-W	1	0	0	0	0.0	0	0
10/28	Jax-W	1	1	0	0	0.0	0	0
11/04	Ari-W	1	0	0	0	0.0	0	0
11/18 at	Det-W	1	0	0	0	0.0	0	0
11/25 at	NYG-V	۷1	0	0	0	0.0	0	0
12/02	Min-W	1	0	0	0	0.0	0	0
12/09	Det-W	1	0	0	0	0.0	0	0
12/16 at	Chi-L				(inac	tive)		
12/23	Ten-W	1	0	3	20	6.7	9	0
12/30 at	Min-W	1	0	0	0	0.0	0	0
'12 TOT	ALS	13	2	7	57	8.1	12	0
01/05	Min-W	1	0	0	0	0.0	0	0
01/12 at	SF-L ²				(inac	tive)		

PLAYOFFS 1 0 0 0 0.0 0 0 0 0 0 0 1 Playoff; NFC Wild Card Playoff; NFC Divisional Playoff



CORNERBACK - LOUISIANA TECH

Seventh NFL Season Seventh Packers Season

TRAMON WILLIAMS

Ht: 5-11 Wt: 191 • Born: March 16, 1983 • NFL Games Played/Started: 95/67 • Acquired: FA-06

PRO HIGHLIGHTS:

- Former non-drafted free agent and practice-squad player who has gone on to appear in nearly 100 games for the Packers since 2007
- > Started all 16 games for the second time in his career in 2012, tallying 61 tackles (51 solo), two INTs and a career-high-tying 24 passes defensed.
- Suffered a shoulder injury in the 2011 season opener, but managed to still start 15 games and post career highs for tackles (65) and passes defensed (24). Also added four interceptions, including the first TD return of his career in Week 9 at San Diego.
- ➤ Missed the first game of his career in Week 2 of 2011 at Carolina, seeing a streak of 72 consecutive games played (including playoffs) come to an end when he was rendered inactive due to a shoulder injury.
- ➤ Enjoyed the finest season of his career in 2010, his first as a full-time starter in Green Bay's base defense as he opened all 16 contests at right cornerback. Recorded then-career highs in tackles (63) and passes defensed (23) and a career-best six INTs as he led the team in interceptions and passes defensed.
- ➤ Named a first alternate for the Pro Bowl in 2010, he was selected to the all-star game as an injury replacement for Eagles CB Asante Samuel, but did not play in the game since the Packers were preparing for Super Bowl XLV.
- ➤ Tied the franchise single-postseason record with three more interceptions in the 2010 playoffs, including one for a touchdown, and his nine combined interceptions on the season ranked No. 1 in the NFL.
- ➤ Became one of just three players whose career began since 1970 to post a 90-yard punt return and interception and kickoff returns of 65 yards in a career, joining Adam Jones and Lemar Parrish.
- ➤ Moved into the starting lineup in Week 12 of '09 when Al Harris went down with a season-ending knee injury, and went on to lead the team with 22 passes defensed.
- > Got his first extensive starting experience in 2008, opening nine games in place of both Harris (spleen injury) and CB Charles Woodson (temporary move to safety).
- ➤ Along with teammates Woodson and Nick Collins that season, became first Packers trio to each post five or more interceptions in a season since 1996 (S Eugene Robinson, S LeRoy Butler, CB Doug Evans).
- ➤ Was the only non-drafted free agent in the NFL to record four or more interceptions each season from 2008-11, and his 19 interceptions in the regular season tied for No. 4 in the NFL during that span.
- ➤ Became the surprise of camp in 2007, landing a spot on the 53-man roster with a strong preseason and by season's end had established himself as the team's No. 3 cornerback and top kick returner. That year, he got his first NFL interception and scored his first pro touchdown, returning a pooch punt out of field-goal formation 94 yards for a score vs. Carolina (Nov. 18).
- Released by Houston as a non-drafted rookie following

AT A GLANCE ...

- First name is pronounced Trah-MAHN.
- Has 15 interceptions since 2010 (including playoffs), which is tied for No. 2 in the NFL over that span.
- Ranked No. 1 in the NFL with a combined nine interceptions (six in regular season, three in postseason) in 2010.
- Posted 63 tackles, six interceptions and 23 passes defensed on his way to being selected to his first Pro Bowl in 2010 as an injury replacement.
- With three interceptions during the 2010 playoffs, tied Joe Laws (1944) and Craig Newsome (1996) for the franchise single-postseason record.
- In Week 5 at Washington in 2010, he became the first player in franchise history to post a 50-yard punt return (52 yards) and a 60-yard INT return (64 yards) in the same game.
- Was the only non-drafted free agent in the NFL to post four or more interceptions each season from 2008-2011. His 19 interceptions over that span were tied for No. 4 in the NFL.
- Led the nation with 19 passes defensed in 2005 as a senior at Louisiana Tech.

training camp in 2006, he joined the Packers' practice squad for the final five weeks of that season.

➤ In 95 career games, he has started 67 contests and posted 294 tackles (240 solo) with 22 interceptions, 111 passes defensed, two sacks, three forced fumbles and four fumble recoveries.

2012 SEASON: A constant in the defensive backfield, he was the lone CB to start every game in 2012, almost always drawing the most difficult coverage assignment...Finished the season with 61 tackles (51 solo), two INTs and a career-hightying 24 passes defensed (No. 2 on the team)...Helped contribute to a pass defense that made an 81-vard per game improvement from 2011 (218.3 ypg.) and climbed to No. 11 in the league rankings by season's end...Defense also finished with the NFL's fourth-lowest opponent passer rating (76.8)... Vs. Chicago (Sept. 13): Delivered an excellent performance against the rival Bears, tallying four tackles (all solo), two INTs and two passes defensed. Found himself matched against standout WR Brandon Marshall for much of the game and was part of an effort that helped limit him to just two catches for 24 yards (12.0 avg.). Marked the second regular-season multi-INT game of his career (also Week 11 of 2011 vs. Tampa Bay). First INT came when he undercut a crossing route intended for WR Earl Bennett. Second INT came in the fourth quarter when he leapt to tip a deep pass to himself before scampering 38 yards down the sideline on the return. The offense wasted little time taking advantage, as QB Aaron Rodgers hit WR Donald Driver for a 26-yard TD on the ensuing play to put the game out of reach at 23-3... At Indianapolis (Oct. 5): Appeared on all 96 defensive plays, posting six tackles (all solo, one for loss) and was credited with a career-high five passes defensed. Passes defensed were the most by a Packer since Woodson was credited with six at Minnesota on Oct. 23, 2011...At Chicago (Dec. 16): Fared well in a much-

anticipated matchup with the Bears' Marshall. The secondary held Marshall to just five catches for 56 yards (9.3 avg.), well below his season averages, and just one of those receptions (a 9-yard catch in the first quarter) came against Williams. Part of a pass defense that limited the Bears to just 107 net passing yards and a combined 181 net passing yards in the teams' two contests, the lowest in a season for Green Bay against Chicago since 1977 (158 yards)...Vs. Minnesota (NFC Wild Card, Jan. 5): Appeared on all 62 defensive plays, finishing with a team-high-tying seven tackles (four solo) and a team-best three passes defensed.

2011: Started all 15 games in which he played, setting a new career high for tackles with 65 (51 solo)...Posted his third consecutive season with 20-plus passes defensed with a new career-high and team-leading 24...Also collected four interceptions, including one he returned for his first regular-season TD at San Diego in Week 9...Suffered a shoulder injury in an awkward collision with Collins in the fourth quarter of the season opener...Missed the ensuing practice week and was inactive for the first time in his career in Week 2, snapping a streak of 72 consecutive games played (including playoffs)... Vs. New Orleans (Sept. 8): Finished with four tackles (three solo, one for loss), a fumble recovery and a pass defensed. Recovered a WR Margues Colston fumble that was forced by Collins on the Saints' second play from scrimmage, the fourth recovery of his career. Left the game in the fourth quarter after getting his arm caught in a collision with Collins. Sustained a shoulder injury and did not return... At Carolina (Sept. 18): Saw his streak of 72 consecutive games played (including playoffs) come to an end when the shoulder injury suffered the week before forced him to the inactive list for the first time in his career...At Chicago (Sept. 25): Returned to the lineup and appeared on all 54 defensive plays, finishing with one solo tackle and two passes defensed...At San Diego (Nov. 6): Made two tackles (one solo) and recorded his first INT of the season in the first quarter, one that he returned 43 yards for the first regular-season TD of his career. On the play, broke hard on a quick-out to the sideline thrown by QB Philip Rivers intended for WR Patrick Crayton, stepping in front of the WR and going untouched down the sideline for the score to extend Green Bay's lead to 21-7 late in the first guarter... Vs. Minnesota (Nov. 14): Posted three assisted tackles, two passes defensed and his second INT in as many weeks. INT came on a second-quarter play that saw him stay home on his assignment, picking off a flea-flicker attempt on a deep throw from QB Christian Ponder to his man, WR Devin Aromashodu. Williams undercut the WR and intercepted the ball, returning it 21 yards. Marked the fourth time in his career that he posted an INT in back-to-back games... Vs. Tampa Bay (Nov. 20): Racked up a season-high nine tackles (all solo), and recorded the first regular-season multi-INT game of his career with two picks of QB Josh Freeman. Marked his third consecutive game with an INT, the second such stretch of his career (Weeks 4-6,

2008). The first came when he undercut a drag route, darting in front of WR Mike Williams to make the diving INT. Second INT was late in the fourth quarter when TE Kellen Winslow had a ball deflect off of his fingers and into the hands of Williams. who was in coverage behind the play. Returned the ball 28 yards on what was his fourth INT of the season and 20th of his career...At Detroit (Nov. 24): Totaled two tackles (one solo) and three passes defensed, serving as a central piece of the gameplan designed to stop explosive WR Calvin Johnson. Johnson finished with just four catches for 49 yards (12.3) avg.), with just one of them, a 5-yard completion, coming against Williams... Vs. N.Y. Giants (NFC Divisional, Jan. 15): Finished with six tackles (four solo) and a pass defensed.

2010: Started all 16 contests for the first time in his career, opening each game at RCB...Recorded 63 tackles, six interceptions, 23 passes defensed and two fumble recoveries...Led the team in INTs and passes defensed, and his regular-season INT total tied for No. 5 in the NFL...Added a sack, two fumble recoveries and a forced fumble...Named a first alternate for the Pro Bowl, he was selected to the all-star game as an injury replacement for Samuel, but he did not appear in the game as the Packers were preparing for Super Bowl XLV...Earned All-NFC recognition from Pro Football Weekly...Handled puntreturn duties for the Packers, posting an 8.0-yard average on 41 returns...Started all four postseason games as he led the league with three interceptions, including one returned for a TD, during the playoffs...Became the first NFL player since the N.Y. Giants' R.W. McQuarters (2007) to post three INTs in a postseason...Also led the defense with eight passes defensed in the postseason...At Philadelphia (Sept. 12): Recorded a season-high three passes defensed (matched in Week 4 vs. Detroit) and recovered a fumble by RB Eldra Buckley in the third quarter that was forced by Woodson...At Chicago (Sept. 27): Led the team with seven tackles (all solo) and added a sack. Early in the second quarter, timed his blitz perfectly to come through untouched as he dropped QB Jay Cutler for a 5-yard loss...At Washington (Oct. 10): Posted his first INT of the season, picking off QB Donovan McNabb on the final play of regulation at the Green Bay 3. Weaved through traffic before finally being tripped up at the Washington 33 for a 64-yard return, the second longest of his career. Registered a 52-yard punt return in the second guarter, also the second longest of his career, as he joined CB Deion Sanders (Sept. 21, 1998) and CB Darrent Williams (Sept. 13, 2005) as the only NFL players since the merger to record an INT return of 60-plus vards and a punt return of 50-plus vards in the same game...Vs. Miami (Oct. 17): Recorded seven tackles (all solo), including one for a loss, along with an INT. Picked off QB Chad Henne's pass intended for Marshall at the Green Bay 14 late in the first quarter to halt a Miami scoring opportunity... At N.Y. Jets (Oct. 31): Turned in a stellar all-around performance, posting five tackles (all solo), an INT, a forced fumble, a fumble recovery and two passes defensed. It was the first

ED BLOCK COURAGE AWARD

In 1978, the Baltimore Colts started an effort to raise funds for abused children and conceived an award they named after their longtime trainer, the late Ed Block. In 1984, the award was taken league-wide to honor one player from each team who, in the eyes of his teammates, best exemplifies and displays courage. Below are the Packers winners, as voted by their teammates, from 1984-2012:

1984 Ron Cassidy	1994 George Teague	2004 Marco Rivera
1985 Ezra Johnson	1995 Reggie White	2005 Donald Driver
1986 Karl Swanke	1996 Brett Favre	2006 Jon Ryan
1987Keith Uecker	1997 Robert Brooks	2007Chris Francies
1988 Mark Murphy	1998 Craig Newsome	2008 Mark Tauscher
1989 Herman Fontenot	1999 Earl Dotson	2009 Nick Collins
1990Perry Kemp	2000 Josh Bidwell	2010 Charles Woodson
1991 Vai Sikahema	2001 Santana Dotson	2011
1992 Tootie Robbins	2002 Kabeer Gbaja-Biamila	2012 Tramon Williams
1993 Johnny Holland	2003 Gilbert Brown	

time in his career that he posted an INT, a forced fumble and a recovery in the same game...At Minnesota (Nov. 21): Registered three tackles (two solo), an INT and two passes defensed. With the Packers leading 10-3 late in the first half, halted a promising Minnesota drive by stepping in front of WR Percy Harvin on a slant at the Green Bay 18 to pick off QB Brett Favre. The INT gave the offense the ball with just over a minute remaining, enough time for them to march for a quick TD and a 17-3 halftime lead...Vs. N.Y. Giants (Dec. 26): Posted his career-high sixth INT of the season, cutting in front of WR Hakeem Nicks at the Green Bay 47 in the first quarter to intercept QB Eli Manning...At Philadelphia (NFC Wild Card, Jan. 9): Made the game's defining play, leaping to intercept QB Michael Vick's pass intended for WR Riley Cooper in the end zone with 33 seconds remaining to clinch the victory. Did not bite on a Vick pump fake, running step for step on a goroute to the end zone. Turned to find the ball and used his leaping ability to secure the pick against the 6-foot-3-inch Cooper. Finished the game with a team-high three passes defensed and three tackles (two solo)...At Atlanta (NFC Divisional, Jan. 15): Posted one of the most electrifying performances of the postseason, intercepting passes on back-to-back possessions in the second quarter. First made a leaping INT of QB Matt Ryan in the end zone on third-and-21 in front of WR Michael Jenkins, who lost his footing on the play. On the following drive, made what was arguably the key play of the game with a 70-yard INT return for a touchdown in the closing seconds of the first half to extend Green Bay's lead to 28-14 at the break. With 10 seconds remaining, Atlanta called a timeout with the ball at the Green Bay 35 and attempted to pick up more yardage to move into FG range. Ryan threw toward the sideline to WR Roddy White, but Williams jumped inside the route to intercept the pass in stride, swerving past a pair of Falcons on his way to the end zone. The INT return was the second longest in franchise postseason history, trailing only S George Teague's 101-yarder at Detroit (Jan. 8, 1994). Became just the fourth player in team history to record multiple INTs in a playoff game...Vs. Pittsburgh (Super Bowl XLV, Feb. 6): Finished with six tackles (three solo) and a team-high three passes defensed, including one that sealed the game on fourth down on Pittsburgh's final drive. On the final play, a fourthand-5 from the Pittsburgh 33, perfectly read a curl route by WR Mike Wallace and jumped to knock the ball away to secure the world title.

2009: Played in all 16 games, plus the playoff contest, with 10 starts...Was nickel back for first 10 games before moving into starting RCB spot in Week 12 due to Harris' season-ending knee injury...Led the team with 22 passes defensed...Posted 42 tackles (29 solo), four INTs and a sack...Added a careerhigh 11 tackles on special teams, which was tied for fourth on the team...Had a 10.4-yard average on 13 punt returns and also returned two kickoffs for 26 yards (13.0 avg.)...First player in franchise history to post an INT return of 65 yards (67 vs. Chicago, Sept. 13) and a punt return of 45 yards (45 vs. Detroit, Oct. 18) in the same season...On the field for 767 of 996 (77.0 percent) defensive plays... Vs. Chicago (Sept. 13): Intercepted Cutler's pass deep down the middle intended for WR Johnny Knox in the second quarter at Green Bay's 32 and returned the pick 67 yards to Chicago's 1 to set up a Ryan Grant TD run on the next play; the 67-yard return was his career long and the season long by a Packer. Posted three passes defensed and also tied for the team lead with two special teams tackles... Vs. Detroit (Oct. 18): Filling in for injured WR Jordy Nelson, returned a Nick Harris punt 45 yards in the second quarter, the longest punt return of the season by a Packer... Vs. Detroit (Nov. 26): Moved into starting lineup at RCB in place of an injured Harris (knee), his first start of the season in the base defense, and remained there for the rest of the year. Posted four tackles (three solo) and an INT, picking off QB Matthew Stafford's deep pass intended for WR Dennis Northcutt at the Green Bay 40... Vs. Baltimore (Dec. 7): Recorded a thencareer-high four passes defensed, including an INT. With the Ravens at Green Bay's 3 in the fourth quarter trailing 24-14, made a leaping INT of QB Joe Flacco's pass in the end zone in front of WR Demetrius Williams ... At Chicago (Dec. 13): Posted the first sack of his career when he brought down Cutler for an 8-yard loss on the Bears' final series. With Green Bay trailing 14-13 early in the fourth quarter, also had a key pressure when he came on a corner blitz and got in Cutler's face to force a bad throw to the left sideline that Collins picked off and returned 31 yards to the Chicago 11; Grant scored two plays later on 1-yard TD run for winning score... At Arizona (Jan. 3): Recorded four tackles (three solo), an INT and two passes defensed. Made a leaping grab of QB Brian St. Pierre's pass intended for TE Stephen Spach on the sideline in the fourth quarter, and returned the pick 21 yards to Arizona's 33...At Arizona (NFC Wild Card, Jan. 10): Posted six tackles (five solo) and added a stop on special teams.

2008: Played in all 16 games for the second straight season, including a career-high nine starts...Tied for third in the NFC with five INTs and posted 52 tackles (45 solo)...Along with teammates Woodson and Collins, became first Packers trio to each post five or more INTs in a season since 1996 (Robinson, Butler, Evans)...Third on the team with 14 passes defensed, and also registered five special teams tackles...Tied for second on the team with two forced fumbles...On the field for 776 of 1,050 (73.9 percent) defensive plays... Vs. Dallas (Sept. 21): Started off game in customary nickel role, but moved to RCB when Harris left game with spleen injury in second quarter...At Tampa Bay (Sept. 28): Started in place of an injured Harris and intercepted QB Brian Griese's pass that was bobbled by WR Michael Clayton at Green Bay's 5-yard line, and returned the pick 39 yards...Vs. Atlanta (Oct. 5): Started and posted a career-high 10 tackles (seven solo) along with an INT in second straight game, a one-handed catch with his right hand on a pass from QB Matt Ryan intended for TE Ben Hartstock in the end zone. Score was 17-10 at the time and the Packers' offense moved down the field for tying TD following the pick... At Seattle (Oct. 12): Started third straight game and posted INT in third consecutive contest when he picked off QB Charlie Frye's deep pass intended for WR Koren Robinson down the left sideline...Vs. Indianapolis (Oct. 19): Started and posted six tackles. Broke up QB Peyton Manning's pass intended for WR Anthony Gonzalez on the first play of the second half and forced a fumble on TE Dallas Clark's reception late in the fourth quarter that went out of bounds at the Green Bay 1...At Tennessee (Nov. 2): Returned to the nickel CB spot with Harris coming back from injury... At Minnesota (Nov. 9): Intercepted QB Gus Frerotte's pass over the middle intended for WR Bernard Berrian with just under 30 seconds remaining in the first half and returned the pick 19 yards to the Minnesota 40, which helped set up Mason Crosby's 47-yard FG as time expired in the half to narrow the Vikings' lead to 14-10... Vs. Chicago (Nov. 16): Played extensively as the nickel back in a secondary that allowed just four receptions by Bears WRs. Also matched season high with two stops on special teams... Vs. Carolina (Nov. 30): Started at LCB with Woodson shifting to SS because of injuries. Made four tackles and forced a fumble by WR Muhsin Muhammad on a 44-yard reception on the first play of the game that Woodson recovered at the Green Bay 19... Vs. Houston (Dec. 7): Started at LCB and posted six tackles, intercepting QB Matt Schaub's pass intended for WR André Davis in the second guarter and recovering TE Owen Daniels' fumble at the Green Bay 3 earlier in the period. Also recorded three passes defensed.

2007: Former practice-squad player earned a surprise roster spot with a solid preseason...Played in all 16 contests, plus both playoff games, with one start, rotating as a nickel and dime back and posting 11 tackles (10 solo) with one INT

among four passes defensed...Also had a team-leading 30 kickoff returns for 684 yards (22.8 avg.), plus six punt returns for 118 yards (19.7 avg.) and a TD, and seven special teams tackles...Vs. Chicago (Oct. 7): Had a career-high six kickoff returns for 173 yards (28.8 avg.); five of six returns went for 20 yards or more, including a career-long 65-yarder in the third quarter that set up a FG...Vs. Minnesota (Nov. 11): Made his first two career special teams tackles... Vs. Carolina (Nov. 18): Named NFC Special Teams Player of the Week when he scored his first career TD on a first-quarter punt return. K John Kasay punted out of field-goal formation; Williams fielded the punt off the bounce and returned it 94 yards down the right sideline for a score and a 7-0 Green Bay lead... At Detroit (Nov. 22): Played extensively as an extra DB when Woodson left the game in the second quarter with a toe injury; broke up two passes, both on third down to Johnson to force punts, and made two solo tackles, the first of his career. Also had two special teams tackles, one in the second quarter. chasing down KR Aveion Cason from behind and making a TD-saving tackle; the Lions kicked a FG on the ensuing drive... Vs. Detroit (Dec. 30): Made his first career start with the team opening in nickel; made five tackles (four solo) and his first career INT, catching a QB Jon Kitna pass tipped by DE Cullen Jenkins and returning it 22 yards... Vs. N.Y. Giants (NFC Championship, Jan. 20): Broke up a third-and-12 pass in second quarter intended for WR David Tyree, forcing a FG attempt. In the third quarter, ran a kickoff back 49 yards to the Giants' 39-yard line; the drive ended with a TE Donald Lee TD catch.

2006: Spent training camp with the Houston Texans before his release on Sept. 3...Signed to the Green Bay practice squad on Nov. 29, where he spent the final five weeks of the season...2006 Draft: Signed by Houston as a non-drafted free agent on May 8.

COLLEGE: Three-year letterman played in 23 games at Louisiana Tech...Initially enrolled as a non-athlete in pursuit of a degree in electrical engineering, but attended a football game during his first semester on campus and was motivated to try out as a walk-on the following spring...Finished his career with 91 tackles (51 solo), five stops for loss, one forced fumble and seven INTs among 32 passes defensed...Earned two degrees, one in sociology and the other in computer information systems...Senior season (2005): Started all 11 games at CB.

earning first-team All-WAC and all-state honors from the Louisiana Sports Writers Association...Led the nation with 19 passes defensed, including three INTs...Also tallied 43 tackles (29 solo), three stops for loss and a forced fumble...Recorded two INTs vs. New Mexico State (Oct. 1)...Junior season (2004): Played in all 12 games, including seven starts...Recorded collegiate highs in tackles (45) and INTs (4)...Led the Bulldogs with 13 passes defensed...Fourth-quarter INT sealed a victory vs. No. 17-ranked Fresno State (Oct. 2)...Set a collegiate high with nine tackles at Rice (Nov. 29)...Sophomore season (2003): Saw action in 11 games at DB and on the special teams units...Finished with three tackles (two solo)...Freshman season (2002): Participated as a member of the scout team.

PERSONAL: Given name Tramon Vernell Williams... Name is pronounced Trah-MAHN...Born in Houma, La. ... Married Shantrell Moore in June 2009...The couple has a 2-year old son, Tramon Jr., and a 1-year-old daughter, Trinity...High school: Four-year letterman at Assumption High School in Napoleonville, La. ... Helped Assumption to four straight district titles...First-team all-district and all-region honoree in 2001; also selected to second-team all-state... Was a teammate of free agent RB Brandon Jacobs ... A fouryear letterwinner in basketball, he won another district title on the hardwood...In his only year of track, finished second in the state in the long jump, second in the triple jump and third in the high jump... Community involvement: Started a foundation, "38 Reasons"... Has participated in the Edgar Bennett Celebrity Bowl-A-Thon and the Al Harris Stars and Strikes Celebrity Bowling Event...Also has played for the "Green Machine" basketball team and rung bells for The Salvation Army's Red Kettle campaign during the holidays... Hobbies/interests: Has a clothing line, "38 Reasons," with items available at his website, www.38reasons.com...Enjoys fishing, playing basketball and PlayStation 3, touting "Fight Night" as his favorite game...Held part-time jobs stocking shelves in a supermarket, shoveling coal and cleaning coal machinery, cleaning tractors, and working on his uncle's farm...Also worked for a construction company that built a building on the Louisiana State University campus...In March 2010, was part of a group of former and current Packers who took a trip with fans to Montego Bay, Jamaica, an Apple Vacations/Green Bay Packers collaboration...Residence: Napoleonville, La.

THE COMPENSATORY SYSTEM

The Packers were awarded one compensatory draft selection from the league in 2013, a fifth-round choice. Since the first compensatories were awarded in 1994, only Baltimore (37) has received more than the Packers (31).

Under terms of the NFL Collective Bargaining Agreement, a team losing more or better compensatory free agents than it acquires in a year is eliqible to receive compensatory draft picks.

The number of picks a team receives equals the net loss of compensatory free agents up to a maximum of four. The 32 compensatory choices announced every March supplement the original choices in the seven rounds of the NFL Draft.

Compensatory free agents are determined by a formula based on salary, playing time and postseason honors. The formula was developed by the NFL Management Council. Not every free agent lost or signed by a club is covered by this formula.

Teams are no longer allowed to trade compensatories, although they were during the early years of the system. Because of that clause, the Packers acquired two compensatory choices in 1994 from San Francisco. In other words, Green Bay has actually drafted 33 compensatory players, but the league only has awarded the team 31.

MOST COMPENSATORY PICKS AWARDED, ALL-TIME (1994-2013) — 619 SELECTIONS

37	Baltimore	20	Cincinnati
31	Green Bay		Indianapoli
30	Dallas		Seattle
	Philadelphia	19	Jacksonville
	Tennessee	18	San Diego
27	St. Louis		Tampa Bay
26	Buffalo	17	Chicago
	New England		Detroit
	Pittsburgh		Miami
22	N.Y. Giants		Minnesota
	San Francisco		Oakland

TRAMON WILLIAMS' PRO STATISTICS

	—Tackles—								Interceptions				Fumbles		
Year	Team GP	GS	Tot	Solo	<u>Asst</u>	Sk	Yds	No	Yds	Lg	TD	PD	FF	FR	Yds
2006	Green Bay		F	ractice	e Squa	ıd									
2007	Green Bay16	1	11	10	1	0	0	1	22	22	0	4	0	0	0
2008	Green Bay16	9	52	45	7	0	0	5	78	39	0	14	2	1	0
2009	Green Bay16	10	42	29	13	1	8	4	94	67	0	22	0	0	0
2010	Green Bay16	16	64	55	9	1	5	6	87	64	0	23	1	2	0
2011	Green Bay15	15	65	51	14	0	0	4	92	43t	1	24	0	1	0
2012	Green Bay16	16	61	51	10	0	0	2	38	38	0	24	0	0	0
NFL to	otals (six years)95	67	294	240	54	2	13	22	411	67	1	111	3	4	0

		KICKO	FF RET	URNS	;	PUNT RETURNS					
Year	<u>Team</u> <u>No</u>	Yds	Avg	Lg	TD	No	FC	Yds	Avg	Lg	TD
2007	Green Bay	684	22.8	65	0	6	0	118	19.7	94t	1
2008	Green Bay 0	0	0.0	0	0	0	0	0	0.0	0	0
2009	Green Bay	26	13.0	24	0	13	5	135	10.4	45	0
2010	Green Bay 0	0	0.0	0	0	41	19	326	8.0	52	0
2011	Green Bay0	0	0.0	0	0	0	0	0	0.0	0	0
2012	Green Bay 0	0	0.0	0	0	0	0	0	0.0	0	0
NFL t	otals (six vears) 32	710	22.2	65	0	60	24	579	9.7	94t	1

PLAYOFFS			—Tackles—						Interceptions				Fumbles		
Year	Team GP	GS	Tot	Solo	Asst	Sk	Yds	No	Yds	Lg	TD	PD	FF	FR	Yds
2007	Green Bay2	0	6	6	0	0	0	0	0	0	0	2	0	0	0
2009	Green Bay1	1	6	5	1	0	0	0	0	0	0	0	0	0	0
2010	Green Bay4	4	13	7	6	0	0	3	79	70t	1	8	0	0	0
2011	Green Bay1	1	6	4	2	0	0	0	0	0	0	0	0	0	0
2012	Green Bay2	2	16	13	3	0	0	0	0	0	0	4	0	0	0
Posts	eason 10	8	47	35	12	0	0	3	79	70t	1	14	0	0	0

		KICKO	FF RET	URNS	6		Р	UNT F	RETUR	NS		
Year	Team No	Yds	Avg	Lg	TD	No	FC	Yds	Avg	Lg	TD	
2007	Green Bay 6	160	26.7	49	0	3	1	3	1.0	2	0	
2009	Green Bay	29	29.0	29	0	0	0	0	0.0	0	0	
2010	Green Bay 0	0	0.0	0	0	6	2	31	5.2	11	0	
2011	Green Bay	0	0.0	0	0	0	0	0	0.0	0	0	
2012	Green Bay	0	0.0	0	0	0	0	0	0.0	0	0	
Posts	eason 7	189	27.0	49	0	9	3	34	3.8	11	0	Ξ

Additional statistics: Career interceptions — Jay Cutler (3), Josh Freeman (2), Brett Favre, Joe Flacco, Gus Frerotte, Charlie Frye, Brian Griese, Chad Henne, Jon Kitna, Eli Manning, Donovan McNabb, Philip Rivers, Matt Ryan, Brian St. Pierre, Christian Ponder, Mark Sanchez, Matt Schaub, Matthew Stafford, Drew Stanton. Career sacks — Jay Cutler (2). Special teams tackles — 7 in 2007, 1 in '07 playoffs, 5 in 2008, 11 in 2009, 1 in '09 playoffs, 5 in 2010; NFL total: 28.

NFL debut: vs. Philadelphia, 9/9/07 First NFL start: vs. Detroit, 12/30/07

First interception: vs. Detroit, 12/30/07 (J.Kitna) First sack: at Chicago, 12/13/09 (J.Cutler)

Touchdowns (2 reg. season, 1 playoffs): vs. Carolina, 11/18/07, 94-yard punt return; at Atlanta in '10 playoffs, 1/15/11, 70-yard INT return (M.Ryan); at San Diego, 11/6/11, 43-yard INT return (P.Rivers).

CAREER TRANSACTIONS

- ■2006 Signed by Houston Texans as non-drafted free agent, May 8...Waived by Texans, Sept. 3...Signed by Green Bay Packers to practice squad, Nov. 29.
- 2007 Re-signed by Packers as reserve/future free agent,
- 2009 Re-signed by Packers as exclusive-rights free agent, May 28.
- 2010 Re-signed by Packers as restricted free agent, June 17...Signed contract extension, Nov. 30.

WILLIAMS' SINGLE-GAME CAREER HIGHS

	O: !: !==:: : :: O: : O
<u> Fackles</u>	
Total	

vs. TB (11/20/11) and vs. Chi. (9/13/12)

Passes defensed......5, at Ind. (10/7/12)

Kickoff Returns

 Returns
 .6, vs. Chi. (10/7/07)

 Yards
 .173, vs. Chi. (10/7/07)

 Long.
 .65, vs. Chi. (10/7/07)

Punt Returns

unit neturns	
Returns	5, three times
	(last: vs. Chi., 1/2/11)
Yards	94, vs. Car. (11/18/07)
Long	94t, vs. Car. (11/18/07)

Also posted two interceptions in '10 playoffs at Atlanta, 1/15/11

T. WILLIAMS

TRAMON WILLIAMS GAME-BY-GAME

	7.				

Date	Opp (GΡ	GS	Tot	So	As	Sk	Yd	Int	Yd	Lg	TD	PD	FF	FR
09/09		1	0	0	0	0	0	0	0	0	Ō	0	0	0	0
09/16 at	NYG-W	1	0	0	0	0	0	0	0	0	0	0	0	0	0
09/23	SD-W	1	0	0	0	0	0	0	0	0	0	0	0	0	0
09/30 at	Min-W	1	0	0	0	0	0	0	0	0	0	0	0	0	0
10/07	Chi-L	1	0	0	0	0	0	0	0	0	0	0	0	0	0
10/14	Was-W	1	0	0	0	0	0	0	0	0	0	0	0	0	0
10/29 at	Den-W	1	0	0	0	0	0	0	0	0	0	0	0	0	0
11/04 at	KC-W	1	0	0	0	0	0	0	0	0	0	0	0	0	0
11/11	Min-W	1	0	0	0	0	0	0	0	0	0	0	0	0	0
11/18	Car-W	1	0	0	0	0	0	0	0	0	0	0	0	0	0
11/22 at	Det-W	1	0	2	2	0	0	0	0	0	0	0	2	0	0
11/29 at	Dal-L	1	0	0	0	0	0	0	0	0	0	0	0	0	0
12/09	0ak-W	1	0	1	1	0	0	0	0	0	0	0	0	0	0
12/16 at	StL-W	1	0	3	3	0	0	0	0	0	0	0	0	0	0
12/23 at	Chi-L	1	0	0	0	0	0	0	0	0	0	0	0	0	0
12/30	Det-W	1	1	5	4	1	0	0	1	22	22	0	2	0	0
'07 TO	TALS 1	16	1	11	10	1	0	0	1	22	22	0	4	0	0
01/12	Sea-W	1	0	4	4	0	0	0	0	0	0	0	1	0	0
01/20	NYG-L	1	0	2	2	0	0	0	0	0	0	0	1	0	0
PLAYO	FFS	2	0	6	6	0	0	0	0	0	0	0	2	0	0
			1	NFC	Di:	visio	onal	Pla	yof	f; ²N	FC	Ch	amį	oion	ship

2008, GREEN BAY

2000	, 0.	-			_	_									
Date	Opp (GΡ	GS	Tot	So	As	Sk	Yd	<u>Int</u>	Yd	Lg	TD	PD	FF	FR
09/08	Min-W	1	0	2	2	0	0	0	0	0	0	0	0	0	0
09/14 at	Det-W	1	1	3	3	0	0	0	0	0	0	0	0	0	0
09/21	Dal-L	1	0	1	1	0	0	0	0	0	0	0	1	0	0
09/28 at	TB-L	1	1	2	2	0	0	0	1	39	39	0	2	0	0
10/05	Atl-L	1	1	10	7	3	0	0	1	0	0	0	1	0	0
10/12 at	Sea-W	1	1	2	2	0	0	0	1	15	15	0	1	0	0
10/19	Ind-W	1	1	6	6	0	0	0	0	0	0	0	1	1	0
11/02 at	Ten-L	1	0	3	3	0	0	0	0	0	0	0	0	0	0
11/09 at	Min-L	1	0	0	0	0	0	0	1	19	19	0	1	0	0
11/16	Chi-W	1	0	4	3	1	0	0	0	0	0	0	2	0	0
11/24 at	NO-L	1	0	0	0	0	0	0	0	0	0	0	0	0	0
11/30	Car-L	1	1	4	4	0	0	0	0	0	0	0	0	1	0
12/07	Hou-L	1	1	6	4	2	0	0	1	5	5	0	3	0	1
12/14 at	Jax-L	1	1	5	4	1	0	0	0	0	0	0	1	0	0
12/22 at	Chi-L	1	1	1	1	0	0	0	0	0	0	0	0	0	0
12/28	Det-W	1	0	3	3	0	0	0	0	0	0	0	1	0	0
708 TOT	ALS 1	16	9	52	45	7	0	0	5	78	39	0	14	2	1

2009, GREEN BAY

Date	Opp	GP	GS	Tot	So	As	Sk	Yd	<u>Int</u>	Υd	Lg	TD	PD	FF	FR
09/13	Chi-W	1	0	1	1	0	0	0	1	67	67	0	3	0	0
09/20	Cin-L	1	0	1	0	1	0	0	0	0	0	0	1	0	0
09/27 at	StL-W	/ 1	0	1	1	0	0	0	0	0	0	0	1	0	0
10/05 at	Min-L	1	1	3	3	0	0	0	0	0	0	0	0	0	0
10/18	Det-W	/ 1	0	2	1	1	0	0	0	0	0	0	1	0	0
10/25 at	Cle-W	1	0	0	0	0	0	0	0	0	0	0	0	0	0
11/01	Min-L	1	1	6	5	1	0	0	0	0	0	0	2	0	0
11/08 at	TB-L	1	1	0	0	0	0	0	0	0	0	0	2	0	0
11/15	Dal-W	1	1	4	2	2	0	0	0	0	0	0	0	0	0
11/22	SF-W	- 1	0	1	1	0	0	0	0	0	0	0	2	0	0
11/26 at	Det-W	/ 1	1	4	3	1	0	0	1	6	6	0	1	0	0
12/07	Bal-W	1	1	3	1	2	0	0	1	0	0	0	4	0	0
12/13 at	Chi-W	1	1	4	4	0	1	8	0	0	0	0	1	0	0
12/20 at	Pit-L	1	1	4	2	2	0	0	0	0	0	0	1	0	0
12/27	Sea-W	/ 1	1	4	2	2	0	0	0	0	0	0	1	0	0
01/03 at	Ari-W	1	1	4	3	1	0	0	1	21	21	0	2	0	0
'09 TOT	ALS	16	10	42	29	13	1	8	4	94	67	0	22	0	0
01/10 at	Ari-L1	1	1	6	5	1	0	0	0	0	0	0	0	0	0
									1/	VFC	: Wi	ld (Carc	l PI	ayoff

2010, GREEN BAY

Date	Opp	GP	GS	Tot	So	As	Sk	Yd	Int	Υd	Lq	TD	PD	FE	FR
09/12 at	Phi-W	1	1	3	2	1	0	0	0	0	Õ	0	3	0	1
09/19	Buf-W	1	1	4	4	0	0	0	0	0	0	0	0	0	0
09/27 at	Chi-L	1	1	7	7	0	1	5	0	0	0	0	0	0	0
10/03	Det-W	1	1	2	2	0	0	0	0	0	0	0	3	0	0
10/10 at	Was-L	. 1	1	2	1	1	0	0	1	64	64	0	1	0	0
10/17	Mia-L	1	1	7	7	0	0	0	1	0	0	0	1	0	0
10/24	Min-W	1	1	4	3	1	0	0	0	0	0	0	1	0	0
10/31 at	NYJ-W	/ 1	1	5	5	0	0	0	1	0	0	0	2	1	1
11/07	Dal-W	1	1	6	6	0	0	0	0	0	0	0	2	0	0
11/21 at	Min-W	1	1	3	2	1	0	0	1	14	14	0	2	0	0
11/28 at	Atl-L	1	1	9	7	2	0	0	0	0	0	0	1	0	0
12/05	SF-W	1	1	2	2	0	0	0	0	0	0	0	1	0	0
12/12 at	Det-L	1	1	2	2	0	0	0	1	0	0	0	2	0	0
12/19 at	NE-L	1	1	1	1	0	0	0	0	0	0	0	0	0	0
12/26	NYG-V	V 1	1	2	1	1	0	0	1	9	0	0	2	0	0
01/02	Chi-W	1	1	5	3	2	0	0	0	0	0	0	2	0	0
'10 TOT	ALS		16	64	55	9	1	5	6	87	64	0	23	1	2
01/09 at	Phi-W	1	1	3	2	1	0	0	1	9	9	0	3	0	0
01/15 at	Atl-W2	1	1	4	2	2	0	0	2	70	70t	1	2	0	0
01/23 at	Chi-W ³	1	1	0	0	0	0	0	0	0	0	0	0	0	0
02/06	Pit-W⁴	1	1	6	3	3	0	0	0	0	0	0	3	0	0
PLAYOF	FS	4	4	13	7	6	0	0	3	79	70t	1	8	0	0
		- 1	NE	· W	ild (2000	I DI	wof	F- 2A	IEC	Dis	icio	nal	DIa	woff.

NFC Wild Card Playoff; NFC Divisional Playoff; NFC Championship; Super Bowl XLV, North Texas

2011, GREEN BAY

201	٠, ٥					_									
Date	Opp		GS							Υd	Lg	TD	PD	FF	FR
09/08	NO-V	V 1	1	4	3	1	0	0	0	0	0	0	1	0	1
09/18 a	ıt Car-\	Ν				(i	nact	ive -	— s	hou	ılde	r)			
09/25 a	t Chi-\	N 1	1	1	1	0	0	0	0	0	0	0	2	0	0
10/02	Den-	W 1	1	5	5	0	0	0	0	0	0	0	0	0	0
10/09 a	t AtI-V	V 1	1	4	4	0	0	0	0	0	0	0	2	0	0
10/16	StL-\	N 1	1	7	5	2	0	0	0	0	0	0	2	0	0
10/23 a	t Min-	W 1	1	2	2	0	0	0	0	0	0	0	2	0	0
11/06 a	t SD-V	V 1	1	2	1	1	0	0	1	43	43t	1	2	0	0
11/14	Min-	W 1	1	3	0	3	0	0	1	21	21	0	1	0	0
11/20	TB-V	V 1	1	9	9	0	0	0	2	28	28	0	2	0	0
11/24 a	t Det-\	N 1	1	2	1	1	0	0	0	0	0	0	3	0	0
12/04 a	t NYG	-W 1	1	6	5	1	0	0	0	0	0	0	1	0	0
12/11	0ak-	W 1	1	5	4	1	0	0	0	0	0	0	1	0	0
12/18 a	t KC-L	. 1	1	3	3	0	0	0	0	0	0	0	2	0	0
12/25	Chi-\	N 1	1	3	1	2	0	0	0	0	0	0	1	0	0
01/01	Det-\	N 1	1	9	7	2	0	0	0	0	0	0	2	0	0
'11 TO	TALS	15	15	65	51	14	0	0	4	92	43t	1	24	0	1
01/15	NYG	L: 1	1	6	4	2	0	0	0	0	0	0	0	0	0
									1	VFC	Di	visi	ona	l Pl	ayoff

2012, GREEN BAY

Date	0	CD.	00	T-+	-	As	CI.	٧a	Int	٧a	١	TD	DD.	FF	ED
	Opp SF-L	<u>ur</u>	<u>uə</u>	4	4	0	0	0	0	0	<u>-9</u>		0	0	0
09/09		!	!			•	•	•	•	•	•	0	•	•	-
09/13	Chi-W	1	1	4	4	0	0	0	2	38		0	2	0	0
09/24 at	Sea-L	1	1	2	1	1	0	0	0	0	0	0	0	0	0
09/30	NO-W	1	1	9	7	2	0	0	0	0	0	0	3	0	0
10/07 at	Ind-L	1	1	6	6	0	0	0	0	0	0	0	5	0	0
10/14 at	Hou-W	/ 1	1	6	6	0	0	0	0	0	0	0	3	0	0
10/21 at	StL-W	1	1	4	3	1	0	0	0	0	0	0	0	0	0
10/28	Jax-W	1	1	5	4	1	0	0	0	0	0	0	2	0	0
11/04	Ari-W	1	1	2	2	0	0	0	0	0	0	0	0	0	0
11/18 at	Det-W	1	1	1	1	0	0	0	0	0	0	0	0	0	0
11/25 at	NYG-L	. 1	1	2	1	1	0	0	0	0	0	0	1	0	0
12/02	Min-W	1	1	4	3	1	0	0	0	0	0	0	1	0	0
12/09	Det-W	1	1	1	1	0	0	0	0	0	0	0	3	0	0
12/16 at	Chi-W	1	1	2	2	0	0	0	0	0	0	0	0	0	0
12/23	Ten-W	1	1	2	2	0	0	0	0	0	0	0	3	0	0
12/30 at	Min-L	1	1	7	4	3	0	0	0	0	0	0	1	0	0
'12 TOT	ALS	16	16	61	51	10	0	0	2	38	38	0	24	0	0
01/05	Min-W	١1	1	7	4	3	0	0	0	0	0	0	3	0	0
01/12 at	SF-L ²	1	1	9	9	0	0	0	0	0	0	0	1	0	0
PLAYO	FFS	2	2	16	13	3	0	0	0	0	0	0	4	0	0

NFC Wild Card Playoff; NFC Divisional Playoff



WILSON

DEFENSIVE END EAST CAROLINA

Fourth NFL Season Fourth Packers Season

Ht: 6-3 Wt: 306 • Born: March 30, 1987 • NFL Games Played/Started: 42/11 • Acquired: D7-10

PRO HIGHLIGHTS:

- ➤ Dealt with injuries for the first time as a pro in 2012, missing five games to groin and knee injuries during the regular season. Was productive when available, appearing in 11 games with a career-high seven starts and setting new career bests with 37 tackles (18 solo) and 2½ sacks.
- > Played in 31 of 32 possible games in his first two professional seasons (2010-11).
- ➤ Played in all 16 games in 2011, making two starts and tallying 35 tackles (21 solo).
- ➤ Originally expected to contribute primarily on special teams as a rookie in 2010 when he was the team's sixth defensive lineman, but was thrust into more significant action after a knee injury ended the season of DE Justin Harrell in Week 1 and when veteran DEs Ryan Pickett and Cullen Jenkins both missed time with injuries of their own.
- Appeared in 15 games with two starts his rookie year, recording 21 tackles (12 solo) and a sack. Played in all four playoff contests as well, getting the starting nod in Super Bowl XLV vs. Pittsburgh as part of the defense's "Hippo" package that employed four linemen.

2012 SEASON: Emerged as a member of the starting lineup, entering the season as the RDE in the team's base defense...Sustained a groin injury in the regular-season opener and was sidelined for the Week 2 game vs. Chicago, the first game of his career he missed due to injury...Later suffered a knee injury in the first half of the Week 12 game at the N.Y. Giants that sidelined him for the next four contests...For the season, appeared in 11 games and set career highs in starts (seven), tackles (37) and sacks (21/2), also adding a pass defensed...Also started both postseason games and finished with 11 tackles (seven solo), most among the team's defensive linemen... Vs. San Francisco (Sept. 9): Started at RDE and posted four tackles (three solo) before departing with a groin injury...Vs. Chicago (Sept. 13): Was limited during the practice week and missed the first game of his career due to injury, snapping a streak of 37 straight games played... Vs. New Orleans (Sept. 30): Recorded three tackles (one solo) and his second career sack. Fought his way past G Ben Grubbs and dropped QB Drew Brees for a 7-vard loss in the fourth quarter, his first sack since Week 9 of 2010...At Houston (Oct. 14): Played an important role in the absence of the injured B.J. Raji (ankle). Started and appeared on 34 plays, helping to key a run defense that held Pro Bowl RB Arian Foster to a career-low 1.7-yard rushing average (min. 15 att.) on 17 carries for 29 yards. Made three tackles (two solo), a sack and his first career pass defensed. Saw his career-high second sack of the season come on the game's opening play when he bullrushed RG Antoine Caldwell and dropped QB Matt Schaub for a 2-yard loss...At N.Y. Giants (Nov. 25): Appeared on 14 plays, tallying two assisted tackles before he suffered a knee injury that forced him from the game...At Minnesota (Dec. 30): Returned to the lineup after being inactive for four consecutive games. Appeared on 31 plays and posted five tackles (four solo, two for loss). One of his tackles for loss came in the third quarter when he teamed with LB Clay Matthews to bring RB Adrian Peterson down for a 2-yard loss in the backfield...

AT A GLANCE ...

- A former seventh-round draft pick who has seen significant time in the rotation up front since joining the team in 2010.
 - rotation n 2010.
- Appeared in 11 games in 2012 and set career highs for starts (seven), tackles (37) and sacks (2½).
- Started Super Bowl XLV against Pittsburgh with Green Bay's defense employing a fourth lineman as part of its "Hippo" package.
- Named Conference USA Defensive Player of the Year by Sporting News each of his final two seasons at East Carolina, and was a two-time first-team all-conference selection (2008-09).
- Played in all 54 games during his time at ECU, starting 37 straight contests to close out his career.
- Became first player from East Carolina to be drafted by the Packers.
- Earned his B.A. in communications in May 2009, and was a threetime selection to the ECU Athletic Director's Honor Roll.
- Vs. Minnesota (NFC Wild Card, Jan. 5): Led the defensive line with six tackles (five solo). Five of his tackles came against the run, where he played an integral part of a unit that helped limit the explosive Peterson to just 99 yards on 22 attempts (4.5 avg.) with a long of 18.

2011: Continued to contribute as a significant rotational player in his second season, appearing in all 16 games and making two starts, posting 35 tackles (21 solo)...Capitalized on the playing time created by a knee injury to fellow secondyear DE Mike Neal in training camp, and received his two starting assignments later in the year when Pickett was sidelined with a concussion... At Atlanta (Oct. 9): Finished with four tackles (two solo, one for loss) as part of a defensive front that helped limit powerful Falcons RB Michael Turner to just 56 yards on 16 carries (3.5 avg.)...Vs. Minnesota (Nov. 14): Credited with a season-high six tackles (three solo, one for loss). Aided the defense's effort in containing Peterson, who rushed for just 51 yards on 14 carries (3.6 avg.)... Vs. Oakland (Dec. 11): Led the defensive line by appearing on 38 plays and finished with two tackles (one solo). Also drew a holding call against LT Jake Veldheer that wiped out an 11yard completion in the first quarter... At Kansas City (Dec. 18): Started his first game of the season in the absence of the injured Pickett (concussion), appearing on a season-high 52 plays and finishing with three tackles (one solo). Teamed with LB D.J. Smith to take down RB Dexter McCluster for a 1-yard loss on an end-around play in the first quarter. Also slid past T Barry Richardson to help create the pile that stacked RB Jackie Battle for no gain at the Packers' 3-yard line on a fourth-down goal-line stand in the second quarter, resulting in a turnover on downs...Vs. Chicago (Dec. 25): Started at LDE in the continued absence of Pickett and matched his season high with six tackles (five solo, one for loss).

2010: Appeared in 15 games with two starts and finished the season with 21 tackles (12 solo), six QB hits and a sack... Played in all four postseason contests with one start, recording six tackles (five solo) and a sack...lnactive (healthy scratch) for season opener at Philadelphia (Sept. 12)...**Vs. Buffalo**

(Sept. 19): Made pro debut, recording an assisted tackle and a QB hit... Vs. Miami (Oct. 17): Started the first game of his career at LDE in place of Pickett, who was inactive due to an ankle injury. Played 28 snaps and registered four tackles (two solo)... Vs. Minnesota (Oct. 24): After Jenkins sustained a calf injury in pregame warm-ups, unexpectedly became a key member of the defensive front. Participated in 40 plays and recorded career highs in tackles (nine) and solo stops (five). Drilled QB Brett Favre in the third quarter as he stepped up to throw to WR Randy Moss, and the veteran QB's pass went right into the arms of LB Desmond Bishop, who returned the pick 32 yards for a TD and a 28-17 lead that the Packers wouldn't relinquish... At N.Y. Jets (Oct. 31): Started at LDE and posted three tackles (two solo), including one for a loss and a QB hit... Vs. Dallas (Nov. 7): Posted his first career sack when he brought QB Jon Kitna down for a 1-yard loss as time expired. Finished with three tackles (two solo) and a QB hit...At Atlanta (NFC Divisional, Jan. 15): Played 20 snaps as part of a defensive-line rotation, registering four tackles (three solo), a sack, a QB pressure and two QB hits. Dropped QB Matt Ryan for an 8-yard sack on the Falcons' final possession of the game...Vs. Pittsburgh (Super Bowl **XLV, Feb. 6):** Started the game with the defense employing a fourth lineman as part of its "Hippo" package. Participated in 14 plays and registered a QB hit...**2010 NFL Draft:** Selected by Green Bay in the seventh round (No. 230 overall), the first player ever selected by the Packers out of East Carolina.

COLLEGE: Four-year starter for the Pirates who finished career with 192 tackles, including 45½ for loss, and 27 sacks...Was named Conference USA Defensive Player of the Year as a junior and senior by Sporting News...Played in all 54 games during his time at ECU, starting 37 straight contests to close out his career...Earned second-team All-C-USA honors from the league's coaches as a sophomore and was named to the conference's All-Freshman team by the media... Initially enrolled at ECU in the fall of 2005, but officially joined the program in the spring of 2006 after completing NCAA eliqibility requirements...Went on to be named to the ECU Athletic Director's Honor Roll three times... Earned his degree in communications in May 2009... Senior season (2009): Started all 14 games to close out his career with a starting streak of 37 consecutive games...Named C-USA Defensive Player of the Year by Sporting News for the second straight season... Also earned first-team all-conference honors from the league's coaches for the second straight campaign...Earned selection to the Ted Hendricks (nation's top defensive end), 40th Annual Rotary Lombardi (nation's top lineman), and Bronko Nagurski

(nation's best defensive player) award watch lists...Finished the season with 57 tackles (23 solo), including 10½ for loss, and 51/2 sacks...Added a career-high 14 QB hurries and a pass defensed...Junior season (2008): Ranked second in the conference with 10½ sacks on his way to earning first-team All-C-USA honors from the league's coaches...Also earned C-USA Defensive MVP and C-USA Player of the Year honors from Sporting News and ESPN.com, respectively...Led the conference with 181/2 tackles for loss and led team's defensive line with career-high 70 tackles (35 solo)...Posted season-high eight tackles at Tulane (Sept. 13), including three for a loss, along with a blocked FG attempt that was returned for a TD, on his way to earning C-USA Defensive Player of the Week honors...Sophomore season (2007): Earned secondteam All-C-USA honors from the league's coaches...Opened season as a reserve for the first four games, but moved into starting lineup for the remainder of the season...Ranked sixth in the conference with seven sacks...Finished with 36 tackles (17 solo), including 10½ for loss, a forced fumble and a team-leading 12 QB pressures...Turned in career-best effort in his first start of the season with nine tackles. 21/2 sacks. and a blocked FG at Houston (Sept. 29)... Freshman season (2006): Made an immediate impact as a true freshman, starting seven of 13 games...Selected to C-USA All-Freshman team by media...Posted 29 tackles (17 solo), including six for a loss, and four sacks.

PERSONAL: Given name Clifford James Wilson...Born in Belhaven, N.C. ... Single... Brother, Amos, played LB at New Mexico, where he was a teammate of former Bears LB Brian Urlacher...Cousin, LB Keith Rivers, was a first-round selection by the Cincinnati Bengals in 2008 and is now a member of the N.Y. Giants...Brother-in-law, Willie Smith, plays tackle for the Oakland Raiders... High school: Two-time Washington Daily News all-area selection at Northside High (Belhaven, N.C.)... Also earned all-conference honors in his final season, one that saw his team advance to the Eastern Championship...Played LB, CB, S, RB, T and FB during his career, and was a team captain as a senior...Lettered every year in basketball and track....Community involvement: Spoke to youth groups and youth football teams in college...Attended the annual Families of Children with Cancer holiday party in 2012... Hobbies/interests: Is a music aficionado and an accomplished piano player...Lists Peyton Manning and former Packers DE Reggie White as his favorite athletes...Lists The Fresh Prince of Bel-Air and Burn Notice as his favorite TV shows and Any Given Sunday as his favorite movie... Enjoys reading the Bible and listening to gospel music...Residence: Belhaven, N.C.

PACKERS HEAD-COACHING DEBUTS

Mike McCarthy, the 14th head coach in Green Bay history, became the first Packers coach to face the Bears in his debut since Vince Lombardi in 1959. No Green Bay coach has ever played his first official league contest outside Wisconsin.

Coach	Date	Opponent	Site	Result
Earl "Curly" Lambeau	10/23/21	Minneapolis Marines	Hagemeister Park, Green Bay	W, 7-6
Gene Ronzani	09/17/50	Detroit Lions	City Stadium, Green Bay	L, 45-7
Lisle Blackbourn	09/26/54	Pittsburgh Steelers	City Stadium, Green Bay	L, 21-20
Ray "Scooter" McLean	09/28/58	Chicago Bears	*Lambeau Field, Green Bay	L, 34-20
Vince Lombardi	09/27/59	Chicago Bears	*Lambeau Field, Green Bay	W, 9-6
Phil Bengtson	09/15/68	Philadelphia Eagles	Lambeau Field, Green Bay	W, 30-13
Dan Devine	09/19/71	New York Giants	Lambeau Field, Green Bay	L, 42-40
Bart Starr	09/21/75	Detroit Lions	County Stadium, Milwaukee	L, 30-16
Forrest Gregg	09/02/84	St. Louis Cardinals	Lambeau Field, Green Bay	W, 24-23
Lindy Infante	09/04/88	Los Angeles Rams	Lambeau Field, Green Bay	L, 34-7
Mike Holmgren	09/06/92	Minnesota Vikings	Lambeau Field, Green Bay	L, 23-20 (ot)
Ray Rhodes	09/12/99	Oakland Raiders	Lambeau Field, Green Bay	W, 28-24
Mike Sherman	09/03/00	New York Jets	Lambeau Field, Green Bay	L, 20-16
Mike McCarthy	09/10/06	Chicago Bears	Lambeau Field, Green Bay	L, 26-0

-Then known as (new) City Stadium, before facility renamed Lambeau Field in 1965

C.J. WILSON'S PRO STATISTICS

				Inter	cepti	ons		F	umb	es						
Year	Team	GP	GS	Tot	Solo	<u>Asst</u>	Sk	Yds	No	Yds	Lg	TD	PD	FF	FR	Yds
2010	Green Bay	15	2	21	12	9	1	1	0	0	0	0	0	0	0	0
2011	Green Bay	16	2	35	21	14	0	0	0	0	0	0	0	0	0	0
2012	Green Bay	11	7	37	18	19	21/2	9	0	0	0	0	1	0	0	0
NFL to	tals (three years) .	. 42	11	93	51	42	31/2	10	0	0	0	0	1	0	0	0
	NFL totals (three years) 42 11 93 51 42 3½ 10															
PLAY	OFFS			—т	ackle	s—				Inter	cepti	ons		F	umb	es
PLAY Year	OFFS Team	GP	GS		ackle Solo		Sk	<u>Yds</u>	No	Inter Yds		ons <u>TD</u>	PD		umbl <u>FR</u>	
							<u>Sk</u> 1	<u>Yds</u> 8	No				PD 0			
<u>Year</u>	Team	4	1	<u>Tot</u> 6	Solo		Sk 1 0		No 0 0				PD 0 0			
<u>Year</u> 2010	Team Green Bay	4	1	<u>Tot</u> 6	Solo 5	Asst 1	1	8	0				PD 0 0 0			Yds 0

Additional statistics: Career sacks — Drew Brees, Jon Kitna, Matt Schaub, Sam Bradford (½).

NFL debut: vs. Buffalo, 9/19/10 First NFL start: vs. Miami, 10/17/10 First NFL sack: vs. Dallas, 11/7/10 (J.Kitna)

CAREER TRANSACTIONS

■ 2010 Selected by Green Bay Packers in seventh round (230th overall) of '10 NFL Draft, April 24...Signed first contract, June 23.

WILSON'S SINGLE-GAME CAREER HIGHS

<u>Fackles</u>	
Total	lin. (10/24/10)
Solo*	
vs. Min. (10/24/10) and vs. 0	chi. (12/25/11)

* Also posted five solo tackles in '12 playoffs vs. Minnesota, 1/5/13

C.J. WILSON GAME-BY-GAME

2010, GREEN BAY

Date	Opp G	ìΡ	GS	Tot	So	As	Sk	Yd	Int	Υd	Lq	TD	PD	FE	FR
09/12 at	Phi-W					(inac	tive)						
09/19	Buf-W	1	0	1	0	1	0	0	0	0	0	0	0	0	0
09/27 at	Chi-L	1	0	0	0	0	0	0	0	0	0	0	0	0	0
10/03	Det-W	1	0	0	0	0	0	0	0	0	0	0	0	0	0
10/10 at	Was-L	1	0	0	0	0	0	0	0	0	0	0	0	0	0
10/17	Mia-L	1	1	4	2	2	0	0	0	0	0	0	0	0	0
10/24	Min-W	1	0	9	5	4	0	0	0	0	0	0	0	0	0
10/31 at	NYJ-W	1	1	3	2	1	0	0	0	0	0	0	0	0	0
11/07	Dal-W	1	0	3	2	1	1	1	0	0	0	0	0	0	0
11/21 at	Min-W	1	0	0	0	0	0	0	0	0	0	0	0	0	0
11/28 at	Atl-L	1	0	0	0	0	0	0	0	0	0	0	0	0	0
12/05	SF-W	1	0	0	0	0	0	0	0	0	0	0	0	0	0
12/12 at	Det-L	1	0	0	0	0	0	0	0	0	0	0	0	0	0
12/19 at	NE-L	1	0	1	0	1	0	0	0	0	0	0	0	0	0
12/26	NYG-W	1	0	0	0	0	0	0	0	0	0	0	0	0	0
01/02	Chi-W	1	0	0	0	0	0	0	0	0	0	0	0	0	0
10 TOT		15	2	21	12	9	1	1	0	0	0	0	0	0	0
01/09 at	Phi-W1	1	0	2	2	0	0	0	0	0	0	0	0	0	0
01/15 at		1	0	4	3	1	1	8	0	0	0	0	0	0	0
01/23 at	Chi-W3	1	0	0	0	0	0	0	0	0	0	0	0	0	0
02/06	Pit-W⁴	1	1	0	0	0	0	0	0	0	0	0	0	0	0
PLAYO	FFS	4	1	6	5	1	1	8	0	0	0	0	0	0	0

NFC Wild Card Playoff; NFC Divisional Playoff;
NFC Championship; Super Bowl XLV, North Texas

2011, GREEN BAY

Date	Opp (GΡ	GS	Tot	So	As	Sk	Yd	Int	Υd	Lg	TD	PD	FF	FR	
09/08	NO-W	1	0	0	0	0	0	0	0	0	0	0	0	0	0	
09/18 at	Car-W	1	0	1	1	0	0	0	0	0	0	0	0	0	0	
09/25 at	Chi-W	1	0	2	1	1	0	0	0	0	0	0	0	0	0	
10/02	Den-W	1	0	3	2	1	0	0	0	0	0	0	0	0	0	
10/09 at	AtI-W	1	0	4	2	2	0	0	0	0	0	0	0	0	0	
10/16	StL-W	1	0	1	0	1	0	0	0	0	0	0	0	0	0	
10/23 at	Min-W	1	0	2	1	1	0	0	0	0	0	0	0	0	0	
11/06 at	SD-W	1	0	- 1	1	0	0	0	0	0	0	0	0	0	0	

Date		Орр	GP	GS	Tot	So	As	Sk	Yd	Int	Υd	Lg	TD	PD	FF	FR	
11/14		Min-V	V 1	0	6	3	3	0	0	0	0	Õ	0	0	0	0	
11/20		TB-W	1	0	0	0	0	0	0	0	0	0	0	0	0	0	
11/24	at	Det-W	/ 1	0	3	2	1	0	0	0	0	0	0	0	0	0	
12/04	at	NYG-	W 1	0	0	0	0	0	0	0	0	0	0	0	0	0	
12/11		Oak-V	V 1	0	2	1	1	0	0	0	0	0	0	0	0	0	
12/18	at	KC-L	1	1	3	1	2	0	0	0	0	0	0	0	0	0	
12/25		Chi-W	/ 1	1	6	5	1	0	0	0	0	0	0	0	0	0	
01/01		Det-W	/ 1	0	- 1	1	0	0	0	0	0	0	0	0	0	0	
'11 T(ЭΤ	ALS	16	2	35	21	14	0	0	0	0	0	0	0	0	0	
01/15		NYG-	L ₁ 1	0	6	2	4	0	0	0	0	0	0	0	0	0	
											-	n:			DI-		

2012, GREEN BAY <u>Date</u> <u>Opp</u> <u>GP GS Tot So As Sk Yd Int Yd Lg TD PD FF FR</u>

09/09 SF-L 1	1	4	3	1	0	0	0	0	0	0	0	0	0
09/13 Chi-W			(inac	tive	_	gro	in)					
09/24 at Sea-L 1	1	4	2	2	0	0	0	Ó	0	0	0	0	0
09/30 NO-W 1	1	3	1	2	1	7	0	0	0	0	0	0	0
10/07 at Ind-L 1	1	5	2	3	0	0	0	0	0	0	0	0	0
10/14 at Hou-W 1	1	3	2	1	1	2	0	0	0	0	1	0	0
10/21 at StL-W 1	1	3	1	2	1/2	0	0	0	0	0	0	0	0
10/28 Jax-W 1	0	4	1	3	0	0	0	0	0	0	0	0	0
11/04 Ari-W 1	0	3	2	1	0	0	0	0	0	0	0	0	0
11/18 at Det-W 1	0	1	0	1	0	0	0	0	0	0	0	0	0
11/25 at NYG-L 1	1	2	0	2	0	0	0	0	0	0	0	0	0
12/02 Min-W			(inac	tive	_	kne	e)					
12/09 Det-W			(inac	tive	_	kne	e)					
12/16 at Chi-W			(inac	tive	_	kne	e)					
12/23 Ten-W			(inac	tive	_	kne	e)					
12/30 at Min-L 1	0	5	4	1	0	0	0	0	0	0	0	0	0
'12 TOTALS 11	7	37	18	19	21/2	9	0	0	0	0	1	0	0
01/05 Min-W ¹ 1	1	6	5	1	0	0	0	0	0	0	0	0	0
01/12 at SF-L2 1	1	5	2	3	0	0	0	0	0	0	0	0	0
PLAYOFFS 2	2	11	7	4	0	0	0	0	0	0	0	0	0

MORTHY



JEREL WORTHY

DEFENSIVE END - MICHIGAN STATE

Second NFL Season Second Packers Season

Ht: 6-2 Wt: 308 • Born: April 28, 1990 • NFL Games Played/Started: 14/4 • Acquired: D2a-12

PRO HIGHLIGHTS:

- ➤ Became a significant part of the defensive-line rotation early on in 2012, playing extensively in the sub-defenses and also contributing as a defensive end in the base 3-4.
- > Appeared in 14 games with four starts and made 23 tackles (11 solo), in addition to 2½ sacks and a forced fumble.
- > Suffered a significant knee injury late in the fourth quarter of the team's Week 17 contest at Minnesota that ended his rookie campaign and could delay his return until after the start of the 2013 regular season.
- ➤ Drafted by the Packers in the second round with the 51st overall pick as General Manager Ted Thompson traded the team's initial second-rounder (No. 59 overall), plus its fourth-round pick (No. 123 overall), to move up and select the talented big man.

2012 SEASON: Appeared in 14 games, starting four and posting 23 tackles (11 solo), 21/2 sacks and a forced fumble on the season...Suffered a significant knee injury in the fourth quarter of the team's Week 17 game at Minnesota that ended his season... Was not placed on injured reserve, but was relegated to the inactive list for both postseason games...Also sat out the team's Week 9 contest vs. Arizona after sustaining a concussion the week before and was sidelined by a hamstring injury in Week 16 vs. Tennessee... Vs. San Francisco (Sept. 9): Made his NFL debut in the season opener, appearing on both defense and on special teams. Contributed one assisted tackle on defense... Vs. Chicago (Sept. 13): Made his first career start at RDE in place of the injured C.J. Wilson (groin), and appeared on 37 defensive plays, making five tackles (three solo) and collecting his first career sack. Sack came on Chicago's final drive of the game when he threw QB Jay Cutler for a 4-yard loss. Also participated on special teams, where he had a hand in one of the game's most memorable plays as part of the placement protection unit. Lined up to the left side of the formation on what was a fake FG attempt late in the second guarter. At the snap, threw a block on S Craig Steltz while P Tim Masthay shoveled a pass to TE Tom Crabtree, who took it 27 yards for a TD to give Green Bay a 10-0 lead... At Houston (Oct. 14): Got the start at LDE in the absence of B.J. Raji (ankle). Led the defensive line by appearing on 55 plays and finished with five tackles (three solo), two QB hits and a sack. The sack came when he used an inside rush to beat G Antoine Caldwell into the pocket and dropped QB Matt Schaub for a 10-yard loss. Also showed up against the run where he was part of a unit that held RB Arian Foster to just 29 yards on 17 carries, a career-low 1.7-yard average (min. 15 att.)... At Chicago (Dec. 16): Started at RDE in the absence of Wilson and saw action on 32 plays. Posted three tackles (two solo), along with a half-sack and his first career forced fumble. Split a sack with fellow DE Mike Neal on the Bears' final drive of the fourth quarter, a desperation series that began at their own 3-yard line. On the play, teamed with Neal to hit Cutler for a 9-yard loss, jarring the ball loose for the forced fumble...At Minnesota (Dec. 30): Appeared on 10 defensive plays, but did not record any statistics. Suffered a knee injury on a third-down play on the Vikings' final drive of the fourth quarter and did not return.

AT A GLANCE ...

 Played extensively as a rookie in 2012, appearing in 14 games with four starts before suffering a season-ending knee injury in Week 17.



- Defensive lineman whom General Manager Ted Thompson traded up to select in the second round of the 2012 NFL Draft, the first of three times he traded up in 2012 and the fourth time in five drafts he had moved up to take a defensive player.
- A consensus All-American following his junior season at Michigan State, he earned first-team honors from The Associated Press, American Football Coaches Association, Walter Camp, Sporting News, CBSSports.com, NBCSports.com and Yahoo! Sports.
- Became the first Spartan defensive tackle to earn first-team All-America honors since Ronald Curl in 1971 and the first to be named to the AP first team since Charles "Bubba" Smith in 1966.
- Comes from an athletic family, with two uncles who played college football at Tennessee State and his mother, Stephanie, having played basketball at Central State University outside of Dayton, Ohio.

COLLEGE: Started for all three of his participating seasons...Appeared in 40 games with 38 starts and tallied 107 tackles (52 solo), including 27½ for loss, 12 sacks, six passes defensed, two fumble recoveries and two blocked field goals during his career...Spent four years on campus after redshirting in 2008 and is only 20 hours away from a degree in child development - family community services...Junior season (2011): Was named a consensus first-team All-American following the season after posting 30 tackles (19 solo), including 10½ for loss, 3½ sacks, a pass defensed and a fumble recovery. Earned the distinction from The Associated Press, American Football Coaches Association, Walter Camp, Sporting News, CBSSports.com, NBCSports.com and Yahoo! Sports... Was the first Michigan State defensive tackle to earn first-team All-American acclaim since Ronald Curl in 1971 and the first to be named to the AP first team since Charles "Bubba" Smith in 1966...Earned first-team All-Big Ten honors from both the league's coaches and media for the first time in his career, becoming the first Spartan DT to land on the first team since Travis Davis in 1989...Started all 14 games at DT and helped key a defense that ranked No. 1 in the Big Ten Conference in both total defense (277.4 ypg.) and rushing defense (100.5 ypg.)...Posted four tackles and recovered the second fumble of his career at Notre Dame (Sept. 17)... Was named the Spartan Defensive Player of the Week after a win at Iowa (Nov. 12), helping to limit the Hawkeyes to just 87 yards rushing during the game, and also blocking a field goal attempt on the final play before halftime...Finished his collegiate career by equaling his career high with five tackles (four solo), including two for loss in the team's 33-30 triple-overtime victory over the No. 18-ranked Georgia in the Outback Bowl (Jan. 2)... Sophomore season (2010): Was named to the second-team All-Sophomore squad by CollegeFootballNews.com...Was also named honorable mention All-Big Ten by both the coaches and media after starting all 13 games and finishing with 40 tackles (14 solo), eight tackles for loss, four sacks and three passes defensed...Tallied three tackles (two solo) and his first sack of the season vs. Michigan (Oct. 9)...Dropped dynamic QB De-

nard Robinson for a 9-yard loss on the sack and also blocked a FG attempt on the final play of the first half in a 34-17 defeat of the No. 18-ranked Wolverines...Tied his career high with five tackles (two solo), including one for loss at Penn State (Nov. 27). Tackle for loss was a 4-vard sack, his team-leading fourth of the season...Redshirt freshman season (2009): Assumed a starting role in his first participating season...Appeared in all 13 games with 11 starts and posted 37 tackles (19 solo), including nine for a loss, a career-best 41/2 sacks, two passes defensed and a fumble recovery, earning Freshman All-American honors from the Football Writers Association of America, Rivals.com, CollegeFootballNews.com and Sporting News...Was also named to the Big Ten All-Freshman team by ESPN.com, Rivals.com, and Sporting News, and was a midseason All-Big Ten first-team selection by Phil Steele's College Football...His tackle for loss and sack numbers ranked No. 2 on the team, as he recorded a tackle for loss in seven straight games at one point during the season... Made his collegiate debut and finished with four tackles (three solo) vs. Montana State (Sept. 5)...Recorded three tackles (two solo) and a career-high 11/2 sacks vs. Central Michigan (Sept. 12).

PERSONAL: Given name Jerel Nicholas Worthy...First name is pronounced juh-RELL...Born in Dayton, Ohio... Single...Mother, Stephanie, played basketball at Central State University outside of Dayton and his two uncles, Charles Miller and Amzie Smith, played football at Tennessee State...**High school:** A four-year varsity letterman, splitting his prep career between two schools, first appearing as a freshman and sophomore at Chaminade-Julienne High School in Dayton,

Ohio, before finishing his junior and senior seasons at Wayne High School in Huber Heights, Ohio...Was ranked as the No. 53 defensive tackle in the nation and the No. 30 overall player in the state of Ohio by Rivals.com...Was chosen to play in the 2008 Big 33 Football Classic, an all-star game featuring players from Ohio and Pennsylvania... Was named to the All-Midwest Team by both SuperPrep and PrepStar...Earned The Associated Press Division I All-Ohio and Southwest All-District first-team honors following a senior season that saw him rack up 50 tackles, 101/2 sacks, 12 QB hurries, seven passes defensed and two fumble recoveries...Registered 54 tackles and four sacks as a junior...Also lettered twice in track and once in wrestling... Community involvement: Is active with the Athletes in Action sports ministry and was also a member of a multicultural student group at Michigan State...Grew up working at his local church, helping with cleaning and labor jobs, also serving in a similar capacity while in college, working at Demmer Corporation in Lansing, a defense and aerospace development firm...Hobbies/interests: Enjoys fishing, playing video games and collecting Air Jordan sneakers...Is a close friend of Tennessee Titans LB Greg Jones and Golden State Warriors forward Draymond Green, who both also starred at Michigan State...Lists Kobe Bryant, Derek Jeter and DeMarcus Ware as his favorite athletes, Any Given Sunday as his favorite movie and Jay-Z as his favorite musical artist... Took a trip to Miami during spring break his junior year of college and named it as his favorite place to visit on vacation... Recently visited California, Las Vegas and New Orleans for the first time...Residence: Dayton, Ohio.

> WORTHY'S SINGLE-GAME CAREER HIGHS

vs. Chi. (9/13/12) and at Hou. (10/14/12)

vs. Chi. (9/13/12) and at Hou. (10/14/12)

vs. Chi. (9/13/12) and at Hou. (10/14/12)

JEREL WORTHY'S PRO STATISTICS

				—Т	ackle	s—			Inter	cepti	ions		F	umb	les
Year	<u>Team</u>	GP	GS	Tot	Solo	<u>Asst</u>	Sk Yds	No	Yds	Lg	TD	PD	FF	FR	Yds
2012	Green Bay	14	4	23	11	12	2½ 18½	0	0	0	0	0	1	0	0

Inactive for Packers' two games during 2012 playoffs

Additional statistics: Career sacks — Jay Cutler (1½), Matt Schaub.

NFL debut: vs. San Francisco, 9/9/12 First NFL start: vs. Chicago, 9/13/12

First NFL sack: vs. Chicago, 9/13/12 (J.Cutler)

CAREER TRANSACTIONS

■ 2012 Selected by Green Bay Packers as first of two choices in the second round (51st overall) of '12 NFL Draft,

April 26 (pick obtained from Philadelphia for Packers' second-round selection and Packers' fourth-round

Tackles

Total

selection)...Signed first contract, May 11.

JEREL WORTHY GAME-BY-GAME

2012, GREEN BAY

Date	Opp	GP	GS	Tot	So	As	Sk	Yd	Int	Yd	Lg	TD	PD	FF	FR
09/09	SF-L	1	0	1	0	1	0	0	0	0	0	0	0	0	0
09/13	Chi-\	N 1	1	5	3	2	1	4	0	0	0	0	0	0	0
09/24 a	t Sea-	L 1	0	1	0	1	0	0	0	0	0	0	0	0	0
09/30	NO-V	V 1	0	2	2	0	0	0	0	0	0	0	0	0	0
10/07 a	t Ind-L	. 1	0	1	1	0	0	0	0	0	0	0	0	0	0
10/14 a	t Hou-	W 1	1	5	3	2	1	10	0	0	0	0	0	0	0
10/21 a	t StL-\	N 1	0	1	0	1	0	0	0	0	0	0	0	0	0
10/28	Jax-\	N 1	0	0	0	0	0	0	0	0	0	0	0	0	0
11/04	Ari-V	V			(inad	ctive	_	100	ncu	ssic	on)			
11/18 a	t Det-\	N 1	0	0	0	0	0	0	0	0	0	0	0	0	0
11/25 a	t NYG	-L 1	0	1	0	1	0	0	0	0	0	0	0	0	0
12/02	Min-	W 1	1	1	0	1	0	0	0	0	0	0	0	0	0

Date	Opp	GP	GS	Tot	So	As	Sk	Yd	Int	Υd	Lq	TD	PD	FE	FR
12/09	Det-V	V 1	0	2	0	2	0	0	0	0	Õ	0	0	0	0
12/16 at	Chi-W	/ 1	1	3	2	1	1/2	41/2	0	0	0	0	0	1	0
12/23	Ten-V	V			(ina	ctive	-	har	nst	ring	1)			
12/30 at	Min-L	. 1	0	0	0	0	0	0	0	0	0	0	0	0	0
'12 TO	TALS	14	4	23	11	12	21/21	181/2	0	0	0	0	0	1	0
01/05	Min-V	V¹			(ina	ctive	-	kne	ee)					
01/12 at	SF-L ²				(ina	ctive	-	kne	e)					
PLAYO	FFS	-	-	-	-	-	-	-	-	-	-	-	-	-	-
		18	VEC	Wil	40	ard	Dia	off.	2NI	EC I	hiri	cin	201	Dla	roff.

PACKERS ASSISTANT	COACH	ES, BY POSITIO	V		
Defensive Coordinator		Ends/Receivers		Haskell, G	il1995-97
Hanner, Dave	.1972-79	Hutson, Don	1944-48		Nolan
Meyer, John	.1980-83	Plasman, Dick	1950-52	Baggett, C	Charlie1999
Modzelewski, Dick	.1984-87	Devore, Hugh	1953		Ray2000-04
Bullough, Hank		Hearden, Tom	1954-55, 1957		ames2005
Rhodes, Ray		Voris, Dick			Jimmy2006-10
Shurmur, Fritz		Fears, Tom		Bennett, E	dgar2011-13
Thomas, Emmitt		Schnelker, Bob		Timbe Fo	A CONTRACT OF THE PARTY OF THE
Donatell, Ed		Polonchek, John		Tight Er	<u>ias</u> /irgil
Slowik, Bob		Carpenter, Lew			dy1992-96
Bates, Jim		Coughlin, Tom			n, Mike
Sanders, Bob.		Geis, Wayne "Buddy"			nski, Jeff1999-2003
Capers, Dom	.2009-13	Lewis, Sherman			Joe2004-05
Offensive Coordinator		Gruden, Jon	1993-94		, Ben
Roach, Paul					t, Jerry2012-13
Schnelker, Bob		Backs		Tonteno	c, serry
Infante, Lindy					1944-47
Lewis, Sherman					
Rossley, Tom					
Jagodzinski, Jeff					
Philbin, Joe			Breezy"		
Clements, Tom					
NOTE: Bob Schnelker (1969-7			Offensive Backs		<u>Defensive Backs</u>
Polonchek (1972-74), Lew (Cochran, "Red"		Stuber, Abe1956
(1975-81) and Tom Coughlin				1971-74	Hecker, Norb 1959-65
were passing game coordinators			McCormick, Tom		Burns, Jerry1966-67
<u>Line</u>			Bratkowski, Zeke		Robinson, Wayne1968-69
Trafton, George			Lord, Bob		Evans, Dick1970
Kiesling, Walt			Bratkowski, Zeke		Doll, Don1971-73
Stidham, Tom			Kettela, Pete		Kinard, Billy1974
Taylor, John "Tarz"			Brunner, John		Colbert, Jim1975
Drulis, Chuck			Sefcik, George		LeBeau, Dick1976-79 Fichtner, Ross1980-83
Rymkus, Lou		1954-57	Hilton, John		Riley, Ken1984-85
Primary Offensive Line	Primary	Defensive Line	reete, willie	1907-91	Jauron, Dick1986-94
Skorich, Nick1958		n, Earl 1956	Running Backs		Valesente, Bob 1995-98
Austin, Bill1959-64		Jack1957-58	Wietecha, Ray	1969-70	Vitt, Joe1999
Wietecha, Ray 1965-68		n, Phil1959-67	Roach, Paul		Slowik, Bob 2000-03
Gregg, Forrest1969-70		Dave1965-79	Haskell, Gil		Schottenheimer, K2004, 06-08
Dotsch, Rollie1971-74		on, Jim 1980	Sydney, Harry		Baker, Joe
McLaughlin, Leon 1975-76		en, Fred 1980	Brown, Kippy		Washington, L. (CB) 2005-08
Curry, Bill1977-79		ichard "Doc" 1981-83	Croom, Sylvester		Perry, Darren (S)2009-13
McMillan, Ernie 1978-83		ewski, Dick1984-87	Roland, Johnny	2004	Whitt Jr., Joe (CB)2009-13
Wampfler, Jerry1984-87		Greg1988-93	Bennett, Edgar		
Davis, Charlie1988-91 Lovat, Tom1992-98		Larry1994-98	Fontenot, Jerry	2011	THE RESERVE OF THE PARTY OF
Beightol, Larry 1999-2005		, Mike 1999 , Jethro 2000-04	Van Pelt, Alex	2012-13	
		, Bob (DE)2005			
Philbin, Joe2006 Campen, James2007-13		obert (DT)2005-08	Quarterbacks		
Campen, James2007-13		n, Carl (DE)2006-08			
		, Mike2009-13			
	rigovac	, wince2005 15			
Linebackers	Moselev	, Dick 1988-91			1988-91
Gustafson, Burt 1971-74		te, Bob 1992-94			1992-95
Meyer, John 1975-79		11995-98			
Marshall, John 1980-82		Johnny 1999			1997-98
Kiffin, Monte 1983		02000-02			
Paterra, Herb 1984-85		Mark 2003-05			2000-02
Priefer, Chuck 1984		inston 2006-13			2003-05
Lindsey, Dale 1986-87		evin (OLB) 2009-13			2006-11
	Testing.				2012-13
Special Teams				-52-A	
Kuhlmann, Hank 1972-74		, Dick 1981-83	Cromwell, Nolan 19		Stock, Mike 2006-08
Lord, Bob 1975-76		Chuck 1984-85	Holland, Johnny		Slocum, Shawn 2009-13
Gustafson, Burt 1977-78		ohn 1986	Ortmayer, Steve		
vonAppen, Fred 1979		/illie1987	Novak, Frank 20		
Marshall, John 1980	Tippett,	Howard1988-91	Bonamego, John 20	03-05	





CAREER HIGHLIGHTS:

- ➤ Drafted by the Packers with the No. 26 overall selection in the first round. Joined QB Ernie Case (No. 6 overall, 1947) as the only UCLA players to be drafted by the Packers in the first round.
- ➤ Became the first UCLA defensive lineman to be selected in the first round since DT Manu Tuiasosopo in 1979 (No. 18 overall, Seattle).
- ➤ Appeared in 51 games with 43 starts during his Bruin career and finished with 148 tackles (90 solo), 36½ tackles for loss, 13½ sacks, five passes defensed, four forced fumbles and one fumble recovery.
- > Started all 14 games as a senior in 2012 and earned second-team All-Pacific-12 honors from the league's coaches.
- Named to the Chuck Bednarik Award watch list in 2012.
- ➤ Was second on the team and fifth in the conference with 19 tackles for loss in 2012 and led UCLA's defensive linemen with a career-high 62 tackles (45 solo).
- ➤ Ranked No. 11 in school history with his 36½ career tackles for loss and his 19 tackles for loss in '12 were tied for the seventh most in a single season.
- ➤ Earned the Kenneth S. Washington Award for Outstanding Senior of the Year on Defense and the Captain Don Brown Award for the Most Improved Player at the annual team awards banquet.
- > Was selected to play in the Senior Bowl collegiate all-star game following the 2012 season.
- > Started all 14 contests as a junior in 2011, seeing action at end and tackle, and led the team with three sacks and 6½ tackles for loss.
- > Sidelined for the entire 2010 campaign after fracturing his right foot in an August practice.
- > Started all 13 games as a sophomore in 2009 and registered 11 tackles for loss (fourth on the team) and four sacks (third on team).
- > Played in 10 games with two starts as a freshman in '08 and was named to the Pac-10 All-Freshman team by Rivals.com.
- > As a senior at Compton (Calif.) High, he registered 91 tackles, seven sacks, two fumble recoveries, nine hurries and three passes defensed.
- Earned his degree in history at UCLA.

2012: Started all 14 games and was named second-team All-Pac-12 by the league's coaches...Led the defensive line with a career-best 62 tackles (45 solo) and was second on the squad with 19 tackles for a loss (fifth in the Pac-12)... Ranked third on the team with a career-high 6½ sacks and helped UCLA rank No. 4 in the country with 46 sacks as a team...Blocked two kicks on the season (one field goal, one extra point)...Earned the Kenneth S. Washington Award for Outstanding Senior of the Year on Defense and the Captain Don Brown Award for the Most Improved Player at the annual team awards banquet...Named to the Chuck Bednarik Award watch list...Played in the Senior Bowl all-star game following

AT A GLANCE ...

- First name is pronounced DAY-tone.
- Started all 14 games as a senior in 2012 and earned second-team All-Pacific-12 recognition from the league's coaches.
- Was second on the team and fifth in the conference with 19 tackles for loss in 2012 and led UCLA's defensive linemen with a career-high 62 tackles (45 solo).
- Finished his career with 36½ tackles for loss, good for No. 11 in school history, and his 19 tackles for loss in '12 were tied for the seventh most in a single season by a Bruin.
- Earned the Kenneth S. Washington Award for Outstanding Senior of the Year on Defense and the Captain Don Brown Award for the Most Improved Player at the annual team awards banquet.
- Became the first UCLA defensive lineman to be selected in the first round since DT Manu Tuiasosopo in 1979 (No. 18 overall, Seattle).
- Joined QB Ernie Case (No. 6 overall, 1947) as the only UCLA players to be drafted by Green Bay in the first round.

the season...At Rice (Aug. 30): Posted six tackles (four solo) and matched his career high with two sacks. Also had a forced fumble... Vs. Nebraska (Sept. 8): Registered a career-best three tackles for a loss... Vs. Houston (Sept. 15): Matched his career high with three tackles for a loss and caught a 7-yard TD pass from QB Brett Hundley in the first quarter...At California (Oct. 6): Recorded five tackles (four solo) and a sack and blocked an extra point in the third quarter...At Arizona State (Oct. 25): Made a career-high nine tackles (six solo), including one stop for a loss... At Washington State (Nov. 10): Posted three tackles (two solo), including 1½ stops for a loss, and blocked a 39-yard field goal attempt in the first quarter that was recovered by CB Sheldon Price and returned 68 yards for a TD...Vs. Stanford (Nov. 24): Registered five tackles (four solo), two tackles for loss, a sack and a forced fumble...At Stanford (Pac-12 Championship Game, Nov. 30): Posted seven tackles (six solo), two tackles for loss and a sack.

2011: Started all 14 contests, seeing time at end and tackle...Led the team in sacks (three) and tackles for loss (6½)... Led the Bruins' defensive line with 41 tackles (23 solo)... Named to the Hendricks Award watch list...Vs. Washington State (Oct. 8): Registered four tackles (all solo), a sack and a pass defensed...At Arizona (Oct. 20): Recorded five tackles (two solo), including a half-tackle for loss...Vs. California (Oct. 29): Tied for the team lead with a season-high six tackles (three solo) and posted a career-best two sacks...Vs. Colorado (Nov. 19): Registered three tackles (all solo), a tackle for loss and a pass defensed...Vs. Oregon (Dec. 2): Matched his season high with six tackles (three solo), including one tackle for a loss, in the Pac-12 Championship Game.

2010: Redshirted after fracturing his right foot during an Aug. 10 practice...Was named to the Hendricks Award watch list in the preseason.

2009: Started all 13 contests and was named honorable mention Sophomore All-America by CollegeFootballNews.

com...Finished third on the team with four sacks and fourth on the squad with 11 tackles for loss...Registered 30 tackles (12 solo), three passes defensed, two forced fumbles and one fumble recovery... Vs. San Diego State (Sept. 5): Posted a career-high two passes defensed...Vs. Kansas State (Sept. 19): Registered four tackles (three solo), a sack and an additional tackle for loss... At Stanford (Oct. 2): Recorded three tackles (one solo) and a sack/forced fumble of QB Andrew Luck that Luck recovered... At Arizona (Oct. 24): Posted three tackles (two solo), including one for a loss. The tackle for loss came on the opening play of the second half when he stopped RB Greg Nwoko for a 2-yard loss, forcing a fumble on the play that Jones also recovered ... Vs. Washington (Nov. 7): Registered two tackles (both solo) and a sack...Vs. Temple (Eaglebank Bowl, Dec. 29): Recorded three tackles (one solo) and a sack in the win.

2008: Appeared in 10 contests with two starts as a true freshman...Was named to the Pac-10 All-Freshman team by Rivals.com...Registered 15 tackles (nine solo) on the season...At California (Oct. 25): Made his first career start and recorded a season-high six tackles (four solo)...Vs. Oregon State (Nov. 8): Got the start and posted four tackles (three solo).

HIGH SCHOOL: Registered 91 tackles, seven sacks, two fumble recoveries, nine QB hurries and three passes defensed as a senior at Compton (Calif.) High...Was named second-team all-state by Cal-Hi Sports and was named to the Long Beach Press Telegram's Dream Team...Was a SuperPrep All-American and was selected to PrepStar's Dream Team...Named to the Los Angeles Times' all-star team...Named the Moore League co-Defensive Player of the Year...Earned four stars from both Scout.com

and Rivals.com...Ranked the No. 2 defensive end in the state of California by scout.com...As a junior, he registered 60 tackles and four sacks...Also lettered four years in track and three years in basketball...Ran the 100-, 200- and 400-meter events.

PERSONAL: Given name Datone Wayne Jones...First name is pronounced DAY-tone...Born in Compton, Calif. ... Single...Has one brother and four sisters...Visited elementary schools and hospitals and volunteered at youth football camps during his time at UCLA...His first job came at age 14 when he worked at a Christmas tree lot...Enjoys playing video games and watching movies on Netflix...Lists his favorite athletes as Kobe Bryant and LeBron James...Names The Walking Dead and Breaking Bad as his favorite TV shows, Pay It Forward and The Program as his favorite movies and Kendrick Lamar as his favorite recording artist...Lists Miami as his favorite vacation spot...Residence: Compton, Calif.



DATONE JONES' COLLEGE STATISTICS

			—Та	s—	Sa	cks		Inte	rcept	ions		Fuml	bles	
Year	School GP	GS	Total	UT	AT	No	Yds	No	Yds	LG	TD	PD	FF	FR
2008	UCLA10	2	15	10	5	0	0	0	0	0	0	0	0	0
2009	UCLA13	13	30	12	18	4	28	0	0	0	0	3	2	1
2010	UCLA	(redshirt	ed -	foot)									
2011	UCLA14	14	41	23	18	3	7	0	0	0	0	2	0	0
2012	UCLA14	14	62	45	17	61/2	39	0	0	0	0	0	2	0
College	e totals (four years) 51	43	148	90	58	131/2	74	0	0	0	0	5	4	1

Tackles for loss: 11 in 2009, 6½ in 2011, 19 in 2012; College total: 36½. Caught a 7-yard TD pass in 2012.

ALL-TIME PACKERS COMPENSATORY SELECTIONS (33) Year Rd Player, Pos., School Overall Year Rd Player, Pos., School Overall 7e RONDELL MEALEY, RB, Louisiana State 252 LeSHON JOHNSON, RB, Northern Illinois 84 2000 1994 2001 (from San Francisco 49ers) NAJEH DAVENPORT, FB, Miami (Fla.) 135 6d PAUL DUCKWORTH, LB, Connecticut......190 2002 1994 2003 BRENNAN CURTIN, T, Notre Dame......212 (from San Francisco 49ers) 7b DeANDREW RUBIN, WR/KR, South Florida ... 253 2003 1996 TYRONE WILLIAMS, CB, Nebraska......93 2003 1996 6 MARCO RIVERA, G, Penn State......208 7b KEITH McKENZIE, LB, Ball State252 1996 7c RONNIE McADA, QB, Army240 2004 1997 6b MATT HASSELBECK, QB, Boston College 187 2006 5b TONY MOLL, T, Nevada..... 1998 3b CLETIDUS HUNT, DT, Kentucky State 94 1999 2006 DAVE TOLLEFSON, DE, Northwest Missouri St... 253 7b CLARK HARRIS, TE, Rutgers 243 1999 2008 1999 4b JOSH BIDWELL, P, Oregon133 5b MARSHALL NEWHOUSE, G/T, Texas Christian...169 2010 2011 2000 4a MIKE DANIELS, DT, Iowa......132 2012 2000 2012 7d EUGENE McCASLIN, LB, Florida.....249 2012 - The NFL actually has awarded the Packers only 31 such 2012 7b B.J. COLEMAN, QB, UT-Chattanooga242 choices, but the team obtained two from San Francisco in 1994, when compensatories could be traded. Today, compensatories cannot be traded. 2013 5b JOSH BOYD, DE, Mississippi State......167



EDDIELACY

RUNNING BACK - ALABAMA

Drafted: Second Round **Overall:** 61st (Fourth running back selected)

Ht: 5-11 Wt: 230 • Born: June 2, 1990 • High School Hometown: Geismar, La.

CAREER HIGHLIGHTS:

- > Selected by the Packers in the second round (No. 61 overall) of the 2013 NFL Draft following a productive three-year playing career at Alabama.
- ➤ Was a member of three national championship teams during his four years on campus, during which time the program posted a 49-5 record (.907).
- ➤ Followed in the footsteps of Heisman Trophy winner Mark Ingram (2009) and finalist Trent Richardson (2011) as the starter in the backfield for the Crimson Tide, opening all 14 games in 2012 and earning first-team All-Southeastern Conference honors after finishing with 204 carries for 1,322 yards (6.5 avg.) and 17 TDs.
- Finished the season in a dominating fashion, first in the SEC Championship Game against No. 3-ranked Georgia, where he earned Most Valuable Player honors after setting career highs with 20 carries and 181 yards (9.1 avg.) and scoring two TDs. Followed that performance by claiming the Offensive MVP award in what was a 42-14 BCS National Championship Game victory over Notre Dame, a game in which he carried 20 times for 140 yards (7.0 avg.) and also scored two TDs.
- ➤ His 17 rushing TDs in 2012 tied for the third most in the school's storied history and his 1,322-yard total was the sixth-highest single-season total by a member of the Tide.
- Saw a team-high 82 of his carries go for first downs or touchdowns in 2012 and boasted an impressive 31 "explosive" runs (12-plus yards) on the season.
- ➤ Ended his career with a 6.8-yard-per-carry average that ranked No. 1 in school history among players with a minimum of 300 career attempts.
- ➤ In 2012, joined freshman RB T.J. Yeldon (1,108) as the only tandem in school history to have each eclipsed the 1,000-yard rushing mark in the same season.
- Appeared in 12 games as a sophomore in 2011, serving as the primary backup to the standout Richardson. Carried 95 times for 674 yards (7.1 avg.) and seven TDs and also added 11 catches for 131 yards (11.9 avg.).
- > Saw his first collegiate action as a redshirt freshman in 2010, posting 56 carries for 406 yards and six TDs (a careerhigh 7.2-yard avg.).
- For his career, appeared in 38 games with 14 starts and amassed 355 carries for 2,405 yards (6.8 avg.) and 30 TDs. Also recorded 35 catches for 338 yards (9.7 avg.) and two TDs.
- ➤ Became the first Alabama player to be selected by Green Bay since QB Jay Barker was drafted in the fifth round in 1995. Also became the 15th player to have ever been chosen by the Packers from the school and the second highest behind S George Teague (29th overall in 1993).

2012: Enjoyed an excellent first season as a starter in the Alabama backfield after waiting his turn behind future first-round draft picks Ingram (New Orleans, 2011) and Richardson (Cleveland, 2012)...Earned first-team All-SEC honors for the repeat national champions following a season that saw him post 204 carries for 1,322 yards (6.5 avg.) and 17 touchdowns...

AT A GLANCE ...

A powerful, productive runner who elected to turn pro following his junior season in 2012 and was chosen by the Packers with the No. 61 overall pick in the second round of the 2013 NFL Draft.



- A member of national championship teams in three of his four years on campus at Alabama, he finished with the highest yards per carry average (6.8) in school history for players with at least 300 career attempts.
- Became the second Alabama RB in four years (Mark Ingram 2009) to earn Offensive Most Valuable Player honors in the BCS National Championship Game after carrying 20 times for 140 yards (7.0 avg.) and scoring two total TDs in a 42-14 defeat of Notre Dame in his final collegiate contest.
- Earned first-team All-Southeastern Conference honors following his first season as the full-time starter in 2012, opening all 14 games and finishing with 1,322 yards and 17 TDs on 204 carries (6.5 avg.) for the Crimson Tide.
- Became the highest RB drafted by Green Bay since Darrell Thompson was selected with the No. 19 overall pick in 1990.
 Was also the first Alabama player to be selected by the Packers since QB Jay Barker was chosen in the fifth round in 1995.
- Originally grew up in Gretna, La., outside of New Orleans, but saw his family displaced by Hurricane Katrina in 2005 before they eventually settled in Geismar, La., where he prepped at Dutchtown High School.

The touchdown total was the third-highest single-season output in school history and his yardage mark ranked third in the SEC and was good for sixth in program annals...Served as the front end of a dynamic RB tandem that saw him team with the freshman Yeldon (1,108) to become the first pair of players in school history to each eclipse the 1,000-yard mark in a season...His season average of 6.5 yards per carry ranked No. 1 in school history (min. 200 attempts) and he posted a team-high 82 runs that resulted in either first downs or touchdowns...Also had a career-best 31 explosive rushes, defined by the program as carries of 12 or more yards...Capped the season in impressive fashion, running for 452 yards and five TDs over the team's final three games, a stretch that included the conference and national championship games...Also added a career-best 22 catches for 189 yards (8.6 avg.) and two TDs on the season... Vs. Michigan (Sept. 1): Made his first career start in the season opener against the No. 8-ranked Wolverines at Cowboys Stadium in Arlington, Texas. Carried nine times for 35 yards (3.9 avg.) and a TD in a 41-14 victory...At Arkansas (Sept. 15): Posted 12 carries for 55 yards (4.6 avg.) and a career-high three TDs...At Missouri (Oct. 13): Was named the team's Offensive Player of the Week after posting 177 yards on 18 carries (9.8 avg.) and a career-high-tying three TDs. On the second play of the game, broke loose for his career-long 73-yard run... Vs. Auburn (Nov. 24): Again earned the team's Offensive Player of the Week honors after totaling 131 yards on 18 carries (7.3 avg.) and two TDs in just one half of action. Was rested in the second half as the Tide cruised to a 49-0 victory in the annual Iron Bowl rivalry game...Vs. Georgia (SEC Championship, Dec. 1): Continued his late-season surge by taking home the conference title game's Most Valuable Player honors after helping the Tide to a 32-28 victory with his career-high 181 rushing yards and two TDs on 20 carries (9.1 avg.). The rushing yardage total was the third-highest individual output in the history of the SEC Championship. Posted six carries of 12-plus yards and nine that resulted in first downs or touchdowns, helping vault the Tide into the BCS National Championship Game... Vs. Notre Dame (BCS National Championship, Jan. 7): Capped his collegiate career with a remarkable performance in the team's 42-14 blowout victory over the previously undefeated Fighting Irish in the national title game. Finished the game with 20 carries for 140 yards (7.0 avg.) and two total TDs (one rushing, one receiving), earning Offensive Most Valuable Player honors. The 140 rushing yards were the fourth most in the history of the BCS National Championship Game and he joined Ingram as the second Alabama RB in four seasons to earn the game's Offensive MVP award. Also posted two catches for 17 yards (8.5 avg.), including an 11-yard TD catch before halftime that extended the Tide's lead to 28-0.

2011: Served as the primary backup to the standout Richardson, who placed third in the voting for the Heisman Trophy... Appeared in 12 games and ranked second on the team with 674 yards and seven TDs on 95 carries (7.1 avg.)...Had 16 carries of 12 or more yards and 27 of his attempts went for first downs... Also added 11 catches for 131 yards (11.9 avg.)...Was named the program's Offensive Player of the Week three times... Vs. Kent State (Sept. 3): Had eight carries for 58 yards (7.3 avg.) and a TD. Also posted three catches for a career-high 76 yards (25.3 avg.), including a career-long 48-yard grab... Vs. North Texas (Sept. 17): Registered his second career 100-yard rushing game with a season-high 161 yards and two TDs on just nine carries, a staggering 17.9-yard average per attempt... At Mississippi State (Nov. 12): Earned Offensive Player of the Week honors after carrying 11 times for 96 yards (8.7 avg.) and two TDs in the Tide's 24-7 defeat of the Bulldogs... Vs. LSU (BCS National Championship, Jan. 9): Appeared in his first national title game, providing a complement to Richardson and contributing 11 carries for 43 yards (3.9 avg.) in 21-0 defeat of the Tigers, the program's second championship in three years.

2010: Saw action as a reserve RB and also on special teams in what was his first participating season...Served as the No. 3 on the RB depth chart behind the reigning Heisman Trophy winner Ingram and the sophomore Richardson, getting 56 carries for 406 yards (a career-best 7.2-yard avg.) and six TDs... Made two catches for 18 yards (9.0 avg.)...Contributed regularly on special teams as a member of the kickoff coverage unit and collected four special teams tackles during the season... Vs. San Jose State (Sept. 4): Made his collegiate debut in a 48-3 blowout victory, seeing extended action in the absence of Ingram (knee), particularly in the second half. Finished with 13 carries for a season-high 111 yards (8.5 avg.) and two TDs, including a 37-yard scoring run early in the third quarter, the first of his career... Vs. Georgia State (Nov. 18): Saw increased playing time with Richardson sidelined by a knee injury and Ingram being rested with the game well in hand at halftime. Had a season-high 13 carries for 81 yards (6.2 avg.) and a TD... Vs. Michigan State (Capital One Bowl, Jan. 1): Racked up a game-high 86 rushing yards on just five carries (17.2 avg.) and two TDs in a 49-7 blowout bowl victory over the Spartans. Capped Alabama's scoring with his season-long 62-yard TD run in the fourth quarter that extended the lead to 49-0.

2009: Redshirted.



HIGH SCHOOL: Started his prep career at Helen Cox High School in Harvey, La., but was forced to transfer following the effects of Hurricane Katrina and finished his final three years at Dutchtown High School in Geismar, La. ...Lettered all four years in football and was one of the most highly sought-after RB recruits in the nation...Was the No. 13 RB in the country according to Rivals.com and was listed as the No. 116 overall prospect on the website's Rivals250 for 2009... Was rated as an All-American by both SuperPrep and Tom Lemming's Prep Football Report...Also was named to the Mobile Press-Register's Super Southeast 120 and The Atlanta Journal-Constitution's Super Southern 100... Played in seven games as a senior in 2008, but still ran for 1,046 yards and 17 TDs...Earned all-state acclaim following his junior season in 2007 when he ran for 1,800 yards and 26 TDs...Posted 1,207 yards and 19 TDs during his sophomore season in 2006.

PERSONAL: Given name Eddie Darwin Lacy Jr. ...Born in Gretna, La. ...Single...Half-brother, Donovan Grayson, played LB at LSU...Was a high school teammate of San Francisco 49ers' 2013 first-round draft pick Eric Reid...Saw his family's home in Gretna, La., destroyed by the effects of Hurricane Katrina in 2005...The family was displaced and moved between Texas and Louisiana before finally settling in Geismar, where he finished high school...While in college, volunteered by reading to elementary school students in Tuscaloosa...Also held a part-time job at a Woods and Water outdoor store during a summer at Alabama...Enjoys playing basketball, video games, and watching cartoons, naming Family Guy as his favorite TV show...Maintains close relationships with former Alabama teammates Chance Warmack (Tennessee Titans), Dee Milliner (New York Jets), D.J. Fluker (San Diego Chargers), Courtney Upshaw (Baltimore Ravens) and Richardson (Cleveland Browns)...Names Dirk Nowitzki and Adrian Peterson as his favorite athletes, Scarface as his favorite movie and Lil Wayne as his favorite musical act...Would like to vacation to the Bahamas

Eddie Lacy's College Statistics

				RU	JSHING	G			RE	CEIVII	NG	
Year	School GF	GS	No	Yds	Avg	Lg	TD	Att	Yds	Avg	Lg	TD
2010	Alabama	2 0	56	406	7.3	62t	6	2	18	9.0	15	0
2011	Alabama	2 0	95	674	7.1	67t	7	11	131	11.9	48	0
2012	Alabama	1 14	204	1,322	6.5	73t	17	22	189	8.6	27t	2
Colleg	ge totals (three years) 3	3 14	355	2,402	6.8	73t	30	35	338	9.7	48	2



DAVID BAKHTIARI

TACKLE - COLORADO

Drafted: Fourth Round (a) **Overall:** 109th

(11th tackle selected)

Ht: 6-4 Wt: 300 • Born: September 30, 1991 • High School Hometown: San Mateo, Calif.

CAREER HIGHLIGHTS:

- ➤ Drafted by the Packers with the first of three fourth-round selections (No. 129 overall). The choice was obtained in a draft-day trade with Miami, along with a fifth-round pick (No. 146) and a seventh-round selection (No. 224), in exchange for a third-round choice (No. 93).
- > Became the first Colorado offensive lineman to be drafted by the Packers since C Joe Garten in 1991 (sixth round, No. 164 overall).
- ➤ Earned second-team All-Pacific-12 honors from the conference's coaches each of his last two years (sophomore and junior seasons) at Colorado.
- Was named to the watch lists for both the Outland Trophy and the Lombardi Award in 2012.
- > Started 11 games at left tackle as a junior in 2012 and graded out as the team's top lineman at 89.8 percent.
- > Was the co-recipient of the John Mack Award as the team's most outstanding offensive player in 2012.
- > Opened 11 games at left tackle as a sophomore in 2011 and earned second-team Sophomore All-America honors from collegefootballnews.com.
- ➤ Earned honorable mention All-Big 12 recognition from The Associated Press and honorable mention Freshman All-America honors from collegefootballnews.com in 2010, when he started 11 games at right tackle.
- ➤ Oldest brother, Eric, is a free-agent linebacker who has played with the Tennessee Titans (2009) and San Francisco 49ers (2012). Another older brother, Andrew, played defensive end at the University of San Diego.
- Majored in communication at Colorado.

2012: Started 11 games at left tackle and was named second-team All-Pac-12 by the conference's coaches...Also earned second-team all-conference recognition from Phil Steele's College Football... Was the co-recipient of the John Mack Award as the team's most outstanding offensive player...Named to the watch lists for both the Outland Trophy and the Lombardi Award...Graded out as the team's top lineman at 89.8 percent, with 655 "plus" plays out of 729 total...Finished second on the team with 41 "will-breaker" blocks...Allowed just 21/2 sacks and only one pressure on the season...Graded out at 80 percent or above in all 11 games he appeared...At Washington State (Sept. 22): Posted a season-best 92.5 percent grade as the offense racked up a season-high 531 total yards...At Oregon (Oct. 27): Sidelined due to a knee sprain...At Arizona (Nov. 10): Helped the offense register 437 total yards, including a season-high 224 yards rushing.

2011: Opened 11 games at left tackle and earned second-team All-Pac-12 recognition from the conference's coaches and *Phil Steele's College Football.*.. Was named a second-team sophomore All-American by CollegeFootballNews.com... Graded out to 84.4 percent on the season (532 plus plays out of 630 total snaps), the second highest on the CU line... Graded out to 80 percent or better in nine of his 11 games... Allowed just two sacks and three pressures on the season...

AT A GLANCE ...

- Last name is pronounced Bock-TEEare-ee.
- Earned second-team All-Pacific-12 honors from the conference's coaches each of his last two seasons (sophomore and junior seasons) at Colorado.
- Was named to the watch lists for both the Outland Trophy and the Lombardi Award in 2012.
- Started 11 games at left tackle as a junior in 2012 and graded out as the team's top lineman at 89.8 percent.
- Opened 22 games at left tackle over his final two seasons after starting at right tackle as a redshirt freshman in 2010.
- Earned All-San Mateo County and all-metro recognition as a senior at Junipero Serra High in San Mateo, Calif.
- Oldest brother, Eric, is a free-agent linebacker who has played with the Tennessee Titans (2009) and San Francisco 49ers (2012). Another older brother, Andrew, played defensive end at the University of San Diego.

At Hawaii (Sept. 3): Sustained a severe knee sprain in the season opener, which sidelined him for the next two games (vs. California, vs. Colorado State)...At Ohio State (Sept. 24): In his first game back from the knee injury, posted a season-high grade of 90.4 percent...Vs. Arizona (Nov. 12): Helped the offense rack up 500 yards of total offense, including a season-high 273 rushing yards on 45 carries (6.1 avg.).

2010: Appeared in all 12 games with 11 starts at right tackle...Was an honorable mention All-Big 12 selection by The Associated Press...Earned honorable mention Freshman All-America honors from CollegeFootballNews.com...Played the third-most snaps on offense (796), trailing only fellow offensive linemen Nate Solder and Ryan Miller...Graded out at 89.8 percent for the season (715 plus plays), second best on the line behind only Solder (94.3)...Graded out to 80 percent or better in all 12 contests and 90 percent or better in seven games...Allowed just one sack and seven pressures...Only non-start came vs. Texas Tech (Oct. 23), but he did play 24 snaps in the game...Earned second-team Academic All-Big 12 honors...Vs. Hawaii (Sept. 18): Helped the Buffaloes record 452 yards of total offense, including 252 rushing yards on 52 carries (4.8 avg.)... At Kansas (Nov. 6): Blocked for an offense that racked up 464 total yards. Recovered a fumble after a sack and advanced it 7 yards...Vs. Kansas State (Nov. 20): Posted a career-high grade of 94.7 percent (71 plus plays on 75 snaps) and helped the offense rack up 476 total yards, including 251 rushing yards on 44 carries (5.7 avg.).

2009: Redshirted

HIGH SCHOOL: Earned All-Western Catholic Athletic League, All-San Mateo County and all-metro honors as a senior at Junipero Serra High School in San Mateo, Calif. ... His senior season marked his first year as a starter in football at any level...Helped his team win the WCAL championship and advance to the state semifinals...Was honored by the Bay Area News Group as a member of the 2008 Cream of the Crop team among seniors, ranking No. 8 out of the 25 players

from northern California selected on college potential from a survey of college coaches...Also lettered in lacrosse as a sophomore and as a junior, winning the Lock Down Award as the team's top hitter.

PERSONAL: Given name David Afrasiab Assad Bakhtiari...Last name is pronounced Bock-TEEare-ee...Born in San Mateo, Calif. ...Single... Oldest brother, Eric, is a free-agent linebacker who has played with the Tennessee Titans (2009) and San Francisco 49ers (2012)...Another older brother, Andrew, played defensive end at the University of San Diego...Has visited homeless shelters and nursing homes...Enjoys playing video games, spending time outside and fishing...Lists Mike Tyson, Alex Morgan and Joe Staley as his favorite athletes, listing Staley as someone he patterns his game after...His favorite TV shows include Game of Thrones, The Walking Dead, Entourage and Lost... Enjoys listening to country, dubstep, club and rap music...Lists the Batman trilogy, Pitch Perfect and Django Unchained as his favorite movies...Considers himself to be a good tennis player...Residence: Burlingame, Calif.



DAVID BAKHTIARI'S COLLEGE GAMES PLAYED/STARTED

Year	School GP	GS
2010	Colorado	11
2011	Colorado	11
2012	Colorado	11
Colleg	e totals (three years) 34	33

PACKERS DRAFT SELECTION ORDER, ALL-TIME

Note — The selection number and rotation is based on the original draft order, pursuant to the previous season's standing of clubs. The actual selection number in any round may be affected by bonus choices, supplemental choices, compensatory choices, forfeiture of choices, passes in the selection order, and the exercise of a selection in a previous year's Supplemental Draft.

forfeiture of choices, passes in the selection order, and the exercise of a selection in a previous year's Supplemental Draft.			
	1936	1964	1993 alternated 15th-17th-16th
	1937 9th	1965 10th	1994 alternated 20th-19th-18th-
	1938	1966 alternated 13th-14th	17th-16th
	1939 9th	1967 25th	1995 alternated 22nd-21st-20th-
	1940 9th	1968	19th-18th-17th
	1941alternated 6th-7th	1969 12th	1996 alternated 27th-26th
	1942 9th	1970 alternated 16th-15th	1997 30th
	1943 8th	1971alternated 12th-11th-10th	1998
	1944 6th	1972alternated 7th-8th	1999 alternated 25th-26th
	1945	1973 alternated 21st-20th-22nd	2000* alternated 14th-13th-12th-
	1946 6th	1974	20th-19th-18th-17th
	1947alternated 5th-7th-6th	1975 alternated 9th-10th	2001 alternated 17th-16th-19th-18th
	1948 6th	1976 alternated 8th-11th-10th-9th	2002 alternated 28th-27th
	1949 Rds 1-3: 4th	1977 alternated 9th-11th-10th	2003 alternated 29th-30th
	Rds 4-25: alternated 3rd-2nd	1978 6th	2004 alternated 25th-24th-23rd-
	1950 3rd	1979 alternated 15th-16th	22nd-21st-20th
	1951 alternated 3rd-2nd-1st	1980alternated 4th-6th-5th	2005alternated 24th-26th-25th
	1952 alternated 3rd-2nd	1981alternated 6th-7th	2006 alternated 5th-4th-3rd-7th-6th
	1953 6th	1982 alternated 14th-13th-16th-15th	2007 alternated 16th, 15th, 14th
	19542nd	1983 20th	13th, 20th, 19th, 18th
	1955 4th	1984 alternated 12th-11th-16th-	2008 alternated 30th, 29th, 28th
	1956 7th	15th-14th-13th	2009
	1957 Rds 1-4: alternated 3rd-5th-4th	1985 alternated 14th-13th-15th	2010
	Rds 5-30: alternated 3rd-2nd	1986 alternated 15th-14th-17th-16th	201132nd
	1958	1987alternated 4th-3rd-5th	2012 28th
	Rds 5-30: alternated 2nd-1st	1988	2013alternated 26th, 25th
	1959	1989alternated 2nd-3rd	*Packers part of nine-way tie
	1960 5th	1990 alternated 21st-23rd-22nd	for 12th-20th
	1961 12th	1991 alternated 9th-8th-7th-12th-	
	1062 14th	11th 10th	

TRETTER



JC TRETTER

TACKLE - CORNELL

Drafted: Fourth Round (b) **Overall:** 122nd (12th tackle selected)

Ht: 6-4 Wt: 307 • Born: February 12, 1991 • High School Hometown: Akron, N.Y.

CAREER HIGHLIGHTS:

- ➤ Chosen by Green Bay with the second of three fourthround draft picks in 2013. Selected with 122nd overall pick, initially the club's lone fourth-rounder entering the weekend, though it later acquired Nos. 109 and 125 via draft-day trades.
- With his selection, he became just the eighth offensive lineman in school history to be chosen by an NFL team since the introduction of the draft, and the first player from Cornell to be chosen by the Packers since E Stan Intihar (18th round, 1956).
- A four-year letterman and two-year starter for the Big Red who grew from a 238-pound freshman tight end to a 300-pound All-American left tackle during his time on campus and appeared in 40 games during his career.
- Earned unanimous first-team All-Ivy League honors, and was a first-team All-American (Football Championship Subdivision) selection by The NFL Draft Report as a senior in 2012, after he started all 10 games at LT and blocked for an offense that racked up a conference and school-record 3,748 passing yards, the third-highest total in the nation.
- ➤ Also earned third-team All-American acclaim from both Beyond Sports College Network and The Sports Network.
- ➤ With the first-team all-conference nod, became the first Cornell OL to receive the distinction since Kevin Boothe (N.Y. Giants) in 2005.
- ➤ Blocked for QB Jeff Matthews as he posted his second consecutive 3,000-yard passing season in 2012, throwing for 3,196 yards, the fourth-highest single-season total in the history of the lvy League.
- ➤ Was credited by the coaching staff as having 120 knockdowns and 13 touchdown-resulting blocks, while also not having been responsible for a single sack during the season.
- As a junior in 2011, enjoyed an excellent first season as a member of the offensive line, earning second-team All-luy League honors after starting all 10 games at LT and protecting Matthews' blindside to the tune of a conference- and school-record 3,412 passing yards in addition to 25 TDs.
- That season, was credited by the coaching staff as having executed 10 TD-resulting blocks and 94 knockdowns, while allowing just one sack for an offense that ranked fourth in the nation in passing (341.5 ypg).
- > Spent the 2009 and 2010 seasons as a reserve TE and special teams contributor, highlighted by his career-best four catches for 62 yards (15.5 avg.) and a TD as a sophomore in 2010.
- Earned a degree in industrial labor relations.

2012: The lead protector for a prolific passing attack that led the conference and ranked third in the nation with a school-record 3,748 passing yards on the season...The unit produced eight 300-yard passing games and averaged 430.6 total yards and 26.5 points per contest...Was credited by the coaching staff as having recorded 13 touchdown-resulting blocks and 120 knockdowns while also not being charged with a sack during the season...Blocked for Matthews as he completed 251 of 405 passes for 3,196 yards and 18 TDs with 11 INTs in just nine games...Matthews' individual passing-yardage total was

AT A GLANCE ...

- Fourth-round draft choice that grew from a high school quarterback, running back and slot receiver into an All-American left tackle as a collegian, starting 20 consecutive games up front over his final two seasons at Cornell.
- w ng ri-20 aal
- Initially joined the program as a tight end, catching five passes for 80 yards (16.0 avg.) and a TD during his first two seasons before undertaking the transition to tackle as he continued to develop physically.
- Earned first-team Football Championship Subdivision All-American honors from The NFL Draft Report following his senior season in 2012, becoming just the third Cornell offensive lineman to earn the distinction since 1940.
- Followed a strong family lineage of college football players from the Northeast, including his father, Joe, who played TE at Hobart College in New York (1980-83), and a trio of uncles who were lettermen at Hobart, Cornell and the University of Rochester.
- Was also a decorated high school basketball player who graduated as the all-time leading scorer and rebounder in Akron Central HS history and was named the Western New York Player of the Year following his senior season.

the second highest in school history and the fourth-highest single-season mark in the history of the Ivy League...Earned unanimous first-team All-Ivy League honors following the season, becoming the first Big Red offensive lineman since Boothe in 2005 to earn the acclaim... Was also named a firstteam FCS All-American by The NFL Draft Report, becoming just the third OL in school history to be named to a first team by any publication...Picked up third-team All-American honors from both the Beyond Sports College Network and The Sports Network...At Fordham (Sept. 14): Blocked for an offense that saw Matthews complete 48 of 56 attempts for 489 yards and three TDs with no INTs in a season-opening loss... Vs. Monmouth (Oct. 13): With Matthews sidelined due to a neck injury, helped block for backup QB Chris Amrhein, who came off the bench to deliver a tremendous performance in a 41-38 victory. Amrhein completed 33 of 56 attempts for 523 yards and a TD in his first career start. The yardage mark was the third most in school history and the fourth highest in the history of the Ivy League... Vs. Princeton (Oct. 27): Part of an offensive line that allowed Matthews time to complete 35 of 51 attempts for 525 yards and four TDs with no INTs in a 37-35 victory over the Tigers. Matthews' yardage total was the second highest in school history and the third most in the history of the conference.

2011: Assumed starting LT duties after making the full-time switch from TE...Earned second-team All-lvy League honors after starting all 10 games for an offense that led the conference and ranked fourth in the nation in passing (341.5 ypg)... The unit also ranked 26th in the FCS in total offense (409.0 ypg) and set a school record with 3,415 passing yards on the season...Part of a protection unit that allowed Matthews time to complete 250 of 368 attempts for a school- and conference-record 3,412 yards with 25 TDs and 11 INTs...Was credited with 10 TD-resulting blocks and 94 knockdowns,

while only being charged with one of the 30 sacks the line surrendered during the season...Vs. Wagner (Oct. 1): Blocked for an efficient offensive performance during which Matthews completed 18 of 26 passes for 197 yards and three TDs, marking the first time a Cornell QB threw three TDs in a game since the 2008 season... Vs. Columbia (Nov. 12): The front end of a late-season surge that saw the team win its final two games and close out the year with a 5-5 record. Blocked for one of the most prolific offensive performances in school history as the Big Red rolled up 576 total yards and posted a schoolrecord point total in the 62-41 victory. Blocked for Matthews as he completed a remarkable 40 of 46 passes for 521 vards and five TDs with no INTs, leading a comeback that saw them outscore the Lions by a 34-7 margin after halftime...At Penn (Nov. 19): Finished the season in style as


the offense produced 627 total yards and

48 points in a victory over the Quakers. Game was highlighted by a record-setting passing performance by Matthews, who completed 35 of 45 attempts for an lvy League- and school-record 548 yards, with five TDs and an INT. Matthews had three wide receivers eclipse the 100-yard mark and during the game, became the single-season record holder for passing yards in the lvy League.

2010: Appeared in all 10 games at TE and also as a contributor on special teams...Caught a career-high four passes for 62 yards (15.5 avg.) and his only career TD...Also added four tackles on the coverage units...Had a punt return that went for 6 yards and a 14-yard kickoff return during the season... At Columbia (Nov. 13): Posted a career-high two catches for 36 yards (18.0 avg.), including his first career TD reception on a 27-yard play in the third quarter that gave Cornell a 17-3 lead (following PAT).

2009: Earned his first letter as a true freshman, appearing in all 10 games on special teams and also in spot duty on offense...Finished with one catch for 18 yards.

HIGH SCHOOL: A two-sport standout as a prep at Akron (N.Y.) Central High School, he lettered three times in football and all four years in basketball...Appeared as a QB, RB, WR, and DE at different times during his football career, being named first-team All-Section 6C North League following each of his three seasons...Also earned the Western New York Class C Defensive Player of the Year award and was named a



second-team all-state selection as a senior... Was named the team's Most Valuable Player following both his junior and senior seasons when he was also a team captain... Also excelled in basketball, graduating as Akron Central's all-time leading scorer and rebounder... Was a four-year starter and three-time All-Niagara-Orleans League first-team selection in basketball... Was named the Western New York Player of the Year as a senior after averaging 28 points and 17 rebounds per game.

PERSONAL: Given name Joseph Carl Tretter Jr. ... Nicknamed "JC"...Born in Batavia, N.Y. ...Single...Credited his father, Joe, who lettered as a TE at Hobart (N.Y.) College (1980-83), as having the biggest influence on him as an athlete... Also has three uncles who played college football, including Dave Tretter, who was a RB at Cornell (1975, 1977), Bob Tretter, who was a QB at Hobart College in New York (1979-82), and Bill Tretter, who was a DE/P at the University of Rochester and still ranks in the top 10 in every major career statistical punting category in school history...While in college, held internships during different summers at Hispanics United of Buffalo, a social nonprofit for minority and immigrant laborers, and the Human Service Coalition in Ithaca, N.Y. ... Enjoys all forms of competitive games, naming darts, backgammon and video games among his favorite leisure activities...Lists The Walking Dead as his favorite TV show, The Great Gatsby as his favorite book and Law Abiding Citizen as his favorite movie...Visited the Dominican Republic during the summer in both 2011 and 2012 and names it as his favorite vacation spot...Residence: Akron, N.Y.

JC Tretter's College Games Played/Started

Year	School GP	GS
2009	Cornell	0
2010	Cornell	0
2011	Cornell	10
2012	Cornell	10
College	totals (four years) 40	20

Caught one pass for 18 yards as a TE in 2009; Caught four passes for 62 yards (15.5 avg.) and a TD as a TE in 2010. Returned one punt for 6 yards and one kickoff for 14 yards in 2010.

FRANKLIN



JOHNATHAN FRANKLIN

RUNNING BACK - UCLA

Drafted: Fourth Round (c) **Overall:** 125th (Seventh running back selected)

Ht: 5-10 Wt: 205 • Born: October 23, 1989 • High School Hometown: Los Angeles, Calif.

CAREER HIGHLIGHTS:

- ➤ Drafted by the Packers with the last of three fourth-round selections (No. 125 overall). The choice was obtained in a draft-day trade with Denver in exchange for a fifth-round pick (No. 146) and a sixth-round selection (No. 173).
- > Became the first UCLA running back to be drafted since Maurice Jones-Drew was selected by the Jacksonville Jaguars in the second round (60th overall) of the 2006 NFL Draft.
- Finished his career at UCLA as the school's all-time leading rusher with 4,403 yards on 788 carries (7.1 avg.), surpassing RB Gaston Green's mark of 3,731 rushing yards from 1984-87.
- Registered 19 games with 100-plus rushing yards at UCLA, one shy of Green's career mark of 20.
- ➤ Posted a school-record 4,936 all-purpose yards during his career, topping Jones-Drew's mark of 4,688 yards from 2003-05
- Played in 53 games with 45 starts during his career and rushed for 4,403 yards and 31 TDs on 788 carries (5.6 avg.) and added 58 receptions for 517 yards (8.9 avg.) and three TDs.
- > Set UCLA single-season records for rushing yards (1,734 yards), all-purpose yardage (2,062 yards), and 100-yard rushing games (nine) in 2012.
- Was a Doak Walker Award finalist (nation's best RB), a Maxwell Award semifinalist (college player of the year) and earned second-team All-America recognition from The Associated Press and SportsIllustrated.com in 2012.
- > Was named first-team All-America by CBSSports.com and the Football Writers Association of America in 2012.
- ➤ With his 1,734 rushing yards as a senior and his 1,127 rushing yards as a sophomore (2010), became one of only eight players in school history to rush for more than 1,000 yards in multiple seasons.
- Led the Bruins in rushing in all four of his seasons (2009-12).
- ➤ Was an all-city selection as a senior at Dorsey High School in Los Angeles, rushing for 1,732 yards and 12 TDs on 215 carries (8.1 avg.). Also earned third-team recognition at linebacker.
- > Posted five 200-yard rushing games as a senior at Dorsey High on his way to being named the Coliseum League Player of the Year.
- Earned a degree in political science at UCLA.

2012: Played in all 14 games with 13 starts and set single-season records for rushing yards (1,734), all-purpose yardage (2,062) and 100-yard rushing games (nine)...Rushed for 1,734 yards and 13 TDs on 282 carries (6.1 avg.) and added a career-high 33 catches for 323 yards (9.8 avg.) and two TDs...Finished third in the Pacific-12 in rushing (123.9 yards per game) and fourth in all-purpose yardage (147.3 yards per game)...Was a Doak Walker Award finalist (nation's best RB), a Maxwell Award semifinalist (college player of the year) and earned second-team All-America recognition from *The Associated Press* and SportsIllustrated.com...Earned first-team All-America honors from CBSSports.com and the Football Writers Association of America...Garnered second-team All-Witers Association of America...Garnered second-team All-

AT A GLANCE ...

■ Finished his career at UCLA as the school's all-time leading rusher with 4,403 yards on 788 carries (7.1 avg.), surpassing RB Gaston Green's mark of 3,731 rushing yards from 1984-87.



- Posted a school-record 4,936 all-purpose yards during his career, topping RB Maurice Jones-Drew's mark of 4,688 yards from 2003-05
- Set UCLA single-season records for rushing yards (1,734 yards), all-purpose yardage (2,062 yards) and 100-yard rushing games (nine) in 2012.
- Was a Doak Walker Award finalist (nation's best RB), a Maxwell Award semifinalist (college player of the year) and earned second-team All-America recognition from The Associated Press and SportsIllustrated.com in 2012.
- With his 1,734 rushing yards as a senior and his 1,127 rushing yards as a sophomore, became one of only eight players in school history to rush for more than 1,000 yards in multiple seasons.
- Was an all-city selection as a senior at Dorsey High School in Los Angeles, rushing for 1,732 yards and 12 TDs on 215 carries (8.1 avg.). Also earned third-team recognition at linebacker.

Pac-12 recognition from the conference's coaches...Served as an offensive co-captain...Earned the Bruin Force Award, the UCLA Captains Award, and the N.N. Sugarman Award for Best Leadership on Offense...At Rice (Aug. 30): In the season opener, rushed for 214 yards and matched his career high with three TDs on just 15 carries (14.3 avg.). Posted a 74-yard TD run in the first guarter and a career-long 78-yard scoring run in the second quarter to become the first Bruin in school history to have two runs of 72-plus yards in a game. Was named the Pac-12 Player of the Week for the performance... Vs. Nebraska (Sept. 8): Rushed for a career-high 217 yards on 26 attempts (8.3 avg.) as he became the third player in school annals to rush for 200 yards in back-to-back games. Added a career-best 59 receiving yards on three receptions (19.7 avg.), including a 9-vard TD grab. Was named the Pac-12 Player of the Week for the second straight week, becoming the first Bruin offensive player to do so during the Pac-12/10 era... Vs. Houston (Sept. 15): Went over the 100-yard mark for the third straight game with 110 rushing yards on 25 carries (4.4 avg.). Added four catches for 58 yards (14.5 avg.), highlighted by a career-long 40-yard reception...At Arizona State (Oct. 27): Rushed for 164 yards and two scores on 26 carries (6.3 avg.)... Vs. Arizona (Nov. 3): Became the Bruins' all-time leading rusher on his third carry of the game, a 37yard TD run, surpassing Green's career mark of 3,731 yards. Finished the game with 162 yards and two TDs on 24 carries (6.8 avg.)...Vs. Southern California (Nov. 17): Posted 171 rushing yards and two TDs on 29 carries (5.9 avg.), the highest rushing total by a Bruin against Southern California since Green rushed for 224 in 1986...At Stanford (Pac-12 Championship, Nov. 30): Posted his ninth 100-yard rushing game of the season, a single-season school record, rushing for 194 yards and two TDs on 19 carries (10.2 avg.).

2011: Started all 14 games and led the team with 976 rushing yards and five TDs on 166 carries (5.9 avg.)... Fell just short of becoming the first Bruin to record back-to-back 1,000-yard seasons since DeShaun Foster in 2000-01...Earned honorable mention All-Pac-12 recognition...Caught nine passes for 74 yards (8.2 avg.) and a TD...At Houston (Sept. 3): Rushed for 128 yards and a score on 16 carries (8.0 avg.)...At Stanford (Oct. 1): Posted 96 rushing yards on 12 carries (8.0 avg.)...Vs. Washington State (Oct. 8): Registered 110 yards rushing on 12 attempts (9.2 avg.)... Vs. Colorado (Nov. 19): Posted a season-high 162 rushing yards, his third 100-yard game of the season, and a TD on 15 carries (10.8 avg.)...

2010: Appeared in all 12 contests with 10 starts and led the team in rushing yards (1,127) and rushing TDs (eight) on 214 carries (5.3 avg.)...His 1,127 yards was the highest total by a Bruin since Skip Hicks rushed for 1,282 in 1997...Earned second-team All-Pac-10 recognition from the conference's coaches... Was the offensive winner of UCLA's Henry R. "Red" Sanders Award for Most Valuable Player...Posted five 100-yard rushing games on the season... Added 10 receptions for 63 yards (6.3 avg.)... Vs. Houston (Sept. 18): Rushed for 158 yards and a career-high three TDs on 26 carries (6.1 avg.)...At Texas (Sept. 25): Posted 118 rushing yards and a TD on 19 carries (6.2 avg.)...Vs. Washington State (Oct. 2): Registered a season-high 216 rushing yards and a score on 30 carries (7.2 avg.). His 216 yards were the most by a Bruin since Jones-Drew posted 322 at Washington in 2004. It marked Franklin's third straight 100yard game as he became the first Bruin to accomplish that feat since Jones-Drew did so in '04...Vs. Oregon State (Nov. 6): Rushed for 100 yards and a TD on 23 carries (4.3 avg.)... Vs. Southern California (Dec. 4): Closed out the season with a 109-yard effort on 13 carries (8.4 avg.) and added a TD run. Became the first Bruin to rush for at least 100 yards against the Trojans since Foster in 1998.

2009: Saw action in all 13 games and started eight contests as a redshirt freshman...Led the team with 566 rushing yards and five TDs on 126 carries (4.5 avg.), the sixth-best yardage total by a Bruin freshman...Posted two 100-yard games on the season, tied for the second most ever by a UCLA freshman... Caught six passes for 57 yards (9.5 avg.)... Vs. San Diego State (Sept. 5): Made his first career start and scored on his first carry, a 12-yard run late in the first quarter. Finished the game with 43 yards on 12 carries (3.6 avg.)... At Tennessee (Sept. 12): Posted 80 yards rushing on 17 carries (4.7 avg.)... Vs. Kansas State (Sept. 19): Led the Bruins with a seasonhigh 119 rushing yards and a TD on 23 carries (5.2 avg.)... Vs. California (Oct. 17): Registered a season-high two rushing TDs and 101 yards on 11 carries (9.2 avg). Scored on a 74-yard run in the second quarter, the longest by a Bruin since Jones-Drew's 83-yard score vs. Arizona State in 2003.



2008: Redshirted...Came to UCLA as a safety but switched to running back at the end of training camp...Was the offensive co-winner of UCLA's Charles Pike Memorial Award for Outstanding Scout Team Player.

HIGH SCHOOL: Was an all-city selection as a senior at Dorsey High School in Los Angeles, rushing for 1,732 yards and 12 TDs on 215 carries (8.1 avg.)... Also earned third-team recognition at linebacker, recording 40 tackles and six sacks... Posted five 200-yard rushing games as a senior on his way to being named the Coliseum League Player of the Year... Named third-team all-state by Cal-Hi Sports... Was named all-region by PrepStar... As a junior, rushed for 510 yards and registered three sacks... Also lettered twice in track... As a junior, was part of a 4x400 relay team that finished third at the state meet and won the city championship... Won the 100-meter city championship as a freshman... Inducted into the National Football Foundation College Hall of Fame high school registry for excellence in academics and football... Named to the academic honor roll each of his last three years.

PERSONAL: Given name Johnathan A. Franklin...Nicknamed "Jet Ski" and "The Mayor"...Born in Los Angeles... Single...Visited children's hospitals, volunteered at autism camps and spoke at local schools while in college...Did an internship with the Los Angeles mayor's office in the winter of 2011...Interned at Winter & Associates, a public-relations firm in Los Angeles, in the summer of 2011...Appeared on Baldwin Hills, a teen reality show, as a senior in high school... Enjoys spending time with family, watching movies and listening to music...Lists Family Matters and My Wife and Kids as his favorite television shows and Men of Honor as his favorite movie...Names Letters to a Young Brother as his favorite book and Stevie Wonder as his favorite recording artist...Residence: Los Angeles.

Johnathan Franklin's College Statistics

				RU	ISHING	3		RECEIVING						
Year	School GP	GS	No	Yds	Avg	Lg	TD	Att	Yds	Avg	Lg	TD		
2009	UCLA13	8	126	566	4.5	74t	5	6	57	9.5	15	0		
2010	UCLA12	10	214	1,127	5.3	59t	8	10	63	6.3	18	0		
2011	UCLA	14	166	976	5.9	40	5	9	74	8.2	24	1		
2012	UCLA	13	282	1,734	6.1	78t	13	33	323	9.8	40	2		
Collec	e totals (four years) 53	45	788	4 403	5.6	78t	31	58	517	89	40	3		



MICAH HYDE

CORNERBACK - IOWA

Drafted: Fifth Round (a) **Overall:** 159th
(38th defensive back selected)

Ht: 6-0 Wt: 197 • Born: December 31, 1990 • High School Hometown: Fostoria, Ohio

CAREER HIGHLIGHTS:

- ➤ Drafted by Green Bay with the first of two fifth-round choices (No. 159 overall) following a productive career at lowa that saw him appear in 51 career games with 38 consecutive starts over his final three seasons.
- Finished his time at lowa having played in every game over the course of his career, recording 240 tackles (155 solo), including 5½ for a loss, 29 passes defensed, eight INTs, four forced fumbles and three fumble recoveries.
- During his senior season, became the 67th player in school history to eclipse the 200-tackle mark, and his 240 career stops rank 34th all-time.
- > Collected a total of eight INTs during his career, a number that ranks 18th all-time in school annals.
- Earned first-team All-Big Ten honors from both the league's coaches and media following the 2012 season after he started all 12 games and finished with 78 tackles (44 solo), including four for a loss, 14 passes defensed, three fumble recoveries, two forced fumbles and an interception.
- ➤ Was also honored as the second-ever recipient of the conference's Jack Tatum-Rod Woodson Defensive Back of the Year Award, now given annually to the league's most outstanding player in the secondary.
- ➤ Also earned the team's Roy J. Carver Most Valuable Player Award (defense) following his senior season.
- > Participated as a member of the West team in the 2013 East-West Shrine all-star game.
- ➤ A second-team All-Big Ten choice by the conference's media and an honorable mention pick by the coaches as a junior in 2011. Started all 13 games that season and posted 72 tackles (49 solo), including 1½ for loss, eight passes defensed, three INTs and a forced fumble.
- > Started for the first time as a sophomore in 2010 and was an honorable mention all-conference choice after a breakthrough season that saw him set career highs for tackles (82), solo tackles (58) and interceptions (four).
- ➤ His seven passes defensed that season led the team and the four INTs ranked second among Hawkeyes and tied for fourth in the conference.
- ➤ He returned two INTs for TDs spanning 72 and 66 yards, the 10th- and 12th-longest INT-TD returns in school history.
- ➤ Was named the Defensive Player of the Game of the 2010 Insight Bowl after he returned an INT of QB Blaine Gabbert 72 yards for a TD with less than six minutes remaining to give the unranked Hawkeyes a 27-24 upset victory over No. 12-ranked Missouri.
- ➤ Became the 14th player to be drafted by the Packers out of lowa and the third in the last four years, joining former teammates Bryan Bulaga (2010) and Mike Daniels (2012). Was the first Hawkeye DB to be selected by Green Bay since Bob Jeter in 1960.
- > Earned a degree in recreation and sports business.

2012: A first-team All-Big Ten selection by both the conference's coaches and media, he capped his impressive career by

AT A GLANCE ...

 A prospect with an impressive résumé of playing experience that includes 38 consecutive starts over his final three seasons at lowa and a career total of 51 collegiate games played.



- Earned first-team All-Big Ten honors from both the league's coaches and media following his senior season in 2012.
- Was also honored as the second-ever recipient of the conference's Tatum-Woodson Defensive Back of the Year Award, now given annually to the league's most outstanding player in the secondary.
- Owns two of the longest 12 interception returns for touchdowns in school history, scoring on returns of 72 yards (10th all-time) and 66 yards (12th all-time) during his sophomore season in 2010.
- Has an older brother, Marcus, who was a four-year letterman as a safety at Michigan State (2007-10) and a step-uncle, Damon Moore, who played safety at Ohio State (1995-98) and also for the Philadelphia Eagles (1999-2001) and Chicago Bears (2002).
- Organized the formation of the IMagINe Foundation in Iowa City, an organization that collects sporting goods from local schools and donates them to the Boys and Girls Club of Cedar Rapids.
 Originally spawned the idea as part of a class project at Iowa.

being voted the winner of the Tatum-Woodson Award, given annually to the best defensive back in the league...Started every game for the third consecutive season as the senior leader on defense for the Hawkeyes and finished his career having never missed a game (51 games played)...Posted 78 tackles (44 solo), 14 passes defensed, an interception, three forced fumbles and two fumble recoveries en route to also being named the program's Roy J. Carver Most Valuable Player (defense) following the season...His 14 passes defensed ranked fourth in the conference and 22nd in the country (1.22 pg)... Also returned 13 punts for 68 yards (5.2 avg.) with a long of 27...Vs. Central Michigan (Sept. 22): Tallied a careerhigh 14 tackles (six solo) and a pass defensed... Vs. Minnesota (Sept. 29): Part of a defense that yielded just 299 yards of total offense and forced four turnovers. Posted six tackles (two solo) and a career-high-tying three passes defensed... Vs. Purdue (Nov. 10): Led the team with 11 tackles (six solo) and a fumble recovery that he returned for his third career TD. Picked up a fumble by QB Robert Marve and returned it 9 yards for the score to bring Iowa to within 24-21 in the waning moments of the third quarter... At Michigan (Nov. 17): Once again led the defense with eight tackles (five solo) and also recorded his lone INT of the season.

2011: Received second-team All-Big Ten honors from the league's media and honorable mention from the coaches following his junior season...Was also named a third-team All-Big Ten pick by *Phil Steele's College Football.*..Rotated between CB and FS during spring drills and spent time at both positions during the season...Started two games at FS and 11 at CB during the season...Posted 72 tackles (49 solo), including 1½ for a loss, eight passes defensed, three INTs and a forced fumble...His three INTs were tied for the team lead... Also had 13 punt returns for a career-high 106 yards (8.2 avg.)...Vs. Pittsburgh (Sept. 17): Started at CB after opening each of the season's first two games at FS. Recorded 10

tackles (nine solo) and the first multi-INT game of his career. The second of his two INTs off of QB Tino Sunseri came with 1.41 remaining in the fourth quarter to preserve a 31-27 come-from-behind win for the Hawkeyes...At Penn State (Oct. 8): Registered eight tackles (three solo), including one for a loss and his third INT of the season. The INT came in the end zone in the third quarter, thwarting a scoring opportunity for the Nittany Lions...At Nebraska (Nov. 25): Finished with seven tackles (five solo) and a forced fumble in the regular-season finale...Vs. Oklahoma (Insight Bowl, Dec. 30): Posted two solo tackles and a pass defensed as the unit held the No. 14-ranked Sooners to 275 yards of total offense.

2010: Enjoyed a breakout season in what was his first as a starter, opening all 13 games at CB...Established career highs in tackles (82), solo tackles (58) and interceptions (four), and posted a team-best seven passes defensed... Was named honorable mention All-Big Ten by the league's media after ranking fourth in the conference in both INTs and passes defensed... Also returned two INTs for touchdowns of 72 and 66 yards. the 10th- and 12th-longest INT returns for scores in school history...Vs. Ball State (Sept. 25): Made four tackles (two solo) and generated the first two turnover plays of his career, notching both an interception and a forced fumble during the game...Vs. Penn State (Oct. 2): Registered five tackles (three solo), helping to hold the No. 22-ranked Nittany Lions to just 54 net rushing yards and 301 total yards of offense in a 24-3 Hawkeye upset... At Michigan (Oct. 16): Tallied a season-high eight tackles (five solo) and his second INT in a win over the Wolverines... Vs. Michigan State (Oct. 30): Played a key role in the team's 37-6 blowout upset of the No. 5-ranked Spartans. Posted five tackles (four solo) and a pass defensed, and scored his first career TD on a lateral from S Tyler Sash following an INT near the end of the first guarter, returning it 66 yards to extend lowa's lead to 17-0... Vs. Missouri (Insight Bowl, Dec. 28): Earned Defensive Player of the Game honors for a performance highlighted by a game-winning 72-yard INT return for a TD with less than six minutes remaining in the fourth quarter. Intercepted QB Blaine Gabbert and dodged a host of Missouri players on his way to the end zone, giving the Hawkeyes a 27-24 lead that stood as the game's final score. Marked the second-longest INT return in the history of the Insight Bowl and the 10th longest in school annals. Also had six tackles (four solo).

2009: Made his collegiate debut as a reserve on defense and a regular on special teams for a Hawkeyes team that posted an 11-2 record and a victory in the FedEx Orange Bowl...Appeared in all 13 games and finished the season with eight tackness (four solo)...Competed for playing time as a true freshman on an lowa defense that had 11 players drafted into the NFL... Vs. Northern Iowa (Sept. 5): Appeared in his first college game, contributing a tackle on special teams...Vs. Michigan (Oct. 10): Saw action against the Wolverines, posting two solo tackles...Vs. Georgia Tech (FedEx Orange Bowl, Jan. 5): Appeared in the 24-14 Hawkeyes victory, but did not record any statistics.

HIGH SCHOOL: A three-sport star at Fostoria (Ohio) High School, he lettered all four years in baseball, basketball and football...Contributed in a variety of ways on the football field during his career, including appearances at 0B, CB, FS, PR, KR, P and K...Was named the Ohio Division IV Offensive Player of the Year and the NW Ohio Offensive Player of the Year as a senior...Was also named an All-Northwest Ohio selection three times, including first-team honors following both his junior and senior seasons...For his career, amassed 549 rushing attempts for 3,443 yards (6.3 avg.) and 46 TDs, also completing 606 of 997 passes for 7,864 yards and 65 TDs... Tallied 165 tackles, eight INTs and an additional seven passes defensed as a CB in his four years...Finished his career in possession of 17 school records.

PERSONAL: Given name Micah Richmond Hyde ...Born in Toledo, Ohio ...Single...His older brother, Marcus, played safety at Michigan State (2007-10) and his step-uncle, Damon Moore, played safety at Ohio State (1995-98) before spending three seasons with the Philadelphia Eagles (1999-01) and another with the Chicago Bears (2002)... Was active in the community during college, assisting with the football program's Ladies Football Academy and also attending "Camp Courageous" for mentally handicapped youth...Also took an idea that began as part of a class project and started the IMagINe Foundation in Iowa City, an organization that collected sporting goods from area schools and donated them to the Boys and Girls Club of Cedar Rapids, Iowa, and other similar groups around the state... Enjoys playing golf, watching movies and listening to music in his free time...Named Dwyane Wade as his favorite athlete, The Fresh Prince of Bel-Air as his favorite TV show and The Shawshank Redemption as his favorite movie...Residence: Fostoria, Ohio.



MICAH HYDE'S COLLEGE STATISTICS

			—Tackles—			Sa	Sacks Interceptions							Fumbles		
Year	School GP	GS	Total	UT	AT	No	Yds	No	Yds	LG	TD	PD	FF	FR		
2009	lowa	0	8	4	4	0	0	0	0	0	0	0	0	0		
2010	lowa	13	82	58	24	0	0	4	142	72t	2	7	1	0		
2011	lowa	13	72	49	23	0	0	3	0	0	0	8	1	0		
2012	lowa	12	78	44	34	0	0	1	0	0	0	14	2	3		
Colleg	e totals (four years)51	38	240	155	85	0	0	8	142	72t	2	29	4	3		

Tackles for loss: 1½ in 2011, 4 in 2012; College total: 5½.

Returned 13 punts for 106 yards, 30 long, in 2011; Returned 13 punts for 68 yards, 27 long, in 2012.

REVIEW



JOSH BOYD

DEFENSIVE END - MISSISSIPPI STATE

Drafted: Fifth Round (b) **Overall:** 167th
(17th defensive end selected)

Ht: 6-3 Wt: 310 • Born: August 3, 1989 • High School Hometown: Philadelphia, Miss.

CAREER HIGHLIGHTS:

- ➤ Drafted by the Packers with the second of two fifth-round selections (No. 167 overall), the lone compensatory choice awarded to the team in 2013.
- ➤ Became the first defensive player out of Mississippi State to be drafted by the Packers since DB Henry Monroe in 1979 (seventh round, No. 180 overall).
- ➤ Played in 51 games with 41 starts during his four seasons at Mississippi State (2009-12) and posted 125 tackles (45 solo), including 18 tackles for a loss, 8½ sacks and a fumble recovery.
- ➤ Was named to the watch list for the Outland Trophy and was a preseason All-Southeastern Conference second-team selection by Athlon in 2012.
- ➤ Led the Bulldogs' defensive line with a career-high 51 tackles (14 solo) as a junior in 2011 and added a career-best eight tackles for a loss and 4½ sacks.
- > Started all 13 games as a sophomore in 2010 and finished third on the team with 7½ tackles for loss.
- ➤ Appeared in all 12 games with three starts as a true freshman in '09 and posted 17 tackles (eight solo).
- > Was a teammate of Packers T Derek Sherrod at Mississippi State for two seasons (2009-10).
- ➤ Was named first-team all-state by the Jackson Clarion-Ledger as a senior at Philadelphia (Miss.) High in 2008 and was selected to play for the East squad in the U.S. Army All-America Bowl game in San Antonio.
- ➤ Rated the No. 12 defensive tackle prospect in the country by Scout.com. As a senior, registered 112 tackles, seven sacks, three fumble recoveries and a blocked kick.
- > Majored in business science at Mississippi State.

2012: Started all 13 games at DT and recorded 33 tackles (eight solo), including 2½ tackles for a loss, and 1½ sacks... Was named to the watch list for the Outland Trophy and was a preseason All-Southeastern Conference second-team selection by Athlon... Earned third-team preseason honors from the conference's coaches... Vs. Auburn (Sept. 8): Registered four tackles (two solo) and his first career fumble recovery as he helped limit the Tigers to just 91 rushing yards on 39 carries (2.3 avg.)... At Kentucky (Oct. 6): Posted three tackles (two solo), including 11/2 tackles for loss, and a sack in the road win... Vs. Texas A&M (Nov. 3): Recorded a seasonhigh five tackles (all solo) and assisted on a tackle for loss. Also blocked a 33-yard field goal on the final play of the first half, the Bulldogs' lone blocked kick of the season... Vs. Arkansas (Nov. 17): Matched his season high with five tackles (one solo)...At Mississippi (Nov. 24): Tied his season high again with five tackles (three solo) and a half-sack.

2011: Appeared in all 13 contests with 12 starts at DT and led the defensive line with a career-high 51 tackles (14 solo)...Also registered career bests in tackles for a loss (eight) and sacks (4½)...At Memphis (Sept. 1): Recorded his first sack of the season in the season opener...Vs. LSU (Sept. 15): Posted seven tackles (two solo)...At Georgia (Oct. 1): Registered four tackles (two solo) and a sack...Vs. South Carolina

AT A GLANCE ...

■ Played in 51 games with 41 starts at DT during his four seasons at Mississippi State (2009-12) and registered 125 tackles (45 solo), including 18 tackles for a loss, 8½ sacks and a fumble recovery.



- Was named to the watch list for the Outland Trophy in 2012.
- Led the Bulldogs' defensive line with a career-high 51 tackles (14 solo) as a junior in 2011 and added a career-best eight tackles for a loss and 4½ sacks.
- Was a teammate of Packers T Derek Sherrod at Mississippi State for two seasons (2009-10).
- Became the first defensive player out of Mississippi State to be drafted by the Packers since DB Henry Monroe in 1979 (seventh round, No. 180 overall).
- Was named first-team all-state by the Jackson Clarion-Ledger as a senior at Philadelphia (Miss.) High in 2008 and was selected to play for the East squad in the U.S. Army All-America Bowl game in San Antonio.

(Oct. 15): Recorded seven tackles (three solo) and a half-sack...At Kentucky (Oct. 29): Posted six tackles (two solo), including a season-best two tackles for a loss, and a sack...Vs. Alabama (Nov. 12): Registered a career-high 11 tackles (all solo), including two tackles for a loss, against the No. 3-ranked Crimson Tide...Vs. Wake Forest (Music City Bowl, Dec. 30): Recorded a tackle and a sack in the win.

2010: Started all 13 games at DT and finished third on the defense with 7½ tackles for loss...Registered 24 tackles (15 solo) and 2½ sacks...At LSU (Sept. 18): Posted three tackles (all assists)...Vs. Alcorn State (Oct. 2): Recorded four tackles (two solo), including 1½ tackles for loss...Vs. UAB (Oct. 23): Posted two tackles (both solo) and a sack...Vs. Kentucky (Oct. 30): Registered a season-high five tackles (three solo) and career highs for tackles for loss (2½) and sacks (1½).

2009: Played in all 12 games with three starts as a true freshman...Registered 17 tackles (eight solo) on the season... Vs. Jackson State (Sept. 5): Made his collegiate debut and posted two tackles (one solo)...Vs. Georgia Tech (Oct. 3): Posted a season-high five tackles (three solo).

HIGH SCHOOL: Was named first-team all-state by the Jackson Clarion-Ledger as a senior at Philadelphia (Miss.) High in 2008 and was selected to play for the East squad in the U.S. Army All-America Bowl game in San Antonio... Rated the No. 12 defensive tackle prospect in the country by Scout. com... As a senior, registered 112 tackles, seven sacks, three fumble recoveries and a blocked kick as he helped lead the team to a 9-3 record... Was chosen to play in the Mississip-il-Alabama High School All-Star game following his senior campaign... Selected to the Jackson Clarion-Ledger Dandy Dozen... As a junior, was named first-team all-state in the Class 3A division by the Jackson Clarion-Ledger and second-team all-state in all classifications... Recorded 154 tackles, including 27 tackles for loss, and eight sacks as a junior... Also blocked

two punts and two extra points that season...Also lettered three years in basketball.

PERSONAL: Given name Joshua Caleb Boyd...Born in Jackson, Miss...Single...Rang the bell during the holidays for The Salvation Army...Previous jobs include delivering furniture and working as a prep cook at a beach club during the summer...Enjoys spending time with family and friends and playing video games, listing "Call of Duty" as his favorite... Names Kobe Bryant as his favorite athlete...Lists *Duck Dynasty* as his favorite TV show and *Friday* as his favorite movie... Names Young Jeezy as his favorite recording artist and Miami as his favorite vacation spot...Residence: Starkville, Miss.



Jos	JOSH BOYD'S COLLEGE STATISTICS														
				—Tackles—			Sac	cks		Inte	rcept	ions		Fumb	oles
Year	<u>School</u>	GP	GS	Total	UT	AT	No	Yds	No	Yds	LG	TD	PD	FF	FR
2009	Mississippi State .	12	3	17	8	9	0	0	0	0	0	0	0	0	0
2010	Mississippi State .	13	13	24	15	9	21/2	11	0	0	0	0	0	0	0
2011	Mississippi State .	13	12	51	14	37	41/2	29	0	0	0	0	0	0	0
2012	Mississippi State .	13	13	33	8	25	1½	12	0	0	0	0	0	0	1
College	e totals (four years)	51	41	125	45	80	81/2	52	0	0	0	0	0	0	1

Tackles for loss: 7½ in 2010, 8 in 2011, 2½ in 2012; College total: 18.

PACKERS DRA	FT CHOICES BY	SCHOOL (1.322	PICKS, 264 SCH	10015)	
	Cincinnati 4				Tennessee A&I1
Alahama	Clemson	Humboldt State 2	Missouri10	Penn State12	Tenn-Chattanooga3
	Colgate				
	College of Idaho1				
	Colorado18				
	Colorado Mines 1				
	Connecticut3				
	Cornell4				
	Cortland State1				
	Dartmouth1				
	Davton1				
	Denver				
Arkansas-Pine Bluff 4	Detroit	Johnson C. Smith 1	Nebraska23	Rutgers	Toledo 4
	Doane2				
	Drake 5				
	Duke6				
	East Carolina 1				
	East Texas State 2				
	Eastern Kentucky 1				
	Eastern Michigan 3				
	Eastern Washington 1				
	Elon1				
Bethune-Cookman 3	Florida	Lewis & Clark 1	North Dakota1	Sam Houston State 1	Villanova4
Bishop 1	Florida A&M6	Long Beach State2	North Dakota State 5	San Diego State11	Virginia7
Boise State 2	Florida State12	Louisiana State 11	Northeastern (Okla.) St1	San Francisco2	Virginia Tech 6
Boston College 15	Fordham 1	Louisiana Tech2	Northeast Louisiana 1	San Jose State 5	Virginia Union1
Boston University1	Fort Hays State 1	Louisville7	Northeast Mo. State 1	Santa Clara 4	Wake Forest5
Bowling Green3	Fresno State4	Maine1	Northern Colorado1	South Carolina18	Washington15
Bradley2	Furman4	Marquette5	Northern Illinois 2	South Dakota2	Washington State 8
Bridgeport1	Gardner-Webb1	Marshall1	Northern Iowa2	South Dakota State5	Weber State 1
	Georgetown2				
	Georgia16				
	Georgia Tech14				
	Gonzaga 1				
	Grambling State6				
	Grand Valley State1				
	Gustavus Adolphus1				
	Hardin-Simmons 3				
	Hawaii1				
	Heidelberg1				
	Hillsdale3				
Central Michigan3	Holy Cross7	Milwaukee Teachers 1	Oregon State 9	Syracuse6	Wisconsin-Stevens Pt 2
	Houston6				
Central (Okla.) State 1	Howard 1	Mississippi9	Pacific5	Tennessee13	Xavier2

PALMER



Ht: 6-2 Wt: 248 • Born: September 23, 1989 • High School Hometown: Chicago, Ill.

CAREER HIGHLIGHTS:

- ➤ Began his career at the University of Illinois, seeing action for the Illini during both the 2009-10 seasons, before transferring to Division I-AA Illinois State to play out his junior and senior years.
- Was selected with the team's lone choice in the sixth round (193rd overall) of the 2013 NFL Draft, becoming the 12th player in Illinois State history to be drafted and the first since 2007 (WR Laurent Robinson, Atlanta).
- ➤ Just the second player in school history to be drafted by the Packers, he joined DB Estus Hood, who was selected in the third round in 1978 and went on to appear in 104 games for Green Bay over the next seven seasons.
- ➤ Became an instant impact player for the Redbirds upon his arrival on campus, assuming the role of immediate starter and earning second-team All-Missouri Valley Football Conference honors at DE following both his junior and senior seasons.
- Finished his career having started all 24 games over his two seasons, amassing 117 tackles (50 solo), including 25½ for loss, 17 sacks, five forced fumbles and two fumble recoveries.
- ➤ Despite only competing for two seasons, finished his career ranked third in school history for career QB hurries (31) and eighth in sacks (17).
- ➤ Named a second-team All-MVFC selection for the second consecutive season in 2012 after setting new career highs for starts (13), tackles (71), solo tackles (26), tackles for loss (15), and forced fumbles (three). Also had 7½ sacks, which ranked second on the team and fourth in the conference.
- ➤ Enjoyed a breakout first season at the Football Championship Subdivision level in 2011. Earned second-team All-MVFC honors and was also named to the MVFC All-Newcomer team after starting all 11 games at DE and making 46 tackles (24 solo), including 10½ for loss, and a team and conferenceleading 9½ sacks.
- ➤ Also had two forced fumbles and a fumble recovery that season, with the recovery resulting in a 42-yard return for a touchdown vs. Morehead State.
- > Appeared in 21 games over the course of his two seasons at Illinois between 2009-10, seeing time mostly on special teams but also in a reserve role at defensive end. Totaled nine tackles (two solo) on defense.
- ➤ A highly recruited prep prospect who was a member of a heralded 2008 recruiting class for the Illini, one that featured future NFL first-round draft picks Corey Liuget (San Diego, 2011) and Whitney Mercilus (Houston, 2012), and secondround picks Mikel Leshoure (Detroit, 2011) and Tavon Wilson (New England, 2012).
- > Earned his degree in health science at Illinois State.

2012: Earned second-team All-MVFC honors for the second consecutive season after starting all 13 games and finishing with new career highs with 71 tackles (26 solo) and 15½ tackles for a loss, in addition to 7½ sacks, three forced fumbles, a fumble recovery and a pass defensed...Ranked third in the conference in tackles for loss and fourth in sacks, while also

AT A GLANCE ...

 A collegiate defensive end who will look to make the transition to outside linebacker at the pro level after being taken with the team's lone choice in the sixth round of the 2013 NFL Draft (193" overall).



- A native of Chicago, he began his college career at the University of Illinois before transferring and playing out his final two seasons at Illinois State in Normal. III.
- Earned second-team All-Missouri Valley Football Conference honors following both his junior and senior seasons at Illinois State after combining to start all 24 games and posting 117 tackles (50 solo), including 25½ for loss, 17 sacks, five forced fumbles and two fumble recoveries over the two-year stretch for the Redbirds.
- Led the MVFC with a career-high 9½ sacks as a junior in 2011, and despite only playing two seasons, finished his career ranked third in school history in QB hurries (31) and eighth in sacks (17).
- Was selected to play in the NFL Players Association Collegiate Bowl following his senior season, becoming the 15th Illinois State player to be chosen for a postseason all-star game and the first since 2008.
- Was a four-sport letterman at Simeon High School in Chicago, where he spent time as a basketball teammate of Chicago Bulls point quard Derrick Rose.

being credited with a team-best 27 QB hurries...One of the senior leaders for a team that made it to the Football Championship Subdivision guarterfinals before bowing out to secondseeded Eastern Washington...Was selected to play in the NFL Players Association Collegiate Bowl following the season, becoming the 15th Illinois State player to be chosen for a postseason all-star game and the first since 2008... Vs. Southern Illinois (Oct. 6): Finished with seven tackles (four solo), including three for a loss and a career-high-tying two sacks... Vs. Missouri State (Oct. 20): Had a career-high nine tackles (one solo)...At Northern Iowa (Oct. 27): Made four tackles (three solo), including one for a loss and a sack in a 33-21 road win over the Panthers... Vs. Eastern Washington (Dec. 8): Tallied seven tackles (four solo, one for loss), a sack, a pass defensed and an additional QB hurry in the team's national quarterfinal loss to the second-seeded Eagles.

2011: In the interest of playing time, made the decision to transfer to Illinois State in time for spring practice and went on to claim a starting role at DE for the Redbirds...Burst on to the FCS scene by starting all 11 games and earning second-team All-MVFC honors after leading the conference in sacks with a career-best 91/2...For the season, also posted 46 tackles (24 solo), including 10½ for a loss, two forced fumbles, a fumble recovery (that he returned for a TD) and a pass defensed... Was also named to the MVFC All-Newcomer team as one of the lynchpins on a Redbirds defense that ranked No. 1 in the conference in yards allowed per game (294.8 avg.)... Vs. Morehead State (Sept. 10): Registered a sack and returned a fumble 42 yards for a TD to extend the ISU lead to 14-0 in the first quarter...At North Dakota State (Oct. 1): Tallied a season-high eight tackles and a sack...Vs. Indiana State (Oct. 22): Was named the MVFC Newcomer of the Week after

5 2

tallying five tackles, including three for a loss, two sacks and a forced fumble against the nationally ranked Sycamores.


2010: Appeared in nine games as a reserve LB, seeing most of his playing time come on special teams...Tallied six tackles on defense (two solo).

2009: Made his collegiate debut, appearing in all 12 games, playing predominantly on special teams, but also sparingly on defense where he recorded three assisted tackles...Also earned Academic All-Big Ten honors for his work in the classroom...Vs. Missouri (Sept. 5): Made his collegiate debut on special teams.

2008: Redshirted...Was a member of a heralded 2008 recruiting class for the Illini, one that featured future NFL first-round draft picks Corey Liuget (San Diego, 2011) and Whitney Mercilus (Houston, 2012), and second-round picks Mikel Leshoure (Detroit, 2011) and Tavon Wilson (New England, 2012).

HIGH SCHOOL: A highly recruited high school player who was a four-sport letterman at Simeon High School in Chicago...Was named to the 2007 All-Public League team by the Chicago Sun-Times and the special mention all-state team by the Champaign News-Gazette following his senior season... Earned All-American acclaim from both SuperPrep and Prep-Star Magazine...Listed as a three-star prospect who was rated the No. 17 overall player in the state of Illinois and the No. 55 outside linebacker in the nation by Rivals.com...Was also ranked as the No. 39 strongside linebacker in the country by Scout.com...Saw action at DE, TE, LB and OL during his high school career...Recorded 128 tackles and 18 sacks on defense and 10 catches for 250 yards (25.0 avg.) and a TD on offense...Also lettered two years each in baseball, track and field and also basketball, where he was a teammate of Chicago Bulls standout point guard Derrick Rose for both seasons.

PERSONAL: Given name Nathan Palmer Jr. ...Nickname is "Nate P."...Born in Chicago...Single...Volunteered to serve dinners to the homeless at the Home Sweet Home Ministries in Bloomington, III., while at Illinois State...Also spent time volunteering with Special Olympics of Illilinois...



During college, held summer jobs at the Boys and Girls Club in Champaign and later as a busboy and food expediter at the Bloomington Country Club...Named his father, Nathan Sr., as the biggest influence on him as he never made excuses and successfully started his own trucking business in Chicago... Enjoys watching movies and playing and watching basketball in his free time, naming the Chicago Bulls as his favorite team and still counts the all-star Rose among his friends...Was also a football teammate of New Orleans Saints LB Martez Wilson in high school and at Illinois...Lists DeMarcus Ware and Ken Griffey Jr. as his favorite athletes, Any Given Sunday and Forrest Gump as his favorite movies, Grey's Anatomy and The Walking Dead as his favorite TV shows, and Ludacris as his favorite musical artist...Is interested in traveling to Europe in the future...Residence: Chicago.

NATE PALMER'S COLLEGE STATISTICS Tackles— Sacks Interceptions **Fumbles** Year School GP GS Total UT AT No Yds No Yds LG TD PD FF FR 2009 Illinois12 0 3 0 3 0 0 0 0 0 0 0 0 0 2010 2 0 0 0 Illinois 0 6 4 0 0 0 0 0 0 22 2 2011 24 91/2 60 0 0 0 0 11 46 1 Illinois State 13 2012 13 26 45 71/2 64 0 0 0 3 1

17 124

0 0 0 0 2

52 74

126

Tackles for loss: 10½ in 2011, 15 in 2012; College total: 25½.

ROOKIES VS. FIRST-YEAR PLAYERS

College totals (four years)....45 24

Rookies are players in their first year of pro football who have not been on another pro football team's roster for any regular-season or postseason games. First-year players are those who have played in other pro sports leagues (Arena Football League, etc.), have participated in previous NFL training camps, or have been on an NFL team's active, inactive or reserve list fewer than six games.

The rule originated when Lawrence McCutcheon, drafted by the Los Angeles Rams in 1972, played only three games his "rookie" season, then rushed for 1,097 yards in 1973. Today, due to McCutcheon and because rosters began expanding around the 1970 NFL-AFL merger (reserve lists formalized, etc.), that year is considered the beginning of the rookie rule. So today, for records purposes, the Packers use 1970 as a separator. From 1921-69, anyone who had yet to play three league games was generally considered a rookie.

JOHNSON



CAREER HIGHLIGHTS:

- Drafted by the Packers with the first of three seventhround selections (No. 216 overall). The choice was obtained in a draft-day trade with San Francisco, along with a third-round pick (No. 93), in exchange for a third-round selection (No. 88).
- Became just the second wide receiver from Grand Valley State to be drafted, joining David Kircus, who was selected by Detroit in the sixth round of the 2003 NFL Draft.
- > Became the first player from Grand Valley State to be drafted by the Packers.
- Despite playing just two seasons at Grand Valley State, finished his career ranked sixth all-time in catches (128), fifth in receiving vards (2.229) and second in TD catches (31).
- ➤ Led the team in receptions (72), receiving yards (1,199) and TD catches (16) as a senior in 2012 on his way to being named a second-team All-American by D2Football.com and earning first-team All-Great Lakes Intercollegiate Athletic Conference honors.
- > Posted seven 100-yard receiving games as a senior and became the first receiver in school history to register 138-plus receiving yards in four consecutive games.
- Caught two or more TD passes in six of 11 games in 2012.
- > Earned first-team All-GLIAC honors as a junior in 2011 after catching 56 passes for 1,030 yards (18.4 avg.) and 15 TDs.
- > Played one season at Eastern Kentucky (2007) and one season at Antelope Valley College (2008) in Lancaster, Calif.
- Was a two-time all-conference selection at Lloyd Memorial High School in Erlanger, Ky.
- Majored in communication studies at Grand Valley State.

2012: Played in all 11 games with 10 starts and led the team in receptions (72), receiving yards (1,199) and receiving TDs (16)...Named a second-team All-American by D2Football.com and earned first-team All-GLIAC honors...Posted seven 100yard receiving games on the season and six contests with two or more TD catches... Vs. Notre Dame College (Sept. 8): Hauled in a career-high 12 passes for 138 yards (11.5 avg.) and two TDs...At Tiffin University (Sept. 15): Caught six passes for 139 yards (23.2 avg.) and two TDs...Vs. Ohio Dominican (Sept. 22): Posted 177 receiving yards and a TD on eight receptions (22.1 avg.)... At Michigan Tech (Sept. 29): Recorded seven catches for 165 yards (23.6 avg.) and three TDs, highlighted by a 56-yard scoring grab in the second quarter. It marked his fourth straight game with at least 138 receiving yards as he became the first player in GVSU history to accomplish that feat... Vs. Northwood (Oct. 20): Hauled in four passes for 105 yards (26.3 avg.) and two TDs... Vs. Wayne State (Nov. 3): Registered 10 catches for 112 yards (11.2 avg.) and two TDs...At Saginaw Valley State (Nov. 10): Posted career highs for receiving yards (198) and receiving TDs (four) on 10 catches (19.8 avg.) in the final game of his career.

2011: Played in all 11 games with eight starts and led the team in receptions (56), receiving yards (1,030) and receiving TDs (15)...Earned honorable mention All-American recogni-

AT A GLANCE ...

- Despite playing just two seasons at Grand Valley State, finished his career ranked sixth in school history in catches (128), fifth in receiving yards (2,229) and second in TD catches (31).
 - Led the team in receptions (72), receiving yards (1,199) and TD
- catches (16) as a senior in 2012 on his way to being named a second-team All-American by D2Football.com. Posted seven 100-yard receiving games as a senior and became
- the first receiver in school history to register 138-plus receiving yards in four consecutive games
- Earned first-team All-Great Lakes Intercollegiate Athletic Conference honors as a junior in 2011 after catching 56 passes for 1,030 yards (18.4 avg.) and 15 TDs.
- Became just the second wide receiver from Grand Valley State to be drafted, joining David Kircus, who was selected by Detroit in the sixth round of the 2003 NFL Draft.
- Also played one season at Eastern Kentucky (2007) and one season at Antelope Valley College (2008) in Lancaster, Calif.

tion from D2Football.com...Named first-team All-GLIAC and was selected as GVSU's Offensive Skill Player of the Year... His average of 93.6 receiving yards per game ranked third in the GLIAC and 17th nationally...Registered six 100-yard receiving games and caught a TD pass in nine of 11 games... Vs. Western Oregon (Sept. 1): Caught three passes for 63 yards (21.0 avg.) and two TDs...At Hillsdale College (Sept. 10): Posted a season-high 161 receiving yards on six receptions (26.8 avg.), highlighted by a career-long 71-yard TD catch in the second quarter... At Indianapolis University (Sept. 17): Hauled in seven passes for 97 yards (13.9 avg.) and two scores...Vs. Tiffin (Oct. 1): Caught eight passes for 158 yards (19.8 avg.) and two TDs...Vs. Ferris State (Oct. 22): Posted 144 receiving yards and two TDs on six grabs (24.0 avg.)... At Northwood (Nov. 5): Hauled in a season-high three TD grabs as part of a five-catch, 103-yard effort (20.6 avg.).

2010: Redshirted at Grand Valley State.

2009: Did not play football.

2008: Started all 11 games at Antelope Valley College in Lancaster, Calif. ... Caught 30 passes for 352 yards (11.7 avg.) and four TDs...Added 25 rushing yards on four carries (6.3 avg.)...Vs. East Los Angeles College (Oct. 25): Posted a season-high two TD catches as part of a four-catch, 55-yard outing (13.8 avg.)...At College of the Canyons (Nov. 22): Registered a season-high 121 receiving yards and a TD on a season-best seven grabs (17.3 avg.).

2007: Appeared in 11 games as a true freshman at Eastern Kentucky and caught three passes for 63 yards (21.0 avg.).

HIGH SCHOOL: Was a two-time all-conference selection at Lloyd Memorial High School in Erlanger, Ky. ... As a senior, caught 38 passes for 567 yards (14.9 avg.) and five TDs...Also played in the defensive backfield, seeing time at both cornerback and safety, and made 35 tackles as a senior... Was named MVP of the Northern Kentucky All-Star Game... Posted 26 receptions for 600 yards (23.1 avg.) and six TDs as a junior...Lettered two years in basketball, baseball and track and field, participating in the 100- and 200-meter events, the high jump, as well as the 4x100 and 4x200 relays...Was a member of the 4x100 relay team that was runner-up in the state championship...As a freshman, attended Holmes High School in Covington, Ky.

PERSONAL: Given name Charles David Johnson... Nicknamed "C.J."...Born in Edgewood, Ky. ...Single...Has two daughters, Hayden, 3, and Hayleigh, 1...Read to children at local schools, visited kids in hospitals and volunteered at youth football camps while in college...Worked as a host at Olive Garden in Erlanger, Ky., in 2009 when he didn't play football...Enjoys spending time with family, playing video games, working out and watching cutups of other players...Collects shoes and hats...Names LeBron James, Larry Fitzgerald, Julio Jones, Dez Bryant and Calvin Johnson as his favorite athletes...Lists Lizard Lick Towing and SportsCenter as his favorite TV shows, Bridge to Terabithia as his favorite book and A Walk to Remember and Safe Haven as his favorite movies...Enjoys listening to R&B and country music... Residence: Erlanger, Ky.

College totals (three years) 33

Junior college totals (one year) ..11



Charles Johnson's College Statistics RUSHING RECEIVING Year School GP GS No Yds Avg TD Att Yds Avg Lg TD Lg 21.0 2007 Eastern Kentucky 11 0 0 0 0.0 0 3 63 38 0 Antelope Valley College . .11 2008 11 4 25 6.3 20 0 30 352 11 7 54t 4 Grand Valley State 11 0 0.0 56 1.030 18.4 71t 15 2012 Grand Valley State 11 21 0 72 10 10.5 1,199 16.7 60t 16

21 10.5

25

6.3 20 0

12 0

131

30

2,292 17.5

352 11.7

71t 31

54t 4

Returned seven punts for 50 yards, 20 long, in 2012. Returned five kickoffs for 82 yards, 23 long, in 2012.

2

4

18

11

FIRST-ROUND B	REAKDOWNS				
				Last time first	pick was
By School		By Position		1 — 1959	17 —never
Minnesota7	Colorado 1	Offensive Backs (29)	Linebackers (10)	2 — 1989	18 — 1990
Florida State 5	Elon 1	Quarterback 8	The state of the s	3 — 1958	19 — 1998
Southern California 5	Georgia Tech 1	Back 7	Defensive Backs (9)	4 — 1987	20 — 2002
lowa 4	Illinois 1	Running Back 5	Cornerback 7	5 — 2006	21 — 1973
Notre Dame 4	Kansas 1	Halfback 6	Defensive Back 1	6 — 1981	22 — 1982
Michigan State 3	Kansas State 1	Fullback 3	Safety 1	7 — 1988	23 — 2010
Ohio State 3	Louisiana State 1			8 — 1956	24 — 2005
Wisconsin 3	Marquette 1	Pass Catchers (8)	Defensive Linemen (12)	9 — 2009	25 — 2004
Boston College 2	Michigan 1	Wide Receiver 5	Defensive End 6	10 — 2001	26 — 2013
California	Mississippi 1	Tight End	Defensive Tackle 6	11 — 1983	27 — 1996
Clemson 2	Mississippi State 1	End 1		12 — 1984	28 — 2012
Kentucky2	Morris Brown 1		Punters (0)	13 — 1964	29 — 2003
Miami (Fla.) 2	Nevada 1	Offensive Linemen (21)		14 — 2000	30 — 1997
Michigan	North Carolina 1	Tackle	Kickers (0)	15 — 1993	31 —never
Nebraska2	Oklahoma1	Guard 5		16 — 2007	32 — 2011
Penn State 2	Oregon State 1	Center 2			
Purdue	Pittsburgh1	Center/Guard 1		QB —2005	DE —2013
San Diego State 2	Richmond1			RB —1987	DT —2009
Texas Tech	San Francisco 1			FB —1966	LB —2012
UCLA 2	South Carolina 1	NOTE—The Packers draft	ted Tom Bettis (1955) as	WR — 2002	CB —2004
Alabama 1	Stanford1	a guard/linebacker; this o		TE —2000	S —never
Arizona 1	Tennessee 1	where he saw most of his		G —1994	
Arizona State 1	Texas-El Paso 1		1 / 5	T —2011	P —never
Arkansas 1	Vanderbilt1			C —1967	K —never
Auburn	Villanova 1				
Baylor 1					

2012 REVIEW



KEVIN DORSEY

WIDE RECEIVER - MARYLAND

Drafted: Seventh Round (b) **Overall:** 224th
(25th wide receiver selected)

Ht: 6-1 Wt: 207 • Born: February 23, 1990 • High School Hometown: Forestville, Md.

CAREER HIGHLIGHTS:

- ➤ Drafted by the Packers in the seventh round (No. 224 overall) with the second of three seventh-round picks, a pick acquired from the Miami Dolphins as part of a draft-weekend trade.
- ➤ Became the first WR and sixth overall player from Maryland to ever be selected by Green Bay, and the first since LB Eric Wilson was taken in the third round in 1985.
- A four-year letterman who appeared in 47 games with 23 starts over the course of his career and made 81 receptions for 1,088 yards (13.4 avg.) and nine touchdowns.
- Started all 12 games as a senior in 2012, but saw his production suffer as the team was stricken with season-ending injuries to its top four quarterbacks. For the season, had 18 catches for 311 yards and set new career highs with a 17.3-yard average per reception and four TDs.
- Experienced a breakout season as a junior in 2011, starting 10 games and posting a team-leading and career-best 45 catches for 573 yards (12.7 avg.), and also adding a team-high three receiving TDs.
- ➤ Saw time in a reserve role at WR and also on special teams in both 2009 and 2010, appearing in all 25 games and combining for 18 catches for 204 yards (11.3 avg.) and two TDs.
- Earned a degree in economics in 2011.
- ➤ A highly regarded prep prospect out of Forestville (Md.) Military Academy in 2007, he was listed as an All-American by various recruiting publications and was also a first-team selection on the Washington Post's prestigious All-Metropolitan team that features the top players in the D.C-Metro area.

2012: Entered the season as the team's No. 1 WR in addition to being one of the program's senior leaders...Started all 12 games, but saw a dip in production due mostly in part to season-ending injuries to each of the team's top four quarterbacks...Finished the season with 18 catches for 311 yards and posted career highs in receiving average (17.3) and touchdowns (four)...Boasted a 34.0-yard average on his four receiving TDs...Received one of the individual honors at the team's postseason banquet for the second consecutive season, this time being named the winner of the A.V. Williams Award, for displaying outstanding and conspicuous sportsmanship throughout the 2012 season...Vs. Wake Forest (Oct. 6): Earned the offensive game ball for a performance that was highlighted by his lone catch, a 33-yard second-quarter TD reception, his first scoring grab of the season... Vs. Florida State (Nov. 17): Posted a season-high 75 yards receiving with both of his receptions going for TDs against the No. 10-ranked Seminoles. Accounted for both of the team's TDs, scoring on 33- and 42-yard plays in the second half in what was the first multi-TD game of his career... At North Carolina (Nov. 24): Hauled in his career-high fourth TD of the season, a 28-yard score just before halftime.

2011: Enjoyed a breakout season as a junior, his first as a regular member of the starting lineup...Started all 10 games in which he played, missing two contests due to a hamstring injury, the only games missed in his career...Set new career highs with 45 catches and 573 receiving yards (12.7 avg.)...

AT A GLANCE ...

 A four-year letterman who appeared in 47 games over the course of his college career and finished with 81 catches for 1,088 yards (13.4 avg.) and nine TDs.



- Posted an impressive 30.2-yard average on his nine career touchdown catches.
- Persevered through a difficult senior season in 2012, one that saw the Maryland program lose its top four quarterbacks to season-ending injuries.
- Was the program's leading receiver as a junior in 2011, posting career highs with a team-leading 45 catches and 573 yards (12.7 avg.).
- Received individual awards at the team's season-ending banquet following both his junior and senior seasons. Received the Dr. John E. Faber Award for Iron Man in 2011 and the A.V. Williams Award for displaying outstanding and conspicuous sportsmanship during the 2012 season.
- After graduating with a degree in economics in 2011, he served an internship in the fall of 2012 as an assistant to both the athletic director and deputy athletic director in the University of Maryland athletics department.

Both of those totals led the team, as did his yards-per-reception average and three TD catches... Was named the annual recipient of the Dr. John E. Faber Award for Iron Man at the team banquet following the season... Vs. Miami (Sept. 5): Started the season with a bang, making eight catches for a career-high 124 yards (15.5 avg.) in the Terps' 32-24 season-opening win over the Hurricanes... Vs. West Virginia (Sept. 17): Followed up his strong outing in the opener with a career-high nine-catch, 79-yard performance (8.8 avg.) the following week. Scored his first TD of the season on an 18-yard play in the second quarter. His 17 receptions in the first two games were second to only Torrey Smith (21, 2010) among Maryland players in the previous 16 seasons for catches over any two-game stretch... At Wake Forest (Nov. 19): Posted a team-leading eight catches for 77 yards (9.6 avg.)...At North Carolina State (Nov. 26): Finished the season strong with a three-catch, 88-yard outing (29.3 avg.) that included his career-long 59-yard reception and a 24-yard TD that he scored just before halftime.

2010: Appeared in all 13 games with one start, seeing extended action on special teams and in a reserve role at WR... Ranked fourth on the team with 15 catches for 187 yards (12.5 avg.) and two TDs...Also had one carry for 4 yards...Contributed five special teams tackles as a member of the kickoff coverage unit...At Miami (Nov. 6): Had a season-high three catches for 63 yards (21.0 avg.), highlighted by his first career TD, a 42-yard catch early in the second quarter that gave the Terps a 7-6 lead...Vs. East Carolina (Military Bowl, Dec. 29): Posted two catches for 50 yards (25.0 avg.) and a TD in the team's 51-20 bowl victory over the Pirates. Made his season-long catch on a 45-yard TD play that opened the game's scoring in the first quarter.

2009: Saw most of his time on special teams during what was his first participating season...Was one of the team's most effective coverage players, tying for the team lead with eight special teams tackles...Also appeared in spot duty on



offense, recording three catches for 17 yards (5.7 avg.)...At California (Sept. 5): Made his collegiate debut on special teams...At Wake Forest (Oct. 10): Made a career-high three tackles on special teams...Vs. Virginia Tech (Nov. 14): Posted his season-long 13-yard reception.

2008: Despite enrolling in January 2008, was forced to redshirt after undergoing foot surgery in August prior to the start of the season

HIGH SCHOOL: A four-year letterman in football at Forestville (Md.) Military Academy outside of Washington, D.C. ... Played WR, QB, CB and S over the course of his four seasons and was one of the most highly regarded high school

prospects in the region for the class of 2008...Was listed as an All-American by PrepStar and was among the top 100 recruits in the nation according to analyst Tom Lemming... Was rated a four-star player by both Scout.com and Rivals. com and was the No. 3 overall player in the state on Rivals' Maryland Top 20 for 2008...Was also ranked by Rivals among the top 250 players in the country and was the No. 19 WR in the nation...The fourth-best player in the Mid-Atlantic region according to SuperPrep...Listed his greatest sports achievement as being named a first-team selection on the Washington Post's prestigious All-Metropolitan squad, an all-star team of players chosen annually from the D.C.-Metro area...Led his team to the Maryland 1A South Region playoffs as a senior in 2007, catching 50 passes for 902 yards (18.0 avg.) and 11 TDs at WR in addition to recording seven INTs on defense... Also scored TDs on an 81-yard kickoff return and a 60-yard INT return that season... Hauled in 30 passes for 1,025 yards (34.2 avg.) and 13 TDs on offense and four INTs on defense as a junior in 2006.

PERSONAL: Given name Kevin Patrick Dorsev ...Born in Prince George's County, Md. ... Single... Is related through marriage to Pro Football Hall of Fame TE John Mackey...Visited veterans at the Walter Reed National Military Medical Center while in college and made appearances on behalf of Uplifting Athletes, a student-athlete-run organization that aligns college football with rare diseases and raises them as a national priority through outreach, research, education and advocacy... Held different jobs on campus during his time at Maryland, first working as an event organizer for activities at the student union...Following his early graduation in 2011, he undertook an internship in the school's athletic department, serving as an assistant to both the athletic director and deputy athletic director and gaining hands-on experience with the various facets of athletics administration...Enjoys outdoor activities including hiking and biking, and also playing video games, naming "Call of Duty" as his favorite... Also enjoys watching television, naming ESPN, The History Channel and Food Network as his favorite outlets...Listed Jerry Rice and Michael Jordan as his favorite athletes, The Lion King as his favorite movie and Ralph Ellison's Invisible Man as his favorite book...Residence: Forestville. Md.

KEVIN DORSEY'S COLLEGE STATISTICS

					RE	CEIVIN	RUSHING						
Year	School G	iP	GS	No	Yds	Avg	Lg	TD	Att	Yds	Avg	Lg	TD
2009	Maryland	12	0	3	17	5.7	13	0	0	0	0.0	0	0
2010	Maryland	13	1	15	187	12.5	45t	2	1	4	4.0	4	0
2011	Maryland	10	10	45	573	12.7	59	3	0	0	0.0	0	0
2012	Maryland	12	12	18	311	17.3	42t	4	0	0	0.0	0	0
Colleg	ge totals (four years) 4	17	23	81	1,088	13.4	59	9	1	4	4.0	4	0

THE E	BONUS CHOICE,	1947-58	
1947	Chicago Bears	Bob Fenimore, Oklahoma A&M	НВ
1948	Washington	Harry Gilmer, Alabama	QB
1949	Philadelphia	Chuck Bednarik, Pennsylvania	C
1950	Detroit	Leon Hart, Notre Dame	E
1951	New York Giants	Kyle Rote, Southern Methodist	НВ
1952	Los Angeles Rams	Bill Wade, Vanderbilt	QB
1953	San Francisco	Harry Babcock, Georgia	E
1954	Cleveland Browns	Bobby Garrett, Stanford	QB
1955	Baltimore Colts	George Shaw, Oregon	QB
1956	Pittsburgh	Gary Glick, Colorado A&M	DB
1957	Green Bay	Paul Hornung, Notre Dame	НВ
1958	Chicago Cardinals	King Hill, Rice	QB

Each NFL club from 1947-58 received by random draw one "bonus choice," the No. 1 overall selection in the draft. That team then forfeited its lastround choice and was eliminated from future draws. In 1957, Green Bay used its bonus to select "Golden Boy Paul Hornung





SAM BARRINGTON

LINEBACKER - SOUTH FLORIDA

Drafted: Seventh Round (c) **Overall:** 232nd (17th linebacker selected)

Ht: 6-1 Wt: 235 • Born: October 5, 1990 • High School Hometown: Jacksonville, Fla.

CAREER HIGHLIGHTS:

- ➤ Drafted by the Packers with their own seventh-round choice (No. 232 overall), the last of three selections by the team in the final round of the 2013 NFL Draft.
- ➤ Became only the second player ever to be drafted out of South Florida by the Packers, joining WR DeAndrew Rubin (2003, seventh round).
- ➤ Played in 49 games with 36 starts during his four years at South Florida (2009-12) and registered 258 tackles (151 solo), 21½ tackles for a loss, 6½ sacks, five forced fumbles, one fumble recovery, one interception and nine passes defensed.
- ➤ Earned second-team All-Big East recognition as a senior in 2012 after posting a career-high 80 tackles (49 solo), including 6½ tackles for a loss, a career-best 3½ sacks, two forced fumbles and three passes defensed.
- ➤ Recorded at least seven tackles in eight of his 11 games as a senior and ranked eighth in the conference with an average of 7.3 tackles per game.
- Was selected to play in the East-West Shrine Game following his senior campaign.
- > Started 12 contests as a junior in 2011 and ranked third on the team with 72 tackles (45 solo).
- ➤ Was named to the All-Big East Freshman Team by ESPN. com in 2009 after registering 41 tackles (17 solo) in 13 games as a true freshman.
- > As a senior at Terry Parker High in Jacksonville, Fla., posted 109 tackles and five sacks at linebacker and rushed for 1,188 yards and 17 TDs on 108 carries (11.0 avg.) at running back.
- Earned his degree in social science at South Florida.

2012: Started 11 games and earned second-team All-Big East recognition...Posted career highs in tackles (80) and sacks (3½) and matched his career bests for tackles for a loss (6½), forced fumbles (two) and passes defensed (three)... Recorded at least seven tackles in eight of his 11 games and his average of 7.3 tackles per game ranked eighth in the conference...Ranked second on the team in tackles... Vs. Chattanooga (Sept. 1): Registered four tackles (three solo), including a season-high two tackles for a loss, and a sack... Vs. Rutgers (Sept. 13): Led the team with nine tackles (seven solo), including one tackle for a loss...At Louisville (Oct. 20): Paced the team with a career-high 10 tackles (six solo), including a half-tackle for a loss...At Miami (Nov. 17): Posted seven tackles (five solo) and a half-sack... Vs. Pittsburgh (Dec. 1): Recorded a career-high two sacks in his final collegiate game. Finished with seven tackles (six solo) on the evening.

2011: Started all 12 contests and ranked third on the team with 72 tackles (45 solo)...Added 2½ sacks, 6½ tackles for a loss, two passes defensed, an interception that he returned for a TD, and a forced fumble...At Notre Dame (Sept. 3): Tied for third on the team with nine tackles (two solo) in the season-opening win at the No. 16-ranked Fighting Irish...Vs.
Texas-El Paso (Sept. 24): Posted his first career interception in the fourth quarter and returned the pick 30 yards for

AT A GLANCE ...

Earned second-team All-Big East recognition as a senior in 2012 after posting a career-high 80 tackles (49 solo), including 6½ tackles for a loss, a career-best 3½ sacks, two forced fumbles and three passes defensed.



- Recorded at least seven tackles in eight of his 11 games as a senior and ranked eighth in the conference with an average of 7.3 tackles per game.
- Played in 49 games with 36 starts during his four years at South Florida (2009-12) and registered 258 tackles (151 solo), 21½ tackles for a loss, 6½ sacks, five forced fumbles, one fumble recovery, one interception and nine passes defensed.
- Became only the second player ever to be drafted out of South Florida by the Packers, joining WR DeAndrew Rubin (2003, seventh round).
- As a senior at Terry Parker High in Jacksonville, Fla., posted 109 tackles and five sacks at linebacker and rushed for 1,188 yards and 17TDs on 108 carries (11.0 avg.).

his first career TD, the final score in the Bulls' 52-24 victory... At Connecticut (Oct. 15): Recorded six tackles (five solo), a season-high 1½ sacks and a pass defensed...At Rutgers (Nov. 5): Tied for second on the team with nine tackles (two solo), which matched his season high, and posted a sack...Vs. West Virginia (Dec. 1): Registered five tackles (four solo), a forced fumble and a pass defensed in the season finale.

2010: Appeared in 13 games with 12 starts and finished third on the team with 65 tackles (40 solo)...Added 6½ tackles for a loss, a half-sack, two forced fumbles, a fumble recovery and three passes defensed...At Florida (Sept. 11): Led the team with eight tackles (three solo)...Vs. Florida Atlantic (Oct. 2): Notched a team-leading eight tackles (three solo), including 1½ tackles for a loss, and a forced fumble...At Cincinnati (Oct. 22): Posted a season-high nine tackles (eight solo) and a forced fumble...At Miami (Nov. 27): Registered six tackles (two solo), including a tackle for a loss...Vs. Connecticut (Dec. 4): Recorded three tackles (all solo) and a fumble recovery in the fourth quarter, the first of his career, that set up a field goal.

2009: Played in 13 games with one start as a true freshman...Was named to the Big East All-Freshman Team by ESPN.com...Posted 41 tackles (17 solo), including two tackles for a loss, and a pass defensed...Vs. Wofford (Sept. 5): Recorded three tackles (all assists) in his collegiate debut... At Pittsburgh (Oct. 24): Registered five tackles (two solo), including a half-tackle for a loss...Vs. Miami (Nov. 28): Notched six tackles (two solo)...At Connecticut (Dec. 5): Posted a season-high seven tackles (one solo), including a half-tackle for a loss.

HIGH SCHOOL: Posted 109 tackles and five sacks at linebacker and rushed for 1,188 yards and 17 TDs on 108 carries (11.0 avg.) at running back as a senior at Terry Parker High in Jacksonville, Fla. ... Added an interception, two forced fumbles, two fumble recoveries and six passes defensed...

Selected to play in the 2008 Florida All-Star game... Started all four years on both sides of the ball... Registered 104 tackles, three sacks and three forced fumbles as a junior... Also lettered four years in track and field, participating in the 110-meter hurdles and the discus event.

PERSONAL: Given name Samuel Kofi Barrington... Middle name means "Friday morning"...Born in Orlando, Fla. ... Single...Has a 4-year-old daughter, Samari... Says being a good role model and creating a solid future for his daughter serves as his biggest motivation... His father, Sam, was born in Ghana and currently lives there... Spoke at elementary schools and was a volunteer coach for a Pop Warner football team during college... Enjoys spending time with family and friends, watching movies, traveling, spending time on the water and going to jazz events... Names sprinter Carmelita Jeter as his favorite athlete... Lists Law and Order: Special Victims Unit as his favorite TV show, House Party as his favorite movie and The Power of Who as his favorite book... Names Ada, a coastal town in Ghana, as his favorite place to visit... Residence: Jacksonville. Fla.



SAM BARRINGTON'S COLLEGE STATISTICS

			—I a	ckle	s—	Sac	cks		Inte	rcept	ions		Fumi	oles
Year	School GP	GS	Total	UT	AT	No '	Yds	No '	Yds	LG	TD	PD	FF	FR
2009	South Florida 13	1	41	17	24	0	0	0	0	0	0	1	0	0
2010	South Florida 13	12	65	40	25	1/2	1	0	0	0	0	3	2	1
2011	South Florida 12	12	72	45	27	21/2	17	1	30	30t	1	2	1	0
2012	South Florida	11	80	49	31	3½	28	0	0	0	0	3	2	0
Colleg	e totals (four years)49	36	258	151	107	61/2	46	1	30	30t	1	9	5	1

Tackles for loss: 2 in 2009, 6½ in 2010, 6½ in 2011, 6½ in 2012; College total: 21½.

NFL BROADCASTING POLICIES

GLOSSARY OF TERMS

- Franchised Market Television market (ADI or DMA) that has an NFL franchise (i.e., Buffalo, N.Y., or Phoenix, Ariz.).
- Secondary Blackout Market Television market in the home territory (with station[s] having signal penetration to within 75 miles of the game site) of an NFL franchise that is subject to blackout restrictions.
- Early Game Game with kickoff at 12:02 p.m. CT.
- Late Game Game with kickoff at 3:05 or 3:25 p.m. CT.

BLACKOUT POLICY

To ensure an NFL club's ability to sell all of its game tickets, and to make televised games more attractive to viewers through the presence of sellout crowds, the following policy is observed by the NFL:

For a home game to be aired locally in the franchised market and in any secondary blackout market(s), the game must be sold out 72 hours in advance of kickoff. If the game is not a sellout by the 72-hour cutoff, both the home franchised market and the secondary markets of the carrying network will air an alternate game.

NUMBER OF GAMES IN A MARKET

With regard to the number of NFL games seen in a particular market on a Sunday afternoon, there are three situations.

- An NFL franchised market (i.e., New York, Chicago, Dallas, etc.) On a week when the NFL team (or teams) in a market is on the ROAD Sunday, Monday or Thursday night, or Saturday afternoon, the market will receive three Sunday afternoon games: Two telecasts by the network with the doubleheader week and one game by the network with the single-game week. When an NFL team in the market is playing at HOME on Sunday afternoon, the market will receive two games: One game on FOX and one game on CBS, regardless of which network has the doubleheader week. That is, unless 1) the home team's assigned telecaster that day (CBS or FOX) also is on the doubleheader network and 2) the game is sold out 72 hours in advance. In that case, the three games would be the home team's and two other games in the remaining early or late window.
- All other television markets (including secondary blackout markets) Network affiliates in these markets will receive three games on Sunday afternoon, two on the doubleheader network (one early and one late) and one game on the single-game network (either early or late).

SELECTION OF GAMES TO BE TELECAST REGIONALLY

By network contract, all team road games must be telecast back to that team's home territory (franchised market and secondary blackout markets). Other than this requirement, the televising network is the sole selector of which game(s) will be aired in all markets.

VETERANS

MISC.

GREEN BAY'S 89 FIRST-ROUND DRAFT CHOICES

		Contract of the Contract of th		The Later of the L					
Year	Overall	<u>Name</u>	Pos	. School	Year	Overall	Name	Pos.	School
1936		Russ Letlow	G	San Francisco	1974		Barty Smith	RB	Richmond
1937		Ed Jankowski	В	Wisconsin	1975	9	(dealt to L.A. Rams		
1938		Cecil Isbell	В	Purdue	1976		Mark Koncar	T	Colorado
1939		Larry Buhler	В	Minnesota	1977	9	Mike Butler	DE	Kansas
1940		Hal Van Every	В	Minnesota		28	Ezra Johnson	DE	Morris Brown
1941	7	George Paskvan	В	Wisconsin	1978	6	James Lofton	WR	Stanford
1942	9	Urban Odson	Τ	Minnesota		26	John Anderson	LB	Michigan
1943		Dick Wildung	Τ	Minnesota	1979	15	Eddie Lee Ivery	RB	Georgia Tech
1944	7	Merv Pregulman	G	Michigan	1980	4	Bruce Clark	DT	Penn State
1945	11	Walt Schlinkman	FB	Texas Tech		26	George Cumby	LB	Oklahoma
1946	6	John Strzykalski	В	Marquette	1981	6	Rich Campbell	QB	California
1947		Ernie Case	QB	UCLA	1982	22	Ron Hallstrom	G	Iowa
1948	7	Earl (Jug) Girard	В	Wisconsin	1983	11	Tim Lewis	CB	Pittsburgh
1949	5	Stan Heath	QB	Nevada	1984	12	Alphonso Carreker	DE	Florida State
1950	4	Clayton Tonnemaker	С	Minnesota	1985	7	Ken Ruettgers	T	Southern Cal.
1951	5	Bob Gain	Τ	Kentucky	1986	14	(dealt to San Diego	in Mos	sy Cade trade)
1952	4	Babe Parilli	QB	Kentucky	1987	4	Brent Fullwood	RB	Auburn
1953	7	Al Carmichael	HB	Southern Cal.	1988	7	Sterling Sharpe	WR	South Carolina
1954	3	Art Hunter	Τ	Notre Dame	1989	2	Tony Mandarich	T	Michigan State
	4	Veryl Switzer	HB	Kansas State	1990	18	Tony Bennett	LB	Mississippi
1955	5	Tom Bettis	G/LE	B Purdue		19	Darrell Thompson	RB	Minnesota
1956	8	Jack Losch	HB	Miami (Fla.)	1991	19	Vinnie Clark	CB	Ohio State
1957	1	Paul Hornung	HB	Notre Dame	1992	5	Terrell Buckley	CB	Florida State
	4	Ron Kramer	Е	Michigan	1993	15	Wayne Simmons	LB	Clemson
1958	3	Dan Currie	С	Michigan State		29	George Teague	S	Alabama
1959	1	Randy Duncan	QB	Iowa	1994	16	Aaron Taylor	G	Notre Dame
1960	5	Tom Moore	HB	Vanderbilt	1995	32	Craig Newsome	CB	Arizona State
1961	12	Herb Adderley	DB	Michigan State	1996	27	John Michels	T	Southern Cal.
1962	14	Earl Gros	FB	Louisiana State	1997	30	Ross Verba	T	Iowa
1963	14	Dave Robinson	DE	Penn State	1998	19	Vonnie Holliday	DT	North Carolina
1964	13	Lloyd Voss	Τ	Nebraska	1999	25	Antuan Edwards	CB	Clemson
1965	7	Donny Anderson	HB	Texas Tech	2000	14	Bubba Franks	TE	Miami (Fla.)
	10	Lawrence Elkins	WR	Baylor	2001	10	Jamal Reynolds	DE	Florida State
1966	9	Jim Grabowski	FB	Illinois	2002	20	Javon Walker	WR	Florida State
	13	Gale Gillingham	Τ	Minnesota	2003	29	Nick Barnett	LB	Oregon State
1967		Bob Hyland	C/G	Boston College	2004	25	Ahmad Carroll	CB	Arkansas
	25	Don Horn	QB	San Diego State	2005	24	Aaron Rodgers	QB	California
1968	5	Fred Carr	LB	Texas-El Paso	2006	5	A.J. Hawk	LB	Ohio State
	26	Bill Lueck	G	Arizona	2007	16	Justin Harrell	DT	Tennessee
1969	12	Rich Moore	DT	Villanova	2008	30	(dealt to N.Y. Jets in	n draft-	day trade)
1970	2	Mike McCoy	DT	Notre Dame	2009	9	B.J. Raji	NT	Boston College
	16	Rich McGeorge	TE	Elon		26	Clay Matthews	LB	Southern Cal.
1971	9	John Brockington	RB	Ohio State	2010	23	Bryan Bulaga	Τ	Iowa
1972	7	Willie Buchanon	CB	San Diego State	2011	32	Derek Sherrod	T N	Aississippi State
	11	Jerry Tagge	QB	Nebraska	2012	28	Nick Perry	LB	Southern Cal.
1973	21	Barry Smith	WR	Florida State	2013	26	Datone Jones	DE	UCLA
1	1	7 100 100							472
100	100								





JONATHAN AMOSA FB, 5-11, 247, 10/16/90 Rookie, Washington

Signed by Green Bay as a non-drafted free agent on May 13, 2013, after participating in the Packers' rookie orientation camp on a tryout basis...A two-year letterman for the Huskies, he played in 24 games with four starts...Began his career as a walk-on linebacker before earning a scholarship in 2010 and moving to fullback in 2011... Played in all 13 games and started one as a senior in 2012, but served as the Huskies' No. 1 fullback...Totaled two receptions for 19 yards (9.5 avg.)...Helped block for RB Bishop Sankey, who rushed for 1,439 yards, the third-highest single-season total in school history, and 16 touchdowns, the second most in program annals...Opened the season with a 10-yard reception in win vs. San Diego State (Sept. 1)...Helped pave the way for Sankey to set a then-career-high with 144 rushing yards in upset win vs. No. 8 Stanford (Sept. 27)...Made a 9-yard catch vs. Southern Cal (Oct. 13)...Was the lead blocker for Sankey as he set a school bowl record with 205 rushing yards in the MAACO Bowl Las Vegas vs. Boise State (Dec. 22)...Played in 11 games with three starts as a junior in 2011...Finished the season with one reception, a 7-yard TD...Moved from linebacker to fullback at the start of the 2011 spring practice season...Served as the lead blocker for RB Chris Polk, who earned first-team All-Pacific-12 Conference honors and rushed for 1,488 yards, the second-highest single-season total in school history...In his first collegiate game, hauled in a 7-yard pass to score the first Huskies TD of the season in win vs. Eastern Washington (Sept. 3)...Helped block for Polk's 144yard, four-touchdown performance in a win vs. Arizona (Oct. 29)...Part of an offense that scored 56 points vs. Baylor in the Alamo Bowl (Dec. 29) and helped Polk rush for 147 yards and one TD...Earned a scholarship as a sophomore in 2010 but did not see any game action...Served as a scout team linebacker as a redshirt freshman in 2009...Earned his degree in American ethnic studies...Lettered three seasons at fullback and linebacker at Rainier Beach High School (Seattle)... Earned first-team All-Metro League honors at running back and second-team All-Metro League honors at linebacker from The Seattle Times as a senior in 2007...Also named secondteam All-Metro League at running back by The Seattle Times as a junior in 2006...Participated one year in track, throwing the shot put, and wrestling... Enjoys spending time at his local church...Cousin, Alameda Ta'amu, plays NT for the Pittsburgh Steelers and was also his high school and college teammate... Is close friends with Tampa Bay Buccaneers DE Daniel Te'o-Nesheim and Arizona Cardinals G Senio Kelemete...Names college teammate and Washington QB Keith Price as his biggest influence as an athlete because he endured a lot and is the toughest guy he's ever played with... Has tutored students at Aki Kurose Middle School Academy...Volunteers with Seattle's Union Gospel Mission...Lists the late Junior Seau and LaDainian Tomlinson as his favorite athletes and the Bible as his favorite book...Enjoys watching CSI: Crime Scene Investigation and any TV show his wife watches...His favorite music is Motown and favorite musical artist is Marvin Gave... Enjoys visiting Hawaii...Last name is pronounced uh-MO-sa...Married, wife's name is Alyssia...The couple is expecting their first child in August 2013...Lives in Seattle...Given name Jonathan Simpati Amosa; born in Los Angeles.



BRANDON BOSTICK TE, 6-3, 250, 5/3/89 First Year, Newberry

Re-signed by Green Bay on Jan. 14, 2013... Was on the Packers' practice squad for the entire 2012 season...Originally signed by Green Bay as a non-drafted free agent on May 30, 2012, but was released in the final roster reduction on Aug. 31, 2012... Signed to the practice squad on Sept. 2, 2012...Participated in the Packers' rookie orientation camp on a tryout basis in May 2012...A four-year letterman at wide receiver at Newberry (S.C.) College, he played in 39 games with 24 starts and finished his career near the top of the school record books in every major receiving category...Concluded his career with 136 receptions (No. 4), 1,935 yards (No. 3) and 19 receiving TDs (No. 2)...Added 122 rushing yards and three scores on 21 carries (5.8 avg.) during his career...Appeared in all 10 games with seven starts as a senior and earned second-team All-South Atlantic Conference recognition...Led the team in receptions (35), receiving yards (439) and receiving TDs (seven)...Caught five passes for 87 yards (17.4 avg.) and a season-high two TDs at Catawba (Sept. 17)...Hauled in five passes for 62 yards (12.4 avg.) and a score at Wingate (Oct. 15)...Posted a season-high 132 yards receiving on a season-best nine grabs (14.7 avg.) at Lenoir-Rhyne (Nov. 5), also matching his season high with two TD receptions...Played in nine games with seven starts as a junior and registered career bests in receptions (48), receiving yards (839) and receiving TDs (eight)... Ranked fifth in the conference in receiving yards per game (93.2) and eighth in receptions per game (5.3)... Hauled in eight passes for 91 yards (11.4 avg.) and a score vs. Valdosta State (Sept. 11)... Caught six passes for 93 yards (15.5 avg.) and a score at Samford (Sept. 16)... Earned SAC and national offensive player of the week honors for his performance at Tusculum (Oct. 9) when he caught a career-high 11 passes for a school- and conference-record 322 yards (29.3 avg.) and three TDs...His three TDs went for 37, 71 and 50 yards...Followed that up with seven grabs for 159 yards (22.7) avg.) and a score at Mars Hill (Oct. 16)... Appeared in all 10 games with four starts as a sophomore in 2009 and caught 33 passes for 458 yards (13.9 avg.) and two TDs...Posted 104 receiving yards and a TD on six receptions (17.3 avg.) at Catawba (Oct. 3)...Hauled in a season-high nine passes for a season-best 158 yards (17.6 avg.) at Wingate (Oct. 17)...Played in 10 games with six starts as a redshirt freshman in 2008...Posted 20 receptions for 199 yards (10.0 avg.) and two scores...Registered his first career TD on a 23-yard reception vs. North Greenville (Sept. 11)...Recorded his first 100-yard receiving game the next week with eight grabs for 105 yards (13.1 avg.) and a score at Midwestern State (Sept. 20)... Also played one season of basketball at Newberry, joining the team following the conclusion of his 2010 football season...Went on to appear in 19 games with five starts at forward and averaged 2.7 points per game...Was named to the South Atlantic Conference Commissioner's Honor Roll in 2007...Majored in sports management...Was an all-state and all-region selection at West Florence High in Florence, S.C., where he played WR and LB...Played in the North-South Game...Lettered four years in both football and basketball...Volunteered in college at Boys Farm, an orphanage in Newberry, S.C. ... Helped build a playground as part of the NFL/ United Way Hometown Huddle event in Milwaukee...Enjoys working out, playing video games and spending time with friends... Was a fan of Jerry Rice as a kid...Enjoys watching SportsCenter and Ridiculousness...Lists It's Your Time by Joel Osteen as his favorite book and Remember the Titans as his favorite movie... Enjoys listening to rap and R&B music...Single, lives in Florence, S.C. ... Given name Brandon Jamal Bostick; born in Florence, S.C.



MATT BROWN QB, 6-3, 225, 8/15/90 Rookie, Illinois State

Signed by Green Bay as a nondrafted free agent on May 10, 2013...A four-year letterman for the Redbirds who appeared in 46 games and started the final 45 contests of his career...Finished his career as the school's leader in pass attempts (1,455), completions (927), passing yards (10,591), passing touchdowns (78), completion percentage (63.7), passing yards per game (230.2) and total offense (10,952)...Also finished his career as the Missouri Valley Football Conference record holder for pass attempts, completions, passing yards, passing TDs and total offense...Is the only QB in school history to throw for 2,000 or more yards in four straight seasons...Started all 13 games as a senior in 2012 and earned the MVFC Offensive Player of the Year award as voted on by the league's head coaches, sports information directors and members of the media...Also earned first-team All-MVFC honors...Set single-season school records for pass attempts (439), completions (272), passing yards (3,370), passing TDs (27) and total offense (3,522)...Led the MVFC in passing yards, passing yards per game (259.2) and total offense...Also rushed 57 times for 152 yards (2.7 avg.) and seven TDs...Set a single-game school record with 473 yards and five TDs on 42-of-57 (73.7 percent) passing in doubleovertime win vs. Eastern Illinois (Sept. 15)...Also rushed for two TDs...Earned MVFC Offensive Player of the Week honors after completing 15 of 31 passes (48.4 percent) for 336 yards and one TD at South Dakota (Sept. 29)...The TD pass was a 79-yard strike to WR Donovan Harden that broke a 24-24 tie with 9:13 remaining in the win...Earned MVFC Offensive Player of the Week honors again after throwing for 225 yards and three TDs on 20-of-31 (64.5 percent) passing in win vs. No. 8 Youngstown State (Oct. 13)...Scored on a QB sneak with 2:44 remaining to give the Redbirds the lead in their 21-point comeback victory...Completed 20 of 32 passes (62.5 percent) for 322 yards and five TDs in overtime playoff victory at No. 7 Appalachian State (Dec. 1)...Started all 11 games and was named second-team All-MVFC as a junior in 2011...Threw for 2,187 yards and 18 TDs and set a single-season school record with a 65.0 completion percentage (208 of 320)...Also totaled 34 carries for 160 yards (4.7 avg.) and two TDs... Tied his career high with five TD passes and completed 12 of 17 (70.6 percent) for 286 yards in win vs. Morehead State (Sept. 10)...The following week, passed for three TDs and 155 yards on 16-of-26 (61.5 percent) passing at Youngstown State (Sept. 17)... Earned honorable mention All-MVFC honors and started all 11 games as a sophomore in 2010...Ranked second in the conference in both passing vards (2.665) and TDs (22)...Completed 221 of 344 passes (64.2 percent)... Earned conference player of the week honors after completing 23 of 30 passes (76.7 percent) for 298 yards and three TDs in the season-opening victory vs. Central Missouri (Sept. 2)...Earned College Football Performance Awards Division I FCS National Performer of the Week and FCS Quarterback Performer of the Week honors after completing 29 of 37 passes (78.4 percent) for 390 yards and establishing a career high with five TDs in 41-39 win vs. Youngstown State (Nov. 6)... Played in all 11 games and started 10, earning MVFC Freshman of the Year honors, as a redshirt freshman in 2009... Also named second-team All-MVFC and the team's offensive MVP...Set school freshman records for completions (226), attempts (352) and passing yards (2,369)...Led the conference in passing yards per game (215.4)...Threw just three interceptions in 352 attempts...Replaced QB Drew Kiel after he was injured in the season opener and started every game for the remainder of his career...Completed an 81-yard pass, the longest of his career, to current Packers WR Tyrone Walker at No. 6 Southern Illinois (Oct. 10)...Earned his degree in criminal justice...Started three years at QB for Marion (III.) High School ... Also participated two years in track, throwing the shot put and discus, competing in the long jump, high jump and 4x200and 4x400-meter relays...Passed for 6,001 yards and 57 TDs in his career...Named the 2007 Football Player of the Year by The Southern Illinoisan...Earned first-team all-state honors in Class 5A from the Illinois High School Football Coaches Association in 2007...Completed 241 of 388 passes (62.1 percent) and established school records with 2,936 passing yards and 34 TDs as a senior...Volunteered to speak to children at local elementary schools while at Illinois State...Interned with State Farm during the summer before his senior year of college... Enjoys playing golf...Lists Brett Favre as his favorite athlete... Enjoys watching The Walking Dead and reading the series, A Game of Thrones...Single, lives in Marion, III. ...Given name Matthew James Brown; born in Carbondale, III.



B.J. COLEMAN QB, 6-3, 231, 9/16/88 First Year. Tennessee-Chattanooga

Re-signed by Green Bay on Jan. 14, 2013... Was on the Packers' practice squad for the entire 2012 season...Drafted by the Packers with the second of two seventh-round selections (243rd overall and 10th QB), the last of four compensatory picks awarded to the team in the 2012 NFL Draft...Signed on May 10, 2012, but was released in the final roster reduction on Aug. 31, 2012...Signed to the practice squad on Sept. 2, 2012...A three-year letterman for the Mocs, he started all 29 games in which he appeared... Finished his career ranked either first or second in every major statistical passing category in school history...For his career at UTC, threw for 6,871 yards and 52 TDs on 579-of-1,008 passing (57.4 percent), with 31 INTs...The attempts and TD passes set new school records and he finished No. 2 in completions, yards and both 200- and 300-yard passing games... Entered his senior campaign as a preseason second-team All-Southern Conference selection...For the season, completed 137 of 225 attempts (60.9 percent) for 1,527 yards and nine TDs...Was invited to compete as a member of the East squad in the annual East-West Shrine Game, and acquitted himself well, completing 10 of 15 passes (66.7 percent) for 170 yards and a TD during the all-star game...Posted a strong performance vs. Jacksonville State (Sept. 10), throwing for a season-high 296 yards and two TDs on 23-of-33 passing (69.7) percent) in a 38-17 win...Suffered an injury to his throwing shoulder following a late hit in the first half and did not return at Georgia Southern (Oct. 8)...Returned from the shoulder injury after missing the previous four games and threw a season-high three TDs, accounting for 232 yards in the air on 26-of-39 passing (66.7 percent) vs. Wofford (Nov. 19)... Earned second-team All-Southern Conference honors from the league's coaches following the best statistical season of his career as a junior in 2010, starting all 11 games and posting career highs in yardage (2,996), touchdowns (26) and passing efficiency (137.8) on 215-of-382 passing (56.3 percent)... The touchdown total ranked second in both the conference and single-season school history, while also placing him sixth in the nation among players at the FCS level...Led the team to a 6-5 finish, giving the program its first back-to-back winning

VETERANS

seasons in 20 years... Was also elected to serve as one of three team captains for the season and was named to the Athletic Director's honor roll both semesters...Opened the season in impressive fashion, throwing for 340 yards and three TDs, with no interceptions, on 23-of-37 passing (62.2 percent) vs. Appalachian State (Sept. 4)...Eclipsed the 300-yard passing plateau yet again when he registered 375 yards and four TDs on 24-of-32 passing (75.0 percent) in a win over Eastern Kentucky (Sept. 18)...Posted a career-high 432 yards on 33-of-58 passing (56.9 percent) with two TDs in a 36-28 win at Furman (Oct. 23)... Yardage total marked a high by any player in the Southern Conference that season and third most in FCS... Followed up his personal-best passing yardage performance with a career-high five TDs against Elon (Oct. 30), completing 33 of 63 attempts (also a career high)...Threw for 210 yards and a TD on 20-of-39 passing (51.3 percent) against eventual BCS national champion Auburn (Nov. 6)... Enjoyed a productive first season as the starter in 2009 following his transfer from the University of Tennessee...Started all 11 games and finished the year having completed a career-high 227 passes on 401 attempts (56.6 percent) for 2.348 yards and 17 TDs against nine interceptions...Threw for a season-high 356 yards on 39-of-61 passing (63.9 percent), with three TDs and an INT in a come-from-behind 31-28 win vs. The Citadel (Nov. 14)...Played his redshirt freshman season at Tennessee in 2008, coming on in relief in three different contests... Made his debut, but did not attempt a pass vs. UAB (Sept. 13)... Saw his most extended action of the season at Vanderbilt (Nov. 22), completing 4 of 8 passes for 21 yards and also gaining 24 yards on seven rushing attempts (3.4 avg.)...Redshirted at Tennessee in 2007...Earned his degree in communications with a minor in business at Tennessee-Chattanooga... Lettered three times in high school as the starting QB for the McCallie School in Chattanooga...Earned first-team all-state honors from the Tennessee Sports Writers Association as a senior in 2006, while also being named the American General Mr. Football Award winner for Division II-AAA following both his junior and senior seasons...Finished his prep career holding the school's single-season and career records for passing yards and touchdowns...Led the team to the Division II-AAA state championship game in 2006 after throwing for 2,927 yards and 19 TDs on 166-of-257 passing (64.6 percent), while also rushing 51 times for 241 yards (4.7 avg.) and seven TDs during the season...Threw for 2,203 yards and 19 TDs as a junior in 2005 and 1,993 yards and 15 TDs as a sophomore in 2004...Also lettered three times as a member of the varsity baseball team, contributing as both a pitcher and outfielder... Father, Byron Sr., was an offensive lineman at Tennessee-Chattanooga from 1977-80, and his brother, Jarrod, was a TE and a teammate of his during his recent three-year stint at the school...His most memorable sports achievement is receiving the Reggie White Player of the Year Award for the state of Tennessee following his senior year of high school, an honor presented to him by the late Hall of Famer's mother. Thelma White Collier...Joined teammates in volunteering at the Community Kitchen in Chattanooga, helping to serve food to the homeless...Enjoys hunting, fishing, playing golf, being out on the lake and spending time with friends and family...Names Peyton Manning as his favorite athlete, The Replacements as his favorite movie and The Big Bang Theory as his favorite television show...Single, lives in Chattanooga, Tenn. ...Given name is Byron Elwyn Coleman Jr.; born in Chattanooga, Tenn.



SEDERRIK CUNNINGHAM WR, 5-11, 192, 7/14/89 Rookie, Furman

Signed by Green Bay as a free agent on April 15, 2013...Lettered four years at Furman, appearing in 44 games with 22 starts...Finished his career ranked No. 14 on the school's all-time receptions list (95) and tied for No. 19 in all-time receiving yards (1,196)...Also a kickoff returner, he led the team in kickoff return yards for three consecutive seasons (2009-11) and finished his career ranked No. 6 in kickoff return average (23.5 avg.).. Started all 11 games and set the school's single-season record for kickoff return yards with 853 on 32 returns (26.7 avg.) as a senior in 2011...Earned the team's Specialist Award...Finished No. 7 in single-season school annals with a 26.7-yard kickoff return average...Led the team in kickoff return yards for the third consecutive season...Also led the team with 1,210 all-purpose yards (853) kickoff return, 340 receiving, 17 rushing)...Totaled 17 receptions for 340 yards (20.0 avg.) and four TDs...Caught a 64-yard TD pass vs. Presbyterian (Sept. 24) and totaled two receptions for 82 yards (41.0 avg.) in the win...Returned a first-quarter kickoff for a career-long 96 yards and a score at Georgia Southern (Oct. 15)...The return was tied for the seventh-longest kickoff return in school history...Posted a career-long 79-yard TD reception in the upset win vs. No. 3 Appalachian State (Nov. 5)...Had one of the best games of his career in his final collegiate contest, at FBS opponent Florida (Nov. 19)... In the game, caught a 47-yard TD pass in the first quarter that gave the Paladins a 15-point lead over the heavily favored Gators...Also returned seven kickoffs for 170 yards (24.3 avg.), had a 17-yard carry and totaled a career-high 234 all-purpose vards...Started all 11 contests and led the team in kickoff return yards with 322 as a junior in 2010...Finished the season with 18 receptions for 238 yards (13.2 avg.), 10 carries for 95 yards (9.5 avg.) and 16 kickoff returns for 322 yards (20.1 avg.)...Posted five receptions for 47 yards (9.4 avg.), both season highs, at Wofford (Oct. 2)...Appeared all over the field at Appalachian State (Oct. 30), rushing twice for 41 yards (20.5 avg.), completing 1 of 2 passes for 39 yards, posting one reception for 7 yards, and returning three kickoffs for 70 yards (23.3 avg.)...Played in 10 games and led the team with 292 yards on 13 kickoff returns (22.5 avg.) as a sophomore in 2009...Recorded season highs with seven receptions for 85 yards (12.1 avg.) and a 15-yard TD at The Citadel (Oct. 24)... In the game, attempted and completed his first career pass, a 29-yard TD to WR David Hendrix...Set a career high with 193 yards on seven kickoff returns (27.6 avg.) vs. Appalachian State (Oct. 31)...Missed the game at Auburn (Nov. 7) due to the passing of his grandmother, the only game he missed in his four-year career The total was the second highest in a single game in school history...Played in 11 games and posted a career-best 33 receptions for 291 yards (8.8 avg.) and two TDs as a redshirt freshman...Also rushed 11 times for 95 yards (8.6 avg.) almost exclusively out of the "Wildcat" formation... Caught his first collegiate pass for a 54-yard TD in the seasonopening win vs. Mars Hill (Aug. 30)...Also added an 8-yard TD reception for the only multi-score game of his career... Posted career highs with 11 receptions and 89 yards (8.1 avg.) at Wofford (Nov. 22)...The 11 receptions were tied for fifth in

LONGEST OPPONENT WINNING STREAKS BROKEN BY PACKERS

On Jan. 1, 2006, Green Bay ended Seattle's 11-game winning streak. Previously, the longest streak Green Bay had ever halted was a 10-game run by the Lions, at Detroit on Nov. 25, 1934, a 3-0 final. Prior to that Seattle contest, the longest streak snapped at Lambeau Field was Denver's nine-game run in 1996.

a single game in school history...Also rushed five times for 28 yards (5.6 avg.) in the game...Competed in track during his redshirt season (2007) and won both the 100 meters (11.15) and 200 meters (21.70) at the 2008 Furman Invitational...His 22.54 200-meter time earned him eighth place at the 2008 Southern Conference Championship...Earned a degree in sociology...Played guarterback, defensive back and wide receiver for three seasons at Zephyrhills (Fla.) High, the same high school that Packers DT Ryan Pickett attended...Passed for 3,146 yards and 31 touchdowns during his high school career...Totaled 117 tackles, five interceptions and two fumble recoveries on defense...Also participated in track and basketball...Was a two-time all-county selection on the hardwood by the St. Petersburg Times...Brother, Jason, played football at Western Kentucky and Gannon University (Pa.)...Set a new school record in the triple jump (43-9) as a freshman... Volunteered with his Furman teammates to build houses for Habitat for Humanity...Spent a summer in college working in a laboratory handling sulfuric acid...Worked at a GNC store while he was out of football for a year after college...Grew up in the same town as Pickett and the two families attended the same church and became good friends when he was younger... His mother has battled adversity and overcome addiction to help support him...Has seven older brothers and sisters and became the first one to graduate college...Lists his favorite athletes as Muhammad Ali and Michael Jordan...His favorite book is Dirty Red...First name is pronounced SEH-drick... Single, lives in Zephyrhills, Fla. ... Given name Sederrik Deone Cunningham; nickname is "Sed"...born in Zephyrhills, Fla.

ANDREW DATKO

T, 6-6, 315, 8/15/90 First Year, Florida State Re-signed by Green Bay on Jan. 14,

2013...Was on the Packers' practice squad for the entire 2012 season...Drafted by the Packers with the first of two seventhround selections (241st overall and 27th tackle), the third of four compensatory picks awarded to the team in the 2012 NFL Draft...Signed on May 11, 2012, but was released in the final roster reduction on Aug. 31, 2012...Signed to the practice squad on Sept. 2, 2012...A four-year starter at left tackle for the Seminoles, he opened 40 of the 41 games he played in his career...Saw his senior season cut short after just four games due to a shoulder injury...Was named to the preseason watch lists for the Outland Trophy (top interior lineman) and the Lombardi Award (top lineman) in 2011... Was also a preseason All-Atlantic Coast Conference selection heading into the 2011 season...Recipient of an Unselfish Leadership Award at the annual team football banquet for the mentoring he provided to a young offensive line after he missed the final nine games of his senior season...Earned the Matt Schmauch Academic Award at the end of spring practice, which is given to the player who is dedicated to getting a degree, is accountable and responsible in the classroom, and works every day to be a better student...Allowed just one sack in four games as a senior...Helped the Seminoles rack up 647 yards of offense in the 62-10 victory over Charleston Southern (Sept. 10)...Protected QB E.J. Manuel as he threw for a season-high 329 yards and a season-best four TDs on 24-of-35 passing...Blocked for backup QB Clint Trickett as he connected on 24 of 38 passes for 336 yards and three TDs at Clemson (Sept. 24)...In 2010, was presented the Bob Crenshaw Award by the Tallahassee Quarterback Club as the Most Courageous Seminole...Al-

lowed just one sack and was penalized only three times in 11 starts at left tackle as a junior...Missed three contests due to a shoulder injury...Had only missed five assignments in 691 snaps...His average grade of 87 on the season was second on the team only to Rodney Hudson, a second-round pick by the Kansas City Chiefs in 2011...Helped protect current Minnesota Vikings QB Christian Ponder as he threw for 2,044 yards and 20 TDs with just eight INTs on 184-of-299 passing...Suffered a shoulder injury late at Oklahoma (Sept. 11), one that would sideline him for the next three contests and snap a streak of 27 consecutive starts...Returned to the starting lineup at Miami (Oct. 9) and helped the offense rack up 471 yards of offense in the 45-17 blowout of No. 13-ranked Hurricanes...Helped the Seminoles snap a six-game losing streak against Florida (Nov. 27) with a 31-7 victory over the Gators...Protected Ponder as he threw for 221 yards and three TDs with no INTs on 16-of-24 passing...Earned honorable mention All-ACC honors as a sophomore when he started all 13 games at LT and allowed only two sacks on the season, shutting out Georgia Tech's Derrick Morgan (Tennessee Titans), North Carolina's Robert Quinn (St. Louis Rams) and North Carolina State's Willie Young (Detroit Lions)...Was penalized just three times and recorded 24 knockdown blocks on the season...Helped the offensive line rack up 512 yards of offense in the 54-28 win at No. 7-ranked Brigham Young (Sept. 19)... Earned ACC Offensive Lineman of the Week honors for his performance in the Seminoles' 30-27 win at North Carolina (Oct. 22) after they trailed 24-6 in the second half...Blocked for Ponder as he threw for a career-high 395 yards and three TDs on 33-of-40 passing...Part of an offense that tallied 555 yards of offense in a 45-42 victory over Clemson (Oct. 31), including a career-high 186 yards on 20 carries (9.3 avg.) from RB Jermaine Thomas...Was the first FSU tackle to earn Freshman All-American recognition since Brett Williams in 1999, racking up honors from the Football Writers Association of America, Sporting News, Rivals.com and Phil Steele's College Football...Started the final 12 games of the season as a true freshman...Named the top newcomer on offense by the coaching staff...Won the freshman class academic award and was named to the All-ACC Academic Team...Helped the Seminoles rush for 281 yards in a 41-39 win at Miami (Oct. 4), highlighted by Ponder's career-high 144 yards as he became the first FSU quarterback to rush for 100plus yards in a game since Charlie Ward in 1992...Earned a B.A. in economics at Florida State...Was a first-team offense all-state selection by the FSWAA and earned all-region honors from PrepStar as a senior at St. Thomas Aguinas High School in Fort Lauderdale, Fla. ... Earned All-Broward County honors from the Miami Herald and the South Florida Sun-Sentinel... As a senior, was a member of St. Thomas' 14-1 squad that won the state title...Played in a state championship game every year of his high school career...In addition to offensive line, also played DT and TE...Was a teammate of Cincinnati Bengals DT Geno Atkins and RB Giovani Bernard, Pittsburgh Steelers T Marcus Gilbert, Washington Redskins WR Leonard Hankerson, Baltimore Ravens S Christian Thompson, Chicago Bears S Major Wright and Buffalo Bills T Sam Young... Earned two letters in basketball and one in track and field, participating in the shot put and discus...Enjoys watching and playing sports...Lists Superbad as his favorite movie, SportsCenter, Family Guy, Breaking Bad and Curb Your Enthusiasm as his favorite TV shows, and enjoys listening to the Red Hot Chili Peppers and Metallica...Lists former pro LB/DE Jason Taylor and former NBA center Alonzo Mourning as his favorite athletes when he was younger...Mother is Puerto Rican...Read to kids at schools during his time at FSU...Helped build a playground as part of the NFL/United Way Hometown Huddle event in Milwaukee...Lives in Weston, Fla. ...Given name Andrew John Datko; born in Miami, Fla.



DAVID FULTON S, 6-0, 196, 11/30/89 Rookie, Chowan

Signed by Green Bay as a nondrafted free agent on May 28, 2013...A four-year letterman at Chowan University in Murfreesboro, N.C., he played in 34 games with 23 starts after originally joining the team as a walk-on...Registered 101 tackles (66 solo), nine tackles for a loss, two sacks, six interceptions and 16 passes defensed during his career...Started all 10 games as a senior in 2012 and helped the Hawks record their most successful season in Division II program history with a 6-4 overall record and a 5-2 mark in league play...Posted 39 tackles (29 solo), five tackles for a loss, four INTs, a sack and a forced fumble on the season...His four interceptions led the team and ranked No. 2 in the league...Registered six tackles (three solo), a tackle for a loss and an interception that he returned 58 yards, a career long, at Shaw (Sept. 22)...Matched his career high with seven tackles (four solo), including a tackle for a loss, and added three passes defensed and his first career blocked punt vs. Fayetteville State (Sept. 29)...Posted four tackles (all solo), an interception and a career-best four passes defensed vs. Virginia Union (Oct. 13)...Registered three tackles (all solo) and an interception at Elizabeth City State (Oct. 20)...Recorded six tackles (four solo), a tackle for a loss and an interception in the season finale vs. Lincoln (Nov. 3)...Received an invitation to play in the DII vs. NAIA Senior Bowl in Myrtle Beach, S.C., following the season...Started nine games as a junior in 2011 and recorded 35 tackles (19 solo), four tackles for a loss, a sack, two INTs and five passes defensed...Intercepted a pass and returned it 38 yards for a TD midway through the third quarter at North Carolina-Pembroke (Sept. 10)...Posted a career-high seven tackles (three solo) and an interception at Virginia Union (Oct. 1)...Registered five tackles (two solo), a sack and a pass defensed at Lincoln (Oct. 8)...Recorded four tackles (three solo), a tackle for a loss and a season-high two passes defensed at Bowie State (Nov. 5)...Appeared in eight contests and made one start as a sophomore in 2010...Recorded 19 tackles (14 solo) and a pass defensed on the season...Posted a season-high four tackles (three solo) at The Citadel (Sept. 3)...Matched his season high with four tackles (all solo) at Elizabeth City State (Oct. 30)...Played in seven games with three starts as a redshirt freshman in 2009 and posted eight tackles (four solo) and a pass defensed...Registered two tackles (one solo) and a pass defensed vs. Fayetteville State (Oct. 3)...Earned his degree in criminal justice... Was an all-conference selection as a senior at Southeast Raleigh (N.C.) High...Posted 138 tackles, 10 tackles for a loss, 10 interceptions and 18 passes defensed during his career and saw time at CB, S and RB...Also lettered three times each in basketball and track, competing in the 100 and 200 meters and the 4x100 and 4x200 relays...Volunteered with Habitat for Humanity while he was in college...Along with other members of the football team, worked security at Richmond International Raceway and Martinsville Speedway... Enjoys spending time with family and friends, working out, and playing with his dog...Names Michael Jordan as his favorite athlete. River Monsters as his favorite television show and Remember the Titans as his favorite movie... Enjoys listening to Future, Young Jeezy and 2Pac...His younger brother, Dominique, is a sophomore defensive back at Chowan University...Grew up in the same neighborhood as Tennessee Titans G/C Leroy Harris... Single, lives in Raleigh, N.C. ... Given name David Patrick Fulton Jr.; born in Raleigh, N.C.



GARTH GERHART C, 6-1, 310, 10/21/88 First Year, Arizona State

Re-signed by Green Bay on Jan. 14, 2013... Was on the Packers' practice squad for the final week of the 2012 postseason...Originally entered the NFL as a non-drafted rookie free agent with Cleveland, signing with the Browns on May 3, 2012... Was waived by the Browns in the final roster reduction on Aug. 31, 2012...Signed to the Browns' practice squad on Sept. 2, 2012, before his contract expired at the end of the season...Signed to the Packers' practice squad on Jan. 8, 2013...Lettered four years for the Sun Devils, playing in 39 career games with 35 starts (including 31 consecutive) at center and both guard positions... Earned Hard Hat player recognition three times for his work in ASU's offseason strength and conditioning program... Was named a team captain as a senior... Was invited to the 2012 Senior Bowl and practiced with the North squad before suffering a finger injury prior to the game...Started all 13 games at center in 2011, earning second-team All-Pacific-12 honors and helping Arizona State reach their first bowl game in four seasons...Was named to the preseason watch lists for the Rimington Trophy and the Outland Trophy...Snapped for QB Brock Osweiler, who set single-season school records for passing yards (4,036), completions (326) and attempts (516) in 2011...Osweiler was selected in the second round of the 2012 NFL Draft (57th overall) by the Denver Broncos...Also helped block for RB Cameron Marshall, who rushed for 1.050 yards and matched a single-season school record with 18 rushing touchdowns in 2011...Helped the offense start the 2011 season with a dominant performance vs. California-Davis (Sept. 1), as the Sun Devils rushed for 217 yards and three touchdowns and passed for 300 yards and two touchdowns in a 48-14 victory... Started the following week in the win over No. 19-ranked Missouri (Sept. 9), helping the Sun Devils accumulate 388 yards and four TDs in the air, along with 104 yards on the ground... Blocked for Osweiler's career-best 487-yard performance vs. Arizona (Nov. 19)...Started all 12 games at center in 2010... Centered for the second-best pass offense in the Pac-12, totaling 3,437 yards...Recorded his first career reception off a deflected pass in win vs. Northern Arizona (Sept. 11)...Helped Arizona State tally a season-high 597 total yards (387 pass, 210 rush) vs. No. 5-ranked Oregon (Sept. 25)...Blocked for an offense that totaled 595 yards (384 pass, 211 rush) and 55 points in win vs. UCLA (Nov. 26)...Appeared in eight games in 2009, starting seven, including two at center and five at right guard...Started at center vs. No. 12-ranked Southern California (Nov. 7) as the offense passed for 266 yards...Participated in six games, starting the final three in 2008 as a redshirt freshman...Made his collegiate debut in a 41-17 win vs. Stanford (Sept. 6)... Started his first collegiate game vs. Washington State (Nov. 15), blocking for a Sun Devils offense that passed for 257 vards and rushed for 141 more...Earned his bachelor's degree in U.S. history and his master's degree in secondary education...Lettered four years at Norco (Calif.) High School...Was a co-recipient of the 2006 Most Valuable Player of the C.I.F. Eastern division as an offensive lineman... Also lettered three years in baseball, one in track and one in basketball...Brother, Toby, is a running back for the Minnesota Vikings and was runner-up for the 2009 Heisman Trophy while playing at Stanford... Helped block for Toby as he set the California high school state rushing record with 9,662 career yards...Father, Todd, was his high school coach and played RB for the Denver Gold of the USFL in 1985...His father also played collegiately at Cal State Fullerton from 1981-84...Says

IISC.

his father and brother have been the biggest influence on him as an athlete because they taught him everything he knows about football...Has triplet younger sisters that all played collegiate softball, Teagan and Kelsey at Stanford and Whitley at Cal Poly San Luis Obispo...Enjoys fishing, hiking and watching movies...His favorite movie is Wedding Crashers...Lists former Packers C Jeff Saturday as his favorite athlete...Last name is pronounced GARE-hart...Single, lives in Norco, Calif....Given name Garth Gant Hallquist Gerhart; born in Corona, Calif.



ALEX GILLETT WR, 6-1, 214, 5/17/91 Rookie, Eastern Michigan

Signed by Green Bay as a non-drafted free agent on May 22, 2013...A four-year letterman for the Eagles, he played both QB and WR during his time at Eastern Michigan, starting 30 games under center throughout his career and making three starts at wideout during his senior campaign...Finished his college career ranked third in school history with 6,836 total offensive yards...Threw for 4,448 and 35 TDs, rushed for 2,388 yards and 14 TDs on 506 carries (4.7 avg.), and caught 14 balls for 132 yards (9.4 avg.) and one TD during his career...Earned honorable mention Academic All-Mid-American Conference recognition as a senior in 2012...Appeared in all 12 games as a senior, making three starts at guarterback and three starts at wide receiver...Finished the season with 548 yards passing, 402 yards rushing and 132 yards receiving while adding five touchdown passes, four rushing scores and a receiving touchdown...Threw for 186 yards and three scores, and added 81 yards and a TD on 11 carries (7.4 avg.) at Ball State (Aug. 30)...Rushed for 162 yards (11.6 avg.) and two TDs, threw for 77 yards and a score and caught two passes for 11 yards (5.5 avg.) vs. Central Michigan (Nov. 10)...Named to the 2011 Academic All-MAC Team as a junior...Started all 12 games at quarterback for the second consecutive season, throwing for 1,504 yards and 14 touchdowns...Rushed for a team-high 736 yards on 169 carries (4.4 avg.) and added three rushing TDs...Scored the game-winning touchdown on a 30yard run in overtime at Central Michigan (Oct. 15)...Threw for a career-high four TDs vs. Ball State (Nov. 5), a game in which he also posted 126 yards rushing on 18 carries (7.0 avg.)... Was named the MAC's Male Scholar-Athlete of the Week, an award presented to a MAC student-athlete who has a cumulative grade point average of 3.0 or higher and performs well during the week's athletic competition, after tying his previous career-high with four touchdown passes and setting a new career-high with 234 yards passing vs. Buffalo (Nov. 12)... In 2010, started all 12 games at QB for the first time in his college career, received the James M. "Bingo" Brown Award as the team's most valuable offensive player and was named to the MAC All-Academic Team with a 3.72 GPA as a chemistry major...Completed 127 of 229 passes for 1,633 yards and 13 TDs while leading the team with 766 rushing yards on 179 carries (4.3 avg.) and five scores...Recorded season-high totals in every major statistical category in a 41-38 doubleovertime win at Ball State (Oct. 16), throwing for 225 yards and three TDs, including the game-winner in overtime, while adding 189 yards and two TDs on 35 carries (5.4 avg.)...As a true freshman in 2009, saw his first collegiate action at Michigan (Sept. 19) following an injury to starter Andy Schmitt... Appeared in nine games during his freshman campaign and started the final three contests of the season...Led the team with 763 yards passing despite starting a mere three games and finished second on the team with 484 yards rushing on 95 carries (5.1 avg.)...Graduated from Clyde (Ohio) High School and recorded a 3.969 GPA...Was named to the all-state academic team in football and earned all-league academic honors four times in football, three times in basketball and baseball, and once in track...Became the first-ever athlete to be named conference Player of the Year twice in football, following his junior and senior seasons... Holds all of Clyde's career passing records, completing 345 passes for 5,539 yards and 65 touchdowns and rushing for 2,104 yards and 38 touchdowns...Was named The Associated Press Division III Player of the Year as a junior after throwing for 2,773 yards with 38 touchdowns and running for 203 yards and two scores...Lists Kobe Bryant as one of his favorite professional athletes and How I Met Your Mother and Dexter as his favorite TV shows...Enjoys watching John Wayne movies and playing beach volleyball...Credits his mother for influencing him as an athlete, citing their competitive relationship as one of the reasons for his success...Has traveled throughout Europe and visited the Colosseum during a trip to Rome...Last name is pronounced jill-LET...Single, lives in Green Springs, Ohio...Given name Alex Robert Gillett; born in Fremont, Ohio.

NICKNAME ORIGIN

In the Green Bay Press-Gazette on Aug. 29, 1919, two weeks before the team's first organized game, sports editor and Packers co-founder George Calhoun first publicly identified the team as the "Indian Packers."

Curly Lambeau received \$500 from his employer, the Indian Packing Co., for uniforms and equipment, and for use of the company's lot for practice. In exchange, Lambeau and Calhoun agreed to call the team "Packers." Early fans, many of whom were working-class citizens, immediately embraced the name, widely publicized by Calhoun.

Calhoun also called them simply "Indians" briefly in 1919, but that moniker seemed to fold with the company, soon purchased – along with the team – by Acme Packing Co. in 1921, the team's first season in what is now the NFL, its owners had "Acme Packers" put on the jersey, setting the name in stone.

While "Packers" has served as the primary nickname since the team's embryonic stages, fans and sportswriters also have called them the Big Bay Blues, or the Bays. Lambeau in 1922 applied with the name "Blues," but public opinion quickly vetoed him.

A **packer** is someone who works at a packing house, an establishment for slaughtering, processing and packing livestock into meat, meat products and byproducts. "Green Bay Packers" is the longest-standing team name in NFL history.

LONGEST-STANDING TEAM MONIKERS, MAJOR LEAGUE SPORTS, NORTH AMERICA

eam	, Sport First year und	der current name			
	"Cincinnati Reds," baseball	. 1878	Team, Sport	First year under	current name
	"Pittsburgh Pirates," baseball	. 1891	"New York Yankees," baseball		1913
	"St. Louis Cardinals," baseball	. 1900	"Cleveland Indians," baseball		1915
	"Detroit Tigers," baseball	. 1901	"Montreal Canadiens," hockey	y	1917
	"Chicago Cubs," baseball	. 1902	"GREEN BAY PACKERS," foot	tball	1919
	"Chicago White Sox," baseball	. 1904	"Chicago Bears," football		1922
	"Boston Red Sox," baseball	. 1907	"New York Giants," football		1925



C, 6-1, 311, 1/30/91 Rookie, Texas A&M

Signed by Green Bay as a nondrafted free agent on May 10, 2013...A four-year letterman and starter for the Aggies who appeared in 51 games and finished his career with 48 consecutive starts...Blocked for an offense that finished in the top half of the conference in scoring, rushing, passing and total offense in each of his four seasons...Moved from guard to center after his sophomore campaign...Started all 13 games as a senior in 2012 and centered a record-setting offense that led the Southeastern Conference in scoring (44.5), rushing (242.1), passing (316.5) and total offense (558.5)...The marks ranked fourth, 11th, 14th and third in the nation, respectively...Anchored an offensive line that helped QB Johnny Manziel become the first freshman to win the Heisman Trophy in the 77-year history of the award... Helped pave the way for Manziel to become the first freshman, and only the fifth player in FBS history, to have 3,000 passing yards and 1,000 rushing yards in a season...Snapped for Manziel as he set the single-game school passing record with 453 yards in 58-10 win vs. Arkansas (Sept. 29)...Protected Manziel as he passed for 395 yards and rushed for 181 more as the Aggies scored 59 points in win at No. 23-ranked Louisiana Tech (Oct. 13)...Blocked for an offense that totaled 671 yards and 63 points in win at Auburn (Oct. 27)...Centered for a balanced offensive attack that rushed for 361 yards and passed for 332 at No. 15 Mississippi State (Nov. 3)...Helped the Aggies score 29 points in upset win at eventual BCS national champion and No. 1-ranked Alabama (Nov. 10)...The scoring output was the most points allowed by Alabama that season...Earned honorable mention All-Big 12 honors for the third consecutive season and in his first season at center, starting all 13 games as a junior in 2011... Snapped for an offense that finished in the top 25 nationally in four categories, including scoring (39.1), rushing (199.2), passing (291.1) and total offense (490.2)...The marks for scoring, passing and total offense set school records at the time...Led an offensive line that topped the Big 12 and ranked fourth nationally with just nine sacks allowed in 13 games...Centered for QB Ryan Tannehill, who set school records for passing yards (3,744), attempts (531) and completions (327)...Helped RB Christine Michael rush for 230 yards and three TDs, the third-highest single-game rushing total in school annals, vs. No. 18 Arkansas (Oct. 1) at Cowboys Stadium...Protected Tannehill as he threw for 415 yards and six TDs vs. No. 20 Baylor (Oct. 15)... Blocked for RB Cyrus Gray as he rushed for 218 yards and two TDs at No. 14 Kansas State (Nov. 12)...Started all 13 games at right guard as a sophomore in 2010 and earned honorable mention All-Big 12 honors...Helped the offense finish fifth in the Big 12 and 22nd nationally with an average of 447.6 yards per game...Blocked for QB Jerrod Johnson as he threw for 349 vards and four TDs vs. Louisiana Tech (Sept. 11)...Protected Johnson as he completed a school-record 40 passes and threw for 409 yards and five TDs at Oklahoma State (Sept. 30)...Blocked for Tannehill as he set a then-school record with 449 passing yards in his first career start at QB, a win vs. Texas Tech (Oct. 30)...Played in 12 games and started nine as a true freshman in 2009...Earned honorable mention All-Big 12 honors, and was named to the freshman All-America second team by CollegeFootballNews.com and ESPN.com's Big 12 All-Freshman team...Started one game at left guard but finished the season with eight consecutive starts at right guard...Helped the Aggies score 31 points in his first career start vs. No. 15 Oklahoma State (Oct. 10)...Earned his degree in university studies...Lettered four seasons at East St. John High School (Reserve, La.), where he played right tackle and defensive tackle...Earned first-team all-state honors for Class 5A from the Louisiana Sports Writers Association...Also participated in track for four years, throwing the shot put and discus...Worked at Gatorade sports camps during summers in college...Enjoys watching TV, football and playing video games...Says the victory over No. 1 Alabama in 2012 is his most memorable sports achievement...Met eight-year NFL veteran Billy Yates at Texas A&M, who helped him improve his technique his senior season...Lists LeBron James, Peyton Manning and Ray Lewis as his favorite athletes Enjoys watching SportsCenter and Martin...His favorite musical artists are Lil Wayne and Lil Boosie...Single, lives in Reserve, La. ... Has an infant daughter, Paityn... Given name Patrick James Lewis Jr.; born in Metairie, La.



CB, 5-10, 188, 3/31/89 First Year, Houston

Signed by Green Bay as a free agent on April 2, 2013...Entered the NFL as a non-drafted free agent with the Buffalo Bills on July 28, 2011... Was released by Buffa-Io on Aug. 29, 2011... Played six games with the Hamilton Tiger-Cats of the Canadian Football League in 2011, but did not record any statistics...A four-year letterman for the Cougars, he played in 38 games with 11 starts...Finished his career with 85 tackles (53 solo), 21 passes defensed and eight interceptions, including two returned for touchdowns...Played in all 12 games, starting two, as a senior in 2010...Made 38 stops (28 solo), including three for loss...Also tallied six passes defensed, three interceptions and a forced fumble...Played an active role near the line of scrimmage in the season opener vs. Texas State (Sept. 4), recording three tackles (two solo), including two for a total loss of 11 yards, and a pass breakup... Tallied five tackles (three solo) and his first interception of the season, returning it 19 yards at UCLA (Sept. 18)...Played the best game of his senior season the following week vs. Tulane (Sept. 25), when he intercepted two passes, including a 42-yard return for a TD that put the game out of reach with 2:50 remaining in the fourth guarter... Started his final collegiate game, at Texas Tech (Nov. 27), and posted a career-high five solo stops...Appeared in eight games with two starts in 2009...Started at cornerback in the Cougars' stunning 45-35 upset at No. 5 Oklahoma State (Sept. 12)... Made two tackles in the game, helping the Cougars defense limit an explosive offense that featured two future first-round NFL draft picks in WRs Dez Bryant (Dallas) and Justin Blackmon (Jacksonville)...Helped the Cougars defense limit them to less than 100 yards receiving each...Recorded a season-high three stops (two solo) at Tulane (Oct. 17)...Played in 10 games with four starts as a sophomore in 2008... Tied for the team lead with four interceptions, including one for a TD, and totaled 23 tackles (13 solo) and five passes defensed...Returned an interception for 65 yards in a win vs. Alabama-Birmingham (Oct. 9)...Had a memorable game vs. Tulsa (Nov. 15), posting career highs in both tackles (six, four solo) and interceptions (three)...His three interceptions were the most by a UH player in a single game since 2004...Returned one of the interceptions for a 69-yard TD, his first collegiate TD and the longest return of his career... One of two Cougars to earn Conference USA All-Freshman team honors from both the coaches and media as a true freshman in 2007...Appeared in eight games and made three starts... Recorded his first career interception vs. Rice (Oct. 13) and

returned it 4 yards...Also had two passes defensed in the contest...Made a season-high three stops (two solo) at Tulsa (Nov. 10)...Earned his degree in business management...Lettered four years at Madison (Houston) High, the same high school attended by Packers college scout Alonzo Dotson...Named to the Houston Chronicle Area Top 100 team as a senior... Earned first-team all-district honors as a junior...Finished his prep career with 25 tackles, four interceptions, two forced fumbles, two fumble recoveries and a sack...Enjoys meeting with the homeless and bringing a smile to their day...Visited kids who have terminal illnesses at Texas Children's Hospital...Enjoys lifting weights and reading...Cousin, Jason Jack, was a DE at Texas A&M from 2004-06...Scored three touchdowns (interception return, blocked field goal return and fumble return) in the Eastham Energy All-Star Game in Phoenix in 2011, calling the performance his most memorable sports achievement...Overcame adversity when his mother passed away while he was in college...Lists LeBron James, Michael Jordan, Mike Tyson and Floyd Mayweather as his favorite athletes...His favorite author is Napoleon Hill and his favorite book is Think and Grow Rich... Single, lives in Houston...Has a 3-year-old son, Aiden...Given name Loyce Carlton Means Jr.; born in Houston.



ANDY MULUMBA LB, 6-3, 260, 1/31/90 Rookie, Eastern Michigan

Signed by Green Bay as a non-drafted free agent on May 10, 2013... A four-year letterman for the Eagles, he played in all 48 games with 31 starts during his career...

Totaled 143 tackles (46 solo), 4½ sacks, four forced fumbles and a fumble recovery...Earned second-team All-Mid-American Conference honors as a senior in 2012 after starting all 12 games on the defensive line...Recorded 73 tackles (27 solo), seven for loss, two forced fumbles and one sack...Also ranked second on the team with seven stops for loss...Earned four team awards at the end-of-year banquet, including Team MVP, John E. Borowiec Most Valuable Defensive Player Award, Harold E. Sponberg Lineman Scholar-Athlete Award and E-Gridiron Group Leadership Award...Established a then-career high with nine tackles (three

solo) vs. Illinois State (Sept. 8)...Posted five tackles (four solo), including two for loss, and a sack at Bowling Green (Oct. 27)... Recorded a career-high 11 stops (five solo) and forced a fumble vs. Central Michigan (Nov. 10)...Forced fumble came on the first play from scrimmage and led to an Eagles touchdown...Started all 12 games on the defensive line and totaled 51 tackles (19 solo), 3½ sacks and two forced fumbles as a junior in 2011... His 7½ tackles for loss ranked fourth on the team...Posted five tackles (two solo) at Michigan (Sept. 17)...Tallied seven tackles (two solo) with one for loss and a sack at Toledo (Oct. 8)...Had the most productive day of his career at Kent State (Nov. 19), matching his season high with seven stops (four solo), including two for loss, and adding two sacks and a forced fumble...On the first possession of the game, he sacked Golden Flashes QB Spencer Keith and forced a fumble that was recovered by the Eagles; Eastern Michigan kicked a field goal moments later to take an early lead...Played in all 12 games and started five at DE as a sophomore in 2010...Recorded 17 tackles (nine solo). including two for loss, and one fumble recovery... Totaled a season-high three tackles (two solo) at Vanderbilt (Oct. 9)...Posted his best game of the season in a thrilling overtime victory at Ball State (Oct. 16) with three tackles (two solo), including one for loss, and a fumble recovery...Played 12 games and started two as a true freshman in 2009...Both starts came at linebacker... Recorded a season-high five tackles (two solo) and one for loss in his second career start at Northern Illinois (Nov. 5)...Earned his degree in business management...Lettered two seasons at linebacker at Cégep du Vieux Montréal in Québec...Helped his team win the Canadian national championship game, the Bol D'Or Championship, and earned defensive MVP honors for the contest...Also represented Team Québec at the U19 Coupe Football Canada Cup in 2007 and 2008...Was born and spent most of his childhood in the Democratic Republic of the Congo, where he grew up playing soccer...His family moved to Québec when he was 12 years old and he began playing football at age 14 after being encouraged by friends...When he arrived at Eastern Michigan, he barely spoke English... Enjoys reading, playing basketball and watching movies...Says Michael Jordan is his biggest influence because of his tenacity, competitiveness and desire to be great...Lists Jordan and Lionel Messi as his favorite athletes, Martin and The Fresh Prince of Bel-Air as his favorite TV shows and The Other Guys as his favorite movie...His favorite book is Long Walk to Freedom, an autobiography by Nelson Mandela...Enjoys listening to reggae and rumba music...Last name is pronounced moo-LOOM-bah...Single, lives in Gatineau, Québec...Given name Andy Leon Mulumba Kabaluapa; born in Luputa, DR Congo.

wboys

vice)

teelers

STRENGTH OF SCHEDULE, PACKERS HISTORY

Phil Bengtson, Vince Lombardi's hand-picked replacement, might have dealt with more pressure in 1970 than anyone who's ever coached the Packers. That season, his third and final as Green Bay head coach, ended at 6-8, with losses in four of his last five games (all on the road). What's more, Bengtson faced the toughest schedule ever thrown at the Packers. The toughest schedules in team history, based on opponent records at the end of that season:

	W	L	Pct	Packers Finish	Notable opponents
1970	113	74	.604	6-8-0, tied for third, division	Super Bowl V champion Colts (twice), NFC champion Cov
1921	21	14	.600	3-2-1, tied for sixth, league	League champion Chicago Staleys (9-1-1) in season finale
1933	84	57	.596	5-7-1, third in division	Both NFL title participants (Bears & Giants) twice
1926	79	55	.590	7-3-3, fifth in league	14-1-2 league champion Frankford Yellow Jackets
1953	82	58	.586	2-9-1, sixth in conference	10-2 NFL champion Lions (twice), 11-1 Browns
1957	81	63	.563	3-9-0, sixth in conference	Only one team with eventual losing record: Bears (5-7, tw
1954	77	60	.562	4-8-0, fifth in conference	9-2-1 conference champion Lions (twice)
1935	70	57	.551	8-4-0, second in division	9-3 Giants, 7-3-2 NFL champion Lions (twice)
1975	107	89	.546	4-10-0, tied for third, div.	12-2 Vikings (twice), 12-2 Rams, Super Bowl champion St.
1958	76	64	.543	1-10-1, sixth in conference	NFL champion Colts (9-3, twice); Rams (8-4, twice)

NOTE — Like league standings, ties are not figured in opponents' winning percentage from 1921-71.

VETERANS



JAMES NIXON CB, 6-0, 186, 2/2/88 First Year, California (Pa.)

Re-signed by Green Bay on Jan. 14, 2013...Was on the Packers' practice squad for the final 14 weeks of the regular season and both playoff games in 2012... Originally entered the NFL as a non-drafted rookie free agent with Arizona, signing with the Cardinals on May 11, 2012... Was waived by the Cardinals on Aug. 25, 2012...Signed to the Packers' practice squad on Sept. 20, 2012...Lettered three seasons at Temple before transferring to California (Pa.) for his senior campaign...Was named preseason fourth-team All-Mid-American Conference by Phil Steele's College Football and College Football Performance Awards preseason Kickoff Returner of the Year in 2011 before his transfer...Appeared in 12 games with two starts for the Vulcans in 2011... Recorded 14 tackles (eight solo), one pass breakup, and returned three kickoffs for 59 yards (19.7 avg.) as a senior... Made his first start at the school and recorded one solo tackle in win over Clarion (Sept. 24)...Returned a kickoff for a season-high 25 yards at Lock Haven (Oct. 1)...Tallied two tackles (one solo) and one pass breakup at Slippery Rock (Oct. 15)...Totaled a seasonhigh three stops (two solo) vs. Elizabeth City State (Nov. 19)... Earned several preseason honors heading into the 2010 season at Temple, including first-team All-MAC by Phil Steele's College Football, All-MAC honoree at kickoff returner by Blue Ribbon and was named to the inaugural Paul Hornung Award watch list...Earned third-team All-MAC honors at kickoff returner by Phil Steele's College Football in 2010...Played in all 12 games, appearing on offense, defense and special teams for Temple...Rushed for 107 yards on nine carries (11.9 avg.), the third-highest rushing total on the team behind current Baltimore Ravens RB Bernard Pierce and QB Matt Brown... Recorded 12 tackles (seven solo)...Ranked third in the MAC in kickoff-return average, gaining 561 yards on 24 returns (23.4 avg.)...Led the team in rushing with 64 yards on two carries (32.0 avg.), including a 51-yard gain at No. 20-ranked Penn State (Sept. 25)... Totaled 142 all-purpose yards the following week at Army (Oct. 2), rushing twice for 10 yards (5.0 avg.) and returning five kickoffs for 132 yards, including a 51-yard return...The long return sparked the Owls to score 29 straight points, eliminating a 15-point deficit as they won 42-35... Posted a season-high four tackles (one solo) the next week vs. Northern Illinois (Oct. 9), and continued to show his versatility with one carry for 12 yards and a kickoff return for 18 yards... Recognized as the team's special teams MVP in 2009...Named second-team All-MAC by Phil Steele's College Football and twice earned CFPA Honorable Mention Kick Returner of the Week accolades (Sept. 28, 2009 and Nov. 1, 2009)...Appeared in all 13 games with nine starts as a sophomore...Contributed in all three phases of the game, rushing 14 times for 105 yards (7.5 avg.) and one TD, catching 12 passes for 327 yards (27.2

avg.) and two TDs, returning 17 kickoffs for 297 yards (29.2 avg.) and two TDs, and making eight tackles (seven solo)... Totaled 929 all-purpose yards with five TDs...His two kickoff returns for touchdowns set a single-season school record... Opened the season with his first career touchdown, a 75-yard reception vs. Villanova (Sept. 3)...Returned two kickoffs for 106 yards (53.0 avg.), including a 92-yard touchdown, caught one pass for 48 yards, rushed once for two yards and tallied two tackles (both solo) in win vs. Buffalo (Sept. 26)...Set a school and stadium record with a 100-yard kickoff return for a touchdown at Navy (Oct. 31)...Played in all 12 games with one start as a true freshman in 2008...Had 19 carries for 110 yards (5.8 avg.), one reception for 46 yards, two kickoff returns for 52 yards (26.0 avg.) and two tackles (both solo)... Made his collegiate debut at Army (Aug. 29) and rushed for 9 yards and a first down on his first touch...Carried three times for 53 yards (17.7 avg.) with a long of 43 vs. Western Michigan (Sept. 27)...First start came the next week vs. Miami (Ohio) (Oct. 4) as he rushed three times for 16 yards (5.3 avg.)... Majored in journalism...Played one season at Bridgton Academy (Maine) following high school...Attended Hyde Leadership School (Hamden, Conn.), where he played running back, defensive back and kick returner...Totaled 160 carries for 1,532 yards (9.6 avg.) and 19 TDs as a senior...Led the team to back-to-back 12-0 seasons and state championships as a junior and senior...Also competed in track and won the New England championship in the 100 meters two years in a row, totaling five state titles in track...Volunteered with his Temple teammates to pick up trash alongside Philadelphia streets... Also volunteered as a summer-camp counselor to get kids physically active...Brother, Brandon McLean, played WR at Connecticut from 2004-06...Brother, Lionel Nixon Jr., played CB at Maine from 2005-08...Lists his three older brothers as his biggest influence because he always wanted to mimic them and they helped raise the goals he set for himself...His mother is part Irish...Lists his favorite athletes as LeBron James and Deion Sanders...Enjoys watching Family Guy, Martin and The Fresh Prince of Bel-Air...His favorite book is The Chocolate War...Single, lives in New Haven, Conn. ...Given name James Anthony Nixon; born in New Haven, Conn.



PACKERS WHO HAVE WON THE HEISMAN TROPHY Year Plaver Pos In Green Bay 1941 **Bruce Smith** В Minnesota 1945-48 1956 Paul Hornung 1957-62, 64-66 Notre Dame 1990 Tv Detmer OB **Brigham Young** 1992-95 Desmond Howard Michigan 1991 WR 1996, 99 1996 Danny Wuerffel QB Florida 2000 1997 Charles Woodson CB Michigan 2006-12

2012 REVIEW



RB, 5-10, 211, 8/12/91 Rookie, Kansas State

Signed by Green Bay as a non-drafted free agent on May 10, 2013...A two-year letterman for the Wildcats, he played in 21 games with three starts during his career...Totaled 96 carries for 477 yards (5.0 avg.) and two touchdowns and caught seven passes for 44 yards (6.3 avg.) and a touchdown...Played in 11 games with two starts as a senior in 2012 as he helped the Wildcats win the Big 12 championship for the first time since 2003 and just their second conference title since 1934...Rushed 60 times for 333 yards (5.6 avg.)...Posted seven carries for 62 yards (8.9 avg.) in win vs. intrastate rival Kansas (Oct. 6)...Rushed five times for 16 yards (3.2 avg.) and added a 7-yard TD reception on a shovel pass in win vs. Texas Tech (Oct. 27)...Recorded career highs with nine carries for 72 yards (8.0 avg.) in win vs. No. 24 Oklahoma State (Nov. 3)...Finished his collegiate career with seven rushes for 47 yards (6.7 avg.) and a 12-yard reception in the Fiesta Bowl vs. Oregon (Jan. 3)...Saw action in 10 games with one start as a junior in 2011...Rushed 36 times for 144 yards (4.0 avg.) and two TDs...Carried five times for 33 yards (6.6 avg.) and his first career TD in thrilling 36-35 win vs. Baylor (Oct. 1)...In the game, scored on a 12-yard run on the first drive of the second half, giving the Wildcats a 26-21 lead... Set season highs with eight carries for 61 yards (7.6 avg.) in win at Kansas (Oct. 22)...Recorded four carries for 12 yards (3.0 avg.) and a 5-vard TD at No. 3 Oklahoma State (Nov. 5)... Played his sophomore season in 2010 at Hutchinson Community College (Kan.) and earned All-Midlands Region honors from PrepStar... Appeared in 11 games and rushed for 834 yards and nine TDs on 155 carries (5.4 avg.) and nine TDs and caught 10 passes for 71 yards (7.1 avg.)...Also completed 12 of 26 passes (46.1 percent) for 281 yards and six TDs with no interceptions...Earned Jayhawk Conference Offensive Player of the Week honors after he rushed 16 times for 228 yards (14.3 avg.) and four TDs in win at Highland CC (Sept. 18)... Topped 100 yards again vs. Garden City CC (Oct. 16) with 153 yards and one TD on 21 carries (7.3 avg.)...Played 11 games at quarterback for Hutchinson as a true freshman in 2009...Completed 85 of 170 passes (50.0 percent) for 1,226 yards and 11 TDs with six INTs...Also recorded 103 carries for 365 yards (3.5 avg.) and seven TDs...Made his collegiate debut at Northwestern Oklahoma A&M (Aug. 29) and went 11 for 21 passing (52.4 percent) for 124 yards and two TDs... Also rushed five times for 21 yards (4.2 avg.)...Passed for three TDs and 126 yards on 8-of-11 passing (72.7 percent) vs. Coffeyville CC (Oct. 10) and also tallied 14 carries for 18 yards (1.3 avg.) and a TD...Set a career high with 249 yards on 9-of-14 passing (64.3 percent) and two TDs vs. Garden City CC (Oct. 31)...Added a TD and 31 yards on six carries (5.2 avg.) in the game...Majored in social science...Lettered two years at Cairo (Ga.) High School...Started both seasons at quarterback and cornerback for the Syrupmakers and led them to a 27-2 record and two state championship games... His team won the Georgia Class AAA championship as a senior in 2008...In the game, passed for two TDs and rushed for a 78-vard score... Was named Offensive Player of the Year for Class AAA in 2008 by the Atlanta Journal-Constitution... Also participated two years in track...Enjoys playing video games, lifting weights and playing basketball... Says winning the state championship was his most memorable sports moment...Was a junior-college teammate of 2013 first-round draft pick and Minnesota Vikings WR Cordarrelle Patterson... Played on the same high school team as Dallas Cowboys S

J.J. Wilcox...Lists his mother as his biggest influence because she has always bent over backwards to provide for him...His favorite TV show is SportsCenter and his favorite movie is The Notebook...Single, lives in Cairo, Ga. ...Given name Angelo Dondee Pease; nickname is "AP"...Born in Thomasville, Ga.



GILBERT PEÑA

DT, 6-2, 330, 11/15/86 Rookie, Mississippi

Signed by Green Bay as a non-drafted free agent on May 10, 2013...A two-year letterman for the Rebels, he played in 23 games with six starts...Finished his career with 45 tackles (19 solo) and 71/2 tackles for loss and participated in the inaugural Raycom College Football All-Star Classic following his senior season...Played in all 13 games with six starts as a senior in 2012...Posted 34 tackles (14 solo) with 61/2 tackles for loss and two sacks...Helped the Rebels defense lead the Southeastern Conference in tackles for loss (7.9 per game) and rank second in sacks (2.9 per game)... Those per-game averages ranked No. 4 and No. 11 in FBS, respectively...Recorded three tackles (one solo), two for loss and added his first career sack in win vs. Texas-El Paso (Sept. 8)...Posted two solo tackles, including one for loss, and a sack in win vs. Auburn (Oct. 13)... Established a career high with six stops (two solo) in a start at No. 6 Georgia (Nov. 3)...Matched his career high with six tackles (three solo), including one for loss, in win vs. No. 24 Mississippi State (Nov. 24)...Finished the season with a career-high four solo tackles, including one for loss, in BBVA Compass Bowl win vs. Pittsburgh (Jan. 5)... Played in 10 games and posted 11 tackles (five solo), including one for loss, as a junior in 2011...Posted three stops (one solo) vs. LSU (Nov. 19)...Recorded a season-high four tackles (two solo) and one for loss at Mississippi State (Nov. 26)... Played eight games at ASA College (N.Y.) as a sophomore in 2010 and earned first-team All-Northeast Football Conference honors...Ranked fourth on the team with 41 tackles (27 solo), 17 stops for loss, five sacks and one forced fumble... Established a season high with eight tackles (five solo) and a sack vs. Dean College (Sept. 18)...Recorded a season-high two sacks and eight tackles (six solo) at Lackawanna (Oct. 16)...Played in six games as a freshman in 2009...Earned his degree in criminal justice from Mississippi in May 2013...Lettered three years at Saunders High School in Yonkers, N.Y. ... Took four years off from football after graduating high school to help provide for his family after his mother, Susan Cruz, was diagnosed with cancer...During that time, worked as a prep cook in a senior-living center and at a heating and plumbing supply warehouse...Lists his mother as his biggest influence because of her perseverance throughout her battle with cancer and how she continued to work to help support him and his siblings...Enjoys fishing, playing video games and spending time with his daughter...Lists his most memorable sports achievement as earning a scholarship to play college football at Mississippi...His favorite athlete is Shaquille O'Neal and his favorite TV shows are Family Guy. The Simpsons and Tom and Jerry...Lists Jay-Z as his favorite recording artist and Training Day as his favorite movie...Single, lives in Yonkers, N.Y. ... Has a 2-year-old daughter, Peyton...Given name Gilbert Peña; born in Queens, N.Y.



CHAZ POWELL S, 6-0, 203, 1/1/88 First Year, Penn State

Re-signed by Green Bay on Jan. 14, 2013...Was on the Packers' practice squad for the final four weeks of the regular season and both playoff games in 2012... Originally entered the NFL as a non-drafted rookie free agent with Oakland, signing with the Raiders on May 4, 2012... Was waived by the Raiders on Aug. 27, 2012... Signed to the Packers' practice squad on Dec. 5, 2012...Lettered four years at Penn State as a cornerback, wide receiver and return specialist, appearing in 51 games with 26 starts...Holds the Nittany Lions' all-time career records for kickoff returns (73) and kickoff return yardage (1,886)...Finished his career with 55 tackles (38 solo) and two interceptions...Added 33 receptions for 414 yards (12.5 avg.) and three TDs along with 18 carries for 153 yards (8.5 avg.) and two TDs...Earned honorable mention All-Big Ten honors as a senior in 2011 after appearing in all 13 games, with 12 starts at cornerback, and making 41 stops (29 solo) and two interceptions...Set single-season school records for kickoff returns (27) and kickoff return yardage (733)...Took the season-opening kickoff back for a 95yard TD vs. Indiana State (Sept. 3)... Intercepted the first pass of his career and returned it 26 yards in the win at Temple (Sept. 17)...Recorded his second interception of the season and tied his career high with five tackles (all solo) at Indiana (Oct. 1)...Returned a kickoff 92 yards vs. Purdue (Oct. 15) but was brought down at the 3-yard line... The return led to a Nittany Lions field goal that extended their fourth-guarter lead in the win...Participated in all 13 games, starting five as a junior in 2010...Began the year as a wide receiver but shifted to cornerback midway through the season...Caught three passes for 11 yards (3.7 avg.) and rushed once for 3 yards before moving to the defensive side of the ball...All five of his starts came at cornerback...Tallied 11 tackles (eight solo)...Also contributed on special teams with 21 kickoff returns for 503 yards (24.0 avg.) and one TD...Opened the season with a 100-yard kickoff return for a TD vs. Youngstown State (Sept. 4)...It was the first 100-yard kickoff return at Penn State since 1975...Made his first defensive start at cornerback vs. Michigan (Oct. 30) and had one solo stop...Posted a season-high four tackles (one solo) in win at Indiana (Nov. 20)...Appeared in 12 games with nine starts, all at wide receiver, as a sophomore in 2009... Recorded a career-high seven receptions for 65 yards (9.3 avg.) and caught the first TD pass of his career in the season opener vs. Akron (Sept. 5)...Hauled in a career-long 79-yard TD pass as part of a three-catch, 96-yard performance (32.0 avg.) vs. Iowa (Sept. 26)...Caught four passes for 79 yards (19.8 avg.) and a 51-yard TD and rushed once for 19 yards in win over Eastern Illinois (Oct. 10)...Played in all 13 games as a redshirt freshman in 2008...Totaled eight carries for 74 yards (9.3 avg.) and two TDs, two receptions for 37 yards (18.5 avg.) and nine kickoff returns for 259 yards (28.8 avg.)... Scored in his first collegiate contest, rushing for a 55-yard TD vs. Coastal Carolina (Aug. 30)...Contributed in several phases of the game vs. Syracuse (Sept. 13), catching two passes for 37 yards (18.5 avg.) and returning the first kickoff of his career 69 yards...Was a teammate of Packers TE Andrew Quarless in college...Majored in crime, law and justice...Played defensive back and running back at Susquehannock High School in New Freedom, Pa. ... Totaled 1.190 rushing vards, 400 receiving yards and 16 TDs as a senior...On defense, recorded three interceptions, including one returned for a TD...Blocked 16 kicks in his career...Named the 2006 York/Adams Interscholastic Athletic Association Player of the Year...Also lettered in basketball, lacrosse and track and field...Worked this past offseason as a plumber...Enjoys spending time with friends, listening to music and playing video games...Lost his grandmother and grandfather on the same date five years apart... Both played an active role in raising him, and his grandfather encouraged him to start playing football...Lists LeBron James and Michael Jordan as his favorite athletes...Enjoys watching *The First 48, Duck Dynasty, Love It or List It* and *Law & Order...*Single, lives in New Freedom, Pa. ...Has an infant daughter, Campbell...Given name Chaz Eugene Miller-Powell; born in Baltimore.



JARVIS REED LB, 6-1, 245, 7/12/90 Rookie, Prairie View A&M

Signed by Green Bay as a non-

drafted free agent on May 13, 2013... A four-year letterman for the Panthers, he appeared in 38 games during his collegiate career and totaled 157 tackles (71 solo), 81/2 sacks, two forced fumbles and two fumble recoveries... Named to the All-Southwestern Athletic Conference preseason second team as a senior...Appeared in all 11 games in 2012, recording 63 tackles (25 solo, eight for loss), a half-sack and a forced fumble...Tallied eight tackles (two solo), including two for loss, at Alabama A&M (Sept. 15)...Registered three tackles (two solo, one for loss) and a forced fumble at North Dakota State (Sept. 22)... Recorded a season-high nine tackles (one solo) to help the Panthers secure their first victory of the season vs. Grambling State (Oct. 6)...Followed up his performance against Grambling with eight tackles (five solo), including 11/2 for loss, and a half-sack vs. Alcorn State (Oct. 20)...As a junior, played in all 11 games with eight starts, compiling 59 tackles (28 solo), including 11 for loss, seven sacks and a forced fumble...His seven sacks were the second most on the team...Recorded a season-high eight tackles, including three for loss, a pass defensed and 11/2 sacks vs. Arkansas-Pine Bluff (Sept. 17)... Finished with two sacks and six tackles (two solo, two for loss) vs. Mississippi Valley (Sept. 24)...Tied his season high with eight tackles (three solo) and a half-sack in the Shreveport Classic vs. Jackson State (Oct. 29)...Started 10 out of 11 games played during his sophomore season in 2010, recording 28 tackles (13 solo), a sack and two fumble recoveries... Registered his first career fumble recovery at Mississippi Valley State (Oct. 2)...Tallied four tackles and returned a fumble for 32 yards vs. Lincoln (Oct. 16)...Recorded two solo tackles and the first sack of his career in a win vs. Southern (Oct. 23)...Finished with a season-high six tackles, including 11/2 for loss, at Alabama A&M (Nov. 20)...Appeared in five games as a redshirt freshman, finishing with seven tackles (five solo, 1½ for loss)...Saw his first collegiate action and recorded his first career tackle in the second game of the season at New Mexico State (Sept. 12)... Tallied two solo tackles and a tackle for a loss in Southwestern Athletic Conference Championship Game victory vs. Alabama A&M (Dec. 12)...Is nine hours shy of a degree in health and human performance...Earned two varsity football letters at Crowley (Texas) High School and was named first-team all-district at defensive end...Compiled 103 tackles, seven sacks and one touchdown during his high school career...Also ran the 4x100 and threw the shot put as a member of the track and field team... Enjoys swimming and other outdoor activities...Worked a part-time job at a Papa John's pizza location during high school...Admits to being heavily influenced by his father. Russell Reed, who never let

2012 REVIEW

him become complacent and instilled strong discipline in him...His uncle, Anthony Reed, played basketball at Tulane University and was a second-round draft pick of the Chicago Bulls in 1993...Also remains friends with former Prairie View teammates and current NFL LBs Adrian Hamilton (Baltimore Ravens) and Quinton Spears (Indianapolis Colts)...Listed his most memorable sports achievement as Prairie View's winning of the 2009 SWAC Championship...Names Ray Lewis and Reggie White as his favorite athletes, *Remember the Titans* and *Any Given Sunday* as his favorite movies, and *CSI: Crime Scene Investigation* as his favorite television show...Lives in Fort Worth, Texas...Given name Jarvis Djuan Reed; born in Shreveport, La.

10-2 record...Lettered three years as a LB, DE and TE at Jefferson High School in Portland, Ore....Also lettered one year in basketball...Volunteered as a day-camp coach for at-risk urban youth at Self Enhancement, Inc...Worked in construction while in high school...Enjoys playing video games and golf... College teammates with Packers CB Davon House...Played high school basketball with Toronto Raptors G Terrence Ross and Houston Rockets F Terrence Jones...Enjoys cooking and says his best dish is shrimp fettuccine...Lists Ray Lewis and Michael Jordan as his favorite athletes...Enjoys a variety of music and lists Curren\$\\$y\$, Slightly Stoopid, and Sam Cooke as his favorite artists...Single, lives in Portland, Ore...Given name Donte Jamar Savage; born in Portland, Ore.



DONTE SAVAGE LB, 6-1, 252, 5/5/89 Rookie, New Mexico State

Signed by Green Bay as a non-drafted free agent on May 13, 2013, after participating in the Packers' rookie orientation camp on a tryout basis...A four-year letterman for the Aggies who played in 46 games and started 33 at defensive end...Finished his career with 145 tackles (73 solo), including 28 for loss, 14 sacks, four forced fumbles, three fumble recoveries and three blocked kicks...Participated in all 12 games with 10 starts as a senior in 2012...Recorded 45 tackles (22 solo), the most on the Aggies' defensive line... Also totaled seven tackles for loss, three sacks, two blocked kicks and a fumble recovery...Named second-team preseason All-Western Athletic Conference by Phil Steele's College Football...Blocked an extra point and recovered a fumble in the season-opening win vs. Sacramento State (Aug. 30)... Recorded a third-down sack and 1½ tackles for loss at Ohio (Sept. 8)...Posted six tackles (one solo) and blocked another PAT at Texas-El Paso (Sept. 15)...Totaled a season-high two sacks and six tackles (two solo), including 21/2 for loss, at Utah State (Oct. 20)...Recorded eight stops (six solo) in season finale at Texas State (Dec. 1)...Redshirted in 2011...Played 12 games and started 10 as a junior in 2010... Totaled 36 tackles (19 solo), 61/2 tackles for loss, three sacks and two forced fumbles...Posted five tackles (all assisted) vs. No. 3 Boise State (Oct. 2)...Earned WAC Defensive Player of the Week honors in 16-14 win vs. intrastate rival New Mexico (Oct. 9) after he recorded a career-high nine tackles (six solo), including four for loss, two sacks and two forced fumbles...Stripped QB Stump Godfrey in the fourth quarter; the ball was recovered by the Aggies and led to the game-winning field goal... Started all 13 games as a sophomore in 2009...Set career highs with 53 tackles (28 solo), 111/2 tackles for loss, six sacks and two fumble recoveries...Also added two forced fumbles and a blocked kick...Earned third-team All-WAC honors from Phil Steele's College Football...Blocked a punt in win at New Mexico (Sept. 26)... Marked the first blocked punt for the Aggies since 1999, also against rival New Mexico...Totaled seven tackles and 11/2 sacks in 20-17 win vs. Utah State (Oct. 10)... Posted a season-high eight tackles (three solo) and forced a fumble at No. 17 Ohio State (Oct. 31)...Appeared in nine games as a true freshman and recorded 11 tackles (four solo), three stops for loss and two sacks...Totaled two tackles (one solo) and 1½ sacks in win vs. Alcorn State (Oct. 4)... Tallied a season-high three tackles (two solo) in 48-45 win at Nevada (Oct. 11)...Majored in individualized studies and minored in family and child science...Played one season at Fork Union Military Academy (Va.) after high school and helped them to a TERRELL SINKFIELD WR, 6-0, 200, 12/10/90 Rookie, Northern Iowa

Signed by Green Bay as a free agent on June 11, 2013...Entered the NFL as a non-drafted free agent wide receiver with the Miami Dolphins on May 3, 2013...Was waived by Miami on May 29, 2013...Appeared in 38 games with 31 starts during his college career, totaling 76 receptions for 1,097 yards (14.4 avg.) and 10 TDs... Made 10 starts as a senior in 2012 and capped off his college career with 43 receptions for 499 yards (11.6 avg.) and four TDs...His 43 grabs led the team and his 499 receiving yards were good for second... Kicked off the season with a sixcatch, 67-yard performance (11.2 avg.) at Wisconsin (Sept. 1)...Tallied five catches for a season-high 91 yards (18.2 avg.) and a touchdown at Youngstown State (Sept. 22)...Scored his second touchdown in as many weeks vs. North Dakota State (Sept. 29)...Recorded a season-high seven receptions on three separate occasions: at Southern Illinois (Oct. 13), at South Dakota (Nov. 10) and vs. Missouri State (Nov. 17)... Recorded seven receptions for 57 yards (8.1 avg.) and a TD on Senior Night vs. Missouri State (Nov. 17)...Played in all 13 games as a junior in 2011, making 11 starts at wide receiver and compiling 28 catches for 464 yards (16.6 avg.) and six TDs...Also returned three kicks for 43 yards (14.3 avg.) and one punt for 15 yards to tally 522 all-purpose yards...His six touchdown receptions were a single-season career high... Caught five passes for a career-high 94 yards (18.8 avg.) at Missouri State (Oct. 1)...Corralled his first career touchdown pass, a 36-yard grab, in a win vs. Indiana State (Oct. 8)... Turned in the first multi-touchdown game of his career when he caught three balls for 39 yards (13.0 avg.) and two TDs at South Dakota State (Oct. 15)...Returned three kickoffs for 43 yards (14.3 avg.) at North Dakota State (Oct. 29)...Recorded three catches for 69 yards (23.0 avg.) and two TDs for his second multi-touchdown performance of the season in a win vs. Youngstown State (Nov. 5)...Saw his first significant action from scrimmage as a sophomore in 2010, appearing in 11 games with 10 starts at wide receiver...Finished the season with five receptions for 134 yards (26.8 avg.)...Had his best game of the year in the season opener when he tallied three receptions for 85 yards (28.3 avg.) in a win vs. North Dakota State (Sept. 11)...Appeared in four games as a true freshman in 2009...Is one semester shy of receiving his degree in exercise science...Graduated from Hopkins (Minn.) High School where he played RB for three seasons... Was named to the Minneapolis Star Tribune's all-metro third team as a senior after rushing for 831 yards on 115 carries (7.2 avg.) and tallying 10 rushing TDs...Also earned three letters in track and com-

peted in the 100 and 200 meters and the 4x100- and 4x200meter relay...Recorded an unofficial time of 4.19 seconds in the 40-yard dash at the University of Minnesota pro day...Enjoys playing Xbox, watching movies and listening to music... Lists Family Guy as his favorite TV show, Despicable Me and The Hunger Games as his favorite movies, and Drake, J Cole and Wale as his favorite musical acts...Names Larry Fitzgerald and Kobe Bryant as his favorite athletes...Cites his mother, as well as his longtime trainer, as major influences in his athletic career...Single...Lives in Minneapolis...Given name Terrell Sinkfield Jr.; nickname is "Sink"...born in Minneapolis.



BRANDON CB. 6-1, 205, 2/23/87 First Year, Arizona State

Signed by Green Bay as a free agent on May 13, 2013, after participating in the Packers' rookie orientation camp on a tryout basis...Entered the NFL as a non-drafted free agent wide receiver with the Carolina Panthers on July 30, 2011... Was waived by Carolina on Aug. 6, 2011...Signed with the Seattle Seahawks on Aug. 15, 2011... Was waived by the Seahawks on Aug. 30, 2011...Played in 25 games with four starts during his Sun Devils career... Appeared in seven games with one start at wide receiver as a sixth-year senior in 2010...Made one grab for 9 yards to set up a fourth-quarter touchdown in season-opening win vs. Portland State (Sept. 4)...Recorded a special teams tackle on punt coverage at Oregon State (Oct. 2)...Started as part of a three-wide set in victory vs. UCLA (Nov. 26)...Missed the entire 2009 season with a knee injury but was granted a medi-

S 19 1971 New York Giants (GB)...... L 40 42 S 29 1974 Detroit Lions (Milw)....... W 21 19

1970 Atlanta Falcons (GB)......W 27 24 S 23 1973 Detroit Lions (GB).....T 13 13

5 27

cal hardship waiver and a sixth year of eligibility...Played one game at WR as a junior in 2008...Caught three passes for 20 yards (6.7 avg.) vs. Oregon (Oct. 25)...All three receptions came on touchdown drives, including one that resulted in a first down...Played in six games with one start at WR as a sophomore in 2007...Posted a special teams tackle on kickoff coverage at Oregon (Nov. 3)...Started in a three-wide set but did not record any statistics at UCLA (Nov. 10)...Played WR and DB in 11 games with two starts as a redshirt freshman in 2006... Totaled six catches for 167 yards (27.8 avg.) and two TDs...Recorded a tackle in his first collegiate game vs. Northern Arizona (Aug. 31)...Blocked a punt in win at Colorado (Sept. 16)...Made his first career start, on both offense (WR) and defense (S), vs. Washington State (Nov. 11) and had three receptions for 102 yards (34.0 avg.), including a 62-yard TD grab in the third quarter...Caught a 37-yard TD pass in the second quarter to give Arizona State a 10-3 lead vs. Hawaii (Dec. 24) in the Sheraton Hawaii Bowl...Competed in the 100-meter dash at the 2007 Pac-10 Track and Field Championship meet...Earned his degree in interdisciplinary studies... Played WR at West Bakersfield High School in Bakersfield. Calif. ... Recorded 41 receptions for 700 yards (17.1 avg.) and 12 TDs as a senior...Also returned two kickoffs and one punt for a TD...Named to The Tacoma News Tribune's Western 100 list...Earned all-region recognition from PrepStar...Also participated in basketball and track...While out of football in 2012, he became a founding member on the board of directors and a majority shareholder for Unikorn Capital Investments, a small private-equity company based in Scottsdale, Ariz. ... Enjoys playing golf and spending time with his family and friends...Lists earning a full scholarship to play football at Arizona State as his most memorable sports achievement... Names Usain Bolt, LeBron James, Peyton Manning and Aaron Rodgers as his favorite athletes...Lists Dragon Ball Z and Spartacus as his favorite TV shows...His favorite book is the Bible...Names Troy and 300 as his favorite movies...Single, lives in Phoenix...Given name Brandon Eugene Smith; nickname is "Smitty"...Born in Bakersfield, Calif.

COLDEST RECORDED HOME GAMES. **COLDEST OCTOBER HOME GAMES** 36 O 26 1980 Minnesota Vikings (GB)......W 16 3 **TEAM HISTORY** 38 O 11 1959 San Francisco 49ers (GB)W 21 20 -13 D 31 1967 Dallas Cowboys (GB)W 21 17 39 O 29 1972 Minnesota Vikings (GB)......L 13 27 -1 J 20 2008 New York GiantsL 20 23 0 D 26 1993 Los Angeles Raiders (GB)......W 28 0 39 O 31 1993 Chicago Bears (GB)W 17 40 O 18 1981 San Francisco 49ers (Milw)L 3 13 2 D 22 1990 Detroit Lions (GB).....L 17 24 41 O 24 1965 Dallas Cowboys (Milw)......W 13 3 3 D 7 2008 Houston Texans (GB) L 21 24 6 N 28 1976 Chicago Bears (GB) L 10 16 41 O 28 1984 Detroit Lions (GB)......W 41 42 O 17 1976 Philadelphia Eagles (GB)......W 28 13 42 O 15 1978 Seattle Seahawks (Milw)......W 45 28 8 D 20 1992 Los Angeles Rams (GB)......W 28 13 10 D 3 1972 Detroit Lions (GB)......W 33 7 10 D 4 1977 Detroit Lions (GB).....W 10 9 42 O 17 1983 Washington Redskins (GB)......W 48 47 42 O 22 1995 Minnesota Vikings (GB)......W 38 21 10 D 12 1982 Detroit Lions (GB).....L 10 30 10 D 15 1991 Detroit Lions (GB).....L 17 21 COLDEST NOVEMBER HOME GAMES 6 N 28 1976 Chicago Bears (GB)L 10 16 postseason games in bold 26 N 27 1977 Minnesota Vikings (GB)......L 6 13 27 N 9 1986 Washington Redskins (GB).....L 7 16 COLDEST SEPTEMBER HOME GAMES 43 S 26 1965 Baltimore Colts (Milw)......W 20 17 27 N 19 2000 Indianapolis Colts (GB).....W 26 24 28 N 15 1992 Philadelphia Eagles (Milw).......W 27 24 28 N 29 2004 St. Louis Rams (GB)W 45 17 52 S 25 1960 Chicago Bears (GB)L 14 17 29 N 30 1975 Chicago Bears (GB)W 28 7 29 N 24 1991 Indianapolis Colts (Milw)......W 14 10 52 S 23 1990 Kansas City Chiefs (GB)......L 3 17 29 N 28 1993 Tampa Bay Buccaneers (GB)........... 13 10

COLDEST RECORDED HOME GAMES, PACKERS HISTORY (SINCE 1959)



STONEBURNER TE, 6-3, 249, 8/25/89

Signed by Green Bay as a nondrafted free agent on May 10, 2013...Lettered four years for the Buckeyes, playing in 48 games with 23 starts...Totaled 53 receptions for 714 yards (13.5 avg.) and 13 touchdowns in his career...Lined up at tight end for his first three seasons before moving to an H-back/wide receiver role as a senior... Caught 37 passes for 445 yards (12.0 avg.) and nine TDs as a TE, tied for the second-highest TD total by a TE in school history...Played in 12 games with eight starts as a senior in 2012 and helped Ohio State to a 12-0 record... Was named to the John Mackey Award (best TE) watch list...Recorded 16 receptions for 269 yards (16.8 avg.) and four TDs...Caught three passes for 44 yards (14.7 avg.) and two TDs in win vs. California (Sept. 15)...His 3-yard TD reception with 8:31 remaining gave the Buckeyes the lead...Posted a season-high four receptions for 41 yards (10.3 avg.) in 52-49 win at Indiana (Oct. 13)...Extended a fourth-quarter lead with a career-long 72-yard catch-and-run for a TD at Penn State (Oct. 27) and set a career high with 86 yards on two receptions (43.0 avg.)... Tied for the team lead with 14 receptions in 2011 as a junior... Played in 12 games and started 10, accounting for 193 yards (13.8 avg.) and seven TDs...His TD total was tied for fifth nationally among TEs...Earned honorable mention All-Big Ten honors from the coaches and media...Opened the season with a career-high three TDs on four receptions for 50 yards (12.5) avg.) vs. Akron (Sept. 3)...His TDs came from 28, 11 and 2 yards out and helped Ohio State to a 42-0 win...Followed the performance up with a 26-yard TD grab on the opening drive the following week vs. Toledo (Sept. 10)...Totaled four receptions for 43 yards (10.8 avg.) in the contest...Scored on a 17-yard fourth-quarter TD catch in 17-7 win at No. 16 Illinois (Oct. 15)...Posted a season-long 36-yard reception at Michigan (Nov. 26) that set up a fourth-quarter TD to make it a onepossession game...Played in 11 games with five starts and caught 21 passes for 222 yards (10.6 avg.) as a sophomore in 2010...Missed two games due to an ankle injury...Made the first start of his career vs. Marshall (Sept. 2) and caught three passes for 41 yards (13.7 avg.)...Set a career high with five receptions for 61 yards (12.2 avg.) and one TD in 43-7 win vs. Ohio (Sept. 18)...Played in all 13 games as a redshirt freshman in 2009...Made a 17-yard reception, the first of his career, in his first collegiate game vs. Navy (Sept. 5)...Earned his degree in family resource management in December 2012...Lettered four seasons as a WR and P at Dublin Coffman High School (Ohio)...Also played two years of basketball and lettered once in track...Named to the East team at the U.S. Army All-American game...Earned all-state honors from the Ohio News Network...Caught 74 passes for 1,267 yards (17.1) avg.) with 15 TDs as a senior...Totaled 168 career receptions for 2,751 yards (16.4 avg.) and 28 TDs...Volunteered with the Ronald McDonald House... Enjoys playing golf and watching movies...Lists the 2012 undefeated season at Ohio State as his most memorable sports achievement...Grew up with Pittsburgh Steelers T Mike Adams and was a teammate of his through every level of football until they reached the NFL... Enjoys playing video games...Lists Tiger Woods, Michael Jordan and Emmitt Smith as some of his favorite athletes...His favorite books are the Harry Potter series... Enjoys electronic dance music and lists his favorite artists as Avicii and Skrillex...Single, lives in Dublin, Ohio...Given name Jacob Charles Stoneburner; nickname is "Stoney"...Born in Columbus, Ohio.



GIORGIO TAVECCHIO K, 5-10, 182, 7/16/90 First Year, California

Signed by Green Bay as a free agent on March 26, 2013...Entered the NFL as a non-drafted free agent with the San Francisco 49ers on May 2, 2012... Was released by San Francisco in the final roster reduction on Aug. 27, 2012...A four-year letterman for the Golden Bears, he played in 46 contests and finished his career with 256 points to rank fifth on the school's all-time scoring list and fourth among kickers...Made 48 of 64 (75.0 percent) FGs and 112 of 120 (93.3 percent) PATs in his career, ranking third all-time in FGs made and PATs...Finished his career by scoring in 25 consecutive contests...Converted the first 65 PATs of his career before having one blocked in 2010...Totaled 245 kickoffs for 14,790 yards (60.4 avg.) and 14 touchbacks...Walked on at California and joined the team three days before the first game of the season where he handled kickoff duties... Earned honorable mention All-Pacific-12 honors from the coaches as a senior in 2011...Also earned first-team All-Pac-12 and third-team All-Pac-12 recognition from Yahoo! Sports and College Sports Madness...Played in all 13 games and led the conference in field goal percentage (20 of 23, 87.0) and field goals made per game (1.54)...His 87.0 field goal percentage was a single-season school record and he became the first Cal player to ever lead the conference in that category...Kicked off 76 times for 4,652 yards (61.2 avg.) and seven touchbacks... Made all nine PATs to equal the most PATs made by a Pac-12 player in 2011 in win vs. Presbyterian (Sept. 17)...Was a perfect 3 for 3 on FG attempts from 29, 36 and 25 yards, and added two tackles at Washington (Sept. 24) to earn the first of three honorable mention Placekicker Performer of the Week honors from College Football Performance Awards... Converted three first-half FGs from 27, 38 and a career-long 54 yards at Oregon (Oct. 6) to earn honorable mention Placekicker Performer of the Week honors from CFPA...Matched his career high by converting all four FG attempts from 48, 27, 19 and 30 yards in win at Arizona State (Nov. 25) and earned his third honorable mention Placekicker Performer of the Week award from CFPA...Played in all 12 games as a junior in 2010, his first season as a full-time starting placekicker... Made 11 of 16 (68.8 percent) FGs and 37 of 39 (94.9 percent) PATs...Made his first 23 kicks of the season (18 PATs and five FGs)...Both of his PAT misses were blocked...Totaled 59 kickoffs for 3,822 yards (64.8 avg.) with four touchbacks... Scored a season-high 14 points in win vs. Arizona State (Oct. 23), making all three of his FGs from 40, 23 and 26 yards and booting five PATs...His effort earned him honorable mention CFPA Placekicker Performer of the Week honors...Converted FGs of 53 and 48 yards vs. Washington (Nov. 27)...His 53yard kick was a season high and the longest of his career at the time...The performance earned him another honorable mention CFPA Placekicker Performer of the Week award... Appeared in 11 games as a sophomore in 2009...Hit 8 of 12 (66.7 percent) FGs and all 14 of his PATs but did have one blocked that was credited to the team...Led the squad with 58 kickoffs for 3,372 yards (81.1 avg.) and two touchbacks... Kicked a 24-yard game-winner with 21 seconds remaining at Arizona State (Oct. 31) to give the Golden Bears a 23-21 win... Also hit a season-long 51-yard FG in the contest... Made four of his five FG attempts, including two from 46 yards, in win vs. Arizona (Nov. 14)...Named the Pac-10 Special Teams Player of the Week for the performance for the first time in his career... Appeared in 10 games as a true freshman despite joining the team just three days before the season opener...Finished the

season 9 of 13 (69.2 percent) on FGs and 25 of 25 (100.0 percent) on PATs...Kicked off 52 times for 2,944 yards (56.6 avg.) and one touchback...Made his collegiate debut handling kickoff duties vs. Michigan State (Aug. 30)...Assumed fulltime placekicker responsibilities and made two FGs at Arizona (Oct. 18), including a season-long-tying 42-yarder...Earned his degree in political economy in May 2012...Lettered three years in football and soccer at Campolindo (Moraga, Calif.) High School...Scored 50 points as a senior, making six FGs and 32 PATs and was named second-team All-Diablo Foothill Athletic League...Earned first-team All-Diablo Foothill Athletic League honors as a senior midfielder on the soccer field and helped his team win the North Coast Section 2A title...Sponsors a child in Honduras through Compassion International... Volunteered with local soup kitchens and also participated in Athletes in Action Sports Ministry...Waited tables at an Italian restaurant in high school and college... Enjoys doing crossword puzzles...Close friends with Jacksonville Jaguars P Bryan Anger, who was his college roommate and placeholder... Also roomed with Cleveland Browns OL Mitchell Schwartz... College teammates with Packers WR Jeremy Ross and LB Devin Bishop, the younger brother of Packers LB Desmond Bishop...Lived in Italy twice during his childhood before moving to the United States permanently when he was 9 years old...Lists David Akers, and soccer players Javier Zanetti and Francesco Totti as his favorite athletes... Enjoys watching The Big Bang Theory, Jeopardy and Seinfeld... His favorite book is the Bible...Name is pronounced GEORGE-ee-oh tuh-VECKee-oh...Single, lives in Moraga, Calif. ...Given name Giorgio Tavecchio; born in Milan, Italy.

> LANE TAYLOR G, 6-3, 324, 11/22/89 Rookie, Oklahoma State

Signed by Green Bay as a nondrafted free agent on May 10, 2013...A four-year letterman for the Cowboys, he played in 50 games with 47 starts during his career at right guard...Was a unanimous first-team All-Big 12 selection by the coaches as a senior in 2012...Also earned first-team All-Big 12 recognition from The Associated Press... Keyed an offensive line that finished in the top 15 nationally in sacks allowed in all four of his seasons as a starter...Blocked for an offense that finished in the top 3 nationally in scoring in each of his final three seasons...Started all 13 games, did not allow a sack and surrendered just four quarterback pressures as a senior...Helped the offense lead the conference in scoring (45.7) and rank second in rushing offense (215.3) and total vards (547.0)...The 45.7 points per game was No. 3 in the nation...Led a line that allowed just 12 sacks on the season, the best in the Big 12 and tied for ninth nationally...Started at right guard in 55-34 victory vs. West Virginia (Nov. 10)... Helped protect QB Clint Chelf, making his first career start, who threw for 292 yards and four touchdowns...Blocked for an offense that tallied 487 yards and 59 points the following week vs. Texas Tech (Nov. 17) and was recognized as the team's most physical lineman in the contest...Recorded 11/2 knockdown blocks as the offense totaled 48 points at intrastate rival Oklahoma (Nov. 24)...Played in all 13 games and started the final 12 as a junior in 2011... Was recognized by the coaches and AP as honorable mention All-Big 12...Did not allow a sack and led a line that surrendered just 12 sacks in 13 games, a total that ranked No. 3 in the conference and tied for No. 11 nationally...Helped the offense average 48.7 points per game, the best mark in the Big 12 and second best

in the nation...Protected QB Brandon Weeden as he passed for a school-record 4,727 yards, the second-highest total in FBS that season...Also helped Weeden set single-season school records for passing TDs (37), completions (408) and completion percentage (72.3)...Blocked for an offense that erased a 17-point second-half deficit in 30-29 win at Texas A&M (Sept. 24)...In the game, helped Weeden complete 47 of 60 passes, both single-game school records, for 438 yards and two TDs...Protected Weeden as he set a school record with 502 passing yards in 52-45 victory vs. No. 13 Kansas State (Nov. 5)...Graded out at 98 percent with eight knockdown blocks in 66-6 win at Texas Tech (Nov. 12) as Weeden completed 31 of 37 passes for 423 yards and five TDs without an interception...Started all 13 games as a sophomore in 2010...Helped the Cowboys finish third nationally in scoring offense (44.2) and total offense (520.2) and seventh nationally in sacks allowed (10)...All three marks also led the Big 12... Led a line that helped WR Justin Blackmon set single-season school records with 1,782 receiving yards and 20 TDs...Protected Weeden as he set a single-game school record with 328 passing vards in the first half of 65-28 win vs. Tulsa (Sept. 18)...Earned team offensive lineman of the week honors for his performance at Texas Tech (Oct. 16)...In the game, helped Blackmon set a career high with 207 receiving yards...Played in 11 games with 10 starts as a redshirt freshman in 2009... Helped the Cowboys lead the Big 12 in rushing for a fourth straight season (187.8 ypg)...Helped the line allow just 12 sacks, tied for No. 6 nationally...Made his first career start vs. Rice (Sept. 19)...Blocked for an offense that turned to its third-string QB, Weeden, to erase an 11-point deficit in 31-28 win vs. Colorado (Nov. 19)...Earned his degree in university studies...Lettered two years in football and four years in track at Martin High School in Arlington, Texas...Earned Texas 5A honorable mention all-state honors from AP as a senior...Lists LeBron James as his favorite athlete, King of Queens and Law & Order as his favorite TV shows and Remember the Titans as his favorite movie... Enjoys playing golf and restoring cars... Being named captain for his senior season at Oklahoma State is his most memorable sports achievement... Enjoys visiting Branson, Mo. ... Visited hospitals in the Stillwater area with his Cowboys teammates...Says his wife has been the biggest influence on him as an athlete because she has always kept him focused...He and his wife, Kasey, are expecting their first child in August 2013...Lives in Stillwater, Okla. ...Given name Lane Dominick Taylor; born in Arlington, Texas.



TYRONE WALKER
WR, 5-10, 191, 8/25/90
Rookie, Illinois State

Signed by Green Bay as a non-drafted free agent on May 13, 2013, after participating in the Packers' rookie orientation camp on a tryout basis... A four-year letterman for the Redbirds, he finished his career as the school's all-time leader in receptions (250), receiving yards (3,565), receiving touchdowns (32) and 100-yard receiving games (16)... Played in 46 contests during his career with 41 starts... Started all 13 games as a senior in 2012 and earned Football Championship Subdivision (FCS) All-American honors from *College Sports Journal*...Led the conference in receptions (90), receiving yards (1,319), receiving yards per game (101.5) and receiving TDs (nine) on his way to earning ifirst-team All-Missouri Valley Football Conference recognition...Recorded seven 100-yard receiving games...Caught the game-winning TD in overtime and finished with 11 catches for

142 yards (12.9 avg.) vs. Eastern Illinois (Sept. 15)...Hauled in five passes for 110 yards (22.0 avg.) at South Dakota (Sept. 29)...Had consecutive games with seven catches for 120 yards (17.1 avg.) and a TD at Northern Iowa (Oct. 27) and vs. Indiana State (Nov. 3)...Registered a season-best 176 yards receiving on 10 receptions (17.6 avg.) and matched his season high with two TD grabs in the second-round playoff victory at Appalachian State (Dec. 1)...Finished his career with nine catches for 148 yards (16.4 avg.) and a score in the quarterfinal loss at Eastern Washington (Dec. 8)...Started all 11 games as a junior in 2011 and was an All-MVFC second-team selection...Led the team with 64 catches for 787 yards (12.3 avg.) and eight TDs...Ranked first in the conference and 20th in the nation in receptions per game (5.8)... Tied a career high with three TD catches vs. Morehead State (Sept. 10), finishing with three grabs for 120 yards (40.0 avg.)...Posted a season-high 143 receiving yards and a TD on 10 receptions (14.3 avg.) vs. South Dakota State (Sept. 24)...Hauled in seven passes for 131 yards (18.7 avg.) and a TD at Southern Illinois (Oct. 29)...Finished the season with a career-high 12 catches for 84 yards (7.0 avg.) vs. Northern Iowa (Nov. 19)...Played in all 11 contests with 10 starts as a sophomore in 2010 and earned second-team All-MVFC honors...Led the team in receptions (59), receiving yards (974) and receiving TDs (12)...His 12 receiving TDs were the second most in a season in school history...Ranked second in the conference in receiving yards and receiving TDs...Caught five passes for 131 yards (26.2 avg.) and two TDs at Indiana State (Oct. 9)...Hauled in five passes for 136 yards (27.2 avg.) and two TDs at Northern Iowa (Oct. 23)...Made nine catches for 178 yards (19.8 avg.) and two scores at Western Illinois (Oct. 30)...Recorded his third straight 100-yard receiving game when he posted nine receptions for a career-high 206 yards (22.9 avg.) and a career-best three TD catches vs. Youngstown State (Nov. 6)...Appeared in all 11 games with seven starts as a true freshman in 2009 and was named to the MVFC All-Newcomer Team...Led the conference's freshmen with 37 receptions for 485 yards (13.1 avg.) and three TDs...The 37 receptions set a school record for freshmen...Ranked second on the team in receptions, receiving yards and receiving TDs...Posted four or more receptions in seven games...Recorded a season-high 112 yards receiving on four grabs (28.0 avg.) at Southern Illinois (Oct. 10), highlighted by an 81-yard TD catch, the longest play of the season for the Redbirds...Was a teammate of Packers QB Matt Brown and LB Nate Palmer at Illinois State...Earned a degree in criminal justice... Was a two-time all-state selection and a two-time all-city honoree at Cardinal Ritter High School in Indianapolis...Recorded 1,893 yards receiving, an Indiana state high school record, on 96 receptions (19.7 avg.) with 23 TDs...Helped Cardinal Ritter win the Class 1A state title as a senior as the team finished with a perfect 15-0 record... Also had six interceptions and two forced fumbles as a senior at safety...Voted the team's MVP as a senior...Also lettered four years in basketball...Volunteered with the "Just Read" program for children while he was in college... Enjoys playing PlayStation 3 and watching Animal Planet...Names Michael Jordan and Chris Paul as his favorite athletes, Shooter as his favorite movie and Lil Wayne and Don Trip as his favorite recording artists...Says the death of his grandmother, who helped raise him, when he was in eighth grade was the biggest adversity he had to face...Single, lives in Indianapolis...Given name Tyrone Daniel Walker; born in Indianapolis.



MYLES WHITE WR, 6-0, 182, 3/30/90 Rookie, Louisiana Tech

Signed by Green Bay as a nondrafted free agent on May 10, 2013...Lettered two seasons at Louisiana Tech...Played in 22 games with eight starts and totaled 86 receptions for 1,132 yards (13.2 avg.) and nine touchdowns in his career...Earned second-team All-Western Athletic Conference honors from the coaches as a senior in 2012...Caught 56 passes for 718 yards (12.8 avg.) and six touchdowns...Posted six receptions for 100 yards (16.7 avg.) and a 36-yard TD in a 70-point outburst vs. Idaho (Oct. 20)... Followed the performance up with another 100-yard effort the next week at New Mexico State (Oct. 27)...In the game, caught a 44-yard TD and matched his career high with seven catches for 125 yards (17.9 avg.)...Had another seven-catch performance in his final collegiate game, at San Jose State (Nov. 24), and totaled 126 yards and a TD...Played in 10 games with four starts as a junior in 2011...Missed two contests early in the season due to a foot injury...Recorded 30 receptions for 414 yards (13.8 avg.) and three touchdowns...Made two 50-plus-yard receptions at Fresno State (Nov. 5)...In the second quarter, caught a 75-yard TD to give the Bulldogs a 31-7 lead...Added a 55-yard reception later in the game and also completed his first career pass for 26 yards...For the game, totaled a career-high 130 yards on just two receptions (65.0 avg.)...Caught seven passes for 110 yards (15.7 avg.), including a 61-vard TD in the Poinsettia Bowl vs. TCU (Dec. 21)...Played his sophomore season at Northwest Mississippi Community College and started all 10 games...Led the team in several categories with 53 receptions for 712 yards (13.4 avg.) and six TDs...His totals ranked No. 6 nationally in receptions and No. 19 in receiving yards...Earned first-team all-state honors from the Mississippi Association of Community & Junior Colleges...Opened the season with seven receptions for 114 yards (16.3 avg.) in win at No. 13 Pearl River CC (Sept. 2)... The following week, caught two TDs vs. East Central CC (Sept. 9) and recorded five receptions for 103 yards (20.6 avg.)... Played his redshirt freshman season at Michigan State in 2009...Participated in six games but did not record any statistics...Earned his degree in sociology...Lettered four years as a WR and CB at Stevenson High in Lavonia, Mich. ... Named to the All-Midwest team by PrepStar in 2007...Earned secondteam All-West honors from the Detroit Free Press...Caught 26 passes for 651 yards (25.0 avg.) and 10 TDs as a senior and helped lead the Spartans to the state finals...Also totaled 35 tackles (19 solo) and two interceptions in 2007...Recorded 15 receptions for 201 yards (13.4 avg.) as a junior in 2006... Also lettered four years in track and three years in basketball... Holds the school record for the 300-meter hurdles (38.9) and long jump (22-3)...Once worked as a night stocker at Super One Foods...Enjoys fishing and both playing and watching sports...Lists his most memorable sports achievements as winning the WAC Championship in 2011 and playing in the state championship in high school...Father, Michael, ran track at Michigan State... Was part of the same Michigan State recruiting class with identical twin brother, Mitchell, who now plays CB for the Oakland Raiders...Younger brother, Austin, signed a letter of intent to play football at Michigan...Former teammate of Packers DE Jerel Worthy at Michigan State... Lists Everybody Loves Raymond. The Fresh Prince of Bel-Air and Martin as his favorite TV shows...His favorite movie is A Beautiful Mind...Single, lives in Bolingbrook, III. ... Has an infant son, Mychael...Given name Myles Howard White; born in Tacoma, Wash.

QUARTERBACK (4)

Matt Brown
B.J. Coleman
Graham Harrell
Aaron Rodgers

FULLBACK (2)

Jonathan Amosa John Kuhn

RUNNING BACK (6)

Johnathan Franklin
Alex Green
DuJuan Harris
Eddie Lacy
Angelo Pease
James Starks

WIDE RECEIVER (12)

Jarrett Boykin
Randall Cobb
Sederrik Cunningham
Kevin Dorsey
Alex Gillett
Charles Johnson
James Jones
Jordy Nelson
Jeremy Ross
Terrell Sinkfield
Tyrone Walker
Myles White

TIGHT END (7)

Brandon Bostick
Jermichael Finley
Matthew Mulligan
Andrew Quarless
Jake Stoneburner
Ryan Taylor
D.J. Williams

OFFENSIVE LINE (15)

David Bakhtiari
Don Barclay
Bryan Bulaga
Andrew Datko
Evan Dietrich-Smith
Garth Gerhart
Kevin Hughes
T.J. Lang
Patrick Lewis
Marshall Newhouse
Derek Sherrod
Josh Sitton
Lane Taylor
JC Tretter
Greg Van Roten

DEFENSIVE LINE (11)

Josh Boyd Mike Daniels Johnny Jolly Datone Jones Jordan Miller Mike Neal Gilbert Peña Ryan Pickett B.J. Raji C.J. Wilson Jerel Worthy

LINEBACKER (13)

Sam Barrington
Robert Francois
A.J. Hawk
Brad Jones
Jamari Lattimore
Terrell Manning
Clay Matthews
Dezman Moses
Andy Mulumba
Nate Palmer
Nick Perry
Jarvis Reed
Donte Savage

CORNERBACK (9)

Jarrett Bush
Casey Hayward
Davon House
Micah Hyde
Loyce Means
James Nixon
Sam Shields
Brandon Smith
Tramon Williams

SAFETY (6)

Morgan Burnett
David Fulton
M.D. Jennings
Jerron McMillian
Chaz Powell
Sean Richardson

SPECIALIST (4)

Mason Crosby Brett Goode Tim Masthay Giorgio Tavecchio

Rookies and first-year players are underlined

PRONUNCIATION GUIDE **PLAYERS PLAYERS** Jonathan Amosa...uh-MO-sa David Bakhtiari...bock-TEE-are-ee Don Barclay ... BAR-clay Bryan Bulaga ... buh-LAH-guh Sederrik Cunningham ... SEH-drick Robert Francois ... fran-SWAH Derek Sherrodsher-ROD Terrell Sinkfieldtuh-RELL Josh Sitton SITT-en Giorgio Tavecchio GEORGE-ee-oh Tuh-VECK-ee-oh Greg Van Roten....van RO-ten Tramon Williams...trah-MAHN Garth Gerhart......GARE-hart Jerel Worthy juh-RELL COACHES James CampenKAMP-en John Kuhn.....KOON Terrell Manning...tuh-RELL Tom ClementsKLEMM-ints Tim Masthay..... MASS-tay Jerron McMillianjuh-RON mick-MILL-in Ben McAdooMACK-ah-doo Andy Mulumba ...moo-LOOM-bah Ryan PickettPICK-ett Shawn SlocumSLOW-kumm Mike Trgovac TER-guh-vac

IIAD	ETICAL RUSTER						
No.	Name Pos	Ht	Wt	Birthdate	NFL	College High	School Hometown
48	Amosa, Jonathan FB	<u>nı</u> 5-11	247	10/16/90	R	Washington High	Seattle, Wash.
69	Bakhtiari, David T	6-4	300	9/30/91	R	Colorado	San Mateo, Calif.
67	Barclay, DonT/G	6-4	305	4/18/89	2	West Virginia	Harmony, Pa.
58	Barrington, Sam LB	6-1	235	10/5/90	R	South Florida	Jacksonville, Fla.
86	Bostick, Brandon TE	6-3	250	5/3/89	1	Newberry	Florence, S.C.
93	Boyd, Josh DE	6-3	310	8/3/89	R	Mississippi State	Philadelphia, Miss.
11	Boykin, Jarrett WR	6-2	218	11/4/89	2	Virginia Tech	Matthews, N.C.
1	Brown, Matt QB	6-3	225	8/15/90	R	Illinois State	Marion, III.
75	Bulaga, Bryan T	6-5	314	3/21/89	4	lowa	Woodstock, III.
42	Burnett, Morgan S	6-1	209	1/13/89	4	Georgia Tech	College Park, Ga.
24	Bush, JarrettCB	6-0	200	5/21/84	8	Utah State	Vacaville, Calif.
18	Cobb, Randall WR	5-10	192	8/22/90	3	Kentucky	Alcoa, Tenn.
9	Coleman, B.JQB	6-3	231	9/16/88	1	Tennessee-Chattanooga	
2	Crosby, Mason K	6-1	207	9/3/84	7	Colorado	Georgetown, Texas
13	Cunningham, Sederrik WR	5-11	192	7/14/89	R	Furman	Zephyrhills, Fla.
76	Daniels, Mike DE	6-0	291	5/5/89	2	lowa	Blackwood, N.J.
77	Datko, Andrew T	6-6	315	8/15/90	1	Florida State	Fort Lauderdale, Fla.
62	Dietrich-Smith, Evan C/G	6-2	308	7/19/86	4	Idaho State	Salinas, Calif.
16	Dorsey, Kevin WR	6-1	207	2/23/90	R	Maryland	Forestville, Md.
88	Finley, Jermichael TE	6-5	247	3/26/87	6	Texas	Diboll, Texas
49	Francois, RobertLB	6-2	255	5/14/85	4	Boston College	Byfield, Mass.
23	Franklin, Johnathan RB Fulton, David S	5-10	205	10/23/89	R	UCLA	Los Angeles, Calif.
40 72	Gerhart, GarthC	6-0 6-1	196 310	11/30/89 10/21/88	R 1	Chowan Arizona State	Raleigh, N.C. Norco, Calif.
70	Gillett, AlexWR	6-1	214	5/17/91	R	Eastern Michigan	Clyde, Ohio
61	Goode, BrettLS	6-1	255	11/2/84	6	Arkansas	Fort Smith, Ark.
20	Green, AlexRB	6-0	220	6/23/88	3	Hawaii	Portland, Ore.
6	Harrell, Graham QB	6-2	215	5/22/85	2	Texas Tech	Ennis, Texas
26	Harris, DuJuan RB	5-8	203	9/3/88	1	Troy	Brooksville, Fla.
50	Hawk, A.J LB	6-1	247	1/6/84	8	Ohio State	Centerville, Ohio
29	Hayward, Casey CB	5-11	192	9/9/89	2	Vanderbilt	Perry, Ga.
31	House, DavonCB	6-0	195	7/10/89	3	New Mexico State	Palmdale, Calif.
68	Hughes, KevinT	6-4	304	8/6/88	2	Southeastern Louisiana	Amite City, La.
33	Hyde, Micah CB	6-0	197	12/31/90	R	Iowa	Fostoria, Ohio
43	Jennings, M.DS	6-0	187	7/25/88	3	Arkansas State	Calhoun City, Miss.
17	Johnson, Charles WR	6-2	215	2/27/89	R	Grand Valley State	Erlanger, Ky.
97	Jolly, Johnny DT	6-3	325	2/21/83	5	Texas A&M	Houston, Texas
59	Jones, Brad LB	6-3	242	4/1/86	5	Colorado	East Lansing, Mich.
95	Jones, DatoneDE	6-4	285	7/24/90	R	UCLA	Compton, Calif.
89	Jones, James WR	6-1	208	3/31/84	7	San Jose State	San Jose, Calif.
30 27	Kuhn, John FB Lacy, Eddie	6-0 5-11	250 230	9/9/82 6/2/90	8 R	Shippensburg Alabama	York, Pa. Geismar, La.
70	Lang, T.J G	6-4	318	9/20/87	5	Eastern Michigan	Birmingham, Mich.
57	Lattimore. Jamari LB	6-2	230	10/6/88	3	Middle Tennessee State	Hialeah, Fla.
60	Lewis, PatrickC	6-1	311	1/30/91	R	Texas A&M	Reserve, La.
56	Manning, Terrell LB	6-2	237	4/16/90	2	North Carolina State	Laurinburg, N.C.
8	Masthay, Tim P	6-1	200	3/16/87	4	Kentucky	Murray, Ky.
52	Matthews, ClayLB	6-3	255	5/14/86	5	Southern California	Agoura Hills, Calif.
22	McMillian, Jerron S	5-11	203	4/2/89	2	Maine	Hillside, N.J.
35	Means, Loyce CB	5-10	188	3/31/89	1	Houston	Houston, Texas
91	Miller, Jordan DT	6-1	316	2/1/88	1	Southern	Largo, Md.
54	Moses, Dezman LB	6-2	249	1/4/89	2	Tulane	Willingboro, N.J.
85	Mulligan, Matthew TE	6-4	267	1/18/85	5	Maine	Howland, Maine
46	Mulumba, Andy LB	6-3	260	1/30/90	R	Eastern Michigan	Montreal, Quebec
96	Neal, MikeDE	6-3	285	6/26/87	4	Purdue	Merrillville, Ind.
87	Nelson, Jordy WR	6-3	217	5/31/85	6	Kansas State	Riley, Kan.
74	Newhouse, MarshallT	6-4	319	9/29/88	4	Texas Christian	Dallas, Texas
25	Nixon, James CB	6-0	186	2/2/88	1	California (Pa.)	Hamden, Conn.
51	Palmer, NateLB	6-2	248	9/23/89	R	Illinois State	Chicago, III.
39	Pease, AngeloRB	5-10	211	8/12/91	R	Kansas State	Cairo, Ga.
63 53	Peña, GilbertDT Perry, NickLB	6-2 6-3	330	11/15/86	R	Mississippi Southern California	Yonkers, N.Y. Detroit, Mich.
53 79	Pickett, RyanDT	6-3 6-2	265 340	4/12/90 10/8/70	2 13	Ohio State	Zephyrhills, Fla.
41	Powell, ChazS	6-0	203	10/8/79 1/1/88	1	Penn State	Glen Rock, Pa.
81	Quarless, AndrewTE	6-4	252	10/6/88	4	Penn State	Uniondale, N.Y.
01	addition, midiowIL	0 7	202	10,0,00	r	. c.m otato	omonuulo, N.T.

					NFL		
No.	Name Pos	<u>Ht</u>	Wt	Birthdate	Exp	College	High School Hometown
90	Raji, B.JDT	6-2	337	7/11/86	5	Boston College	Washington Township, N.J.
47	Reed, Jarvis LB	6-1	245	7/12/90	R	Prairie View A&M	Fort Worth, Texas
28	Richardson, Sean S	6-2	216	1/21/90	2	Vanderbilt	Linden, Ala.
12	Rodgers, Aaron QB	6-2	225	12/2/83	9	California	Chico, Calif.
10	Ross, Jeremy WR	6-0	215	3/16/88	1	California	Elk Grove, Calif.
94	Savage, Donte LB	6-1	252	5/5/89	R	New Mexico State	Portland, Ore.
78	Sherrod, Derek T	6-5	321	4/23/89	3	Mississippi State	Columbus, Miss.
37	Shields, SamCB	5-11	184	12/8/87	4	Miami	Sarasota, Fla.
5	Sinkfield, Terrell WR	6-0	200	12/10/90	R	Northern Iowa	Minnetonka, Minn.
71	Sitton, Josh G	6-3	318	6/16/86	6	Central Florida	Pensacola, Fla.
34	Smith, Brandon CB	6-1	205	2/23/87	1	Arizona State	Bakersfield, Calif.
44	Starks, JamesRB	6-2	218	2/25/86	4	Buffalo	Niagara Falls, N.Y.
45	Stoneburner, Jake TE	6-3	249	8/25/89	R	Ohio State	Dublin, Ohio
7s	Tavecchio, Giorgio K	5-10	182	7/16/90	1	California	Moraga, Calif.
65	Taylor, Lane G	6-3	324	11/22/89	R	Oklahoma State	Arlington, Texas
82	Taylor, Ryan TE	6-3	254	11/16/87	3	North Carolina	Winston-Salem, N.C.
73	Tretter, JC T	6-4	307	2/12/91	R	Cornell	Akron, N.Y.
64	Van Roten, GregG/C	6-3	303	2/26/90	2	Pennsylvania	Mineola, N.Y.
83	Walker, Tyrone WR	5-10	191	8/25/90	R	Illinois State	Indianapolis, Ind.
19	White, Myles WR	6-0	182	3/30/90	R	Louisiana Tech	Livonia, Mich.
84	Williams, D.JTE	6-2	245	9/10/88	3	Arkansas	Little Rock, Ark.
38	Williams, Tramon CB	5-11	191	3/16/83	7	Louisiana Tech	Napoleonville, La.
98	Wilson, C.J DE	6-3	306	3/30/87	4	East Carolina	Pinetown, N.C.
99	Worthy, Jerel DE	6-2	308	4/28/90	2	Michigan State	Huber Heights, Ohio

A player will be credited with a year of NFL experience for each season in which he accumulates six games on the Active List, Inactive List, Reserve/Injured List, or Reserve/Physically Unable to Perform List – six games on a combination of any of these lists. Rookies are players in their first year of professional football who have not been on the roster of another professional football team for any regular-season or postseason games. Players who have played in other professional sports leagues (Canadian Football League, etc.), have participated in previous NFL training camps, or have been on the above lists for fewer than six games are listed as first-year NFL players ("1").

2013 NUMERICAL ROSTER

1 Matt Brown, QBFA-13	37 Sam Shields, CB FA-10	69 David Bakhtiari, T D4a-13
2 Mason Crosby, KD6c-07	38 Tramon Williams, CBFA-06	70 T.J. Lang, G
5 Terrell Sinkfield, WR FA-13	39 Angelo Pease, RBFA-13	71 Josh Sitton, G
6 Graham Harrell, QB FA-10	40 David Fulton, S FA-13	72 Garth Gerhart, C FA-12
7o Alex Gillett, WR FA-13	41 Chaz Powell, S	73 JC Tretter, T
7s Giorgio Tavecchio, K FA-13	42 Morgan Burnett, S	74 Marshall Newhouse, TD5b-10
8 Tim Masthay, P FA-10	43 M.D. Jennings, SFA-11	75 Bryan Bulaga, TD1-10
9 B.J. Coleman, QB D7b-12	44 James Starks, RB	76 Mike Daniels, DE D4a-12
10 Jeremy Ross, WR FA-12	45 Jake Stoneburner, TE FA-13	77 Andrew Datko, T D7a-12
11 Jarrett Boykin, WRFA-12	46 Andy Mulumba, LB FA-13	78 Derek Sherrod, TD1-11
12 Aaron Rodgers, QB D1-05	47 Jarvis Reed, LB FA-13	79 Ryan Pickett, DT UFA-06 (StL)
13 Sederrik Cunningham, WR FA-13	48 Jonathan Amosa, FB FA-13	81 Andrew Quarless, TED5a-10
16 Kevin Dorsey, WR D7b-13	49 Robert Francois, LBFA-09	82 Ryan Taylor, TED7a-11
17 Charles Johnson, WR D7a-13	50 A.J. Hawk, LB	83 Tyrone Walker, WR FA-13
18 Randall Cobb, WR	51 Nate Palmer, LB	84 D.J. Williams, TE
19 Myles White, WRFA-13	52 Clay Matthews, LBD1b-09	85 Matthew Mulligan, TE FA-13
20 Alex Green, RB	53 Nick Perry, LB	86 Brandon Bostick, TE FA-12
22 Jerron McMillian, SD4b-12	54 Dezman Moses, LB FA-12	87 Jordy Nelson, WR D2a-08
23 Johnathan Franklin, RB D4c-13	56 Terrell Manning, LB	88 Jermichael Finley, TED3-08
24 Jarrett Bush, CB	57 Jamari Lattimore, LBFA-11	89 James Jones, WR
25 James Nixon, CBFA-12	58 Sam Barrington, LBD7c-13	90 B.J. Raji, DT
26 DuJuan Harris, RBFA-12	59 Brad Jones, LB	91 Jordan Miller, DTFA-12
27 Eddie Lacy, RB	60 Patrick Lewis, CFA-13	93 Josh Boyd, DE
28 Sean Richardson, SFA-12	61 Brett Goode, LSFA-08	94 Donte Savage, LBFA-13
29 Casey Hayward, CB	62 Evan Dietrich-Smith, C/GFA-09	95 Datone Jones, DE
30 John Kuhn, FB W-07 (Pit)	63 Gilbert Peña, DTFA-13	96 Mike Neal, DE
31 Davon House, CB	64 Greg Van Roten, G/C FA-12	97 Johnny Jolly, DT
33 Micah Hyde, CB	65 Lane Taylor, GFA-13	98 C.J. Wilson, DE
34 Brandon Smith, CB FA-13	67 Don Barclay, T/G FA-12	99 Jerel Worthy, DE D2a-12
35 Loyce Means, CBFA-13	68 Kevin Hughes, T FA-13	

HOW THE PACKERS WERE BUILT

Voor	Doord	Droft (44)	Maiyara (2)	Fron Agento (42)
Year 2005	Record 4-12	Draft (44) QB Aaron Rodgers D1	Waivers (2)	Free Agents (43)
2005	8-8	LB A.J. Hawk D1	CB Jarrett Bush (Car)	DT Ryan Pickett (UFA)
2000	0 0	DT Johnny Jolly D6a	OB Garrett Bush (Gar)	CB Tramon Williams
2007	13-3	WR James Jones D3a	FB John Kuhn (Pit)	
		K Mason Crosby D6c	,	
2008	6-10	WR Jordy Nelson D2a		LS Brett Goode
		TE Jermichael Finley D3		
		G Josh Sitton D4b		
2009	11-5	DT B.J. Raji D1a		LB Robert Francois
		LB Clay Matthews D1b		
		G T.J. Lang D4		
		LB Brad Jones D7		
2010	10-6	T Bryan Bulaga D1		C/G Evan Dietrich-Smith
		DE Mike Neal D2		QB Graham Harrell
		S Morgan Burnett D3		P Tim Masthay
		TE Andrew Quarless D5a		CB Sam Shields
		T Marshall Newhouse D5b		
		RB James Starks D6		
0011	45.4	DE C.J. Wilson D7		OMD landan
2011	15-1	T Derek Sherrod D1		S M.D. Jennings
		WR Randall Cobb D2 RB Alex Green D3		LB Jamari Lattimore
		CB Davon House D4		
		TE D.J. Williams D5		
		TE Ryan Taylor D7a		
2012	11-5	LB Nick Perry D1		T/G Don Barclay
2012	110	DE Jerel Worthy D2a		TE Brandon Bostick
		CB Casey Hayward D2b		WR Jarrett Boykin
		DE Mike Daniels D4a		C Garth Gerhart
		S Jerron McMillian D4b		RB DuJuan Harris
		LB Terrell Manning D5		DT Jordan Miller
		T Andrew Datko D7a		LB Dezman Moses
		QB B.J. Coleman D7b		CB James Nixon
				S Chaz Powell
				S Sean Richardson
				WR Jeremy Ross
				G/C Greg Van Roten
2013		DE Datone Jones D1		FB Jonathan Amosa
		RB Eddie Lacy D2		QB Matt Brown
		T David Bakhtiari D4a		WR Sederrik Cunningham
		T JC Tretter D4b		S David Fulton
		RB Johnathan Franklin D4c		WR Alex Gillett
		CB Micah Hyde D5a		T Kevin Hughes
		DE Josh Boyd D5b LB Nate Palmer D6		C Patrick Lewis CB Loyce Means
		WR Charles Johnson D7a		TE Matthew Mulligan
		WR Kevin Dorsey D7b		LB Andy Mulumba
		LB Sam Barrington D7c		RB Angelo Pease
		EB out Burnigton Bro		DT Gilbert Peña
				LB Jarvis Reed
				LB Donte Savage
				WR Terrell Sinkfield
				CB Brandon Smith
				TE Jake Stoneburner
				K Giorgio Tavecchio
				G Lane Taylor
				WR Tyrone Walker
				WR Myles White







2012 REVIEW



VETERANS

2012 RESULTS

12-6 Record (11-5 Regular Season)

PRESEASON GAMES	PR	RESE	ASO	N GA	MES
-----------------	----	------	-----	------	-----

	1 1(202)		O,		
Date	Opponent	GB	Opp	Attend	Weather
Thu, Aug. 9	at San Diego Chargers (L)	13	21	55,527	Sunny & 80
Thu., Aug. 16	CLEVELAND BROWNS (L)	10	35	68,201	Cloudy & 70
Thu., Aug. 23	at Cincinnati Bengals (W)	27	13	52,584	Sunny & 86
Thu., Aug. 30	KANSAS CITY CHIEFS (W)	24	3	67,999	Clear & 87

REGULAR-SEASON GAMES								
<u>Date</u>	<u>Opponent</u>	GB	Opp	Attend	Weather			
Sun., Sept. 9	SAN FRANCISCO 49ERS (L)	22	30	70,523	P.Cloudy & 72			
Thu., Sept. 13	CHICAGO BEARS (W)	23	10	70,543	Cloudy & 60			
Mon., Sept. 24	at Seattle Seahawks (L)	12	14	68,218	Sunny & 67			
Sun., Sept. 30	NEW ORLEANS SAINTS (W)	28	27	70,571	P.Cloudy & 64			
Sun., Oct. 7	at Indianapolis Colts (L)	27	30	67,020	(indoors)			
Sun., Oct. 14	at Houston Texans (W)	42	24	71,702	(indoors)			
Sun., Oct. 21	at St. Louis Rams (W)	30	20	64,359	(indoors)			
Sun., Oct. 28	JACKSONVILLE JAGUARS (W)	24	15	70,464	Sunny & 44			
Sun., Nov. 4	ARIZONA CARDINALS (W)	31	17	70,504	M.Cloudy & 39			
Sun., Nov. 11	Open Date				•			
Sun., Nov. 18	at Detroit Lions (W)	24	20	63,716	(indoors)			
Sun., Nov. 25	at New York Giants (L)	10	38	80,365	M.Clear & 34			
Sun., Dec. 2	MINNESOTA VIKINGS (W)	23	14	70,567	Cloudy & 45			
Sun., Dec. 9	DETROIT LIONS (W)	27	20	70,382	Snow & 33			
Sun., Dec. 16	at Chicago Bears (W)	21	13	62,534	Cloudy & 44			
Sun., Dec. 23	TENNESSEE TITANS (W)	55	7	70,508	M.Sunny & 24			
Sun., Dec. 30	at Minnesota Vikings (L)	34	37	70,294	(indoors)			

POSTSEASON GAMES

Date	Opponent	GB Opp	Attend	Weather
Sat., Jan. 5	MINNESOTA VIKINGS (W)	24 10	71,548	Cloudy & 29
Sat., Jan. 12	at San Francisco 49ers (L)	31 45	69,732	Cloudy & 48

ATTENDANCE SUMMARY, 2012

Total Preseason Attendance:

244,311 (two home: 136,200; two away: 108,111)

Total Regular-Season Attendance:

1,112,270 (69,517 avg.) Eight Home Games:

Eight Away Games: 548,208 (68,526 avg.)

564,062 (70,508 avg.)

Total Postseason Attendance:

141,280 (one home: 71,548; one away: 69,732)



2012 REGULAR-SEASON STATISTICS

							9.	
TEAM STAT	STICS	:				GB		Opp
TOTAL FIRS	T DO	NNS				341		308
Rushing.								83
Passing								191
Penalty								34
3rd Down:							8	33/218
3rd Down I								38.1
4th Down:								9/23
4th Down I	Pct					.53.8		39.1
POSSESSIO	N AVO	3			:	30:26		29:34
TOTAL NET								5388
Avg. Per G	ame					359.4		336.8
TOTAL PLA	YS					1042		1033
Avg. Per Pl	ay					5.5		5.2
NET YARDS	RUSH	IING.				1702		1896
Avg. Per G	ame					106.4		118.5
Total Rush	es					. 433		418
NET YARDS	PASS	ING.				4049		3492
Avg. Per G	ame					253.1		218.3
Sacked/Yar	ds Los	t			5	1/293	4	17/309
Gross Yard	ls					4342		3801
Att./Comple	etions .				55	8/374	56	88/313
Completion								55.1
Had Interce								18
PUNTS/AVE								5/44.7
Net Punting								5/38.9
PENALTIES/							123	/1055
FUMBLES/B								18/5
TOUCHDOW								37
Rushing								12
Passing								24
Returns						4		1
				_	_			
SCORE BY F				2	<u>3</u>		<u>OT</u>	PTS
PACKERS		83		26		135	0	433
OPPONENTS.		53	1	18	80	85	0	336
							_	
SCORING	TD	Ru	<u>Pa</u>	Rt	PAT	FG	<u>s</u>	PTS
M.Crosby	0	0	0	0	50/50	21/33	0	113
J.Jones	14	0	14	0			0	84
R.Cobb	9	0	8	1			0	54
J.Nelson	7	0	7	0			0	44
G.Jennings	4	0	4	0			0	24
T.Crabtree	3	0	3	0			0	18
D.Driver	2	0	2	0			0	12
J.Finley	2	0	2	0			0	12
R.Grant	2	2	0	0			0	12
D.Harris	2	2	0	0			0	12 12
A.Rodgers	1	1	0	0			0	
C.Benson M.Daniele	1	0	0	1			0	6 6
M.Daniels	1	0	0	1			0	6
M.Jennings	1	1	0	0			0	6
J.Kuhn D.Moses	1	0	0	1			0	6
J.Starks	1	1	0	0			0	6
PACKERS	53	9	40	4	50/50	21/33	0	433
OPPONENT		12	24	1	34/34		0	433 336
				-			U	330
2-Pt Conver	SIONS	- Pack	#15 I-	o, up	JUHEHLS	1-3		

FIELD GOALS	1-19	20-29	30-39	40-49	50+	
M.Crosby	0/0	5/5	5/7	9/12	2/9	
PACKERS	0/0	5/5	5/7	9/12	2/9	
OPPONENTS	0/0	8/8	7/7	6/8	5/7	

Crosby: () (486, 356, 54G) (29G, 40G) () (52WR, 51WL) () (47G, 58WR, 23G, 48G) (32RU, 25G) (44WL, 33G) (50WL, 38WL, 39G) (55N, 28G) (30G, 53WR, 47G, 31G) (49G, 51N, 41G) (43WR, 42LU) (26G, 48G) (51G, 40G) () 0pponents: (40G, 43G, 63G) (45G) () (20G, 27G, 48WL) (24G, 53WL, 50G, 28G) (51G) (50G, 43G) (38G, 22G, 32G) (20G) (30G, 27G) (43G) (42N) (46G, 51N, 34G) (34G, 34G) () (54G, 37G, 29G)

CASE THE SEA OF SEA	200		699.		
RUSHING	No	Yds	Avg	Long	TD
A.Green		464	3.4	41	0
A.Rodgers		259	4.8	27t	2
J.Starks		255	3.6	27t	1
C.Benson.		248	3.5	11	1
D.Harris.		157	4.6	21	2
R.Cobb		132	13.2	28	0
R.Grant		127	4.1	18	2
J.Kuhn.		63	2.7	9	1
G.Harrell		-3	-0.8	0	0
PACKERS		1702	3.9	41	9
OPPONENTS		1896	4.5	82t	12
OI I ONENIO I I I I I I I I I I I I I I I I I I	.4.0	.000	4.0	021	
RECEIVING	No	Yds	Avg	Long	TD
R.Cobb	80	954	11.9	39t	8
J.Jones		784	12.3	49	14
J.Finley		667	10.9	40	2
J.Nelson	49	745	15.2	73	7
G.Jennings	36	366	10.2	45	4
A.Green		125	6.9	19	0
J.Kuhn		148	9.9	32	0
C.Benson		97	6.9	18	0
T.Crabtree		203	25.4	72t	3
D.Driver		77	9.6	26t	2
D.Williams	7	57	8.1	12	0
J.Boykin	5	27	5.4	9	0
J.Starks	4	31	7.8	9	0
R.Grant	1	34	34.0	34	0
R.Taylor		11	11.0	11	0
A.Rodgers	1	-1	-1.0	-1	0
PACKERS		4342	11.6	73	40
OPPONENTS	.313	3801	12.1	80t	24
INTERCEPTIONS	No	Yds	Avg	Long	TD
INTERCEPTIONS C.Hayward	<u>No</u> 6	<u>Yds</u> 81	<u>Avg</u> 13.5	Long 24	<u>TD</u>
INTERCEPTIONS C.HaywardS.Shields	No 6	Yds 81 32	Avg 13.5 10.7	Long 24 32	<u>TD</u> 0 0
INTERCEPTIONS C.Hayward	No 6 3	Yds 81 32 38	Avg 13.5 10.7 19.0	Long 24 32 38	TD 0 0 0
INTERCEPTIONS C.Hayward. S.Shields. T.Williams E.Walden.	No 6 2	Yds 81 32 38 22	Avg 13.5 10.7 19.0 11.0	Long 24 32 38 20	TD 0 0 0 0
INTERCEPTIONS C. Hayward S. Shields T. Williams E. Walden M. Burnett	No 6 2 2	Yds 81 32 38 22 1	Avg 13.5 10.7 19.0 11.0 0.5	Long 24 32 38 20 1	TD 0 0 0 0 0
INTERCEPTIONS C.Hayward S.Shields T.Williams E.Walden M.Burnett M.Jennings	No 6 2 2 2	Yds 81 32 38 22 1 72	Avg 13.5 10.7 19.0 11.0 0.5 72.0	24 32 38 20 1 72t	TD 0 0 0 0 0 0
INTERCEPTIONS C.Hayward. S.Shields. T.Williams E.Walden. M.Burnett M.Jennings. J.McMillian	No 6 2 2 2 2	Yds 81 32 38 22 1 72 0	Avg 13.5 10.7 19.0 11.0 0.5 72.0 0.0	24 32 38 20 1 72t 0	TD 0 0 0 0 0 0 1
INTERCEPTIONS C. Hayward S. Shields T. Williams E Walden M. Burnett M. Jennings J. McMillian C. Woodson	No 6 2 2 2 1	Yds 81 32 38 22 1 72 0	Avg 13.5 10.7 19.0 11.0 0.5 72.0 0.0 0.0	Long 24 32 38 20 1 72t 0	TD 0 0 0 0 0 0 1 0
INTERCEPTIONS C.Hayward S.Shields T.Williams E.Walden M.Burnett M.Jennings J.McMillian C.Woodson PACKERS	No 6 2 2 2 1 1	Yds 81 32 38 22 1 72 0 0	Avg 13.5 10.7 19.0 11.0 0.5 72.0 0.0 0.0 13.7	Long 24 32 38 20 1 72t 0 0	TD 0 0 0 0 0 1 0 0 0 0 0 0 1 1 0 0 0 0 1
INTERCEPTIONS C. Hayward S. Shields T. Williams E Walden M. Burnett M. Jennings J. McMillian C. Woodson	No 6 2 2 2 1 1	Yds 81 32 38 22 1 72 0	Avg 13.5 10.7 19.0 11.0 0.5 72.0 0.0 0.0	Long 24 32 38 20 1 72t 0	TD 0 0 0 0 0 0 1 0
INTERCEPTIONS C. Hayward S. Shields T. Williams E. Walden M. Burnett M. Jennings J. McMillian C. Woodson PACKERS OPPONENTS	No 6 2 2 1 1 1	Yds 81 32 38 22 1 72 0 0 246 47	Avg 13.5 10.7 19.0 11.0 0.5 72.0 0.0 0.0 13.7 5.9	Long 24 32 38 20 1 72t 0 72t 20	TD 0 0 0 0 0 1 0 0 0 0 0 0 0 0 0 0 0 0 0
INTERCEPTIONS C. Hayward S. Shields T. Williams E. Walden M. Burnett M. Jennings J. McMillian C. Woodson PACKERS OPPONENTS PUNTING No Yds A	No 6 2 2 1 1 1 18	Yds 81 32 38 22 1 72 0 0 246 47	Avg 13.5 10.7 19.0 11.0 0.5 72.0 0.0 0.0 13.7 5.9	Long 24 32 38 20 1 72t 0 72t 20	TD 0 0 0 0 0 1 0 0 0 0 0 0 1 1 0 0 0 0 1
INTERCEPTIONS C.Hayward S.Shields T.Williams E.Walden M.Jennings J.McMillian C.Woodson PACKERS OPPONENTS C.Woodson C.Woodson C.Woodson PACKERS OPPONENTS C.Woodson C.Woodson	No 6 2 2 1 1 1 18 8	Yds 81 32 38 22 1 72 0 0 246 47	Avg 13.5 10.7 19.0 11.0 0.5 72.0 0.0 0.0 13.7 5.9	Long 24 32 38 20 1 72t 0 7 72t 20	TD 0 0 0 0 0 1 0 0 0 0 0 0 0 0 0 0 0 0 0
INTERCEPTIONS C. Hayward S. Shields T. Williams E. Walden M. Burnett M. Jennings J. McMillian C. Woodson PACKERS OPPONENTS PUNTING No Yds A T. Masthay 70 3043 44 PACKERS .71 3043 44	No 6 2 2 1 1 18 8	Yds 81 32 38 22 1 72 0 0 246 47 Net 38.9	Avg 13.5 10.7 19.0 11.0 0.5 72.0 0.0 0.0 13.7 5.9	Long 24 32 38 20 1 72t 0 72t 20 20 LG 30 65	TD 0 0 0 0 0 1 0 0 0 0 0 0 0 0 0 0 0 0 0
INTERCEPTIONS C. Hayward S. Shields T. Williams E. Walden M. Burnett M. Jennings J. McMillian C. Woodson PACKERS OPPONENTS PUNTING No Yds A T. Masthay 70 3043 44 PACKERS .71 3043 44	No 6 2 2 1 1 18 8	Yds 81 32 38 22 1 72 0 0 246 47 Net 38.9	Avg 13.5 10.7 19.0 11.0 0.5 72.0 0.0 0.0 13.7 5.9	Long	TD 0 0 0 0 0 1 0 0 0 0 0 0 0 0 0 0 0 0 0
INTERCEPTIONS C. Hayward S. Shields T. Williams E. Walden M. Burnett M. Jennings J. McMillian C. Woodson PACKERS OPPONENTS PUNTING No Yds A T. Masthay 70 3043 44 PACKERS .71 3043 44	No 6 2 2 1 1 18 8	Yds 81 32 38 22 1 72 0 0 246 47 Net 38.9	Avg 13.5 10.7 19.0 11.0 0.5 72.0 0.0 0.0 13.7 5.9	Long	TD 0 0 0 0 0 1 0 0 0 0 0 0 0 0 0 0 0 0 0
INTERCEPTIONS C. Hayward S. Shields T. Williams E. Walden M. Jennings J. McMilliam C. Woodson PACKERS OPPONENTS PUNTING No	No 6 2 2 1 1 18 8	Yds 81 32 38 22 1 72 0 246 47 Net 1 38.9 38.9	Avg 13.5 10.7 19.0 11.0 0.5 72.0 0.0 0.0 13.7 5.9 EB In 5	Long 24 32 38 20 1 72t 0 72t 20 20 LG 30 65 30 65 22 73	TD 0 0 0 0 0 1 0 0 0 0 0 0 0 0 0 0 0 0 0
INTERCEPTIONS C. Hayward S. Shields T. Williams E. Walden M. Jennings J. McMillian C. Woodson PACKERS OPPONENTS D. Woodson PACKERS T. Masthay T. M	No6322118888	Yds 81 32 38 22 1 72 0 0 246 47 Net T 38.9 38.9 38.9 Yds	Avg 13.5 10.7 19.0 0.5 72.0 0.0 0.0 13.7 5.9 E In 5	Long 24 32 38 20 1 72t 0 0 72t 20 20 LG 30 65 30 65 22 73 Long	TD 0 0 0 0 0 1 0 0 0 0 0 0 0 0 0 0 0 0 0
INTERCEPTIONS C. Hayward S. Shields T. Williams E. Walden M. Burnett M. Jennings J. McMillian C. Woodson PACKERS OPPONENTS PUNTING No Yds AT. Masthay 70 3043 4 OPPONENTS 71 3043 4 OPPONENTS 75 3350 4 PUNT RETURNS Ret R. Cobb 31 J. Ross 4 S. Shields 1	No 6 3 2 2 1 1 18 8 8 	Yds 81 32 38 22 1 72 0 0 246 47 Net <u>1</u> 38.9 88.9 88.9 103 0	Avg 13.5 10.7 19.0 0.5 72.0 0.0 0.0 13.7 5.9 B In 5 5 2 Avg 9.4 25.8 0.0 0.0 0.0	Long 24 32 38 20 1 72t 20 20 LG 30 65 30 65 22 73 Long 75t 58 0	TD 0 0 0 0 1 0 0 0 0 0 0 0 0 0 0 0 0 0 0
INTERCEPTIONS C. Hayward S. Shields T. Williams E. Walden M. Burnett M. Jennings J. McMillian C. Woodson PACKERS OPPONENTS PUNTING No	No6322118888	Yds 81 32 38 22 1 72 0 0 246 47 Net 1 298 103 0 0 395	Avg 13.5 10.7 19.0 0.5 72.0 0.0 0.0 13.7 5.9 Es In 5 2 Avg 9.4 25.8	Long 24 38 20 11 72t 20 20 LG 30 65 22 73 Long 75t 58	TD 0 0 0 0 0 1 0 0 0 0 0 0 0 0 0 0 0 0 0
INTERCEPTIONS C. Hayward S. Shields T. Williams E. Walden M. Burnett M. Jennings J. McMillian C. Woodson PACKERS OPPONENTS PUNTING No Yds AT. Masthay 70 3043 4 OPPONENTS 71 3043 4 OPPONENTS 75 3350 4 PUNT RETURNS Ret R. Cobb 31 J. Ross 4 S. Shields 1	No 6 3 2 2 1 1 18 8 8 	Yds 81 32 38 22 1 72 0 0 246 47 Net <u>1</u> 38.9 88.9 88.9 103 0	Avg 13.5 10.7 19.0 0.5 72.0 0.0 0.0 13.7 5.9 B In 5 5 2 Avg 9.4 25.8 0.0 0.0 0.0	Long 24 32 38 20 1 72t 20 20 LG 30 65 30 65 22 73 Long 75t 58 0	TD 0 0 0 0 1 0 0 0 0 0 0 0 0 0 0 0 0 0 0
INTERCEPTIONS C. Hayward S. Shields T. Williams E. Walden M. Burnett M. Jennings J. McMillian C. Woodson PACKERS OPPONENTS PUNTING No Yds AT. Masthay 70 3043 4 OPPONENTS 71 3043 4 OPPONENTS 75 3350 4 4 OPPONENTS 75 36 4 OPPONENTS 75 36 4 OPPONENTS 75 36 4 OPPONENTS 75 36 31 J. Ross 4 S. Shields 1 PACKERS 36 OPPONENTS 24 24 24 24 24 24 24 2	No 6	Yds 81 32 38 22 1 72 0 0 0 246 47 Net T 88.9 88.9 103 0 395 179	Avg 13.5 10.7 19.0 11.0 0.5 72.0 0.0 0.0 13.7 5.9 B In 5 5 2 2 Avg 9.4 25.8 0.0 11.0 7.5	Long	TD 0 0 0 0 0 0 0 0 0 0 0 0 0 0 0 0 0 0 0
INTERCEPTIONS C. Hayward S. Shields T. Williams E. Walden M. Burnett M. Jennings J. McMilliam C. Woodson PACKERS OPPONENTS PUNT INTERCEPT M. STANDER M. STANDER M. STANDER M. STANDER M. S. Shields 1 PACKERS 36 OPPONENTS 24 KICKOFF RETURNS M. S. Shields 1 PACKERS 36 OPPONENTS 24 KICKOFF RETURNS M. S. Shields 1 PACKERS 36 OPPONENTS 24 KICKOFF RETURNS M. S. Shields 1 PACKERS 36 OPPONENTS 24 KICKOFF RETURNS M. S. Shields M. S.	No 6	Yds 81 32 38 22 1 72 0 0 0 246 47 Net 1 38.9 88.9 103 0 395 179 Yds	Avg 13.5 10.7 19.0 11.0 0.5 5 5 2 Avg 9.4 25.8 0.0 11.0 7.5	Long	TD 0 0 0 0 0 0 0 0 0 0 0 0 0 0 0 0 0 0 0
INTERCEPTIONS C. Hayward S. Shields T. Williams E. Walden M. Burnett M. Jennings J. McMillian C. Woodson PACKERS OPPONENTS T. Masthay T	No 6	Yds 81 32 38 22 1 72 0 0 246 47 Net 1 38.9 88.9 Yds 292 103 395 179 Yds 964	Avg 13.6 10.7 19.0 11.0 0.5 72.0 0.0 0.0 13.7 5.9 E 5 5 2 Avg 9.4 25.8 6.0 11.0 7.5 Avg 25.4 25.4 25.4 25.5 2 2 2 2 2 2 2 2 2	Long	TD 0 0 0 0 0 0 0 0 0 0 0 0 0 0 0 0 0 0 0
INTERCEPTIONS C. Hayward S. Shields T. Williams E. Walden M. Burnett M. Jennings J. McMillian C. Woodson PACKERS OPPONENTS D. Walden PACKERS T. Masthay T. Ma	No6322211888 .	Yds 81 32 38 222 1 72 0 0 0 6 47 88.9 88.9 Yds 292 103 0 395 179 Yds 864 86	Avg 13.5 19.0 11.0 0.5 72.0 0.0 0.0 13.7 5.9 8 In 55 2 Avg 9.4 25.8 0.0 11.0 7.5	Long	TD 0 0 0 0 1 1 0 0 0 1 1 1 1 1 1 1 1 1 1
INTERCEPTIONS C. Hayward S. Shields T. Williams E. Walden M. Burnett M. Jennings J. McMillian C. Woodson PACKERS OPPONENTS C. Woodson PACKERS OPPONENTS T. Masthay 70 3043 4 OPPONENTS 71 3043 4 OPPONENTS 75 3350 4 OPPONENTS 75 3350 4 OPPONENTS 75 360 75 0	No	Yds 81 32 38 22 1 72 0 0 0 246 47 Net 1 38.9 Yds 292 103 395 179 Yds 264 864 864 24	Avg 13.5 10.7 19.0 11.0 0.5 72.0 0.0 0.0 13.7 5.9 E In 5 5 2 Avg 25.8 0.0 11.0 7.5 2	Long	TD 0 0 0 0 1 1 0 0 1 1 1 0 0 TD 0 0 0 0 0 0 0 0 0 0 0 0 0 0 0 0
INTERCEPTIONS C. Hayward S. Shields T. Williams E. Walden M. Burnett M. Jennings J. McMillian C. Woodson PACKERS OPPONENTS PUNTING No	No6	Yds 81 32 38 22 172 0 0 0 246 47 88.9 88.9 103 395 179 Yds 964 86 24 1074	Avg 13.5 10.7 19.0 0.5 72.0 0.0 0.0 13.7 5.9 B In 5 5 2 Avg 9.4 25.8 0.0 11.0 7.5 4 28.7 12.0 25.4 28.7 12.0 25.4 28.7	Long	TD 0 0 0 0 1 1 0 0 0 1 1 0 0 0 0 0 0 0 0
INTERCEPTIONS C. Hayward S. Shields T. Williams E. Walden M. Burnett M. Jennings J. McMillian C. Woodson PACKERS OPPONENTS C. Woodson PACKERS OPPONENTS T. Masthay 70 3043 4 OPPONENTS 71 3043 4 OPPONENTS 75 3350 4 OPPONENTS 75 3350 4 OPPONENTS 75 360 75 0	No6	Yds 81 32 38 22 1 72 0 0 0 246 47 Net 1 38.9 Yds 292 103 395 179 Yds 264 864 864 24	Avg 13.5 10.7 19.0 11.0 0.5 72.0 0.0 0.0 13.7 5.9 E In 5 5 2 Avg 25.8 0.0 11.0 7.5 2	Long	TD 0 0 0 0 1 1 0 0 1 1 1 0 0 TD 0 0 0 0 0 0 0 0 0 0 0 0 0 0 0 0

PASSING A	tt	Cmp	Yds	Cmp%	TD	Int	LG	Sck/Lst	Rtng
A.Rodgers	52	371	4295	67.2	39	8	73	51/293	108.0
G.Harrell	.4	2	20	50.0	0	0	11	0/0	64.6
T.Masthay	.2	1	27	50.0	1	0	27t	0/0	135.4
PACKERS 55	58	374	4342	67.0	40	8	73	51/293	108.3
OPPONENTS 56	86	313	3801	55.1	24	18	80t	47/309	76.8

2012 REGULAR-SEASON DEFENSIVE STATISTICS

official 2012 regular-season totals, based on coaches' film review

oπiciai 2012 re	eguiar-sea	ison tota				/iew	
Total			Sacks/	Int/	Fum	For	Pass
Player Tackles	Solo	Asst	Yards	Yards	Rec	Fum	Def
A.J. Hawk 142	105	37	3.0/27.0	0/0	0	0	0
Morgan Burnett 137	97	40	2.0/25.0	2/1	1	2	13
Brad Jones 102	75	27	2.0/14.0	0/0	0	1	6
Ryan Pickett 75	27	48	0.0/0.0	0/0	0	0	1
Erik Walden71	38	33	3.0/6.0	2/22	0	0	5
Tramon Williams 61	51	10	0.0/0.0	2/38	0	0	24
Clay Matthews 60	45	15	13.0/83.5	0/0	0	1	4
Casey Hayward 55	43	12	0.0/0.0	6/81	0	1	25
M.D. Jennings 46	41	5	0.0/0.0	1/72	0	0	6
B.J. Raji 46	26	20	0.0/0.0	0/0	0	0	1
Charles Woodson 44	36	8	1.5/5.5	1/0	0	1	5
D.J. Smith	35	7	2.0/13.0	0/0	0	0	4
Dezman Moses 39	14	25	4.0/10.0	0/0	0	1	1
Sam Shields 38	27	11	1.0/8.0	3/32	0	0	16
C.J. Wilson 37	18	19	2.5/9.0	0/0	0	0	1
Jerron McMillian30	21	9	0.0/0.0	1/0	1	0	13
Nick Perry 29	18	11	2.0/27.0	0/0	0	0	0
Jerel Worthy 23	11	12	2.5/18.5	0/0	0	1	0
Mike Daniels 19	11	8	2.0/11.0	0/0	2	0	1
Davon House 18	17	1	1.0/3.0	0/0	0	0	13
Mike Neal 18	10	8	4.5/35.5	0/0	0	0	0
Jarrett Bush 10	7	3	0.0/0.0	0/0	0	0	0
Frank Zombo 10	5	5	0.0/0.0	0/0	0	0	0
Phillip Merling6	2	4	0.0/0.0	0/0	0	0	0
Sean Richardson1	1	0	0.0/0.0	0/0	0	0	0
Totals1159	781	378	47.0/309.0	18/246	4	8	136



Miscellaneous Tackles (15):

Cedric Benson 3, Marshall Newhouse 3, Don Barclay 1, Randall Cobb 1, Evan Dietrich-Smith 1, Donald Driver 1, Jermichael Finley 1, Greg Jennings 1, James Jones 1, John Kuhn 1, Jordy Nelson 1

Defensive Touchdowns (2):

Daniels — 43-yard fumble return vs. Detroit (12/9) M.Jennings — 72-yard INT return at Detroit (11/18)

SPECIAL TEAMS

Player	TT	FR	FF
Jarrett Bush	17	1	0
Robert Francois	13	0	0
M.D. Jennings	10	0	0
Jamari Lattimore	10	0	0
Ryan Taylor	. 8	0	0
Jerron McMillian	. 6	0	0
Jarrett Boykin	. 5	0	0
Casey Hayward	. 5	0	0
Dezman Moses		0	0
Frank Zombo	. 5	0	0
Sean Richardson	. 4	0	0
Sam Shields	. 4	0	0
John Kuhn		0	0
Terrell Manning	. 3	0	0
D.J. Williams		0	0
Davon House	. 2	0	0
Brad Jones		0	0
Tom Crabtree	. 1	0	0
Brett Goode	. 1	0	0
Tim Masthay	. 1	0	0
Brandon Saine	. 1	0	0
Totals 1		1	0

PACKERS IN WEEKLY TEAM RANKINGS, 2012

After		NF	L Offen	se	NF	NFL Defense			
Weel	k Opponent	Total	Rush	Pass	Total	Rush	Pass		
- 1	SF	18	24	10	18	27	6		
2	CHI	23	26T	14T	5	26	2		
3	at Sea	25	28	20	3	26	1		
4	NO	20	25	15	9	18	6		
5	at Ind	21	20	15	16	17	16T		
6	at Hou	18	23	14	14	17	18		
7	at StL	14	24	10	14	18	17		
8	JAX	21	26	12	13	12	19		
9	ARI	18	23	12	12	10	20		
10	(bye)	19	23	12	14	10T	20		
11	at Det	18	24	11	16	11	21		
12	at NYG	18	23	14	18	- 11	22		
13	MIN		20	11	15	15	17		
14	DET	17	18	12	17	15	17		
15	at Chi		20	13	14T	14	16		
16	TEN	13	20	10	10	14	12		
17	at Min	13	20	9	11	17	- 11		
Pack	ers in 2011	3	27	3	32	14	32		
	ers in 2010		24	5	5	18	5		
	ers in 2009		14	7	2	1	5		
	ers in 2008		17	8	20	26	12		
Pack	ers in 2007	2	21	2	11	14	12		
	ers in 2006		23	8	12	13	17		
	ers in 2005		30	7	7	23	1		
	ers in 2004		10	3	25	14	25		
	ers in 2003		3	16	17	10	23		
	ers in 2002 ers in 2001		12 21	10 3	12 12	21 16	3 15		
	ers in 2000		23	8	15	8	19		
	ers in 1999		21	7	19	22	18		
	ers in 1998		25	3	4	4	10		
	ers in 1997		12	3	7	20	8		
	ers in 1996		11	5	1	4	1		
Pack	ers in 1995	7	26	3	14	7	21		
	ers in 1994		19	9	6	3	15		
	ers in 1993		22	18	2	8	7		
Pack	ers in 1992	15	21	9	23	16	23		

2012 GAME-BY-GAME STATISTICS - TEAM																																																								
Poss	00.26	7 7 7	32.11	33:39	24.32	1 7 7 7	24.44	27:59	22.50	22.30	29:12	00.00	00.00	30:18	74.00	74.07	38:30	20.00	24.40	33:23	24.04	17.00	50.02	30:26	20.58	21:59	000	27:29			Poss	200	33:00	27:49	26:21	30:28	35:16	20.01	025.0	20.72	30:48	26:30	29.42	21.13		21:30	37:14	26:37	26.26	24.50	31.33	29:34	27:02	38:01	32:31	
2-Pt Conv	-		2	-	0-0	, ,	5	9	0 0	5	0-0		5	0-0		2	0-0		5	0-0	9		2	<u>ب</u>	0-0		> 1	9-0		9.0	200	3	<u>ا</u>	2	9	9-0	4-2		5 0	2		9	0-0	0 0	0 0	2	0-0	0-0	0 0	0 0	2 .	1-3	0-0	0-0	<u> </u>	
Fumbles No-Lost	Q-) +	1-7	2-0	Ţ		2	0-0	0 0	5	Ţ		2	2-0	T	_	0-0		1-7	2-5	0) T	-	16-8	0-0	, t-		g-1		Fumbles	No-I oct	100	<u>ې</u> د	9	0-0	0-0	9	0 0	P		3-1	3-1	3-2	1 9	P 1	?	Ţ	2-0	0 0		20 1	18-5	2-5	1 0	3-2	
Pen F		4/64	4/04	10/127	7/43	00/0	80/6	4/51	00/0	0,00	5/33	4/1	2	08/6	0770	0/43	10/78	7/50	06//	8/104	1/10	2/42	1/40	03/923	9/10	5/26	0 1	2//36		Pon	u		8/66	69/8	14/118	10/72	9/100	7/60	00/0	0/20	1/17	8/57	7/50	1/2/1	17/1	5/48	5/55	10/91	E/2E	200	08/01	123/1055	4/30	98/8	12/116	
Punts Net Avg No	1		42.0	43.7	39.0	0.00	5.0	30.4	20.7	20.7	41.0	0 00	20.0	44.0	200	00.0	41.3	27.7	27.7	33.2	25.7	20.7		38.9		47.0	0.1	38.8		Dinte		-1	35.2	40.8	49.5	36.0	40.8	45.0	5 6	42.0	30.5	37.3	39.3	38 3	0.4	44.8	28.5	40.2	1.00	1.10			46.2	37.7	43.0 1	
Punts Po	1	0,47	0.74	44.5	410	7	1.43.1	34.2	7 00.	20.7	45.0	10 1	16.0	44.0	100	0.00	41.5	0 77	5.4	41.6	2/30 7	0/00.7	45.1	71/42.9	37 g	4/47.0		2/40.8		Dinte	_		5/51.2	46.8	51.5	36.0	44.6	71.5	0.0	6.0	33.8	43.0	39.3	75.0	100	47.0	2/35.0	39.8	7.00	0.47.0	49.0	75/44.7	5/49.6	44.3	8/47.6	
QB Pu) ii		/9	76	í í		2/2	· ·	9	2/2	9	ò	. 4	7	+	4	· c	ò	2/2	7	ò ò		-	/α	9 4		4 12		ā		1	Ω	9	/9	3/	.27	¥	i c	7	/9	8	.3	· ~	5	Ω Ω	5/2	/9	0	ò ò		47 75,	3 2/	3/	4 8/	
		10	V .	 0	4	- 0	2	9		2	2			ς.,		_	_			m	c) <		0 51		- ~		3		C	_	.	7 I	_	2	e	6) t		_	_	-			_	·	7	. ,	- 0		24 4	·-	2	°	
Yds TD	202	1 5	0 :	84	6	200	7	328	000	7	72	2	9	6	2	5	283	077	9	278	2/2	2 6		19 40	2	248		498			Vds TD		5 7	4	=	53	345	251	- 6	240	79	286	252	273	2 9	20	251	107	5	200			157	99	413	
- -	2	1 ¢	7	-	ć:	0 0	7	33		o :	-	Č	7	5	0	7	5	-	-	2				8 4049	6	, c		4			±		- ·	-	-	0	·		ú c	7	0	5	2	١٥		_	22	-		- č		18 34		1	2	
ssing			0	9	_		<u>.</u>	4			~		,	6		2	7	_	+	23	α			374	c	3 9	, ,	49		, oin	Cmn	2	_ _ ,	_	0	2	_		J .	- 1	_	c	7	. (7	7	2	10	2 4		313 1	.	17	28	
Net Passing	30		7	3	۳.		7	2	10	0	2		_	_	-	_	2		-	2		10								Not Decina	ָל אַ ביל אַ		7 7	_	_	3			4 0	7 '	9	3	-			_	5	_								
		· č	ŏ :	ř	4	ò	ò	3		0	38		ร	2	ċ	7	ř	c	7	3	7	f <		228	35	368		72				1	2 6	Ñ	5	25	25	č	Š č	,	4	4	č	5 6	5 8	Ň	4	2	1 0	2 6	77	568	30	ω	61	
ing T			٠.	_	_	, т		_		_	·		_			_	_		,	~				6				3		2	3 F	י ב י	_ <	0	0	0	_	۰.	۷ -		0	-	-		۰ ۷	_		0) T		15	0	4	4	
Net Rushing Att Yds TD	45	- 6	<u> </u>	8	50	7	7	8	7	< 1	8	170	=	മ്	7	Ξ	15	-	<u>+</u>	-	+	- 1	7	1702	12	105	2	180		9	A# Yds TD	3 6	92	35	12	4	110	ō	5	<u> </u>	9	2	110	-	- 3	74	138	80	7	0 10	17	1896	167	323	490	
Net Att	14	- 6	70	21	25	3 6	7	3	90	07	56	0	5	53	Č	07	39	L C	S	35	25	2 4	٥	433	č	- 6	!	47		Ν	¥ 4	2	32.5	23	59	19	30	000	9 6	77	20	8	24	6	5 6	28	35	23	2 6	27		418	53	43	75	
anse	r.	9 5	4. 5.	3.9	6.4	0	0.0	9.1		0	3.7	1	0.0	22.3	U	0.0	0.9	14	0.0	2.5	4	- u	0.0	5.5	0 /	9 6	2 1	5.5		990	Ava	2	. 0	2.9	4.7	6.3	5.2	7		0.0	8.	5.2	7.	9	5 6	0.0	4.9	4.0		- 1-	0.7	5.5	5.2	7.7	9.9	
Total Offense	394	5	321	268	421	0 10	220	427	100	402	238	700	500	34	0.47	2	435	000	700	33	160	404	403	5751	308	352		8/9		Total Offense	794	2 5	3//	200	238	474	464	201	200	400	341	340	362	300	0 0	328	386	190	000	2 6	444	5388	324	579	903	
μ	. 6	9 0	00	89	99	9 6	0	2	99	00	9	1	2	23	0	000	73	C	70	_	76	2 5	o	1042	67	22	3	123		Ė	= =	- 6	0.5	2	21	22	8	09	0 0	n i	_	99	89	63	4 5	23	28	48	2 0	0 0	00	1033	62	75	137	
Fourth	-1	- -	Ξ:	0-0	÷	- c	0-0	0-1		5	-0		5	0-1	-	5	0-0		0-0	2-5	0-3	7 -		7-13		7	- (2-5		4	Downs	2) - -	Z-L	2-3	-	-1) c	2 !	0-5	1-2	-1	, c-	- 0	9	1-2	0-1		7 +			0-5	0-0	0-5	
Third	6-13	7	1-1-	7-15	4-8		2-t-	5-14	, L	2	5-13	1	2	6-13	C +	21-0	9-16	+		7-17	9-11	10	21-0	90-213	3-17	5-12	1 1	8-26		F	Downs		6-7 - 6-7	2-15	2-11	9-17	8-20	5-10	7 +		5-16	4-15	6-15	6-12	1 0	21-9	11-17	6-0	4.0	2 5	71-0	83-218	5-14	8-13	13-27	
s g	~	0 0	V 1	2	4		4	4	٠,	7	9	τ	-		+	-	2	Ŧ	-	က	-	- 0		43	c	1 4	- (9		9	<u>.</u>		י כי	_	4	-	4		- +	- 1	က	0	4	٠,	י כ	-	က	c	o c	o c		34	0	က	က	
First Downs Ru Pa Pr	9	7	= :	-	5	7	= :	16	0	0	o	Ť	=	9	c	D	4	U	0	4	α	2 0	0	213	9	===	: !	27		Firet Downe	2 6	5	1 0	_	4	23	16	4	2 ‡	= :	14	7	6	5	2 0	n	17	9	7	- 0	2	191	9	Ξ	1	
First	6	1 0	0	9	ĸ	9 (١٥	Ŋ	0	7	S	0	0	Ω	C	0	9	0	0	m	o	0 0	0	82	C	1 rc)	7		+oriz	2	- 1	ه م	n	9	-	00	9	7 0		-	က	9	1	- (٥	7	c	0 0	2 5		83	7	12	56	
	2	1 +	2	22	30	3 6	7	25	c	77	20	0	2	9	7	2	22	4	2	20	000	3 6	7	341	90	202	3 :	40			Ė	3 8	7 7	Ξ	4	25	28	000	3 5	פ פ	00	16	5	200	2 0	9	27	12	1 0	2 6	22	308	17	29	46	
5	0	0 0	0																			0 0		0	C	0) (0			5	5	0	0	0	0	C	0														0	0	0	0	
4	7	9 9	2 '	9	7	. (0															- C	2	89 135	C	^		7			4	11	_ 1	`	7	က	Ξ															82	7	14	7	
m		0 0	۰ د	9	_																				1	- m	1	9				, 1	_ (0	유									- 0		ო			10		8	0	7	7	
	7	ç	2	د	7		7	_		ا د			1	_		·	ے ۔	-	2	4	ď	-	2	126	1	2 -	!	17			,	4 5	200	د	_	7	65	-		، ر.	رن در	7	7	7		- 4		7		2 5	2	118	ر ت	17	17	
-			، ر =	ه	_		` :	14	-	_	, ×	_	_	ں ب		5	<u>ا</u>	+	_	-	1/	= =		83	n 7	- 4		2			•			ر =	ت ت	7	-	, =	2 0	، ر.	(r) ×	0	+	7.	- °	_	t 7			= 4		53	n 3		10	
	Y.																							7	Mi	S	6	SC					7 2																	Mis .	١.	_	Min	SF	SOP	
OFFENSE	2			at		t	ਚ	at	; t	ਰ				at	*	ਰ				at		÷	g :	S		ŧ	i	POSI SEASON	DEFENSE	100	Ö	2			at		ŧ	t	ਰ †	ਰ			ŧ	t	ä			at		- *	E 6	SO		at	POSTSEASON	
OFF!	0/0	2 5	0/0	9/24	08/6	200	2	10/14	10/0	7/01	10/28	7/	†	11/18	10/ ++	2/11	12/2	0/01	6/3	12/16	10/03	12/20	12/30	SEASON	7/	1/12	0	S	1	7	Date/		9/6	9/13	9/54	9/30	10/7	10/1	2 5	10/2	10/28	11/4	11/18	11/05	7 0	7/7	12/9	12/16	00/0	10/20	12/30	SEA	1/5	1/12	POS	
																													າດວ																											

		PATION

						1, 4			45.7				100				
NFL WEEK	1	2	3	4	5	6	7 MIN	8	9	11 ** DET	12	13	14 DET	15 -+ CIII	<u>16</u>	17 MIN	GP/GS
Player Allard, Shea	SF	CHI	at SEA	NO	at IND	at HOU	at MIN	JAX	ARI	at DET	at NYG	MIN	DET PS	at CHI PS	TEN PS	at MIN PS	0/0/0/0
Barclay, Don	SUB	SUB	SUB	SUB	RT	RT	RT	RT	16/4/0/0								
Benson, Cedric	RB	RB	RB	RB	RB		IR-DFR				IR-DFR	IR-DFR		IR-DFR		IR-DFR	5/5/0/0
Bishop, Desmond	IR	IR	IR	IR	IR	IR	IR	IR	0/0/0/0								
Borel, Diondre	PS	PSI	PSI	-	-	-	-	-	-	-	0/0/0/0						
Bostick, Brandon Boykin, Jarrett	PS INA	PS INA	PS INA	PS INA	PS INA	PS SUB	PS SUB	PS SUB	PS SUB	PS INA	PS SUB	PS SUB	PS SUB	PS SUB	PS SUB	PS SUB	0/0/0/0 10/0/0/6
Bulaga, Bryan	RT	İR	IR	IR	IR	IR	IR	IR	9/9/0/0								
Burnett, Morgan	FS	SS	SS	SS	SS	SS	SS	SS	SS	SS	16/16/0/0						
Bush, Jarrett	RCB	SUB SUB	SUB	SUB	SUB	SUB	SUB	16/1/0/0									
Cheadle, Justin Cobb, Randall	SUB	SUB	SUB	SUB	SUB	3WR	3WR	PS WR	PS 3WR	PS 3WR	SUB	3WR	3WR	SUB	3WR	INA	0/0/0/0 15/8/0/1
Coleman, B.J.	PS PS	PS	PS	PS	PS	PS	0/0/0/0										
Crabtree, Tom	SUB	2TE	INA	2TE	2TE	TE	SUB	SUB	SUB	SUB	SUB	SUB	TE	2TE	INA	SUB	14/6/0/2
Crosby, Mason	SUB SUB	SUB	SUB	SUB	SUB	SUB	16/0/0/0										
Daniels, Mike	INA	SUB	SUB	SUB	INA	SUB	SUB	SUB	SUB	SUB	SUB	SUB	SUB	SUB	SUB	SUB	14/0/0/2
Datko, Andrew Dietrich-Smith, Evan	PS SUB	PS L G	PS L G	PS L G	PS L G	PS SUB	PS C	PS C	0/0/0/0 16/6/0/0								
Driver, Donald	SUB	4WR	SUB	INA	SUB	INA	SUB	INA	13/1/0/3								
Finley, Jermichael	TE	TE	TE	TE	TE	SUB	TE	TE	TE	TE	TE	TE	SUB	TE	TE	TE	16/14/0/0
Francois, Robert	SUB SUB	SUB	SUB	SUB	SUB	SUB	16/0/0/0										
Gibbs, Joe Goode, Brett	SUB PS SUB	PS SUB	PS SUB	PS SUB	PS SUB	PS SUB	0/0/0/0 16/0/0/0										
Grant, Ryan	-	-	-	-	-	-	-	-	-	-	-	-	SUB	SUB	SUB	RB	4/1/0/0
Green, Alex	DNP	SUB	DNP	SUB	SUB	RB	RB	RB	SUB	SUB	SUB	RB	SUB	SUB	INA	DNP	12/4/3/1
Guy, Lawrence	PS	PS	PS	PS	PS	PS	-	-	-	-		-	-	-	-	-	0/0/0/0
Harrell, Graham	DNP	DNP	DNP	SUB	DNP	SUB	DNP	DNP	DNP	DNP	SUB PS	DNP	DNP	DNP	SUB	DNP SUB	4/0/12/0
Harris, DuJuan Hawk, A.J.	BLB	PS BLB	PS BLB	PS BLB	BLB	DNP BLB	RB BLB	SUB BLB	RB BLB	BLB	4/2/1/0 16/16/0/0						
Hayward, Casey	SUB	SUB	SUB	SUB	SUB	SUB	RCB	RCB	RCB	RCB	SUB	RCB	RCB	SUB	3CB	SUB	16/7/0/0
House, Davon	INA	INA	INA	INA	INA	INA	SUB	3CB	3CB	3CB	RCB	SUB	3CB	SUB	SUB	INA	9/5/0/7
Jennings, Greg	WR	INA	WR	SUB	INA	INA	INA	INA	INA	INA	INA	SUB	WR	SUB	WR	WR	8/5/0/8
Jennings, M.D. Johnson, Micah	SUB	SUB	SUB	SUB	SUB	SUB	3S	FS	FS	FS	FS	FS	FS	FS	FS	FS	16/10/0/0 0/0/0/0
Jones, Brad	SUB	SUB	SUB	SUB	SUB	SUB	MLB	MLB	MLB	MLB	MLB	MLB	MLB	MLB	MLB	MLB	16/10/0/0
Jones, James	3WR	WR	3WR	WR WR	WR	WR	WR	WR	3WR	16/16/0/0							
Jones, Johnny	IR IR	IR	-	-	-	-	0/0/0/0										
Kuhn, John	SUB	SUB	SUB	FB	SUB	SUB	SUB	INA	INA	SUB	FB	SUB RT	SUB DNP	FB	SUB	SUB	14/3/0/2
Lang, T.J. Lattimore, Jamari	L G INA	L G SUB	L G INA	L G SUB	RT SUB	RT SUB	SUB	SUB	L G SUB	L G SUB	LG SUB	15/15/1/0 14/0//0/2					
Manning, Terrell	SUB	INA	INA	INA	INA	INA	SUB	SUB	SUB	INA	INA	INA	INA	INA	SUB	INA	5/0/0/11
Masthay, Tim	SUB SUB	SUB	SUB	SUB	SUB	SUB	16/0/0/0										
	ROLB	ROLE	ROLB	INA	INA	INA	INA	ROLB	ROLB	ROLB	12/12/0/4						
McCabe, Mike McMillian, Jerron	IR SUB	SUB SUB	SUB	SUB	SUB	SUB	SUB	0/0/0/0 16/0/0/0									
Merling, Phillip	SUB	SUB	SUB	INA	-	-	-	-	-	-	-	-	-	-	-	-	3/0/0/1
Merrill, Otis	-	-	-	-	-	-	-	-	-	-	-	-	-	-	PS	PS	0/0/0/0
Miller, Jordan	-	-	-	-	-	-	-	PS	PS	PS	PS	PS	PS	DNP	SUB	INA	1/0/1/1
Moses, Dezman Neal, Mike	SUB	SUB	SUB SUS	SUB	SUB SUB	SUB SUB	SUB SUB	SUB SUB	SUB SUB	SUB	ROLB SUB	ROLB SUB	ROLB INA	SUB	SUB	LOLB RDE	16/6/0/0 11/1/0/1
Nelson, Jordy	WR	WR	WR	SUB	SUB	WR	WR	INA	WR	WR	WR	WR	INA	INA	INA	WR	12/10/0/4
Newhouse, Marshall	LT LT	LT	LT	LT	LT	LT	16/16/0/0										
Nixon, James			PS PS	PS	PS	PS	PS	PS	0/0/0/0								
Perry, Nick Pickett, Ryan	LOLB LDE	LOLE	LOLB	LOLB	SUB LDE	LOLB NT	INA NT	INA LDE	INA LDE	IR LDE	IR LDE	IR LDE	IR LDE	IR LDE	IR LDE	IR LDE	6/5/0/3 16/16/0/0
Powell, Chaz	LDE	LDE.	LDE.	LDE	LDE	IN I	-	LDE	LDE	LDE.	LDE.	LDE.	PS	PS	PS	PS	0/0/0/0
Quarless, Andrew	PUP	INA	INA	IR	İR	İR	İR	IR	0/0/0/2								
Raji, B.J.	NT	NT	NT	NT	NT	INA	INA	NT	NT	NT	NT	NT	NT	NT	NT	NT	14/14/0/2
Richardson, Sean Rodgers, Aaron	NA QB	INA	INA	INA	INA	INA	SUB	SUB	SUB	SUB	SUB	IR	IR	IR	IR	IR	5/0/0/6
Ross, Brandian	INA	QB PS	QB -	QB -	QB -	QB -	QB -	QB -	QB -	QB -	QB -	QB -	QB -	QB -	QB	QB -	16/16/0/0 0/0/0/1
Ross, Jeremy	-	-		-	-	-	PS	PS	PS	PS	PS	SUB	SUB	SUB	SUB	SUB	5/0/0/0
Saine, Brandon	SUB	SUB	SUB	SUB	SUB	SUB	IR	IR	IR	IR	IR	IR	IR	IR	IR	IR	6/0/0/0
Saturday, Jeff	C	C	C	C	C	C	C	С	С	С	С	С	С	С	DNP	DNP	14/0/2/0
Scott, Chris Sherrod, Derek	PS PUP	PUP	PUP	PUP	PUP	PUP	PUP	PUP	PUP	PUP	0/0/0/0 0/0/0/0						
Shields, Sam	SUB	RCB	RCB	RCB	RCB	RCB	INA	INA	INA	INA	INA	INA	SUB	RCB	RCB	RCB	10/8/0/6
Sitton, Josh	RG RG	RG	RG	RG	RG	RG	16/16/0/0										
Smith, D.J.	MLB	MLB	MLB	MLB	MLB	MLB	IR	IR	IR	IR	IR	IR	IR	IR	IR	IR	6/6/0/0
So'oto, Vic	IR	INIA	- INIA	- INIA	- INIA	- CLID	- DND	- CLID	-	SUB	INA	DNP	DNP	PS	- INIA	- INIA	1/0/2/1
Starks, James Taylor, Ryan	INA SUB	INA SUB	INA SUB	INA SUB	INA SUB	SUB SUB	DNP SUB	SUB SUB	RB SUB	SUB SUB	RB SUB	SUB SUB	INA SUB	INA 3TE	INA SUB	INA SUB	6/2/1/9 16/1/0/0
Tyler, Marc	PS	-	-	-	-	-	-	-	-	-	-	-	-	-	-	-	0/0/0/0
Vanderlin, Drew	-	-	-	-	-	-	PS	-	-	-	-	-	-	-	-	-	0/0/0/0
Van Roten, Greg	PS	PS	PS	PS	PS	INA	INA	DNP	DNP	SUB	SUB	SUB	SUB	SUB	SUB	SUB	7/0/2/2
Walden, Erik White, Johnny	SUS	SUB	SUB	SUB	LOLB	SUB	INA	LOLB	SUB	SUB SUB	SUB	INA	IR IR	LOLB	SUB IR	SUB	15/9/0/0 4/0/0/2
Williams, D.J.	SUB	SUB	SUB	INA	3TE	INA	SUB	SUB 2TE	SUB	SUB	SUB	SUB	SUB	IR INA	SUB	SUB	13/2/0/3
Williams, Tramon	LCB LCB	LCB	LCB	LCB	LCB	LCB	16/16/0/0										
Wilson, C.J.	RDE	INA	RDE	RDE	RDE	RDE	RDE	SUB	SUB	SUB	RDE	INA	INA	INA	INA	SUB	11/7/0/5
Woodson, Charles	SS	INA	INA	INA	INA	INA	INA	INA	INA	INA	7/7/0/9						
Worthy, Jerel Zombo, Frank	SUB PUP	RDE PUP	SUB PUP	SUB PUP	SUB PUP	LDE PUP	SUB PUP	SUB PUP	INA INA	SUB SUB	SUB SUB	RDE SUB	SUB SUB	RDE SUB	INA SUB	SUB SUB	14/4/0/2 7/0/0/1
STARTERS IN B																	nated for return:

STARTERS IN BOLD AT POSITION; SUB — Substitute; DNP — Did not play; INA — Inactive; IR — Injured reserve; IR-DFR — Injured

2012 POSTSEASON STATISTICS

3rd Down Pct			7 27 6 8/26 30.8		Opp 46 26 17 3 13/27 48.1
4th Down: Made/Att 4th Down Pct. POSSESSION AVG. TOTAL NET YARDS. Avg. Per Game Total Plays Avg. Per Play NET YARDS RUSHING. Avg. Per Game		1	00.0 7:29 678 339.0 . 123 . 5.5 180 90.0	;	0/2 0.0 32:31 903 451.5 137 6.6 490 245.0
Total Rushes. NET YARDS PASSING. Avg. Per Game. Sacked/Yards Lost. Gross Yards. Att./Completions. Completion Pct. HAD INTERCEPTED. PUNTS/AVERAGE. NET PUNTIS PAYER.			498 49.0 4/33 . 531 2/49 68.1 1 40.8		72 413 206.5 4/30 443 61/28 45.9 2 8/47.6 8/43.0
PENALTIES PUMBLES/BALL LOST TOUCHDOWNS Rushing Passing. Returns SCORE BY PERIODS 1 PACKERS 21	• • • • • • • • • • • • • • • • • • •		. 3/1 7 3 3 1	1: <u>OT</u>	2/116 3/2 7 4 3 0 PTS 55
OPPONENTS10	17 Pa Rt 0 0 0 0 1 0 1 0 1 0 0 1 3 0 3 0	7 PAT 7/7 0/0 0/0 0/0 0/0 0/0 0/0 7/7 7/7	FG 2/2 0/0 0/0 0/0 0/0 0/0 0/0 2/2 2/2	0 S 0 0 0 0 0 0	955 55 PTS 13 12 12 6 6 6 6 55 55
FIELD GOALS 1-19 M.Crosby. 0/0 PACKERS 0/0 OPPONENTS 0/0	20-29 1/1 1/1 0/0	30-39 1/1 1/1 2/2	40-49 0/0 0/0 0/0 0/0		50+ 0/0 0/0 0/0 0/0

RUSHING No	Yds	Ava	Long	TD
D.Harris		3.6	Long	2
	100 40	8.0	18t 17	0
A.Rodgers				
R.Cobb4	29	7.3	19	0
R.Grant	7	1.0	7	0
J.Kuhn	4	1.3	3t	1
PACKERS47	180	3.8	19	3
OPPONENTS	490	6.8	56t	4
DECENTAGE No.	V-I-	A		TD
RECEIVING No.	Yds	Avg	Long 32	<u>TD</u>
G.Jennings	115	11.5		
J.Jones	138	17.3	44	1
J.Nelson 8	97	12.1	23	0
D.Harris	64	9.1	16	0
R.Cobb 6	31	5.2	8	0
J.Finley	45	9.0	19	0
J.Kuhn	15	7.5	9t	0
R.Grant	16	16.0	16	1
T.Crabtree	10	10.0	10	0
R.Taylor	0	0.0	0	Ō
PACKERS 49	531	10.8	44	3
OPPONENTS28	443	15.8	50t	3
INITED OF DETICALO				
INTERCEPTIONS No.	<u>Yds</u>	Avg	Long	TD
S.Shields2	52	26.0	52t	1
S.Shields	52 52	26.0 26.0	52t 52t	1
S.Shields2	52	26.0	52t	1
S.Shields 2 PACKERS 2 OPPONENTS 1	52 52 39	26.0 26.0 39.0	52t 52t 39	1 0
S.Shields 2 PACKERS 2 OPPONENTS 1 PUNTING No Yds Avg	52 52 39 Net T	26.0 26.0 39.0	52t 52t 39 20 LG	1 0 Blk
S.Shields 2 PACKERS 2 OPPONENTS 2 Image: Company of the company	52 52 39 Net T 38.8	26.0 26.0 39.0 B In	52t 52t 39 20 LG 5 52	1 0 Blk
S.Shields 2 PACKERS 2 OPPONENTS 1 PUNTING No Yds Avg T.Masthay 12 490 40.8 PACKERS .12 490 40.8	52 52 39 Net 1 38.8 38.8	26.0 26.0 39.0 B In	52t 52t 39 20 LG 5 52 5 52	1 0 Blk 0
S.Shields 2 PACKERS 2 OPPONENTS 1 PUNTING No Yds Avg T.Masthay 12 490 40.8 PACKERS .12 490 40.8	52 52 39 Net T 38.8	26.0 26.0 39.0 B In	52t 52t 39 20 LG 5 52	1 0 Blk
S.Shields 2 PACKERS 2 OPPONENTS 5 T.Masthay 12 490 40.8 PACKERS 12 490 40.8 40.8 OPPONENTS 8 381 47.6 40.8	52 52 39 Net 1 38.8 38.8 43.0	26.0 26.0 39.0 B In 0	52t 52t 39 20 LG 5 52 5 52 5 52 3 56	1 0 Blk 0 0
Shields 2 2	52 52 39 Net 1 38.8 38.8 43.0 Yds	26.0 26.0 39.0 B In 0	52t 52t 39 20 LG 5 52 5 52 3 56 Long	1 1 0 Blk 0 0
Schields 2 2 2 2 2 2 2 2 2	52 52 39 Net 1 38.8 38.8 43.0 Yds	26.0 26.0 39.0 B In 0 1	52t 52t 39 20 LG 5 52 5 52 5 52 3 56 Long 6	1 0 0 8lk 0 0 0 0
Shields 2 2	52 39 Net 38.8 38.8 43.0 Yds 17 0	26.0 26.0 39.0 B In 0 1 1	52t 52t 39 20 LG 5 52 5 52 5 52 6 0	1 1 0 Blk 0 0 0 TD 0 0 0
Schields	52 52 39 Net 3 38.8 38.8 43.0 Yds 17 0 17	26.0 26.0 39.0 B In 0 1 Avg 3.4 0.0 2.8	52t 52t 39 20 LG 5 52 5 52 5 52 6 0 6 0	1 1 0 Blk 0 0 0 0 TD 0 0
Shields 2 2	52 39 Net 38.8 38.8 43.0 Yds 17 0	26.0 26.0 39.0 B In 0 1 1	52t 52t 39 20 LG 5 52 5 52 5 52 6 0	1 1 0 Blk 0 0 0 TD 0 0 0
Shields 2 2	52 52 39 Net 3 38.8 38.8 43.0 Yds 17 0 17 25	26.0 26.0 39.0 1 0 1 2 2.8 6.3	52t 52t 39 20 LG 5 52 5 52 3 56 Long 6 0 6	1 1 0 Blk 0 0 0 TD 0 0 0 0 0 0
Schields 2 2	52 52 39 Net 7 38.8 38.8 43.0 Yds 17 25 Yds	26.0 26.0 39.0 B In 0 0 1 1 Avg 3.4 0.0 2.8 6.3	52t 52t 39 20 LG 5 52 52 5 52 3 56 Long 6 0 6 17 Long 17	1 1 0 BIK 0 0 0 0 TD 0 0 TD
Shields 2 2	52 52 39 Net 38.8 38.8 43.0 Yds 17 25 Yds 71	26.0 26.0 39.0 8 ln 0 1 1 2.8 6.3 Avg 17.8	52t 52t 39 20 LG 5 52 52 55 52 33 56 Long 6 0 6 17 Long 27	1 1 0 Blk 0 0 0 0 0 0 0 0 0 0 0 0 0 0 0 0 0 0 0
Schields	52 52 39 Net 38.8 38.8 43.0 Yds 17 0 17 25 Yds 71 28	26.0 39.0 1 0 1 3.4 0.0 2.8 6.3 Avg 17.8 14.0	52t 52t 39 20 LG 5 52 55 52 5 50 6 0 6 17 Long 27 28	1 1 0 Blk 0 0 0 0 TD 0 0 0 TD 0 0 0 0 0 0 0 0 0 0
Schields 2 2 2 2 2 2 2 2 2	52 52 39 Net 38.8 38.8 43.0 Yds 17 0 17 25 Yds 71 28	26.0 39.0 39.0 B In 0 0 1 2.8 6.3 Avg 17.8 14.0 16.5	52t 52t 39 20 LG 5 52 52 3 56 Long 6 0 6 17 Long 27 28 28	1 1 0 Blk 0 0 0 TD 0 0 0 TD 0 0 0 0 0 0 0 0 0 0 0
Schields	52 52 39 Net 38.8 38.8 43.0 Yds 17 0 17 25 Yds 71 28	26.0 39.0 1 0 1 3.4 0.0 2.8 6.3 Avg 17.8 14.0	52t 52t 39 20 LG 5 52 55 52 5 50 6 0 6 17 Long 27 28	1 1 0 Blk 0 0 0 0 TD 0 0 0 TD 0 0 0 0 0 0 0 0 0 0

M.Crosby: (20G) (31G) Opponents: (33G) (36G)

PASSING	Att	Cmp	Yds	Cmp%	TD	Int	LG	Sck/Lst	Rtng
A.Rodgers	.72	49	531	68.1	3	1	44	4/33	97.6
PACKERS	72	49	531	68.1	3	1	44	4/33	97.6
OPPONENTS	61	28	443	45.9	3	2	50t	4/30	73.3

DEFENSIVE STATISTICS

Total	l		Sacks/	Int/	Fum	For	Pass
Player Tackles	Solo	Asst	Yards	Yards	Rec	Fum	Def
Brad Jones 16	13	3	0.0/0.0	0/0	0	0	0
Tramon Williams 16	13	3	0.0/0.0	0/0	0	0	4
A.J. Hawk 15	5	10	0.0/0.0	0/0	0	0	0
Sam Shields 12	12	0	0.0/0.0	2/52	0	0	5
Charles Woodson 12	. 11	1	0.0/0.0	0/0	0	0	1
Clay Matthews 12	7	5	3.0/23.0	0/0	1	1	1
Morgan Burnett 11	9	2	0.0/0.0	0/0	0	0	2
C.J. Wilson 11	7	4	0.0/0.0	0/0	0	0	0
Erik Walden 9		4	1.0/7.0	0/0	0	0	0
Dezman Moses 7	5	2	0.0/0.0	0/0	0	0	0
Ryan Pickett 6	2	4	0.0/0.0	0/0	0	0	0
M.D. Jennings 5		2	0.0/0.0	0/0	0	0	2
B.J. Raji 5	2	3	0.0/0.0	0/0	0	0	0
Mike Daniels 4	- 1	3	0.0/0.0	0/0	0	0	0
Casey Hayward 2	2	0	0.0/0.0	0/0	0	0	0
Mike Neal 2	0	2	0.0/0.0	0/0	0	0	0
Jarrett Bush 1	1	0	0.0/0.0	0/0	0	0	0
Jerron McMillian 1	1	0	0.0/0.0	0/0	0	0	0
Totals 147	7 99	48	4.0/30.0	2/52	1	1	15

SPECIAL TEAMS

<u>Player</u>	TT	FR	FF
Casey Hayward	2	0	0
Terrell Manning	2	0	0
Jarrett Bush	1	0	0
John Kuhn	1	0	0
Ryan Taylor	1	0	0
D.J. Williams	1	0	0
Dezman Moses	0	1	0
Totals	8	1	0

Miscellaneous Tackles (1): Evan Dietrich-Smith 1

2012 REVIEW

2012 POSTSEASON PLAYER PARTICIPATION

NFL WEEK	WC	DIV	
Player	MIN	at SF	GP/GS/DNP/INA
Allard, Shea	PS	-	0/0/0/0
Barclay, Don	RT	RT	2/2/0/0
Benson, Cedric		IR-DFR	0/0/0/0
Bishop, Desmond	IR	IR	0/0/0/0
Bostick, Brandon	PS	PS	0/0/0/0
Boykin, Jarrett	INA	INA	0/0/0/0
Bulaga, Bryan	IR	IR	0/0/0/2
Burnett, Morgan	FS	FS	2/2/0/0
Bush, Jarrett	SUB	SUB	2/0/0/0
Cobb, Randall	3WR PS	3WR PS	2/2/0/0
Coleman, B.J.			0/0/0/0
Crabtree, Tom	SUB	SUB	2/0/0/0
Crosby, Mason	SUB	SUB	2/0/0/0
Daniels, Mike	SUB	SUB	2/0/0/0
Datko, Andrew	PS	PS	0/0/0/0
Dietrich-Smith, Evar		C	2/2/0/0
Driver, Donald	INA	SUB	1/0/0/0
Finley, Jermichael	TE	TE	2/2/0/0
Francois, Robert	SUB	SUB	2/0/0/0
Gerhart, Garth	-	PS	0/0/0/0
Gibbs, Joe	PS	PS	0/0/0/0
Goode, Brett	SUB	SUB	2/0/0/0
Grant, Ryan	SUB	SUB	2/0/0/0
Green, Alex	DNP	INA	0/0/1/1
Harrell, Graham	DNP	DNP	0/0/2/0
Harris, DuJuan	RB	RB	2/2/0/0
Hawk, A.J.	BLB	BLB	2/2/0/0
Hayward, Casey	SUB	SUB	2/0/0/0
House, Davon	INA	INA	0/0/0/2
Jennings, Greg	WR	WR	2/2/0/0
Jennings, M.D.	SUB	SUB	2/0/0/0
Johnson, Micah	PS	PS	0/0/0/0
Jones, Brad	MLB	MLB	2/2/0/0
Jones, James	WR	WR	2/2/0/0
Kuhn, John	SUB	SUB	2/0/0/0
Lang, T.J.	LG	LG	2/2/0/0
Lattimore, Jamari	SUB	SUB	2/0/0/0
Manning, Terrell	SUB	SUB	2/0/0/0
Masthay, Tim	SUB	SUB	2/0/0/0
Matthews, Clay	ROLB	ROLB	2/2/0/0
McMillian, Jerron	SUB	SUB	2/0/0/0
Miller, Jordan	INA	INA	0/0/0/2
Moses, Dezman	LOLB	SUB	2/1/0/0
Neal, Mike	SUB	SUB	2/0/0/0
Nelson, Jordy	SUB	SUB	2/0/0/0
Newhouse, Marshall	LT	LT	2/2/0/0
Nixon, James	PS	PS	0/0/0/0

NFL WEEK Player	WC MIN	DIV at SF	GP/GS/DNP/INA
Perry, Nick	IR	IR	0/0/0/0
Pickett, Ryan	LDE	LDE	2/2/0/0
Powell, Chaz	PS	PS	0/0/0/0
Quarless, Andrew	IR	IR	0/0/0/0
Raji, B.J.	NT	NT	2/2/0/0
Richardson, Sean	IR	IR	0/0/0/0
Rodgers, Aaron	QB	QB	2/2/0/0
Ross, Jeremy	SUB	SUB	2/0/0/0
Saine, Brandon	IR	IR	0/0/0/0
Saturday, Jeff	DNP	SUB	1/0/1/0
Sherrod, Derek	PUP	PUP	0/0/0/0
Shields, Sam	RCB	RCB	2/2/0/0
Sitton, Josh	RG	RG	2/2/0/0
Smith, D.J.	IR	IR	0/0/0/0
Starks, James	INA	DNP	0/0/1/1
Taylor, Ryan	SUB	SUB	2/0/0/0
Van Roten, Greg	SUB	SUB	2/0/0/0
Walden, Erik	SUB	LOLB	2/1/0/0
Williams, D.J.	SUB	INA	1/0/0/1
Williams, Tramon	LCB		2/2/0/0
Wilson, C.J.	RDE		2/2/0/0
Woodson, Charles	SS	SS	2/2/0/0
Worthy, Jerel	INA	INA	0/0/0/2
Zombo, Frank	INA	INA	0/0/0/2

STARTERS IN BOLD AT POSITION; SUB — Substitute; DNP — Did not play; INA — Inactive; IR — Injured reserve/designated for return; PUP — Physically unable to perform; PS — Practice squad; 3WR — Started as third wide receiver



SAN FRANCISCO 30, GREEN BAY 22

1-1-0, R.Pickett 0-2-0, J.McMillian 1-0-0,

S.Shields 1-0-0, D.Moses 0-1-0, J.Worthy

Packers 21 2

16

324

61

5.3 45

14 3.2 0-0 279 3-24 303

44-30-1

5.9 4-4-3 6-48.2

0-0 41.5 3-80

3-73

0-0 10-77

1-0

3-3 2-2 1-1 0-0 2-2-100% 1-1-100%

0 22 27:00

3 6-13-46% 0-1-0%

15

Lambeau Field, Sunday, Sept. 9, 2012. Attendance: 70,523. Time: 3:25. Weather: 72° F, Humidity: 40 percent, Wind: NW 11 mph GREEN BAY, Wis. — With the arrival of Randy Moss and a few other additions in the offseason, quarterback Alex Smith knew the San Francisco

49ers were serious about beefing up their passing game. Facing a Green Bay Packers team that lost only once in the 2011 regular season was a tough opening road test, the 49ers were more than ready. Things went so well for San Francisco that when David Akers tried a 63-yard field goal at the end of the first half, it bounced off the crossbar and then kept going through the uprights to tie an NFL record.

Still, the most impressive part of Sunday's effort was on defense, where the 49ers smothered quarterback Aaron Rodgers and the Packers offense for three quarters, then made one last stand to stop a late rally to seal the win.

The 49ers took a 16-point lead into the fourth quarter, then twice let Rodgers and the Packers cut the lead to 8. But the defense held firm on a potential game-tying drive in the final minutes. It was a harsh reality check for the Packers, who came into their opener with hopes that a rebuilt defense and improved running game could help get them back to the Super Bowl after coming up short in the playoffs last season.

Quarterback Aaron Rodgers finished 30 of 44 for 303 yards with two touchdowns and an interception, but the Packers couldn't really move the ball before the fourth quarter.

Rodgers also finished the game as the Packers' leading rusher, with new addition Cedric Benson gaining just 18 yards on nine carries.

		San	Fra	ncisc	ი 49	ers				Green	Bav F	ack	ers	400
		Offense					ense			Offense	- , .		Defense	P. 4 (1)
WR	15	M.Crabtr		LDT	91		cDonald	W	'R 85	G.Jennings	LDE	79	R.Pickett	00
LT	74	J.Staley		RDT	94	J.Sr	nith	L1	Г 74	M.Newhouse	NT	90	B.Raji	
LG	77	M.Iupati		OLB	55	A.Br	ooks	L(G 70	T.Lang	RDE	98	C.Wilson	
C	59	J.Goodw	in	ILB	53	N.B	owman	C	63	J.Saturday	LOLE	3 53	N.Perry	-
RG	75	A.Boone		ILB	52	P.W	illis	R	G 71	J.Sitton	BLB	50	A.Hawk	TOTAL AND
RT		A.Davis		OLB	99	Ald.	Smith	R		B.Bulaga			D.Smith	
TE	85	V.Davis		LCB	22	C.R	ogers	TE		J.Finley			C.Matthews	
WR		K.William	18	RCB			own	W		J.Nelson			T.Williams	
QB		A.Smith		SS			hitner	W	R 89	J.Jones			J.Bush	
RB		F.Gore		FS			oldson	QI		A.Rodgers			C.Woodson	Minus A
FB	49	B.Miller		CB	29	C.Cı	ılliver	RI	B 32	C.Benson	FS		M.Burnett	Of the second
			4	2		2	4	ОТ	Total	Referee: Da			` '	
San E	ranci	SCO	7	13		<u>3</u> 7	<u>4</u> 7	01	30				GOALS (mad	de () & mis
				7		0	15	0	22	D. Akers	6 (4	0) (4	3) (63)	
				_ ′.		-		-					Solo Tacki	aa Aaaiata
Team 49ers		<u>tr Time</u> 4:53										<u>GB</u>	12-5-0, D.Si	
49ers		11:10	R Mo	sis 40 yi	ı. riei I nas	u uuai s from	A Smith (O) D Akers k	ick) (9-9	2, 5:10)	10			
Packer										10-80, 6:30)		0 7	J.Bush 5-1-0	
49ers	2	0:55	D.Ake	ers 43 yo	i. Fiel	d Goal	(10-55, 3:	45)			13	7	4-0-0, C.Matti	
49ers	2	0:00	D.Ake	ers 63 yo	d. Fiel	d Goal	(4-17, 0:1	8)			16	7	C.Woodson 3	

	run (D.Akers kick) (1-23, 0:09)	
	pass from A.Rodgers (M.Crosby kick) (5-7)	
		49ers
San Francisco 49ers	Green Bay Packers	TOTAL FIRST DOWNS
Rushing Att Yd Avg Lg TD	Rushing Att Yd Avg Lg TD	By Rushing
F.Gore 16 112 7.0 23t 1	A.Rodgers 5 27 5.4 9 0	By Passing
K.Hunter 9 41 4.6 8 0	C.Benson 9 18 2.0 4 0	By Penalty
	G.BellSUII 9 10 2.0 4 0	FOURTH-DOWN EFFICIENCY0-0-0%
C.Kaepernick 1 17 17.0 17 0		TOTAL NET YARDS
A.Smith 5 13 2.6 5 0		Total Offensive Plays62
K.Williams 1 3 3.0 3 0		Average gain per offensive play 6.1
Total 32 186 5.8 23t 1	Total 14 45 3.2 9 0	NET YARDS RUSHING
Passing Att CmYds TD Lg In	Passing Att CmYds TD Lg In	Average gain per rushing play
A.Smith 26 20 211 2 29 0	A.Rodgers 44 30 303 2 49 1	Tackles for a loss-number and yards 0-0
Total 26 20 211 2 29 0	Total 44 30 303 2 49 1	NET YARDS PASSING191
		Times thrown-yards lost att. to pass 4-20
Receiving No Yd Avg LgTD	Receiving No Yd Avg LgTD	Gross yards passing
M.Crabtree 7 76 10.9 20 0	R.Cobb 9 77 8.6 16 0	PASS ATT-COMP-INT
R.Moss 4 47 11.8 20 1	J.Finley 7 47 6.7 16 1	KICKOFFS Number-In EZ-Touchbacks 6-5-3
M.Manningham 4 29 7.3 11 0	J.Nelson 5 64 12.8 28 0	PUNTS Number and Average
V.Davis 3 43 14.3 29 1	G.Jennings 5 34 6.8 10 0	FGs-PATs had blocked 0-0
B.Miller 1 15 15.0 15 0	J.Jones 4 81 20.3 49 1	Net Punting Average
F.Gore 1 1 1.0 1 0		TOTAL RETURN YARDS (not inc. kickoffs) 31 No. and Yards Punt Returns 1-20
Total 20 211 10.6 29 2	Total 30 303 10.1 49 2	No. and Yards Kickoff Returns
Intercept. No Yd Avg LgTD	Intercept. No Yd Avg LgTD	No. and Yards Interception Returns 1-11
N.Bowman 1 11 11.0 11 0	Intercept. No 14 Avg Lg 15	PENALTIES Number and Yards 8-66
Total 1 11 11.0 11 0	Total 0 0 0.0 0 0	FUMBLES Number and Lost 1-0
		TOUCHDOWNS
P.Returns No Yd Avg FC Lg TD	P.Returns No Yd Avg FC Lg TD	Rushing
K.Williams 1 20 20.0 3 20 0	R.Cobb 3 80 26.7 2 75t 1	Returns
(out of bounds) 1 0 0.0 0 0 0		EXTRA POINTS Made-Attempts 3-3
(t'back) 1 0 0.0 0 0 0		Kicking Made-Attempts
Returns 1 20 20.0 3 20 0	Returns 3 80 26.7 2 75t 1	Passing Made-Attempts
K.Returns No Yd Avg Lg TD	K.Returns No Yd Avg Lg TD	FIELD GOÂLS Made-Attempts
K.Hunter 1 31 31.0 31 0	R.Cobb 3 73 24.3 28 0	GOAL-TO-GO EFFICIENCY
(t'back) 3 0 0.0 0 0	(t'back) 3 0 0.0 0 0	SAFETIES
Returns 1 31 31.0 31 0	Returns 3 73 24.3 28 0	FINAL SCORE
neturns 1 31 31.0 31 0	neturiis 3 /3 24.3 20 U	TIME OF POSSESSION

V.Davis 4 yd. pass from A.Smith (D.Akers kick) (9-84, 5:09) 23 R.Cobb 75 yd. punt return (A.Rodgers-J.Nelson pass) 23

49ers 3 8:16

Packers

11:16

(out of bounds) 1

1

K.Returns No Yd Avg Lg TD

(t'hack)

Returns

D.Hester

(t'back)

Returns

0 0.0 0 0 0

0 0.0 0 0

0

0

0 Returns

2 8 4.0 1 7 0

2 57 28.5 38

3 0 0.0 0

2 57 28.5 38

S.Shields

(t'back)

Returns

R.Cobb

(t'back)

GREEN BAY 23, CHICAGO 10

Lambeau Field, Thursday, Sept. 13, 2012. Attendance: 70,543. Time: 3:12. Weather: 60° F, Humidity: 67 percent, Wind: 0 mph

GREEN BAY, Wis. — The Green Bay Packers rattled and robbed Jay Cutler while Aaron Rodgers and Co. sputtered at times against the stout Chicago Bears defense.

So with all those stars on the field for the NFL's most storied rivalry, the biggest play of the day was a gutsy call for a perfectly executed fake field goal in Green Bay's 23-10 victory at Lambeau Field on Thursday.

With the Packers facing a 4th and 26 from the Chicago 27 and lined up for a field goal late in the second quarter, punter Tim Masthay flipped the ball to backup tight end Tom Crabtree, who streaked into the end zone.

The Packers' defense did the rest.

Cutler threw four interceptions, including a pair to Tramon Williams. Facing a fierce pass rush all night, Cutler was sacked seven times, including 3.5 for Clay Matthews. New Bears wide receiver Brandon Marshall was held to two catches for 24 yards.

Cutler threw a late touchdown to Kellen Davis, cutting the lead to 23-10 with 6:49 remaining. But the Bears couldn't mount a comeback as Matthews and the Packers kept turning up the heat.

It was an impressive rebound for the Packers from an unsettling season-opening loss to San Francisco.

Chicago Bears

Rodgers finished the game 22 of 32 for 219 yards with a touchdown and an interception.



1

		Offense			<u>Defense</u>
WR	15	B.Marshall	LE	71	I.Idonije
TE	89	M.Spaeth	DT	69	H.Melton
LT	73	J.Webb	NT	92	S.Paea
LG	67	C.Spencer	RE	90	J.Peppers
C	63	R.Garza	WLB	55	L.Briggs
RG	60	L.Louis	MLB	54	B.Urlacher
RT	72	G.Carimi	SLB	53	N.Roach
TE	87	K.Davis	LCB	26	T.Jennings
WR	23	D.Hester	RCB	33	C.Tillman
QB	6	J.Cutler	SS	21	M.Wright
RB	22	M.Forté	FS	47	C.Conte

OT Total

Unicago	۱		. U	U	3	1	U	10		F
Green B	ay		. 0	13	0	10	0	23	R.Gould	
Team	Qtr	Time	Play	Descripti	on (Ext	ra Point)	(Drive In	nfo)		Chi
Packers	2	12:56	M.Cro	sby 48 vd.	Field Go	al (10-50, 4	1:39)			0
Packers	2	1:50	T.Cral	otrée 27 vd	. pass fro	m`T.Masth	av (M.Cro	osby kic	k) (12-80, 6:04	4) . 0
Packers	2	0:00								
Rears	3	8.49	R Goi	ıld 45 vd. F	ield Goal	(13-53 6	111			3

3

<u>GB</u> 11:38 11:17 Packers 6:49

Chicago Bears **Green Bay Packers** Rushing Att Yd Avg Lg TD Rushing Att Yd Avg Lg TD M.Bush 14 54 3.9 8 0 C.Benson 20 81 4.1 11 M Forté 7 31 4.4 8 0 R.Cobb 1 28 28.0 28 1 12 12.0 12 0 J Cutler A.Green 2 2 1.0 2 n A.Allen 1 -3 -3.0 -3 J.Kuhn 2 1 0.5 0 A.Rodgers 3 -6 -2.0 -2 n Total 23 94 4.1 12 0 Total 28 106 3.8 28 0 Passing Att Cm Yds TD Lg In Passing Att Cm Yds TD Lg In J.Cutler 27 11 126 1 22 4 A.Rodgers 32 22 219 1 26t 1 T.Masthay 1 27 1 27t 0 27 11 126 1 22 4 33 23 246 2 27t 1 Total Total Receiving No Yd Avg LgTD Receiving No Yd Avg LgTD M Forté 4 49 12.3 22 0 J.Nelson 6 84 14.0 26 0 2 24 12.0 14 0 4 35 8.8 17 0 B.Marshall C.Benson E.Bennett 2 21 10.5 11 0 J.Finley 4 26 6.5 16 0 K Davis 1 21 21.0 21t 1 J.Kuhn 3 23 7.7 16 n A.Jefferv 1 7 7.0 7 0 J.Jones 2 -1 -0 5 4 0 M.Spaeth 1 4 4.0 4 0 T.Crabtree 1 27 27.0 27t 1 D Driver 1 26 26 0 26t 1 R.Cobb 1 20 20.0 20 0 D.Williams 1 6 6.0 6 0 Total 11 126 11.5 22 1 Total 23 246 10.7 27 2 Intercept. No Yd Avg LgTD Intercept. No Yd Avg LgTD T.Jennings 1 20 20.0 20 0 T.Williams 2 38 19.0 38 0 J.McMillian 1 0 0.0 0 0 C.Woodson 1 0 0.0 0 0 Total 1 20 20.0 20 0 Total 4 38 9.5 38 0 P.Returns No YdAvgFC LgTD P.Returns No Yd Avg FC Lg TD D.Hester 2 8 4.0 1 7 0 R.Cobb 1 16 16.0 3 16 0

	Green Bay Packers Offense Defense										
	Offense										
WR	89	J.Jones	LDE	79	R.Pickett						
TE	83	T.Crabtree	NT	90	B.Raji						
LT	74	M.Newhouse	RDE	99	J.Worthy						
LG	70	T.Lang	LOLB	53	N.Perry						
С	63	J.Saturday	BLB	50	A.Hawk						
RG	71	J.Sitton	MLB	51	D.Smith						
RT	75	B.Bulaga	ROLB	52	C.Matthews						
TE	88	J.Finley	LCB	38	T.Williams						
WR	87	J.Nelson	RCB	37	S.Shields						
QB	12	A.Rodgers	SS	21	C.Woodson						
RB	32	C.Benson	FS	42	M.Burnett						
	Referee: Gerald Wright (133)										

FIELD GOALS (made () & missed) (45)M.Crosby (48) (35) (54)

10 13

13

16 23

Solo Tackles-Assists-Sacks: D.Smith 6-4-1, C.Matthews 6-1-3.5, M.Burnett 4-2-0, C.Woodson 4-1-0, A.Hawk 3-2-0, E.Walden 3-2-0.5, J.Worthy 3-2-1, B.Raji 2-3-0, T.Williams 4-0-0, C.Hayward 3-0-0, J.McMillian 1-2-0, R.Pickett 0-3-0, P.Merling 1-1-0, M.Daniels 1-0-1, D.Moses 0-1-0,

S.Shields 0-1-0.	
Bears	Packers
TOTAL FIRST DOWNS11	19
By Rushing	6
By Passing	11
By Penalty	2
THIRD-DOWN EFFICIENCY5-15-33%	4-14-29%
FOURTH-DOWN EFFICIENCY 1-2-50%	1-1-100% 321
TOTAL NET YARDS	66
Average gain per offensive play	4.9
NET YARDS RUSHING	106
Total Rushing Plays	28
Average gain per rushing play 4.1	3.8
Tackles for a loss-number and yards 3-6	1-1
NET YARDS PASSING	215
Times thrown-yards lost att. to pass 7-52	5-31
Gross yards passing	246
PASS ATT-COMP-INT	33-23-1
Average gain per pass play 2.2	5.7
KICKOFFS Number-In EZ-Touchbacks 3-3-2	5-4-3
PUNTS Number and Average	5-47.6
FGs-PATs had blocked	0-0
Net Punting Average	42.0
TOTAL RETURN YARDS (not inc. kickoffs) 28	54
No. and Yards Punt Returns	2-16 1-21
No. and Yards Kickoff Returns 2-57 No. and Yards Interception Returns 1-20	1-21 4-38
PENALTIES Number and Yards8-65	4-56 4-54
FUMBLES Number and Lost	2-1
TOUCHDOWNS	2
Rushing0	ō
Passing	2
Returns	0
EXTRA POINTS Made-Attempts 1-1	2-2
Kicking Made-Attempts	2-2
FIELD GOALS Made-Attempts 1-1	3-3
RED-ZONE EFFICIENCY0-0-0%	1-3-33%
GOAL-TO-GO EFFICIENCY0-0-0%	0-0-0%
SAFETIES	0
FINAL SCORE	23
TIME OF POSSESSION	32:11

0

0

1 0 0.0 0 0 0

2 16 8.0 3 16 0 K.Returns No Yd Avg Lg TD

1 21 21.0 21

1 21 21.0 21

2 0 0.0 0 0

0 0.0 0 0 0

1

SEATTLE 14, GREEN BAY 12

CenturyLink Field, Monday, Sept. 24, 2012. Attendance: 68,218. Time: 3:16. Weather: 67° F, Humidity: 49 percent, Wind: NW 3 mph. SEATTLE - M.D. Jennings was convinced he had the ball pinned to his chest the entire time and would be awarded an interception to cap a Green Bay Packers comeback victory.

A crew of replacement officials had other views - the ones that counted.

The result is a bizarre ending that gave the Seattle Seahawks a 14-12 victory Monday night that capped a tough weekend for the replacement

Russell Wilson threw a disputed 24-yard touchdown pass to Golden Tate on the final play of the game, a game that finally ended 10 minutes later when both teams were brought back on the field for the extra point.

Wilson scrambled from the pocket and threw to the corner of the end zone as the clock expired. Tate shoved Green Bay's Sam Shields out of the way, then wrestled with Jennings for possession. It was ruled on the field as a touchdown and after a lengthy review, referee Wayne Elliott came out from under the hood and announced "the ruling on the field stands" and CenturyLink Field erupted in celebration.

The Packers shook off a disastrous first half, when Aaron Rodgers was sacked eight times, and completely controlled possession in the final 30 minutes. Green Bay ran 41 offensive plays in the second half, and got field goals of 29 and 40 yards from Mason Crosby and Cedric Benson's 1-yard TD run with 8:44 left to take a 12-7 lead.

Rodgers finished 26 of 39 for 223 yards and no turnovers.

	-				•								
	Green Bay Packers								Seattle Seahawks				A CONTRACTOR
		Offense			Defense				Offense			Defense	0 120 - Al.
WR	85	G.Jennings	LDE	79	R.Pickett	1	ΝR	18	S.Rice	LDE	79	R.Bryant	The same of
LT	74	M.Newhouse	NT	90	B.Raji		_T	76	R.Okung	LDT	99	A.Branch	6
LG	70	T.Lang	RDE	98	C.Wilson		_G	67	P.McQuistan	RDT	92	B.Mebane	0 0
C	63	J.Saturday	LOLB	53	N.Perry	(3	60	M.Unger	RDE	91	C.Clemons	THE STATE OF THE S
RG	71	J.Sitton	BLB	50	A.Hawk	- 1	RG	74	J.Moffitt	OLB	56	L.Hill	A CONTRACTOR
RT	75	B.Bulaga	MLB	51	D.Smith	- 1	RТ	68	B.Giacomini	OLB	50	K.Wright	
TE	88	J.Finley	ROLB	52	C.Matthews		ГΕ	86	Z.Miller	3CB	23	M.Trufant	THE PLAN LES
WR	87	J.Nelson	LCB	38	T.Williams	1	ΝR	81	G.Tate	LCB	25	R.Sherman	
3WR	89	J.Jones	RCB	37	S.Shields	(QΒ	3	R.Wilson	RCB	39	B.Browner	
QB	12	A.Rodgers	SS	21	C.Woodson	- 1	-B	26	M.Robinson	SS	31	K.Chancellor	
RB	32	C.Benson	FS	42	M.Burnett		RB	24	M.Lynch	FS	29	E.Thomas	A
									Ref	eree:	Way	ne Elliott (28)	
		<u>1</u>	<u>2</u>		3 4 6 6	OT	To	tal		FIE	חו	GOALS (mad	le () & missed)
Green	Bay	0	0		6 6	0		12	M.Crosby		29) (io () a illiaacu)
			_						ivi. Oi USDy	(۱ (ب	(TU)	



Seattle.			. 0 7	0	7	Ö	14	IVI.Grosby		(4
Team	Qtr	Time	Play Desc	ription (E	xtra Poin	t) (Drive Info	<u>)</u>		GB S	Sea
Seahawks	s 2	6:22	G.Tate 41 ye	d. pass fro	m R.Wilsor	n (S.Hauschka	kick) (5-	73, 3:02)	0	7
Packers	3	8:07	M.Crosby 2	9 yd. Field	Goal (13-7	0, 6:53)			3	7
Packers	3	1:14	M.Crosby 4	yd. Field	Goal (11-6	6, 4:36)			6	7
Packers	4	8:44	C.Benson 1	yd. run (p	ass failed)	(16-81, 6:02)			12	7
Seahawks	s 4	0:00	G.Tate 24 ye	l. pass fro	m R.Wilsor	(S.Hauschka	kick) (6-	46, 0:46)	12	14

Solo Tackles-Assists-Sacks: R.Pickett 4-6-0, A.Hawk 8-0-0, N.Perry 2-6-1, E.Walden 4-3-0, D.Smith 5-1-0, C.Matthews 4-2-0, B.Raji 2-4-0, C.Woodson 2-3-0, S.Shields 4-0-0, C.Wilson 2-2-0, M.Burnett 0-4-0, J.McMillian 2-0-0, T.Williams 1-1-0, C.Hayward 1-0-0, P.Merling 1-0-0, J.Worthy 0-1-0.

Green Bay Packers	Seattle Seahawks
	Rushing Att Yd Avg Lg TD
	M.Lvnch 25 98 3.9 9 0
	R.Wilson 3 18 6.0 12 0
	L.Washington 1 11 11.0 11 0
	L.Washington i ii ii.o ii o
	Total 29 127 4 4 12 0
Total 21 84 4.0 20 1 1	Total 29 127 4.4 12 0
Passing Att CmYds TD Lg In	Passing Att Cm Yds TD Lg In
	R.Wilson 21 10 130 2 41t 0
3	Total 21 10 130 2 41t 0
Receiving No Yd Avg LgTD	Receiving No Yd Avg LgTD
G.Jennings 6 35 5.8 13 0 (G.Tate 3 68 22.7 41t 2
J.Jones 5 55 11.0 14 0 2	Z.Miller 2 12 6.0 8 0
J.Finlev 4 60 15.0 31 0 5	S.Rice 1 22 22.0 22 0
C.Benson 4 19 4.8 8 0 (C.Martin 1 10 10.0 10 0
J.Kuhn 3 25 8.3 10 0	A.McCoy 1 9 9.0 9 0
	B.Obomanu 1 8 8.0 8 0
	M.Lvnch 1 1 1.0 1 0
B.Cobb 1 -1 -1.0 -1 0	Mileyrion 1 1 1.0 1 0
	Total 10 130 13.0 41t 2
10(a) 20 223 0.0 31 0	10130 13.0 41t 2
Intercept. No Yd Avg Lg TD	Intercept. No Yd Avg LgTD
Total 0 0 0.0 0 0	Total 0 0 0.0 0 0
P.Returns No Yd Avg FC Lg TD	P.Returns No Yd Avg FC Lg TD
R.Cobb 3 12 4.0 2 6 0 L	L.Washington 2 5 2.5 2 6 0
(downed) 1 0 0.0 0 0 0 ((downed) 2 0 0.0 0 0 0
Returns 3 12 4.0 2 6 0	Returns 2 5 2.5 2 6 0
K Poturno No Vd Avg L - TD	K.Returns No Yd Avg Lg TD
R.Cobb 1 23 23.0 23 0 L	L.Washington 2 42 21.0 21 0

1 0 0.0 0 0 (t'back)

Returns

1 23 23.0 23 0

(t'back)

Returns

	<u> </u>
	<u>Seahawks</u>
TOTAL FIRST DOWNS	14
By Rushing	6 4
By Passing	4 4
By Penalty	
THIRD-DOWN EFFICIENCY7-15-47% FOURTH-DOWN EFFICIENCY0-0-0%	2-11-18%
	2-3-67%
TOTAL NET YARDS	238
Total Offensive Plays	51
Average gain per offensive play 3.9	4.7
NET YARDS RUSHING	127
Total Rushing Plays	29
Average gain per rushing play 4.0	4.4
Tackles for a loss-number and yards 3-9	1-1
NET YARDS PASSING	111
Times thrown-yards lost att. to pass 8-39	1-19
Gross yards passing	130
PASS ATT-COMP-INT	21-10-0
Average gain per pass play 3.9	5.0
KICKOFFS Number-In EZ-Touchbacks 4-3-2	2-1-1
PUNTS Number and Average	6-51.5
FGs-PATs had blocked	0-0
Net Punting Average	49.5
TOTAL RETURN YARDS (not inc. kickoffs) 12	5
No. and Yards Punt Returns	2-5
No. and Yards Kickoff Returns 1-23	2-42
No. and Yards Interception Returns 0-0	0-0
PENALTIES Number and Yards 10-127	14-118
FUMBLES Number and Lost 2-0	0-0
TOUCHDOWNS1	2
Rushing1	0
Passing	2
Returns	0
EXTRA POINTS Made-Attempts	2-2
Kicking Made-Attempts	2-2
Passing Made-Attempts	0-0
FIELD GOALS Made-Attempts	0-0
RED-ZONE EFFICIENCY	0-1-0%
GOAL-TO-GO EFFICIENCY	0-0-0%
SAFETIES	0
FINAL SCORE12	14
TIME OF POSSESSION	26:21

2 0 0.0 0 0

2 42 21.0 21

GREEN BAY 28, NEW ORLEANS 27

Lambeau Field, Sunday, Sept. 30, 2012. Attendance: 70,571. Time: 3:18. Weather: 64° F, Humidity: 58 percent, Wind: E 7 mph.

GREEN BAY, Wis. — Garrett Hartley missed a field goal in a wild ending at Lambeau Field, where the New Orleans Saints (0-4) blew a fourth-guarter lead and lost to the Green Bay Packers 28-27 on Sunday.

Aaron Rodgers threw a go-ahead touchdown to Jordy Nelson in the fourth quarter.

Soon after, Packers fans were howling about what appeared to be yet another bad call - this time by the regular officials, not the replacements.

Darren Sproles appeared to fumble the ensuing kickoff, but officials ruled that he was down by contact. Replays showed that the ball clearly came out, but the Packers were out of replay challenges, leaving Packers fans screaming at the officials for the second week in a row.

The Packers committed a personal foul on a Saints field goal attempt later in the drive, giving New Orleans first-and-goal on the 1. But the defense held, forcing a 20-yard field goal by Hartley to cut the lead to 21-17 with 9:41 left in the third quarter.

Rodgers marched the Packers down the field again but needed attention from the team's training staff after a face mask by New Orleans' Malcolm Jenkins. Rodgers came out of the game for one play and backup quarterback Graham Harrell came in - then tripped and fumbled as he tried to hand it off, allowing the Saints to get the ball back in the middle of a scrum.

Drew Brees then found Joseph Morgan wide open behind the defense for an 80-yard touchdown and a 24-21 lead with 3:49 left in the third quarter. Things got even worse for the Packers, as Rodgers then threw an interception to Patrick Robinson on a deep throw intended for Nelson. Brees then completed a pair of third-and-long situations, and the Saints drove for a 27-yard field goal by Hartley to take a 27-21 lead with 13:04 remaining.

With the Packers trailing by 6, Rodgers threw an 11-yard strike to Nelson as the Saints' Corey White tried to wrap his arms around the ball at the same time as Nelson - briefly re-creating a scene eerily similar to the controversial game-ender in Seattle on Monday. This time, though, Nelson clearly came away with the ball and spiked it emphatically.

Defense



NR	12	M.Colston	LE	94	C.Jordan
_T	74	J.Bushrod	DT	77	B.Bunkley
_G	66	B.Grubbs	DT	98	S.Ellis
RG	60	B.de la Puente	RE	91	W.Smith
RG	73	J.Evans	SLB	58	S.Shanle
RT	64	Z.Strief	MLB	50	C.Lofton
ГΕ	80	J.Graham	WLB	54	W.Herring
ΓΕ	85	D.Thomas	LCB	33	J.Greer
QΒ	9	D.Brees	RCB		P.Robinson
-B	45		SS		R.Harper
RB	43	D.Sproles	FS	27	M.Jenkins

Offense

New Orleans Saints

LG	70	T.Lang	RDE	98	C.Wilson
С	63	J.Saturday	LOLB	53	N.Perry
RG	71	J.Sitton	BLB	50	A.Hawk
RT	75	B.Bulaga	MLB	51	D.Smith
TE	88	J.Finley	ROLB	52	C.Matthews
TE	83	T.Crabtree	LCB	38	T.Williams
QB	12	A.Rodgers	RCB	37	S.Shields
RB	32	C.Benson	SS	21	C.Woodson
FB	30	J.Kuhn	FS	42	M.Burnett
			Referee	: Jef	f Triplette (42)

Green Bay Packers

LDE 79 **Defense**

R.Pickett

90 B Raii

			1	2	3	4	OT	Total
New Or	leans		. 7	7	10	3	0	27
Green B	Bay.		. 7	14	0	7	0	28
Team	Qtr	Time		Descripti				
Dackare		0.00	I lo	noc 10 vd no	ace trom A	Northough (N		kick) (7-62

FIELD GOALS (made () & missed) G.Hartley (20) (27) 48WL

Offense

74 M.Newhouse NT

J.Jones

WR 29

ΙT

				(,
Team	Qtr	Time	Play Description (Extra Point) (Drive Info) NO	GB
Packers	1	9:02	J.Jones 12 yd. pass from A.Rodgers (M.Crosby kick) (7-62, 2:04)	7
Saints	1	3:33	M.Colston 20 yd. pass from D.Brees (G.Hartley kick) (10-80, 5:29)	7
Packers	2	14:15	G.Jennings 9 yd. pass from A.Rodgers (M.Crosby kick) (11-80, 4:18)	14
Packers	2	4:50	J.Jones 14 yd. pass from A.Rodgers (M.Crosby kick) (13-92, 6:08)	21
Saints	2	0:27	D.Sproles 6 yd. pass from D.Brees (G.Hartley kick) (12-80, 4:23)	21
Saints	3	9:41	G.Hartley 20 yd. Field Goal (15-72, 5:19)	21
Saints	3	3:49	J.Morgan 80 yd. pass from D.Brees (G.Hartley kick) (4-92, 1:21)	21
Saints	4	13:04	G.Hartley 27 yd. Field Goal (11-57, 4:31)	21
Packers	4	7:00	J.Nelson 11 yd. pass from A.Rodgers (M.Crosby kick) (7-57, 3:25) 27	28

Solo Tackles-Assists-Sacks: M.Burnett 6-7-0, C.Woodson 11-1-0, T.Williams 7-2-0, C.Hayward 6-2-0, C.Matthews 5-2-1, D.Smith 4-2-0, A.Hawk 5-0-0, S.Shields 4-1-0, N.Perry 4-0-0, J.McMillian 1-2-0, C.Wilson 1-2-1, R.Pickett 0-3-0, M.Jennings 2-0-0, E.Walden 2-0-0, J.Worthy 2-0-0, B.Raji 1-1-0, M.Daniels 0-1-0.

New C)rle	eans	s Sai	ints	Green Bay Packers							
D.Sproles	5 9 5	20 14 11	4.0 1.6 2.2 2.4	9	TD 0 0 0	Rushing C.Benson A.Rodgers J.Kuhn G.Harrell Total	18 5 1	84 13		9 10 5	0 0 0 0 0	
	4	m Y 35 4 35 4	46		ť 0	Passing A.Rodgers Total		31 3	319		1	
	9 7 5 2 1 1 1 1	153 76 67 44 -1 80 12 10 6 -1	17.0 10.9 9.6	27 24 19 20 3 80t 12 10 6 -1	1 0	Receiving J.Nelson R.Cobb J.Jones J.Finley C.Benson T.Crabtree G.Jennings D.Driver	8 7 5 4 4 1 1	93 66 56 54 22 16 9	11.6 9.4 11.2 13.5 5.5 16.0 9.0	18 17 20 20 11 16 9t 3	1 0 2 0 0 0 1 0	

Total

0 R.Cobb

Intercept. No Yd Avg LgTD

P.Returns No Yd Avg FC Lg TD

K.Returns No Yd Avg Lg TD R.Cobb 3 88 29.3 34 0 0.0 0

0 0.0

(out of bounds) 2

Returns

(t'back)

Returns

0 0 0.0 0 0

0 0.0 0 n

3 88 29.3 34

0.0

ŏ

Intercept. No Yd Avg Lg TD P.Robinson 1 0 0.0 0 0

P.Returns No Yd Avg FC Lg TD

(out of bounds) 1 0 0.0 0 0 0

K.Returns No Yd Avg Lg TD D.Sproles 3 91 30.3 35 0 (t'back) 2 0 0.0 0 0

D.Sproles

Returns

0.0 0 0

1 4 4.0 0 4

3 91 30.3 35

4 4.0 0 4

1	Saints	Packers
T0	TAL FIRST DOWNS25	30
1	By Rushing	5
1	By Passing	21
1		4
Ітн	By Penalty	4-8-50%
FO	URTH-DOWN EFFICIENCY	1-1-100%
Ιτň	TAL NET YARDS474	421
1.	Total Offensive Plays	66
1	Average gain per offensive play 6.3	6.4
ME	T YARDS RUSHING45	102
INL	Total Rushing Plays	25
1	Average gain per rushing play	4.1
1	Tackles for a loss-number and yards 1-1	0-0
INT.	T YARDS PASSING429	319
INC		0-0
1	Times thrown-yards lost att. to pass 2-17	0-0 319
I _D	Gross yards passing	
IPA	SS ATT-COMP-INT	41-31-1
1,,,,	Average gain per pass play 7.7	7.8 5-4-2
	CKOFFS Number-In EZ-Touchbacks 6-6-3	
	INTS Number and Average	2-41.0
	s-PATs had blocked	0-0
	t Punting Average	39.0
10	TAL RETURN YARDS (not inc. kickoffs) 4	0
1	No. and Yards Punt Returns 1-4	0-0
1	No. and Yards Kickoff Returns 3-91	3-88
	No. and Yards Interception Returns 1-0	_0-0
	NALTIES Number and Yards	7-43
	MBLES Number and Lost 0-0	1-1
TO	UCHDOWNS3	4
1	Rushing0	0
1	Passing	4
I	Returns	0
EX	TRA POINTS Made-Attempts 3-3	4-4
1	Kicking Made-Attempts	4-4
FIE	ELD GOĂLS Made-Attempts 2-3	0-0
RE	D-ZONE EFFICIENCY2-4-50%	4-5-80%
	DAL-TO-GO EFFICIENCY1-2-50%	1-2-50%
	FETIES	0
	VAL SCORE	28
TIN	ME OF POSSESSION	29:32
ᄱ		

Lucas Oil Stadium, Sunday, Oct. 7, 2012. Attendance: 67,020. Time: 3:38. Weather: (Indoors)

INDIANAPOLIS — The Green Bay Packers had an 18-point halftime lead and seemed to be in control Sunday afternoon.

Then, suddenly, Andrew Luck, Reggie Wayne and the rest of the emotionally charged Indianapolis Colts turned things around.

Playing for an ailing coach Chuck Pagano, Luck rallied the Colts in the second half, throwing for a career-high 362 yards and a 4-yard TD pass to Wayne with 35 seconds to go, giving Indy a stunning 30-27 victory.

Luck threw an 8-yard TD pass to Dwayne Allen and set up Adam Vinatieri for a 50-yard field goal to make it 21-13 midway through the third quarter. He then ran it in from 3 yards with 18 seconds left to go in the quarter to get the Colts within 21-19.

A few minutes later, Vinatieri hit a 28-yard field goal to give Indy its first lead, 22-21.

But Aaron Rodgers got Green Bay's offense back in sync in a hurry.

Alex Green ran 41 yards on the Packers' first play, and Rodgers threw an 8-yard TD pass to James Jones on the next one to give the Packers a 27-22 lead with 4:30 to go.

Green Bay Packers							India	ınapo	0.068				
		Offense			<u>Defense</u>			Offense			<u>Defense</u>	STOP 1	(City)
WR	89	J.Jones	DE	79	R.Pickett	WR	87	R.Wayne	DE	90	C.Redding	2000	CHEU
LT	74	M.Newhouse	NT	90	B.Raji	LT	74	A.Castonzo	NT	99	A.Johnson	14.	
LG	70	T.Lang	RDE	98	C.Wilson	LG	72	J.Linkenbach	DT	95	F.Moala	1000	
С	63	J.Saturday	LOLB	93	E.Walden	С	62	A.Shipley	SLB	98	R.Mathis	A COL	De la constitución de la constit
RG	71	J.Sitton	BLB	50	A.Hawk	RG	75	M.McGlynn	MIKE	53	K.Conner	Section 1	CO COLUMN
RT	75	B.Bulaga	MLB	51	D.Smith	RT	69	W.Justice	WILL	50	J.Freeman		A STATE OF THE PARTY OF THE PAR
TE	88	J.Finley	ROLB	52	C.Matthews	TE	80	C.Fleener	RUSH	193	D.Freeney		
TE	83	T.Crabtree	LCB	38	T.Williams	WR	11	D.Avery	LCB	32	C.Vaughn		
QB	12	A.Rodgers	RCB	37	S.Shields	QB	12	A.Luck	RCB	25	J.Powers		
RB	32	C.Benson	SS	21	C.Woodson	RB	31	D.Brown	SS	28	T.Zbikowski		-
TE	84	D.Williams	FS	42	M.Burnett	TE	83	D.Allen	FS	41	A.Bethea		
1 2 3 4 OT Total Referee: Walt Anderson (66)													
Green Bay $\frac{1}{7}$ $\frac{2}{14}$ $\frac{3}{0}$			3 4 0 6	0	27				GOALS (made	e () & m	issed)		
India	napo	lis 0	3		16 11	0	30	M.Crosby	52W	R 51	WL A.Vin	atieri	(24) 53WL (50) (28)



INDIANAPOLIS 30, GREEN BAY 27

M.Crosby Indianapolis 0 3 16 11 0 30 Team Qtr Time Play Description (Extra Point) (Drive Info) GB Ind Packers 1 2:07 J.Kuhn 2 yd. run (M.Crosby kick) (6-56, 2:33) Λ 12:25 J.Jones 6 yd. pass from A.Rodgers (M.Crosby kick) (8-65, 2:46).....14 Packers Colts Packers 4:21 R.Cobb 31 yd. pass from A.Rodgers (M.Crosby kick) (3-66, 2:00) 21 3 Colts 11:06 D.Allen 8 yd. pass from A.Luck (A.Vinatieri kick) (5-39, 2:13)........21 Colts Colts 0:18 A.Luck 3 yd. run (pass failed) (6-58, 2:59) Colts Δ Packers Colts

Solo Tackles-Assists-Sacks: M.Burnett 10-1-0, C.Woodson 8-2-0, D.Smith 8-0-1, A.Hawk 6-2-0, S.Shields 5-2-0, N.Perry 4-3-1, T.Williams 6-0-0, C.Wilson 2-3-0, R.Pickett 0-5-0. C.Matthews 2-1-1. E.Walden 2-1-0. C.Hayward 2-0-0, M.Neal 1-0-1, B.Raji 1-0-0, J.Worthy 1-0-0, J.McMillian 0-1-0, D.Moses

Green Bay Packers	Indianapolis Colts							
Rushing Att Yd Avg Lg TD	Rushing Att Yd Avg Lg TD							
A.Green 10 63 6.3 41 0	D.Brown 17 84 4.9 14 0							
A.Rodgers 5 57 11.4 19 0	A.Luck 6 24 4.0 9 1							
C.Benson 7 20 2.9 9 0	V.Ballard 6 11 1.8 7 0							
J.Kuhn 2 9 4.5 7 1	T.Hilton 1 0 0.0 0 0							
Total 24 149 6.2 41 1	Total 30 119 4.0 14 1							
Passing Att Cm Yds TD Lg In	Passing Att Cm Yds TD Lg In							
A.Rodgers 32 20 235 3 31t 1	A.Luck 55 31 362 2 30 1							
Total 32 20 235 3 31t 1	Total 55 31 362 2 30 1							
Receiving No Yd Avg LgTD	Receiving No Yd Avg LgTD							
R.Cobb 4 82 20.5 31t 1	R.Wayne 13 212 16.3 30 1							
J.Jones 4 46 11.5 24 2	C.Fleener 5 41 8.2 18 0							
J.Finley 3 11 3.7 6 0	D.Allen 4 38 9.5 11 1							
J.Nelson 2 29 14.5 19 0	T.Hilton 3 37 12.3 26 0							
C.Benson 2 21 10.5 18 0	D.Avery 3 22 7.3 10 0							
D.Williams 2 20 10.0 12 0	D.Brown 2 8 4.0 5 0							
D.Driver 1 14 14.0 14 0	V.Ballard 1 4 4.0 4 0							
T.Crabtree 1 6 6.0 6 0	7.5anara							
J.Kuhn 1 6 6.0 6 0								
Total 20 235 11.8 31t 3	Total 31 362 11.7 30 2							
20 200 11.0 011 0	7002 11.7 00 2							
Intercept. No Yd Avg Lg TD	Intercept. No Yd Avg LgTD							
C.Hayward 1 0 0.0 0 0	J.Powers 1 0 0.0 0 0							
Total 1 0 0.0 0 0	Total 1 0 0.0 0 0							
P.Returns No YdAvgFC LgTD	P.Returns No Yd Avg FC Lg TD							
R.Cobb 4 19 4.8 1 9 0	T.Hilton 2 13 6.5 5 7 0							
Returns 4 19 4.8 1 9 0	Returns 2 13 6.5 5 7 0							
V	K Between New Yellow Lea TB							
K.Returns No Yd Avg Lg TD	K.Returns No Yd Avg Lg TD (t'back) 5 0 0.0 0 0							
R.Cobb 3 95 31.7 35 0	(t'back) 5 0 0.0 0 0							
(t'back) 4 0 0.0 0 0	D-t							
Returns 3 95 31.7 35 0	Returns 0 0 0.0 0 0							

,		
	Packers	Colts
TOTAL FIRST DOWNS		28
By Rushing		. 8
By Passing		16
By Penalty		4
THIRD-DOWN EFFICIENCY		8-20-40%
FOURTH-DOWN EFFICIENCY		0-1-0%
TOTAL NET YARDS		464
Total Offensive Plays	61	89
Average gain per offensive play		5.2
NET YARDS RUSHING		119
Total Rushing Plays		30
Average gain per rushing play		4.0
Tackles for a loss-number and yards .		3-6
NET YARDS PASSING		345 4-17
Times thrown-yards lost att. to pass		
Gross yards passing		362 55-31-1
Average gain per pass play		5.8
KICKOFFS Number-In EZ-Touchbacks		7-7-4
PUNTS Number and Average		5-44.6
FGs-PATs had blocked		0-0
Net Punting Average		40.8
TOTAL RETURN YARDS (not inc. kickoffs		13
No. and Yards Punt Returns		2-13
No. and Yards Kickoff Returns		0-0
No. and Yards Interception Returns		1-0
PENALTIES Number and Yards		9-100
FUMBLES Number and Lost		1-0
TOUCHDOWNS	4	3
Rushing	1	1
Passing		2
EXTRA POINTS Made-Attempts	3-4	2-3
Kicking Made-Attempts		1-1
Passing Made-Attempts	0-1	0-1
Rushing Made-Attempts		1-1
FIELD GOALS Made-Attempts		3-4
RED-ZONE EFFICIENCY		3-5-60%
GOAL-TO-GO EFFICIENCY		3-4-75%
SAFETIES		0
FINAL SCORE		30
TIME OF POSSESSION	24:44	35:16

GREEN BAY 42, HOUSTON 24

Houston Texans

Reliant Stadium, Sunday, Oct. 14, 2012. Attendance: 71,702. Time: 3:07. Weather: (Indoors)

HOUSTON — Aaron Rodgers and the Green Bay Packers finally put it all together.

The reigning MVP set a career high and tied a franchise record with six touchdown passes and the Packers played their best game so far this season, beating the previously unbeaten Houston Texans 42-24 on Sunday night.

Jordy Nelson caught three touchdown passes and James Jones had two, including a beautiful, diving one-hander in the fourth quarter for the Packers (3-3). Tom Crabtree had the other, a 48-yarder that Rodgers threw just before taking a hit from Texans' outside linebacker Brooks Reed.

Rodgers completed 24 of 37 passes for 338 yards. He tied Matt Flynn's franchise record for TD passes in a game, set in last year's regular-season finale against Detroit with Rodgers resting on the sideline in advance of the playoffs.

Rodgers completed 15 of 21 passes for 187 yards and was only sacked once in the first half. He connected with six receivers, and didn't miss Greg Jennings, who sat out again with a groin injury.

Arian Foster scored two touchdowns, but ran for only 29 yards for the Texans (5-1).

Trailing 28-10, Texans rookie receiver Keshawn Martin made two first-down catches late in the third quarter and Foster scored again. Randall Cobb returned the ensuing kickoff to the Packers' 43, and Rodgers went back to work. On third down, he scrambled to his right and threw to Crabtree, who was wide open and waltzed into the end zone to give the Packers a 35-17 lead.

Sam Shields intercepted Matt Schaub and fans started filing for the exits, with more than 14 minutes remaining.

Green Bay Packers

OT Total



		Offense	•		Defense			Offense			Defense	
WR	89	J.Jones	LDE	99	J.Worthy	WR	80	A.Johnson	DE	99	J.Watt	
LT	74	M.Newhouse	NT	79	R.Pickett	LT	76	D.Brown	DE	94	A.Smith	
LG	70	T.Lang	RDE	98	C.Wilson	LG	74	W.Smith	SLB	58	B.Reed	
C	63	J.Saturday	LOLB	53	N.Perry	C	55	C.Myers	ILB	53	B.James	
RG	71	J.Sitton	BLB	50	A.Hawk	RG	62	A.Caldwell	WLB	98	C.Barwin	
RT	75	B.Bulaga	MLB	51	D.Smith	RT	75	D.Newton	LCB	25	K.Jackson	
TE	83	T.Crabtree	ROLB	52	C.Matthews	TE	81	O.Daniels	RCB	24	J.Joseph	
WR	87	J.Nelson	LCB	38	T.Williams	TE	88	G.Graham	CB	21	B.McCain	
QB	12	A.Rodgers	RCB	37	S.Shields	QB	8	M.Schaub	SS	38	D.Manning	
RB	20	A.Green	SS	21	C.Woodson	FB	86	J.Casey	FS	29	G.Quin	
WR	18	R.Cobb	FS	42	M.Burnett	RB	23	A.Foster	S	33	T.Nolan	
	Referee: Jerome Boger (23)											

			<u>1</u>	2	3	4	ОТ	Total			
Green B	lay		14	7	7	14	0	42	,	FIELD	GOALS (made () & missed) S.Graham
Houstor	١		. 0 1	0	7	7	0	24			3.dialialii
Team	Qtr	Time	Play Des	cription	(Extra	Point) (Drive	Info)	GB	Hou	
Packers	1	11:34	J.Nelson 4	11 yd. pas	s from A.	Rodgers	(M.Cr	osby kick	() (7-67, 2:04) 7	0	Solo Tackles-Assists-Sac
Packers	1	0:24	J.Jones 6	yd. pass f	rom A.Ro	odgers (M.Cros	by kick) ([6-56, 2:22] 14	0	8-2-1, M.Jennings 8-0-0, M.E
Texans	2	10:13	A.Foster 1	yd. run (S	G.Graham	kick) (9	9-80, 5:	11)	14	7	0, T.Williams 6-0-0, C.Matth
Packers	2	6:45	J.Nelson 2	21 yd. pas	s from A.	Rodgers	(M.Cr	osby kick	() (7-78, 3:28) 21	7	J.Worthy 3-2-1, D.Smith 3-0-0,
Texans	2	2:15	S.Graham	51 yd. Fie	ld Goal (8-47, 4:	30)			10	3-0-0, M.Daniels 2-1-0, M.
Packers	3	8:16	J.Nelson 1	l yd. pass	from A.F	lodgers	(M.Cros	sby kick)	(16-80, 6:44) 28	10	R.Pickett 2-1-0, S.Shields 2-1-
Texans	3	0:17	A.Foster 1	yd. run (S	G.Graham	kick) (9	9-65, 3:	48)	28	17	2-1-1, J.Bush 2-0-0, B.Jo
Packers	4	14:46	T.Crabtree	48 yd. pa	ss from a	A.Rodge	rs (M.C	crosby ki	ck) (3-57, 0:31)35	17	J.McMillian 2-0-0, E.Walden 0-
Packers	4	12:16	J.Jones 1	8 yd. pass	from A.F	Rodgers	(M.Cro	sby kick)	(4-27, 2:18) 42	17	1-0-0, D.Moses 0-1-0.
Texans	4	5:30	D.Posey b	locked pu	nt recove	ry in en	d zone	(S.Graha	m kick)	24	

2

3

Solo Tackles-Assists-Sacks: A.Hawk 8-2-1, M.Jennings 8-0-0, M.Burnett 1-7-0, T.Williams 6-0-0, C.Matthews 4-1-0, J.Worthy 3-2-1, D.Smith 3-0-0, C.Woodson 3-0-0, M.Daniels 2-1-0, M.Neal 2-1-0, R.Pickett 2-1-0, S.Shields 2-1-0, C.Wilson 2-1-1, J.Bush 2-0-0, B.Jones 2-0-0, J.McMillian 2-0-0, E.Walden 0-2-0, N.Perry 1-0-0, D.Moses 0-1-0.

(51)

Texans 4 5:30 D.Posey blocked punt recovery in end zone (S.Graham									
Green Bay Packers	Houston Texans								
Rushing Att Yd Avg Lg TD	Rushing Att Yd Avg Lg TD								
A.Green 22 65 3.0 10 0	J.Forsett 7 47 6.7 17 0								
A.Rodgers 2 17 8.5 15 0	A.Foster 17 29 1.7 5 2								
J.Starks 5 11 2.2 4 0	B.Tate 3 14 4.7 10 0								
J.Kuhn 2 6 3.0 5 0	M.Schaub 1 0 0.0 0 0								
Total 31 99 3.2 15 0	Total 28 90 3.2 17 2								
Passing Att Cm Yds TD Lg In	Passing Att CmYds TD Lg In								
A.Rodgers 37 24 338 6 48t 0	M.Schaub 33 20 232 0 27 2								
	T.Yates 5 2 23 0 12 1								
Total 37 24 338 6 48t 0	Total 38 22 255 0 27 3								
Receiving No Yd Avg LgTD	Receiving No Yd Avg LgTD								
J.Nelson 9 121 13.4 41t 3	A.Johnson 8 75 9.4 15 0								
R.Cobb 7 102 14.6 24 0	O.Daniels 3 46 15.3 27 0								
J.Jones 3 33 11.0 18t 2	G.Graham 3 25 8.3 11 0								
T.Crabtree 2 62 31.0 48t 1	K.Walter 2 28 14.0 16 0								
J.Finley 2 12 6.0 11 0	J.Casey 2 27 13.5 15 0								
A.Green 1 8 8.0 8 0	K.Martin 2 24 12.0 12 0								
	J.Forsett 1 18 18.0 18 0								
	A.Foster 1 12 12.0 12 0								
Total 24 338 14.1 48t 6	Total 22 255 11.6 27 0								
Intercept. No Yd Avg LgTD	Intercept. No Yd Avg LgTD								
C.Hayward 2 37 18.5 20 0									
S.Shields 1 0 0.0 0 0									
Total 3 37 12.3 20 0	Total 0 0 0.0 0 0								
P.Returns No Yd Avg FC LgTD	P.Returns No Yd Avg FC Lg TD								
R.Cobb 3 23 7.7 0 16 0	K.Martin 1 19 19.0 2 19 0								
(out of bounds) 1 0 0.0 0 0 0	(downed) 1 0 0.0 0 0 0								
Returns 3 23 7.7 0 16 0	Returns 1 19 19.0 2 19 0								
K.Returns No Yd Avg Lg TD	K.Returns No Yd Avg Lg TD								
R.Cobb 3 86 28.7 46 0	K.Martin 3 65 21.7 31 0								
(t'back) 1 0 0.0 0 0	(t'back) 4 0 0.0 0 0								
Returns 3 86 28.7 46 0	Returns 3 65 21.7 31 0								

42		
Pack	ers	Texans
TOTAL FIRST DOWNS		23
By Rushing		.6
By Passing	.16	16
Bý Penalty	4	5-12-42%
FOURTH-DOWN EFFICIENCY	0070	0-0-0%
TOTAL NET YARDS		321
Total Offensive Plays		69
Average gain per offensive play		4.7
NET YARDS RUSHING	99	90
Total Rushing Plays		28
Average gain per rushing play	3.2	3.2
Tackles for a loss-number and yards	3-5	3-4
NET YARDS PASSING	328	231
Times thrown-yards lost att. to pass 2		3-24
Gross yards passing	338	255
PASS ATT-COMP-INT		38-22-3
Average gain per pass play	8.4	5.6 5-3-1
PUNTS Number and Average		4-51.5
Had blocked		4-51.5 0
FGs-PATs had blocked		0-0
Net Punting Average		45.8
TOTAL RETURN YARDS (not inc. kickoffs)	60	19
No. and Yards Punt Returns	3-23	1-19
No. and Yards Kickoff Returns	3-86	3-65
No. and Yards Interception Returns 3	3-37	0-0
PENALTIES Number and Yards 4	1-51	7-69
FUMBLES Number and Lost		1-0
TOUCHDOWNS		3
Rushing		2
Passing		0
Blocked PuntEXTRA POINTS Made-Attempts		3-3
Kicking Made-Attempts	6-6	3-3
FIFI D GOALS Made-Attempts	0-0	1-1
FIELD GOALS Made-Attempts	00%	2-2-100%
GOAL-TO-GO EFFICIENCY2-2-10	00%	2-2-100%
SAFETIES		0
FINAL SCORE	.42	24
TIME OF POSSESSION	7:59	32:01

Edward Jones Dome, Sunday, Oct. 21, 2012. Attendance: 64,359. Time: 3:02. Weather: (Indoors)

ST. LOUIS — Aaron Rodgers never worried about topping himself. A second straight turnover-free performance on the road witnessed by thousands of cheeseheads was perfectly satisfying.

The Green Bay Packers' quarterback threw for 342 yards and three touchdowns in a 30-20 victory over the St. Louis Rams on Sunday. A week earlier. the numbers were a lot gaudier when he tied the franchise record with six touchdown passes and no picks

Rodgers set a couple firsts anyway, reaching 150 touchdown passes with the fewest interceptions in NFL history. Rodgers has thrown 42 interceptions, beating the record set by Dan Marino with 150 TDs and 69 picks.

He hit 81.1 percent of his passes, going 30 for 37 to set a single-game franchise record with a minimum of 35 attempts. The Packers were a season-best 9 for 15 on third-down conversions.

Randall Cobb caught two touchdown passes and Jordy Nelson had eight receptions for a season-best 122 yards and a TD for the Packers (4-3), who handed the Rams (3-4) their first home loss. Rodgers was sacked three times in the first half, but got the ball out a lot quicker the rest of the way and was 30 for 37 for 342 yards.

The Packers, who were 15-1 last season, are above .500 for the first time after alternating losses and wins the first six weeks. A week earlier, they ended the Texans' unbeaten start.

After dominating in time of possession in the first half, holding the ball for more than 18 minutes, the Rams ran just seven plays in the third quarter and were held to minus-7 yards while the Packers had 129 yards and 11:39 in time of possession.

M.Crosbv

20

13

13

	Green Bay Packers								St. Lo	A WITTER	THE R. P.			
		Offense			Defense				Offense			Defense	1.0520	
WR	89	J.Jones	NT	79	R.Pickett	V	/R	11	B.Gibson	LDE	91	C.Long		
LT	74	M.Newhouse	RDE	98	C.Wilson	Ľ.	T	68	J.Barksdale	LDT	98	K.Langford		
LG	70	T.Lang	LOLB	93	E.Walden	L	G	66	Sh.Smith	RDT	90	M.Brockers		1 00
С	63	J.Saturday	BLB	50	A.Hawk	C		59	R.Turner	RDE	94	R.Quinn		
RG	71	J.Sitton	MLB	59	B.Jones	R	G	62	H.Dahl	MLB	55	J.Laurinaitis		
RT	75	B.Bulaga	ROLB	52	C.Matthews	R	Τ	79	B.Richardson	WLB	58	J.Dunbar		
TE	88	J.Finley	LCB	38	T.Williams	T	E	88	L.Kendricks	CB	32	B.Fletcher		W.
WR	87	J.Nelson	RCB	29	C.Hayward	W	/R	18	A.Pettis	LCB	31	C.Finnegan		14
QB	12	A.Rodgers	SS	21	C.Woodson	Q	В	8	S.Bradford	RCB	21	J.Jenkins		
RB	20	A.Green	FS	42	M.Burnett	R	В	39	S.Jackson	SS	43	C.Dahl		1
WR	18	R.Cobb	S	43	M.Jennings	. V	/R	13	C.Givens	FS	27	Q.Mikell	-	-
	1 2 3 4 OT						OT Total Referee: Bill Vinovich (52)							
Gree	Green Bay 10		0		7 13	0		30		F	IELD	GOALS (m	ade () & mi	ssed)
uleeli bay 10			0		, 10	0		00	M Crooby	(47)	гом	VD (00) (40)	0.7	íre



(50) (43)

GREEN BAY 30, ST. LOUIS 20

(47) 58WR (23) (48) St. Louis 3 3 0 14 0 Team Qtr Time Play Description (Extra Point) (Drive Info) GB StL Rams 7:38 G.Zuerlein 50 yd. Field Goal (7-23, 3:03) Packers J.Nelson 3 yd. pass from A.Rodgers (M.Crosby kick) (5-80, 2:15) 3 **Packers** 2.17 M.Crosby 47 yd. Field Goal (6-20, 3:06) 10 3 Rams 0.40 10 6 Packers 8:04 Packers 11:52 6 20 S.Jackson 6 yd. run (G.Zuerlein kick) (6-80, 3:02). .

R.Cobb 39 yd. pass from A.Rodgers (M.Crosby kick) (10-80, 5:44) . . .

Solo Tackles-Assists-Sacks: E.Walden 8-4-0.5, A.Hawk 8-1-0, B.Jones 2-6-0, M.Burnett 6-1-0, C.Woodson 5-1-0, C.Havward 3-2-0, R.Pickett 3-1-0, T.Williams 3-1-0, C.Matthews 2-2-1, M.Jennings 3-0-0, C.Wilson 1-2-0.5, J.McMillian 1-1-0, D.House 1-0-0, D.Moses 1-0-1, M.Neal 1-0-0, J.Worthy 0-1-0.

G.Zuerlein

	1. Field Goal (42, 0:18)
Green Bay Parker Rushing Att Yd Avg Lg Lg TD A.Green 20 35 1.8 15 0 R.Cobb 1 19 19.0 19 0 J.Kuhn 3 0 0 0 0 0 0 0 A.Rodgers 2 0 0 1.0 0 0 1 0 0 1 0 0 1 0<	St. Louis Rams
Passing Att CmYds TD Lg In A.Rodgers 37 30 342 3 52 0 Total 37 30 342 3 52 0	Passing Att CmYds TD Lg In S.Bradford 34 21 255 1 56 1 Total 34 21 255 1 56 1 Total Rushing Average gain NET YARDS RUS
Receiving No Vd Avg Lg TD J.Nelson 8 122 15.3 52 1 R.Cobb 8 89 11.1 39 2 J.Jones 6 53 8.8 17 0 A.Green 4 29 7.3 13 0 J.Finley 2 31 15.5 18 0 J.Kuhn 1 16 16.0 16 0 D.Driver 1 2 2.0 2 0 Total 30 342 11.4 52 3	Receiving No Yd Avg Lg TD
Intercept. No Yd Avg Lg TD C.Hayward 1 0 0.0 0 0 Total 1 0 0.0 0 0	Intercept. No Yd Avg Lg TD
P.Returns No Yd Avg FC Lg TD R.Cobb 1 15 15.0 1 15 0 Returns 1 15 15.0 1 15 0	P.Returns No YdAvg FC LgTD A.Pettis 0 0 0 0 0 Respectively 0
K.Returns No Yd Avg Lg TD R.Cobb 1 23 23.0 23 0 (t'back) 4 0 0.0 0 0	K.Returns No Yd Avg Lg TD C.Givens 2 50 25.0 27 0 I.Pead 1 32 32.0 32 0 GOAL-TO-GO EFF C.GATO-GO C

(t'back)

1 23 23.0 23 0 Returns

1:49 M.Crosby 48 vd. Field Goal (4--2, 0:18).

Rams

Packers

Packers

Returns

8:50

3:06

	<u>Packers</u>	Rams
TOTAL FIRST DOWNS	22	19
By Rushing	2	7
By Passing		11
		1
By Penalty	9-15-60%	4-11-36%
FOURTH-DOWN EFFICIENCY	0-0-0%	1-3-33%
TOTAL NET YARDS		354
Total Offensive Plays		59
		6.0
Average gain per offensive play	6.1	
NET YARDS RUSHING		108
Total Rushing Plays	26	22
Average gain per rushing play	2./	4.9
Tackles for a loss-number and yards .		1-5
NET YARDS PASSING		246
Times thrown-yards lost att. to pass		3-9
Gross yards passing	342	255
PASS ATT-COMP-INT		34-21-1
Average gain per pass play	8.3	6.6
KICKOFFS Number-In EZ-Touchbacks	7-6-3	5-5-4
PUNTS Number and Average	3-38.7	2-49.5
FGs-PATs had blocked	0-0	0-0
Net Punting Average		42.0
TOTAL RETURN YARDS (not inc. kickoffs)		0
No. and Yards Punt Returns		0-0
No. and Yards Kickoff Returns	1-23	3-82
No. and Yards Interception Returns		0-0
PENALTIES Number and Yards		6-30
FUMBLES Number and Lost		1-0
TOUCHDOWNS		2
Rushing		1
Passing		i
EXTRA POINTS Made-Attempts		2-2
		2-2
Kicking Made-Attempts		
FIELD GOALS Made-Attempts		2-2
RED-ZONE EFFICIENCY		2-3-67%
GOAL-TO-GO EFFICIENCY		1-1-100%
SAFETIES		0
FINAL SCORE		20
TIME OF POSSESSION	32:58	27:02
·		

3 0 0.0 0

3 82 27.3 32

/ETERANS

(out of bounds) 1

1

K.Returns No Yd Avg Lg TD

(t'hack)

Returns

K.Toston

(t'hack)

Returns

M.Spurlock

0 0.0 0 0 0

0 0.0 0 0

0 Returns

0

0 Returns

0 0.0 2 0

2 49 24.5 25

2 35 17.5 18

4 84 21.0 25

1 0 0.0 0 0

GREEN BAY 24, JACKSONVILLE 15

Green Bay Packers

Defense

Lambeau Field, Sunday, Oct. 28, 2012. Attendance: 70,464. Time: 3:14. Weather: 44° F, Humidity: 47 percent, Wind: NE 10 mph.

Jacksonville Jaguars

GREEN BAY, Wis. - The Green Bay Packers needed another score from special teams, a 4-yard touchdown pass from Aaron Rodgers to Donald Driver in the fourth quarter and a makeup field goal by Mason Crosby to hold off the Jacksonville Jaguars in a 24-15 win.

It was the third straight win for the Packers (5-3) and their 16th in their last 17 games at Lambeau.

The Packers were without their two best receivers, with Jordy Nelson joining Greg Jennings on the inactive list with a hamstring injury. Charles Woodson also was on the sidelines, with a broken collarbone.

But the Packers are better equipped than most teams to overcome injuries, particularly now that Randall Cobb has emerged to join James Jones as a big-play threat.

Still clinging to a 14-12 lead after Crosby's 32-yard field goal attempt bonked off the upright with less than two minutes left in the third quarter, the Packers finally found their rhythm on a seven-play, 52-yard drive that ended with Rodgers' TD pass to Driver.

The Jaguars marched to the Green Bay 12, only to stall on back-to-back incompletions by Blaine Gabbert. Josh Scobee kicked his third field goal of the day, but then booted the kickoff out of bounds, giving the Packers the ball at their own 40 with less than 7 minutes left.

A quick three-and-out gave the Jaguars the ball back with a chance to make things interesting. After Gabbert's first two passes to Justin Blackmon from midfield fell incomplete, they finally connected on the third try for a 6-yard gain. They went for it on fourth down, but the only player who got near the ball was Green Bay cornerback Tramon Williams.



		Offense			Defense			Offense			Defense	
WR	84	C.Shorts	LDE	94	J.Mincey	WR	89	J.Jones	LDE	79	R.Pickett	
LT	75	E.Monroe	DT	93	T.Alualu	LT	74	M.Newhouse	NT	90	B.Raji	
LG	60	M.Brewster	DT	99	C.Mosley	LG	70	T.Lang	LOLB	93	E.Walden	
С	63	B.Meester	RDE	92	A.Lane	С	63	J.Saturday	BLB	50	A.Hawk	
RG	77	U.Nwaneri	OLB	57	J.Stanford	RG	71	J.Sitton	MLB	59	B.Jones	
RT	78	C.Bradfield	MLB	51	P.Posluszny	RT	75	B.Bulaga	ROLB	52	C.Matthews	
TE	89	M.Lewis	OLB	50	R.Allen	TE	88	J.Finley	LCB	38	T.Williams	
WR	80	M.Thomas	LCB	31	A.Ross	WR	18	R.Cobb	RCB	29	C.Hayward	
QB	11	B.Gabbert	RCB	29	W.Middleton	QB	12	A.Rodgers	SS	42	M.Burnett	
RB	23	R.Jennings	SS	26	D.Landry	RB	20	A.Green	FS	43	M.Jennings	
WR	14	J.Blackmon	FS	42	C.Prosinski	TE	84	D.Williams	CB	31	D.House	
	Referee: Carl Cheffers (51)											

OT Total <u>4</u> 3 FIELD GOALS (made () & missed) Jacksonville 9 0 3 0 15 J Scobee 32RU (25) (38) (22) (32) M.Crosby 10 n 24 Green Bay 7

0

0

n

0

0

0 0.0 0 0

0 0.0 2 n n

2 57 28.5 29

2 0 00 0

2 57 28.5 29

1 0 0.0

Team	Qtr	Time	Play Description (Extra Point) (Drive Info)	ах	GB
Jaguars	1	8:23	J.Scobee 38 yd. Field Goal (7-46, 3:36)	. 3	0
Packers	1	2:54	R.Cobb 5 yd. pass from A.Rodgers (M.Crosby kick) (9-69, 5:29)	. 3	7
Packers	2	8:45	D.Moses blocked punt recovery in end zone (M.Crosby kick)	. 3	14
Jaguars	2	1:03	J.Scobee 22 yd. Field Goal (7-65, 1:32)	. 6	14
Jaguars	2	0:17	G.Whimper 1 yd. pass from B.Gabbert (pass failed) (5-13, 0:35)	12	14
Packers	4	12:36	D.Driver 4 yd. pass from A.Rodgers (M.Crosby kick) (7-52, 2:42)	12	21
Jaguars	4	6:50	J.Scobee 32 yd. Field Goal (11-66, 5:46)	15	21
Packers	4	0:28	M.Crosby 25 yd. Field Goal (6-49, 2:27)	15	24

Solo Tackles-Assists-Sacks: B.Jones 9-3-1, M.Burnett 9-2-1, A.Hawk 3-6-0, M.Jennings 6-1-0, R.Pickett 2-5-0, C.Hayward 4-1-0, T.Williams 4-1-0, C.Matthews 4-0-0, C.Wilson 1-3-0, B.Raji 1-2-0, D.House 2-0-0, J.McMillian 2-0-0, E.Walden 1-0-0, D.Moses 0-1-0, M.Neal 0-1-0.

.lanuars

Packers

Jacksonville Jaguars	. Green Bay Packers
Rushing Att Yd Avg Lg TD	
R.Jennings 17 59 3.5 21 0	A.Green 22 54 2.5 7 0
J.Parmele 2 3 1.5 2 0	J.Starks 1 8 8.0 8 0
B.Gabbert 1 0 0.0 0 0	A.Rodgers 3 4 1.3 4 0
Total 20 62 3.1 21 0	Total 26 66 2.5 8 0
Passing Att Cm Yds TD Lg In	Passing Att CmYds TD Lg In
B.Gabbert 49 27 303 1 36 0	A.Rodgers 35 22 186 2 31 0
	T.Masthay 1 0 0 0 0 0
Total 49 27 303 1 36 0	Total 36 22 186 2 31 0
Receiving No Yd Avg LgTD	Receiving No Yd Avg LgTD
C.Shorts 8 116 14.5 35 0	J.Jones 7 78 11.1 31 0
R.Jennings 6 56 9.3 24 0	R.Cobb 5 28 5.6 14 1
J.Blackmon 4 67 16.8 36 0	A.Green 4 28 7.0 12 0
M.Thomas 4 19 4.8 12 0	J.Finley 2 24 12.0 20 0
M.Lewis 2 21 10.5 16 0	D.Driver 2 10 5.0 6 1
J.Parmele 1 16 16.0 16 0	J.Starks 1 9 9.0 9 0
M.Spurlock 1 7 7.0 7 0	J.Boykin 1 9 9.0 9 0
G.Whimper 1 1 1.0 1t 1	
Total 27 303 11.2 36 1	Total 22 186 8.5 31 2
Intercept. No Yd Avg Lg TD Total 0 0 0.0 0 0	Intercept. No Yd Avg Lg TD Total 0 0 0.0 0 0
P.Returns No Yd Avg FC Lg TD M.Spurlock 1 0 0.0 2 0 0	P.Returns No Yd Avg FC Lg TD R.Cobb 1 0 0.0 2 0 0

(downed) 1 0 0.0 0 0

1

K.Returns No Yd Avg Lg TD

(t'back)

R.Cobb

(t'back)

(out of bounds)

TOTAL FIRST DOWNS		Jaguais	rackers.
By Penalty			
By Penalty	Bv Rushing	1	5
By Penalty	By Passing	14	9
FOURTH-DOWN EFFICIENCY 0-2-0% 0-1-0% TOTAL NET YARDS 341 238 Total Offensive Plays 7.1 64 Average gain per offensive play 4.8 3.7 Average gain per offensive play 4.8 3.7 NET YARDS RUSHING 6.2 66 Total Rushing Plays 2.0 2.6 Average gain per rushing play 3.1 2.5 Tackles for a loss-number and yards 1-2 1-1 NET YARDS PASSING 2.79 172 Times thrown-yards lost att. to pass 2-24 2-14 Gross yards passing 3.03 186 PASS ATT-COMP-INT 49-27-0 3-2-24 Gross yards passing 3.03 186 KICKOFFS Number-In EZ-Touchbacks 5-2-2 5-3-1 FORS-PATS had blocked 5-2-2 5-3-1 PUNTS Number and Average 6-33.8 5-45.0 Had blocked 0-0 0-0 Net Punting Average 30.5 41.0 TOTAL RETURN YARDS (not inc. kickoffs) 0 0 No. and Yards Punt Returns 1-0 1-0 No. and Yards Punt Returns 4-84 2-57 No. and Yards Kickoff Returns 4-84 2-57 TUMBLES Number and Vards 7-77 5-33 FUMBLES Number and Vards 3-1 1 3 Rushing 0 0 0 Passing 1 2 Blocked Punt 0 1 3-3 Kicking Made-Attempts 0-1 3-3 Kicking Made-Attempts 0-1 3-3 Kicking Made-Attempts 0-1 3-3 Red-Zonk EFFICIENCY 1-2-33% 2-4-50% GOAL-TO-GO EFFICIENCY 1-2-35% 2-2-10% SAFETIES 0 FINAL SCORE 15 24	By Penalty	3	
FOURTH-DOWN EFFICIENCY 0-2-0% 0-1-0% TOTAL NET YARDS 341 238 Total Offensive Plays 7.1 64 Average gain per offensive play 4.8 3.7 Average gain per offensive play 4.8 3.7 NET YARDS RUSHING 6.2 66 Total Rushing Plays 2.0 2.6 Average gain per rushing play 3.1 2.5 Tackles for a loss-number and yards 1-2 1-1 NET YARDS PASSING 2.79 172 Times thrown-yards lost att. to pass 2-24 2-14 Gross yards passing 3.03 186 PASS ATT-COMP-INT 49-27-0 3-2-24 Gross yards passing 3.03 186 KICKOFFS Number-In EZ-Touchbacks 5-2-2 5-3-1 FORS-PATS had blocked 5-2-2 5-3-1 PUNTS Number and Average 6-33.8 5-45.0 Had blocked 0-0 0-0 Net Punting Average 30.5 41.0 TOTAL RETURN YARDS (not inc. kickoffs) 0 0 No. and Yards Punt Returns 1-0 1-0 No. and Yards Punt Returns 4-84 2-57 No. and Yards Kickoff Returns 4-84 2-57 TUMBLES Number and Vards 7-77 5-33 FUMBLES Number and Vards 3-1 1 3 Rushing 0 0 0 Passing 1 2 Blocked Punt 0 1 3-3 Kicking Made-Attempts 0-1 3-3 Kicking Made-Attempts 0-1 3-3 Kicking Made-Attempts 0-1 3-3 Red-Zonk EFFICIENCY 1-2-33% 2-4-50% GOAL-TO-GO EFFICIENCY 1-2-35% 2-2-10% SAFETIES 0 FINAL SCORE 15 24	THIRD-DOWN EEFICIENCY	5-16-31%	
TOTAL NET YARDS 341 238 Total Offensive Plays 71 64 Average gain per offensive play 4.8 3.7 Average gain per offensive play 4.8 3.7 NET YARDS RUSHING 6.2 66 Total Rushing Plays 2.0 26 Average gain per rushing play 3.1 2.5 Tackles for a loss-number and yards 1-2 1-1 NET YARDS PASSING 279 172 Times thrown-yards lost att. to pass 2-24 2-14 Gross yards passing 303 186 PASS ATT-COMP-INT 49-27-0 36-22-0 Average gain per pass play 5-5 4-5 KICKOFFS Number-In EZ-Touchbacks 5-2-2 5-3-1 PUNTS Number and Average 6-33.8 5-45.0 Had blocked 0-0 0-0 Not and Vards Punt Returns 1-0 1-0 No. and Vards Note of the turns 1-0 1-0 No. and Vards Note of the turns 1-0 1-0 No. and Vards Kickoff Returns 4-84 2-57 NO. and Vards Interception Returns 0-0 0-0 PENALTIES Number and Vards 7-77 5-33 TUUCHDOWNS 1 3 Rushing 0 0 0 Passing 1 2 Blocked Punt Returns 0-1 3-3 Kicking Made-Attempts 0-1 3-3 Kicking Made-Attempts 0-1 3-3 RED-ZONE EFFICIENCY 1-2-50% 2-4-50% SAFETIES 0 FINAL SCORE 1-5 5-60 1-5 Company 1-5 1-5 OFFINAL SCORE 1-5 1-5 OFFINAL SCORE 1-5 1-5 OFFINAL SCORE 1-5 1-5 OFFINAL SCORE 1-5 OFFINAL	FOURTH DOWN FEFTOIENCY	0.000/	
Total Offensive Plays 7,1 6,4 Average gain per offensive play. 4,8 3,7 NET YARDS RUSHING 6,2 6,6 Total Rushing Plays 2,0 2,6 Average gain per rushing play 3,1 2,5 Tackles for a loss-number and yards 1-2 1-1 Tackles for a loss-number and yards 1-2 1-1 Tackles for a loss-number and yards 1-2 1-1 Tackles for a loss-number and yards 1-2 1-1 Tackles for a loss-number and yards 2,79 172 Times thrown-yards lost att. to pass 2-24 2-14 Gross yards passing 303 186 PASS ATT-COMP-INT 49-27-0 36-22-0 Average gain per pass play 5,5 4,5 KICKOFFS Number In EZ-Touchbacks 5-2-2 5-3-1 PUNTS Number and Average 6-33,8 5-45.0 Had blocked 1-0 0 0-0 0-0 0-0 0-0 0-0 0-0 0-0 0-0 0			
Average gain per offensive play. 4.8 3.7 NET YARDS RUSHING 6.62 66 Total Rushing Plays. 20 26 Average gain per rushing play. 3.1 2.5 Tackles for a loss-number and yards 1-2 1-1 NET YARDS PASSING 279 172 Times thrown-yards lost att. to pass. 2-24 2-14 Gross yards passing 303 186 PASS ATT-COMP-INT 49-27-0 36-22-0 Average gain per pass play 5.5 4.5 KICKOFFS humber-in EZ-Touchbacks 5-2-2 5-3-1 PUNTS Number and Average 6-33.8 5-45.0 Had blocked 0-0 0-0 0-0 Net Punting Average 4-30 5-45 4.5 KICKOFFS had blocked 0-0 0-0 Net Punting Average 0-10 0-0 No. and Yards Punt Returns 1-0 No. and Yards Punt Returns 1-0 No. and Yards Kickoff Returns 1-0 No. and Yards Kickoff Returns 1-0 PENALTIES Number and Lost 3-1 TOUCHDOWNS 1-1 3-3 Rushing 0-0 0-1 Rushing 1-1 Significant Passing 1-1 Significant Passing 1-2 Blocked Punt 0-1 3-3 Kicking Made-Attempts 0-1 3-3 Kicking Made-Attempts 0-1 3-3 KED-ZONE EFFICIENCY 1-2-50% 22-2100% SAFETIES 0-1 FINAL CORP.	TOTAL NET YARDS	341	
NET YARDS RUSHING 62 66 Total Rushing Plays 20 26 Average gain per rushing play 3.1 2.5 Tackles for a loss-number and yards 1-2 1-1 NET YARDS PASSING 279 172 Times thrown-yards lost att. to pass 2-24 2-14 Gross yards passing 3.03 186 PASS ATT-COMP-INT 49-27-0 36-22-0 Average gain per pass play 5.5 4.5 KICKOFFS Number-In EZ-Touchbacks 5-2-2 5-3-1 PUNTS Number and Average 6-33.8 5-45.0 Had blocked 1 0 0 Host-PATIs had blocked 0-0 0-0 Net Punting Average 30.5 41.0 TOTAL RETURN YARDS (not inc. kickoffs) 0 0 No. and Yards Kickoff Returns 4-84 2-57 No. and Yards Kickoff Returns 0-0 0-0 PENALTIES Number and Vards 7-77 5-33 FUMBLES Number and Lost 3-1 1-1 TOUCHDOWNS 1 3 Rushing 0 0 1 EXTRA POINTS Made-Attempts 0-1 3-3 Kicking Made-Attempts 0-1 3-3 Kicking Made-Attempts 0-1 3-3 RED-ZONE EFFICIENCY 1-2-50% 2-4-50% SAFETIES 0 FINAL SCORE 15 50	Total Offensive Plays	71	64
NET YARDS RUSHING 62 66 Total Rushing Plays 20 26 Average gain per rushing play 3.1 2.5 Tackles for a loss-number and yards 1-2 1-1 NET YARDS PASSING 279 172 Times thrown-yards lost att. to pass 2-24 2-14 Gross yards passing 3.03 186 PASS ATT-COMP-INT 49-27-0 36-22-0 Average gain per pass play 5.5 4.5 KICKOFFS Number-In EZ-Touchbacks 5-2-2 5-3-1 PUNTS Number and Average 6-33.8 5-45.0 Had blocked 1 0 0 Host-PATIs had blocked 0-0 0-0 Net Punting Average 30.5 41.0 TOTAL RETURN YARDS (not inc. kickoffs) 0 0 No. and Yards Kickoff Returns 4-84 2-57 No. and Yards Kickoff Returns 0-0 0-0 PENALTIES Number and Vards 7-77 5-33 FUMBLES Number and Lost 3-1 1-1 TOUCHDOWNS 1 3 Rushing 0 0 1 EXTRA POINTS Made-Attempts 0-1 3-3 Kicking Made-Attempts 0-1 3-3 Kicking Made-Attempts 0-1 3-3 RED-ZONE EFFICIENCY 1-2-50% 2-4-50% SAFETIES 0 FINAL SCORE 15 50	Average gain per offensive play	4.8	3.7
Total Rushing Plays. 20 26	NET YARDS BUSHING	62	66
Average gain per rushing play 3.1 2.5 Tackles for a loss-number and yards 1.2 1.1 NET YARDS PASSING 279 172 171 Times thrown-yards lost att. to pass. 2.24 2.14 Gross yards passing 3.03 186 279 36-22-0 49 36-22-0 49 36-22-0 49 279 36-22-0 49 3			
Tackles for a loss-number and yards 1-2 1-1 NET YARDS PASSING 279 172 Times thrown-yards lost att. to pass. 2-24 2-14 Gross yards passing 303 303 36-22-0 Average gain per pass play 5-5 4-5 KICKOFFS Number-In EZ-Touchbacks 5-2-2 5-3-1 PUNTS Number and Average 6-33.8 5-45.0 Had blocked 0-0 0-0 Net Punting Average 30.5 41.0 TOTAL RETURN YARDS (not inc. kickoffs) 0 0-0 No. and Yards Punt Returns 1-0 1-0 No. and Yards Interception Returns 0-0 0-0 FONALTIES Number and Yards 7-77 5-33 FUMBLES Number and Vards 3-1 1-1 TOUCHOOWNS 1 3 Rushing 0 0 1 EXTRA POINTS Made-Attempts 0-1 3-3 Kicking Made-Attempts 0-1 3-3 Passing Made-Attempts 0-1 3-3 Red-Points Herrich 3-3 3-2 RED-Pone EFFICIENCY 1-2-50% 2-2-100% SAFETIES 0 FINAL SCORE 15 504 Control of the property 1-2-50% 2-2-100% SAFETIES 0 0 FINAL SCORE 15 504 FINAL SCORE 15 504 Touch 15 15 15 Touch 15 15 Touch 15 15 Touch 15 15 Touch 15 15 Touch 15 15 Touch 15 15 Touch 15 15 Touch 15 15 Touch 15 15 Touch 15 15 Touch 15 15 Touch 15 15 Touch 15	10tal Husiling Lays	20	
NET YARDS PASSING	Average gain per rushing play	3.1	
Gross yards passing	l ackies for a loss-number and yards	1-2	
Gross yards passing	NET YARDS PASSING	279	
Gross yards passing	Times thrown-vards lost att. to pass	2-24	2-14
PASS ATT-COMP-INT	Gross yards passing	303	186
Average gain per pass play . 5.5 4.5. KICKOFFS Number-In EZ-Touchbacks . 5-2-2 5-3-1 PUNTS Number and Average . 6-33.8 5-45.0 Had blocked			
KICKOFFS Number-In EZ-Touchbacks 5-2-2 5-3-1			
PUNTS Number and Average	KIOKOFFO November In EZ Tevenberele		
Had blocked	NICKOPPS NUMBER-III EZ-TOUCHDACKS	5-2-2	
FGS-PATS had blocked			
Net Punting Average 30.5 41.0	Had blocked	1	
Net Punting Average 30.5 41.0	FGs-PATs had blocked	0-0	0-0
TOTAL RETURN YARDS (not inc. kickoffs) .0 .0 .0 .0 .0 .0 .0 .	Net Punting Average	30.5	41.0
No. and Yards Funt Heturns 1-0 1-0 No. and Yards Kickoff Returns 4-84 2-57 No. and Yards Kickoff Returns 0-0 0-0 PENALTIES Number and Yards 7-77 5-33 FUMBLES Number and Lost 3-1 1-1 10 1-1	TOTAL RETURN YARDS (not inc. kickoffs)	0	0
No. and Yards Kickoff Returns	No. and Varde Punt Paturne	1-0	
No. and Yards Interception Returns 0-0 0-0	No. and Varde Vielkoff Daturns	1 01	
PENALTIES Number and Yards 7-77 5-33 FUMBLES Number and Lost 3-1 1-1 1 1 3 3 1 1 1 3 3	No. and Yards Nickon Returns	4-04	
FUMBLES Number and Lost 3-1 1-1 TOUCHDOWNS 1 3 3 3 3 3 3 3 3 3	No. and Yards Interception Returns	0-0	
TOUCHDOWNS			
Rushing			1-1
Rushing	TOUCHDOWNS	1	3
Passing	Rushing	0	0
Blocked Punt 0 1			
EXTRA POINTS Made-Attempts			1
Kicking Made-Attempts 0-0 3-3 Passing Made-Attempts 0-1 0-0 0-1			
Passing Made-Attempts			
FIELD GOÂLS Made-Attempts			
RED-ZONE EFFICIENCY 1-3-33% 2-4-50% GOAL-TO-GO EFFICIENCY 1-2-50% 2-2-100% SAFETIES 0 0 FINAL SCORE 15 24	Passing Made-Attempts	0-1	
RED-ZONE EFFICIENCY 1-3-33% 2-4-50% GOAL-TO-GO EFFICIENCY 1-2-50% 2-2-100% SAFETIES 0 0 FINAL SCORE 15 24	FIELD GOALS Made-Attempts	3-3	
SAFETIES .0 0 FINAL SCORE .15 24	RED-ZONE EFFICIENCY	.1-3-33%	2-4-50%
SAFETIES .0 0 FINAL SCORE .15 24	GOAL-TO-GO FFFICIENCY	1-2-50%	2-2-100%
FINAL SCORE	SAFETIES	00 /0	
TIIWIE UT PUBBEBBIUN			
	THINE OF PUSSESSIUN	30:48	29:12

GREEN BAY 31, ARIZONA 17

Lambeau Field, Sunday, Nov. 4, 2012. Attendance: 70,504. Time: 3:14. Weather: 39° F, Humidity: 57 percent, Wind: NE 7 mph.

GREEN BAY, Wis. — The Green Bay Packers had a powerful incentive to beat the Arizona Cardinals.

Packers coach Mike McCarthy gave his banged-up team the whole week off after the Packers beat Arizona 31-17 Sunday. Less than a minute after Arizona kicked a 20-yard field goal to pare what had been a 17-point lead to a touchdown, Tom Crabtree chugged 72 yards for a late thirdquarter score that sealed the victory.

Green Bay (6-3) takes a four-game winning streak into the bye, which it desperately needs. Greg Jennings, Charles Woodson and Cedric Benson headline a laundry list of injured Packers, and three more got hurt against Arizona. Clay Matthews tweaked his hamstring, Bryan Bulaga hurt his hip and Jordy Nelson, who missed last week's game and much of practice this week with a bad hamstring, injured his ankle.

The Packers are second in the NFC North behind Chicago, with five of their last seven games against division opponents

Total

17 31 J.Feely

Criticized all year for their anemic efforts on the ground, the Packers broke free for 176 yards, their most since gaining 202 against Cleveland on Oct. 25, 2009. Four players - Aaron Rodgers, Randall Cobb, James Starks and Alex Green - had 25-plus yards rushing, the first time that's

All that running must have left them tired, however, because the Packers came out sluggish in the second half. They failed to pick up a first down on any of their first four drives, and got only a 33-yard field goal from Mason Crosby despite getting the ball at their own 48, Arizona's 17 and midfield.

		Arizor	din	Green Bay Packers							
		Offense			Defense			Offense			Defense
WR	11	L.Fitzgerald	DE	93	C.Campbell	WR	89	J.Jones	LDE	79	R.Pickett
LT	74	D.Batiste	DT	90	D.Dockett	LT	74	M.Newhouse	NT	90	B.Raji
LG	71	D.Colledge	LOLB	50	O.Schofield	LG	70	T.Lang	LOLB	93	E.Walden
С	63	L.Sendlein	ILB	51	P.Lenon	С	63	J.Saturday	BLB	50	A.Hawk
RG	72	R.Ohrnberger	ILB	58	D.Washington	RG	71	J.Sitton	MLB	59	B.Jones
RT		B.Massie	ROLB		S.Acho	RT	75	B.Bulaga	ROLB	52	C.Matthews
TE	84	R.Housler	LCB	21	P.Peterson	TE	88	J.Finley	LCB	38	T.Williams
WR	85	E.Doucet	RCB	22	W.Gay	WR	18	R.Cobb	RCB	29	C.Hayward
QB		J.Skelton	SS		A.Wilson	WR	87	J.Nelson	SS	42	M.Burnett
RB	36	L.Stephens-Howling	FS	25	K.Rhodes	QB		A.Rodgers	FS	43	M.Jennings
WR	12	A.Roberts	CB	23	J.Fleming	RB	44	J.Starks	CB	31	D.House
								Refe	eree: V	Valt	Coleman (65)



44WL (33)

Green B			7 14		0			J.Feely		
Team	Qtr									GB
Packers	1	5:31	R.Cobb 13 yd.	pass from A	.Rodgers	(M.Crosb	y kick) (11-84, 4:49)	0	7
Cardinals	2	13:26	L.Stephens-Ho	wling 1 yd. r	un (J.Feel	y kick) (3	-43, 1:2	7)	7	7
Packers	2	7:44	R.Cobb 21 vd.	pass from A	.Rodgers	(M.Crosb	kick) (12-80, 5:42)	7	14
Packers	2	1:54	J.Jones 28 vd.	pass from A	Rodgers	(M.Crosb	v kick)	(8-75, 4:39)	7	21
Packers	3	13:12	M.Crosby 33 y	d. Field Goal	(4-2, 0:45	i)			7	24
Cardinals	3	8:21	L.Fitzgerald 31	vd. pass fro	m J.Skelto	n (J.Feel	v kick) (8-87. 2:55)	14	24
Cardinals	3	0:50	J.Feely 20 vd.	Field Goal (1	1-74, 5:11)			17	24
Packers	3							k) (2-78, 0:50).		

000

3 10 10

<u>1</u>

Arizona

Solo Tackles-Assists-Sacks: B.Jones 6-3-0, M.Burnett 6-1-0, C.Hayward 6-1-0, D.House 4-1-0, A.Hawk 3-1-0, E.Walden 2-2-0, R.Pickett 1-3-0, D.Moses 0-4-0, J.McMillian 3-0-0, M.Daniels 2-1-1, C.Wilson 2-1-0, M.Jennings 1-2-0, M.Neal 2-0-1, T.Williams 2-0-0.

FIELD GOALS (made () & missed)

M.Crosby

(20)

Arizona Cardinals Rushing Att Yd Avg Lg TD Stephers-Howling 17 51 3.0 11 1 W.Powell 1 3 3.0 3 0	Green bay Packers Rushing Att Yd Avg Lg TD J.Starks 17 61 3.6 14 0 A.Green 11 53 4.8 21 0 A.Rodgers 8 33 4.1 25 0 A.Cobb 3 29 9.7 12 0
Total 18 54 3.0 11 1	Total 39 176 4.5 25 0
Passing Att CmYds TD Lg In J.Skelton 46 23 306 1 40 1 Total 46 23 306 1 40 1	Passing Att CmYds TD Lg In A.Rodgers 30 14 218 4 72t 1 Total 30 14 218 4 72t 1
Receiving No Vd Avg Lg TD LFitzgerald 6 74 12.3 31t 1 M.Floyd 5 80 16.0 37 0 R.Housler 5 55 51.0 22 0 A.Roberts 4 86 21.5 40 0 Stephens-Howling 2 8 4.0 14 0 A.Sherman 1 3 3.0 3 3 0 Total 23 306 13.3 40 1	Receiving No Yd Avg Lg TD
Intercept. No Yd Avg Lg TD W.Gay 1 6 6.0 6 0 Total 1 6 6.0 6 0	Intercept. No Yd Avg Lg TD E.Walden 1 2 2.0 2 0 Total 1 2 2.0 2 0
P.Returns No YdAvg FC Lg TD P.Peterson 4 19 4.8 1 11 0 (t'back) 1 0 0.0 0 0 0 Returns 4 19 4.8 1 11 0	P.Returns No YdAvg FC Lg TD R.Cobb 3 46 15.3 2 28 0 (downed) 1 0 0.0 0 0 0 (out of bounds) 2 0 0.0 0 0 Returns 3 46 15.3 2 28 0
K.Returns No Yd Avg Lg TD W.Powell 3 61 20.3 31 0 (t'back) 3 0 0.0 0 0 Returns 3 61 20.3 31 0	K.Returns No Yd Avg Lg TD R.Cobb 3 90 30.0 44 0 (t'back) 1 0 0.0 0 0 Returns 3 90 30.0 44 0

Cardina	
TOTAL FIRST DOWNS	
By Rushing	
By Passing	
By Penalty	.0 I
FOURTH-DOWN EFFICIENCY	
TOTAL NET YARDS	
Total Offensive Plays	
Average gain per offensive play 5	
NET YARDS RUSHING	
Total Rushing Plays.	
Average gain per rushing play	
NET YARDS PASSING	
Times thrown-yards lost att. to pass 2-:	
Gross yards passing	
PASS ATT-COMP-INT	
Average gain per pass play	6.0 6.7
KICKOFFS Number-In EZ-Touchbacks 4-3	3-1 6-4-3
PUNTS Number and Average	
FGs-PATs had blocked	
Net Punting Average	
TOTAL RETURN YARDS (not inc. kickoffs)	
No. and Yards Punt Returns	
No. and Yards Kickoff Returns	
No. and Yards Interception Returns	
PENALTIES Number and Yards8-	
FUMBLES Number and Lost	
TOUCHDOWNS	
Rushing	
Passing	
EXTRA POINTS Made-Attempts	
Kicking Made-Attempts	
FIELD GOALS Made-Attempts	
RED-ZONE EFFICIENCY	
GOAL-TO-GO EFFICIENCY1-1-100	
SAFETIES	
FINAL SCORE	
TIME OF POSSESSION	
-	

2012 REVIEW

Returns

GREEN BAY 24, DETROIT 20

Ford Field, Sunday, Nov. 18, 2012. Attendance: 63,716. Time: 3:15. Weather: (Indoors)

 ${\tt DETROIT-M.D.\ Jennings\ caught\ the\ deflected\ pass,\ and\ there\ was\ no\ doubt\ about\ this\ interception.}$

Then it was simply a matter of how far he could return it.

7

0

7 4 10

Jennings went 72 yards to the end zone in the third quarter, and the Green Bay Packers went on to beat the Detroit Lions 24-20 Sunday, moving a step closer to solidifying their playoff chances in the NFC.

It was Jennings who had both hands on the ball in the end zone at the end of a game at Seattle earlier this season, but replacement officials ruled simultaneous possession by him and receiver Golden Tate, giving the Seahawks the winning touchdown.

Green Bay (7-3) has won six of seven since then, including five in a row. The Lions took back the lead after Jennings' touchdown, but they couldn't hold on. Aaron Rodgers threw two touchdown passes on the day, including a 22-yarder to Randall Cobb with 1:55 left that gave the Packers a 21-20 lead.

Mason Crosby added a 39-yard field goal with 19 seconds to go after missing two kicks earlier in the game.

Rodgers was 19 of 27 for 236 yards with two TDs, the first of which was a 20-yard connection with wide-open Jermichael Finley early in the second quarter to give Green Bay its first lead at 7-3. He also threw an interception.

M Croshy



Green Bay

		Offense			Defense		
WR	89	J.Jones	LDE	79	R.Pickett	WR	16
LT	74	M.Newhouse	NT	90	B.Raji	LT	76
LG	62	E.Dietrich-Smith	LOLB	93	E.Walden	LG	67
C	63	J.Saturday	BLB	50	A.Hawk	С	51
RG	71	J.Sitton	MLB	59	B.Jones	RG	66
RT	70	T.Lang	ROLB	54	D.Moses	RT	77
TE	88	J.Finley	LCB	38	T.Williams	TE	87
WR	87	J.Nelson	RCB	29	C.Hayward	TE	85
QB	12	A.Rodgers	SS	42	M.Burnett	WR	81
WR	80	D.Driver	FS	43	M.Jennings	QB	9
WR	18	R.Cobb	CB	31	D.House	RB	25

OT Total

n 24

Green Bay Packers

FIELD GOALS (made () & missed) (30) (27) 50WL 38WL (39) J.Hanson

Offense

T.Young

J.Backus

R.Sims

D.Raiola

S.Peterman

G.Cherilus

B.Pettigrew

T.Scheffler

C.Johnson

M.Stafford

M.Leshoure

Detroit.			. 3	7	7	3	0	20		•	,,,,,
<u>Team</u>	Qtr	Time	Play	Descripti	on (Ext	ra Point) (Drive I	nfo)		GB	Det
Lions	1	4:24	J.Hans	on 30 yd.	Field Goa	al (8-57, 3:0	8)			0	3
Packers	2	13:56	J.Finle	y 20 yd. pa	ass from	A.Rodgers	(M.Cros	by kick) (11-81, 5:28)	7	3
Lions	2	8:06	M.Les	houre 1 yd	. run (J.H	Hanson kick	(10-74	, 5:50)		7	10
Packers	3	8:31	M.Jen	nings 72 y	d. interce	eption return	(M.Cro	sby kick)		14	10
Lions	3	3:01	C.Johr	nson 25 yd	. pass fro	om M.Staffo	rd (J.Ha	ınson kick	(10-83, 5:30)	14	17
Lions	4	4:25	J.Hans	on 27 yd.	Field Goa	al (9-63, 4:1	2)			14	20
Packers	4	1:55	R.Cob	b 22 yd. pa	ass from	A.Rodgers	(M.Cros	by kick) (6-82, 2:30)	21	20
Packers	4	0:19	M.Cro	sby 39 yd.	Field Go	al (41, 1:0	0)			24	20

Solo Tackles-Assists-Sacks: A.Hawk 8-2-0, M.Burnett 8-1-1, E.Walden 8-1-2, B.Jones 3-3-0, C.Hayward 4-1-0, J.McMillian 3-0-0, D.Moses 1-2-1, R.Pickett 1-2-0, D.House 2-0-1, M.Jennings 2-0-0, B.Raji 1-0-0, S.Richardson 1-0-0, T.Williams 1-0-0, M.Neal 0-1-0, C.Wilson 0-1-0.

Detroit Lions

DT 98

DT

RE 93

LCB 23

RCR 21 J.Lacey

SS

FS

S

Defense

C.Avril

31 D.Florence

39 R.Silva

32 D.Carey Referee: Ron Winter (14)

90 N.Suh

MLB 55 S.Tulloch

OLB 54 D.Levy C.Houston

N.Fairley

K.Vanden Bosch

Packers 4	0.19	IVI. U	USDy	ag yu	i. Fielu Goal (4	1,	1.00)			
Green I	Bav I	Pack	ers	ı	l De	etro	it L	ions		
	tt Yd			то І	Rushing	Att	Yd	Avg	La	TD
	5 74		11	0	M.Leshoure		84			1
R.Cobb	2 19	9.5	15	0	M.Stafford		12		6	0
	1 3	3.0	3	0	M.Thomas	1	6	6.0	6	0
		-1.0	-1	0	K.Smith	1	4	4.0	4	0
				-	J.Bell	1	4	4.0	4	0
Total 2	9 95	3.3	15	0	Total	24	110	4.6	15	1
Passing Att	CmY	ds TD	Lg	In	Passing A	Att C	mΥ	ds TD) Lg	In
A.Rodgers 27	19 2	36 2	40	1	M.Stafford	39	17 2	66 1	1 53	2
Total 27	19 2	36 2	40	1	Total	39	17 2	66 1	53	2
Receiving N	o Yd	Avg	Lg 1	ΓD	Receiving					ΓD
R.Cobb	9 74			1	C.Johnson	-		28.6		1
J.Finley	3 66		40	1	B.Pettigrew		22			0
J.Nelson	3 45		19	0	R.Broyles			17.5		0
J.Jones	2 33	16.5	20	0	T.Scheffler			11.0		0
D.Driver	1 12	12.0	12	0	T.Young			24.0		0
J.Starks	1 6	6.0	6	0	W.Heller			17.0		0
					J.Bell	1	5	5.0	5	0
					M.Leshoure	1	-2	-2.0	-2	0
Total 1	9 236	12.4	40	2	Total	17	266	15.6	53	1
Intercept. N					Intercept.	No	Υd	Avg	Lg 1	ΓD
M.Jennings		72.0	72t	1	J.Lacey	1	10	10.0	10	0
C.Hayward		20.0		0						
Total	2 92	46.0	72t	1	Total	1	10	10.0	10	0
P.Returns No					P.Returns N	۱ ol				TD
R.Cobb 0			0	0	S.Logan	1	0	0.0	1 0	0
(out of bounds) 1	0			0	(downed)	2		0.0		0
Returns 0	0	0.0 2	2 0	0	Returns	1	0	0.0 1	1 0	0
K.Returns N					K.Returns					
		17.8		0	S.Logan			22.5		0
(t'back)	1 0	0.0	0	0	M.Thomas			12.0		0
					T.Scheffler		7		7	0
					(t'back)	1	0	0.0	0	0

4 71 17.8 20 0 Returns

TOTAL FIRST DOWNS 16 19 By Rushing 5 6 By Passing 10 9 By Passing 10 9 By Penalty 1 6 THIRD-DOWN EFFICIENCY 0-1-0% 0-1-0% TOTAL NET YARDS 314 362 TOTAL NET YARDS 314 362 TOTAL NET YARDS 53 53 NET YARDS RUSHING 95 510 TOTAL RUSHING Plays 29 24 Average gain per frushing play 3.3 4.6 Tackles for a loss-number and yards 4-6 1-2 NET YARDS PASSING 219 252 Times thrown-yards lost att. to pass 3-17 5-14 Gross yards passing 236 266 PASS ATT-COMP-INT 27-19-1 39-17-2 Average gain per pass play 7.3 5-4-1 PUNTS Number and Average 4-40 3-33 TGS-PATS had blocked 0-0 0-0 No. and Yards Punt Returns 0-0		Packers	Lions
By Passing 9	TOTAL FIRST DOWNS	16	19
By Penalty	By Rushing	5	6
THIRD-DOWN EFFICIENCY 6-13-46% 6-15-40% FOURTH-DOWN EFFICIENCY 0-1-0% 0-1-0% TOTAL NET YARDS. 314 362 TOTAL NET YARDS. 314 362 TOTAL Offensive Plays 59 68 Average gain per offensive play. 5.3 5.3 NET YARDS RUSHING 95 110 Total Rushing Plays. 29 24 Average gain per rushing play 3.3 4.6 Tackles for a loss-number and yards 4-6 1-2 NET YARDS PASSING 219 252 Times throm-yards lost att. to pass. 3-17 5-14 Gross yards passing 236 266 PASS ATT-COMP-INT 27-19-1 39-17-2 Average gain per pass play 7.3 5.7 KICKOFFS Number-In EZ-Touchbacks 5-2-1 5-4-1 PUINTS Number and Average 4-40 39.3 FGS-PATs had blocked 0-0 0-0 No. and Yards Punt Returns 0-0 10 No. and Yards Kickoff Returns 4-	By Passing	10	9
FOURTH-DOWN EFFICIENCY .0-1-0% 0-1-0% TOTAL NET YARDS .314 362 TOTAL Offensive Plays .59 68 Average gain per offensive play .5.3 5.3 NET YARDS RUSHING .95 110 Total Rushing Plays .29 .24 Average gain per rushing play .3.3 4.6 Tackles for a loss-number and yards .4-6 1-2 NET YARDS PASSING .219 252 Times thrown-yards lost att. to pass .3-17 5-14 Gross yards passing .236 28-17 PASS ATT-COMP-INT .27-19-1 39-17-2 Average gain per pass play .7.3 5.7 KICKOFFS Number-In EZ-Touchbacks 5-2-1 5-4-1 PUNTS Number and Average 4-40 39.3 TOTAL RETURN YARDS (not inc. kickoffs) .92 10 No. and Yards Punt Returns .0-0 1-0 No. and Yards Rickoff Returns .2-92 1-10 No. and Yards Interception Returns .2-92 1-10			4
TOTAL NET YARDS. 314 362 Total Offensive Plays 59 68 Average gain per offensive play. 53 53 NET YARDS RUSHING 95 110 Total Rushing Plays. 29 24 Average gain per rushing play 3.3 4.6 Tackles for a loss-number and yards .4-6 1-2 NET YARDS PASSING 219 252 Times thrown-yards lost att. to pass .3-17 5-14 Gross yards passing 236 266 PASS ATT-COMP-INT 27-19-1 39-17-2 Average gain per pass play .73 5.7 KICKOFFS Number-In EZ-Touchbacks 5-2-1 5-4-1 PUNTS Number and Average 4-40 3-39.3 TOTAL RETURN YARDS (not inc. kickoffs) 92 10 No. and Yards Punt Returns 0-0 1-0 No. and Yards Rickoff Returns 2-9 1-10 PENALTIES Number and Yards 9-80 7-50 PEIMBLES Number and Lost 2-0 3-2 TOUCHDOWNS	THIRD-DOWN EFFICIENCY	.6-13-46%	6-15-40%
Total Offensive Plays	FOURTH-DOWN EFFICIENCY	0-1-0%	0-1-0%
Average gain per offensive play. 5.3 NET YARDS RUSHING 95 Total Rushing Plays. 29 Average gain per rushing play 3.3 Ac6 Tackles for a loss-number and yards 4-6 Tackles for a loss-number and yards 4-6 NET YARDS PASSING 219 Zimes thrown-yards lost att. to pass 3-17 Forss yards passing 236 PASS ATT-COMP-INT 27-19-1 Average gain per pass play 7.3 KICKOFFS Number-In EZ-Touchbacks 5-2-1 PUNTS Number and Average 4-44.0 SES-PATS had blocked 0-0 Not Punting Average 4-44.0 Not and Yards Rush Sickle freums 4-71 No. and Yards Punt Returns 0-0 No. and Yards Rush Sickle freums 4-71 No. and Yards Rush Sickle freums 4-71 No. and Yards Interception Returns 2-92 FUMBLES Number and Lost 2-0 FUMBLES Number and Lost 2-0 FUMBLES Number and Lost 2-0 FUMBLES Number and Lost 2-0 FUMBLES Number and Lost 2-0 FUMBLES Number and Lost 2-0 FUNGLED Sickles 3-2 Rushing 2 Interceptions 2-2 Kicking Made-Attempts 3-3 Kicking Made-Attempts 3-3 KICKOFF O-0-0-0 SAFETIES 0-0 FUNAL SCORE 22 FUNAL			
NET YARDS RUSHING 95 110 Total Rushing Plays 29 24 Average gain per rushing play 3.3 4.6 NET YARDS PASSING 219 252 Times thrown-yards lost att. to pass 3-17 5-14 Gross yards passing 236 266 PASS ATT-COMP-INT 27-19-1 39-17-2 Average gain per pass play 7.3 5.7 KICKOFFS Number-In EZ-Touchbacks 5-2-1 5-4-1 PUNTS Number and Average 4-44.0 39-3 FGs-PATs had blocked 0-0 0-0 Net Punting Average 4-40 39-3 TOTAL RETURN YARDS (not inc. kickoffs) 92 10 No. and Yards Eikoff Returns 0-0 1-0 No. and Yards Kickoff Returns 4-71 4-64 No. and Yards Interception Returns 2-92 1-10 PENALTIES Number and Lost 2-0 3-2 TOUCHDOWNS 3 2 Rushing 0 1 Passing 2 1	Total Offensive Plays	59	
Total Rushing Plays. 29 24 Average gain per rushing play. 3.3 4.6 Tackles for a loss-number and yards 4-6 1-2 NET YARDS PASSING 219 252 Times thrown-yards lost att. to pass 3-17 5-14 Gross yards passing 236 266 PASS ATT-COMP-INT 27-19-1 39-17-2 Average gain per pass play 7.3 5.7 KICKOFFS Number-In EZ-Touchbacks 5-2-1 5-4-1 PUINTS Number and Average 4-44.0 3-39.3 FGS-PATS had blocked 0-0 0-0 Net Punting Average 4-44.0 39.3 TOTAL RETURN YARDS (not inc. kickoffs) 92 10 No. and Yards Punt Returns 0-0 1-0 No. and Yards Kickoff Returns 4-71 4-64 No. and Yards Kickoff Returns 2-92 1-10 PENALTIES Number and Lost 2-0 3-2 FUMBLES Number and Lost 2-0 3-2 TOUCHDOWNS 3 2 Rushing 0 1 Passing 1 2 1 Interceptions 1 0 EXTRA POINTS Made-Attempts 3-3 2-2 Kicking Made-Attempts 3-3 2-2 Kicking Made-Attempts 1-3 Kickoff EFFICIENCY 0-0-0% 2-4-500 GOAL-TO-GO EFFICIENCY 0-0-0% 2-4-500 GAFETIES 0 0 INAL ECORE 224	Average gain per offensive play	5.3	
Average gain per rushing play			
Tackles for a loss-number and yards .4-6 1-2 NET YARDS PASSING .219 252 Times thrown-yards lost att. to pass .3-17 5-14 Gross yards passing .236 266 PASS ATT-COMP-INT .27-19-1 39-17-2 Average gain per pass play .7-3 5.7 KICKOFFS Number-In EZ-Touchbacks 5-2-1 5-4-1 PUINTS Number and Average .4-44 0 PUINTS Number and Average .4-44 39.3 FGS-PATs had blocked .0-0 0 No. and Yards Mount Returns .9-2 10 No. and Yards Kickoff Returns .4-71 4-64 No. and Yards Interception Returns 2-92 1-10 PENALTIES Number and Lost 2-90 3-2 TOUCHDOWNS .3 2 Rushing .0 1 Passing .2 1 Interceptions .1 2 EXTRA POINTS Made-Attempts .3-3 2-2 Kicking Made-Attempts .1-3 2-2 <			
NET YARDS PASSING			4.6
Times thrown-yards lost att. to pass. 3-17 Gross yards passing 236 PASS ATT-COMP-INT 27-19-1 Average gain per pass play 7.3 KICKOFFS Number-In EZ-Touchbacks 5-2-1 PUNTS Number and Average 4-44.0 PASS ATT-PATS humber and Average 4-44.0 PS ATS had blocked 0-0 Not Punting Average 44.0 TOTAL RETURN YARDS (not inc. kickoffs) 92 No. and Yards Fickoff Returns 0-0 No. and Yards Kickoff Returns 4-71 No. and Yards Kickoff Returns 2-92 PENALTIES Number and Yards 3-3 FUNBLES Number and Yards 2-0 TOUCHDOWNS 3 Rushing 0 Interceptions 1 PASSING 2-2 Kicking Made-Attempts 3-3 Kicking Made-Attempts 3-3 KICKJOFF SWARDS 3-2 Kicking Made-Attempts 3-3 KICKJOFF 3-2 KICKJOFF 3-3 KICKJOFF 3-3 KICKJOFF 3-3 KICKJOFF 3-3 KICKJOFF 3-3 KICKJOFF 3-3 KICKJOFF 3-3 KICKJOFF 3-3 KICKJOFF 3-3 KICKJOFF 3-3 KICKJOFF 3-3 KICKJOFF 3-3 KICKJOFF 3-3 KICKJOFF 3-3 KICKJOFF 3-3 KICKJOFF 3-3 KICKJOFF 3-4 KICKJOFF			
Gross yards passing	NET YARDS PASSING	219	
PASS ATT-COMP-INT 27-19-1 39-17-2 Average gain per pass play .7.3 5.7 KICKOFFS Number-In EZ-Touchbacks 5-2-1 5-4-1 PUNTS Number and Average .4-40 3-93.3 GS-PATS had blocked .0-0 0-0 Net Punting Average .44.0 39.3 TOTAL RETURN YARDS (not inc. kickoffs) .92 10 No. and Yards Punt Returns .0-0 1-0 No. and Yards Kickoff Returns .4-71 4-64 No. and Yards Interception Returns .9-20 1-10 PENALTIES Number and Yards .9-80 7-50 FUMBLES Number and Lost .2-0 3-2 TOUCHDOWNS .3 2 Rushing .0 1 Passing .2 1 Interceptions .1 0 EXTRA POINTS Made-Attempts .3-3 2-2 Kicking Made-Attempts .1-3 2-2 RED-2ONE EFFICIENCY .0-0-0% 2-4-50 GOAL-TO-GO EFFICIENCY .0-0-0% 1-3-3% SAFETIES .0 0 INAL			5-14
Average gain per pass play 7.3 5.7			
KICKOFFS Number-In EZ-Touchbacks 5-2-1 5-4-1 PUNITS Number and Average 4-44.0 3-39.3 FGS-PATS had blocked 0-0 0-0 Net Punting Average 44.0 39.3 TOTAL RETURN YARDS (not inc. kickoffs) 92 10 No. and Yards Punt Returns 0-0 1-0 No. and Yards Kickoff Returns 2-92 1-10 No. and Yards Interception Returns 2-92 1-10 PENALTIES Number and Yards 9-80 7-50 FUMBLES Number and Lost 2-0 3-2 TOUCHDOWNS 3 2 Rushing 0 1 Passing 1 0 PASSING 1 0 SYTRA POINTS Made-Attempts 3-3 2-2 Kicking Made-Attempts 3-3 2-2 FIELD GOALS Made-Attempts 1-3 2-2 RED-ZONE EFFICIENCY 0-0-0% 2-55% GOAL-TO-GO EFFICIENCY 0-0-0% 1-3-3% SAFETIES 0 0 INAL SCORE 24 20			
PUNTS Number and Average 4-44.0 3-39.3 FGs-PATS had blocked 0-0 0-0 Net Punting Average 44.0 39.3 TOTAL RETURN YARDS (not inc. kickoffs) 92 10 No. and Yards Punt Returns 0-0 1-0 No. and Yards Kickoff Returns 4-71 4-64 No. and Yards Interception Returns 2-92 1-10 PENALTIES Number and Yards 9-80 7-50 FUMBLES Number and Lost 2-0 3-2 TOUCHDOWNS 3 2 Rushing 0 1 Passing 2 1 Interceptions 1 0 EXTRA POINTS Made-Attempts 3-3 2-2 Kicking Made-Attempts 1-3 2-2 RED-ZONE EFFICIENCY 0-0-0% 2-450% GOAL-TO-GO EFFICIENCY 0-0-0% 1-3-3% SAFETIES 0 0 INAL SCORE 24 20	Average gain per pass play	7.3	0
FGs-PATs had blocked 0-0 0-0 Net Punting Average 44.0 39.3 TOTAL RETURN YARDS (not inc. kickoffs) 92 10 No. and Yards Punt Returns 0-0 1-0 No. and Yards Kickoff Returns 2-92 1-10 No. and Yards Interception Returns 2-92 1-10 PENALTIES Number and Yards 9-80 7-50 FUMBLES Number and Lost 2-0 3-2 TOUCHDOWNS 3 2 Rushing 0 1 Passing 1 0 EXTRA POINTS Made-Attempts 3-3 2-2 Kicking Made-Attempts 3-3 2-2 Kicking Made-Attempts 1-3 2-5 RED-ZONE EFFICIENCY 0-0-0% 2-4-50 GOAL-TO-GO EFFICIENCY 0-0-0% 1-3-3% SAFETIES 0 0 INAL SCORE 24 20			
Net Punting Average 44.0 39.3 TOTAL RETURN YARDS (not inc. kickoffs) .92 10 No. and Yards Punt Returns .0-0 1-0 No. and Yards Kickoff Returns .2-92 1-10 No. and Yards Interception Returns .2-92 1-10 PENALTIES Number and Yards .9-80 7-50 FUMBLES Number and Lost .2-0 3-2 RUSHDIES Number and Lost .2-0 3-2 RUSHING .0 1 Passing .0 1 Passing .2 1 Interceptions .1 0 Kicking Made-Attempts .3-3 2-2 Kicking Made-Attempts .3-3 2-2 FIELD GOALS Made-Attempts .1-3 2-2 RED-ZONE EFFICIENCY .0-0-0% 2-4-50% GOAL-TO-GO EFFICIENCY .0-0-0% 1-3-3% SAFETIES .0 0 FUNDAL SCORE .24 20			
TOTAL RETURN YARDS (not inc. kickoffs) 92 10 No. and Yards Punt Returns 0-0 1-0 No. and Yards kickoff Returns 4-71 4-64 No. and Yards Interception Returns 2-92 1-10 PENALTIES Number and Yards 9-80 7-50 FUMBLES Number and Lost 2-0 3-2 TOUCHDOWNS 3 2 Rushing 0 1 Passing 2 1 Interceptions 1 0 EXTRA POINTS Made-Attempts 3-3 2-2 Kicking Made-Attempts 3-3 2-2 FIELD GOALS Made-Attempts 1-3 2-2 RED-2ONE EFFIGIENCY 0-0-0% 2-450% GOAL-TO-GO EFFICIENCY 0-0-0% 1-3-3% SAFETIES 0 0 FINAL SCORE 24 20	FGs-PATs had blocked	0-0	
No. and Yards Punt Returns 0-0 1-0 No. and Yards Kickoff Returns 4-71 4-64 No. and Yards Kickoff Returns 2-92 1-10 PENALTIES Number and Yards 9-80 7-50 FUMBLES Number and Lost 2-0 3-2 TOUCHDOWNS 3 2 Rushing 0 1 Passing 2 1 Interceptions 1-1 0 EXTRA POINTS Made-Attempts 3-3 2-2 Kicking Made-Attempts 3-3 2-2 FIELD GOALS Made-Attempts 1-3 RED-ZONE EFFICIENCY 0-0-0% 2-4-50% GOAL-TO-GO EFFICIENCY 0-0-0% 1-3-3% SAFETIES 0 0 FINAL SCORE 24 20			
No. and Yards Kickoff Returns 4-71 4-64 No. and Yards Interception Returns 2-92 1-10 PENALTIES Number and Yards 9-80 7-50 FUMBLES Number and Lost 2-0 3-2 TOUCHDOWNS 3 2 Rushing 0 1 Passing 2 1 Interceptions 1 0 EXTRA POINTS Made-Attempts 3-3 2-2 Kicking Made-Attempts 3-3 2-2 FIELD GOALS Made-Attempts 1-3 2-2 RED-ZONE EFFICIENCY 0-0-0% 2-450% GOAL-TO-GO EFFICIENCY 0-0-0% 1-3-3% SAFETIES 0 0 INAL SCORE 24 20			
No. and Yards Interception Returns 2-92 1-10			
PENALTIES Number and Yards 9-80 7-50 FUMBLES Number and Lost 2-0 3-2 TUUCHDOWNS 3 2 Rushing 0 1 Passing 2 1 Interceptions 1 0 EXTRA POINTS Made-Attempts 3-3 2-2 Kicking Made-Attempts 3-3 2-2 FIELD GOALS Made-Attempts 1-3 2-2 RED-ZONE EFFICIENCY 0-0-0% 2-4-50 GOAL-TO-GO EFFICIENCY 0-0-0% 1-3-3% SAFETIES 0 0 INAL SCORE 24 20			
FUMBLES Number and Lost 2-0 3-2 TOUCHDOWNS 3 2 Rushing 0 1 Passing 2 1 Interceptions 1 0 EXTRA POINTS Made-Attempts 3-3 2-2 Kicking Made-Attempts 3-3 2-2 FIELD GOALS Made-Attempts 1-3 2-2 RED-ZONE EFFICIENCY 0-0-0% 2-4-50% GOAL-TO-GO EFFICIENCY 0-0-0% 1-3-3% SAFETIES 0 0 FINAL SCORE 24 20			
TOUCHOOWNS 3 2 Rushing 0 1 Passing 2 1 Interceptions 1 0 EXTRA POINTS Made-Attempts 3-3 2-2 Kicking Made-Attempts 3-3 2-2 FIELD GOALS Made-Attempts 1-3 2-2 FIELD GOALS Made-Attempts 0-0-0% 2-4-50% GOAL-TO-GO EFFICIENCY 0-0-0% 1-3-3% SAFETIES 0 0 FINAL SCORE 24 20			
Rushing. .0 1 Passing .2 1 Interceptions .1 0 EXTRA POINTS Made-Attempts .3-3 2-2 Kicking Made-Attempts .1-3 2-2 FIELD GOALS Made-Attempts .1-3 2-2 RED-ZONE EFFICIENCY .0-0-0% 2-4-50% GOAL-TO-GO EFFICIENCY .0-0-0% 1-3-3% SAFETIES .0 0 FINAL SCORE .24 20			
Passing .2 1 Interceptions .1 0 EXTRA POINTS Made-Attempts .3-3 2-2 Kicking Made-Attempts .3-3 2-2 KICH D GOALS Made-Attempts .1-3 2-2 RED-ZONE EFFICIENCY .0-0-0% 2-4-50% GOAL-TO-GO EFFICIENCY .0-0-0% 1-3-3% SAFETIES .0 0 FINAL SCORE .24 20			
Interceptions			
EXTRA POİNTS Made-Attempts 3-3 2-2 Kickinig Made-Attempts 3-3 2-2 FIELD GOALS Made-Attempts 1-3 2-2 RED-ZONE EFFICIENCY 0-0-0% 2-4-50% GOAL-TO-GO EFFICIENCY 0-0-0% 1-3-3% SAFETIES 0 0 FINAL SCORE 24 20			
Kicking Made-Attempts 3-3 2-2 FIELD GOALS Made-Attempts 1-3 2-2 RED-ZONE EFFICIENCY 0-0-0% 2-4-50% GOAL-TO-GO EFFICIENCY 0-0-0% 1-3-3% SAFETIES 0 0 FINAL SCORE 24 20			
FIELD GOALS Made-Attempts 1-3 2-2 RED-ZONE EFFICIENCY 0-0-0% 2-4-50% GOAL-TO-GO EFFICIENCY 0-0-0% 1-3-3-3% SAFETIES 0 0 FINAL SCORE 24 20			
RED-ZONE EFFICIENCY	Kicking Made-Attempts	3-3	
GOAL-TO-GO EFFICIENCY .0-0-0% 1-3-3% SAFETIES .0 0 FINAL SCORE .24 20	FIELD GOALS Made-Attempts	1-3	
SAFETIES .0 0 FINAL SCORE .24 20			
FINAL SCORE			
TIME OF PUSSESSION			
	TIME OF POSSESSION	30:18	29:42

0

4 64 16.0 25

N.Y. GIANTS 38, GREEN BAY 10

MetLife Stadium, Sunday, Nov. 25, 2012. Attendance: 80,365. Time: 3:00. Weather: 34° F, Humidity: 60 percent, Wind: WSW 17 mph

EAST RUTHERFORD, N.J. — The Packers' five-game winning streak came to an end as Eli Manning threw three touchdowns and the New York Giants routed Green Bay 38-10 in a nationally televised game Sunday night.

Coming on the heels of last season's loss in the playoffs, it was the Packers' second straight lopsided loss to New York (7-4) and this one seemed worse than the 37-20 setback. It also left them a game behind Chicago (8-3) in the NFC North.

The Giants dominated in all phases on a night that Manning set a franchise record with his 200th career touchdown pass.

The 38 points were the most given up by Green Bay this season and it came in a game in which Aaron Rodgers was sacked five times and hit at least as many times.

The Packers were missing such key starters as linebacker Clay Matthews, defensive back Charles Woodson and receiver Greg Jennings, and it showed.

New York struck early with a brilliantly conceived screen pass to Ahmad Bradshaw off a fake reverse to Victor Cruz. Bradshaw sped down the field before being caught at the Green Bay 2, a 59-yard pickup that led to Andre Brown's scoring run.

Green Bay didn't flinch, with Jordy Nelson getting behind Corey Webster in single coverage down the right sideline for a 61-yard TD reception from Rodgers. The scoring flurry went back in the Giants' favor - and pretty much stayed there - when Manning hit Rueben Randle in the back of the end zone for a 16-yard TD. It was the first score for the rookie and Manning's first touchdown throw in four games, and he set it up with, of all things, a scramble in which he laid his shoulder into Packers cornerback Tramon Williams for a 13-yard gain.

M.Crosby

		Green	Bay P	ack	ers	New York Giants					
		Offense			Defense	Offense Defe				Defense	
WR	89	J.Jones	LDE	79	R.Pickett	WR	80	V.Cruz	LE	91	J.Tuck
LT	74	M.Newhouse	NT	90	B.Raji	LT	65	W.Beatty	LDT	97	L.Joseph
LG	62	E.Dietrich-Smith	RDE	98	C.Wilson	LG	77	K.Boothe	RDT	99	C.Canty
С	63	J.Saturday	LOLB	93	E.Walden	С	64	D.Baas	RE	90	J.Pierre-Paul
RG	71	J.Sitton	BLB	50	A.Hawk	RG	76	C.Snee	MLB	93	C.Blackburn
RT	70	T.Lang	MLB	59	B.Jones	RT	66	D.Diehl	WLB	59	M.Boley
TE	88	J.Finley	ROLB	54	D.Moses	TE	85	M.Bennett	LCB	23	C.Webster
WR	87	J.Nelson	LCB	38	T.Williams	TE	86	B.Pascoe	RCB	20	P.Amukamara
QB	12	A.Rodgers	RCB	31	D.House	QB	10	E.Manning	SS	27	S.Brown
FB	30	J.Kuhn	SS	42	M.Burnett	FB	45	H.Hynoski	FS	26	A.Rolle
RB	44	J.Starks	FS	43	M.Jennings	RB	44	A.Bradshaw	DB	21	K.Phillips
									ry McAulay (77)		

ОТ Total

> 0 10

n 38



(43)

Team	Qtr	Time	Play Description (Extra Point) (Drive Info)	GB I	NYG
Giants	1	12:38	A.Brown 2 yd. run (L.Tynes kick) (6-74, 2:22)	0	7
Packers	1	10:44	J.Nelson 61 yd. pass from A.Rodgers (M.Crosby kick) (4-77, 1:54)	7	7
Giants	1	2:38	R.Randle 16 yd. pass from E.Manning (L.Tynes kick) (8-55, 4:37)	7	14
Giants	1	0:23	L.Tynes 43 yd. Field Goal (4-8, 2:03)	7	17
Giants	2	9:37	V.Cruz 9 yd. pass from E.Manning (L.Tynes kick) (8-61, 3:58)	7	24

<u>4</u> 0

n

3

Green Bav . .

N.Y. Giants 17

Solo Tackles-Assists-Sacks: D.Moses 6-5-1, A.Hawk 9-1-0, M.Burnett 6-4-0, B.Jones 6-2-0, M.Jennings 4-1-0, B.Raji 3-1-0, F.Zombo 2-2-0, R.Pickett 1-3-0, D.House 3-0-0, M.Daniels 1-1-0, T.Williams 1-1-0, C.Wilson 0-2-0, J.McMillian 1-0-0, E.Walden 1-0-0, J.Worthy 0-1-0.

FIELD GOALS (made () & missed)

L.Tynes

55WL (28)

Packers Giants Giants	2 9:37 2 3:37 2 0:44 3 3:36	M.Crosby A.Bradsh	/ 28 y aw 13	ass from E.Manning (L. Lynes kick) (8-61, 3:59).
Gree Rushing	en Bay P Att Yd	Avg Lg	TD 0	New York Giants Rushing Att Yd Avg Lg TD ABrown 13 64 4.9 16 1 By Rushing
A.Green A.Rodgers J.Kuhn	10 30 3 22 4 17	3.0 8 7.3 11 4.3 7	0 0	A.Bradshaw 10 58 5.8 13t 1 D.Wilson 6 13 2.2 4 0 E.Manning 2 12 6.0 13 0 By Passing THIRD-DOWN EFF FOURTH-DOWN EFF
R.Cobb Total	1 12 26 116	4.5 12	0	Total 31 147 4.7 16 2 Total Offensive Average gain pu
	25 14 2 2 1 2 27 15 23	19 1 61t 11 0 11	1 0	E.Manning 30 16 249 3 59 0 Total Rushing F Average gain pr Tackles for a lo
	g No Yd . 4 39 3 51 3 49 3 20	Avg Lg 9.8 15 17.0 26 16.3 32		Receiving No Yd Avg Lg TD Times thrown-y Gross yards pa
Total	15 230 . No Yd	15.3 61t		D.Wilson
Total	0 0		0	C.Webster 1 0 0.0 0 0 PENALTIES Number Total 1 0 0.0 0 0 FUMBLES Number
P.Returns R.Cobb	2 20 10	/g FC Lg 0.0 1 15		P.Returns No Yd Avg FC Lg TD R.Randle
Returns	2 20 10	0.0 1 15	0	Returns 1 0 0.0 1 0 0 FIELD GOALS Mad
K.Return R.Cobb D.Williams		Avg Lg 26.0 30 12.0 12	TD 0 0	K.Returns No Yd Avg Lg TD D.Wilson 3 72 24.0 28 0 RED-ZONE EFFICIE GOAL-TO-GO EFFICI SAFETIES
Returns		24.0 30	0	Returns 3 72 24.0 28 0 TIME OF POSSESS

	Packers Packers	<u>Giants</u>
TOTAL FIRST DOWNS	16	23
By Rushing	6	7
By Passing	9	13
By Penalty		3
THIRD-DOWN EFFICIENCY	. 5-12-42%	6-12-50%
FOURTH-DOWN EFFICIENCY	0-1-0%	1-2-50%
TOTAL NET YARDS		390
Total Offensive Plays		62
Average gain per offensive play		6.3
NET YARDS RUSHING		147
Total Rushing Plays		31
Average gain per rushing play		47
Tackles for a loss-number and yards		2-2
NET YARDS PASSING		243
Times thrown-yards lost att. to pass	5-20	1-6
Gross yards passing		249
PASS ATT-COMP-INT		30-16-0
Average gain per pass play		7.8
KICKOFFS Number-In EZ-Touchbacks	3-2-0	7-5-0
PUNTS Number and Average		3-45.0
FGs-PATs had blocked		0-0
Net Punting Average		38.3
TOTAL RETURN YARDS (not inc. kickoffs) .	20	0.0
No. and Yards Punt Returns	2-20	2-0
No. and Yards Kickoff Returns		3-72
No. and Yards Interception Returns		1-0
PENALTIES Number and Yards	8-49	4-24
FUMBLES Number and Lost		1-0
TOUCHDOWNS		5
Rushing		2
Passing		3
EXTRA POINTS Made-Attempts		5-5
Kicking Made-Attempts		5-5
FIELD GOALS Made-Attempts	1-2	1-1
RED-ZONE EFFICIENCY		5-6-83%
GOAL-TO-GO EFFICIENCY		2-3-67%
SAFETIES		2-3-07 /0
FINAL SCORE		38
TIME OF POSSESSION		31:13
THE OF TOOOLOGION	20.41	01.10

/ETERANS

Returns

M.Sherels

(t'back)

Returns

GREEN BAY 23, MINNESOTA 14

Groon Bay Backers

Lambeau Field, Sunday, Dec. 2, 2012. Attendance: 70,567. Time: 2:58. Weather: 45° F, Humidity: 79 percent, Wind: NW 8 mph.

GREEN BAY, Wis. - If any more Green Bay receivers go down, the Packers could always use Morgan Burnett.

With the Minnesota Vikings rolling behind Adrian Peterson, the Green Bay Packers safety picked off Christian Ponder twice in the red zone in the second half. Mason Crosby converted the miscues into a pair of field goals, James Starks gave Green Bay its first touchdown on the ground in almost two months and the Packers overcame Peterson's monster day for a 23-14 win.

The victory was Green Bay's 10th straight over an NFC North opponent and gave the Packers (8-4) a share of the division lead after Chicago lost to Seattle in overtime.

Peterson finished with 210 yards rushing, the most he's had since blowing out his ACL and MCL last December. That included a career-long 82-yard touchdown that gave Minnesota a 14-10 lead at halftime.

The Packers didn't panic despite injuries to Jordy Nelson (hamstring) and T.J. Lang (ankle) leaving the offense scrambling and Peterson almost single-handedly wiping out Green Bay's early 10-0 lead. He put the Vikings in great position to pad that lead, ripping off a 48-yarder on the first play of the second half that gave Minnesota the ball at the Green Bay 12.

But two plays later, Ponder got flushed out of the pocket. Rather than take the sack or run out of bounds, he heaved the ball into the end zone - and right into Burnett's hands.

The Packers ground out an 11-minute drive in the fourth quarter before Crosby sealed the win with his third field goal of the day, a 31-yarder. Rodgers made three big third-down conversions to keep the drive alive, running for one and finding Greg Jennings (8 yards) and Randall Cobb (33 yards) on the others.

Minnosota Vikings

	WR LT LG C RG RT TE WR QB HB	8 8 8
--	---	-------

		winnes	sota v	IKIN	gs	Green bay Packers						
		Offense			Defense			Offense			Defense	
/R	81	J.Simpson	LE	96	B.Robison	WR	89	J.Jones	LDE	79	R.Pickett	
Γ	75	M.Kalil	NT	98	L.Guion	LT	74	M.Newhouse	NT	90	B.Raji	
3	74	C.Johnson	UT	93	K.Williams	LG	62	E.Dietrich-Smith	RDE	99	J.Worthy	
	65	J.Sullivan	RE	69	J.Allen	С	63	J.Saturday	LOLB	93	E.Walden	
G	63	B.Fusco	SLB	52	C.Greenway	RG	71	J.Sitton	BLB	50	A.Hawk	
Τ	71	P.Loadholt	MLB	54	J.Brinkley	RT	70	T.Lang	MLB	59	B.Jones	
Ε	82	K.Rudolph	LCB	26	A.Winfield	TE	88	J.Finley	ROLB	54	D.Moses	
/R	84	M.Jenkins	RCB	24	A.Jefferson	WR	87	J.Nelson	LCB	38	T.Williams	
В	7	C.Ponder	SS	33	J.Sanford	WR	18	R.Cobb	RCB	29	C.Hayward	
В	28	A.Peterson	FS	22	H.Smith	QB	12	A.Rodgers	SS	42	M.Burnett	
3	42	J.Felton	CB	21	J.Robinson	RB	20	A.Green	FS	43	M.Jennings	
								R	efere	e: E	d Hochuli (85)	

<u>1</u>	<u>2</u>	<u>3</u>	4	OT	Total	
Minnesota0	14	0	0	0	14	B.Walsh
Green Bay 10	0	10	3	0	23	D.VVaisii

FIELD GOALS (made () & missed) 42WR M.Crosby (30) 53WR (47) (31)

Team Qtr Time Play Description (Extra Point) (Drive Info) MIN GB Packers 11:26 J.Jones 32 yd. pass from A.Rodgers (M.Crosby kick) (8-75, 3:34).....0 7 Packers Vikings 12:18 K.Rudolph 7 yd. pass from C.Ponder (B.Walsh kick) (14-71, 6:49)......7 10 Vikinas Packers 3 7.47 Packers 2:12 Packers 4

Green Bay Packers

Solo Tackles-Assists-Sacks: A.Hawk 7-3-0, M.Burnett 8-1-0, B.Jones 7-1-0, C.Hayward 4-3-0, M.Jennings 4-0-0, D.Moses 3-1-0, T.Williams 3-1-0, B.Raji 1-3-0, J.McMillian 2-1-0, R.Pickett 1-2-0, D.House 2-0-0, M.Neal 0-2-0, E.Walden 0-2-0, M.Daniels 1-0-0, J.Worthy 0-1-0.

Rushing	6 28 4.7 11	D 1 0 0
Total	28 240 8.6 82t	1
C.Ponder		n 2 2
K.Rudolph J.Simpson J.Felton J.Wright	2 25 12.5 18 (1 13 13.0 13 (1 13 13.0 13 (1 10 10.0 10 () 1 0 0 0 0
Total	12 119 9.9 21	1
Intercept. H.Smith Total		0
P.Returns I M.Sherels	lo Yd Avg FC Lg Ti 2 1 0.5 2 1	D

2 1 0.5 2 1 0 K.Returns No Yd Avg Lg TD

2 53 26.5 28

2 53 26.5 28

(out of bounds) 1 0 0.0 0

3 0.0 0 0

0

0

0 Returns

A.Rodgers J.Kuhn R.Cobb	15 12 4 4	66 58 15 8 5	4.4 4.8	22t 11 8 5	1 0 0 0
Passing A A.Rodgers Total	35 3	27 2	86 .	1 33	1
Receiving R.Cobb J.Finley G.Jennings J.Kuhn J.Jones T.Crabtree J.Starks A.Green J.Nelson Total	6 6 4 3 2 2 2 1 1	62 60 46 20 40 20 16 12 10	10.3 10.0 11.5 6.7	33 21 18 8 32t 15 9 12	0 0 0 0 1 0 0 0
Intercept. M.Burnett Total	2		Avg 0.5 0.5	1	
(downed)	3 -	11 3	3.7	1 9	0
K.Returns R.Cobb			Avg 22.7		

Vikings	<u>Packers</u>
TOTAL FIRST DOWNS	22
By Rushing	6
By Passing9	14
By Penalty1	2
THIRD-DOWN EFFICIENCY	9-16-56%
FOURTH-DOWN EFFICIENCY	0-0-0%
TOTAL NET YARDS	435
Total Offensive Plays	73
Average gain per offensive play 6.8	6.0 152
NET YARDS RUSHING	36
Total Rushing Plays	4.2
Tackles for a loss-number and yards 2-5	2-2
NET YARDS PASSING	283
Times thrown-yards lost att. to pass 0-0	2-3
Gross yards passing	286
PASS ATT-COMP-INT	35-27-1
Average gain per pass play 4.8	7.6
KICKOFFS Number-In EZ-Touchbacks	6-4-3
PUNTS Number and Average	4-41.5
FGs-PATs had blocked 0-0	0-0
Net Punting Average	41.3
TOTAL RETURN YARDS (not inc. kickoffs)	12
No. and Yards Punt Returns 2-1	3-11
No. and Yards Kickoff Returns 2-53	3-68
No. and Yards Interception Returns 1-0	2-1
PENALTIES Number and Yards 5-48	10-78
FUMBLES Number and Lost1-0	0-0
TOUCHDOWNS	2
Rushing1	- 1
Passing	2-2
EXTRA POINTS Made-Attempts	2-2
FIELD GOALS Made-Attempts	3-4
RED-ZONE EFFICIENCY	0-2-0%
GOAL-TO-GO EFFICIENCY	0-1-0%
SAFETIES	0-1-070
FINAL SCORE	23
TIME OF POSSESSION	38:30

3 68 22.7 30 0

GREEN BAY 27, DETROIT 20

Lambeau Field, Sunday, Dec. 9, 2012. Attendance: 70,382. Time: 3:08. Weather: 33° F, Humidity: 92 percent, Wind: E 10 mph.

GREEN BAY, Wis. — While other teams face complicated playoff scenarios and confusing tiebreakers, the task is quite simple for the Green Bay Packers. Beat the Bears at Soldier Field next weekend and the NFC North title is theirs.

The Packers opened a one-game lead over Chicago with their 27-20 victory over the Detroit Lions on Sunday night. The Bears had lost at Minnesota a few hours earlier, ceding control of the division to a team that began the year 2-3.

Calvin Johnson had 118 yards receiving to put him over 1,500 for the year, but it wasn't enough to keep the Lions (4-9) from dropping their fifth straight. After touchdowns on their first two drives gave them a 14-0 lead, the Lions crossed midfield six times but could only manage a pair of field goals by Jason Hanson.

The season's first significant storm dumped almost 3.5 inches of snow on Green Bay, making Lambeau Field look like a snow globe for most of the night and the football glisten with moisture. As Matthew Stafford drew his arm back to throw midway through the second quarter and with the Lions up 14-0, the ball slipped out of his hands.

And Packers rookie Mike Daniels was right there to scoop it up, rumbling 43 yards for the score that pulled Green Bay within 14-10. He became Green Bay's first rookie defensive lineman to return a fumble for a TD since 1941.

Aaron Rodgers gave the Packers their first lead of the day, scrambling away from Lions defensive end Willie Young and running 27 yards for the score. It was the longest scoring run of Rodgers' career, and also was Green Bay's longest rushing touchdown of the season.

	Detroit Lions								Green Bay Packers					
		Offense			Defense				Offense	-		Defense		
WR	18	K.Durham	LE	92	C.Avril		WR	85	G.Jennings	LDE	79	R.Pickett		
LT	76	J.Backus	DT	98	N.Fairley		LT	74	M.Newhouse	NT	90	B.Raji		
LG	67	R.Sims	DT	90	N.Suh		LG	62	E.Dietrich-Smith	LOLB	93	E.Walden		
С	51	D.Raiola	RE	93	K.Vanden Bos	ch	C	63	J.Saturday	BLB	50	A.Hawk		
RG	66	S.Peterman	MLB	55	S.Tulloch		RG	71	J.Sitton	MLB	59	B.Jones		
RT	77	G.Cherilus	OLB	54	D.Levy		RT		D.Barclay	ROLB	54	D.Moses		
TE	87	B.Pettigrew	LCB	23	C.Houston		TE	83	T.Crabtree	LCB	38	T.Williams		
TE	85	T.Scheffler	RCB	21	J.Lacey		WR	89	J.Jones	RCB	29	C.Hayward		
WR	81	C.Johnson	SS	39	R.Silva		WR	18	R.Cobb	SS	42	M.Burnett		
QB	9	M.Stafford	FS	32	D.Carey		QB	12	A.Rodgers	FS	43	M.Jennings		
RB	25	M.Leshoure	CB	36	J.Green		RB	26	D.Harris	CB	31	D.House		
		4	2		2 4	ОТ	Tota		Ref	eree:	Tony	Corrente (99)		
B		1 -	<u> </u>		3 4 3 3	<u>OT</u>				EIEI	ים ו י	GOALS (mad		
Detroit		/	/		3 3	Λ	21	11			レレリ	JUNES (IIIA)		

 Detroit
 7
 7
 3
 3
 0
 20
 FIELD GOALS (made () & missed)

 Green Bay
 0
 10
 7
 10
 0
 27
 J.Hanson (46) 51SH (34)
 M.Crosby (49) 51WL (41)

 Team Qtr Time Play Description (Extra Point) (Drive Info)
 Det GB
 Solo Tackles-Assists-Sacks:
 B.Jones

0

10 17 17

24 27 27

Team	Qtr	Time	Play Description (Extra Point) (Drive Info) De	t C
Lions	1	7:16	M.Stafford 4 yd. run (J.Hanson kick) (12-80, 7:44)	7
Lions	2	12:47	T.Scheffler 3 yd. pass from M.Stafford (J.Hanson kick) (11-79, 5:48) 14	4
Packers	2	10:52	M.Crosby 49 yd. Field Goal (6-31, 1:55)	4
Packers	2	6:15	M.Daniels 43 yd. fumble return (M.Crosby kick)	4
Packers	3	11:54	A.Rodgers 27 yd. run (M.Crosby kick) (8-74, 3:06)	4
Lions	3	8:57	J.Hanson 46 yd. Field Goal (7-45, 2:57)	7
Packers			D.Harris 14 yd. run (M.Crosby kick) (7-59, 4:04)	
Packers	4		M.Crosby 41 yd. Field Goal (7-40, 3:09)	
Lions	4	0:07	J.Hanson 34 yd. Field Goal (8-63, 1:52)	J

Solo Tackles-Assists-Sacks: B.Jones 12-3-0, M.Burnett 9-3-0, A.Hawk 8-3-0, R.Pickett 5-5-0, B.Raji 5-3-0, E.Walden 3-5-0, C.Hayward 5-1-0, S.Shields 3-2-0, F.Zombo 3-2-0, D.Moses 0-5-0, M.Jennings 4-0-0, D.House 3-0-0, M.Daniels 1-2-0, J.Worthy 0-2-0, J.McMillian 1-0-0, T.Williams 1-0-0, TEAM 0-0-1.

Í	•
Detroit Lions Rushing Att ∀d ×vg Lg TD M.Leshoure 14 49 3.5 9 0 J.Bell 12 49 4.1 13 0 M.Thomas 2 57 1.5 22 0 M.Stafford 3 9 3.0 3 0 1 S.Logan 1 3 3.0 3 3 0 1 Total 32 135 4.2 22 1 1	Rushing Att Yd Avg Lg TD A.Green 13 69 5.3 12 0 A.Rodgers 3 32 10.7 27t 1 1.1 D.Harris 7 31 4.4 14t 1 1 3 3 3 3 3 3 1 3 0 3 4.4 14t 1 3 1 3 0 3 0 3 1 3 0 3 1 4.4 14t 1 1 3 0 3 0 3 0 3 0 3 0 3 0 3 0 3 0 0 3 0 3 0 3 0 3 0 3 0 3 0 3 0 3 0 0 3 0 3 0 3 0 3 0 3 0 0 3 0 3
Passing Att Cm Yds TD Lg In M.Stafford 45 27 264 1 27 1 Total 45 27 264 1 27 1	Passing Att Cm Yds TD Lg In A.Rodgers 24 14 173 0 38 0 Total 24 14 173 0 38 0
Receiving No Yd Avg Lg TD C.Johnson 10 118 11.8 20 0 J.Bell 5 47 9.4 15 0 K.Durham 4 54 13.5 27 0 W.Heller 4 21 5.3 8 0 T.Scheffler 3 20 6.7 13 1 S.Logan 1 4 0 4 0 4 0 1 0 4 0 4 0 1 0 4 0 4 0 0 0 7 1 1 0 <td>Receiving Vol Avg Lg TD R.Cobb 7 102 14.6 38 0 J.Jones 2 27 13.5 16 9 0 J.Finley 2 16 8.0 9 0</td>	Receiving Vol Avg Lg TD R.Cobb 7 102 14.6 38 0 J.Jones 2 27 13.5 16 9 0 J.Finley 2 16 8.0 9 0
Intercept. No Yd Avg Lg TD Total 0 0 0.0 0.0 0 0 0	Intercept. No Yd Avg Lg TD S.Shields 1 32 32.0 32 0 Total 1 32 32.0 32 0
P.Returns No YdAvg FC Lg TD S.Logan 0 0 0.0 1 0 0 0 (downed) 1 0 0.0 0 0 0 0 (t'back) 1 0 0.0 0 0 0 Returns 0 0 0.0 1 0 0	P.Returns No Yd Avg FC Lg TD R.Cobb 1 13 13.0 1 13 0 Returns 1 13 13.0 1 13 0
K.Returns No Yd Avg Lg TD S.Logan 3 71 23.7 27 0 R.Reiff 1 10 10.0 10 0 (t'back) 2 0 0.0 0 0 Returns 4 81 20.3 27 0	K.Returns No Yd Avg Lg TD R.Cobb 3 76 25.3 29 0 D.Williams 1 12 12.0 12 0 (out of bounds) 1 0 0.0 0 0 Returns 4 88 22.0 29 0

	Lions	Packers
	TOTAL FIRST DOWNS27	15
	By Rushing	8
	By Passing17	6
	By Penalty	1
	THIRD-DOWN EFFICIENCY11-17-65%	5-11-45%
	FOURTH-DOWN EFFICIENCY	0-0-0%
	TOTAL NET YARDS	288
	Total Offensive Plays78	52
	Average gain per offensive play4.9	5.5
	NET YARDS RUSHING	140
	Total Rushing Plays32	25
	Average gain per rushing play4.2	5.6
	Tackles for a loss-number and yards 0-0	3-7
	NET YARDS PASSING251	148
	Times thrown-yards lost att. to pass1-13	3-25
	Gross yards passing	173
	PASS ATT-COMP-INT45-27-1	24-14-0
	Average gain per pass play 5.5	5.5
	KICKOFFS Number-In EZ-Touchbacks 5-0-0	6-3-2
	PUNTS Number and Average	3-44.3
	FGs-PATs had blocked	0-0
	Net Punting Average	37.7
	TOTAL RETURN YARDS (not inc. kickoffs) 0	45
	No. and Yards Punt Returns	1-13
	No. and Yards Kickoff Returns 4-81	4-88
	No. and Yards Interception Returns 0-0	1-32
	PENALTIES Number and Yards 5-55	7-50
	FUMBLES Number and Lost	2-1
	TOUCHDOWNS2	3 2
	Rushing1	0
	Passing	1
	Fumbles0 EXTRA POINTS Made-Attempts2-2	3-3
		3-3
	Kicking Made-Attempts	3-3 2-3
	RED-ZONE EFFICIENCY2-3	1-2-50%
	GOAL-TO-GO EFFICIENCY1-1-100%	0-0-0%
	SAFETIES0	0-0-0 /0
	FINAL SCORE	27
	TIME OF POSSESSION	22:46
-	THE OF T COOLOGICIA	44.40

/ETERANS

(t'hack)

Returns

GREEN BAY 21, CHICAGO 13

Soldier Field, Sunday, Dec. 16, 2012. Attendance: 62,534. Time: 2:58. Weather: 44° F, Humidity: 79 percent, Wind: W 9 mph.

CHICAGO — The Green Bay Packers delivered the ultimate comeback to the Chicago Bears on Sunday, a 21-13 victory that gave Green Bay its second straight NFC North title and put a serious dent in Chicago's playoff hopes. Aaron Rodgers connected with James Jones on all three touchdowns, and Clay Matthews continued his dominance of Jay Cutler with two more sacks as the Packers won their sixth straight against their archrivals.

The Packers are assured of a home playoff game and, at 10-4, are still in the running for the No. 2 seed in the NFC.

Brandon Marshall scored Chicago's only touchdown, but finished with 56 yards on six catches, his fewest totals in a month. Cutler had another dismal day against the Packers, throwing an interception that led to the game-winning touchdown. He's been picked off 17 times by the Packers, including 10 in his last five games

The Bears managed only 67 yards the entire second half, and Alshon Jeffery was whistled for offensive pass interference three times - yes, three - in the final 16 minutes of the game.

The Packers piled almost 400 yards on Lance Briggs and his buddies, and turned a 7-0 deficit into a 14-7 lead over the last 4:19 of the second quarter thanks to a pair of Rodgers-to-Jones TDs sandwiched around a Casey Hayward pick.

The Packers made it 21 unanswered points on the first drive of the second half. In another third-and-long situation, Rodgers threw incomplete to Jermichael Finley.

But Green Bay got a second chance when Chris Conte was called for pass interference. After a delay-of-game penalty, Rodgers found Jones for a 6-yard score. It was Jones' first three-touchdown game and the fourth multiple-TD game of his career.

E	TI LC C RI RI TI W
	R
	TE
STATE OF THE PERSON NAMED IN	W
THE RESERVE TO SERVE THE PERSON NAMED IN	QI
-	FE
and the same of th	TI

Offense Defense R.Pickett LDE 79 J.Finley NT 90 B.Raji LT M.Newhouse 70 RDE 99 J.Worthy G T.Lang J.Saturday LOLB 93 E.Walden lG 71 J.Sitton BLB 50 A.Hawk 67 D.Barclay MLB 59 **B.Jones** RT 82 R.Taylor ROLB 52 C.Matthews TE ν̈́R 89 J.Jones LCB 38 T.Williams lΒ 12 A.Rodgers RCB 37 S.Shields 30 J.Kuhn SS 42 M.Burnett FS T.Crabtree 83 43 M.Jennings FB

OT Total

Green Bay Packers

WR 15 B.Marshall C.Wootton 73 J.Webb DT 71 I.Idonije 78 J.Brown NT 92 S.Paea LG 63 R.Garza RE 90 J.Peppers WLB 55 ŔĠ 72 G.Carimi L.Briggs 79 J.Scott MLB 53 N.Roach 87 K.Davis SLB 52 B.Costanzo WR 17 A.Jeffery LCB 24 K.Hayden QB 6 J.Cutler RCB 33 C.Tillman RR 22 M.Forté SS 21 M.Wriaht 47 48 E.Rodriguez FS C.Conte Referee: Walt Anderson (66)

Offense

Chicago Bears

Defense

(34) (34)

			1	2	<u>3</u>	4	OT	Total			CICI I	COAL	S (made	() 2 m	icead)
Green E	Bay		. 0	14	7	0	0	21	M.Cr	ochy		/R 42LU		0.Mar	
Chicago)		. 0	7	3	3	0	13	IVI.GI	usuy	431	/N 42LU		U.IVIAII	5
Team	Qtr	Time	Play	Descripti	on (Extr	a Point)	(Drive	Info)		GB	Chi	Solo	Tackles-	Assists	S-Sacks
Bears	2	8:03	B.Mai	rshall 15 yo	l. pass fro	m J.Cutler	(0.Mar	re kick) (6-67, 3:19)	0	7	10-3-0	, A.Hawk	7-2-0,	M.Burn
Packers	2	4:19	J.Jon	es 29 yd. p	ass from I	A.Rodgers	(M.Cro	sby kick) (7-89, 3:44).	7	7	C.Matth	news 7-0-2	, R.Pick	ett 2-4-0
Packers	2	0:28	J.Jon	es 8 yd. pa	ss from A.	Rodgers	M.Cros	by kick)	(5-26, 0:57)	14	7	2-2-0,	E.Walden	1-3-0,	M.Jenr
Packers	3	8:08	J.Jon	es 6 yd. pa	ss from A.	Rodgers	M.Cros	by kick)	(13-79, 6:52).	21	7	0, M.N	leal 2-1-1.	5, B.Ra	ji 2-1-0,
Bears	3	0:12	0.Ma	re 34 yd. Fi	eld Goal (4	4-47, 2:30)			21	10	2-1-0.	J.Worthv	2-1-0.5.	T.Willia
Bears	4	7:04	0.Ma	re 34 yd. Fi	eld Goal (4-0, 0:50)				21	13	C.Hayw	ard 1-0-0	, J.Bush	

3

2

Solo Tackles-Assists-Sacks: B.Jones 10-3-0, A.Hawk 7-2-0, M.Burnett 8-0-0, C.Matthews 7-0-2, R.Pickett 2-4-0, D.Moses 2-2-0, E.Walden 1-3-0, M.Jennings 2-1-0, M.Neal 2-1-1.5, B.Raji 2-1-0, S.Shields 2-1-0, J.Worthy 2-1-0.5, T.Williams 2-0-0, C.Hayward 1-0-0, J.Bush 0-1-0, M.Daniels 0-1-0. J.McMillian 0-1-0.

Green Bay Packers	Chicago Bears					
Rushing Att Yd Avg Lg TD A.Green 13 35 2.7 8 0 R.Grant 8 32 4.0 14 0 D.Harris 5 27 5.4 21 0 A.Rodgers 4 14 3.5 6 0 J.Kuhn 2 5 2.5 4 0 Total 32 113 3.5 21 0	Rushing Att Yd Avg Lg TD M.Forté 20 69 3.5 22 0 J.Cutler 1 9 9 9 0 9 0 A.Allen 2 5 2.5 3 0 0					
Passing Att CmYds TD Lg In A.Rodgers 36 23 291 3 31 0 Total 36 23 291 3 3 1 0	Passing Att CmYds TD Lg In J.Cutler 21 12 135 1 18 1 Total 21 12 135 1 18 1					
Receiving No Yd Avg Lg TD R.Cobb 6 115 19.2 31 0 J.Finley 5 61 12.2 31 0 J.Jones 5 60 12.0 29t 3 G.Jennings 4 50 12.5 19 0 19 0 A.Green 2 6 3.0 7 0 7	Receiving No Yd Avg Lg TD B.Marshall 6 56 9.3 15t 1 M.Forté 5 64 12.8 18 0 A.Allen 1 15 15.0 15 0					
A.Rodgers 1 -1 -1.0 -1 0 Total 23 291 12.7 31 3	Total 12 135 11.3 18 1					
Intercept. No Yd Avg LgTD	Intercept. No Yd Avg LgTD					
C.Hayward 1 24 24.0 24 0 Total 1 24 24.0 24 0	Total 0 0 0.0 0 0					
P.Returns No Yd Avg FC Lg TD R.Cobb 3 -2 -0.7 2 5 0 (downed) 1 0 0.0 0 0 0 Returns 3 -2 -0.7 2 5 0	P.Returns No Yd Avg FC Lg TD D.Hester 3 42 14.0 0 24 0 (out of bounds) 2 0 0.0 0 0 0 Returns 3 42 14.0 0 24 0					
K.Returns No Yd Avg Lg TD R.Cobb 2 37 18.5 26 0	K.Returns No Yd Avg Lg TD D.Hester 2 63 31.5 40 0					

2 0 0.0 0

2 37 18.5 26

n (t'back)

0

Returns

0-1-0, J.IVICIVIIIIIAII 0-1-0.	
Packe	
TOTAL FIRST DOWNS	
By Rushing	
By Passing	
By Penalty	
THIRD-DOWN EFFICIENCY7-17-41	% 0-9-0%
FOURTH-DOWN EFFICIENCY	0-1-0%
TOTAL NET YARDS	
Total Offensive Plays	71 48
Average gain per offensive play	5.5 4.0
NET YARDS RUSHING	13 83
Total Rushing Plays	
Average gain per rushing play	3.5 3.6
Tackles for a loss-number and yards 1	-3 3-6
NET YARDS PASSING	
Times thrown-yards lost att. to pass 3-	13 4-28
Gross yards passing	91 135
PASS ATT-COMP-INT	
Average gain per pass play	7.1 4.3
KICKOFFS Number-In EZ-Touchbacks 4-4	1-2 4-4-2
PUNTS Number and Average	
FGs-PATs had blocked	
Net Punting Average	
TOTAL RETURN YARDS (not inc. kickoffs)	
No. and Yards Punt Returns	
No. and Yards Kickoff Returns 2-	
No. and Yards Interception Returns 1-	
PENALTIES Number and Yards 8-1	04 10-91
FUMBLES Number and Lost	
TOUCHDOWNS	
Rushing	
Passing	
EXTRA POINTS Made-Attempts	
Kicking Made-Attempts	
FIELD GOALS Made-Attempts)-2 2-2
RED-ZONE EFFICIENCY2-2-100	
GOAL-TO-GO EFFICIENCY2-2-100	
SAFETIES	
FINAL SCORE	
TIME OF POSSESSION	23 26:37
	·

n

2

0 0 0 0 n

2 63 31.5 40

GREEN BAY 55, TENNESSEE 7

Lambeau Field, Sunday, Dec. 23, 2012. Attendance: 70,508. Time: 3:06. Weather: 24° F, Humidity: 68 percent, Wind: NW 9 mph.

GREEN BAY, Wis. - The Green Bay Packers sure look ready for the playoffs.

Aaron Rodgers threw for three touchdowns and ran for another, Ryan Grant scored twice and the Green Bay defense picked on Jake Locker early and often in a 55-7 rout of the Tennessee Titans on Sunday.

It was the most points scored by the Packers since they put up the same number against Tampa Bay on Oct. 2, 1983, and their largest margin of victory

since a 52-3 win over New Orleans on Oct. 9, 2005.

The Packers (11-4) moved up to the No. 2 seed with Seattle's victory over San Francisco. Green Bay finishes the regular season next Sunday at Minnesota, and a victory would give the Packers a first-round bye.

The Packers have been one of the NFL's best teams over the past two months, winning nine of 10 games. But they haven't always been at their best against inferior teams, struggling to put away the likes of the Jaguars, Cardinals and Lions.
That wasn't the case against Tennessee. Far from it.

The Titans had one of the NFL's stinglest defenses since giving up 51 points to Chicago on Nov. 4, allowing an average of 17.6 points to their past five opponents.

But Rodgers and the Green Bay offense may as well have been playing the Madden NFL video game for as easily as they piled up the yardage and the scores on the Titans.

Green Bay scored on nine of its first 12 drives - one of those misses was the end of the first half - and was six of seven in the red zone.

		Tenne	ssee '	Tita		Green Bay Packers						
		Offense			<u>Defense</u>				Offense			<u>Defense</u>
WR	85	N.Washington	DE	91	D.Morgan		WR	85	G.Jennings	LDE	79	R.Pickett
LT	71	M.Roos	DT	94	S.Marks		LT	74	M.Newhouse	NT	90	B.Raji
LG	67	M.Petrus	DT	99	J.Casey		LG	70	T.Lang	LOLB	54	D.Moses
C	61	F.Velasco	DE	95	K.Wimbley		C	62	E.Dietrich-Smith	BLB	50	A.Hawk
RG	72	D.Lutui	MLB	92	W.Witherspoo	n	RG	71	J.Sitton	MLB	59	B.Jones
RT	68	B.Stingily	WLB	55	Z.Brown		RT	67	D.Barclay	ROLB	52	C.Matthews
TE	88	C.Stevens	CB	30	J.McCourty		TE	88	J.Finley	LCB	38	T.Williams
WR	18	K.Britt	CB	20	A.Verner		WR	89	J.Jones	RCB	37	S.Shields
WR	87	L.Hawkins	CB	24	C.Sensabaugh		WR	18	R.Cobb	CB	29	C.Hayward
QB	10	J.Locker	SS	26	J.Babineaux		QB	12	A.Rodgers	SS	42	M.Burnett
RB	28	C.Johnson	FS	33	M.Griffin		RB	26	D.Harris	FS	43	M.Jennings
									Refe	ree: C	lete E	3lakeman (34)
		<u>1</u>	2		<u>3</u> <u>4</u>	OT	Tota	al		FIFI	D G	OALS (made
		0			0 7							



FIELD GOALS (made () & missed) M.Crosby

renness	See		. U	U	U	1	U	- /			
Green B	ay		14	6	14	21	0	55			
Team	Qtr	Time	Play	Descripti	on (Ex	tra Point)	Drive	Info)			
Packers	1	6:54	A.Rod	gers 6 yd. i	run (M.0	Crosby kick)	(6-56,	2:48)	 	 	

Solo Tackles-Assists-Sacks: B.Jones 11-0-1, M.Burnett 6-1-0, A.Hawk 6-1-2, C.Matthews 3-1-1, E.Walden 1-3-0, C.Havward 3-0-0. M.Daniels 2-1-0. M.Neal 2-1-1, M.Jennings 2-0-0, T.Williams 2-0-0, B.Raji 1-1-0, S.Shields 1-1-1, D.Moses 1-0-1, R.Pickett 1-0-0, F.Zombo 0-1-0.

ream	QU	HIIIIE	riay Description (Extra Point) (Drive Into)	<u>u</u>
Packers	1	6:54	A.Rodgers 6 yd. run (M.Crosby kick) (6-56, 2:48)	7
Packers	1	4:28	R.Cobb 20 yd. pass from A.Rodgers (M.Crosby kick) (3-43, 0:54) 0	14
Packers	2	14:36	M.Crosby 26 yd. Field Goal (4-6, 1:01)	17
Packers	2	4:40	M.Crosby 48 yd. Field Goal (13-39, 5:40)	20
Packers	3	12:04	D.Harris 7 yd. run (M.Crosby kick) (6-60, 2:56)	27
Packers	3	5:47	G.Jennings 1 yd. pass from A.Rodgers (M.Crosby kick) (7-71, 2:51) 0	34
Packers	4	14:11	J. Jones 12 yd. pass from A.Rodgers (M.Crosby kick) (8-80, 4:20) 0	41
Packers	4	12:31	R.Grant 7 yd. run (M.Crosby kick) (1-7, 0:04)	48
Packers	4	6:25	R.Grant 9 yd. run (M.Crosby kick) (7-32, 4:45)	55
Titans	4	1:39	K.Britt 2 yd. pass from J.Locker (R.Bironas kick) (6-53, 1:12)	55
_				

	ss from J.Locker (R.Bironas kick) (6-53						
Tennessee Titans	Green Bay Packers						
Rushing Att Yd Avg Lg TD J.Locker 4 32 8.0 22 0 C.Johnson 11 28 2.5 8 0 J.Harper 6 19 3.2 13 0	Rushing Att Yd Avg Lg TD R.Grant 20 80 4.0 18 2 D.Harris 8 29 3.6 10 1 A.Rodgers 4 11 2.8 6t 1						
Q.Johnson 1 0 0.0 0 0 Total 22 79 3.6 22 0 Passing Att CmYds TD Lg In	G.Harrell 3 -3 -1.0 -1 0 Total 35 117 3.3 18 4 Passing Att CmYds TD Lg In						
J.Locker 30 13 140 1 39 2 Total 30 13 140 1 39 2 Receiving No Yd Avg LgTD	A.Rodgers 38 27 342 3 34 0 G.Harrell 2 1 9 0 9 0 Total 40 28 351 3 34 0 Receiving No Yd Avg Lg TD						
D.Williams 3 39 13.0 20 0 K.Britt 2 41 20.5 39 1 M.Preston 2 17 8.5 10 0 N.Washington 2 15 7.5 8 0 C.Johnson 2 13 6.5 8 0 T.Thompson 1 8 8.0 8 0 C.Stevens 1 7 7.0 7 0	J.Jones 7 100 14.3 27 1 G.Jennings 7 45 6.4 9 1 J.Finley 5 70 14.0 23 0 R.Cobb 3 62 20.7 31 1 D.Williams 3 20 6.7 9 0 R.Grant 1 34 34.0 34 0 R.Taylor 1 11 11.0 11 1 J.Kuhn 1 9 9.0 9 0 Total 28 351 12.5 34 3						
Intercept. No Yd Avg LgTD Total 0 0 0.0 0 0 0 P.Returns No YdAvgFC LgTD D.Reynaud 1 12 12.0 2 12 0	Intercept. No Yd Avg LgTD E-Walden						
Returns 1 12 12.0 2 12 0 K.Returns No Yd Avg Lg TD D.Reynaud 5 95 19.0 27 0 L.Hawkins 3 75 25.0 33 0 W.Witherspoon 1 6 6.0 6 0	Returns 5101 20.2 1 58 0 K.Returns No Yd Avg Lg TD (out of bounds) 1 0 0.0 0 0						

0.0 n 0

9 176 19.6 33 0 Returns

(t'back)

Returns

<u>Titans</u>	Packers
TOTAL FIRST DOWNS10	28
By Rushing	9
By Passing7	18
Bý Penalty	1
THIRD-DOWN EFFICIENCY	2-11-18%
FOURTH-DOWN EFFICIENCY0-2-0%	2-3-67%
TOTAL NET YARDS180	460
Total Offensive Plays	76
Average gain per offensive play 3.1	6.1 117
NET YARDS RUSHING	35
Average gain per rushing play	3.3
Tackles for a loss-number and yards 4-8	ა.ა 1-1
NET YARDS PASSING	343
Times thrown-yards lost att. to pass 7-39	1-8
Gross yards passing	351
PASS ATT-COMP-INT	40-28-0
Average gain per pass play 2.7	8.4
KICKOFFS Number-In EZ-Touchbacks 2-0-0	10-3-1
PUNTS Number and Average 8-47.0	3-39.7
FGs-PATs had blocked 0-0	0-0
Net Punting Average	35.7
TOTAL RETURN YARDS (not inc. kickoffs) 12	121
No. and Yards Punt Returns 1-12	5-101
No. and Yards Kickoff Returns 9-176	0-0
No. and Yards Interception Returns 0-0	2-20
PENALTIES Number and Yards 5-35	1-10
FUMBLES Number and Lost 0-0	0-0
TOUCHDOWNS1	7
Rushing0	4
Passing	
EXTRA POINTS Made-Attempts	7-7 7-7
Kicking Made-Attempts	1-1 2-2
FIELD GOĂLS Made-Attempts	6-7-86%
GOAL-TO-GO EFFICIENCY1-1-100%	4-4-100%
SAFETIES	4-4-100 //
FINAL SCORE	55
TIME OF POSSESSION	34:24
3 3302001014	01.27

0 0 0.0 0 0

K.Returns No Yd Avg Lg TD J.Ross 3 86 28.7 44 0

0 0.0 0 0

3 86 28.7 44

(t'back)

Returns

MINNESOTA 37, GREEN BAY 34

Minnesota Vikings

Mall of America Field at HHH Metrodome, Sunday, Dec. 30, 2012. Attendance: 64,134. Time: 3:20. Weather: (Indoors)

MINNEAPOLIS — Back and forth they went, Adrian Peterson and Aaron Rodgers going at each other with so much on the line. The emotional pendulum swung wildly in one of the most memorable games of this long and bitter rivalry.

It was a game so good that it deserves a rematch. And that's just what it will get.

Peterson rushed for 199 yards to become the seventh player to surpass 2,000 in a season and scored two touchdowns to help the Minnesota Vikings to a 37-34 victory over the Green Bay Packers on Sunday that sets up a playoff rematch next weekend.

Christian Ponder threw for 234 yards and three touchdowns in the best game of his young career and Blair Walsh kicked a 29-yard field goal as inchristian the Vikings (10-6), who won the last four games of the regular season to squeak in as the final NFC wild card. Peterson finished with 2,097 yards in his remarkable comeback season, just nine yards shy of breaking Eric Dickerson's single-season record set back in 1984.

The two teams will meet again at Lambeau Field on Saturday night because the Packers (11-5) once again couldn't find a way to stop Peterson. He needed 102 yards to join the 2,000-yard club and 208 to surpass Dickerson coming into the game. After rushing for 210 yards at Lambeau on Dec. 2, Peterson plowed through the Packers again on the one-year anniversary of surgery to repair two from ligaments in his left knee.

Rodgers completed 28 of 40 passes for 365 yards and four touchdowns, overcoming a slow start to bring the Packers roaring back into the game. The Vikings jumped out to a 13-0 lead early in the second quarter, with Peterson scoring from seven yards out and Walsh kicking a 54-yard field goal and a 37-yarder to get the Metrodome crowd rocking. Peterson went over 2,000 yards with a 20-yard burst in the third quarter, getting serenaded with chants of "MVP!" along the way.

But Rodgers isn't ready to give up his crown just yet. He hit Greg Jennings and James Jones for touchdown passes in the third quarter and Mason Crosby's second field goal of the game tied it at 27 early in the fourth quarter to set up the wild finish.

Green Bay Packers



1

2

		Offense			Defense			Offense			Defense
ΝR	85	G.Jennings	LDE	79	R.Pickett	WR	81	J.Simpson	LE	96	B.Robison
_T	74	M.Newhouse	NT	90	B.Raji	LT	75	M.Kalil	NT	98	L.Guion
_G	70	T.Lang	RDE	96	M.Néal	LG	74	C.Johnson	UT	93	K.Williams
G RG	62	E.Dietrich-Smith	LOLB	54	D.Moses	С	65	J.Sullivan	RE	69	J.Allen
RG	71	J.Sitton	BLB	50	A.Hawk	RG	63	B.Fusco	SLB		C.Greenway
RT		D.Barclay	MLB	59		RT	71	P.Loadholt	WLB		E.Henderson
ГΕ	88	J.Finley	ROLB	52	C.Matthews	TE	82	K.Rudolph	LCB	26	A.Winfield
NR	87	J.Nelson	LCB	38	T.Williams	WR	84	M.Jenkins	RCB	20	C.Cook
NR	89	J.Jones	RCB	37	S.Shields	QB	7	C.Ponder	CB	24	A.Jefferson
QB RB	12	A.Rodgers	SS	42	M.Burnett	FB	42	J.Felton	SS	33	J.Sanford
RB	25	R.Grant	FS	43	M.Jennings	HB	28	A.Peterson	FS		H.Smith
					_				Refere	e: M	like Carey (94)
	<u>3</u> 14	4 <u>OT</u> 10 0	Total			FIELD GO	OAL	S (made ()	& miss	ed)	
	14	10 0	34	ŀ	M Crochy	(51) (40)		D Wolch	(5.1)	127	\ (20\

Green E Minnes				10 10	1 <u>4</u> 7	10 10	0	34 37	M.Crosby		1) (4
Team	Qtr	Time	Play	Descript	ion (Ext	ra Point)	(Drive Ir	nfo)		GB	Min
Vikings	1	10:47	B.Wals	sh 54 yd.	Field Goal	(10-41, 4	13)			0	3
Vikings	1	5:44	A.Pete	rson 7 yd	. run (B.W	/alsh kick)	(7-60, 3:3)	(0)		0	10
Vikings	2	14:51	B.Wals	sh 37 yd. I	Field Ġoal	(11-34, 4	42)			0	13
Packers	2	4:01							() (12-42, 5:06)		
Vikings	2	1:07	J.Wrig	ıht 8 yd. p	ass from	C.Ponder	(B.Walsh k	ick) (7-6	60, 2:54)	7	20
Packers	2	0:00	M.Cro	sby 51 yd	. Field Go	al (7-47, 1	07)			10	20
Packers	3	11:56	G.Jenr	nings 5 yd	. pass fro	m A.Rodg	ers (M.Cro	sby kick	() (6-80, 3:04) .	17	20
Vikings	3	4:00	A.Pete	rson 2 yd	. pass fro	m C.Ponde	er (B.Walsl	h kick) (9-50, 4:17)	17	27
Packers	3	2:04	J.Jone	s 8 yd. pa	iss from A	A.Rodgers	(M.Crosby	kick) (2	1-87, 1:56)	24	27
Packers	4	12:21	M.Cro	sby 40 yd	. Field Go	al (8-28, 2	39)			27	27
Vikings	4	7:54	M.Jen	kins 3 yd.	pass fron	n C.Ponde	r (B.Walsh	kick) (7	'-79, 4:27)	27	34
Packers	4	2:54	J.Nels	on 2 yd. p	ass from	A.Rodgers	(M.Crosb	y kick) (11-78, 5:00)	34	34
Vikinas	4	0:00	B.Wals	sh 29 vd.	Field Goal	(8-61, 2:5	4)			34	37

Solo Tackles-Assists-Sacks: A.Hawk 5-6-0, B.Jones 7-3-0, M.Burnett 8-1-0, C.Matthews 5-4-1, R.Pickett 4-3-0, S.Shields 5-2-0, E.Walden 2-5-0, T.Williams 4-3-0, B.Raji 5-0-0, C.Wilson 4-1-0, M.Jennings 3-0-0, C.Hayward 1-1-0, J.McMillian 1-1-0, M.Daniels 1-0-0, J.Bush 0-1-0, D.Moses 0-1-0, M.Neal 0-1-0.

(54) (37) (29)

B.Walsh

Vikings	4	0:00				pass from A.H Field Goal (8-					
Green Rushing D.Harris R.Grant	At:		1.0	Lg 12 2		Minr Rushing A.Peterson C.Ponder T.Gerhart Total	Att 34 2 1	Yd 199 16	5.9 8.0 2.0	Lg 28 8 2	TD 1 0 0 1
Passing A.Rodgers Total		28 3	65		3 0	Passing A C.Ponder Total		16 2	34 3	Lg 65 65 65	0
Receivin G.Jennings J.Finley J.Jones J.Nelson D.Harris J.Boykin	s 8	3 120 3 72 6 62 3 87 2 17 7	15.0	45 20 30 73 11 7	2 0 1 1 0 0	Receiving J.Wright J.Simpson M.Jenkins T.Gerhart K.Rudolph J.Felton R.Ellison A.Peterson Total	3 3 3 2 2 1 1 1	90 39 37 22 20 17 7 2	30.0 13.0 12.3 11.0 10.0 17.0 7.0	65 21 25 21 10	1 0 1 0 0 0 0 0 1 3
Intercept Total			Avg 0.0		TD 0	Intercept. Total					TD
P.Returns J.Ross (downed) Returns	2 1	Yd A 41 2 0 41 2	0.5 0.0	C Lg 0 32 0 0 0 32	0	P.Returns M.Sherels (downed) Returns	2	7 d A 36 18 0 0 36 18	3.0 (0.0 (C Lg 0 25 0 0 0 25	0 0 0

TOTA	AL FIRST DOWNS	Packers	<u>Vikings</u>
			25 10
1 8	y Rushing	10	13
	y Penalty		2
THIR	D-DOWN EFFICIENCY	6-13-46%	6-12-50%
	RTH-DOWN EFFICIENCY		1-1-100%
	AL NET YARDS		444
T T	otal Offensive Plays	61	66
IÀ	verage gain per offensive play	6.6	6.7
NET	YARDS RUSHING	72	217
T	otal Rushing Plays	16	37
l A	verage gain per rushing play	4.5	5.9
T	ackles for a loss-number and yards .	0-0	5-8
	YARDS PASSING		227
	imes thrown-yards lost att. to pass		1-7
	ross yards passing		234
PAS	S ATT-COMP-INT	40-28-0	28-16-0
LUCK	verage gain per pass play OFFS Number-In EZ-Touchbacks	/ .4	7.8 7-7-4
KIUK	TS Number and Average	2 40 7	3-49.3
	PATs had blocked		3-49.3 0-0
	Punting Average		35.7
	AL RETURN YARDS (not inc. kickoffs		36
	o. and Yards Punt Returns		2-36
IN	o. and Yards Kickoff Returns	3-86	6-171
	o. and Yards Interception Returns		0-0
	ALTIES Number and Yards		10-98
	BLES Number and Lost		0-0
	CHDOWNS		4
	ushing		1
I P	assing	4	. 3
	RA POINTS Made-Attempts		4-4
L-I-I	icking Made-Attempts	4-4	4-4 3-3
FIELI	D GOALS Made-Attempts	4 4 1000/	4-6-67%
COV	L-TO-GO EFFICIENCY	1-4-100%	3-3-100%
	TIES		0-3-100
		34	37
TIME	L SCORE	28:05	31:55

0

K.Returns No Yd Avg Lg TD

4 124 31.0 41 0

2 47 23.5 24 0

6 171 28.5 41

M.Sherels

J.Robinson

Returns

0

GREEN BAY 24, MINNESOTA 10

Lambeau Field, Saturday, Jan. 5, 2013. Attendance: 71,548. Time: 2:55. Weather: 29°F, Humidity: 78 percent, Wind: SW 9 mph.

GREEN BAY, Wis. — Deep on offense and scary-good on defense, the Green Bay Packers were way too much for the Minnesota Vikings.

Aaron Rodgers, Charles Woodson and the Packers reminded everyone of how dangerous they can be when they're at full strength Saturday night, overwhelming the Vikings 24-10 in an NFC Wild Card game that was never really close.

John Kuhn scored two touchdowns. DuJuan Harris added another and Rodgers connected with an NFL playoff-record 10 receivers as he threw for 274 yards in his first playoff victory at home. Defensively, the Packers (12-5) finally managed to contain Adrian Peterson and were all over Vikings Tot Z/4 yards in this lines playor including a normal post-based play and a local control of the local control of the play and a local control of the play and

the second time in the last 11 games that he was held below 100 yards. Webb, who hadn't thrown a pass all season, was sacked three times and off target all night. His only highlight was a 50-yard scoring pass to Michael Jenkins late in the fourth quarter, but it was far too late for the Vikings (10-7).

With a little over a minute left, Packers fans began taunting the Vikings (10-7) with chants of "Nah-nah-nah-nah ... goodbye." The win snapped a two-game losing streak at Lambeau Field in the playoffs, and sent the Packers to San Francisco next Saturday for an NFC divisional game with the 49ers. The teams met in the season opener, with San Francisco winning 30-22.

Rodgers used so many different options other NFL quarterbacks must have been drooling. He went with Harris on Green Bay's first scoring drive, mixed it up between James Jones, Tom Crabtree and Greg Jennings on the second, and had 22- and 23-yard completions to Jordy Nelson before Kuhn scored on a 3-yard run that put the Packers up 17-3 just before the half.

Harris, who didn't play in the first game against Minnesota this season because he'd only been elevated from the practice squad a day earlier, led the team in receiving (five catches for 61 yards) and rushing (47 yards on 17 carries). Jennings and Jones had four catches each and Nelson had three before hobbling off late in the fourth quarter.

		Minne	sota \	/ikir	ngs	Green Bay Packers					
		Offense			Defense			Offense			Defense
WR	81	J.Simpson	LE	96	B.Robison	WR	85	G.Jennings	LDE	79	R.Pickett
LT	75	M.Kalil	NT	98	L.Guion	LT	74	M.Newhouse	NT	90	B.Raji
LG	74	C.Johnson	UT	93	K.Williams	LG	70	T.Lang	RDE	98	C.Wilson
С	65	J.Sullivan	RE	69	J.Allen	С	62	E.Dietrich-Smith	LOLB	54	D.Moses
RG	63	B.Fusco	SLB	52	C.Greenway	RG	71	J.Sitton	BLB	50	A.Hawk
RT	71	P.Loadholt	WLB	50	E.Henderson	RT	67	D.Barclay	MLB	59	B.Jones
TE	82	K.Rudolph	LCB	26	A.Winfield	TE	88	J.Finley	ROLB	52	C.Matthews
WR	84	M.Jenkins	RCB	20	C.Cook	WR	89	J.Jones	LCB	38	T.Williams
QB	14	J.Webb	CB	24	A.Jefferson	WR	18	R.Cobb	RCB	37	S.Shields
FB	42	J.Felton	SS	33	J.Sanford	QB	12	A.Rodgers	SS	21	C.Woodson
HB	28	A.Peterson	FS	22	H.Smith	RB	26	D.Harris	FS	42	M.Burnett
								Re	eferee	: So	ott Green (19)
		1	2		3 4	OT Tota	al				



Minnesota3	<u> </u>	<u>~</u>	=	<u> </u>	10		FIELD GOALS	<u>(made () & missed)</u>	
		U	'	U	10	B.Walsh	(33)	M.Crosby	(20)
Green Bay 7	′ 10	7	0	0	24	D. TTUION	(00)	Wildfoody	(20)

Team	Qtr	Time	Play Description (Extra Point) (Drive Info) Min	GB
Vikings	1	9:26	B.Walsh 33 yd. Field Goal (10-53, 5:34)	0
Packers	1	0:28	D.Harris 9 yd. run (M.Crosby kick) (11-82, 5:43)	7
Packers	2	3:25	M.Crosby 20 yd. Field Goal (11-72, 5:01)	10
Packers	2	0:38	J.Kuhn 3 yd. run (M.Crosby kick) (5-62, 1:10)	17
Packers	3	9:25	J.Kuhn 9 yd. pass from A.Rodgers (M.Crosby kick) (12-80, 5:35) 3	24
Vikings	4	3:39	M.Jenkins 50 yd. pass from J.Webb (B.Walsh kick) (3-66, 0:36) $\ldots\ldots.10$	24

Solo Tackles-Assists-Sacks: S.Shields 7-0-0, T.Williams 4-3-0, C.Woodson 6-0-0, C.Wilson 5-1-0, M.Burnett 4-1-0, C.Matthews 4-1-2, B.Jones 2-3-0, D.Moses 3-1-0, E.Walden 2-2-1, M.Jennings 2-1-0, R.Pickett 1-2-0, C.Hayward 2-0-0, B.Raji 1-1-0, A.Hawk 0-2-0, M.Neal 0-2-0, M.Daniels 1-0-0. J.McMillian 1-0-0.

Minnesota Vikings	Green Bay Packers
Rushing Att Yd Avg Lg TD	Rushing Att Yd Avg Lg TD
A.Peterson 22 99 4.5 18 0	D.Harris 17 47 2.8 9t 1
J.Webb 7 68 9.7 17 0	A.Rodgers 2 12 6.0 10 0
J.VVEDD 7 00 9.7 17 0	R.Grant 7 7 1.0 7 0
	R.Cobb 2 6 3.0 4 0
T.1.1 00.107 F.0.10 0	
Total 29 167 5.8 18 0	Total 31 76 2.5 10 2
Passing Att Cm Yds TD Lg In	Passing Att Cm Yds TD Lg In
J.Webb 30 11 180 1 50t 1	A.Rodgers 33 23 274 1 32 0
Total 30 11 180 1 50t 1	Total 33 23 274 1 32 0
Receiving No Yd Avg LgTD	Receiving No Yd Avg LgTD
M.Jenkins 3 96 32.0 50t 1	D.Harris 5 53 10.6 16 0
K.Rudolph 3 42 14.0 23 0	G.Jennings 4 61 15.3 32 0
J.Simpson 2 21 10.5 13 0	J.Jones 4 51 12.8 20 0
J.Wright 2 13 6.5 8 0	J.Nelson 3 51 17.0 23 0
A.Peterson 1 8 8.0 8 0	J.Kuhn 2 15 7.5 9t 1
	R.Grant 1 16 16.0 16 0
	T.Crabtree 1 10 10.0 10 0
	J.Finlev 1 10 10.0 10 0
	R.Cobb 1 7 7.0 7 0
	R.Taylor 1 0 0.0 0 0
Total 11 180 16.4 50t 1	Total 23 274 11.9 32 1
	10101
Intercept. No Yd Avg LgTD	Intercept. No Yd Avg LgTD
T.I.I. 0 0 00 0 0	S.Shields 1 0 0.0 0 0 Total 1 0 0.0 0 0
Total 0 0 0.0 0 0	1 0 0.0 0 0
P.Returns No Yd Avg FC Lg TD	P.Returns No Yd Avg FC Lg TD
M.Sherels 3 25 8.3 5 17 0	R.Cobb 4 17 4.3 0 6 0
	(downed) 1 0 0.0 0 0 0
Returns 3 25 8.3 5 17 0	Returns 4 17 4.3 0 6 0
K.Returns No Yd Avg Lg TD	K.Returns No Yd Avg Lg TD
M.Sherels 2 60 30.0 37 0	J.Ross 2 28 14.0 28 0
R.Ellison 1 13 13.0 13 0	(t'back) 1 0 0.0 0 0
(t'back) 2 0 0.0 0 0	1
Returns 3 73 24.3 37 0	Returns 2 28 14.0 28 0
0 .0 0	

Vikings Packers TOTAL FIRST DOWNS 17 20 By Rushing 11 2 By Passing 6 6 66 66 66 69 Penalty 5 6 6 66 67 69 69 69 69
By Rushing
By Passing
By Penalty
THIRD-DOWN EFFICIENCY 5-14-36% 3-14-21% FOURTH-DOWN EFFICIENCY 0-2-0% 1-11-100% TOTAL NET YARDS 324 326 326 324 326 32
TOTAL NET YARDS 324 326 Total Offensive Plays .62 67 Average gain per offensive play .5.2 4.9 NET YARDS RUSHING .67 76 Total Rushing Plays .29 31 Average gain per rushing play .5.8 2.5 Tackles for a loss-number and yards .2-6 5-17 NET YARDS PASSING .157 .250 .157 Times thrown-yards lost att. to pass .3-23 .3-24 .3-
Total Offensive Plays
Average gain per oftensive play. 5.2 4.9 NET YARDS RUSHING 167 76 Total Rushing Plays 2.9 31 Average gain per rushing play. 5.8 2.5 Tackles for a loss-number and yards 2-6 5-17 NET YARDS PASSING 157 250 Times thrown-yards lost att. to pass 3-23 3-24 Gross yards passing 180 274 PASS ATT-COMP-INT 30-11-1 33-23-0 Average gain per pass play 4-8 6-9 KICKOFFS Number-in EZ-Touchbacks 3-1-1 5-4-2 PUINTS Number and Average 5-49 6 8-37.8 FGS-PATS had blocked 0-0 0-0 Net Punting Average 46.2 34.6 TOTAL RETURN YARDS (not inc. kickoffs) 2.5 4-17 No. and Yards Punt Returns 3-25 4-17 No. and Yards Kickoff Returns 3-73 2-28 No. and Yards Interception Returns 0-0 1-0 PENALTIES Number and Vards 4-30 2-10 FUMBLES Number and Lost 2-2 0-0
NET YARDS RUSHING
Total Rushing Plays
Average gain per rushing play. 5.8 2.5 Tackles for a loss-number and yards 2-6 5-17 NET YARDS PASSING 157 250 Times thrown-yards lost att. to pass. 3-23 3-24 Gross yards passing 180 274 PASS ATT-COMP-INT 30-11-1 33-23-0 Average gain per pass play 4-8 KICKOFFS Number-In EZ-Touchbacks 3-1-1 5-4-2 PUNITS Number and Average 5-49.6 8-37.8 FGs-PATS had blocked 0-0 0-0 Net Punting Average 46.2 34.6 TOTAL RETURN YARDS (not inc. kickoffs) 2.5 17 No. and Yards Punt Returns 3-25 4-17 No. and Yards Kickoff Returns 3-73 2-28 No. and Yards Interception Returns 0-0 1-0 PENALTIES Number and Yards 4-30 2-10 PUMBLES Number and Lost 2-2 0-0 1-0
Tackle's for a loss-number and yards 2-6 5-17 NET YARDS PASSING 157 250 Times thrown-yards lost att. to pass. 3-23 3-24 Gross yards passing 180 274 PASS ATT-COMP-INT 30-11-1 33-23-0 Average gain per pass play 4.8 6.9 KICKOFFS Number-In EZ-Touchbacks 3-1-1 5-4-2 PUINTS Number and Average 5-49.6 8-37.8 FGS-PAT's had blocked 0-0 0-0 Net Punting Average 46.2 34.6 TOTAL RETURN YARDS (not inc. kickoffs) 25 17 No. and Yards Funt Returns 3-25 4-17 No. and Yards Kickoff Returns 3-73 2-28 No. and Yards Kickoff Returns 0-0 1-0 PENALTIES Number and Yards 4-30 2-10 PUMBLES Number and Lost 2-2 0-0
NET YARDS PASSING
Times thrown-yards lost att. to pass. 3-23 3-24
Gross yards passing 180 274
PASS ATT-COMP-INT 30-11-1 33-23-0 Average gain per pass play 4.8 6.9 KICKOFFS Number-In EZ-Touchbacks 3-1-1 5-4-2 PUNTS Number and Average 5-49.6 8-37.8 FGs-PATs had blocked 0-0 0-0 Net Punting Average 46.2 34.6 TOTAL RETURN YARDS (not inc. kickoffs) 2.5 17 No. and Yards Punt Returns 3-25 4-17 No. and Yards Kickoff Returns 3-73 2-28 No. and Yards Kickoff Returns 0-0 1-0 PENALTIES Number and Yards 4-30 2-10 FUMBLES Number and Lost 2-2 0-0
Average gain per pass play
KICKOFFS Number-In EZ-Touchbacks 3-1-1 5-4-2 PUNTS Number and Average 5-49.6 8-37.8 FGS-PATS had blocked 0-0 0-0 Net Punting Average 46.2 34.6 TOTAL RETURN YARDS (not inc. kickoffs) .25 17 No. and Yards Punt Returns 3-25 4-17 No. and Yards Kickoff Returns 3-73 2-28 No. and Yards Interception Returns 0-0 1-0 PENALTIES Number and Yards 4-30 2-10 FUMBLES Number and Lost 2-2 0-0
PUNTS Number and Average 5-49.6 8-37.8 FGs-PATs had blocked 0-0 0-0 Net Punting Average 46.2 34.6 TOTAL RETURN YARDS (not inc. kickoffs) .25 17 No. and Yards Punt Returns 3-25 4-17 No. and Yards Kickoff Returns 3-73 2-28 No. and Yards kickoff Returns 0-0 1-0 PENALTIES Number and Yards 4-30 2-10 FUMBLES Number and Lost 2-2 0-0
FGS-PATS had blocked 0-0 0-0 Net Punting Average 46.2 34.6 TOTAL RETURN YARDS (not inc. kickoffs) .25 17 No. and Yards Funt Returns 3-25 4-17 No. and Yards Kickoff Returns 3-73 2-28 No. and Yards Interception Returns 0-0 1-0 PENALTIES Number and Yards 4-30 2-10 FUMBLES Number and Lost 2-2 0-0
Net Punting Average
TOTAL RETURN YARDS (not inc. kickoffs)
No. and Yards Punt Returns 3-25 4-17 No. and Yards Kickoff Returns 3-73 2-28 No. and Yards Interception Returns 0-0 1-0 PENALTIES Number and Yards 4-30 2-10 FUMBLES Number and Lost 2-2 0-0
No. and Yards Kickoff Returns 3-73 2-28 No. and Yards Interception Returns 0-0 1-0 PENALTIES Number and Yards 4-30 2-10 FUMBLES Number and Lost 2-2 0-0
No. and Yards Interception Returns
PENALTIES Number and Yards
FUMBLES Number and Lost 2-2 0-0
TOUCHDOWNS 3
Rushing
Kicking Made-Attempts
THEED GOTEO MIGGO THEOLOGIC
SAFETIES
TIME OF POSSESSION

SAN FRANCISCO 45, GREEN BAY 31

Candlestick Park, Saturday, Jan. 12, 2013. Attendance: 69,732. Time: 3:10. Weather: 48°F, Humidity: 50 percent, Wind: W 5 mph.

SAN FRANCISCO — The unproven kid thoroughly beat the former Super Bowl champion and reigning MVP.

With a strong arm that allowed him to pick the Green Bay Packers apart from the pocket and speedy legs that helped him break free for big gains, Colin Kaepernick did a little bit of everything in a record-setting, sensational playoff debut.

Kaepernick passed for 263 yards and ran the San Francisco 49ers right back to the NFC championship game with a 45-31 win over Green Bay in an NFC divisional game Saturday night.

Kaepernick rushed for a quarterback playoff-record 181 yards and two touchdowns and threw two scoring passes to Michael Crabtree.

Aaron Rodgers never got in sync for the Packers (12-6), finishing 26 of 39 for 257 yards with two touchdowns.

Those Green Bay road stars of two years ago -- they won three away from Lambeau Field on the way to the Super Bowl -- didn't have it this time against San Francisco's stingy defense and a no-fear, second-year quarterback who would not be denied. A kid who was born in Milwaukee and grew up a big Green Bay fan until the day he was drafted in 2011 out of Nevada.

The strong-armed Kaepernick brushed off the interception he tossed on the fourth play of the game that Sam Shields ran back 52 yards for a touchdown, then took control with his pinpoint passing to his favorite go-to guy — Crabtree — and with his quick-burst ability out of the pocket.

Kaepernick bounced back from the early interception and again after a second-quarter taunting penalty in which he threw the ball down in the face

of safety M.D. Jennings after being hit by Jennings and Erik Walden.

Two plays later, Kaepernick found Crabtree for his 20-yard TD as San Francisco capitalized on another Packers turnover.

Green Bay Packers

Rodgers answered right back on the Packers' next chance, driving his team 80 yards on six plays and hitting James Jones on a 20-yard touchdown of his own that tied the game at 21.



Green Bay 14

San Francisco 7

		Offerise			Deletise
WR	85	G.Jennings	LDE	79	R.Pickett
LT	74	M.Newhouse	NT	90	B.Raji
LG	70	T.Lang	RDE	98	C.Wilson
C	62	E.Dietrich-Smith	LOLB	93	E.Walden
RG	71	J.Sitton	BLB	50	A.Hawk
RT	67	D.Barclay	MLB		B.Jones
TE	88	J.Finley	ROLB	52	C.Matthews
WR	18	R.Cobb	LCB	38	T.Williams
WR	89	J.Jones	RCB		S.Shields
QB	12	A.Rodgers	SS	21	C.Woodson
RB	26	D.Harris	FS	42	M.Burnett
	2	4 OT	Tota		

3 3 7	4 7 14	OT 0 0	Total 31 45	M.Crosby
iption (Ex	GB			
yd. interce				

Team	Qtr	Time	Play Description (Extra Point) (Drive Info) GB
Packers	1	12:48	S.Shields 52 yd. interception return (M.Crosby kick)
49ers	1	9:01	C.Kaepernick 20 yd. run (D.Akers kick) (8-80, 3:47)
Packers	1	0:29	D.Harris 18 yd. run (M.Crosby kick) (7-80, 2:44)
49ers	2	10:59	M.Crabtree 12 yd. pass from C.Kaepernick (D.Akers kick) (3-9, 0:44) 14
49ers	2	5:26	M.Crabtree 20 yd. pass from C.Kaepernick (D.Akers kick) (8-48, 3:53)14
Packers	2	2:33	J.Jones 20 yd. pass from A.Rodgers (M.Crosby kick) (6-80, 2:53) 21
49ers	2	0:00	D.Akers 36 yd. Field Goal (11-62, 2:33)
Packers	3	8:25	M.Crosby 31 yd. Field Goal (9-76, 3:31)
49ers	3	7:07	C.Kaepernick 56 yd. run (D.Åkers kick) (3-80, 1:18)
49ers	4	14:57	F.Gore 2 yd. run (D.Akers kick) (8-93, 5:03)
49ers	4	3:34	A.Dixon 2 yd. run (D.Akers kick) (11-93, 7:54)
Packers	4	0:57	G.Jennings 3 yd. pass from A.Rodgers (M.Crosby kick) (11-77, 2:37)31

San	Francisco	49ers	

		Offense			Defense
WR	15	M.Crabtree	LDT	91	R.McDonald
LT	74	J.Staley	RDT	94	J.Smith
LG	77	M.lupati	OLB	55	A.Brooks
С	59	J.Goodwin	ILB	53	N.Bowman
RG	75	A.Boone	ILB	52	P.Willis
RT	76	A.Davis	OLB	99	Ald.Smith
TE	85	V.Davis	LCB	22	C.Rogers
WR	84	R.Moss	RCB	25	T.Brown
QB	7	C.Kaepernick	CB	29	C.Culliver
RB	21	F.Gore	SS	31	D.Whitner
FB	49	B.Miller	FS	38	D.Goldson
		Ref	eree:	Jero	me Boger (23)

FIELD GOALS (made () & missed) D.Akers (36)(31)

Solo Tackles-Assists-Sacks: A.Hawk 5-8-0, B.Jones 11-0-0, T.Williams 9-0-0, C.Matthews 3-4-1, M.Burnett 5-1-0, C.Woodson 5-1-0. S.Shields 5-0-0. E.Walden 3-2-0, C.Wilson 2-3-0, D.Moses 2-1-0, R.Pickett 1-2-0, B.Raji 1-2-0, M.Daniels 0-3-0, M.Jennings 1-1-0, J.Bush 1-0-0.

Gree	n Ba	ay F	ack	ers	
Rushing	Att	Ýd	Avg	Lg	TD
D.Harris					
A.Rodgers	3	28	9.3	17	0
R.Cobb	2	23	11.5	19	0
Total	16	104	6.5	19	1
Passing /	Att C	m Y	ds TE) Lg	In
A.Rodgers	39 2	26 2	57 2	2 44	1
Total	39 5	26.2	57 2	2 44	. 1

.Cobb	2	23	11.5	19	0	L.James	3	21	7.0	14	0
						A.Dixon	1	2	2.0	2t	1
otal	16	104	6.5	19	1	Total	43	323	7.5	56t	4
assing	Att C	m Y	ds TD	Lg	In	Passing A	tt C	m Y c	ls TE) Lg	In
Rodgers	39	26 2	57 2	44	1	C.Kaepernick 3	31 1	17 2	33 2	2 45	1
otal	39	26 2	57 2	44	1	Total 3	31 1	17 2	33 2	2 45	1
eceivin	g No	Yd	Avg	Lg 1	ΓD	Receiving	No	Yd	Avg	Lg 1	ſD
.Jennings	6	54	9.0	30	1	M.Crabtree	9	119	13.2	20t	2
Nelson	5	46	9.2	12	0	F.Gore	2	48	24.0	45	0
.Cobb	5	24	4.8	8	0	R.Moss	2	25	12.5	13	0

F.Gore

Receiving	No	Υd	Avg	Lg	TD	Receiving	No	Yd	Avg	Lg'	TI
G.Jennings	6	54	9.0	30	1	M.Crabtree	9	119	13.2	20t	
J.Nelson	5	46	9.2	12	0	F.Gore	2	48	24.0	45	
R.Cobb	5	24	4.8	8	0	R.Moss	2	25	12.5	13	
J.Jones	4	87	21.8	44	1	V.Davis	- 1	44	44.0	44	
J.Finley	4	35	8.8	19	0	D.Walker	- 1	17	17.0	17	
D.Harris	2	11	5.5	6	0	L.James	- 1	7	7.0	7	
						T.Ginn	- 1	3	3.0	3	
Total	26	257	9.9	44	2	Total	17	263	15.5	45	
						I					
Intercept.	No	Υd	Avg	Lg	TD	Intercept.	No	Υd	Avg	Lg '	TI

(t'back)

Returns

S.Shields Total	1	2 52. 2 52.			1	
P.Returns J.Ross R.Cobb (t'back) Returns	No '1 1 1 1 2	0.0 0.0 0.0 0.0 0.0	0 0 0 0	L g 1 0 0 0 0	0 0 0 0	

netuilis	2	0 (0.0	U U	U	
K.Returns	No	Yd	Avg	Lg	TD	
R.Cobb	4	71	17.8	27	0	
(t'back)	3	0	0.0	0	0	
Returns	4	71	17.8	27	0	

Passing A	tt C	m Y	ds TE) Lg	In
C.Kaepernick	31 1	17 2	63 2	2 45	1
Total	31 1	17 2	63 2	45	1
Receiving	No	Υd	Avg	Lg 1	ΓD
M.Crabtree	9	119	13.2	20t	2
			24.0		0
R.Moss		25	12.5	13	0
V.Davis	1	44	44.0	44	0
D.Walker	1	17	17.0	17	0
L.James T.Ginn	1	7	7.0	7	0
T.Ginn	1	3	3.0	3	0
Total	17	263	15.5	45	2
Intercept.	No	Υd	Avg	Lg 1	ΓD
T.Brown	1	39	39.0	39	0
Total	1	39	39.0	39	0
D.D. (1- 1		= 6		

San Francisco 49ers Rushing Att Yd Avg Lg TD C.Kaepernick 16 181 11.3 56t

23 119 5.2 26 3 21 70 14

2

Intercept. T.Brown Total	1	3	9 39.	Ŏ 3	39	0	
P.Returns N T.Ginn (downed)	1	0	0.0	2	Ŏ	0	
Returns	1	0	0.0	2	0	0	
K.Returns L.James							

4 0 0.0 0 0 1 23 23.0 23

<u> </u>	
Packers	49ers
TOTAL FIRST DOWNS20	29
By Rushing	15
By Passing	11
By Penalty	
THIRD-DOWN EFFICIENCY	8-13-62%
FOURTH-DOWN EFFICIENCY1-1-100%	0-0-0%
TOTAL NET YARDS352	579
Total Offensive Plays	75
Average gain per offensive play 6.3	7.7
NET YARDS RUSHING	323
Total Rushing Plays	43
	7.5
Average gain per rushing play 6.5	7.5 1-1
Tackles for a loss-number and yards 0-0	256
NET YARDS PASSING	256 1-7
Times thrown-yards lost att. to pass 1-9	
Gross yards passing	263
PASS ATT-COMP-INT	31-17-1
Average gain per pass play 6.2	8.0
KICKOFFS Number-In EZ-Touchbacks 6-4-4	7-6-3
PUNTS Number and Average	3-44.3
FGs-PATs had blocked	0-0
Net Punting Average 47.0	37.7
TOTAL RETURN YARDS (not inc. kickoffs) 52	39
No. and Yards Punt Returns 2-0	1-0
No. and Yards Kickoff Returns 4-71	1-23
No. and Yards Interception Returns 1-52	1-39
PENALTIES Number and Yards 5-26	8-86
FUMBLES Number and Lost	1-0
TOUCHDOWNS4	6
Rushing1	4
Passing	2
Interceptions	0
EXTRA POINTS Made-Attempts 4-4	6-6
Kicking Made-Attempts 4-4	6-6
FIELD GOALS Made-Attempts 1-1	1-1
RED-ZONE EFFICIENCY2-3-67%	3-4-75%
GOAL-TO-GO EFFICIENCY	3-3-100%
SAFETIES	0
FINAL SCORE	45
TIME OF POSSESSION 21:59	38:01

0

TRANSACTIONS

3/23	Signed DT Daniel Muir and C Jeff	8/31
	Saturday	
3/26 3/30	Re-signed CB Jarrett Bush	
1/23	Signed DE Anthony Hargrove Released T Chad Clifton; Re-signed LB	
1/20	Erik Walden	
1/26	Released S Nick Collins	
5/3	Signed RB Du'ane Bennett, C/G	
	Tommie Draheim, TE Cameron Ford, T	
	Mike McCabe, WR Dale Moss and CB Dion Turner	
5/4	Signed LB Dezman Moses and WR	
J/ 4	Marcus Rivers	
5/7	Signed T/G Don Barclay, G Jaymes	9/2
	Brooks, TE Eric Lair and RB Marc	
	Tyler	
5/8	Signed FB Nic Cooper and S Sean Richardson	
5/10	Signed QB B.J. Coleman and S Jerron	9/10
, 10	McMillian	0/10
5/11	Signed DE Mike Daniels, T Andrew	
	Datko, CB Casey Hayward, LB Terrell	9/11
5/14	Manning and DE Jerel Worthy	
0/14	Signed T Shea Allard, WR Jarrett Boykin, G Grant Cook, WR Curenski	9/19
	Gilleylen, CB Otis Merrill and LB Nick	3/13
	Perry; Waived T Chris Campbell	9/20
5/23	Signed DE Phillip Merling; Waived TE	
- 100	Cameron Ford and QB Nick Hill	10/6
5/30 5/1	Signed TE Brandon Bostick Claimed S Micah Pellerin off waivers	10/10
J/ I	from Indianapolis Colts: Waived WR	10/11
	Marcus Rivers	10/13
3/25	Signed G Greg Van Roten; Waived G	
7/30	Grant Cook; Released S Charlie Peprah Signed TE DeMarco Cosby	10/1
3/3	Signed P Tim Masthay to contract	
5/0	extension	10/1
3/8	Signed G/T Reggie Wells; Claimed	, .
	WR Andrew Brewer off waivers from	
	Philadelphia Eagles; Placed G Jaymes	
	Brooks (hamstring) on reserve/physically unable to perform; Placed T Mike	
	McCabe (hip) on injured reserve	10/2
3/12	Signed RB Cedric Benson; Placed TE	10,2
-	Fric Lair (knee) on injured reserve	

Signed G T.J. Lang to contract extension Waived WR Andrew Brewer, S Micah Pellerin, T Herb Taylor and CB Dion Turner: Released DE Anthony Dion Turner; Released DE Anthony Hargrove Waived FB Jon Hoese and DE Jarius Wynn; Placed TE Andrew Ouarless (knee) and LB Frank Zombo (hamstring) on physically unable to perform; Placed RB Du'ane Bennett (knee), LB Desmond Bishop (hamstring), TE DeMarco Cosby (hamstring), G Ray Dominguez (ankle), DE Johnny Jones (knee) and WR Shaky Smithson (ankle) on injured reserve

Smithson (ankle) on injured reserve

BENSON, Cedric.....RB
*BOYKIN, Jarrett.....WR
BULAGA, Bryan.....T

BURNETT, MorganS

JONES, BradLB JONES, JamesWR

8/14

8/27

18

20

29 31

43

2012 OPENING-DAY ROSTER, 9/9/12 VS. SAN FRANCISCO 49ERS 30 KUHN, John.....FB *MANNING, Terrell LB
MASTHAY, Tim P
MATTHEWS, Clay LB
*MCMILLIAN, Jerron S
MERLING, Phillip DE
*MOSES, Dezman LB
NELSON, Jordy WR
NEWHOUSE, Marshall T
*PERRY, Nick LB
PICKETT, Ryan DT
RAIL BJ DT 52 22 53 79 33

WILLIAMS, D.J.TE WILLIAMS, Tramon......CB WILSON, C.J......DE 38 98 WOODSON, Charles......DB *WORTHY, Jerel......DE **Practice Squad:**
 Practice Squad:
 WR

 19
 *BOREL, Diondre
 WR

 48
 *BOSTICK, Brandon
 TE

 9
 *COLEMAN, B.J.
 QB

 77
 *DATKO, Andrew
 T

 91
 GUY, Lawrence
 DE

 65
 *SCOTT, Chris
 G/T

 26
 *TYLER, Marc
 RB

 64
 *VAN ROTEN, Greg
 G

Injured Reserve: 155 BISHOP, Desmond LB
167 *JONES, Johnny DL
164 *McCABE, Mike T 97 SO'OTO, Vic.....

*-rookie/first-year player

Waived T Shea Allard, WR Diondre Borel, TE Brandon Bostick, QB B.J. Coleman, FB Nic Cooper, T Andrew Datko, C/G Tommie Draheim, C/G Sampson Genus, WR Curenski Gilleylen, WR Tori Gurley, DE Lawrence Guy, S Anthony Levine, CB Otis Merrill, WR Dale Moss, RB Marc Tyler and G Greg Van Roten, Feleased DT Daniel Muir and G/T Reggie Wells; Placed T Derek Sherrod (leg) on physically unable to perform; Placed LB Vic So'oto (ankle) on injured reserve Signed WR Diondre Borel, TE Brandon Bostick, DB B.J. Colleman, T Andrew Datko, DE Lawrence Guy, G Chris Scott, RB Marc Tyler and G Greg Van Roten to practice squad Activated LB Erik Walden from reserve/Suspended list; Waived CB 12/1 Placed TE Andrew Quarless (knee) and S Sean Richardson (neck) on injured reserve; Signed RB DuJuan Harris and WR Jeremy Ross to active roster roster
Placed RB Johnny White (concussion)
on injured reserve; Signed RB Ryan
Grant; Signed 176 Shea Allard and S
Chaz Powell to practice squad
Signed DT Jordan Miller to active
roster; Waived LB Vic So'oto
Signed LB Vic So'oto to practice

12/13

reserve/suspended list; Waived CB Brandian Ross Signed CB Brandian Ross to practice squad; Waived RB Marc Tyler from

practice squad
CB Brandian Ross signed by Oakland
Raiders from practice squad
Signed CB James Nixon to practice

squad Activated DE Mike Neal from exempt

Released DE Phillip Merling
Placed RB Cedric Benson on injured
reserve (foot) - designated for return
Signed G Greg Van Roten to active

roster Claimed RB Johnny White off waivers from Buffalo Bills; Placed RB Brandon Saine on injured reserve (knee)

Sallie of Higher testere (killer)
Placed LB D.J. Smith on injured
reserve (knee); DE Lawrence Guy
signed by Indianapolis Colts from
practice squad; Signed WR Jeremy
Ross and DE Drew Vanderlin to prac-

NOS and DE Drew Values in the practice squad Signed DT Jordan Miller to practice squad; Waived G Chris Scott and DE Drew Vanderlin from practice squad Placed WR Diondre Borel on practice squadfinitural; Signed G Justin tice squad/injured; Signed G Justin Cheadle and RB DuJuan Harris to

practice squad Activated LB Frank Zombo from 11/3 Activated LB Frank Zombo from reserve/physically unable to perform 11/7 Activated TE Andrew Quarless from reserve/physically unable to perform; Placed LB Nick Perry on injured reserve (wrist) 11/12 Placed T Bryan Bulaga on injured reserve (hip); Signed LB Vic So'oto 11/19 Signed G Joe Gibbs to practice squad; Waived G Justin Cheadle from practice squad

squad

squad LB Vic So'oto signed by Washington Redskins from practice squad; Signed CB Otis Merrill to practice squad Signed LB Micah Johnson to practice squad; Waived CB Otis Merrill from 12/31

1/8

squad: Waived CB Otis Merrill from practice squad Signed C Garth Gerhart to practice squad; Waived T/G Shea Allard Signed TE Brandon Bostick, QB B.J. Coleman, T Andrew Datko, C Garth Gerhart, G De Gibbs, LB Micah Johnson, CB James Nixon and S Chaz Powell Powell

Powell
Signed T Kevin Hughes
Released DB Charles Woodson
Released C Jeff Saturday
Re-signed LB Robert Francois 2/1 2/15 2/15 2/19 3/16 3/21 3/26 4/2 4/9

Re-signed LB Robert Frâncois Re-signed LB Brad Jones Signed K Giorgio Tavecchio Signed CB Loyce Means Signed TE Matthew Mulligan Re-signed C/G Evan Dietrich-Smith Signed WR Sederrik Cunningham Signed LB Clay Matthews to contract extension Waived RB Brandon Saine and LB D I Smith 4/15 4/17 4/24

4/26

D.J. Smith Signed OB Aaron Rodgers to contract extension Walved G Joe Gibbs Signed T David Bakhtiari, LB Sam Barrington, DE Josh Boyd, QB Matt Brown, WR Kevin Dorsey, RB Johnathan Franklin, CB Micah Hyde, WR Charles Johnson, C Patrick Lewis, LB Andy Mulumba, LB Mate Palmer, RB Angelo Pease, DT Gilbert Peña, FB Ryan Roberson, TE Jake Stoneburner, G Lane Taylor, T JC Tretter and WR Myles White Signed FB Jonathan Amosa. LB Jarvis

5/13

Nighes Wille Signed FB Jonathan Amosa, LB Jarvis Reed, LB Donte Savage, CB Brandon Smith and WR Tyrone Walker; Waived LB Micah Johnson and FB Ryan Roberson Signed WR Alex Gillett

5/22 5/28 5/30 6/3 6/11 6/17 Signed WK Alex Gillett Signed S David Fulton Signed RB Eddie Lacy Re-signed CB Sam Shields Signed WR Terrell Sinkfield Released LB Desmond Bishop

51 SMITH, D.J.....LB 44 STARKS, James.....RB

2012 NFL STANDINGS

AMERICAN FOOTBALL CONFERENCE

AFC East W yz-New England Patriots	<u>L</u> 4 9 10 10	<u>T</u> 0 0 0 0	Pct. .750 .438 .375 .375	PF 557 288 281 344	PA 331 317 375 435	Home 6-2 5-3 3-5 4-4	Road 6-2 2-6 3-5 2-6	AFC 11-1 5-7 4-8 5-7	NFC 1-3 2-2 2-2 1-3	6-0 2-4 2-4 2-4
AFC North W y-Baltimore Ravens. 10 x-Cincinnati Bengals 10 Pittsburgh Steelers 8 Cleveland Browns 5	<u>L</u> 6 6 8 11	<u>T</u> 0 0 0 0	Pct. .625 .625 .500 .313	PF 398 391 336 302	PA 344 320 314 368	Home 6-2 4-4 5-3 4-4	Road 4-4 6-2 3-5 1-7	8-4 7-5 5-7 5-7	2-2 3-1 3-1 0-4	DIV 4-2 3-3 3-3 2-4
AFC SouthWy-Houston Texans.12x-Indianapolis Colts11Tennessee Titans6Jacksonville Jaguars2	<u>L</u> 4 5 10 14	<u>T</u> 0 0 0 0	Pct. .750 .688 .375 .125	PF 416 357 330 255	PA 331 387 471 444	Home 6-2 7-1 4-4 1-7	6-2 4-4 2-6 1-7	AFC 10-2 8-4 5-7 2-10	2-2 3-1 1-3 0-4	5-1 4-2 1-5 2-4
AFC West W *yz-Denver Broncos	<u>L</u> 3 9	<u>T</u> 0 0	Pct. .813 .438	PF 481 350	PA 289 350	Home 7-1 3-5	Road 6-2 4-4	AFC 10-2 7-5	3-1 0-4	6-0 4-2

NATIONAL FOOTBALL CONFERENCE

NFC East W	L	I	Pct.	PF	PA	<u>Home</u>	Road	NFC	AFC	DIV
y-Washington Redskins 10	6	0	.625	436	388	5-3	5-3	8-4	2-2	5-1
New York Giants9	7	0	.563	429	344	6-2	3-5	8-4	1-3	3-3
Dallas Cowboys 8	8	0	.500	376	400	4-4	4-4	5-7	3-1	3-3
Philadelphia Eagles4	12	0	.250	280	444	2-6	2-6	2-10	2-2	1-5
NFC North W	L	I	Pct.	PF	PA	Home	Road	NFC	AFC	DIV
y-Green Bay Packers 11	5	0	.688	433	336	7-1	4-4	8-4	3-1	5-1
x-Minnesota Vikings10	6	0	.625	379	348	7-1	3-5	7-5	3-1	4-2
Chicago Bears10	6	0	.625	375	277	5-3	5-3	7-5	3-1	3-3
Detroit Lions4	12	0	.250	372	437	2-6	2-6	3-9	1-3	0-6
NFC South W	L	I	Pct.	PF	PA	Home	Road	NFC	AFC	DIV
*yz-Atlanta Falcons13	3	0	.813	419	299	7-1	6-2	9-3	4-0	3-3
Carolina Panthers 7	9	0	.438	357	363	3-5	4-4	5-7	2-2	3-3
New Orleans Saints 7	9	0	.438	461	454	4-4	3-5	5-7	2-2	3-3
Tampa Bay Buccaneers 7	9	0	.438	389	394	3-5	4-4	4-8	3-1	3-3
NFC West W	L	I	Pct.	PF	PA	Home	Road	NFC	AFC	DIV
yz-San Francisco 49ers 11	4	1	.719	397	273	6-1-1	5-3	7-4-1	4-0	3-2-1
x-Seattle Seahawks11	5	0	.688	412	245	8-0	3-5	8-4	3-1	3-3
St. Louis Rams7	8	1	.469	299	348	4-4	3-4-1	6-5-1	1-3	4-1-1
Arizona Cardinals 5	11	0	.313	250	357	4-4	1-7	3-9	2-2	1-5

x - clinched playoff berth

Wild Card Playoffs

HOUSTON 19, Cincinnati 13

BALTIMORE 24, Indianapolis 9

2012 NATIONAL FOOTBALL LEAGUE PLAYOFFS

AFC

Divisional Playoffs Baltimore 38, DENVER 35 (2 OT)

NEW ENGLAND 41, Houston 28

Conference Championship Baltimore 28, NEW ENGLAND 13 **NFC**

Wild Card Playoffs GREEN BAY 24, Minnesota 10 Seattle 24, WASHINGTON 14

Divisional Playoffs SAN FRANCISCO 45, Green Bay 31 ATLANTA 30, Seattle 28

Conference Championship San Francisco 28, ATLANTA 24


Super Bowl XLVII

Baltimore 34, San Francisco 31 at Mercedes-Benz Superdome; New Orleans

Home playoff teams in CAPS

y - clinched division title

z - clinched first-round bye * - clinched homefield advantage







RECORDS & HISTORY



INDIVIDUAL RECORDS

Regular-Season Games Only

SERVICE

Most Seasons, Head Coach

- Earl L. "Curly" Lambeau, 1919-49
 - Vince Lombardi, 1959-67 Bart Starr, 1975-83
- Mike Holmgren, 1992-98 Mike McCarthy, 2006-12

Most Seasons, Active Player

- 16 Bart Starr, 1956-71 Brett Favre, 1992-2007
- 15 Ray Nitschke, 1958-72
- 14 Forrest Gregg, 1956, 1958-70 Donald Driver, 1999-2012
- 13 Charles "Buckets" Goldenberg, 1933-45 Dave Hanner, 1952-64

Most Games Played

- 255 Brett Favre, 1992-2007 (16 seasons)
- Donald Driver, 1999-2012 (14 seasons)
- Bart Starr, 1956-71 (16 seasons)
- Ray Nitschke, 1958-72 (15 seasons)
- William Henderson, 1995-2006 (12 seasons) 188
- Forrest Gregg, 1956, 1958-70 (14 seasons) 187 LeRoy Butler, 1990-2001 (12 seasons) 181
- Ed West, 1984-94 (11 seasons)
- Rob Davis, 1997-2007 (11 seasons) 166
- Willie Wood, 1960-71 (12 seasons)
- 165 Chad Clifton, 2000-11 (12 seasons)
- 164 Robert Brown, 1982-92 (11 seasons)
- Larry McCarren, 1973-84 (12 seasons) Ron Hallstrom, 1982-92 (11 seasons)
- 160 Dave Hanner, 1952-64 (13 seasons)
- Mark Lee, 1980-90 (11 seasons) 157 156
- Ken Ruettgers, 1985-96 (12 seasons) Frank Winters, 1992-2002 (11 seasons)

Most Consecutive Games Played

- 255 Brett Favre, 1992-2007
- Forrest Gregg, 1956, 1958-70 187 Rob Davis, 1997-2007 167
- 166 Willie Wood, 1960-71
- Larry McCarren, 1973-84 162
- 150 Boyd Dowler, 1959-69
- 144 Ryan Longwell, 1997-2005
- 140 Fred Carr, 1968-77
- Bill Forester, 1953-63 138 Willie Davis, 1960-69
- James Lofton, 1978-86
- Jim Ringo, 1954-63
- 121 Larry Craig, 1939-49

SCORING

Most Seasons Leading League

- Don Hutson, 1940-44
 - Paul Hornung, 1959-61
 - Chester Marcol, 1972, 1974

Most Consecutive Seasons Leading League

- *5 Don Hutson, 1940-44
- 3 Paul Hornung, 1959-61

Most Consecutive Seasons Leading Team

- 9 Ryan Longwell, 1997-2005 4 Ted Fritsch, 1946-49
 - Don Hutson, 1939-45
- 6 Mason Crosby, 2007-12
- 5 Verne Lewellen, 1926-30 Fred Cone, 1953-57 Chris Jacke 1989-93

Paul Hornung, 1958-61 Don Chandler 1965-67

Chester Marcol, 1972-74 Jan Stenerud, 1981-83 Al Del Greco, 1984-86

Most Points, Career

- 1,054 Ryan Longwell, 1997-2005 (9 seasons; 376 PAT, 226 FG)
- 823 Don Hutson, 1935-45 (11 seasons; 105 TD, 172 PAT, 7 FG)
- Chris Jacke, 1989-96 (8 seasons; 301 PAT, 173 FG)
- 762 Mason Crosby, 2007-12 (6 seasons; 306 PAT, 152 FG) 760 Paul Hornung, 1957-62, 1964-66 (9 seasons; 62 TD, 190 PAT, 66 FG)

Most Points, Season

- 176 Paul Hornung, 1960 (15 TD, 41 PAT, 15 FG)
- 146 Paul Hornung, 1961 (10 TD, 41 PAT, 15 FG)
- 141 Mason Crosby, 2007 (48 PAT, 31 FG)
- 140 Mason Crosby, 2011 (68 PAT, 24 FG)

138 Don Hutson, 1942 (17 TD, 33 PAT, 1 FG) Most Points, No Touchdowns, Season

- 141 Mason Crosby, 2007
- 140 Mason Crosby, 2011

Gregg

- 131 Ryan Longwell, 2000
- 129 Mason Crosby, 2009
- 128 Chester Marcol, 1972 Chris Jacke, 1993
- Ryan Longwell, 1998, 2002 Mason Crosby, 2008
- 120 Ryan Longwell, 1997, 2003, 2004
- 115 Jan Stenerud, 1983
- 114 Chris Jacke, 1996
- 113 Ryan Longwell, 1999 Mason Crosby, 2012
- 112 Mason Crosby, 2010
- 109 Dave Rayner, 2006
- 108 Chris Jacke, 1989

Most Seasons, 100 or More Points 8 Ryan Longwell, 1997-2004

- 6 Mason Crosby, 2007-12
- Paul Hornung, 1960-61, 1964
- Chris Jacke, 1989, 1993, 1996 Don Hutson, 1942-43
- Jan Stenerud, 1981, 1983
- Ted Fritsch, 1946 Jim Taylor, 1962 Chester Marcol, 1972
- Sterling Sharpe, 1994 Ahman Green, 2003

Dave Rayner, 2006 Most Consecutive Seasons, 100 or More Points

- 8 Ryan Longwell, 1997-2004
 - 6 Mason Crosby, 2007-12
 - 2 Don Hutson, 1942-43

Paul Hornung, 1960-61 Most Points, Rookie, Season

- 141 Mason Crosby, 2007 108 Chris Jacke, 1989 Billy Howton, 1952 128 Chester Marcol, 1972 78
- 120 Ryan Longwell, 1997 Al Del Greco, 1984

ALL-TIME TWO-POINT CONVERSIONS (22)

Conversion	<u>Play</u>	Date, Opp.	Conversion
J.Nelson	Rec. from A.Rodgers	Sept. 9, 2012, vs. SF	B.Franks
B.Jackson	Rec. from A.Rodgers	Dec. 20, 2009, at Pit.	A.Freeman
G.Jennings	Rec. from A.Rodgers	Dec. 13, 2009, at ChiB	D.Driver
G.Jennings	Rec. from A.Rodgers	Sept. 13, 2009, vs. ChiB	T.Davis
G.Jennings	Rec. from A.Rodgers	Nov. 30, 2008, vs. Car.	C.Bradford
R.Martin	Rec. from A.Rodgers	Nov. 24, 2008, at NO	A.Freeman
R.Ferguson	Rec. from B.Favre	Oct. 3, 2005, at Car.	D.Levens
D.Martin	Rec. from B.Favre	Oct. 3, 2005, at Car.	E.Bennett
D.Driver	Rec. from B.Favre	Dec. 19, 2004, vs. Jax.	E.Bennett
R.Ferguson	Rec. from B.Favre	Oct. 31, 2004, at Was.	M.Chmura
B.Franks	Rec. from B.Favre	Dec. 7, 2003, vs. ChiB	E.West

Conversion	Play	Date, Opp.
B.Franks	Rec. from B.Favre	Sept. 7, 2003, vs. Min.
A.Freeman	Rec. from B.Favre	Sept. 30, 2001, at Car.
D.Driver	Rec. from B.Favre	Oct. 8, 2000, at Det.
T.Davis	Rec. from B.Favre	Sept. 10, 2000, at Buf.
C.Bradford	Rec. from B.Favre	Nov. 21, 1999, vs. Det.
A.Freeman	Rec. from B.Favre	Nov. 9, 1998, at Pit.
D.Levens	Rec. from B.Favre	Sept. 1, 1997, vs. ChiB
E.Bennett	Rec. from B.Favre	Dec. 15, 1996, at Det.
E.Bennett	Rec. from B.Favre	Oct. 14, 1996, vs. SF
M.Chmura	Rec. from T.Detmer	Nov. 5, 1995, at Min.
F West	Rec from R Favre	Sent 11 1004 vs Mia

Since 1994, when the NFL implemented the two-point conversion, the Packers are 22 for 39 (.564); opponents are 34 for 69 (.493).



Longwell

Most Points, Game

- 33 Paul Hornung, vs. BalC, Oct. 8, 1961 (4 touchdowns, 6 extra points, 1 field goal)
- Don Hutson, vs. Det., Oct. 7, 1945 (4 touchdowns, 7 extra points)
- Paul Hornung, at BalC, Dec. 12, 1965 (5 touchdowns)
- Paul Hornung, vs. Min., Sept. 16, 1962 (3 touchdowns, 4 extra points, 2 field goals)

Most Points, Quarter

*29 Don Hutson, vs. Det., Oct. 7, 1945

(second quarter; 4 TD, 5 PAT)

- Most Consecutive Games Scoring 144 Ryan Longwell (Week 1, 1997 - Week 17, 2005)
 - 96 Mason Crosby (Week 1, 2007 Week 17, 2012)
 - Jan Stenerud (4 in 1980, 16 in '81, 9 in '82, 16 in '83)
 - Don Chandler, 1965-67 (14 in 1965, 14 in '66, 14 in '67) Chris Jacke, 1991-94 (9 in 1991, 16 in '92, 16 in '93, 1 in '94)
 - 41 Al Del Greco, 1984-86 (9 in 1984, 16 in '85, 16 in '86)
 - 40 Don Hutson, 1940-44 (2 in 1940, 11 in '41, 11 in '42, 10 in '43, 6 in '44)

OVERALL TOUCHDOWNS

Most Seasons Leading League

*8 Don Hutson, 1935-38, 1941-44

Most Consecutive Seasons Leading League

*4 Don Hutson, 1935-38 Don Hutson, 1941-44

Most Seasons Leading Team

- 11 Don Hutson, 1935-45
- 5 Verne Lewellen, 1926-30 Jim Taylor, 1959, 1961-64 Sterling Sharpe, 1989-90, 1992-94
- Ahman Green, 2000-03
- 3 Billy Howton, 1952, 1956-57 Donny Anderson, 1967, 1970-71 Barty Smith, 1976-77, 1979 Paul Coffman, 1979, 1983-84 Dorsey Levens, 1996-97, 1999 Greg Jennings, 2007-08, 2010

Most Consecutive Seasons Leading Team

- 11 Don Hutson, 1935-45
- 5 Verne Lewellen, 1926-30
- Jim Taylor, 1961-64 Ahman Green, 2000-03
- 3 Sterling Sharpe, 1992-94

Most Touchdowns, Career

- 105 Don Hutson, 1935-45 (11 seasons)
- 91 Jim Taylor, 1958-66 (9 seasons)
- 68 Ahman Green, 2000-06, 2009 (8 seasons)
- Sterling Sharpe, 1988-94 (7 seasons)
- 62 Paul Hornung, 1957-62, 1964-66 (9 seasons) Donald Driver, 1999-2012 (14 seasons)

Most Touchdowns, Season

- 20 Ahman Green, 2003 16
- 19 Jim Taylor, 1962
- Jim Taylor, 1961 Paul Hornung, 1960
- 18 Sterling Sharpe, 1994
- Jim Taylor, 1964

Hornung

- 17 Don Hutson, 1942
- Jordy Nelson, 201

Most Touchdowns, Rookie, Season

- 13 Billy Howton, 1952
- Max McGee, 1954
- 8 Gerry Ellis, 1980
- Don Hutson, 1935 Dave Hampton, 1969

Samkon Gado, 2005 Most Touchdowns, Game

- 5 Paul Hornung, at BalC, Dec. 12, 1965 Don Hutson, vs. Det., Oct. 7, 1945
- Paul Hornung, vs. BalC, Oct. 8, 1961 Jim Taylor, at CleB, Oct. 15, 1961 Jim Taylor, at ChiB, Nov. 4, 1962 Jim Taylor, at Phi., Nov. 11, 1962 Donny Anderson, vs. CleB, Nov. 12, 1967
- Terdell Middleton, vs. Sea., Oct. 15, 1978 Sterling Sharpe, at TB, Oct. 24, 1993
- Sterling Sharpe, at DalC, Nov. 24, 1994 Dorsey Levens, vs. Ari., Jan. 2, 2000
 - * holds or shares NFL record

Most Consecutive Games Scoring Touchdown

- 7 Don Hutson, 1941-42 Don Hutson, 1943-44 Paul Hornung, 1960
- Ahman Green, 2003 Clarke Hinkle, 1937 Billy Howton, 1956 Terdell Middleton, 1978 Brent Fullwood, 1988 Sterling Sharpe, 1994 Ahman Green, 2000-01 Ryan Grant, 2007
- 5 Don Hutson, 1942 Chuck Sample, 1942 Billy Howton, 1952 Fred Cone, 1953 Tobin Rote, 1956 Jim Taylor, 1961 Jim Taylor, 1964 Dave Hampton, 1969 Antonio Freeman, 1998-99 Ahman Green, 2003-04 Greg Jennings, 2007

POINTS AFTER TOUCHDOWN

Most Seasons Leading League

3 Don Hutson, 1941-42, 1945

Most Seasons Leading Team

- Ryan Longwell, 1997-2005
 - Chris Jacke, 1989-96
 - Fred Cone, 1951-57
 - Chester Marcol, 1972-74, 1976-79
 - Don Hutson, 1940-45 Mason Crosby, 2007-12

Most Consecutive Seasons Leading Team

- Ryan Longwell, 1997-2005
- Chris Jacke, 1989-96
- Fred Cone, 1951-57
- Don Hutson, 1940-45 Mason Crosby, 2007-12
- Cub Buck, 1922-25 Paul Hornung, 1958-61 Chester Marcol, 1976-79

Most (Kicking) PAT Attempted, Career

- 380 Rvan Longwell, 1997-2005
- Mason Crosby, 2007-12
- Chris Jacke, 1989-96 306 214 Fred Cone, 1951-57
- 194 Paul Hornung, 1957-62, 1964-66

Most (Kicking) PAT Attempted, Season

- Mason Crosby, 2011
- 53 Chris Jacke, 1996
- Jan Stenerud, 1983 Ryan Longwell, 2003
- Mason Crosby, 2012

Most (Kicking) PAT Attempted, Game

- 8 Don Hutson, vs. Det., Oct. 7, 1945 Don Chandler, vs. Atl., Oct. 23, 1966
- Don Hutson, vs. ChiC, Nov. 1, 1942 Paul Hornung, at CleB, Oct. 15, 1961 Paul Hornung, vs. ChiB, Sept. 30, 1962 Jerry Kramer, at Phi., Nov. 11, 1962 Don Chandler, vs. CleB, Nov. 12, 1967 Jan Stenerud, vs. TB, Oct. 2, 1983 Ryan Longwell, vs. Ari., Jan. 2, 2000 Ryan Longwell, vs. NO, Oct. 9, 2005 Mason Crosby, vs. Den., Oct. 2, 2011

Mason Crosby, vs. Ten., Dec. 23, 2012 Most (One-Point) Points After Touchdown, Career

- 376 Ryan Longwell, 1997-2005
- Mason Crosby, 2007-12
- Chris Jacke, 1989-96
- 200 Fred Cone, 1951-57
- 190 Paul Hornung, 1957-62, 1964-66

Most (One-Point) Points After Touchdown, Season

- Mason Crosby, 2011 (69 attempts)
- Jan Stenerud, 1983 (52 attempts) Chris Jacke, 1996 (53 attempts)
- Ryan Longwell, 2003 (51 attempts)

Mason Crosby, 2012 (50 attempts) Most (One-Point) Points After Touchdown, Game

- 8 Don Chandler, vs. Atl., Oct. 23, 1966 Don Hutson, vs. Det., Oct. 7, 1945 Paul Hornung, at CleB, Oct. 15, 1961 Paul Hornung, vs. ChiB, Sept. 30, 1962 Jerry Kramer, at Phi., Nov. 11, 1962 Don Chandler, vs. CleB, Nov. 12, 1967 Jan Stenerud, vs. TB, Oct. 2, 1983
 - Ryan Longwell, vs. Ari., Jan. 2, 2000 Ryan Longwell, vs. NO, Oct. 9, 2005
 - Mason Crosby, vs. Den., Oct. 2, 2011 Mason Crosby, vs. Ten., Dec. 23, 2012



INDIVIDUAL RECORDS

Most Consecutive (Kicking) Points After Touchdown

- 156 Ryan Longwell, 2001-05 100 Mason Crosby, 2007-09
- 134 Chris Jacke, 1990-94 99 Paul Hornung, 1960-62, 1964 104 Ryan Longwell, 1999-2001 87 Chris Jacke, 1994-96

Highest (Kicking) PAT Percentage, Career (100 attempts)

- Mason Crosby (306/308) 98.95 Rvan Longwell (376/380)
- Chris Jacke (301/306) 98.37
- Al Del Greco (112/114) 98 25
- Paul Hornung (190/194) 97.94

Most (Kicking) PAT, No Misses, Season

- 52 Jan Stenerud, 1983
- Ryan Longwell, 2003
- Mason Crosby, 2012
- Ryan Longwell, 1997 Ryan Longwell, 2004 Mason Crosby, 2007

Most (Kicking) PAT, No Misses, Game 8 Don Chandler, vs. Atl., Oct. 23, 1966 Don Hutson, vs. Det., Oct. 23, 1966 Paul Hornung, at CleB, Oct. 7, 1945 Paul Hornung, at CleB, Oct. 15, 1961 Paul Hornung, vs. ChiB, Sept. 30, 1962 Jerry Kramer, at Phi., Nov. 11, 1962 Don Chandler, vs. CleB, Nov. 12, 1967 Jan Stenerud, vs. TB, Oct. 2, 1983 Ryan Longwell, vs. Ari., Jan. 2, 2000 Ryan Longwell, vs. NO, Oct. 9, 2005 Mason Crosby, vs. Den., Oct. 2, 2011



Mason Crosby, vs. Ten., Dec. 23, 2012 Most Two-Point Conversions, Career (since 1994)

- Greg Jennings, 2006-12 Edgar Bennett, 1994-96

Antonio Freeman, 1995-2001, 2003

Donald Driver, 1999-2012 Bubba Franks, 2000-07 Robert Ferguson, 2001-06

Most Two-Point Conversions, Season

- Edgar Bennett, 1996 Bubba Franks, 2003
- Greg Jennings, 2009

 Most Two-Point Conversions, Game
 - 1 22 times (last: Jordy Nelson, vs. SF, Sept. 9, 2012)

FIELD GOALS

Most Seasons Leading Team

- 9 Ryan Longwell, 1997-2005
- Chris Jacke, 1989-96
- Ted Fritsch, 1942, 1945-46, 1948-50 Fred Cone, 1951, 1953-57 Chester Marcol, 1972-74, 1976-78 Mason Crosby, 2007-12
- Clarke Hinkle, 1933, 1937-38, 1940-41
- Paul Hornung, 1958-61, 1964
- 4 Cub Buck, 1922-25

Most Consecutive Seasons Leading Team

- 9 Ryan Longwell, 1997-2005
- Chris Jacke, 1989-96
- Mason Crosby, 2007-12
- Fred Cone, 1953-57
- 4 Cub Buck, 1922-25

Paul Hornung, 1958-61 Most Field Goals Attempted, Career

- 277 Ryan Longwell, 1997-2005
- 224 Chris Jacke, 1989-96
- 198 Mason Crosby, 2007-12
- 195 Chester Marcol, 1972-80 140 Paul Hornung, 1957-62, 1964-66

Most Field Goals Attempted, Season

- 48 Chester Marcol, 1972 38 Paul Hornung, 1964 39 Chester Marcol, 1974 Ryan Longwell, 2000
 - Mason Crosby, 2007 37 Chris Jacke, 1993

Most Field Goals Attempted, Game

6 Paul Hornung, at Pit., Oct. 30, 1960 Chester Marcol. at CleB. Sept. 17, 1972 Chester Marcol, vs. DalC, Oct. 1, 1972 Chester Marcol, vs. Det., Dec. 3, 1972 Chester Marcol, vs. Det., Sept. 29, 1974

Chester Marcol, at Min., Nov. 17, 1974 Most Field Goals, Career

- 226 Ryan Longwell, 1997-2005
- Chris Jacke, 1989-96
- 152 Mason Crosby, 2007-12
- 120 Chester Marcol, 1972-80 Paul Hornung, 1957-62, 1964-66

Most Field Goals, Season

- 33 Chester Marcol, 1972 (48 att.) Ryan Longwell, 2000 (38 att.)
- Chris Jacke, 1993 (37 att.) Mason Crosby, 2007 (39 att.)
- 29 Ryan Longwell, 1998 (33 att.)

Most Field Goals, Rookie, Season

- 33 Chester Marcol, 1972
- 22 Chris Jacke, 1989
- Joe Danelo, 1975 31 Mason Crosby, 2007 11
- 24 Ryan Longwell, 1997 Al Del Greco, 1984 9

Most Field Goals, Game

- 5 Chris Jacke, at LARd, Nov. 11, 1990 Chris Jacke, vs. SF, Oct. 14, 1996 Ryan Longwell, at Ari., Sept. 24, 2000
- 34 times (most: Ryan Longwell, 8; active: Mason Crosby, 6; last: Crosby, vs. Oak., Dec. 11, 2011)

Most Field Goals, Quarter

3 Paul Hornung, at Pit., Oct. 30, 1960 (1st Qtr.) Chester Marcol, vs. Det., Dec. 3, 1972 (1st Qtr.) Chris Jacke, at Min., Nov. 5, 1995 (2nd Qtr.) Mason Crosby, vs. Det., Oct. 18, 2009 (2nd Qtr.)

Most Consecutive Games Scoring Field Goals 10 Fred Cone, 1955

- 15 Ryan Longwell, 2004-05
- 14 Ryan Longwell, 1997-98
- 12 Jan Stenerud, 1980-81 Chris Jacke, 1991-92
- Mason Crosby, 2007
- 11 Ryan Longwell, 2000
- Most Consecutive Field Goals 23 Mason Crosby, 2010-11 14
 - Chris Jacke, 1993

 - 15 Chris Jacke, 1989-90
- Ryan Longwell, 2002
 - Ryan Longwell, 2002-03

Chris Jacke, 1989-90

Mason Crosby, 2009

Ryan Longwell, 2001-02

Chris Jacke, 1993

- Ryan Longwell, 1997-98
- Ryan Longwell, 2000

GAME-WINNING/GAME-SAVING FG, SINCE 1970

Kicker	Date	Орр	Yards	Made score	Final
M.Crosby	12/04/11	atNYG	31	38-35	W. 38-35
M.Crosby	11/02/08	atTen.	38	13-13	L, 13-16+
M.Crosby	09/09/07	Phi.	42	16-13	W, 16-13
D.Rayner	12/21/06	Min.	44	9-7	W, 9-7
R.Longwell	12/11/05	Det.	28	16-13+	W, 16-13+
R.Longwell	12/11/05	Det.	39	13-13	W, 16-13+
R.Longwell	12/24/04	atMin.	29	34-31	W, 34-31
R.Longwell	12/12/04	Det.	23	16-13	W, 16-13
R.Longwell	11/21/04	atHouT	46	16-13	W, 16-13
R.Longwell	11/14/04	Min.	33	34-31	W, 34-31
R.Longwell	09/08/02	Atl.	34	37-34+	W, 37-34+
R.Longwell	12/24/00	TB	22	17-14+	W, 17-14+
R.Longwell	10/15/00	SF	35	31-28	W, 31-28
R.Longwell	09/17/00	Phi.	38	6-3	W, 6-3
R.Longwell	12/27/98	atChiB	18	16-13	W, 16-13
C.Jacke	10/14/96	SF	53	23-20+	W, 23-20+
C.Jacke	10/14/96	SF	31	20-20	W, 23-20+
C.Jacke	11/14/93	atNO	36	19-17	W, 19-17
C.Jacke	11/15/92	Phi.	41	27-24	W, 27-24
C.Jacke	09/06/92	Min.	24	20-20	L, 20-23+
C.Jacke	09/15/91	TB	22	15-13	W, 15-13
C.Jacke	12/03/89	atTB	47	17-16	W, 17-16
C.Jacke	10/29/89	Det.*	38	23-20+	W, 23-20+
<u>C.Jacke</u>	10/01/89	Atl.*	22	23-21	W, 23-21
A.Del Greco	10/25/87	atDet.	45	34-33	W, 34-33
M.Zendejas	10/11/87	Det.	45	16-16	L, 16-19+
A.Del Greco	12/15/85	atDet.	27	26-23	W, 26-23
A.Del Greco	10/13/85	Min.*	22	20-17	W, 20-17
J.Stenerud J.Stenerud	12/12/83 12/12/83	at IB at TB	23 23	12-9+ 9-9	W, 12-9+ W, 12-9+
J.Stenerud J.Stenerud	12/12/83	ChiB	19	31-28	W, 12-9+ W, 31-28
J.Stenerud J.Stenerud	10/17/83	Was.	20	48-47	W, 48-47
J.Stenerud	09/18/83	LARm ³		27-24	W, 40-47 W, 27-24
J.Stenerud	09/10/83	atHouO	42	41-38+	W, 41-38+
J.Stenerud	11/08/81	NYG*	23	26-24	W, 26-24
C.Marcol	10/29/78	TB	48	9-7	W, 9-7
C.Marcol	09/29/74	Det.*	22	21-19	W, 21-19
C.Marcol	10/07/73	atNYG ^{&}	32	16-14	W, 16-14
C.Marcol	09/23/73	Det.	24	9-9	T. 9-9
C.Marcol	10/08/72	atChiB	37	20-17	W, 20-17
C.Marcol	10/01/72	Dal.*	22	16-13	W, 16-13
T.Webster	12/05/71	atStLC	27	16-16	T, 16-16
L.Michaels	11/07/71	atChiB	22	17-14	W, 17-14
D.Livingston	10/12/70	atSD	14	22-20	W, 22-20
*Milwaukee		^{&} at New H	laven,		

Bennett

Longest Field Goal

- 58 Mason Crosby, at Min., Oct. 23, 2011
- Mason Crosby, at Phi., Sept. 12, 2010 Mason Crosby, at Atl., Oct. 9, 2011
- 54 Chris Jacke, at Det., Jan. 2, 1994 Ryan Longwell, at Ten., Dec. 16, 2001 Dave Rayner, at Phi., Oct. 2, 2006 Mason Crosby, vs. ChiB, Sept. 13, 2012
- 53 10 times (last: Mason Crosby, vs. ChiB, Nov. 16, 2008)

Highest Field Goal Percentage, Career (50 att.)

- 81.59 Ryan Longwell (226/277)
- 80.82 Jan Stenerud (59/73)
- 77.23 Chris Jacke (173/224)
- 76.77 Mason Crosby (152/198)
- 66.67 Al Del Greco (50/75)

Highest Field Goal Percentage, Season (1 att./game)

- 91.67 Jan Stenerud, 1981 (22/24)
- 88.46 Ryan Longwell, 2003 (23/26)
- 87.88 Ryan Longwell, 1998 (29/33)
- 86.84 Ryan Longwell, 2000 (33/38)
- 85.71 Ryan Longwell, 2004 (24/28)
- 85.71 Mason Crosby, 2011 (24/28)

Most Field Goals, No Misses, Game

5 Chris Jacke, at LARd, Nov. 11, 1990 Chris Jacke, vs. SF, Oct. 14, 1996 Ryan Longwell, at Ari., Sept. 24, 2000

Most Field Goals, 50 or More Yards, Career

- 17 Chris Jacke, 1989-96
- 14 Mason Crosby, 2007-12
- 13 Ryan Longwell, 1997-2005
- 3 Chester Marcol, 1972-80
- 2 Ted Fritsch, 1942-50 Paul Hornung, 1957-62, 1964-66 Jan Stenerud, 1980-83 Al Del Greco, 1984-87

Most Field Goals, 50 or More Yards, Season

- 6 Chris Jacke, 1993 2 Chester Marcol, 1972
- 4 Ryan Longwell, 2005
- 3 Chris Jacke, 1995 Ryan Longwell, 2000 Mason Crosby, 2007 Mason Crosby, 2008
- Jan Stenerud, 1981
 - Al Del Greco, 1986 Chris Jacke, 1990
 - Chris Jacke, 1992 Ryan Longwell, 2004 Mason Crosby, 2009
 - Mason Crosby, 2010 Mason Crosby, 2011 Mason Crosby, 2012

Most Field Goals, 50 or More Yards, Game

2 Ryan Longwell, at Atl., Nov. 13, 2005

SAFETIES

Most Safeties, Career

- 2 Willie Davis, 1960-69 Tim Harris, 1986-90
- Most Safeties, Season
- *2 Tim Harris, 1988

Most Safeties, Game

1 23 times

(last: Holding penalty in end zone, at Ari., Jan. 3, 2010)

RUSHING

ATTEMPTS, RUSHING

Most Seasons Leading League

- 2 Jim Taylor, 1960, 1962
- 1 Clarke Hinkle, 1941

Most Seasons Leading Team

- 8 Clarke Hinkle, 1932-34, 1937-41
- Jim Taylor, 1960-66
- 6 Ahman Green, 2000-04, 2006
- 5 John Brockington, 1971-75
- Tony Canadeo, 1943, 1948-50 Ryan Grant, 2007-09, 2011
 - * holds or shares NFL record

Most Consecutive Seasons Leading Team

- 7 Jim Taylor, 1960-66
- 5 Clarke Hinkle, 1937-41 John Brockington, 1971-75
- Ahman Green, 2000-04 3 Clarke Hinkle, 1932-34
- Ted Fritsch, 1944-46 Tony Canadeo, 1948-50 Edgar Bennett, 1994-96 Dorsey Levens, 1997-99 Rvan Grant, 2007-09



Most Attempts, Career

- 1,851 Ahman Green, 2000-06, 2009 (8 seasons)
- 1,811 Jim Taylor, 1958-1966 (9 seasons)
- 1,293 John Brockington, 1971-77 (7 seasons)
- 1,171 Clarke Hinkle, 1932-41 (10 seasons)
- 1,025 Tony Canadeo, 1941-44, 1946-52 (11 seasons) 1,006 Dorsey Levens, 1994-2001 (8 seasons)

Most Attempts, Season

- 355 Ahman Green, 2003 (16 games)
- 329 Dorsey Levens, 1997 (16 games)
- 316 Edgar Bennett, 1995 (16 games)
- 312 Ryan Grant, 2008 (16 games) 304 Ahman Green, 2001 (16 games)

Most Attempts, Rookie, Season

- 216 John Brockington, 1971 (14 games) Samkon Gado, 2005 (8 games)
- 126 Gerry Ellis, 1980 (15 games)
- 121 Willard Harrell, 1975 (14 games)

114 Kenneth Davis, 1986 (16 games)

Most Attempts, Game 39 Terdell Middleton, vs. Min., Nov. 26, 1978 (110 yds.)

- Dorsey Levens, vs. DalC, Nov. 23, 1997 (190 yds.) Ahman Green, at Car., Sept. 13, 2004 (119 yds.) Ryan Grant, at Sea., Oct. 12, 2008 (90 yds.)
- Jim Grabowski, vs. ChiB, Sept. 24, 1967 (111 yds.) John Brockington, at Min., Nov. 17, 1974 (137 yds.)
- 31 Dorsey Levens, at Min., Dec. 1, 1997 (108 yds.) Ahman Green, at NE, Oct. 13, 2002 (136 yds.) Ryan Grant, vs. Ind., Oct. 19, 2008 (105 yds.)
- Jim Taylor, vs. Pit., Nov. 3, 1963 (141 yds.) John Brockington, at ChiB, Nov. 7, 1971 (142 yds.) Harlan Huckleby, at NYG, Oct. 4, 1981 (88 yds.) Edgar Bennett, at ChiB, Sept. 11, 1995 (96 yds.) Ahman Green, vs. ChiB, Dec. 7, 2003 (80 yds.)

YARDS GAINED, RUSHING

Most Seasons Leading League

1 Jim Taylor, 1962

Most Seasons Leading Team

- 7 Clarke Hinkle, 1932-34, 1936-37, 1940-41
- Jim Taylor, 1960-66
- Ahman Green, 2000-04, 2006 Tony Canadeo, 1943, 1946-49
- John Brockington, 1971-75 Ted Fritsch, 1942, 1944-45
- Tobin Rote, 1951-52, 1956 Gerry Ellis, 1981, 1983-84 Eddie Lee Ivery, 1980, 1982, 1985 Edgar Bennett, 1994-96 Ryan Grant, 2007-09



Hinkle

INDIVIDUAL RECORDS

Most Consecutive Seasons Leading Team

- 7 Jim Taylor, 1960-66
- John Brockington, 1971-75
- 3 Clarke Hinkle, 1932-34 Edgar Bennett, 1994-96 Ryan Grant, 2007-09
- Ahman Green, 2000-04 Tony Canadeo, 1946-49

Most Yards Rushing, Career

- 8.322 Ahman Green, 2000-06, 2009 (8 seasons) 8,207 Jim Taylor, 1958-66 (9 seasons)
- 5,024 John Brockington, 1971-77 (7 seasons)
- 4,197 Tony Canadeo, 1941-44, 1946-52 (11 seasons)
- 4,143 Ryan Grant, 2007-12 (6 seasons)

Most Seasons, 1,000 or More Yards Rushing

- 6 Ahman Green, 2000-04, 2006
- Jim Taylor, 1960-64
- 3 John Brockington, 1971-73 Dorsey Levens, 1997, 1999
- Ryan Grant, 2008-09
- Tony Canadeo, 1949 Terdell Middleton, 1978 Edgar Bennett, 1995

Most Consecutive Seasons, 1,000 or More Yards Rushing

- 5 Jim Taylor, 1960-64
- Ahman Green, 2000-04 3 John Brockington, 1971-73
- 2 Rvan Grant, 2008-09



Green

Most Yards Rushing, Season

- 1,883 Ahman Green, 2003 (355 att.)
- 1.474 Jim Taylor, 1962 (272 att.)
- 1,435 Dorsey Levens, 1997 (329 att.)
- 1,387 Ahman Green, 2001 (304 att.)
- 1.307 Jim Taylor, 1961 (243 att.)
- 1,253 Ryan Grant, 2009 (282 att.)
- 1,240 Ahman Green, 2002 (286 att.)
- 1,203 Ryan Grant, 2008 (312 att.)
- 1,175 Ahman Green, 2000 (263 att.)
- 1,169 Jim Taylor, 1964 (235 att.)
- 1,163 Ahman Green, 2004 (259 att.)
- 1,144 John Brockington, 1973 (265 att.)
- 1,116 Terdell Middleton, 1978 (284 att.)
- 1,105 John Brockington, 1971 (216 att.)
- 1,101 Jim Taylor, 1960 (230 att.)
- 1,067 Edgar Bennett, 1995 (316 att.)
- 1,059 Ahman Green, 2006 (266 att.)
- 1,052 Tony Canadeo, 1949 (208 att.)
- 1.034 Dorsey Levens, 1999 (279 att.)
- 1,027 John Brockington, 1972 (274 att.)
- 1,018 Jim Taylor, 1963 (248 att.)

Most Yards Rushing, Rookie, Season

- 1,105 John Brockington, 1971 (216 att.)
- 582 Samkon Gado, 2005 (143 att.)
- 545 Gerry Ellis, 1980 (126 att.) 519 Kenneth Davis, 1986 (114 att.)
- 445 Cecil Isbell, 1938 (85 att.) (QB)

Most Yards Rushing, Game

- 218 Ahman Green, vs. Den., Dec. 28, 2003 (20 att.)
- 192 Ahman Green, vs. Phi., Nov. 10, 2003 (29 att.)
- 190 Dorsey Levens, vs. DalC, Nov. 23, 1997 (33 att.)
- 186 Jim Taylor, vs. NYG, Dec. 3, 1961 (27 att.)
- 178 Najeh Davenport, vs. StLR, Nov. 29, 2004 (19 att.)
- 176 Ahman Green, at ChiB, Sept. 29, 2003 (19 att.)
- Samkon Gado, vs. Det., Dec. 11, 2005 (29 att.) 171
- 169 Ahman Green, vs. TB, Nov. 4, 2001 (24 att.)
- 167 Billy Grimes, vs. NYY, Oct. 8, 1950 (10 att.) 165 Jim Taylor, at LARm, Dec. 13, 1964 (17 att.)

Most Yards Rushing, Rookie, Game

- 171 Samkon Gado, vs. Det., Dec. 11, 2005 (29 att.)
- 149 John Brockington, at Min., Nov. 14, 1971 (23 att.)

Most Games, 100 or More Yards Rushing, Career

- 33 Ahman Green, 2000-06, 2009 (8 seasons)
- Jim Taylor, 1958-66 (9 seasons)
- 13 John Brockington, 1971-77 (7 seasons)
- 12 Ryan Grant, 2007-12 (6 seasons)
- 10 Dorsey Levens, 1994-2001 (8 seasons)

Most Games, 100 or More Yards Rushing, Season

- 10 Ahman Green, 2003
- Tony Canadeo, 1949
- Jim Taylor, 1962
- Jim Taylor, 1960 Ahman Green, 2006
- Ahman Green, 2001
- 6 Dorsey Levens, 1997 Ryan Grant, 2007 Most Consecutive Games, 100 or More Yards Rushing
 - 4 Ahman Green, 2003
 - Ahman Green, 2003-04
 - 3 John Brockington, 1971 Dorsey Levens, 1997
 - Ahman Green, 2003 Ahman Green, 2006
 - 2 17 times (last: Ahman Green, 2003)

Longest Run from Scrimmage

- 98 Ahman Green, vs. Den., Dec. 28, 2003 (TD)
- Andy Uram, vs. ChiC, Oct. 8, 1939 (TD)
- 90 Ahman Green, vs. DalC, Oct. 24, 2004 (TD)
- 84 Jim Taylor, vs. Det., Nov. 8, 1964 (TD)
- James Lofton, at NYG, Sept. 20, 1982 (TD) (WR)
- Ahman Green, vs. Det., Sept. 9, 2001 (TD) 80 Jessie Clark, at StLC, Sept. 29, 1985
- Tom Moore, vs. Det., Sept. 22, 1963 (TD)
- Terdell Middleton, vs. Det., Oct. 1, 1978 (TD)
- Najeh Davenport, at StLR, Oct. 19, 2003 (TD) Billy Grimes, at ChiB, Oct. 15, 1950 (TD)
- DeShawn Wynn, vs. Det., Dec. 28, 2008 (TD)

AVERAGE GAIN, RUSHING

- Highest Average Gain, Career (750 Attempts)
- 4.58 Gerry Ellis, 1980-86 (836-3,826) 4.53 Jim Taylor, 1958-66 (1,811-8,207)
- 4.50 Ahman Green, 2000-06, 2009 (1,851-8,322)
- 4.34 Ryan Grant, 2007-12 (955-4,143)
- 4.16 Paul Hornung, 1957-62, 1964-66 (893-3,711)

Highest Average Gain, Season (75 Attempts)

- 6.88 Tobin Rote, 1951 (76-523) (QB)
- 5.71 Billy Grimes, 1950 (84-480)
- 5.49 Gerry Ellis, 1985 (104-571)
- 5.42 Jim Taylor, 1962 (272-1,474) 5.38 Jim Taylor, 1961 (243-1,307)

Highest Average Gain, Game (10 attempts)

16.7 Billy Grimes, vs. NYY, Oct. 8, 1950 (10-167)



In 2003, Ahman Green broke Jim Taylor's 1962 single-season Packers rushina record, the oldest of its kind in the NFL. Green also surpassed Taylor (left) on the Green Bay career rushing list in 2009

TOUCHDOWNS, RUSHING

Most Seasons Leading League

- 2 Verne Lewellen, 1928, 1930
- Jim Taylor, 1961-62
- 1 Clarke Hinkle, 1937 Ted Fritsch, 1946

Paul Hornung, 1960 Most Consecutive Seasons Leading League

- 2 Jim Taylor, 1961-62
 - * holds or shares NFL record

Middleton

Most Seasons Leading Team

- 6 Clarke Hinkle, 1932, 1936-1939, 1941 Ahman Green, 2000-04, 2006
- Verne Lewellen, 1927-31 Ted Fritsch, 1943-47

Tobin Rote, 1951-52, 1954-56 (QB) Paul Hornung, 1957-60, 1965

Jim Taylor, 1961-64 Donny Anderson, 1967-68, 1970-71

John Brockington, 1972-75 Brent Fullwood, 1987-90 Dorsey Levens, 1995-97, 1999 Ryan Grant, 2007-09, 2012

Most Consecutive Seasons Leading Team

- 5 Verne Lewellen, 1927-31 Ted Fritsch, 1943-47 Ahman Green, 2000-04
- Clarke Hinkle, 1936-39 Paul Hornung, 1957-60 Jim Taylor, 1961-64 John Brockington, 1972-75 Brent Fullwood, 1987-90



Brockington

Most Rushing Touchdowns, Career

- Jim Taylor, 1958-66 (9 seasons)
- 54 Ahman Green, 2000-06, 2009 (8 seasons)
- Paul Hornung, 1957-62, 1964-66 (9 seasons) 37 Verne Lewellen, 1924-32 (9 seasons)
- 35 Clarke Hinkle, 1932-41 (10 seasons)
- Most Rushing Touchdowns, Season
 - 19 Jim Taylor, 1962 15 Jim Taylor, 1961 Ahman Green, 2003
- 11 Tobin Rote, 1956 (QB) Jim Taylor, 1956 Terdell Middleton, 1978 Ryan Grant, 2009
- Paul Hornung, 1960 Jim Taylor, 1964 12

Most Rushing Touchdowns, Rookie, Season

- Samkon Gado, 2005
- Charles "Buckets" Goldenberg, 1933 Gerry Ellis, 1980 Brent Fullwood, 1987
- Bob Monnett, 1933 Charlie Sample, 1942 Tom Moore, 1960 Dave Hampton, 1969 John Brockington, 1971 Scott Hunter, 1971 (QB)



DeShawn Wynn, 2007 Most Rushing Touchdowns, Game

- 4 Jim Taylor, at CleB, Oct. 15, 1961 Jim Taylor, at ChiB, Nov. 4, 1962 Jim Taylor, at Phi., Nov. 11, 1962 Terdell Middleton, vs. Sea., Oct. 15, 1978
 - Dorsey Levens, vs. Ari., Jan. 2, 2000

Most Consecutive Games, Rushing for Touchdowns

- 7 Paul Hornung, 1960 6 Terdell Middleton, 1978
- Ryan Grant, 2007 5 Tobin Rote, 1956
 - Jim Taylor (twice) 1961, 1964 Brent Fullwood, 1988 Ahman Green, 2003-04
- Verne Lewellen (3 times), 1929, 1929-30, 1931 Charlie Sample, 1942 Jim Taylor (3 times), 1961, 1962 (twice) Donny Anderson, 1971

PASSING

PASSER RATING

Rvan Grant, 2009

Current rating system implemented in 1973

Most Seasons Leading League

Arnie Herber, 1932, 1934, 1936 Bart Starr, 1962, 1964, 1966

Most Consecutive Seasons Leading League

2 Cecil Isbell, 1941-42

Aaron Rodgers, 2011-12

Highest Passer Rating, Career (800 attempts) 104.9 Aaron Rodgers, 2005-12 (8 seasons)

- 85.8 Brett Favre, 1992-2007 (16 seasons)
- 80.5 Bart Starr, 1956-71 (16 seasons)
- 73.8 Lynn Dickey, 1976-77, 1979-85 (9 seasons)
- 73.5 Don Majkowski, 1987-92 (6 seasons)

Highest Passer Rating, Season (200 attempts)

- *122.5 Aaron Rodgers, 2011
- 108.0 Aaron Rodgers, 2012
- 105.0 Bart Starr, 1966
- 103.2 Aaron Rodgers, 2009
- 101.2 Aaron Rodgers, 2010

Highest Passer Rating, Game (20 attempts)

- 155.4 Aaron Rodgers, at CleB, Oct. 25, 2009
- 154.9 Brett Favre, at Oak., Dec. 22, 2003
- 152.1 Lynn Dickey, vs. Pit., Sept. 11, 1983
- 150.0 Bart Starr, vs. L.A. Rams, Dec. 2, 1962
- 149.5 Lynn Dickey, at NO, Dec. 13, 1981

ATTEMPTS

Most Seasons Leading League

- 3 Arnie Herber, 1932, 1934, 1936 Brett Favre, 1999, 2005-06
- Cecil Isbell, 1941 Irv Comp, 1944 Don Majkowski, 1989

2 Tobin Rote, 1954, 1956 Most Seasons Leading Team

- 16 Brett Favre, 1992-2007
- Bart Starr, 1957-68, 1970 Lynn Dickey, 1976-77, 1980-85
- Arnie Herber, 1932-37, 1939
- Tobin Rote, 1950-51, 1953-56

Most Consecutive Seasons Leading Team

- 16 Brett Favre, 1992-200712 Bart Starr, 1957-68
 - Arnie Herber, 1932-37 Lynn Dickey, 1980-85
- Aaron Rodgers, 2008-12 Tobin Rote, 1953-56



Most Passes Attempted, Career

- 8,754 Brett Favre, 1992-2007 (16 seasons) (*10,169 career)
- 3,149 Bart Starr, 1956-71 (16 seasons)
- Lynn Dickey, 1976-77, 1979-85 (9 seasons) Aaron Rodgers, 2005-12 (8 seasons)
- 1,854 Tobin Rote, 1950-56 (7 seasons)

Most Passes Attempted, Season

- 613 Brett Favre, 2006
- Brett Favre, 2005
- Don Majkowski, 1989 595 Brett Favre, 1999
- Brett Favre, 1994 582

Most Passes Attempted, Rookie, Season

- 224 Tobin Rote, 1950 127 Don Majkowski, 1987
- 177 Babe Parilli, 1952 106 Stan Heath, 1949
- 163 Scott Hunter, 1971

Most Passes Attempted, Game

- 61 Brett Favre, vs. SF, Oct. 14, 1996 (28 comp.)
- Don Majkowski, at Det., Nov. 12, 1989 (34 comp.)
- Brett Favre, at ChiB, Dec. 4, 2005 (31 comp.)
 Brett Favre, vs. NO, Sept. 17, 2006 (31 comp.) 55
- Randy Wright, vs. SF, Oct. 26, 1986 (30 comp.) Brett Favre, at ChiB, Dec. 5, 1993 (36 comp.)

COMPLETIONS

Most Seasons Leading League

- Arnie Herber, 1932, 1934, 1936 Cecil Isbell, 1941-42 Tobin Rote, 1954, 1956
- Brett Favre, 1998, 2005

Don Majkowski, 1989 Most Consecutive Seasons Leading League

2 Cecil Isbell, 1941-42

Most Passes Completed, Career

- 5,377 Brett Favre, 1992-2007 (16 seasons) (*6,300 career) 1,808 Bart Starr, 1956-71 (16 seasons)
- Aaron Rodgers, 2005-12 (8 seasons)
- 1,592 Lynn Dickey, 1976-77, 1979-85 (9 seasons)
- 889 Don Majkowski, 1987-92 (6 seasons)

Most Passes Completed, Season 372 Brett Favre, 2005 (607 att.)

- 371 Aaron Rodgers, 2012 (552 att.)
- 363 Brett Favre, 1994 (582 att.)
- Brett Favre, 1995 (570 att.)
- 356 Brett Favre, 2007 (535 att.)

Most Passes Completed, Rookie, Season

- 83 Tobin Rote, 1950 (224 att.)
- Babe Parilli, 1952 (177 att.) Scott Hunter, 1971 (163 att.) 77
- 75 Don Majkowski, 1987 (127 att.)
- David Whitehurst, 1977 (105 att.)
 - * holds or shares NFL record

Most Passes Completed, Game

- 36 Brett Favre, at ChiB, Dec. 5, 1993 (54 att.)
- 35 Lynn Dickey, at TB, Oct. 12, 1980 (51 att.)
- Don Majkowski, at Det., Nov. 12, 1989 (59 att.) Aaron Rodgers, at ChiB, Sept. 27, 2010 (45 att.)
- Brett Favre, at Atl., Oct. 4, 1992 (43 att.) Brett Favre, at HouT, Nov. 21, 2004 (50 att.) Brett Favre, vs. Min., Nov. 11, 2007 (46 att.)
- Brett Favre, vs. CleB, Sept. 18, 2005 (44 att.) Brett Favre, at Min., Sept. 30, 2007 (45 att.) Aaron Rodgers, vs. SF, Nov. 22, 2009 (45 att.)

Most Consecutive Passes Completed

- 20 Brett Favre, at Det., Nov. 22, 2007
- Lynn Dickey, at HouO, Sept. 4, 1983 Don Majkowski, vs. NO, Sept. 17, 1989

COMPLETION PERCENTAGE

Most Seasons Leading League

- 3 Bart Starr, 1962, 1968-69
- Brett Favre, 1998

Most Consecutive Seasons Leading League

2 Bart Starr, 1968-69

Highest Completion Percentage, Career (500 attempts)

- 65.74 Aaron Rodgers, 2005-12 (1,752-2,665)
- 61.42 Brett Favre, 1992-2007 (5,377-8,754) 57.42 Bart Starr, 1956-71 (1,808-3,149)
- 56.23 Lynn Dickey, 1976-77, 1979-85 (1,592-2,831)
- 55.32 Don Majkowski, 1987-92 (889-1,607)

Highest Completion Percentage, Season (140 attempts)

- 68.33 Aaron Rodgers, 2011 (343-502)
- 67.21 Aaron Rodgers, 2012 (371-552)
- 66.54 Brett Favre, 2007 (356-535)
- 65.68 Aaron Rodgers, 2010 (312-475)
- 65.39 Brett Favre, 2003 (308-471)

Highest Completion Percentage, Rookie, Season (60 attempts)

- 50.00 Irv Comp, 1943 (46-92)
- 47.62 David Whitehurst, 1977 (50-105)
- 46.01 Scott Hunter, 1971 (75-163) 43.55 Randy Wright, 1984 (27-62)
- 43.50 Babe Parilli, 1952 (77-177)

Highest Completion Percentage, Game (20 attempts)

- 90.48 Lynn Dickey, at NO, Dec. 13, 1981 (19-21)
- 87.10 Lynn Dickey, at HouO, Sept. 4, 1983 (27-31)
- 82.14 Brett Favre, at CleB, Nov. 19, 1995 (23-28) 81.82 Aaron Rodgers, vs. Min., Sept. 8, 2008 (18-22)
- 81.48 Randy Wright, vs. TB, Sept. 11, 1988 (22-27)

YARDS PASSING

Most Seasons Leading League

- 3 Arnie Herber, 1932, 1934, 1936
- Cecil Isbell, 1941-42
- Brett Favre, 1995, 1998
- Irv Comp, 1944 Tobin Rote, 1956
 - Lynn Dickey, 1983 Don Majkowski, 1989

Most Consecutive Seasons Leading League

2 Cecil Isbell, 1941-42

Most Seasons Leading Team

- 16 Brett Favre, 1992-2007
- Bart Starr, 1957, 1959-68, 1970
- Lynn Dickey, 1976-77, 1980-85
- Arnie Herber, 1932-37, 1939
- Tobin Rote, 1950-51, 1953-56

Most Consecutive Seasons Leading Team

- 16 Brett Favre, 1992-2007 3 Cecil Isbell, 1940-42
- 10 Bart Starr, 1959-68
- Irv Comp. 1944-46 Don Majkowski, 1988-90
- Arnie Herber, 1932-37
- 5 Aaron Rodgers, 2008-12
- 4 Tobin Rote, 1953-56
- Lynn Dickey, 1980-85

Most Yards Passing, Career 61,655 Brett Favre, 1992-2007 (16 seasons) (*71,838 career)

- 24,718 Bart Starr, 1956-71 (16 seasons)
- 21,661 Aaron Rodgers, 2005-12 (8 seasons)
- 21,369 Lynn Dickey, 1976-77, 1979-85 (9 seasons)
- 11,535 Tobin Rote, 1950-56 (7 seasons)

Most Seasons, 3,000 or More Yards Passing

- 16 Brett Favre, 1992-2007 (*18 career)
 - Aaron Rodgers, 2008-12
 - Lynn Dickey, 1980, 1983-84
 - Randy Wright, 1986

Don Majkowski, 1989

Most Consecutive Seasons, 3,000 or More Yards Passing

Dickey

- 16 Brett Favre, 1992-2007 (*18 career)
 - 5 Aaron Rodgers, 2008-12
 - 2 Lynn Dickey, 1983-84

Most Yards Passing, Season

- 4,643 Aaron Rodgers, 2011 (502 att.)
- 4,458 Lynn Dickey, 1983 (484 att.)
- 4,434 Aaron Rodgers, 2009 (541 att.)
- Brett Favre, 1995 (570 att.) 4,413
- 4.318 Don Majkowski, 1989 (599 att.)
- 4,295 Aaron Rodgers, 2012 (552 att.)
- 4,212 Brett Favre, 1998 (551 att.) 4,155 Brett Favre, 2007 (535 att.)
- Brett Favre, 1999 (595 att.) 4.091
- 4,088 Brett Favre, 2004 (540 att.)
- Aaron Rodgers, 2008 (536 att.) 4.038 Aaron Rodgers, 2010 (475 att.)
- 3,922 3.921
- Brett Favre, 2001 (510 att.) 3,899 Brett Favre, 1996 (543 att.)
- 3,885 Brett Favre, 2006 (613 att.)
- 3,882 Brett Favre, 1994 (582 att.)

- Most Yards Passing, Rookie, Season 1,416 Babe Parilli, 1952 (177 att.)
 - 1,231 Tobin Rote, 1950 (224 att.)
 - Scott Hunter, 1971 (163 att.) 1.210
 - 875 Don Majkowski, 1987 (127 att.)
 - 662 Irv Comp, 1943 (92 att.)

- Most Yards Passing, Game
 480 Matt Flynn, vs. Det., Jan. 1, 2012 (31 comp.)
 418 Lynn Dickey, at TB, Oct. 12, 1980 (35 comp.)

 - Don Horn, vs. StLC, Dec. 21, 1969 (22 comp.)
 - Aaron Rodgers, vs. Den., Oct. 2, 2011 (29 comp.)
 - Aaron Rodgers, vs. NYG, Dec. 26, 2010 (25 comp.) 402
 - Brett Favre, at ChiB, Dec. 5, 1993 (36 comp.) Brett Favre, at Oak., Dec. 22, 2003 (22 comp.)
 - Aaron Rodgers, at Atl., Oct. 9, 2011 (26 comp.)
 - Brett Favre, vs. SF, Oct. 14, 1996 (28 comp.)
 - Brett Favre, vs. TB, Oct. 10, 1999 (22 comp.) Brett Favre, at Car., Sept. 27, 1998 (27 comp.)

Most Games, 300 or More Yards Passing, Career

- 55 Brett Favre, 1992-2007
- 28 Aaron Rodgers, 2005-12
- 15 Lynn Dickey, 1976-77, 1979-85
- Don Majkowski, 1987-92
- 5 Bart Starr, 1956-71

Most Games, 300 or More Yards Passing, Season

8 Aaron Rodgers, 2011 4 Lynn Dickey, 1984

Brett Favre, 1994

Brett Favre, 1998

Brett Favre, 2001

Brett Favre, 2005

Aaron Rodgers, 2008

- Brett Favre, 1995
- Brett Favre, 2007
- Don Majkowski, 1989
- Brett Favre, 1999
- Aaron Rodgers, 2012
- Lynn Dickey, 1983 Brett Favre, 2004 Aaron Rodgers, 2009

Most Consecutive Games, 300 or More Yards Passing

- Aaron Rodgers, 2010 4 Aaron Rodgers, 2011
- 3 Lynn Dickey, 1984
- Brett Favre, 2007 (twice)
- Lynn Dickey, 1983 (twice) Don Maikowski, 1989
- Brett Favre, 1995, '97, '98, '99, 2004, '06
- Aaron Rodgers, 2009 (twice), 2010, 2011 (twice), 2012 (twice)

Longest Pass Completion (All TDs)

- 99 Brett Favre to Robert Brooks, at ChiB, Sept. 11, 1995 96 Tobin Rote to Billy Grimes, at SF, Dec. 10, 1950
- 95 Lynn Dickey to Steve Odom, at Min., Oct. 2, 1977
- Aaron Rodgers to Jordy Nelson, vs. StLR, Oct. 16, 2011
- 92 Arnie Herber to Don Hutson, vs. ChiC, Oct. 8, 1939

91 Bart Starr to Boyd Dowler, at LARm, Dec. 17, 1960 Shortest Pass Completion (TD)

- 4 in. Cecil Isbell to Don Hutson, vs. CleR, Oct. 18, 1942
 - * holds or shares NFL record

AVERAGE GAIN, PASSING

Most Seasons Leading League

- 3 Arnie Herber, 1932, 1934, 1936 Bart Starr, 1966-68
- Lynn Dickey, 1983 Aaron Rodgers, 2011

Most Consecutive Seasons Leading League

3 Bart Starr, 1966-68

Highest Average Gain, Career (800 attempts)

- 8.13 Aaron Rodgers (21,661 yds., 2,665 att.)
- 7.85 Bart Starr (24.718 vds., 3.149 att.)
- 7.55 Lynn Dickey (21,369 yds., 2,831 att.)
- 7.27 Cecil Isbell (5,945 yds., 818 att.)
- 7.04 Brett Favre (61,655 yds., 8,754 att.)

Highest Average Gain, Season (200 attempts)

- 9.25 Aaron Rodgers, 2011 (4,643 yds., 502 att.)
- 9.21 Lynn Dickey, 1983 (4,458 yds., 484 att.)
- 8.99 Bart Starr, 1966 (2,257 yds., 251 att.)
- 8.68 Bart Starr, 1967 (1,823 yds., 210 att.)
- 8.55 Bart Starr, 1962 (2,438 yds., 285 att.)

Highest Average Gain, Game (20 attempts)

- 15.86 Cecil Isbell, Nov. 1, 1942, vs. ChiC (333 yds., 21 att.)
- 14.85 Babe Parilli, Oct. 19, 1958, at Was. (297 yds., 20 att.)
- 14.52 Brett Favre, Nov. 16, 1997, at Ind. (363 yds., 25 att.) 14.50 Lynn Dickey, Sept. 11, 1983, vs. Pit. (290 yds., 20 att.)
- 13.96 Bart Starr, Sept. 17, 1967, vs. Det. (321 yds., 23 att.)

TOUCHDOWN PASSES

- Most Seasons Leading League *4 Brett Favre, 1995-97, 2003
 - 3 Arnie Herber, 1932, 1934, 1936
 - Cecil Isbell, 1941-42
 - Tobin Rote, 1955-56
- 1 Lynn Dickey, 1983 Most Consecutive Seasons Leading League
 - 3 Brett Favre, 1995-97
 - 2 Cecil Isbell, 1941-42 Tobin Rote, 1955-56

Most Touchdown Passes, Career

- 442 Brett Favre, 1992-2007 (16 seasons) (*508 career) 171 Aaron Rodgers, 2005-12 (8 seasons)
- 152 Bart Starr, 1956-71 (16 seasons)
- 133 Lynn Dickey, 1976-77, 1979-85 (9 seasons)
- Tobin Rote, 1950-56 (7 seasons)

Most Touchdown Passes, Season

- 45 Aaron Rodgers, 2011
- 39 Brett Favre, 1996
- Aaron Rodgers, 2012
- 38 Brett Favre, 1995
- 35 Brett Favre, 1997
- 33 Brett Favre, 1994

Most Touchdown Passes, Rookie, Season

- 13 Babe Parilli, 1952
- Cecil Isbell, 1938 Irv Comp. 1943
 - Tobin Rote, 1950
 - Scott Hunter, 1971



Favre

Most Touchdown Passes, Game

- 6 Matt Flynn, vs. Det., Jan. 1, 2012 Aaron Rodgers, at HouT, Oct. 14, 2012
- 5 Cecil Isbell, vs. ChiC, Nov. 1, 1942 Don Horn, vs. StLC, Dec. 21, 1969 Lynn Dickey, at NO, Dec. 13, 1981 Lynn Dickey, at HouO, Sept. 4, 1983 Brett Favre, vs. ChiB, Nov. 12, 1995 Brett Favre, vs. Min., Sept. 21, 1997 Brett Favre, at Car., Sept. 27, 1998 Aaron Rodgers, vs. ChiB, Dec. 25, 2011



35 times (most: Brett Favre, 16; active: Aaron Rodgers, 9; last: Rodgers at Min., Dec. 30, 2012).

Most Games, Four or More TD Passes, Career

- 19 Brett Favre, 1992-2007 (16 seasons)
- 11 Aaron Rodgers, 2005-12 (8 seasons)
- Lynn Dickey, 1976-77, 1979-85 (9 seasons)
- 2 Bart Starr, 1956-71 (16 seasons)

Most Games, Four or More TD Passes, Season

- 5 Brett Favre, 1996 2 Lynn Dickey, 1983 Aaron Rodgers, 2011 Lynn Dickey, 1984 Aaron Rodgers, 2012 Brett Favre, 1997
 - Brett Favre, 2003 Brett Favre, 1995 Brett Favre, 2004

Aaron Rodgers, 2010 Most Consecutive Games, Four or More TD Passes

2 Brett Favre (Games 5-6, 1996) Brett Favre (Games 14-15, 2003)

Aaron Rodgers (Games 8-9, 2011) Most Consecutive Games, Touchdown Pass

- 36 Brett Favre (Gm 8-16, 2002; Gm 1-16, 2003; Gm 1-11, 2004)
- 22 Cecil Isbell (Game 1-11, 1941; Game 1-11, 1942) Aaron Rodgers (Game 10-16, 2008; Game 1-12, 2009) Aaron Rodgers (Gm 15-16, 2010; Gm 1-15, 2011; Gm 1-2, 2012)
- Brett Favre (Game 3-16, 1997; Game 1-4, 1998)
- Brett Favre (Game 8-16, 1994; Game 1-8, 1995)

HAD INTERCEPTED

Most Consecutive Attempts, Without Interception

- 294 Bart Starr, 1964-65 159 Aaron Rodgers, 2008-09
- 181 Aaron Rodgers, 2010 157 Aaron Rodgers, 2005-08
- 163 Brett Favre, 1995-96

Most Passes Had Intercepted, Career

- 286 Brett Favre, 1992-2007 (16 seasons) (*336 career) 151 Lynn Dickey, 1976-77, 1979-85 (9 seasons)
- 138 Bart Starr, 1956-71 (16 seasons)
- 119 Tobin Rote, 1950-56 (7 seasons)

90 Arnie Herber, 1930-40 (11 seasons) Most Passes Had Intercepted, Season

- 29 Lynn Dickey, 1983 (484 att.) 21 Irv Comp, 1944 (177 att.) Brett Favre, 2005 (607 att.) Jack Jacobs, 1948 (184 att.)
- 25 Lynn Dickey, 1980 (478 att.) John Hadl. 1975 (353 att.)
- Tobin Rote, 1950 (224 att.) Brett Favre, 2003 (471 att.) 24 Brett Favre, 1993 (522 att.)
- 23 Randy Wright, 1986 (492 att.) Brett Favre, 1998 (551 att.) Brett Favre, 1999 (595 att.)

Fewest Passes Had Intercepted, Season (200 attempts)

- 3 Bart Starr, 1966 (251 attempts)
- 4 Bart Starr, 1964 (272 attempts)
- 6 Aaron Rodgers, 2011 (502 attempts)

* - holds or shares NFL record

Most Passes Had Intercepted, Game

- 6 Tom O'Malley, vs. Det., Sept. 17, 1950 (15 att.)
 - Cecil Isbell, at NYG, Nov. 20, 1938 (19 att.) Jack Jacobs, at NYG, Nov. 23, 1947 (24 att.) Jack Jacobs, at Phi., Dec. 14, 1947 (36 att.) Tobin Rote, vs. LARm, Oct. 16, 1955 (40 att.) Bart Starr, vs. ChiB, Sept. 24, 1967 (19 att.) Randy Wright, at NO, Sept. 14, 1986 (44 att.) Don Majkowski, at TB, Oct. 14, 1990 (42 att.) Brett Favre, at Cin., Oct. 30, 2005 (39 att.)

Most Attempts, No Interceptions, Game

- 48 Aaron Rodgers, at Pit., Dec. 20, 2009
- 46 Don Majkowski, at Det., Sept. 30, 1990 Brett Favre, vs. Min., Nov. 11, 2007
- 45 Brett Favre, vs. SD, Sept. 23, 2007 Brett Favre, at Min., Sept. 30, 2007 Aaron Rodgers, vs. SF, Nov. 22, 2009
- 44 Brett Favre, at Ind., Sept. 26, 2004
- 43 Brett Favre, vs. Min., Oct. 22, 1995
- Tobin Rote, at ChiB, Nov. 7, 1954 Don Majkowski, at Mia., Oct. 22, 1989 Brett Favre, at Jax, Dec. 3, 2001 Brett Favre, at Min., Nov. 12, 2006



Maikowski

LOWEST PERCENTAGE, PASSES HAD INTERCEPTED

Most Seasons Leading League

- 3 Bart Starr, 1962, 1964, 1966
- Aaron Rodgers, 2009

Lowest Percentage, Career (800 attempts)

- *1.73 Aaron Rodgers, 2005-2012 (46 int., 2,665 att.)
- 3.27 Brett Favre, 1992-2007 (286 int., 8,754 att.)
- 3.48 Don Majkowski, 1987-92 (56 int., 1,607 att.)
- 4.38 Bart Starr, 1956-71 (138 int., 3.149 att.) 5.09 Randy Wright, 1984-88 (57 int., 1,119 att.)

Lowest Percentage, Season (200 attempts)

- 1.20 Bart Starr, 1966 (3 int., 251 att.)
- 1.20 Aaron Rodgers, 2011 (6 int., 502 att.)
- 1.29 Aaron Rodgers, 2009 (7 int., 541 att.)
- 1.45 Aaron Rodgers, 2012 (8 int., 552 att.)
- 1.47 Bart Starr, 1964 (4 int., 272 att.)

TIMES SACKED

Recame official team statistic in 1963

Most Times Sacked, Career

- 438 Brett Favre, 1992-2007 (16 seasons) (*525 career)
- Lynn Dickey, 1976-77, 1979-85 (9 seasons)
- Bart Starr, 1963-71 (9 seasons)
- 211 Aaron Rodgers, 2005-12 (8 seasons)
- 159 Don Majkowski, 1987-92 (6 seasons)

Most Times Sacked, Season

- 51 Aaron Rodgers, 2012 50 Aaron Rodgers, 2009
- 47 Don Majkowski, 1989
- 42 Bart Starr, 1964
- Lynn Dickey, 1981 Lynn Dickey, 1983 Brett Favre, 1996

Most Times Sacked, Game

- 11 Bart Starr, vs. Det., Nov. 7, 1965
- 10 David Whitehurst, at SD, Sept. 24, 1978
- Lynn Dickey, at NYJ, Dec. 20, 1981
- Bart Starr, at Min., Oct. 5, 1969 David Whitehurst, at Atl., Oct. 7, 1979 Don Majkowski, at Min., Oct. 15, 1989 Don Majkowski, at LARd, Nov. 11, 1990 Brett Favre, at TB, Dec. 7, 1998 Aaron Rodgers, at Min., Oct. 5, 2009 Aaron Rodgers, at Sea., Sept. 24, 2012

PASS RECEIVING

RECEPTIONS

Most Seasons Leading League

- *8 Don Hutson, 1936-37, 1939, 1941-45
- 3 Sterling Sharpe, 1989, 1992-93

Most Consecutive Seasons Leading League

- *5 Don Hutson, 1941-45
- 2 Sterling Sharpe, 1992-93

Most Seasons Leading Team

- 10 Don Hutson, 1936-45
- James Lofton, 1978, 1980-86
- Boyd Dowler, 1959, 1962-65, 1967-68 (tied in '62) Sterling Sharpe, 1988-94
- Billy Howton, 1952-57
- Donald Driver, 2002-03, 2005-07, 2009
- Max McGee, 1958, 1960-62
- Antonio Freeman, 1996-99

Most Consecutive Seasons Leading Team

- 10 Don Hutson, 1936-45 6 Billy Howton, 1952-57
- James Lofton, 1980-86
- 4 Boyd Dowler, 1962-65
 - Sterling Sharpe, 1988-94 Antonio Freeman, 1996-99

Most Receptions, Career

- 743 Donald Driver, 1999-2012 (14 seasons)
- 595 Sterling Sharpe, 1988-94 (7 seasons)
- 530 James Lofton, 1978-86 (9 seasons)
- 488 Don Hutson, 1935-45 (11 seasons) 448 Boyd Dowler, 1959-69 (11 seasons)

Most Seasons, 50 or More Receptions

- 9 Donald Driver, 2002-10
- James Lofton, 1979-81, 1983-86 Sterling Sharpe, 1988-94
- Antonio Freeman, 1996-2001
- Greg Jennings, 2007-11
- Ahman Green, 2000-03 (RB)
- Don Hutson, 1941-42, 1944 Billy Howton, 1952, 1954, 1956 Paul Coffman, 1979, 1981, 1983 (TE) Edgar Bennett, 1993-95 (RB)

Robert Brooks, 1994-95, 1997 Bill Schroeder, 1999-2001 Jermichael Finley, 2009, 2011-12 (TE)

- Most Receptions, Season
 - 112 Sterling Sharpe, 1993 (16 games)
 - 108 Sterling Sharpe, 1992 (16 games) Robert Brooks, 1995 (16 games)
- 94
- Sterling Sharpe, 1994 (16 games)
- 92 Donald Driver, 2006 (16 games)
- Sterling Sharpe, 1989 (16 games)
- Javon Walker, 2004 (16 games) 86
- Donald Driver, 2005 (16 games) Antonio Freeman, 1998 (15 games)
- Donald Driver, 2004 (16 games) Donald Driver, 2007 (15 games) 82
- Antonio Freeman, 1997 (16 games)
- Greg Jennings, 2008 (16 games)

Randall Cobb, 2012 (15 games) Most Receptions, Rookie, Season

- 55 Sterling Sharpe, 1988
 - 53 Billy Howton, 1952
- 47 James Jones, 2007 46 James Lofton, 1978

- 48 Gerry Ellis, 1980 (RB)
 - * holds or shares NFL record

JOHNNY BLOOD

In 1922 while in college at St. John's (Minn.), John McNally had the chance to pick up some extra cash playing pro ball for the Duluth Eskimos. Problem was, college players were not allowed on pro teams. In order to keep his eligibility, he needed an alias.

Allegedly, he and a teammate were strolling through Minneapolis and noticed a marquee on Hennepin Avenue advertising the movie Blood and Sand, starring Rudolph Valentino. McNally got his alias, dubbed his buddy "Sand," and lived the rest of his colorful life to its fullest.

326

Blood became the inspiration for the 2008 movie Leatherheads, starring George Clooney.



Most Receptions, Game

- 14 Don Hutson, at NYG, Nov. 22, 1942 (134 yds.)
- 13 Don Hutson, vs. CleR, Oct. 18, 1942 (209 yds.)
- Ken Payne, at Den., Sept. 29, 1975 (167 yds.) Vince Workman, vs. Min., Sept. 6, 1992 (50 yds.) (RB) 11 Don Hutson, vs. Card-Pitt, Oct. 8, 1944 (207 yds.)
- Bob Mann, at LARm, Dec. 16, 1951 (123 yds.) Billy Howton, at BalC, Oct. 24, 1954 (147 yds.) Eddie Lee Ivery, at TB, Oct. 12, 1980 (128 yds.) (RB) Gerry Ellis, at TB, Nov. 22, 1981 (76 yds.) (FB) James Lofton, at Den., Oct. 15, 1984 (206 yds.) Sterling Sharpe, at NYG, Nov. 8, 1992 (160 yds.) Robert Brooks, vs. Pit., Dec. 24, 1995 (137 yds.) Don Beebe, vs. SF, Oct. 14, 1996 (220 yds.) Donald Driver, vs. Det., Nov. 10, 2002 (130 yds.) Javon Walker, at Ind., Sept. 26, 2004 (200 yds.) Javon Walker, vs. Jax, Dec. 19, 2004 (152 yds.) Donald Driver, at Min., Dec. 24, 2004 (162 yds.)
- 10 Don Hutson, at ChiB, Nov. 15, 1942 (117 yds.) Max McGee, at Min., Oct. 14, 1962 (159 vds.) James Lofton, vs. Det., Oct. 6, 1985 (151 yds.) Sterling Sharpe, vs. Min., Nov. 26, 1989 (157 yds.) Sterling Sharpe, at PhoC, Nov. 18, 1990 (157 yds.) Sterling Sharpe, vs. Den., Oct. 10, 1993 (70 yds.) Sterling Sharpe, at TB, Oct. 24, 1993 (147 vds.) Sterling Sharpe, at ChiB, Dec. 5, 1993 (114 yds.) Edgar Bennett, vs. Mia., Sept. 11, 1994 (78 yds.) (RB) Sterling Sharpe, at Det., Dec. 4, 1994 (115 yds.) Robert Brooks, at DalC, Oct. 8, 1995 (124 yds.) Antonio Freeman, vs. ChiB, Dec. 1, 1996 (156 yds.) Antonio Freeman, at Car., Dec. 14, 1997 (166 yds.) Dorsey Levens, vs. Det., Nov. 21, 1999 (99 yds.) (RB) Donald Driver, vs. Ten., Oct. 11, 2004 (150 yds.) Donald Driver, at HouT, Nov. 21, 2004 (148 yds.) Donald Driver, at Atl., Nov. 13, 2005 (114 yds.) Donald Driver, at Mia., Oct. 22, 2006 (93 yds.) Donald Driver, at Det., Nov. 22, 2007 (147 yds.)

Most Consecutive Games, Reception

- 133 Donald Driver, Game 16, 2001 Game 1, 2003; Game 3, 2003 — Game 15, 2007; Game 1, 2008 -Game 6, 2010
- 103 Sterling Sharpe, Game 10, 1988 Game 16, 1994
- 60 Edgar Bennett, Game 1, 1993 Game 12, 1996 (RB) 58 James Lofton, Game 8, 1979 - Game 8, 1983
- 51 Greg Jennings, Game 3, 2009 Game 13, 2011;
- Game 1, 2012; Games 3-4, 2012; Games 12-16, 2012
- Don Hutson, Game 3, 1941 Game 10, 1945 Paul Coffman, Game 3, 1979 — Game 4, 1982 (TE)
- Max McGee, Game 8, 1959 Game 13, 1961; Game 1, 1962 - Game 5, 1963
- 47 Ahman Green, Game 1, 2000 Game 2, 2002; Games 4-12, 2002; Games 14-16, 2002; Game 1, 2003 (RB)

RECEIVING YARDS

Most Seasons Leading League

- *7 Don Hutson, 1936, 1938-39, 1941-44
- Billy Howton, 1952, 1956
- Sterling Sharpe, 1992
 - Antonio Freeman, 1998

Most Consecutive Seasons Leading League *4 Don Hutson, 1941-44

Most Seasons Leading Team

- 11 Don Hutson, 1935-45
 - 9 James Lofton, 1978-86
 - Sterling Sharpe, 1988-94
 - Billy Howton, 1952-57
 - Carroll Dale, 1966, 1968-72
 - 5 Max McGee, 1958-62

Most Consecutive Seasons Leading Team

- 11 Don Hutson, 1935-45
- 9 James Lofton, 1978-86
- Sterling Sharpe, 1988-94
- 6 Billy Howton, 1952-57
- 5 Max McGee, 1958-62
- Carroll Dale, 1968-72

Most Yards Receiving, Career

- 10,137 Donald Driver, 1999-2012 (14 seasons)
- James Lofton, 1978-86 (9 seasons)
- 8 134 Sterling Sharpe, 1988-94 (7 seasons)
- Don Hutson, 1935-45 (11 seasons)
- 6,918 Boyd Dowler, 1959-69 (11 seasons)

Most Seasons, 1,000 or More Yards Receiving

- Donald Driver, 2002, 2004-09
 - James Lofton, 1980-81, 1983-85 Sterling Sharpe, 1989-90, 1992-94
 - Antonio Freeman, 1997-99 Greg Jennings, 2008-10
 - Billy Howton, 1952, 1956 Robert Brooks, 1995, 1997
 - Don Hutson, 1942 Bill Schroeder, 1999 Javon Walker, 2004 Jordy Nelson, 2011

Most Yards Receiving, Season

- 1,497 Robert Brooks, 1995 (16 games)
- 1 461 Sterling Sharpe, 1992 (16 games)
- 1.424 Antonio Freeman, 1998 (15 games)
- 1,423 Sterling Sharpe, 1989 (16 games) 1,382 Javon Walker, 2004 (16 games)
- 1,361 James Lofton, 1984 (16 games)
- 1.300 James Lofton, 1983 (16 games)
- 1,295 Donald Driver, 2006 (16 games)
- 1,294 James Lofton, 1981 (16 games)
- 1,292 Greg Jennings, 2008 (16 games)
- 1.274 Sterling Sharpe, 1993 (16 games)
- 1,265 Greg Jennings, 2010 (16 games)
- 1.263 Jordy Nelson, 2011 (16 games)
- 1,243 Antonio Freeman, 1997 (16 games)
- 1.231 Billy Howton, 1952 (12 games)

Most Yards Receiving, Rookie, Season 1,231 Billy Howton, 1952 (12 games)

- 818 James Lofton, 1978 (16 games)
- 791 Sterling Sharpe, 1988 (16 games)
- 676 James Jones, 2007 (16 games)
- 632 Greg Jennings, 2006 (14 games)
- Most Yards Receiving, Game 257 Billy Howton, vs. LARm, Oct. 21, 1956 (7 rec.)
 - Don Hutson, at Bkn., Nov. 21, 1943 (8 rec.)
 - Don Beebe, vs. SF, Oct. 14, 1996 (11 rec.)
 - Don Hutson, vs. CleR, Oct. 18, 1942 (13 rec.)
 - Don Hutson, vs. ChiC, Nov. 1, 1942 (5 rec.) Don Hutson, vs. Card-Pitt, Oct. 8, 1944 (11 rec.)
 - James Lofton, at Den., Oct. 15, 1984 (11 rec.)
- Carroll Dale, vs. Det., Sept. 29, 1968 (6 rec.) 205
- 200 Billy Howton, at LARm, Dec. 7, 1952 (6 rec.)
- Javon Walker, at Ind., Sept. 26, 2004 (11 rec.

Most Games, 200 or More Yards Receiving, Career

- 4 Don Hutson, 1935-45
- 2 Billy Howton, 1952-58
- Carroll Dale, 1965-72
- James Lofton, 1978-86 Don Beebe, 1996-97
 - Javon Walker, 2002-05

Most Games, 200 or More Yards Receiving, Season

Don Hutson, 1942

Most Games, 100 or More Yards Receiving, Career

- 32 James Lofton, 1978-86
- Sterling Sharpe, 1988-94
- Don Hutson, 1935-45
- Greg Jennings, 2006-12
- 22 Donald Driver, 1999-2012

Most Games, 100 or More Yards Receiving, Season Robert Brooks, 1995

- Sterling Sharpe, 1992
- Don Hutson, 1942
- Billy Howton, 1952 James Lofton, 1984
- Sterling Sharpe, 1989 Antonio Freeman, 1998
- 5 James Lofton, 1980 James Lofton, 1983 Sterling Sharpe, 1993
 - Sterling Sharpe, 1994 Bill Schroeder, 2001 Javon Walker, 2004
 - Donald Driver, 2005 Greg Jennings, 2008
 - Greg Jennings, 2009 Greg Jennings, 2010 Jordy Nelson, 2011
- * holds or shares NFL record

Howton

Most Consecutive Games, 100 or More Yards Receiving

- 4 Don Hutson, 1945 James Lofton, 1982-83
- 3 Billy Howton, 1952 James Lofton, 1984 Robert Brooks, 1995 Robert Brooks, 1995 Antonio Freeman, 1998 Greg Jennings, 2008



Greg Jennings, 2010 Longest Pass Reception (All TDs)

- *99 R.Brooks (from B.Favre, at ChiB, Sept. 11, 1995)96 Billy Grimes (from T.Rote, at SF, Dec. 10, 1950) (RB)
- Steve Odom (from L.Dickey, at Min., Oct. 2, 1977)
- Jordy Nelson (from A. Rodgers, vs. StLR, Oct. 16, 2011) Don Hutson (from A.Herber, vs. ChiC, Oct. 8, 1939)
- Boyd Dowler (from B.Starr, at LARm, Dec. 17, 1960)



Lofton

AVERAGE GAIN, RECEIVING

Highest Average Gain, Career (150 receptions)

- 19.72 Carroll Dale (275 rec., 5,422 yds.)
- 18.42 Billy Howton (303 rec., 5,581 yds.)
- 18.39 Max McGee (345 rec., 6,346 yds.) 18.22 James Lofton (530 rec., 9,656 yds.)
- 16.38 Don Hutson (488 rec., 7,991 yds.)

Highest Average Gain, Season (24 receptions)

- 24.88 Don Hutson, 1939 (34 rec., 846 yds.)
- Carroll Dale, 1966 (37 rec., 876 yds.)
- 23.23 Billy Howton, 1952 (53 rec., 1,231 vds.)
- 23.17 Max McGee, 1959 (30 rec., 695 yds.)
- 22.41 James Lofton, 1983 (58 rec., 1,300 yds.)

Highest Average Gain, Game (3 receptions)

- 49.67 Don Hutson, at Bkn., Nov. 19, 1939 (3-149) 48.67 James Lofton, at Atl., Dec. 26, 1982 (3-146)
- 47.33 Carroll Dale, vs. SF, Dec. 4, 1966 (3-142) 46.50 Carroll Dale, vs. Atl., Sept. 27, 1970 (4-186)
- 43.50 Andy Uram, vs. ChiC, Nov. 1, 1942 (4-174) (B)

TOUCHDOWN RECEPTIONS

Most Seasons Leading League

- *9 Don Hutson, 1935-38, 1940-44
- Johnny (Blood) McNally, 1930-31, 1933 (B)
- Sterling Sharpe, 1992, 1994
- Billy Howton, 1956
- James Jones, 2012

Most Consecutive Seasons Leading League

- 5 Don Hutson, 1940-44
- Don Hutson, 1935-38
- Johnny (Blood) McNally, 1930-31 (B)

Most Seasons Leading Team

- 11 Don Hutson, 1935-45
- Max McGee, 1954, 1958-61, 1963-64
- James Lofton, 1978-82, 1986 Sterling Sharpe, 1989-94
- 5 Carroll Dale, 1966-69, 1971

Most Consecutive Seasons Leading Team

- 11 Don Hutson, 1935-45
- 6 Sterling Sharpe, 1989-94
- James Lofton, 1978-82
- Johnny (Blood) McNally, 1930-33 (B) Max McGee, 1958-61 Carroll Dale, 1966-69
 - Antonio Freeman, 1997-2000

Most Touchdown Receptions, Career

- 99 Don Hutson, 1935-45 (11 seasons)
 - Sterling Sharpe, 1988-94 (7 seasons)
- Donald Driver, 1999-2012 (14 seasons)
- 57 Antonio Freeman, 1995-2001, 2003 (8 seasons)
- 53 Greg Jennings, 2006-12 (7 seasons)

Most Touchdown Receptions, Season

- 18 Sterling Sharpe, 1994 (16 games)
- Don Hutson, 1942 (11 games)
- 15 Jordy Nelson, 2011 (16 games)
- 14 Antonio Freeman, 1998 (15 games) James Jones, 2012 (16 games)
- 13 Billy Howton, 1952 (12 games) Sterling Sharpe, 1992 (16 games) Robert Brooks, 1995 (16 games)

Most Touchdown Receptions, Rookie, Season

- 13 Billy Howton, 1952 5 Carl Elliott, 1951
 - Max McGee, 1954 Ray Pelfrey, 1951
- 6 Don Hutson, 1935 Boyd Dowler, 1959

James Lofton, 1978 Ed West, 1984 (TE) Most Touchdown Receptions, Game

- 4 Don Hutson, vs. Det., Oct. 7, 1945 Sterling Sharpe, at TB, Oct. 24, 1993
 - Sterling Sharpe, at DalC, Nov. 24, 1994
- 3 Johnny (Blood) McNally, at Prov., Nov. 26, 1931 (B) Don Hutson, at CleR, Oct. 17, 1937 Don Hutson, vs. CleR, Sept. 11, 1938 Don Hutson, at CleR, Oct. 30, 1938 Don Hutson, at Was., Nov. 30, 1941 Don Hutson, vs. ChiC, Nov. 1, 1942 Andy Uram, vs. ChiC, Nov. 1, 1942 (B) Don Hutson, at CleR, Nov. 8, 1942 Bob Mann, vs. Phi., Oct. 14, 1951 Billy Howton, at Det., Nov. 27, 1952 Max McGee, at Phi., Oct. 30, 1954 Max McGee, at LARm, Dec. 7, 1963

James Lofton, vs. NO, Sept. 10, 1978

James Lofton, vs. Pit., Sept. 11, 1983

Sterling Sharpe, at TB, Dec. 24, 1994



Keith Jackson, at TB, Sept. 1, 1996 (TE) Antonio Freeman, vs. Den., Dec. 8, 1996 Derrick Mayes, at Car., Sept. 27, 1998 Antonio Freeman, vs. Ten., Dec. 20, 1998 Javon Walker, at Ind., Sept. 26, 2004 Greg Jennings, at Min., Nov. 21, 2010 Jermichael Finley, at ChiB, Sept. 25, 2011 (TE) Jordy Nelson, vs. Det., Jan. 1, 2012 James Jones, at ChiB, Dec. 16, 2012

Most Consecutive Games, Touchdown Reception

- Don Hutson 1941-42
- Don Hutson, 1943-44
- 6 Billy Howton, 1956 Sterling Sharpe, 1994
- Don Hutson, 1942 Billy Howton, 1952 Antonio Freeman, 1998-99
- Greg Jennings, 2007 Don Hutson, 1936 Steve Odom, 1975 James Lofton, 1982-83 James Lofton, 1984 Bill Schroeder, 2001
 - Donald Driver, 2002 Ahman Green, 2003 (RB) Randall Cobb, 2012



Hutson

YARDS FROM SCRIMMAGE

Rushing and Receiving

Most Yards From Scrimmage, Career

- 11,048 Ahman Green (8,322 rush, 2,726 rec.)
- 10,354 Donald Driver (217 rush, 10,137 rec.)
- 9,901 James Lofton (245 rush, 9,656 rec.)
- 9,712 Jim Taylor (8,207 rush, 1,505 rec.)
- 8,275 Don Hutson (284 rush, 7,991 rec.)

Most Yards From Scrimmage, Season

- 2,250 Ahman Green, 2003 (1,883 rush, 367 rec.)
- Ahman Green, 2001 (1,387 rush, 594 rec.) 1,805 Dorsey Levens, 1997 (1,435 rush, 370 rec.)
- 1,734 Ahman Green, 2000 (1,175 rush, 559 rec.) 1,715 Edgar Bennett, 1995 (1,067 rush, 648 rec.)

Most Yards From Scrimmage, Game

- 257 Billy Howton, vs. LARm, Oct. 21, 1956
- 237 Don Hutson, at Bkn., Nov. 21, 1943
- 227 Ahman Green, vs. Den., Dec. 28, 2003 Ahman Green, vs. Phi., Nov. 10, 2003
- 221 Jim Taylor, at LARm, Dec. 13, 1964

INTERCEPTIONS BY

(Further defensive records on page 333)

Most Seasons Leading League, Interceptions

- 2 Charles Woodson, 2009, 2011
- Don Hutson, 1940 Willie Wood 1962
 - Darren Sharper, 2000

Most Seasons Leading Team, Interceptions

- 7 Bobby Dillon, 1952-58
- 5 Willie Wood, 1961-63, 1965, 1970 LeRoy Butler, 1990-91, 1993, 1995, 1997 Darren Sharper, 2000-04
- 4 Herb Adderley, 1963-65, 1969
- Charles Woodson, 2006, 2008-09, 2011
- 3 Don Hutson, 1940, 1942, 1945 John Symank, 1957, 1959, 1961 Ken Ellis, 1971-73

Mark Murphy, 1988, 1990-91

Most Consecutive Seasons Leading Team

- 7 Bobby Dillon, 1952-58
- 5 Darren Sharper, 2000-04
- 3 Willie Wood, 1961-63 Herb Adderley, 1963-65

Ken Ellis, 1971-73 Most Interceptions By, Career

- 52 Bobby Dillon, 1952-59 (8 seasons)
- 48 Willie Wood, 1960-71 (12 seasons)
- 39 Herb Adderley, 1961-69 (9 seasons)
- 38 LeRoy Butler, 1990-2001 (12 seasons) Charles Woodson, 2006-12 (7 seasons)

Most Interceptions By, Season

- 10 Irv Comp, 1943 (10 games)
- 9 Bob Forte, 1947 (12 games) Bobby Dillon, 1953 (12 games)

 - Bobby Dillon, 1955 (12 games)
 - Bobby Dillon, 1957 (12 games)
 - John Symank, 1957 (12 games)
 - Willie Wood, 1962 (14 games)
 - Willie Buchanon, 1978 (16 games)

 - Tom Flynn, 1984 (16 games)
 - Mark Lee, 1986 (16 games)

 - Darren Sharper, 2000 (16 games) Charles Woodson, 2009 (16 games)

Most Interceptions By, Rookie, Season

- 10 Irv Comp, 1943 7 Rebel Steiner, 1950
- 9 John Symank, 1957 6 Mike McKenzie, 1999

Casey Hayward, 2012

Tom Flynn, 1984

Most Interceptions By, Game *4 Bobby Dillon, at Det., Nov. 26, 1953

Willie Buchanon, at SD, Sept. 24, 1978 3 Several times (last: Tom Flynn, vs. Det., Oct. 28, 1984)

Most Consecutive Games, Interception

- 5 Irv Comp, 1943
- 4 Several times (last: Nick Collins, 2009)

YARDS GAINED

Most Seasons Leading League

- *2 Herb Adderley, 1965, 1969
 - Charley Brock, 1945

 - Bobby Dillon, 1956
 - Darren Sharper, 2002 Nick Collins, 2008

Most Yards Gained, Career

- 976 Bobby Dillon, 1952-59 677 Darren Sharper, 1990-2001
- 795 Herb Adderley, 1961-69 568 Charles Woodson, 2006-12
- 699 Willie Wood, 1960-71

Most Yards Gained, Season

- 295 Nick Collins, 2008
- 244 Bobby Dillon, 1956
- Darren Sharper, 2002 233
- 217 Maurice Harvey, 1981
- 198 John Symank, 1957

Most Yards Gained, Rookie, Season

- 198 John Symank, 1957 114 Marques Anderson, 2002
- 190 Rebel Steiner, 1950 111 Tim Lewis, 1983
- 149 Irv Comp, 1943

Most Yards Gained, Game

- 116 Charlie Peprah, at SD, Nov. 6, 2011
- 99 Maurice Harvey, at NO, Dec. 13, 1981 Tim Lewis, vs. LARm, Nov. 18, 1984 Aaron Rouse, vs. Ind., Oct. 19, 2008
- 98 Mike McKenzie, vs. ChiB, Dec. 7, 2003

Longest Interception Return (All TDs)

- 99 Tim Lewis, vs. LARm, Nov. 18, 1984 Aaron Rouse, vs. Ind., Oct. 19, 2008
- Nick Barnett, vs. NO. Oct. 9, 2005
- 94 Rebel Steiner, vs. ChiB, Oct. 1, 1950

91 Hal Van Every, at Pit., Nov. 23, 1941 Most Touchdowns on Interceptions, Career

- 9 Charles Woodson, 2006-12
 - Herb Adderley, 1961-69
 - Bobby Dillon, 1952-59 Darren Sharper, 1997-2004
 - Johnny (Blood) McNally, 1929-33, 1935-36

Nick Collins, 2005-10

Most Touchdowns on Interceptions, Season

- 3 Herb Adderley, 1965 Nick Collins, 2008
 - Charles Woodson, 2009
- 2 Don Perkins, 1944
- Charley Brock, 1945
- Bob Jeter, 1966 Darren Sharper, 1997, 2004
- Marques Anderson, 2002

Charles Woodson, 2008 Most Touchdowns on Interceptions, Rookie, Season

- 2 Darren Sharper, 1997
 - Marques Anderson, 2002

Most Touchdowns on Interceptions, Game

Several times (last: M.D. Jennings, at Det., Nov. 18, 2012)

PUNTING

Most Seasons Leading League, Punts

- 2 Jack Jacobs, 1948-49
- Roy McKay, 1946 Max McGee, 1959

Most Punts, Career

- 495 David Beverly, 1975-80 (37.9 gross avg.) 368 Don Bracken, 1985-90 (39.7 gross avg.)
- 315 Donny Anderson, 1966-71 (39.6 gross avg.)
- Josh Bidwell, 2000-03 (41.1 gross avg.) 289 Craig Hentrich, 1994-97 (42.8 gross avg.)

Most Punts, Season

- 106 David Beverly, 1978 (35.5 gross avg.)
- David Beverly, 1980 (38.2 gross avg.)
- Paul McJulien, 1991 (40.4 gross avg.) David Beverly, 1977 (39.9 gross avg.) Bucky Scribner, 1984 (42.3 gross avg.)

Don Bracken, 1988 (38.7 gross avg.) Most Punts, Game

- 11 Clarke Hinkle, at ChiB, Dec. 10, 1933 (407 yds.) Jug Girard, at ChiB, Oct. 15, 1950 (418 yds.) Jug Girard, at LARm, Dec. 3, 1950 (402 yds.)
- 10 Roy McKay, at Phi., Oct. 13, 1946 (421 yds.) Jack Jacobs, at ChiB, Nov. 14, 1948 (392 yds.) Max McGee, at NYG, Nov. 1, 1959 (437 vds.) Don Chandler, vs. DalC, Oct. 24, 1965 (400 yds.) David Beverly, at Cin., Sept. 26, 1976 (366 yds.) David Beverly, vs. Min., Nov. 26, 1978 (305 yds.) David Beverly, at ChiB, Dec. 10, 1978 (307 yds.) Don Bracken, vs. LARd, Sept. 13, 1987 (489 yds.) Craig Hentrich, at Min., Oct. 20, 1994 (460 yds.)

Jon Ryan, vs. NE, Nov. 19, 2006 (459 yds.)

Longest Punt

- 90 Don Chandler, vs. SF, Oct. 10, 1965
- Jack Jacobs, vs. ChiC, Oct. 10, 1948 Boyd Dowler, at Min., Oct. 22, 1961
- Boyd Dowler, vs. SF, Oct. 21, 1962
- Arnie Herber, vs. Det., Oct. 22, 1939 Jack Jacobs, vs. LARm, Oct. 5, 1947
- 73 Roy McKay, vs. ChiC, Oct. 28, 1945
 Dick Deschaine, at SF, Dec. 4, 1955
 72 Lou Brock, vs. ChiB, Sept. 26, 1943
- Jug Girard, at Det., Dec. 11, 1949 Ray Stachowicz, at LARm, Sept. 20, 1981 Sean Landeta, at Cin., Sept. 20, 1998 Jon Ryan, vs. Det., Dec. 30, 2007
- 71 Roy McKay, vs. BosY, Oct. 21, 1945 Dick Deschaine, vs. ChiB, Sept. 29, 1957 Tim Masthay, at KC, Dec. 18, 2011
- Bucky Scribner, at Cin., Oct. 30, 1983 Craig Hentrich, vs. NYJ, Nov. 13, 1994

AVERAGE YARDAGE, PUNTING Most Seasons Leading League, Gross Average

(No Packers punter has ever led the league)

Highest Gross Average, Punting, Career (150 punts) 44.2 Tim Masthay, 2010-12 (196 punts) 42.8 Craig Hentrich, 1994-97 (289 punts)

- 42.6 Dick Deschaine, 1955-57 (181 punts) 42.0 Bucky Scribner, 1983-84 (154 punts)
- 41.6 Max McGee, 1954, 1957-67 (256 punts)

Highest Gross Average, Punting, Season (35 punts) 45.6 Tim Masthay, 2011 (55 punts)

- 45.0 Craig Hentrich, 1997 (75 punts)
- 44.7 Jerry Norton, 1963 (51 punts)
- 44.5 Jon Rvan, 2006 (84 punts)
- 44.4 Jon Ryan, 2007 (60 punts)

Highest Gross Average, Punting, Game (4 punts)

- 61.6 Roy McKay, vs. ChiC, Oct. 28, 1945 (5-308)
- 54.8 Craig Hentrich, vs. NYJ, Nov. 13, 1994 (6-329)
- 54.3 Jug Girard, vs. Phi, Oct. 14, 1951 (4-217) 53.4 Tim Masthay, at KC, Dec. 18, 2011 (5-267)
- 53.3 Boyd Dowler, vs. BalC, Oct. 9, 1960 (4-213) Josh Bidwell, at NO, Sept. 15, 2002 (4-213)

PUNTS HAD BLOCKED

Most Consecutive Punts, None Blocked

- 308 Josh Bidwell, 2000-03
- 274 David Beverly, 1977-80
- 254 Donny Anderson, 1967-71
- 200 Craig Hentrich, 1995-97

Tim Masthay, 2010-12 Most Punts Had Blocked, Career

- Jug Girard, 1948-51
- Don Bracken, 1985-90 Lou Brock, 1940-45 Steve Broussard, 1975 Bill Renner, 1986-87

Most Punts Had Blocked, Season

- 3 Jug Girard, 1949 Steve Broussard, 1975
- Lou Brock, 1942 Jug Girard, 1950 Dick Deschaine, 1957 Ron Widby, 1972 Ray Stachowicz, 1981 Don Bracken, 1986 Craig Hentrich, 1995 Jon Rvan, 2007



Girard

PUNT RETURNS

Most Seasons Leading League, Punt Returns

1 Desmond Howard, 1996

Most Punt Returns, Career

- 187 Willie Wood, 1960-71 (1.391 vds.)
- 110 Antonio Chatman, 2003-05 (903 yds.)
- 100 Al Carmichael, 1953-58 (753 yds.) Phillip Epps, 1982-88 (819 yds.)
 - Walter Stanley, 1985-88 (720 yds.)

Most Punt Returns, Season

- 58 Desmond Howard, 1996 (875 yds.)
- Antonio Chatman, 2005 (381 yds.) Roell Preston, 1998 (398 yds.)
- Charles Woodson, 2006 (363 yds.)
- Tramon Williams, 2010 (326 yds.)

Most Punt Returns, Rookie, Season

- 37 Antonio Freeman, 1995 (292 yds.) 30 Jeff Query, 1989 (247 yds.)
- 26 Randall Cobb, 2011 (295 yds.)

Most Punt Returns, Game

- 8 Phillip Epps, vs. Min., Nov. 21, 1982 (49 yds.) Johnnie Gray, vs. Min., Nov. 21, 1976 (30 yds.) Robert Brooks, at NE, Oct. 2, 1994 (34 yds.) Desmond Howard, vs. SD, Sept. 15, 1996 (118 yds.) Darrien Gordon, vs. Car., Sept. 29, 2002 (43 yds.)
- Charles Woodson, vs. Min., Dec. 21, 2006 (48 vds.) 10 times

(last: C.Woodson, at Min., Nov. 12, 2006; 43 yds.)

FAIR CATCHES

- Most Fair Catches, Career 102 Willie Wood, 1960-71
 - 63 Antonio Chatman, 2003-05
 - 41 Elijah Pitts, 1961-69, 1971
 - 39 Randall Cobb, 2011-12 38 Jon Staggers, 1972-74

Most Fair Catches, Season

- 27 Antonio Chatman, 2004
- 24 Allen Rossum, 2000
- Randall Cobb, 2012
- 20 Jon Staggers, 1972
- 19 Tramon Williams, 2010
- 18 Willie Wood, 1970 Antonio Chatman, 2003 Antonio Chatman, 2005 Randall Cobb, 2011

- Most Fair Catches, Game 5 Willie Wood, vs. ChiB, Nov. 15, 1970 Tramon Williams, at Det., Dec. 12, 2010
 - Willie Wood, vs. NO, Nov. 17, 1968 Jon Staggers, at Was., Nov. 26, 1972 Phillip Epps, at DalC, Sept. 23, 1984 Terrell Buckley, at TB, Oct. 24, 1993 Terrell Buckley, at TB, Dec. 24, 1994 Roell Preston, at Car., Sept. 27, 1998 Roell Preston, at TB, Dec. 7, 1998 Antonio Chatman, vs. Det., Sept. 14, 2003 Antonio Chatman, at Det., Oct. 17, 2004 Antonio Chatman, vs. DalC, Oct. 24, 2004



YARDS GAINED, PUNT RETURNS Most Seasons Leading League

Billy Grimes, 1950

Veryl Switzer, 1954 Desmond Howard, 1996

Most Punt Return Yards, Career

- 1,391 Willie Wood, 1960-71 (187 returns)
 - Desmond Howard, 1996, 1999 (70 returns)
- Antonio Chatman, 2003-05 (110 returns)
- Billy Grimes, 1950-52 (63 returns)

819 Phillip Epps, 1982-88 (100 returns) Most Punt Return Yards, Season

- *875 Desmond Howard, 1996 (58 returns) Billy Grimes, 1950 (29 returns)
- Roell Preston, 1998 (44 returns) Will Blackmon, 2008 (36 returns)
 - Antonio Chatman, 2005 (45 returns)

Most Punt Return Yards, Rookie, Season

- 306 Veryl Switzer, 1954 (24 returns) 295 Randall Cobb, 2011 (26 returns)
- 292 Antonio Freeman, 1995 (37 returns)

Most Punt Return Yards, Game

- 167 Desmond Howard, at Det., Dec. 15, 1996 (5 returns) 129 Phillip Epps, vs. TB, Oct. 2, 1983 (5 returns) 122 Robert Brooks, vs. LARm, Oct. 9, 1994 (4 returns) 118 Desmond Howard, vs. SD, Sept. 15, 1996 (7 returns)

- 113 Walter Stanley, at Det., Nov. 27, 1986 (2 returns)

Longest Punt Return (All TDs)

- 95 Steve Odom, vs. ChiB, Nov. 10, 1974
- Mark Lee, vs. NYG, Nov. 8, 1981 Tramon Williams, vs. Car., Nov. 18, 2007
- Veryl Switzer, at ChiB, Nov. 7, 1954
- 92 Desmond Howard, at Det., Dec. 15, 1996 90 Andy Uram, vs. Bkn, Oct. 12, 1941
- Phillip Epps, vs. TB, Oct. 2, 1983

AVERAGE YARDAGE, PUNT RETURNS

Most Seasons Leading League

Veryl Switzer, 1954 Willie Wood, 1961 Ken Ellis, 1972

Desmond Howard, 1996

Highest Punt Return Average, Career (50 returns)

- 13.83 Desmond Howard, 1996, 1999 (70 ret., 968 yds.)
- 13.24 Billy Grimes, 1950-52 (63 ret., 834 yds.)
- 10.30 Randall Cobb, 2011-12 (57 ret., 587 yds.) 9.65 Tramon Williams, 2007-10 (60 ret., 579 yds.) 9.37 Jeff Query, 1989-91 (76 ret., 712 yds.)

Highest Average, Season (14 returns)

- 19.14 Billy Grimes, 1950 (29 ret., 555 yds.)
- 16.07 Willie Wood, 1961 (14 ret., 225 yds.) 15.36 Ken Ellis, 1972 (14 ret., 215 yds.)
- 15.09 Desmond Howard, 1996 (58 ret., 875 yds.)
- 13.26 Willie Wood, 1964 (19 ret., 252 yds.)

- Highest Average, Rookie, Season (14 returns)
 12.79 Walter Stanley, 1985 (14 ret., 179 yds.)
 12.75 Veryl Switzer, 1954 (24 ret., 306 yds.)

 - 12.73 Steve Odom, 1974 (15 ret., 191 yds.) 11.56 Fred Provo, 1948 (18 ret., 208 yds.)
 - 11.35 Randall Cobb, 2011 (26 ret., 295 yds.)

- Highest Average, Game (3 returns) 37.00 Mark Lee, vs. NYG, Nov. 8, 1981 (3-111)
- Willie Wood, at ChiB, Dec. 5, 1964 (3-110) Desmond Howard, at Det., Dec. 15, 1996 (5-167) 33 40
- 30.50 Robert Brooks, vs. LARm, Oct. 9, 1994 (4-122)
- 30.00 Antonio Chatman, vs. ChiB, Dec. 25, 2005 (3-90)

TOUCHDOWNS, PUNT RETURNS

Most Seasons Leading League

1 Billy Grimes, 1950 Willie Wood, 1961

Desmond Howard, 1996

- Most Touchdowns, Career Desmond Howard, 1996, 1999
 - Will Blackmon, 2006-09 Billy Grimes, 1950-52 Willie Wood, 1960-71
 - Jon Staggers, 1972-74 Randall Cobb, 2011-12



Most Touchdowns, Season

- Desmond Howard, 1996
- Billy Grimes, 1950 Willie Wood, 1961 Will Blackmon, 2008

Most Touchdowns, Game

1 Several times (last: Randall Cobb, vs. SF, Sept. 9, 2012)

KICKOFF RETURNS

Most Seasons Leading League, Returns

1 Al Carmichael, 1956

Dave Hampton, 1971

Most Kickoff Returns, Career

- 179 Steve Odom, 1974-79 (4,124 yds.)
- 153 Al Carmichael, 1953-58 (3,907 yds.)
- 120 Herb Adderley, 1961-69 (3,080 yds.)
- Travis Williams, 1967-70 (2,058 yds.) 75 Tony Canadeo, 1941-44, 1946-52 (1,736 yds.)

Most Kickoff Returns, Season

- 57 Roell Preston, 1998 (1,497 yds.)
- 55 Will Blackmon, 2008 (1,157 yds.)
- 50 Allen Rossum, 2000 (1,288 yds.)
- Dave Hampton, 1971 (1,314 yds.)

42 Steve Odom, 1975 (1,034 yds.)

Most Kickoff Returns, Rookie, Season 35 Charles Wilson, 1990 (798 yards)

- Javon Walker, 2002 (769 yards)
- 34 Randall Cobb, 2011 (941 yards)
- 33 Vince Workman, 1989 (547 yards)

Most Kickoff Returns, Game

- 8 Harlan Huckleby, vs. Was., Oct. 17, 1983 (208 yds.) Gary Ellerson, at StLC, Sept. 29, 1985 (164 yds.) Roell Preston, vs. Min., Oct. 5, 1998 (256 yds.) Antonio Chatman, vs. Ten., Oct. 11, 2004 (163 yds.) Will Blackmon, at NO, Nov. 24, 2008 (159 yds.)
- 7 Steve Odom, vs. Det., Sept. 29, 1974 (160 yds.) Roell Preston, at Ind., Nov. 16, 1997 (211 yds.) Vernand Morency, at Sea., Nov. 27, 2006 (152 yds.) Jordy Nelson, vs. Det., Oct. 3, 2010 (124 vds.)



Carmichael

KICKOFF RETURN YARDS

Most Seasons Leading League

- 2 Al Carmichael, 1956-57
- Dave Hampton, 1971

Most Kickoff Return Yards, Career

- 4,124 Steve Odom, 1974-79 (179 ret.)
- 3,907 Al Carmichael, 1953-58 (153 ret.)
- 3,080 Herb Adderley, 1961-69 (120 ret.)
- 2,084 Dave Hampton, 1969-71 (74 ret.)
- 2,058 Travis Williams, 1967-70 (77 ret.)
 Most Kickoff Return Yards, Season

1,497 Roell Preston, 1998 (57 ret.)

- 1,314 Dave Hampton, 1971 (46 ret.)
- 1,288 Allen Rossum, 2000 (50 ret.)
- 1,157 Will Blackmon, 2008 (55 ret.)

1,034 Steve Odom, 1975 (42 ret.)

- Most Kickoff Return Yards, Rookie, Season
 - 941 Randall Cobb, 2011 (34 ret.)
 - 798 Charles Wilson, 1990 (35 ret.) 769 Javon Walker, 2002 (35 ret.)

Most Kickoff Return Yards, Game

- 256 Roell Preston, vs. Min., Oct. 5, 1998 (8 ret.)
- Roell Preston, at Ind., Nov. 16, 1997 (7 ret.)
- Harlan Huckleby, vs. Was., Oct. 17, 1983 (8 ret.)
- 194 Dave Hampton, vs. NYG, Sept. 19, 1971 (5 ret.)
 189 Al Carmichael, vs. ChiB, Oct. 7, 1956 (5 ret.)
 Dave Hampton, vs. NO, Nov. 28, 1971 (5 ret.)

Longest Kickoff Return (All TDs)

- *108 Randall Cobb, vs. NO, Sept. 8, 2011 106 Al Carmichael, vs. ChiB, Oct. 7, 1956
- 104 Travis Williams, at LARm, Dec. 9, 1967
- 103 Herb Adderley, vs. BalC, Nov. 18, 1962
- Dave Hampton, vs. Min., Oct. 4, 1970 Roell Preston, vs. Min., Oct. 5, 1998
- 100 Al Carmichael, at CleB, Oct. 23, 1955 Larry Krause, at Pit., Dec. 6, 1970 Aundra Thompson, vs. NYJ, Nov. 4, 1979 Roell Preston, vs. Det., Sept. 6, 1998

AVERAGE YARDAGE, KICKOFF RET. Most Seasons Leading League

1 Al Carmichael, 1955

Tom Moore, 1960 Travis Williams, 1967 Steve Odom, 1978

Highest Average, Career (50 returns)

- 28.16 Dave Hampton, 1969-71 (74 ret., 2,084 yds.)
- 26.73 Travis Williams, 1967-70 (77 ret., 2,058 yds.) 26.69 Roell Preston, 1997-98 (64 ret., 1,708 yds.)
- 26.51 Tom Moore, 1960-65 (71 ret., 1,882 yds.)

26.46 Randall Cobb, 2011-12 (72 ret., 1,905 yds.) Highest Average, Season (12 returns)

- *41.06 Travis Williams, 1967 (18 ret., 739 yds.)
- 33.08 Tom Moore, 1960 (12 ret., 397 yds.) 31.56 Najeh Davenport, 2003 (16 ret., 505 yds.)
- 29.86 Al Carmichael, 1955 (14 ret., 418 yds.) 29.85 Herb Adderley, 1963 (20 ret., 597 yds.)
 - holds or shares NFL record

INDIVIDUAL

Highest Average, Rookie, Season (12 returns)

- 41.06 Travis Williams, 1967 (18 ret., 739 yds.)
- Tom Moore, 1960 (12 ret., 397 yds.)
- 28.50 Larry Krause, 1970 (18 ret., 513 yds.)
- 27.68 Randall Cobb, 2011 (34 ret., 941 yds.)
- 26.56 Herb Adderley, 1963 (18 ret., 478 yds.)

- Highest Average, Game (3 returns)
 50.33 Travis Williams, at StLC, Oct. 30, 1967 (3-151)
 - 44.67 Steve Odom, vs. Det., Oct. 3, 1976 (3-134)
 - 43.33 Del Rodgers, at ChiB, Dec. 9, 1984 (3-130) Koren Robinson, at StLR, Dec. 16, 2007 (3-130)
 - 43.25 Allen Rossum, vs. Ind., Nov. 19, 2000 (4-173)

TOUCHDOWNS, KICKOFF RETURNS

Most Seasons Leading League

1 Travis Williams, 1967 Roell Preston, 1998 (tied for lead)

Most Touchdowns, Career

- 5 Travis Williams, 1967-70
- Dave Hampton, 1969-71
- Al Carmichael, 1953-58 Herb Adderley, 1961-69 Steve Odom, 1974-79
 - Robert Brooks, 1992-98 Roell Preston, 1997-98



Most Touchdowns, Season

- *4 Travis Williams, 1967
- Roell Preston, 1998
- several times (last: Randall Cobb, 2011)

Most Touchdowns, Rookie, Season

- *4 Travis Williams, 1967
- Dave Hampton, 1969
- Larry Krause, 1970
- Terdell Middleton, 1977 Darrell Thompson, 1990
- Basil Mitchell, 1999
- Randall Cobb, 2011 Most Touchdowns, Game
- *2 Travis Williams, vs. CleB, Nov. 12, 1967

COMBINED KICK RETURNS

- Most Combined Kick Returns, Career
- 253 Al Carmichael, 1953-58 (100 PR, 153 KR)
- Steve Odom, 1974-79 (64 PR, 179 KR)
- Willie Wood, 1960-71 (187 PR, 3 KR)
- 176 Antonio Chatman, 2003-05 (110 PR, 66 KR)

130 Billy Grimes, 1950-52 (63 PR, 67 KR) Most Combined Kick Returns, Season

- 101 Roell Preston, 1998 (44 PR, 57 KR)
- Will Blackmon, 2008 (36 PR, 55 KR)
- Desmond Howard, 1996 (58 PR, 22 KR)
- 79 Allen Rossum, 2000 (29 PR, 50 KR) 69 Randall Cobb, 2012 (31 PR, 38 KR)

Most Combined Kick Returns, Game

- Will Blackmon, at NO, Nov. 24, 2008 (3 PR, 8 KR)
- 10 Charles Jordan, vs. LARm, Sept. 3, 1995 (6 PR, 4 KR) Roell Preston, at Car., Sept. 27, 1998 (6 PR, 4 KR) Antonio Chatman, vs. Ten., Oct. 11, 2004 (2 PR, 8 KR)
 - All Carmichael, at SF, Dec. 8, 1956 (4 PR, 5 KR)
 Phillip Epps, at TB, Sept. 30, 1984 (3 PR, 6 KR)
 Charles Jordan, at DalC, Oct. 8, 1995 (4 PR, 5 KR) Antonio Freeman, at Min., Nov. 5, 1995 (6 PR, 3 KR) Desmond Howard, at DalC, Nov. 18, 1996 (3 PR, 6 KR) Roell Preston, vs. SF, Nov. 1, 1998 (5 PR, 4 KR) Darrien Gordon, vs. Car., Sept. 29, 2002 (7 PR. 2 KR)

YARDS GAINED, COMBINED KICK RET.

Most Yards Gained, Career

- 4,693 Steve Odom, 1974-79 (4,124 KR, 569 PR)
- 4,660 Al Carmichael, 1953-58 (3,907 KR, 753 PR)
- 3,080 Herb Adderley, 1961-69 (3,080 KR, 0 PR) 2,492 Randall Cobb, 2011-12 (1,905 KR, 587 PR)

2,438 Billy Grimes, 1950-52 (1,604 KR, 834 PR)

Most Yards Gained, Season

- 1,895 Roell Preston, 1998 1,555 Will Blackmon, 2008
- 1,335 Desmond Howard, 1996 1,314 Dave Hampton, 1971
- 1,536 Allen Rossum, 2000
- * holds or shares NFL record

Most Yards Gained, Game

- 256 Roell Preston, vs. Min., Oct. 5, 1998
- 247 Travis Williams, at Pit., Nov. 2, 1969
- Al Carmichael, vs. ChiB, Oct. 7, 1956 Roell Preston, at Ind., Nov. 16, 1997
- Will Blackmon, at NO, Nov. 24, 2008
- 208 Harlan Huckleby, vs. Was., Oct. 17, 1983

TOUCHDOWNS, COMBINED KICK RET.

Most TD, Combined Kick Returns, Career

- 6 Travis Williams, 1967-70 (1 PR, 5 KR)
- Dave Hampton, 1969-71 (0 PR, 3 KR) Steve Odom, 1974-79 (1 PR, 2 KR) Robert Brooks, 1992-98 (1 PR, 2 KR) Desmond Howard, 1996, 1999 (3 PR, 0 KR) Roell Preston, 1997-98 (1 PR. 2 KR) Will Blackmon, 2006-09 (3 PR, 0 KR) Randall Cobb, 2011-12 (2 PR, 1 KR)

Most Touchdowns, Season

- 4 Travis Williams, 1967 (0 PR, 4 KR) 3 Desmond Howard, 1996 (3 PR, 0 KR)
- Roell Preston, 1998 (1 PR, 2 KR)
- Billy Grimes, 1950 (2 PR, 0 KR) Willie Wood, 1961 (2 PR, 0 KR) Travis Williams, 1969 (1 PR, 1 KR) Robert Brooks, 1994 (1 PR, 1 KR) Will Blackmon, 2008 (2 PR, 0 KR) Randall Cobb, 2011 (1 PR, 1 KR)



Hampton

Most Touchdowns, Game

2 Travis Williams, vs. CleB, Nov. 12, 1967 (0 PR, 2 KR) Travis Williams, at Pit., Nov. 2, 1969 (1 PR, 1 KR)

COMBINED NET YARDS

Rushing, receiving, interception returns, punt returns, kickoff returns and fumble returns

COMBINED ATTEMPTS

Most Seasons Leading Team

- 8 Don Hutson, 1936, 1939-45 Jim Taylor, 1960-66
- Ahman Green, 2000-04, 2006
- Sterling Sharpe, 1989-93
- Tony Canadeo, 1946-49 Al Carmichael, 1953, 1956-58
 - Steve Odom, 1974-77 James Lofton, 1979, 1982-84 Edgar Bennett, 1993-96

Most Consecutive Seasons Leading Team

- Don Hutson, 1939-45 Jim Taylor, 1960-66
- Sterling Sharpe, 1989-93 Ahman Green, 2000-04
- 4 Tony Canadeo, 1946-49 Steve Odom, 1974-75 Edgar Bennett, 1993-96

Most Combined Attempts, Career

- 2,219 Ahman Green, 2000-06, 2009
- 2.012 Jim Taylor, 1958-66
- 1,437 John Brockington, 1971-77
- 1,300 Dorsey Levens, 1994-2001
- Clarke Hinkle, 1932-41
- Tony Canadeo, 1941-44, 1946-52 1,185 Edgar Bennett, 1992-96
- 1,125 Gerry Ellis, 1980-86 Most Combined Attempts, Season
- Ahman Green, 2003 407
- Dorsey Levens, 1997 383 Edgar Bennett, 1995
- Ahman Green, 2001

350 Dorsey Levens, 1999 Most Combined Attempts, Game

- Terdell Middleton, vs. Min., Nov. 26, 1978
- Vince Workman, vs. Min., Sept. 6, 1992 Dorsey Levens, vs. DalC, Nov. 23, 1997
- Ahman Green, vs. TB, Dec. 24, 2000
- Jim Grabowski, vs. ChiB. Sept. 24, 1967 John Brockington, at Min., Nov. 17, 1974 Dorsey Levens, at Min., Dec. 1, 1997 Ahman Green, at Car., Sept. 13, 2004



Davis

COMBINED NET YARDS GAINED

Most Combined Net Yards Gained, Career

- 11,244 Ahman Green, 2000-06, 2009
- 10,363 Donald Driver, 1999-2012
- 9,909 James Lofton, 1978-86
- 9,898 Jim Taylor, 1958-66 8,709 Don Hutson, 1935-45

Most Combined Net Yards Gained, Season

- 2,342 Randall Cobb, 2012
- 2,250 Ahman Green, 2003
- 1.981 Ahman Green, 2001
- 1,918 Roell Preston, 1998
- 1,896 Billy Grimes, 1950

Most Combined Net Yards Gained, Rookie, Season

- 1,616 Randall Cobb, 2011
- 1,231 Billy Howton, 1952
- 1,219 Steve Odom, 1974
- 1,203 John Brockington, 1971
- 1,170 Al Carmichael, 1953

Most Combined Net Yards Gained, Game

- 314 Travis Williams, at Pit., Nov. 2, 1969
- 287 Walter Stanley, at Det., Nov. 27, 1986
- Billy Howton, vs. LARm, Oct. 21, 1956 257
- Roell Preston, vs. Min., Oct. 5, 1998
 - Travis Williams, vs. Pit., Dec. 17, 1967

DEFENSE

Compiled by Packers since 1975 (For Interceptions By, see page 329)

TACKLES

Most Seasons Leading Team (1975-2012)

- 5 Nick Barnett, 2003-05, 2007, 2009 Brian Noble, 1986-87, 1989, 1991 Bernardo Harris, 1997-98, 2000-01 4
- A.J. Hawk, 2006, 2008, 2010, 2012 Mike Douglass, 1980-81, 1983
- Mark Murphy, 1984, 1988 (tied), 1990

Most Consecutive Seasons Leading Team (1975-2012)

- 3 Nick Barnett, 2003-05
 - Johnnie Gray, 1975-76 Mike Douglass, 1980-81 Brian Noble, 1986-87
 - Johnny Holland, 1992-93
 - Bernardo Harris, 1997-98 Bernardo Harris, 2000-01

Most Total Tackles, Career (1975-2012)

- 1,020 John Anderson, 1978-89
- 1,014 Nick Barnett, 2003-10
- 1,001 Johnnie Gray, 1975-83
- 967 Mike Douglass, 1978-85
- 953 LeRoy Butler, 1990-2001

Most Total Tackles, Season (1975-2012)

- 194 Nick Barnett, 2005
- 157 Jim Carter, 1977 A.J. Hawk, 2006
- 180 Mike Douglass, 1981
- 166 Rich Wingo, 1979
- Randy Scott, 1985 151
- Mike Douglass, 1980 165
- Steve Luke, 1978 150
- Nick Barnett, 2007
- John Anderson, 1981

Nitschke

Mike Douglass, 1983 162 Nick Barnett, 2004

Most Total Tackles, Season, Rookie (1975-2012)

- 166 Rich Wingo, 1979 155 A.J. Hawk, 2006
- 111 Michael Hunt, 1978 104 Brian Noble, 1985
- 134 Nick Barnett, 2003
- 102 John Anderson, 1978
- 123 Johnnie Gray, 1975

Most Unassisted Tackles, Career (1975-2012)

- LeRoy Butler, 1990-2001 783 John Anderson, 1978-89 735
- Johnnie Gray, 1975-83 Nick Barnett, 2003-10 703
- 766 Mike Douglass, 1978-85

Most Unassisted Tackles, Season (1975-2012)

- 151 Rich Wingo, 1979 128 Nick Barnett, 2005

146 Mike Douglass, 1981 Mike Douglass, 1983

- 133 Steve Luke, 1978

OPPONENT FUMBLES RECOVERED

Most Opponent Fumbles Recovered, Career (1945-2012)

- 21 Willie Davis, 1960-69
- 20 Ray Nitschke, 1958-72
 - Johnnie Gray, 1975-83

Most Opponent Fumbles Recovered, Season (1945-2012)

- 5 Charley Brock, 1945 Charley Brock, 1946 Paul Lipscomb, 1946 Lionel Aldridge, 1964
 - Brian Noble, 1987

YARDS, RETURNING FUMBLES

- Longest Fumble Return
 - 88 Keith McKenzie, at Pit., Nov. 9, 1998 (TD)
 - Scott Stephen, at ChiB, Dec. 17, 1989
 - Mike Butler, vs. Min., Nov. 11, 1979 (TD)
 - George Cumby, vs. TB, Oct. 11, 1981
 - 60 Henry Jordan, at DalC, Nov. 29, 1964 (TD)

TOUCHDOWNS, RETURNING FUMBLES

- Most Opponent Fumbles Returned for TD, Career
 - 3 Keith McKenzie, 1996-99, 2002
 - Mike Douglass, 1978-85 LeRoy Butler, 1990-2001 Darren Sharper, 1997-2004

Most Opponent Fumbles Returned for TD, Season

2 Mike Douglass, 1983 Keith McKenzie, 1999

SACKS

Became an official NFL individual statistic in 1982

Most Seasons Leading League

(No Packers player has ever led the league)

Most Sacks, Career (1982-2012)

- 74.5 Kabeer Gbaja-Biamila, 2000-08
- 68.5 Reggie White, 1993-98
- Tim Harris, 1986-90
- 54.0 Aaron Kampman, 2002-09 42.5 Clay Matthews, 2009-12
- 415 Ezra Johnson, 1982-87
- Tony Bennett, 1990-93 36.0
- 32.5 Bryce Paup, 1990-94
- Vonnie Holliday, 1998-2002
- 29.0 Cullen Jenkins, 2004-10 26.0 Santana Dotson 1996-2001
- 25.5 Robert Brown, 1982-92 24.5 Sean Jones, 1994-96



White

Most Sacks, Season (1982-2012) +

- 19.5 Tim Harris, 1989
- 16.0 Reggie White, 1998
- 15.5 Aaron Kampman, 2006 14.5 Ezra Johnson, 1983
- Tim Harris, 1988
- 13.5 Tony Bennett, 1992 Kabeer Gbaja-Biamila, 2001 Kabeer Gbaja-Biamila, 2004

Clay Matthews, 2010

+ — Ezra Johnson recorded 20.5 unofficial sacks in 1978 Most Sacks, Rookie, Season (1982-2012)

- 10.0 Clay Matthews, 2009
- Tim Harris, 1986

Vonnie Holliday, 1998

- Most Sacks, Game +
 5.0 Vonnie Holliday, vs. Buf., Dec. 22, 2002
 - 4.5 Bryce Paup, vs. TB, Sept. 15, 1991
 - 4.0 Alphonso Carreker, vs. TB, Dec. 1, 1985 Tim Harris, vs. Atl., Oct. 1, 1989
 - Kabeer Gbaja-Biamila, at ChiB, Jan. 2, 2005 Tony Bennett, at NYG, Nov. 8, 1992
 - Clay Matthews, vs. ChiB, Sept. 13, 2012 Ezra Johnson, vs. ChiB, Dec. 4, 1983 Mike Douglass, at ChiB, Dec. 9, 1984 Tim Harris, at Det., Nov. 12, 1989

Reggie White, vs. Den., Oct. 10, 1993 Bryce Paup, at KC, Nov. 8, 1993 Reggie White, vs. TB, Sept. 13, 1998


Reggie White, vs. SF, Nov. 1, 1998 Corey Williams, at Buf., Nov. 5, 2006

Cullen Jenkins, vs. Det., Dec. 17, 2006 Kabeer Gbaja-Biamila, five times (last: at Min., Sept. 30, 2007) Aaron Kampman, four times (last: at Den., Oct. 29, 2007) Clay Matthews, at Phi., Sept. 12, 2010

Clay Matthews, vs. Buf., Sept. 19, 2010 Ezra Johnson (at Det., 9/3/78) and Dave Pureifory (at LARm,12/14/75) each recorded 5 sacks before stat became official

* - holds or shares NFL record

INDIVIDUAL



Most Seasons, 10 or More Sacks

- 4 Reggie White, 1993, 1995, 1997-98 Kabeer Gbaja-Biamila, 2001-04
- 3 Clay Matthews, 2009-10, 2012
- 2 Tim Harris, 1988-89 Tony Bennett, 1991-92 Aaron Kampman, 2006-07
- 1 Ezra Johnson, 1983 Bryce Paup, 1993 Sean Jones, 1994

Most Consecutive Seasons, 10 or More Sacks

- 4 Kabeer Gbaja-Biamila, 2001-04
- 2 Tim Harris, 1988-89 Tony Bennett, 1991-92 Reggie White, 1997-98 Aaron Kampman, 2006-07 Clay Matthews, 2009-10

DEFENSIVE TOUCHDOWNS

Most Defensive Touchdowns, Career

- 10 Charles Woodson, 2006-12 (9 Int., 1 FR) 7 Herb Adderley, 1961-69 (7 Int.)
- Darren Sharper, 1997-2004 (5 Int., 2 FR)
- 5 Bobby Dillon, 1952-59 (5 Int.) Doug Hart, 1964-71 (3 Int., 1 FR, 1 blocked FG)
- 4 Johnny (Blood) McNally, 1929-33, 1935-36 (4 Int.) Charley Brock, 1939-47 (3 Int., 1 FR) Keith McKenzie, 1996-99, 2002 (1 Int., 3 FR) Nick Collins, 2005-11 (4 Int.)
- 3 Charles "Buckets" Goldenberg, 1933-45 (2 Int., 1 blk. punt)
 Don Hutson, 1935-45 (1 Int., 2 blk. punts)
 Ted Fritsch, 1942-50 (2 Int., 1 FR)
 Ken Ellis, 1970-75 (3 Int.)
 Willie Buchanon, 1972-78 (2 Int., 1 blocked FG)
 Mike Douglass, 1978-85 (1 Int., 2 FR)
 LeRoy Butter, 1990-2001 (1 Int., 2 FR)
 Clay Matthews, 2009-12 (2 Int., 1 FR)

Most Defensive Touchdowns, Season

- 3 Herb Adderley, 1965 (3 Int.) Darren Sharper, 1997 (2 Int., 1 FR) Darren Sharper, 2004 (2 Int., 1 FR) Nick Collins, 2008 (3 Int.) Charles Woodson, 2009 (3 Int.)
- 2 Al Rose, 1932 (1 FR, 1 blocked punt)
 Charles "Buckets" Goldenberg, 1933 (1 Int., 1 blocked punt)
 Don Perkins, 1944 (2 Int.)
 John Martinkovic, 1952 (1 FR, 1 blocked punt)
 Bob Jeter, 1966 (2 Int.)
 Mike Douglass, 1983 (2 FR)
 Gabe Wilkins, 1997 (1 Int., 1 FR)
 Keith McKenzie, 1998 (1 Int., 1 FR)
 Keith McKenzie, 1999 (2 FR)
 Marques Anderson, 2002 (2 Int.)
 Charles Woodson, 2007 (1 Int., 1 FR)
 Charles Woodson, 2008 (2 Int.)

Most Defensive Touchdowns, Rookie, Season

- 3 Darren Sharper, 1997 (2 Int., 1 FR)
- 2 Charles "Buckets" Goldenberg, 1933 (1 Int., 1 blocked punt) Marques Anderson, 2002 (2 Int.)

MISCELLANEOUS

Most Kicks Blocked, Season

- *7 Ted Hendricks, 1974 (3 FGs, 3 punts, 1 PAT)
- Most Consecutive Games, Blocking Kick
 - 4 Gary Lewis, 1982

Longest Return of Missed Field Goal

100 Ken Ellis, vs. NYG, Sept. 19, 1971 (TD)

* - holds or shares NFL record



Santana Dotson, Wayne Simmons Gilbert Brown, Reggie White

ENDING THE SEASON ON A HIGH NOTE

If history is any indicator, a Green Bay winning streak to end the regular season means good things for the coming season. In 2006, the Packers were one of four clubs to finish the regular season with four consecutive victories. It marked the third time that decade the club had ended the season with four consecutive wins, and each following season it earned a playoff berth.

Since the NFL implemented postseason play, the Packers on 10 occasions have closed a regular season with at least four wins.
 Green Bay has failed to reach the playoffs in the following season only twice – in 1940 and '42.

Year	That Postseason	Following Season
1941	Lost championship	8-2-1, Missed postseason
1966	World champions	9-4-1, World champions
1996	World champions	13-3-0, Lost Super Bowl
1997	Lost Super Bowl	11-5-0, Lost Wild Card
1939	World champions	6-4-1, Missed postseason
1943	(Missed)	8-2-0, World champions
1959	(Missed)	8-4-0, Lost championship
2000	(Missed)	12-4-0, Lost Divisional playoffs
2003	Lost Divisional playoffs	10-6-0, Lost Wild Card
2006	(Missed)	13-3-0, Lost NFC Championship
	1941 1966 1996 1997 1939 1943 1959 2000 2003	YearThat Postseason1941Lost championship1966World champions1997Lost Super Bowl1939World champions1943(Missed)1959(Missed)2000(Missed)2003Lost Divisional playoffs

OPPONENT INDIVIDUAL

FIELD GOALS

Most Field Goals, Game, Opponent

- 7 Chris Boniol, at DalC, Nov. 18, 1996
- 5 Charlie Durkee, vs. NO, Nov. 28, 1971 Jim Bakken, at StLC, Sept. 19, 1976 Eddie Murray, vs. Det., Sept. 14, 1980 Fuad Reveiz, at Min., Sept. 26, 1993 Eddie Murray, at DalC., Oct. 3, 1993 Jason Hanson, at Det., Nov. 27, 2003

Longest Field Goal, Opponent

- 63 David Akers, vs. SF, Sept. 9, 2012
- 58 Josh Brown, vs. Sea., Oct. 5, 2003
- 56 Ali Haji-Sheikh, at NYG, Sept. 26, 1983 John Kasay, at Car., Sept. 27, 1998 Paul Edinger, at Min., Oct. 23, 2005

RUSHING

Most Yards Gained, Game, Opponent

- 223 Tom Wilson, at LARm, Dec. 16, 1956
- 221 Greg Bell, at LARm, Sept. 24, 1989
- 210 Adrian Peterson, vs. Min., Dec. 2, 2012
- 205 Gale Sayers, vs. ChiB, Nov. 3, 1968 Walter Payton, vs. ChiB, Oct. 30, 1977

Longest Run From Scrimmage, Opponent (All TDs)

- 96 Jim Spavital, at BalC, Nov. 5, 1950
- 86 Hugh McElhenny, vs. SF, Nov. 18, 1956
- 85 Bob Hoernschemeyer, at Det., Nov. 22, 1951

Most Rushing Touchdowns, Game, Opponent 4 Bobby Douglass, vs. ChiB, Nov. 4, 1973

- DeAngelo Williams, vs. Car., Nov. 30, 2008
- 3 Several times (last: James Jones, at Det., Oct. 9, 1983)

PASSING

Most Passes Attempted, Game, Opponent

- 62 Joey Harrington, at Mia., Oct. 22, 2006 (33 comp.)
- 59 John Elway, vs. Den., Oct. 10, 1993 (33 comp.) Kerry Collins, at NYG, Jan. 6, 2002 (36 comp.) Matthew Stafford, vs. Det., Jan. 1, 2012 (36 comp.)
- 57 Jake Plummer, vs. Ari., Jan. 2, 2000 (35 comp.)

Most Passes Completed, Game, Opponent

- 38 Tommy Kramer, at Min., Nov. 29, 1981 (55 att.) 36 Kerry Collins, at NYG, Jan. 6, 2002 (59 att.)
- Matthew Stafford, vs. Det., Jan. 1, 2012 (59 att.) Jake Plummer, vs. Ari., Jan. 2, 2000 (57 att.) Marc Bulger, vs. StLR, Nov. 29, 2004 (53 att.) Drew Brees, vs. NO, Sept. 30, 2012 (54 att.)

Most Yards Passing, Game, Opponent

- 520 Matthew Stafford, vs. Det., Jan. 1, 2012 (36 comp.)
- 503 Ben Roethlisberger, at Pit., Dec. 20, 2009 (29 comp.)
- 464 Donovan McNabb, at Phi., Dec. 5, 2004 (32 comp.)
- 448 Marc Bulger, vs. StLR, Nov. 29, 2004 (35 comp.)
- 446 Drew Brees, vs. NO, Sept. 30, 2012 (35 comp.)

Longest Pass Completion, Opponent (All TDs)

- 98 Ogden Compton to Dick "Night Train" Lane, vs. ChiC, Nov. 13, 1955
- 97 Bobby Layne to Cloyce Box, at Det., Nov. 26, 1953
- 95 Bill Munson to Frank Pope, at LARm, Dec. 13, 1964

Most Touchdown Passes, Game, Opponent

- 6 Tommy Kramer, at Min., Sept. 28, 1986
- 5 Bob Waterfield, at LARm, Dec. 16, 1951 Dan Marino, vs. Mia., Dec. 8, 1985 Peyton Manning, at Ind., Sept. 26, 2004 Donovan McNabb, at Phi., Dec. 5, 2004 Matthew Stafford, vs. Det., Jan. 1, 2012

Most Passes Had Intercepted, Game, Opponent

7 Parker Hall, at CleR, Nov. 8, 1942 (25 att.) Frankie Sinkwich, at Det., Oct. 24, 1943 (26 att.) Bob Waterfield, vs. LARm, Oct. 17, 1948 (35 att.)

PASS RECEIVING

Most Receptions, Game, Opponent

- 18 Tom Fears, at LARm, Dec. 3, 1950 (189 yards)
- 15 Kellen Winslow, vs. SD, Oct. 7, 1984 (157 yards) Andre Reed, at Buf., Nov. 20, 1994 (191 yards)

Most Yards Gained, Game, Opponent

- 244 Calvin Johnson, vs. Det., Jan. 1, 2012 (11 rec.)
- 212 Gene "Choo-Choo" Roberts, vs. NYG, Nov. 13, 1949 (7 rec.) Reggie Wayne, at Ind., Oct. 7, 2012 (13 rec.)

Most Touchdown Receptions, Game, Opponent

3 Several times (last: Vincent Jackson, at SD, Nov. 6, 2011)

INTERCEPTIONS BY

Most Interceptions By, Game, Opponent

3 Several times (last: Vencie Glenn, at Min., Dec. 27, 1992)

Longest Interception Return, Opponent

- 99 Johnnie Johnson, at LARm, Sept. 21, 1980 (TD)
- 98 Shelton Quarles, at TB, Oct. 7, 2001 (TD)
- Will Sherman, at LARm, Dec. 16, 1956 (TD) Willie Alexander, vs. HouO, Sept. 25, 1977 (TD) George Teague, at DalC, Nov. 14, 1999 (TD) Charles Tillman, at ChiB, Dec. 4, 2005

Most Touchdowns on Interceptions, Game, Opponent

- 2 Kenny Johnson, at Atl., Nov. 27, 1983
- Several times (last: Kyle Arrington, at NE, Dec. 19, 2010)

PUNTING

Longest Punt, Opponent

- 88 Bob Waterfield, vs. LARm, Oct. 17, 1948
- Bob Waterfield, vs. LARm, Oct. 5, 1947
- 84 Brian Moorman, vs. Buf., Dec. 22, 2002

PUNT RETURNS

Longest Punt Return, Opponent (All TDs)

- 95 Carl Pickens, vs. Cin., Sept. 20, 1992 Jacquez Green, vs. TB, Sept. 13, 1998
- Carl Taseff, vs. BalC, Oct. 14, 1956 Dick Bass, at LARm, Dec. 17, 1961

Most Touchdowns on Punt Returns, Game, Opponent

- Jack Christiansen, at Det., Nov. 22, 1951
- Several times (last: Darren Sproles, vs. NO, Sept. 8, 2011)

KICKOFF RETURNS

- Longest Kickoff Return, Opponent (All TDs) 101 Terry Fair, vs. Det., Sept. 6, 1998
 - 100 John Gilliam, vs. StLC, Dec. 21, 1969
 - 98 Ray Nolting, vs. ChiB, Sept. 22, 1940 Ron Brown, at LARm, Nov. 24, 1985

Most Touchdowns on Kickoff Returns, Game, Opponent

- 2 Ron Brown, at LARm, Nov. 24, 1985
- Several times (last: Jerry Azumah, vs. ChiB, Dec. 7, 2003)

SACKS

Became an official NFL individual statistic in 1982

Most Sacks, Game, Opponent

- 5 Antwan Odom, vs. Cin., Sept. 20, 2009
- 4.5 Jared Allen, at Min., Oct. 5, 2009 Doug Martin, vs. Min., Oct. 23, 1983
- Keith Millard, at Min., Oct. 15, 1989 Chris Clemons, at Sea., Sept. 24, 2012
- 3.5 Dan Hampton, at ChiB, Nov. 23, 1986 John Randle, at Min., Sept. 22, 1996

FUMBLE RETURNS

Longest Fumble Return, Opponent (All TDs)

- 104 Jack Tatum, vs. Oak., Sept. 24, 1972
- 95 Mike Brown, vs. ChiB, Sept. 19, 2004

Vince Lombardi and Chicago coach George Halas enjoy a few words before a 1960s game at Wrigley Field. Thirty years earlier, during the Great Depression, Halas borrowed \$1,500 from the Packers to meet his Bears payroll.



TEAM RECORDS

CHAMPIONSHIPS

Most Seasons, League Champion

*13 1929-31, 1936, 1939, 1944, 1961-62, 1965-67, 1996, 2010

Most Consecutive Seasons, League Champion

3 1929-31, 1965-67

Times Finishing First, Regular Season

23 1929-31, 1936, 1938-39, 1944, 1960-62, 1965-67, 1972, 1995-97, 2002-04, 2007, 2011-12

Consecutive Times Finishing First, Regular Season 3 1929-31, 1960-62, 1965-67, 1995-97, 2002-04

GAMES WON

Most Consecutive Games Won

- 15 2010-11
- 11 1928-29, 1961-62
- 9 1931, 1936, 1997-98
- 8 1930, 1941, 1963, 2006-07

Most Consecutive Games Won, Season

- 13 2011
- 10 1929, 1962
- 9 1931, 1936
- 8 1930, 1941, 1963

Most Consecutive Games Without Defeat

23 1928-30 (won 21, tied 2)

Most Games Won, Regular Season

- 15 2011
- 13 1962, 1996, 1997, 2007 12 1929, 1931, 2001, 2002
- Most Consecutive Games Won, Start of Season
 - 13 2011

Most Consecutive Games Without Defeat, Season 13 2011 (won 13)

Most Consecutive Games Without Defeat, Start of Season

13 2011 (won 13)

Most Consecutive Games Without Defeat, End of Season 13 1929 (won 12, tied 1), entire season

Most Consecutive Home Games Won

- 25 1995-98
 - 20 1929-32
 - 14 1923-26
 - 13 1961-62 2010-11

Most Consecutive Home Games Won, Green Bay

25 1995-98

Most Consecutive Home Games Won, Milwaukee

16 1935-42

Most Consecutive Home Games Without Defeat

30 1928-33 (won 27, tied 3) Most Consecutive Road Games Won

- 8 1941-42, 1966-67
- 2006-07, 2011
- 1928-29, 1935-36

Most Consecutive Road Games Without Defeat 12 1928-30 (won 10, tied 2)

Most Shutouts Won or Tied, Season, Since 1932

7 1932 (won 6, tied 1)

Most Consecutive Shutouts Won or Tied, Since 1932

3 1932 (won 3)

GAMES LOST

Most Consecutive Games Lost

- 9 1948-49
- 8 1951-52, 1953-54

Most Consecutive Games Without Victory

9 1948-49 (lost 9), 1953-54 (lost 8, tied 1)

Most Games Lost, Season

12 1986, 1988, 1991, 2005

Most Consecutive Games Lost, Season

7 1948, 1951, 1958, 1984, 1988

Most Consecutive Games Lost, Start of Season 6 1986

Most Consecutive Games Lost, End of Season

7 1948, 1951, 1958 Most Consecutive Games Without Victory, Season

7 1948 (lost 7), 1951 (lost 7), 1958 (lost 7),

1984 (lost 7), 1988 (lost 7)

Most Consecutive Games Without Victory, Start of Season

6 1986 (lost 6)

Most Consecutive Games Without Victory, End of Season 7 1948 (lost 7), 1951 (lost 7), 1958 (lost 7)

Most Consecutive Home Games Lost

7 1976-77, 1985-86

Most Consecutive Home Games Lost, Green Bay

8 1985-87

Most Consecutive Home Games Lost, Milwaukee 8 1956-59

Most Consecutive Home Games Without Victory

8 1957-58 (lost 7, tied 1)

- Most Consecutive Road Games Lost 12 1957-59
 - 11 1949-50

Most Consecutive Road Games Without Victory 12 1957-59 (lost 12)

Most Shutouts Lost or Tied, Season

4 1928 (lost 3, tied 1), 1932 (lost 3, tied 1)

Most Consecutive Shutouts Lost or Tied

2 1922 (lost 2), 1923 (lost 1, tied 1), 1925 (lost 2), 1928 (lost 2), 1932 (lost 2), 1988 (lost 2)

TIE GAMES

Most Tie Games, Season

3 1922, 1926, 1928

Most Consecutive Tie Games

2 1922, 1926

* - holds or shares NFL record

PACKERS CLINCHING DATES

With a 38-35 victory over the N.Y. Giants on Dec. 4, 2011, the Packers clinched the 19th division title in club history. By clinching the division crown with four games remaining, it matched the franchise record set in 2002 when the Packers clinched the NFC North with four games left on the schedule. A look at the clinching dates for each of the Packers' 20 division crowns:

Games remaining	Division Title	Date	Games remaining	Division Title	Date
4	2002 NFC North Division	Dec. 1	1	1972 NFC Central Division	Dec. 10
4	2011 NFC North Division	Dec. 4	1	2004 NFC North Division	Dec. 24
3	1967 NFL Western Conference	Nov. 26	0	1939 NFL Western Division	Dec. 3
3	2007 NFC North Division	Dec. 9	0	1960 NFL Western Conference	Dec. 17
2	1961 NFL Western Conference	Dec. 3	0	1962 NFL Western Conference	Dec. 16
2	1996 NFC Central Division	Dec. 8	0	1995 NFC Central Division	Dec. 24
2	1997 NFL Central Division	Dec. 7	0	2003 NFC North Division	Dec. 28
2	2012 NFC North Division	Dec. 16	after season	1938 NFL Western Division	Dec. 14
1	1936 NFL Western Division	Nov. 29	playoff game	1965 NFL Western Conference	Dec. 26
1	1944 NFL Western Division	Nov. 19			
1	1966 NFL Western Conference	Dec. 10			

SCORING

POINTS

Seasons Leading League

8 1931, 1936-38, 1961-62, 1996, 2011

Most Consecutive Seasons Leading League

3 1936-38

Most Points, Season

560 2011 (16 games) 442 2003 (16 games) 435 2007 (16 games) 461 2009 (16 games) 456 1996 (16 games) 2012 (16 games)

Fewest Points, Season

70 1922 (10 games) 108 1924 (11 games) 113 1927 (10 games) 1921 (6 games) 85 1923 (10 games) 114 1949 (12 games)

Most Points, Game

57 vs. Detroit, Oct. 7, 1945 (57-21)

56 vs. Atlanta, Oct. 23, 1966 (56-3)

55 vs. Chicago Cardinals, Nov. 1, 1942 (55-24) vs. Cleveland Browns, Nov. 12, 1967 (55-7)

vs. Tampa Bay, Oct. 2, 1983 (55-14) vs. Tennessee, Dec. 23, 2012 (55-7)

Most Points, Both Teams, Game

95 GB (48) vs. Washington (47), Oct. 17, 1983

88 GB (41) at Atlanta (47), Nov. 27, 1983 (ot)

87 GB (35) at Detroit (52), Nov. 22, 1951

86 GB (45) vs. Detroit (41), Jan. 1, 2012

84 GB (44) at Detroit (40), Nov. 27, 1986

Fewest Points, Both Teams, Game

*0 at Milwaukee Badgers, Oct. 22, 1922

vs. Rock Island Independents, Oct. 29, 1922

vs. St. Louis All-Stars, Oct. 7, 1923

vs. Duluth Eskimos, Oct. 3, 1926

vs. New York Yankees, Nov. 11, 1928

at Frankford Yellow Jackets, Nov. 28, 1929

vs. Chicago Bears, Sept. 25, 1932 at Chicago Cardinals, Dec. 6, 1936

Most Points, Shutout Victory, Game

49 vs. Chicago Bears, Sept. 30, 1962

at Philadelphia, Nov. 11, 1962

47 vs. Pittsburgh Pirates, Oct. 15, 1933

41 vs. Cincinnati Reds. Oct. 14, 1934

37 vs. Washington, Sept. 24, 2001

Fewest Points, Shutout Victory, Game *2 at Chicago Bears, Oct. 16, 1932

Most Points Overcome to Win Game

23 vs. L.A. Rams, Sept. 12, 1982 (35-23, down 23-0)

21 vs. New Orleans, Sept. 17, 1989 (35-34, down 21-0)

18 at Detroit, Oct. 17, 1965 (31-21, down 21-3)

17 at Washington, Nov. 30, 1941 (22-17, down 17-0)

at Detroit, Oct. 16, 1972 (24-23, down 17-0)

Most Points, Each Half

1st: *49 vs. Tampa Bay, Oct. 2, 1983

45 vs. Cleveland Browns, Nov. 12, 1967

41 vs. Detroit, Oct. 7, 1945

35 at Philadelphia, Nov. 11, 1962

vs. Detroit. Dec. 6, 1992

vs. New Orleans, Oct. 9, 2005 2nd: 38 at New York Giants, Oct. 22, 1967

35 vs. Chicago Bears, Sept. 30, 1962

vs. Los Angeles Rams, Sept. 12, 1982

vs. Dallas Cowboys, Nov. 23, 1997

vs. Arizona, Jan. 2, 2000

vs. Tennessee, Dec. 23, 2012

* - holds or shares NFL record



Packers vs. Redskins, 1983

Most Points, Both Teams, Each Half

1st: 56 GB (49) vs. Tampa Bay (7), Oct. 2, 1983

55 GB (28) at Indianapolis (27), Nov. 16, 1997 GB (21) at Chi. Cardinals (34), Nov. 27, 1949

52 GB (21) at Detroit (31), Nov. 22, 1951 GB (45) vs. Cle. Browns (7), Nov. 12, 1967 GB (17) at Indianapolis (35), Sept. 26, 2004

2nd: 56 GB (35) vs. Arizona (21), Jan. 2, 2000

55 GB (28) vs. New York Yanks (27), Oct. 8, 1950

52 GB (28) at Chicago Bears (24), Nov. 6, 1955 GB (28) at StL Cardinals (24), Sept. 29, 1985

51 GB (24) vs. Washington (27), Oct. 17, 1983

Most Points, One Quarter

*41 vs. Detroit (second quarter), Oct. 7, 1945

35 vs. Cle. Browns (first quarter), Nov. 12, 1967 vs. Tampa Bay (second quarter), Oct. 2, 1983

28 Eight times, last:

vs. Dallas (second quarter), Nov. 7, 2010

Most Points, Both Teams, One Quarter 48 GB (41) vs. Detroit (7), Oct. 7, 1945 (second quarter)

Most Points, Each Quarter

1st: *35 vs. Cleveland Browns, Nov. 12, 1967

2nd: *41 vs. Detroit, Oct. 7, 1945

3rd: 23 vs. Detroit, Oct. 6, 1985

28 at Chicago Bears, Nov. 6, 1955 at Minnesota, Nov. 21, 1965

at New York Giants, Oct. 22, 1967

Most Points, Both Teams, Each Quarter

1st: *42 GB (35) vs. Cle. Browns (7), Nov. 12, 1967

2nd: 48 GB (41) vs. Detroit (7), Oct. 7, 1945 3rd: 41 GB (21) vs. New York Yanks (20), Oct. 8, 1950

4th: *42 GB (28) at Chicago Bears (14), Nov. 6, 1955

Most Consecutive Games Scoring

233 1991-2005

156 1958-69

122 1978-86

102 2006-present

69 1938-44

TOUCHDOWNS

Seasons Leading League, Overall Touchdowns

7 1932, 1937-38, 1961-62, 1996, 2011

Most Consecutive Seasons Leading League, Overall TDs 2 1937-38 and 1961-62

Most Overall Touchdowns, Season

70 2011 (16 games) 53 1962 (14 games) 56 1996 (16 games) 2003 (16 games) 54 2009 (16 games) 2012 (16 games) 1983 (16 games)

Fewest Overall Touchdowns, Season (since 1932)

14 1949, 1977

17 1946

19 1934, 1974

MOST PRODUCTIVE TO COMBINATIONS PACKERS HISTORY

Mios	MOST I NODOCTIVE TO COMBINATIONS, TACKERS THIS TOKE							
TDs	Quarterback	Receiver/Tight En	d Years	TDs	Quarterback	Receiver/Tight End	<u>Years</u>	
57	Brett Favre	Antonio Freeman	1995-2001, 03	33	Cecil Isbell	Don Hutson	1938-42	
41	Brett Favre	Sterling Sharpe	1992-94	32	Lynn Dickey	James Lofton	1979-85	
38	Aaron Rodgers	Greg Jennings	2007-12		Brett Favre	Robert Brooks	1992-98	
36	Brett Favre	Donald Driver	1999-2007	31	Aaron Rodgers	James Jones	2008-12	
35	Lynn Dickey	Paul Coffman	1979-85					

Most Overall Touchdowns, Game

- 8 at Pittsburgh Steelers, Nov. 23, 1941
 - vs. Chicago Cardinals, Nov. 1, 1942
 - vs. Detroit, Oct. 7, 1945
 - vs. Atlanta. Oct. 23, 1966
- at Cleveland Browns, Oct. 15, 1961
- vs. Chicago Bears, Sept. 30, 1962
- at Philadelphia, Nov. 11, 1962
- vs. Cleveland Browns, Nov. 12, 1967 vs. Tampa Bay, Oct. 2, 1983
- vs. Arizona, Jan. 2, 2000 vs. New Orleans, Oct. 9, 2005
- vs. Denver, Oct. 2, 2011 vs. Tennessee, Dec. 23, 2012

Most Overall Touchdowns, Both Teams, Game

- 12 GB (5) at Detroit (7), Nov. 22, 1951
 - 11 Eight times, last:
 - GB (6) vs. Detroit (5), Jan. 1, 2012

- Most Consecutive Games Scoring Touchdowns 77 2000-04 48 1997-2000
 - 75 1992-97 56 2006-10

POINTS AFTER TOUCHDOWN

Most (One-Point) PAT, Season

68 2011 (69 attempts) 51 1996 (53 attempts) 52 1962 (53 attempts) 2003 (51 attempts) 1983 (52 attempts) 50 2012 (50 attempts)

45 1965-68

Fewest (One-Point) PAT, Season (since 1932)

11 1977 14 1932 12 1949 15 1946



Reggie White, Brett Favre

Most (One-Point) PAT, Game

- 8 vs. Atlanta, Oct. 23, 1966
- 7 vs. Chicago Cardinals, Nov. 1, 1942
 - vs. Detroit, Oct. 7, 1945
- at Cleveland Browns, Oct. 15, 1961
- vs. Chicago Bears, Sept. 30, 1962
- at Philadelphia, Nov. 11, 1962
- vs. Cleveland Browns, Nov. 12, 1967
- vs. Tampa Bay, Oct. 2, 1983 vs. Arizona, Jan. 2, 2000
- vs. New Orleans, Oct. 9, 2005
- vs. Denver, Oct. 2, 2011 vs. Tennessee, Dec. 23, 2012

Most (One-Point) PAT, Both Teams, Game

- 12 GB (5) at Detroit (7), Nov. 22, 1951
- GB (4) at Chicago Bears (7), Nov. 6, 1955
 - GB (5) vs. New York Giants (6), Sept. 19, 1971
 - GB (6) vs. Washington (5), Oct. 17, 1983
 - GB (6) at San Diego (5), Nov. 6, 2011

HERBER-TO-HUTSON: DID YOU KNOW?

The Packers' Arnie Herber became the NFL's first long-bomb passer, and he did it with unusually small hands. At Green Bay West High School, Herber learned he could improve his distance and accuracy by palming the ball, rather than using the laces. His mostfeared target, the incomparable Don Hutson, had flat feet, and trainers had to tape them in a special way. That taping job gave Hutson a strange running motion, which totally stumped opponents, because his loping style disguised his true speed.

Most Two-Point Conversions, Season

- 3 2009
- 2 1996, 2000, 2003, 2004, 2005, 2008

Most Two-Point Conversions, Game

2 at Carolina, Oct. 3, 2005

Most Two-Point Conversions, Both Teams, Game

- 2 GB (0) vs. Detroit (2), Nov. 6, 1994
 - GB (1) vs. Chicago Bears (1), Sept. 1, 1997
 - GB (0) at Indianapolis (2), Nov. 16, 1997
 - GB (2) at Carolina (0), Oct. 3, 2005

FIELD GOALS

Seasons Leading League, Field Goals

- <u>*11 1935-36, 1940-43, 1946-47, 1955, 1972, 1974</u>
- Most Consecutive Seasons Leading League, Field Goals *4 1940-43

Most Field Goals Attempted, Season

- 48 1972 (made 33) 38 2000 (made 33)
- 39 1974 (made 25) 37 1993 (made 31) 2007 (made 31)

36 2009 (made 27) Fewest Field Goals Attempted, Season (since 1938)

5 1944 10 1942 8 1951, 1956 1945 13

Most Field Goals Attempted, Game

- 6 vs. Detroit, Sept. 14, 1941
 - vs. Detroit, Oct. 26, 1947
 - at Pittsburgh Steelers, Oct. 30, 1960
 - at Cleveland Browns, Sept. 17, 1972
- vs. Dallas Cowboys, Oct. 1, 1972
- vs. Detroit, Dec. 3, 1972
- vs. Detroit, Sept. 29, 1974 at Minnesota, Nov. 17, 1974

Most Field Goals Attempted, Both Teams, Game (since 1933)

- 11 GB (6) vs. Detroit (5), Sept. 29, 1974
- 10 GB (5) at St. Louis Cardinals (5), Dec. 5, 1971
- 9 GB (5) at Baltimore Colts (4), Oct. 18, 1964
 - GB (3) vs. Chicago Bears (6), Nov. 8, 1987
- GB (4) at New York Jets (5), Nov. 3, 1991

Most Field Goals, Season

- 29 1998 (33 att.) 33 1972 (48 att.) 2000 (38 att.) 28 2002 (34 att.)
- 31 1993 (37 att.) 2008 (34 att.) 27 2007 (39 att.) 2009 (36 att.)
- Fewest Field Goals, Season (Since 1932)

*0 1932, 1944

- Most Field Goals, Game 5 at Los Angeles Raiders, Nov. 11, 1990 vs. San Francisco, Oct. 14, 1996
 - at Arizona, Sept. 24, 2000
 - 4 Several times, last: vs. Oakland, Dec. 11, 2011

Most Field Goals, Both Teams, Game

8 GB (4) vs. Detroit (4), Sept. 29, 1974

Most Consecutive Games, Field Goal Made

- 15 2004-05 12 1980-81
- 14 1987, 1997-98 1991-92, 2007

SAFETIES

Most Safeties, Season

3 1932, 1975

- 2 1929, 1939, 1947, 1959, 1988

Most Safeties, Game

1 Several times, last: at Arizona, Jan. 3, 2010 Most Safeties, Both Teams, Game

2 GB (0) at Los Angeles Rams (2), Oct. 21, 1973 GB (0) at Minnesota (2), Nov. 9, 2008

FIRST DOWNS

Seasons Leading League

5 1940, 1942, 1944, 1960, 1962

Most First Downs, Season

- 354 2004 (98 rushing, 228 passing, 28 penalty)
- 353 2011 (89 rushing, 230 passing, 34 penalty)
- 342 1989 (114 rushing, 207 passing, 21 penalty)
- 341 2012 (85 rushing, 213 passing, 43 penalty) 340 1983 (99 rushing, 214 passing, 27 penalty)

Fewest First Downs, Season

- 125 1935
- 131 1945 (73 rushing, 44 passing, 14 penalty)
- 134 1938
- 140 1937
- 147 1944 (70 rushing, 63 passing, 14 penalty)

Most First Downs, Game

- 37 at Phi., Nov. 11, 1962 (21 ru., 15 pa., 1 pen.)
- 32 at TB, Oct. 12, 1980 (11 ru., 21 pa.) at Atl., Nov. 27, 1983 (11 ru., 18 pa., 3 pen.)
- 31 vs. TB, Dec. 1, 1985 (12 ru., 17 pa., 2 pen.) at Det., Nov. 12, 1989 (10 ru., 19 pa., 2 pen.)
- 30 vs. Det., Oct. 28, 1984 (10 ru., 16 pa., 4 pen.) vs. Det., Oct. 6, 1985 (16 ru., 13 pa., 1 pen.) vs. NO, Sept. 30, 2012 (5 ru., 21 pa., 4 pen.)

Fewest First Downs, Game

- 3 vs. Chicago Cardinals, Sept. 18, 1932
 - at Boston Redskins, Nov. 4, 1934 (3 ru.) vs. Chicago Cardinals, Nov. 18, 1934
 - 4 at Detroit, Nov. 17, 1935 (4 ru.)
 - 5 Several times, last:

vs. New England, Nov. 19, 2006 (2 ru., 3 pa.)

Most First Downs, Both Teams, Game

- 59 GB (27) vs. Detroit (32), Jan. 1, 2012
- 57 GB (32) at Atlanta (25), Nov. 27, 1983
- 56 GB (23) vs. Washington (33), Oct. 17, 1983 GB (26) vs. Arizona (30), Jan. 2, 2000
- 55 GB (30) vs. New Orleans (25), Sept. 30, 2012

Fewest First Downs, Both Teams, Game

- 5 GB (5) vs. New York Giants (0), Oct. 1, 1933
- GB (3) vs. Chi. Cardinals (2), Nov. 18, 1934 8 GB (3) vs. Chi. Cardinals (5), Sept. 18, 1932
- 10 GB (5) at Portsmouth (5), Dec. 4, 1932
- GB (6) at Chi. Cardinals (4), Nov. 5, 1933

Most First Downs, Rushing, Season

145 1962 133 1964 142 1961 127 2003 135 1960

Fewest First Downs, Rushing, Season

59 1982 60 1943 2007 1944

65 1942 70 Most First Downs, Rushing, Game

- 21 vs. Philadelphia, Nov. 11, 1962
- 19 vs. San Francisco, Oct. 11, 1959
- at New York Giants, Oct. 22, 1967
- 18 vs. Baltimore Colts, Oct. 18, 1953 vs. Detroit, Oct. 2, 1960
 - vs. Minnesota, Dec. 22, 1996

Fewest First Downs, Rushing, Game

- 0 vs. Seattle, Dec. 9, 1990
- Several times, last: at Kansas City, Nov. 4, 2007

Most First Downs, Rushing, Both Teams, Game

- 30 GB (13) vs. New Orleans (17), Sept. 9, 1979
- 29 GB (11) at L.A. Rams (18), Dec. 16, 1956 GB (19) at New York Giants (10), Oct. 22, 1967
- 28 GB (15) vs. Detroit (13), Oct. 26, 1947 GB (9) at Chicago Bears (19), Nov. 6, 1955 GB (16) vs. Atlanta (12), Oct. 26, 1969

Fewest First Downs, Rushing, Both Teams, Game

- 3 GB (1) at Detroit (2), Sept. 11, 2005
- 4 GB (1) at Philadelphia (3), Oct. 13, 1946
 - GB (2) vs. New York Giants (2), Nov. 8, 1981
 - GB (3) vs. Tampa Bay (1), Sept. 13, 1998
 - GB (3) vs. Detroit (1), Sept. 9, 2001
 - GB (3) at Carolina (1), Sept. 30, 2001
 - GB (2) at Chicago Bears (2), Oct. 7, 2002
 - GB (2) vs. New Orleans (2), Sept. 17, 2006

- Most First Downs, Passing, Season
 - 214 1983 235 1995 230 2011 213 2012
 - 2004 228

63 1944

- Fewest First Downs, Passing, Season
 - 34 1946 1939 58 1948 1940

1943

- Most First Downs, Passing, Game
 - 22 vs. Minnesota, Nov. 11, 2007
 - 21 vs. St. Louis Cardinals, Dec. 21, 1969
 - at Tampa Bay, Oct. 12, 1980
 - at Carolina, Sept. 27, 1998
 - vs. Jacksonville, Dec. 19, 2004
 - at New York Giants, Dec. 4, 2011
 - vs. New Orleans, Sept. 30, 2012

Fewest First Downs, Passing, Game

- 0 vs. Cleveland Rams, Sept. 21, 1941
- vs. Chicago Bears, Sept. 25, 1949 1 Several times, last: vs. Ind., Nov. 24, 1991

Most First Downs, Passing, Both Teams, Game

- 47 GB (20) vs. Detroit (27), Jan. 1, 2012
- 44 GB (21) vs. New Orleans (23), Sept. 30, 2012
- GB (17) vs. Washington (21), Oct. 17, 1983
- 37 GB (19) at Indianapolis (18), Sept. 26, 2004
- 36 GB (21) at New York Giants (15), Dec. 4, 2011

Fewest First Downs, Passing, Both Teams, Game

- 1 GB (0) vs. Cleveland Rams (1), Sept. 21, 1941 GB (2) at Chicago Cardinals (1), Dec. 6, 1936
- GB (1) at San Francisco (2), Dec. 10, 1960
- GB (4) at Chicago Bears (0), Nov. 7, 1937
- GB (3) at Philadelphia (1), Nov. 29, 1942
 - GB (1) vs. Chicago Bears (3), Sept. 29, 1946 GB (3) at Chicago Bears (1), Nov. 3, 1946

Most First Downs, Penalty, Season

- 43 2012 32 1985 36 2005 2009
- 34 2011

Fewest First Downs, Penalty, Season

6 1940 11 1964 8 1939 12 1955

1943 Most First Downs, Penalty, Game

- 6 at Los Angeles Rams, Sept. 20, 1981
 - vs. Dallas Cowboys, Nov. 23, 1997
 - vs. Detroit, Nov. 21, 1999 vs. Philadelphia, Sept. 17, 2000
- vs. Baltimore Ravens, Dec. 7, 2009
- vs. Jacksonville, Oct. 28, 2012
- 5 Several times, last: at Seattle, Sept. 24, 2012

Most First Downs, Penalty, Both Teams, Game

- 11 GB (5) vs. Indianapolis (6), Oct. 19, 2008 10 GB (4) vs. Washington (6), Oct. 20, 2002
 - GB (4) at Philadelphia (6), Dec. 5, 2004
 - GB (6) vs. Baltimore Ravens (4), Dec. 7, 2009
 - GB (6) vs. Detroit (3), Nov. 21, 1999
 - GB (5) at Detroit (4), Nov. 22, 2001
 - GB (5) vs. Detroit (4), Dec. 12, 2004
 - GB (3) at N.Y. Giants (5), Sept. 16, 2007 GB (3) at Denver (6), Oct. 29, 2007
 - GB (5) at Seattle (4), Sept. 24, 2012
 - GB (6) vs. Jacksonville (3), Oct. 28, 2012

NET YARDS GAINED

(Rushing and passing)

Seasons Leading League

3 1937-38, 1940 Most Yards Gained, Season

- 6,482 2011 (1,558 rushing, 4,924 passing)
- 6,357 2004 (1,908 rushing, 4,449 passing)
- 6,172 1983 (1,807 rushing, 4,365 passing)
- 6,065 2009 (1,885 rushing, 4,180 passing) 5,931 2007 (1,597 rushing, 4,334 passing)
 - * holds or shares NFL record

Fewest Yards Gained, Season

2,340 1934 (1,183 rushing, 1,165 passing, -8 laterals)

2,618 1946 (1,765 rushing, 841 passing, 12 laterals)

2,702 1933 (1,513 rushing, 1,186 passing, 3 laterals) 2,869 1945 (1,325 rushing, 1,536 passing, 8 laterals)

2,910 1982 (1,081 rushing, 1,829 passing)

Most Yards Gained, Game

628 at Philadelphia, Nov. 11, 1962 (294 ru., 334 pa.)

569 at Tampa Bay, Oct. 12, 1980 (154 ru., 415 pa.)

550 vs. Detroit, Jan. 1, 2012 (81 ru., 469 pa.) 548 at Oakland, Dec. 22, 2003 (156 ru., 392 pa.)

541 vs. Clev. Rams, Oct. 18, 1942 (209 ru., 330 pa., 2 lat.)

Fewest Yards Gained, Game

36 at Cincinnati, Sept. 26, 1976 (71 ru., -35 pa.)

61 at Boston Redskins, Nov. 4, 1934 (55 ru., 6 pa.)

63 vs. Dallas Cowboys, Oct. 24, 1965 (73 ru., -10 pa.) at L.A. Rams, Oct. 21, 1973 (35 ru., 28 pa.)

at Detroit, Oct. 28, 1973 (60 ru., 3 pa.) Most Yards Gained, Both Teams, Game

1,125 GB (550) vs. Detroit (575), Jan. 1, 2012

1,025 GB (473) vs. Washington (552), Oct. 17, 1983

977 GB (479) at Hou. Oilers (498), Sept. 4, 1983

973 GB (436) at Pittsburgh (537), Dec. 20, 2009

966 GB (355) at L.A. Rams (611), Dec. 16, 1956 GB (457) vs. Bal. Colts (509), Nov. 15, 1959

Fewest Yards Gained, Both Teams, Game (Since 1933)

136 GB (86) vs. Chicago Cardinals (50), Nov. 18, 1934

173 GB (107) vs. N.Y. Giants (66), Oct. 1, 1933

195 GB (118) vs. Chicago Bears (77), Sept. 18, 1938 206 GB (61) at Boston Redskins (145), Nov. 4, 1934

208 GB (115) at Chicago Cardinals (93), Nov. 29, 1934

Most Consecutive Games, 400 or More Yards Gained

4 1984, 1989, 2009

3 1961, 1980, 2004 (twice), 2007

2 Several times, last: 2012

Most Consecutive Games, 300 or More Yards Gained

18 2011-12 10 1984, 2002-03, 2004 9 1996-97

12 2000-01

RUSHING

Seasons Leading League, Rushing Yards

4 1946, 1961-62 and 1964

Most Consecutive Seasons Leading League

2 1961-62

ATTEMPTS

Most Rushing Attempts, Season

560 1946 527 1973 550 1978 518 1962

544 1972

Fewest Rushing Attempts, Season

283 1982 1956 337 313 1951 345 1958 321 1954

Most Rushing Attempts, Game

64 at Washington, Dec. 1, 1946

63 vs. Pittsburgh Steelers, Oct. 20, 1946

vs. Chicago Cardinals, Sept. 12, 1937

vs. Cleveland Rams, Sept. 21, 1941

at Chicago Cardinals, Nov. 10, 1946

Fewest Rushing Attempts, Game

7 vs. Miami, Sept. 11, 1994

10 vs. Seattle, Dec. 9, 1990

11 at Chicago Bears, Nov. 27, 1988 at Denver, Oct. 17, 1999

vs. Tennessee, Oct. 11, 2004

12 vs. San Diego, Oct. 7, 1984 at Buffalo, Nov. 20, 1994

at Tampa Bay, Dec. 26, 1999 at Pittsburgh, Dec. 20, 2009

Most Rushing Attempts, Both Teams, Game

108 GB (38) at Chicago Cardinals (70), Dec. 5, 1948

102 GB (51) vs. Pittsburgh Steelers (51), Nov. 20, 1949

101 GB (32) at Chicago Cardinals (69), Dec. 6, 1936 100 GB (62) vs. Chicago Cardinals (38), Sept. 12, 1937

99 GB (56) at Chicago Bears (43), Nov. 1, 1936

GB (37) vs. Washington (62), Oct. 24, 1948 GB (55) at L.A. Rams (44), Oct. 23, 1949



Vince Lombardi

Fewest Rushing Attempts, Both Teams, Game

31 GB (12) at Pittsburgh (19), Dec. 20, 2009

33 GB (15) at Chicago Bears (18), Sept. 27, 2010 GB (24) vs. Carolina (13), Dec. 12, 1999

38 GB (17) at Washington (21), Oct. 10, 2010

39 GB (18) at Minnesota (21), Nov. 22, 1998

GB (18) at Philadelphia (21), Dec. 5, 2004

YARDS GAINED

Most Yards Gained Rushing, Season

2,276 1964 2.558 2003 2,460 1962 2,248 1963 2,350 1961

Fewest Yards Gained Rushing, Season

1,081 1982 1,274 1942 1.183 1934 1.325 1945

1,196 1951

Most Yards Gained Rushing, Game

366 vs. Detroit, Oct. 26, 1947 (50 att.)

312 vs. New York Yanks, Oct. 8, 1950 (40 att.)

303 vs. Baltimore Colts, Oct. 18, 1953 (56 att.)

301 at Washington, Dec. 1, 1946 (64 att.)

298 at Chicago Bears, Dec. 16, 1973 (53 att.)

* - holds or shares NFL record

PRESIDENT KENNEDY ASSISTS PACKERS TO 1961 CHAMPIONSHIP

Vince Lombardi won an incredible nine straight postseason games, a streak he might not have launched without the help of President John F. Kennedy. The 1961 NFL championship took place during the Berlin Crisis, and the United States had called Ray Nitschke, Paul Hornung and Boyd Dowler into service. With Lombardi's persistence, Nitschke and Dowler obtained special weekend passes to play. Private Hornung, however, wasn't released until Lombardi called an old acquaintance, Kennedy.

"Paul Hornung isn't going to win the war on Sunday, but the football fans of this country deserve the two best teams on the field that day," Kennedy assured Lombardi, days before the game against the New York Giants.

The best team was Green Bay, by a 37-0 count, and after Kennedy released Hornung, the Golden Boy scored 19 points, an NFL title-game record.

The Berlin Crisis pitted the U.S. against East Germany for several months, until the East German government backed down. The crisis ended in the summer of 1962. Kennedy visited Berlin and delivered a famous speech before he died in 1963.

Fewest Yards Gained Rushing, Game

- 12 at Tampa Bay, Dec. 26, 1999 (12 attempts)
- 13 vs. Seattle, Dec. 9, 1990 (10 attempts)
- 17 vs. Boston Redskins, Sept. 17, 1933 (37 attempts)
- 18 vs. Chicago Cardinals, Oct. 21, 1934 (29 attempts)
- 20 at Boston Redskins, Nov. 8, 1936 (30 attempts) at Baltimore Colts, Oct. 28, 1956 (18 attempts)

Most Yards Gained Rushing, Both Teams, Game

- 557 GB (151) at Chicago Bears (406), Nov. 6, 1955
- 508 GB (366) vs. Detroit (142), Oct. 26, 1947
- 506 GB (294) vs. Cleveland Rams (212), Oct. 22, 1944
- 502 GB (312) vs. N.Y. Yanks (190), Oct. 8, 1950
- 495 GB (18<u>1) at L.A. Rams (314), Dec. 16, 1956</u>

Fewest Yards Gained Rushing, Both Teams, Game

- 81 GB (44) at Miami (37), Sept. 22, 1991
- 85 GB (18) vs. Chicago Cardinals (67), Oct. 21, 1934
- GB (35) at Philadelphia (50), Oct. 13, 1946 87 GB (37) vs. Tampa Bay (50), Sept. 13, 1998
- 92 GB (79) vs. Carolina (13), Dec. 12, 1999

AVERAGE GAIN, RUSHING

Highest Average Gain, Rushing, Season

- 5.05 2003 (507 att., 2,558 yds.)
- 4.96 1961 (474 att., 2,350 yds.)
- 4.75 1962 (518 att., 2,460 yds.)
- 4.70 1985 (470 att., 2,208 yds.)
- 4.64 1960 (463 att., 2,150 yds.)

Lowest Average Gain, Rushing, Season

- 2.59 1934 (456 att., 1,183 yds.)
- 3.07 1932 (434 att., 1,333 yds.)
- 3.11 1933 (487 att., 1,513 yds.)
- 3.12 1977 (469 att., 1,464 yds.)
- 3.15 1939 (500 att., 1,574 yds.)

TOUCHDOWNS, RUSHING

Most Touchdowns, Rushing, Season

- *36 1962 (14 games) 23 1964 (14 games) 29 1960 (12 games) 22 1963 (14 games)
- 27 1961 (14 games)

Fewest Touchdowns, Rushing, Season

5 1922, 1923, 1924, 1977, 1990

- Most Touchdowns, Rushing, Game
 - 6 at Cleveland Browns, Oct. 15, 1961 at Philadelphia, Nov. 11, 1962
 - 5 vs. Pittsburgh Pirates, Oct. 15, 1933
 - vs. Chicago Bears, Sept. 30, 1962
 - at Chicago Bears, Nov. 4, 1962
 - at New York Giants, Oct. 22, 1967
 - vs. New England, Oct. 9, 1988
 - vs. Seattle, Dec. 27, 2009

Most Touchdowns, Rushing, Both Teams, Game

- 8 GB (3) at Chicago Bears (5), Nov. 6, 1955
- GB (4) vs. Chicago Bears (3), Sept. 30, 1945
 - GB (4) vs. Seattle (3), Oct. 15, 1978
- 6 Several times, last: GB (6) at Phi. (0), Nov. 11, 1962

PASSING

ATTEMPTS

Most Passes Attempted, Season

- 605 1999 (344 comp.) 630 2006 (350 comp.) 626 2005 (383 comp.) 600 1989 (354 comp.)
- 609 1994 (375 comp.) 2000 (348 comp.)
- Fewest Passes Attempted, Season 134 1932 (48 comp.) 209 1933 (89 comp.)

 - 178 1946 (54 comp.) 210 1938 (91 comp.) 197 1934 (74 comp.)
- Most Passes Attempted, Game
 - 61 vs. San Francisco, Oct. 14, 1996 (28 comp.)
 - 60 at Detroit, Nov. 12, 1989 (35 comp.)
 - 59 at New Orleans, Sept. 14, 1986 (28 comp.)
 - 58 at Chicago Bears, Dec. 4, 2005 (31 comp.)
 - 57 vs. San Francisco, Oct. 26, 1986 (32 comp.)
- Fewest Passes Attempted, Game
 - *0 vs. Portsmouth, Oct. 8, 1933
 - 4 vs. Brooklyn Dodgers, Oct. 23, 1932 5 at Chicago Bears, Oct. 16, 1932
 - - vs. Detroit, Nov. 1, 1971
 - 6 vs. New York Giants, Oct. 2, 1932

Most Passes Attempted, Both Teams, Game

- 103 GB (44) vs. Detroit (59), Jan. 1, 2012
- 100 GB (47) at New England (53), Oct. 2, 1994
- GB (61) vs. San Francisco (39), Oct. 14, 1996
- 98 GB (45) at Carolina (53), Sept. 27, 1998
- 97 GB (35) at Miami (62), Oct. 22, 2006

Fewest Passes Attempted, Both Teams, Game

- 11 GB (0) vs. Portsmouth (11), Oct. 8, 1933
- GB (9) vs. Chicago Bears (4), Sept. 25, 1932
- GB (8) vs. Chicago Cardinals (5), Nov. 18, 1934
- 14 GB (8) vs. Chicago Bears (6), Sept. 18, 1938
- 15 GB (10) at Chicago Cardinals (5), Dec. 6, 1936

COMPLETIONS

Most Passes Completed, Season

383	2005 (626 att.)	376	2011 (552 att.)
	2007 (578 att.)	375	1994 (609 att.)
382	2004 (598 att.)	374	2012 (558 att.)

Fewest Passes Completed, Season

- 48 1932 (134 att.) 81 1945 (218 att.) 54 1946 (178 att.) 89 1933 (209 att.) 74 1934 (197 att.)
- Most Passes Completed, Game

 - 36 at Chicago Bears, Dec. 5, 1993 (54 att.) 35 at Tampa Bay, Oct. 12, 1980 (51 att.)
 - at Detroit, Nov. 12, 1989 (60 att.)
 - vs. Minnesota, Nov. 11, 2007 (48 att.)
 - 34 at Indianapolis, Sept. 26, 2004 (50 att.) at Chicago Bears, Sept. 27, 2010 (45 att.)

Fewest Passes Completed, Game

- *0 vs. Portsmouth, Oct. 8, 1933
 - vs. Chicago Bears, Sept. 25, 1949

Most Passes Completed, Both Teams, Game

- 67 GB (31) vs. Detroit (36), Jan. 1, 2012
- GB (31) vs. New Orleans (35), Sept. 30, 2012
- 62 GB (34) at Indianapolis (28), Sept. 26, 2004
- 59 GB (27) vs. New Orleans (32), Sept. 8, 2011 GB (24) vs. Pittsburgh (33), Dec. 24, 1995
- GB (31) vs. New Orleans (26), Sept. 17, 2006

Fewest Passes Completed, Both Teams, Game

- 2 GB (1) vs. Chicago Bears (1), Sept. 25, 1932 GB (2) vs. Chicago Cardinals (0), Nov. 18, 1934
- 4 GB (3) at Chicago Cardinals (1), Nov. 29, 1934
- GB (3) vs. Chicago Bears (1), Sept. 18, 1938
- GB (0) vs. Portsmouth (5), Oct. 8, 1933
- GB (3) at Chicago Cardinals (2), Dec. 6, 1936 GB (4) vs. Chicago Cardinals (1), Sept. 12, 1937

YARDS GAINED, PASSING

Seasons Leading League, Passing Yards

5 1934-37, 1942 Most Consec. Seasons Leading League, Passing Yards

4 1934-37 Most Gross Yards Gained, Passing, Season 5,161 2011 4,539 1995

4.688 1983 4.492 2009 4,550 2004

Most Net Yards Gained, Passing, Season

4,924 2011 4,334 2007 4.449 2004 4,322 1995 4,365 1983

Fewest Net Yards Gained, Passing, Season

- 798 1932 1,186 1933 841 1946 1.283 1973 1,165 1934
- Most Net Yards Gained, Passing, Game
 - 469 vs. Detroit, Jan. 1, 2012 (44-31-1, 6 TD)
 - 423 vs. Chicago Cardinals, Nov. 1, 1942 (27-13-1, 6 TD) 422 vs. St. Louis Cardinals, Dec. 21, 1969 (34-23-1, 5 TD)
 - 415 at Tampa Bay, Oct. 12, 1980 (51-35-2, 1 TD)
 - 403 vs. Washington, Oct. 17, 1983 (32-23-1, 3 TD)

Fewest Net Yards Gained, Passing, Game

- -35 at Cincinnati, Sept. 26, 1976
- -18 at Chicago Cardinals, Dec. 5, 1948
- -12 vs. Chicago Bears, Nov. 4, 1973 -10 vs. Dallas Cowboys, Oct. 24, 1965
- -7 vs. Chicago Bears, Sept. 25, 1949
 - * holds or shares NFL record

VETERANS

Most Net Yards Gained, Passing, Both Teams, Game	Fewest Yards Lost, By Sack/Attempting to Pass, Season
*971 GB (469) vs. Detroit (502), Jan. 1, 2012	101 2004
848 GB (376) at Pittsburgh (472), Dec. 20, 2009	104 1947
778 GB (385) at Indianapolis (393), Sept. 26, 2004 771 GB (403) vs. Washington (368), Oct. 17, 1983	118 1960 124 1972
771 GB (403) vs. Washington (366), Oct. 17, 1963 748 GB (319) vs. New Orleans (429), Sept. 30, 2012	124 1972
Fewest Net Yards, Passing, Both Teams, Game	120 1374
*-11 GB (-10) vs. Dallas Cowboys (-1), Oct. 24, 1965	COMPLETION PERCENTAGE
10 GB (16) at Chicago Cardinals (-6), Nov. 29, 1934	Seasons Leading League, Completion Percentage
20 GB (13) vs. Chicago Bears (7), Sept. 25, 1932	8 1936, 1941, 1961-62, 1964, 1966, 1968, 1998
GB (20) vs. Chicago Cardinals (0), Nov. 18, 1934	Most Consecutive Seasons Leading League, Comp. Pct.
29 GB (-35) at Cincinnati (64), Sept. 26, 1976	2 1961-62 Highest Completion Percentage, Season
300-YARD NET PASSING EFFORTS	68.12 2011 (376 completions in 552 attempts)
Most Games, 300 Net Yards Passing, Season	67.03 2012 (374 completions in 558 attempts)
7 2007	66.26 2007 (383 completions in 578 attempts)
6 1983, 1989, 2004, 2011	65.54 2003 (310 completions in 473 attempts)
5 2009, 2012	65.06 2010 (352 completions in 541 attempts)
4 1984, 1994, 1995, 2001	Lowest Completion Percentage, Season 30.34 1946 (54 completions in 178 attempts)
3 1942, 1999, 2002, 2005, 2006, 2010	30.43 1949 (91 completions in 299 attempts)
Most Consecutive Games, 300 Net Yards Passing	35.82 1932 (48 completions in 134 attempts)
4 2011 3 1984, 2004, 2007 (twice)	37.16 1945 (81 completions in 218 attempts)
Most Consecutive Games, Fewer Than 300 Yards	37.56 1934 (74 completions in 197 attempts)
Net Passing	TOUCHDOWNS, PASSING
149 1970-80 86 1933-40	Most Touchdowns, Passing, Season
95 1943-51	*51 2011 39 1995 36 2004
	40 2012 1996 35 1997
en 65 - 12 - 75 - 70 - 75 - 75	Fewest Touchdowns, Passing, Season
	1 1921 5 1923 3 1922 1949
	4 1927 1974
	1946
	Most Touchdowns, Passing, Game
1人以"从"对注:"理解"等	6 vs. Chicago Cardinals, Nov. 1, 1942
Don Majkowski (7) and his 1989 line turned in six games of at	vs. Detroit, Oct. 7, 1945
least 300 net passing yards.	vs. Detroit, Jan. 1, 2012 at Houston Texans, Oct. 14, 2012
37	5 vs. St. Louis Cardinals, Dec. 21, 1969
TIMES SACKED	at New Orleans, Dec. 13, 1981
Became an official NFL team statistic in 1963	at Houston Oilers, Sept. 4, 1983
Most Times Sacked, Season	vs. Chicago Bears, Nov. 12, 1995
62 1990 (16 games) 51 1988 (16 games) 52 1981 (16 games) 2009 (16 games)	vs. Minnesota, Sept. 21, 1997 at Carolina, Sept. 27, 1998
2012 (16 games)	Most Touchdowns, Passing, Both Teams, Game
Fewest Times Sacked, Season	11 GB (6) vs. Detroit (5), Jan. 1, 2012
14 2004 (16 games) 18 1971 (14 games)	9 GB (4) at Indianapolis (5), Sept. 26, 2004
17 1972 (14 games) 19 2003 (16 games)	8 GB (4) at Detroit (4), Nov. 22, 1951
1974 (14 games) 2007 (16 games) Most Times Sacked, Game	GB (3) at Detroit (5), Nov. 27, 1952
11 vs. Detroit, Nov. 7, 1965	GB (5) vs. Minnesota (3), Sept. 21, 1997 GB (4) vs. Minnesota (4), Nov. 14, 2004
10 at San Diego, Sept. 24, 1978	GB (4) at San Diego (4), Nov. 6, 2011
9 at Chicago Bears, Dec. 13, 1970	
at New York Jets, Dec. 20, 1981	PASSES HAD INTERCEPTED
vs. Detroit, Dec. 12, 1982 Most Times Sacked, Both Teams, Game	Most Passes Had Intercepted, Season 37 1950 30 1984, 2005
*18 GB (10) at San Diego (8), Sept. 24, 1978	37 1950 30 1984, 2005 34 1953 29 1948, 1949, 1951,
14 GB (5) vs. Dallas Cowboys (9), Oct. 24, 1965	32 1983 1980
13 GB (11) vs. Detroit (2), Nov. 7, 1965	Fewest Passes Had Intercepted, Season
GB (8) at L.A. Raiders (5), Nov. 11, 1990	*5 1966 9 1972
12 GB (4) vs. L.A. Rams (8), Sept. 25, 1966 GB (5) at Detroit (7), Dec. 15, 1979	6 1964 13 1941, 1960, 1962,
GB (6) at Tampa Bay (6), Oct. 27, 1991	8 2009 1996, 2008, 2010
GB (5) vs. Chicago Bears, Sept. 13, 2012	2011 * — holds or shares NFL record
NOTABLE OPPONENT ABBREVIATIONS USED	IN RECORDS & HISTORY SECTION
BalC Baltimore Colts, 1950, 1953-1983	Dul Duluth Kelleys, 1923-25; Eskimos, 1926-27
BalR Baltimore Ravens, 1996-present	FraFrankford Yellow Jackets, 1924-31
Bkn Brooklyn Dodgers, 1930-43; Tigers, 1944	HouO Houston Oilers, 1960-96
BosB Boston Braves, 1932	LARdLos Angeles Raiders, 1982-94
BosRBoston Redskins, 1933-36	LARmLos Angeles Rams, 1946-94

NOTABLE OPPONENT ABBREVIATIONS USED	IN RECORDS & HISTORY SECTION
BalC Baltimore Colts, 1950, 1953-1983	Dul Duluth Kelleys, 1923-25; Eskimos, 1926-27
BalR Baltimore Ravens, 1996-present	Fra Frankford Yellow Jackets, 1924-31
BknBrooklyn Dodgers, 1930-43; Tigers, 1944	HouO Houston Oilers, 1960-96
BosB Boston Braves, 1932	LARdLos Angeles Raiders, 1982-94
BosRBoston Redskins, 1933-36	LARm Los Angeles Rams, 1946-94
BosY Boston Yanks, 1944-48	Mil Milwaukee Badgers, 1922-26
ChiBChicago Bears, 1922-present	NYB New York Bulldogs, 1949
ChiCChicago Cardinals, 1920-59	NYY New York Yankees, 1927-28; Yanks, 1950-51
Card-Pitt Chicago Cardinals-Pitt. Steelers Combine, 1944	PhoCPhoenix Cardinals, 1988-93
CinRCincinnati Reds, 1933	PitP Pittsburgh Pirates, 1933-39
CleBCleveland Browns, 1950-95, 1999-present	PortPortsmouth Spartans, 1930-33
CleRCleveland Rams, 1937-42, 1944-45	ProvProvidence Steam Roller, 1925-31
DalC Dallas Cowboys, 1960-present	StLCSt. Louis Cardinals, 1960-87
DalT	StLRSt. Louis Rams, 1995-present

Most Passes Had Intercepted, Game

- 8 vs. New York Giants, Nov. 21, 1948
- vs. Chicago Bears, Sept. 22, 1940
- vs. Detroit, Oct. 20, 1940
- at Cleveland Rams, Nov. 11, 1945 vs. Detroit, Sept. 17, 1950
 - at New Orleans, Sept. 14, 1986

Most Passes Had Intercepted, Both Teams, Game

- 11 GB (4) at Cleveland Rams (7), Oct. 30, 1938
 - GB (7) vs. Detroit (4), Oct. 20, 1940
- 10 GB (1) at Detroit (9), Oct. 24, 1943
 - GB (3) at Cleveland Rams (7), Nov. 12, 1944
 - GB (7) at Cleveland Rams (3), Nov. 11, 1945

PUNTING

ost Punts, Season							
106	1978 (16 games)	87	1949 (12 games)				
95	1975 (14 games))	1970 (14 games)				
93	1987 (16 games))	1980 (16 games)				

Fewe

st F	unts, Season		
42	1982 (9 games)	49	1960 (12 games)
46	1945 (10 names)	50	1962 (14 names)

48 1944 (10 games)





Craig Hentrich

Most Punts, Game

- 14 at Chicago Bears, Oct. 22, 1933 at Chicago Cardinals, Nov. 5, 1933 at Detroit, Nov. 17, 1935
- 13 at Boston Redskins, Nov. 4, 1934
- 12 at Chicago Bears, Dec. 10, 1933

Fewest Punts, Game

- *0 at Baltimore Colts, Nov. 6, 1960
 - vs. Chicago Bears, Sept. 24, 1967 vs. Buffalo, Dec. 5, 1982
 - at Chicago Bears, Dec. 17, 1989
- 1 Several times, last:
 - vs. Oakland, Dec. 11, 2011

- holds or shares NFL record

Most Punts, Both Teams, Game

*31	GB (14) at Chicago Bears (17), Oct. 22, 1933
26	GB (14) at Chicago Cardinals (12), Nov. 5, 1933
	GB (11) at Portsmouth (15), Nov. 12, 1933
	GB (12) at Chicago Bears (14), Dec. 10, 1933
	GB (14) at Detroit (12), Nov. 17, 1935

Fewest Punts, Both Teams, Game

- 1 GB (0) vs. Buffalo (1), Dec. 5, 1982
 - GB (0) at Chicago Bears (1), Dec. 17, 1989
 - 2 GB (1) vs. Washington (1), Oct. 17, 1983
 - GB (1) at Indianapolis (1), Nov. 16, 1997

AVERAGE YARDAGE

Highest Gross Average, Punting, Season

- 45.56 2011 (55 punts, 2,506 yards)
- 45.04 1997 (75 punts, 3,378 yards)
- 44.69 1963 (51 punts, 2,279 yards)
- 44.51 2006 (84 punts, 3,739 yards)
- 43.86 2010 (71 punts, 3,114 yards)

Lowest Gross Average, Punting, Season 35.46 1978 (106 punts, 3,759 yards)

- 35.83 1975 (95 punts, 3,404 yards)
- 35.96 1943 (52 punts, 1,870 yards)
- 36.50 1967 (66 punts, 2,409 yards)
- 36.60 1976 (84 punts, 3,074 yards)

PUNT RETURNS

Seasons Leading League (Average Return)

6 1950, 1953-54, 1961, 1972, 1996

Most Punt Returns, Season

61	1995	53	2006
58	1996	49	1994
56	1997		

Fewest Punt Returns, Season

οι r	uni Neturns, Season		
20	1961	26	1960
22	1965		1963
25	1970		1982
	1070		

Most Punt Returns, Game

- 9 vs. Minnesota, Dec. 21, 2006
- 8 at Boston Yanks, Nov. 18, 1945 vs. Dallas Texans, Nov. 23, 1952
- vs. Minnesota, Nov. 21, 1982 7 Several times, last:
- vs. Carolina, Sept. 29, 2002

Most Punt Returns, Both Teams, Game

- 14 GB (7) at New England (7), Oct. 2, 1994 13 GB (5) at Philadelphia (8), Nov. 29, 1942
 - GB (6) at Chicago Bears (7), Nov. 14, 1948
 - GB (6) vs. Chicago Bears (7), Dec. 4, 1983

FAIR CATCHES

Most Fair Catches, Season

27	2004	22	2012
26	2000	21	1998
23	1972	20	1970

Fewest Fair Catches, Season

•	CWCSLI	an oa	terres, oc	ason		
	3	2006	6	1982	7	1975
	5	1971		1987		1986
		2007		1992		1991
						4005

Most Fair Catches, Game

- 6 at Chicago Bears, Dec. 16, 1973
- 5 vs. New Orleans, Nov. 17, 1968 vs. Chicago Bears, Nov. 15, 1970 at Detroit, Dec. 12, 2010

BEST GIVEAWAY-TAKEAWAY RATIOS							WO	RST GI	VEAV	VAY	-TAK	EAWA'	Y RA	TIO	
Giveaways			Takeaways					Giveaways			Takeaways				
+/-	Year	Total	Int	Fum	Total	Int	Fum	+/-	Year	Total	Int	Fum	Total	Int	<u>Fum</u>
+26	1943	25	19	6	51	42	9	-24	2005	45	30	15	21	10	11
+24	1941	24	13	11	48	25	23	-19	1976	45	22	23	26	11	15
	1965	26	14	12	50	27	23		1983	50	32	18	31	19	12
	2009	16	8	8	40	30	10	-15	1950	57	37	20	42	27	15
	2011	14	8	6	38	31	7	T 155	1952	56	25	31	41	22	19

YARDS GAINED

Most Yards, Punt Returns, Season

*875 1996 (16 games) 563 1939 (11 games) 729 1950 (12 games) 1947 (12 games) 1948 (12 games)

Fewest Yards, Punt Returns, Season

65 1965 (14 games) 141 1979 (16 games) 98 1970 (14 games) 157 1967 (14 games)

137 1973 (14 games)

Most Yards, Punt Returns, Game 167 at Detroit, Dec. 15, 1996

147 at Chicago Bears, Nov. 8, 1959

144 vs. Dallas Texans, Nov. 23, 1952 141 vs. Los Angeles Rams, Oct. 9, 1994

129 vs. Tampa Bay, Oct. 2, 1983

Most Yards, Punt Returns, Both Teams, Game

182 GB (167) at Detroit (15), Dec. 15, 1996

GB (92) vs. N.Y. Giants (89), Nov. 13, 1949

177 GB (122) vs. Washington (55), Sept. 24, 1950 175 GB (0) at Detroit (175), Nov. 22, 1951

170 GB (22) at Chicago Cardinals (148), Nov. 27, 1949

AVERAGE YARDS RETURNING PUNTS

Highest Average, Punt Returns, Season

17.75 1961 (20 returns, 355 yards) 16.57 1950 (44 returns, 729 yards) 15.09 1996 (58 returns, 875 yards)

14.56 1972 (25 returns, 364 yards) 13.03 1964 (34 returns, 443 yards)

Lowest Average, Punt Returns, Season

2.95 1965 (22 returns, 65 yards) 3.92 1970 (25 returns, 98 yards)

4.03 1967 (39 returns, 157 yards)

4.15 2002 (46 returns, 191 yards)

4.57 1973 (30 returns, 137 yards)

TOUCHDOWNS RETURNING PUNTS

Most Touchdowns, Punt Returns, Season

3 1996 (16 games)

2 1950 (12 games) 1961 (14 games)

1972 (14 games)

1974 (14 games) 2007 (16 games)

2008 (16 games) Most Touchdowns, Punt Returns, Game

1 Several times, last: vs. San Francisco, Sept. 9, 2012

Most Touchdowns, Punt Returns, Both Teams, Game

*2 GB (0) at Detroit (2), Nov. 22, 1951 GB (1) vs. Cincinnati (1), Sept. 20, 1992

KICKOFF RETURNS

Most Kickoff Returns, Season

79 1983 76 1986 73 1980 2004 70 75 2005 2006

Fewest Kickoff Returns, Season

28 1941 33 1945 1943 34 1946 30 1944 1982 1962

Most Kickoff Returns, Game

9 at Detroit, Nov. 22, 1951 at Detroit, Nov. 27, 1952 vs. Detroit, Sept. 20, 1970 at Los Angeles Rams, Sept. 21, 1980 at Chicago Bears, Dec. 7, 1980 at New York Giants, Dec. 20, 1986 vs. Tennessee, Oct. 11, 2004 at Baltimore Ravens, Dec. 19, 2005 at New Orleans, Nov. 24, 2008

Most Kickoff Returns, Both Teams, Game

17 GB (8) vs. Washington (9), Oct. 17, 1983 GB (8) at Detroit (9), Nov. 27, 1986

GB (8) at Houston Oilers (7), Sept. 4, 1983

14 Several times, last:

GB (8) at Dallas Cowboys (6), Nov. 29, 2007

YARDS GAINED, KICKOFF RETURNS

Most Yards, Kickoff Returns, Season

1,570 2000 (64 ret, 24.5 avg) 1,522 2004 (70 ret, 21.7 avg) 1,547 1998 (60 ret, 25.8 avg) 1,511 2003 (64 ret, 23.6 avg) 1,546 1971 (58 ret, 26.7 avg)

Fewest Yards, Kickoff Returns, Season

381 1940 (11 games) 661 1943 (10 games) 567 1941 (11 games) 664 1982 (9 games) 610 1944 (10 games)

Most Yards, Kickoff Returns, Game

258 at Dallas Cowboys, Oct. 3, 1993

256 vs. Minnesota, Oct. 5, 1998

245 vs. New York Giants, Sept. 19, 1971 244 vs. Chicago Bears, Oct. 7, 1956

234 at Chicago Bears, Dec. 7, 1980

Most Yards, Kickoff Returns, Both Teams, Game

427 GB (245) vs. N.Y. Giants (182), Sept. 19, 1971

410 GB (106) at Chicago Bears (304), Nov. 9, 1952 407 GB (163) vs. Detroit (244), Sept. 6, 1998

401 GB (208) vs. Washington (193), Oct. 17, 1983

379 GB (180) at Chicago Bears (199), Nov. 6, 1955

AVERAGE YARDAGE, KICKOFF RET.

Highest Average, Kickoff Returns, Season

26.98 1967 (46 returns, 1,241 yards) 26.66 1971 (58 returns, 1,546 yards)

26.27 1961 (41 returns, 1,077 yards)

25.78 1998 (60 returns, 1,547 yards)

1964 (45 returns, 1,160 yards)

Lowest Average, Kickoff Returns, Season 16.95 1983 (79 returns, 1,339 yards)

17.49 1987 (59 returns, 1,032 yards)

17.96 1989 (69 returns, 1,239 yards)

18.38 1981 (58 returns, 1,066 yards)

18.45 1988 (64 returns, 1,181 yards)

TOUCHDOWNS, KICKOFF RETURNS

Most Touchdowns, Kickoff Returns, Season

*4 1967 (14 games)

2 1969 (14 games)

1970 (14 games)

1971 (14 games)

1998 (16 games)

Most Touchdowns, Kickoff Returns, Game

*2 vs. Cleveland Browns, Nov. 12, 1967

1 Several times, last:

vs. New Orleans, Sept. 8, 2011

Most TD, Kickoff Returns, Both Teams, Game

2 GB (0) vs. Chicago Bears (2), Sept. 22, 1940 GB (0) at Chicago Bears (2), Nov. 9, 1952

GB (2) vs. Cleveland Browns (0), Nov. 12, 1967

GB (0) at Los Angeles Rams (2), Nov. 24, 1985

GB (1) vs. Detroit (1), Sept. 6, 1998 (consec.)

* — holds or shares NFL record



Packers, 1943

FUMBLES

Most Fumbles, Season

	1988 (16 games) 1992 (16 games)	1952 (12 games) 1985 (16 games)
41	1991 (16 games)	

Fewest Fumbles, Season

11	1944 (10	games)	16	1939 (11 games)
13	1942 (11	games)		2012 (16 games)
15	1943 (10	games)	17	1984 (16 games)
	2011 (16	games)		

Most Fumbles, Game

- 8 at Philadelphia, Dec. 1, 1974 at Tampa Bay, Dec. 7, 1998 7 Seven times, last:

vs. Cincinnati, Sept. 20, 1992

Most Fumbles, Both Teams, Game

- 13 GB (7) vs. Detroit (6), Oct. 6, 1985
- 12 GB (6) at Detroit (6), Nov. 24, 1955
- GB (4) vs. Detroit (8), Dec. 6, 1992 11 Five times, last: GB (6) vs. Seattle (5), Nov. 1, 1999

FUMBLES LOST

Most Fumbles Lost, Season

31	1952 (12 games)	24	1978 (16 games)
26	1988 (16 games)	23	1976 (14 games)



Fritz Shurmur

Fewest Fumbles Lost, Season

	ullibles Lost, season		
6	1943 (10 games)	7	1939 (11 games)
	1995 (16 games)		1944 (10 games)
	2011 (16 games)		1945 (10 games)
			1984 (16 games)

Most Fumbles Lost, Game

- 6 at Detroit, Nov. 27, 1952 5 at Chicago Bears, Nov. 6, 1955
 - at Detroit, Nov. 24, 1955 vs. Los Angeles Rams, Sept. 25, 1966 at Philadelphia, Dec. 1, 1974

Most Fumbles Lost, Both Teams, Game

- 10 GB (5) at Detroit (5), Nov. 24, 1955
- 9 GB (4) at Chicago Bears (5), Oct. 27, 1935 GB (4) at Chicago Bears (5), Nov. 9, 1947
- GB (3) at Chicago Cardinals (5), Nov. 10, 1946
- GB (3) vs. Baltimore Colts (5), Sept. 29, 1963

FUMBLES RECOVERED

t Op	ponent Fumbles	Recovered, Season
28	1946 (11 games)	24 1981 (16 games)
27	1975 (14 games)	1987 (15 games)
25	1964 (14 games)	
	1985 (16 games)	

Fewest Opponent Fumbles Recovered, Season

	1995 (16 games)	7	1940 (11 games)
	2012 (16 games)		1969 (14 games)
6	2008 (16 games)		2000 (16 games)
			2004 (16 games)
			2011 (16 games)

Most Opponent Fumbles Recovered, Game

- 6 at Pittsburgh Steelers, Nov. 23, 1941
 - at San Diego, Sept. 24, 1978
 - 5 Eight times, last: vs. Seattle, Oct. 15, 1978

TOUCHDOWNS, FUMBLE RECOVERIES

Most TD, Opponent Fumbles Recovered, Season

- 2004, 2007
- 2 1964, 1983, 1997, 1998, 1999

Most TD, Opponent Fumbles Recovered, Game

- *2 at Dallas Cowboys, Nov. 29, 1964 vs. St. Louis Rams, Nov. 29, 2004
- Most TD, Opponent Fumbles Recovered, Game, Both Teams

*3 GB (2) at Dallas Cowboys (1), Nov. 29, 1964

TURNOVERS

Most Turnovers, Season

57 1950	50 1983, 1988
56 1952	48 1948, 1953
west Turnovers, Season	
14 2011	21 1995, 2008
16 2009, 2012	22 1994, 2010

19 1972 Most Turnovers, Game

Fe

- 9 vs. Chicago Bears, Sept. 22, 1940 vs. Los Angeles Rams, Nov. 12, 1950 vs. Detroit, Oct. 26, 1952
- 8 at Cleveland Rams, Nov. 11, 1945 vs. New York Giants, Nov. 21, 1948 at Detroit, Nov. 27, 1952 vs. Chicago Bears, Sept. 24, 1967

Most Turnovers, Both Teams, Game

- 14 GB (4) at Detroit (10), Oct. 24, 1943
 - GB (4) at Chicago Cardinals (10), Nov. 10, 1946 GB (9) vs. L.A. Rams (5), Nov. 12, 1950
- 13 Several times, last:
 - GB (2) at San Diego (11), Sept. 24, 1978

PENALTIES

Seasons Leading League, Fewest Penalties

6 1955-56, 1966-67, 1974, 2011

Most Consec. Seasons Leading League, Fewest Penalties 2 1955-56, 1966-67

Fewest Penalties, Season

38	1942	42	1956, 1982	
41	1955	43	1957	
Most Per	nalties, Seas	on		
135	1987	118	2009	
128	1986	116	2004	
119	2005			

Fewest Penalties, Game

*0 vs. New York Giants, Oct. 1, 1933 at Chicago Cardinals, Nov. 29, 1934 at Detroit, Nov. 17, 1935 vs. Chicago Bears, Sept. 18, 1938 at Cleveland Rams, Nov. 26, 1939 at Chicago Bears, Nov. 15, 1942

at San Francisco, Dec. 14, 1963 vs. Baltimore Colts. Sept. 20, 1964

vs. Minnesota, Nov. 27, 1977

vs. Tampa Bay, Nov. 25, 1990

vs. Chicago Bears, Dec. 25, 2011

TEAM

Most Penaltics, Game		
17 vs. Boston Yanks, Oct. 21, 1945		DEFENSIVE RECORDS
15 vs. Los Ángeles Rams, Oct. 5, 1947 14 vs. San Francisco, Det. 26, 1986 at New York Glants, Dec. 20, 1986 vs. Tampa Bay, Nov. 1, 1987 at Detroit, Nov. 17, 1987 de 10, 10 at Detroit (1), Nov. 17, 1985 GB (1) at Obticago Cardinals (0), Nov. 23, 1935 GB (1) at Chicago Cardinals (0), Nov. 24, 1985 GB (1) vs. Baltimore Cotts (0), Sept. 10, 1986 GB (1) vs. Baltimore Cotts (0), Sept. 10, 1986 GB (1) vs. Baltimore Cotts (0), Sept. 10, 1986 GB (1) vs. Seatin (1), Dec. 14, 1987 GB (1) vs. Seatin (1), Dec. 14, 1987 GB (1) vs. Seatin (1), Dec. 14, 1987 GB (1) vs. Seatin (1), Dec. 14, 1987 GB (1) vs. Seatin (1), Dec. 14, 1987 GB (1) vs. Seatin (1), Dec. 14, 1987 GB (1) vs. Seatin (12), Dec. 14, 1987 GB (1) vs. Seatin (12), Dec. 14, 1987 GB (1) vs. Seatin (12), Dec. 14, 1986 GB (3) at Mainersot (12), Nov. 17, 2002 YARDS PENALIZED Fewest Yards Penalized, Season 10, 1003 Tevewest Yards Penalized, Season 10, 1003 Tevewest Yards Penalized, Season 10, 1003 Tevewest Yards Penalized, Game 10 vs. New York Glants, Dec. 11, 1993 at Chicago Bears, Sept. 28, 1993 at Chicago Bears, Sept. 28, 1993 at Chicago Bears, Sept. 29, 1994 vs. Minnesota, Nov. 27, 1997 vs. Tampa Bay, Nov. 25, 1990 vs. Chicago Bears, Dec. 28, 2011 Most Yards Penalized, Game 144 vs. Bostion Yanks, (12), Dec. 72, 1997 vs. Tampa Bay, Nov. 25, 1993 at Chicago Bears, Dec. 28, 2011 Most Yards Penalized, Game 144 vs. Bostion Yanks, (12), Dec. 72, 1997 vs. Tampa Bay, Nov. 26, 1993 at Chicago Bears, Dec. 28, 1993 at Chicago Bears, Dec. 28, 2011 Most Yards Penalized, Gome 144 vs. Bostion Yanks, (12), Dec. 72, 1995 GB (1) at Bostion Reaksins (0), Nov. 11, 1994 GB (5) at Dash Angeles Rams, Sept. 18, 1993 at Chicago Bears, Sept. 29, 1964 vs. Minnesota, Nov. 27, 1997 vs. Tampa Bay, Nov. 28, 1998 at Los Angeles Rams, Sept. 29, 1984 at Los Angeles Rams, Sept. 29, 1985 GB (1) at Bostion Reaksins (0), Nov. 11, 1994 GB (5) at Dash Angeles Rams, Sept. 29, 1997 Angeles Company Carlon Sept. 20, 2009 Angeles Company Carlon Sept. 20, 2009 Angeles Company Carlon Sept. 20, 2009 Angeles Com	17 vs. Boston Yanks, Oct. 21, 1945	22271112
14 vs. San Francisco, Oct. 26, 1986 at Detroit, Nov. 27, 1986 at New York Glants, Dec. 20, 1986 vs. Tampa Bay, Nov. 1, 1987 at Detroit, Sept. 11, 2005 Fewest Penalitaties, Both Teams, Game 1 GB (0) at Detroit (1), Nov. 17, 1935 GB (1) at Chicago Cardinals (0), Nov. 28, 1935 GB (1) at Chicago Cardinals (0), Nov. 28, 1935 GB (1) vs. Bathimore Cotts (0), Sept. 10, 1966 GB (1) vs. Bathore, Game 33 GB (11) vs. Brooklyn Tigers (22), Sept. 17, 1944 28 GB (11) vs. Sattler, Ott. 21, 1945 28 GB (11) vs. Brooklyn Tigers (22), Sept. 17, 1944 29 GB (11) vs. Sattler, Ott. 21, 1945 26 GB (17) vs. Deston Vanks (10), Doct. 21, 1945 26 GB (17) vs. Deston Vanks (10), Doct. 21, 1945 GB (13) at Minnesota (12), Nov. 17, 2002 YARDS PENALIZED Fewest Yards Penalized, Season 1,103 1987 1,005 2007 1,057 2009 394 2008 1,019 1947 Pewest Yards Penalized, Game 10 vs. New York Glants, Oct. 21, 1933 at Chicago Bears, Sept. 10, 1933 at Chicago Bears, Sept. 10, 1933 at Chicago Bears, Sept. 10, 1934 at Detroit, Nov. 17, 1935 vs. Chicago Bears, Sept. 10, 1936 vs. Rumman Mov. 26, 1939 at Chicago Bears, Sept. 20, 1945 17 vs. Batimore Cotts, Nov. 29, 1934 at Detroit, Nov. 17, 1935 de (1) at Gallamin (1) pot. 124, 1975 de (1) at Gallamin (1) pot. 124, 1975 de (1) at Batimore Cotts, Nov. 29, 1934 de (1) at Batimore Cotts, Nov. 29, 1934 de (1) at Batimore Cotts, Nov. 29, 1934 de (1) at Batimore Cotts, Nov. 29, 1935 de (1) at Batimore Cotts, Nov. 29, 1936 de (1) at Lange Bears, Sept. 27, 1900 de (1) at Batimore Cotts, Nov. 29, 1936 de (1) at Batimore Cotts, Nov. 29, 1936 de (1) at Batimore Cotts, Nov. 29, 1936 de (1) at Batimore Cotts, Nov. 29, 1936 de (1) at Batimore Cotts, Nov. 29, 1936 de (1) at Batimore Cotts, Nov. 29, 1936 de (1) at Batimore Cotts, Nov. 29, 1936 de (1) at Robriton Readskins (0), Nov. 11, 1934 de (1) at Batimore Cotts, Nov. 29, 1935 de (1) at Batimore Cotts, Nov. 29, 1935 de (1) at Batimore Cotts, Nov. 29, 1935 de (1) at Batimore Cotts, Nov. 29, 1936 de (1) at Batimore Cotts, Nov. 29, 1936 de (1) at Batimore Cotts, Nov. 29, 1936 de		
at Detroit, Nov. 27, 1986 at New York Giants, Dec. 20, 1996 vs. Tampa Bay, Nov. 1, 1987 at Detroit, Sept. 11, 12095 Fewest Penalties, Both Teams, Game 1 GB (0) at Detroit (1), Nov. 17, 1985 GB (0) at San Francisco (1), Dec. 14, 1983 GB (1) vs. Baitmore Cotts (0), Sept. 10, 1986 GB (1) vs. Baitmore Cotts (0), Sept. 10, 1986 GB (1) vs. Baitmore Cotts (0), Dec. 14, 1983 GB (1) vs. Baitmore Cotts (0), Dec. 14, 1983 GB (1) vs. Baitmore Cotts (0), Dec. 14, 1983 GB (1) vs. Baitmore Cotts (0), Dec. 14, 1983 GB (1) vs. Baitmore Cotts (0), Dec. 14, 1983 GB (1) vs. Baitmore Cotts (0), Dec. 14, 1983 GB (1) vs. Baitmore Cotts (0), Dec. 14, 1983 CS (1) vs. Baitmore Cotts (0), Dec. 14, 1983 CS (1) vs. Baitmore Cotts (0), Dec. 14, 1983 CS (1) vs. Sept. 18, 1938 At Cleveland Rams, Nov. 26, 1939 at Chicago Bears, Sup. 29, 1934 at Detroit, Nov. 17, 1935 vs. Chicago Bears, Sup. 29, 1934 at Detroit, Nov. 17, 1935 vs. Chicago Bears, Sup. 29, 1934 at Detroit, Nov. 17, 1935 vs. Chicago Bears, Sup. 29, 1934 at Detroit, Nov. 17, 1935 vs. Chicago Bears, Sup. 29, 1934 at Detroit, Nov. 17, 1935 vs. Chicago Bears, Sup. 29, 1934 at Detroit, Nov. 17, 1935 vs. Chicago Bears, Sup. 29, 1934 at Detroit, Nov. 17, 1935 vs. Chicago Bears, Sup. 29, 2019 daff vs. Boston Yanks, Ott. 21, 1945 at GB (1) at New York Giants, Dov. 29, 1939 at Chicago Bears, Sup. 29, 2019 daff vs. Boston Yanks, Ott. 21, 1945 daff vs. Boston Yanks, Ott. 21, 1945 daff (1) at Cardinian (1), Nov. 21, 1935 GB (1) at San Francisco (6), Dec. 14, 1963 GB (6) vs. Baitmore Cotts (0), Sept. 10, 1966 GB (6) vs. Baitmore Cotts (0), Sept. 10, 1966 GB (1) at Rover York Giants, O, Nov. 8, 1936 GB (1) at San Francisco (6), Dec. 14, 1963 GB (6) vs. Baitmore Cotts (0), Sept. 10, 1966 GB (1) at Acade San (1), Dec. 14, 1997 vs. Change Bears, Sept. 29, 2010 daff (1) at Cardinian (1), Nov. 11, 1934 daff (1) at Cardinian (1), Nov. 21, 1935 daff (1) at Cardinian (1), Nov. 21, 1935 daff (1) at Boston Redskins (0), Nov. 8, 1936 GB (6) vs. Baitmore Cotts (0), Sept. 10, 1966 daff (1) at Cardinian (1), D		
vs. Tampa Bay, Nov. 1, 1987 at Detroit, Sept. 11, 2005 Fewest Penalties, Both Teams, Game 1 68 (0) at Detroit (1), Nov. 17, 1985 GB (1) at Chicago Cardinais (0), Nov. 28, 1935 GB (1) vs. Baltimore Cotts (0), Sept. 10, 1966 GB (1) vs. Baltimore Cotts (0), Sept. 10, 1966 GB (1) vs. Baltimore Totts (0), Sept. 10, 1966 GB (1) vs. Baltimore Totts (0), Sept. 17, 1944 28 GB (11) vs. Seattle (17), Oct. 21, 1984 28 GB (13) at Calainai (13), Oct. 24, 1976 29 GB (13) at Calainai (13), Oct. 24, 1976 29 GB (13) at Calainai (14), Sept. 20, 1981 GB (13) at Mainmestota (12), Nov. 17, 2002 YARDS PENALIZED Fewest Yards Penalized, Season 280 1930 Most of Penalized, Season 380 1930 Most of Penalized, Season 380 1930 Most of Penalized, Season 380 1930 Most of Penalized, Season 380 1930 Most of Penalized, Season 380 1930 Most of Penalized, Season 380 1930 Most of Penalized, Season 380 1930 Most of Penalized, Season 380 1930 Most of Penalized, Season 380 1930 Most of Penalized, Season 380 1930 Most of Penalized, Season 380 1930 Most of Penalized, Season 380 1930 Most of Penalized, Season 380 1930 Most of Penalized, Season 380 1930 Most of Penalized, Season 380 1930 Most of Penalized, Season 380 1930 Most of Penalized, Season 380 1930 Most of Penalized, Season 380 1930 Most of P	at Detroit, Nov. 27, 1986	
## The provided by the provide		
Fewest Penalties, Both Teams, Game 1 88 (0) at Detroit (1), Nov. 17, 1935 GB (1) at Sharfrancisco (1), Dec. 14, 1963 GB (1) vs. Baltimore Cotts (0), Sept. 10, 1966 GB (1) vs. Baltimore Cotts (0), Sept. 10, 1966 GB (1) vs. Baltimore Totts (0), Sept. 10, 1944 28 GB (11) vs. Seatile (17), Oct. 21, 1984 28 GB (11) vs. Seatile (17), Oct. 21, 1984 28 GB (13) at Oakland (13), Oct. 24, 1976 29 GB (13) at Calaina (13), Oct. 24, 1976 29 GB (13) at Calaina (14), Sept. 20, 1981 GB (13) at Malmnesota (12), Nov. 17, 2002 YARDS PENALIZED Fewest Yards Penalized, Season 280 1938 295 1939 Most of Penalized, Season 280 1939 Most of Penalized, Season 280 1939 Most of Penalized, Season 280 1939 Most of Penalized, Season 280 1939 Most of Penalized, Season 280 1939 Most of Penalized, Season 280 1939 Most of Penalized, Season 280 1939 Most of Penalized, Season 280 1939 Most of Penalized, Season 280 1939 Most of Penalized, Season 280 1939 Most of Penalized, Season 280 1939 Most of Penalized, Season 280 1939 Most of Penalized, Season 280 1939 Most of Penalized, Season 280 1930 Most of Penalized, Season 280 1930 Most of Penalized, Season 280 1930 Most of Penalized, Season 280 1930 Most of Penalized, Season 280 1930 Most of Penalized, Season 280 1930 Most of Penalized, Season 280 1930 Most of Penalized, Season 280 1930 Most of Penalized, Season 381 1930 Most of Penalized, Season 383 1930 Most of Penalized, Season 384 1938 16 games) 382 1938 16 games) 380 2004 (16 games) 383 1934 (19 games) 380 2004 (16 games) 380 2004 (16 games) 380 2004 (16 games) 380 2004 (16 games) 380 2004 (16 games) 380 2004 (16 games) 381 2010 10 282 1933 41 1936 (16 games) 381 2010 12 games) 41 1936 (16 games) 380 10 games) 43 1938 (16 games) 43 1938 (16 games) 43 1938 (16 games) 43 1938 (16 games) 43 1938 (16 games) 43 1938 (16 games) 43 1938 (16 games) 43 1938 (16 games) 43 1938 (16 games) 43 1938 (16 games) 43 1938 (16 games) 43 1938 (16 games) 43 1938 (16 games) 43 1938 (16 games) 43 1938 (16 games) 43 1938 (16 games) 43 1938 (16 games) 43 1938 (16 games) 43		
Bit (D) at Director (1), Nov. 7, 1, 1955	Fewest Penalties, Both Teams, Game	
GB (0) at San Francisco (1), Dec. 14, 1963 GB (1) vs. Battimore Cotts (0), Sept. 10, 1966 GB (1) at Carolina (0), Dec. 14, 1997 Most Penaltizes, Both Teams, Game (17), Oct. 21, 1945 GB (611) vs. Bostlon Yanks (10), Oct. 21, 1945 GB (613) at Dakland (13), Oct. 24, 1976 25 GB (11) at LA Rams (14), Sept. 20, 1981 GB (13) at Dakland (13), Oct. 24, 1976 25 GB (11) at LA Rams (14), Sept. 20, 1981 GB (13) at Minnesota (12), Nov. 17, 2002 VARDS PENALIZED Fewest Yards Penalized, Season (10) at 20 1,007 2809 1,007		
GB (1) vs. Battimore Coits (0), Sept. 10, 1966 GB (11) at Carolina (0), Dec. 14, 1993 Most Penalties, Both Teams, Game 33 GB (11) vs. Seattle (17), Ct. 21, 1984 26 GB (11) vs. Seattle (17), Ct. 21, 1984 27 GB (11) vs. Seattle (17), Ct. 21, 1984 28 GB (11) vs. Seattle (17), Ct. 21, 1984 29 GB (13) at Dakland (13), Ot. 24, 1976 26 GB (13) at Dakland (13), Ot. 24, 1976 26 GB (13) at Minnesota (12), Nov. 17, 2002 YARDS PENALIZED Fewest Yards Penalized, Season 291 1937 292 1939 293 1 1937 293 1 1937 294 209 2010 294 209 2010 294 209 2010 294 209 2010 294 209 2010 294 209 2010 298 21 939 295 (13) at Minnesota (12), Nov. 17, 2002 YARDS PENALIZED Fewest Yards Penalized, Season 1-103 1987 1-05 209 1		
Most Penalties, Both Teams, Game 33 GB (11) vs. Brooklyn Tigers (22), Sept. 17, 1944 28 GB (11) vs. Brooklyn Tigers (22), Sept. 17, 1944 27 GB (17) vs. Boston Yanks (10), Oct. 21, 1984 27 GB (17) vs. Boston Yanks (10), Oct. 21, 1945 26 GB (11) at LA. Rams (14), Sept. 20, 1981 GB (13) at Minnesota (12), Nov. 17, 2002 7ARDS PENALIZED Fewest Yards Penalized, Season 250 1938 295 1935 259 1939 1940 291 1937 291 1937 291 1937 291 1937 291 1937 291 1937 291 1937 291 1940 291 1937 291 1947 291 1947 291 1947 291 1947 291 1947 291 1947 291 1947 291 1947 291 1947 291 1947 291 1947 291 1947 291 1947 291 1947 291 1949 291 1947 291 1947 291 1949 291 1947 291 1949 291 1947 291 1949 291 1947 291 1949 291 1947 291 1949 291 1947 291 1949 291 1949 291 1947 291 1949 291 1949 291 1947 291 1949 291		
Most Penalties, Both Teams, Same 3 GB (11) vs. Both (11) gars (22), Sept. 17, 1944 28 GB (11) vs. Seattle (17), Oct. 21, 1984 27 GB (17) vs. Bothor Yanks (10), Oct. 21, 1945 26 GB (13) at Dakland (13), Oct. 24, 1976 25 GB (13) at Dakland (13), Oct. 24, 1976 26 GB (13) at Dakland (13), Oct. 24, 1976 27 GB (13) at Minnesota (12), Nov. 17, 2002 YARDS PENALIZED Fewest Yards Penalized, Season 280 1938 295 1939 291 1937 Most Yards Penalized, Season 1,103 1987 1,006 2007 1,057 2009 1,019 1947 Fewest Yards Penalized, Game 1 vs. New York Glants, Oct. 1, 1933 at Chicago Cardinals, Nov. 29, 1934 at Detroit, Nov. 17, 1935 vs. Chicago Bears, Sept. 18, 1938 at Cleveland Rams, Nov. 26, 1939 at Chicago Bears, Nov. 15, 1942 at San Francisco, Dec. 14, 1963 vs. Baltimore Cotts, Sept. 20, 1964 vs. Minnesota, Nov. 27, 1977 vs. Tampa Bay, Nov. 27, 1977 vs. Tampa Bay, Nov. 27, 1977 vs. Tampa Bay, Nov. 27, 1977 vs. Tampa Bay, Nov. 28, 1990 vs. Chicago Bears, Dec. 19, 1965 152 dc Chicago Bears, Spet. 27, 2010 151 at Oakland, Oct. 24, 1976 164 vs. Detroit, Oct. 3, 1948 at Los Angeles Rams, Dec. 3, 1950 GB (0) at Detroit (0, 13, 1948 at Los Angeles Rams, Dec. 3, 1950 GB (0) at Detroit (0, 13, 1948 at Los Angeles Rams, Dec. 3, 1950 GB (10) at Boston Redskins (0), Nov. 11, 1934 GB (5) at Des Angeles Rams (5), Dec. 14, 1963 GB (6) vs. Baltimore Cotts (0), Sept. 10, 1966 GB (6) at Des Angeles Rams (5), Dec. 14, 1963 GB (6) vs. Baltimore Cotts (0), Sept. 10, 1966 GB (17) vs. Baltimore Ravens (135), Dec. 7, 2009 GB (6) (10) at Boston Redskins (0), Nov. 11, 1934 GB (16) at Dec. 14, 1997 Most Yards Penalized, Game Fewest Yards Penalized, Game 19 at Chicago Bears, Dec. 7, 1980 Most Touchdowns Allowed, Season 19 1996 Most Touchdowns Allowed, Game 19 at Chicago Bears, Dec. 7, 1980 Most Touchdowns Allowed, Season 19 1996 Most Touchdowns Allowed, Season 19 1996 Most Touchdowns Allowed, Season 19 1996 Most Touchdowns Allowed, Season 19 1996 Most Touchdowns Allowed, Season 19 1996 Most Touchdowns Allowed, Season 19 1996 Most Touchdowns		
28 GB (11) vs. Seattle (17), Oct. 21, 1984 27 GB (17) vs. Boston Yanks (10), Oct. 21, 1945 26 GB (13) at A Mans (14), Sept. 20, 1981 GB (13) at Minnesota (12), Nov. 17, 2002 VARDS PENALIZED Fewest Yards Penalized, Season 290 1938 295 1935 299 1939 1940 291 1987 Most Yards Penalized, Season 1, 103 1987 1, 006 2007 1, 107 2009 31 1987 Fewest Yards Penalized, Game 1 vs. New York Giants, Oct. 1, 1933 at Chicago Cardinals, Nov. 29, 1934 at Detroit, Nov. 17, 1935 vs. Chicago Bears, Sept. 18, 1938 at Cleveland Flams, Nov. 26, 1939 at Chicago Bears, Sept. 18, 1938 at Cleveland Flams, Nov. 27, 1977 vs. Tampa Bay, Nov. 27, 1977 vs. Tampa Bay, Nov. 27, 1977 vs. Tampa Bay, Nov. 27, 1977 vs. Tampa Bay, Nov. 27, 1977 vs. Tampa Bay, Nov. 27, 1977 vs. Tampa Bay, Nov. 27, 1977 vs. Tampa Bay, Nov. 27, 1977 vs. Tampa Bay, Nov. 27, 1977 vs. Tampa Bay, Nov. 27, 1977 vs. Tampa Bay, Nov. 27, 1977 vs. Tampa Bay, Nov. 27, 1977 vs. Tampa Bay, Nov. 27, 1977 vs. Tampa Bay, Nov. 27, 1977 vs. Tampa Bay, Nov. 27, 1977 vs. Tampa Bay, Nov. 27, 1977 vs. Tampa Bay, Nov. 27, 1977 vs. Tampa Bay, Nov. 27, 1976 146 vs. Detroit, Oct. 3, 1946 at Los Angeles Rams, Dec. 2, 2011 Most Yards Penalized, Both Teams, Game 5 (6) (i) at Detroit, Nov. 17, 1935 GB (ii) at East Cardinal (ii), Nov. 17, 1935 GB (ii) at East Cardinal (iii), Nov. 11, 1934 GB (ii) at Boston Redskins (ii), Nov. 11, 1934 GB (ii) at Boston Redskins (iii), Nov. 11, 1934 GB (ii) at Boston Redskins (iii), Nov. 18, 1936 GB (iii) at Boston Redskins (iii), Nov. 18, 1936 GB (iii) at Boston Redskins (iii), Nov. 18, 1936 GB (iii) at Carolina (iv), Dec. 14, 1967 GB (iii) at Carolina (iv), Dec. 14, 1967 GB (iii) at Carolina (iv), Dec. 14, 1967 GB (iii) at Carolina (iv), Dec. 14, 1967 GB (iii) at Carolina (iv), Dec. 14, 1967 GB (iii) at Carolina (iv), Dec. 14, 1967 GB (iii) at Carolina (iv), Dec. 14, 1967 GB (iii) at Carolina (iv), Dec. 14, 1967 GB (iii) at Carolina (iv), Dec. 14, 1967 GB (iii) at Carolina (iv), Dec. 14, 1967 GB (iii) at Carolina (iv), Dec. 14, 1967 GB (iii) at Carolina (iv), Dec		Most Points Allowed, Season
406 1950 (12 games) 2008 (16 games) 407 ARDS PENALIZED Fewest Yards Penalized, Season 250 1938 295 1935 259 1939 1940 27 1937 Most Yards Penalized, Season 1,103 1937 Most Yards Penalized, Season 1,103 1937 Most Yards Penalized, Season 1,103 1947 Fewest Yards Penalized, Season 1,103 1947 Fewest Yards Penalized, Season 1,103 1947 Fewest Yards Penalized, Season 1,103 1947 Fewest Yards Penalized, Game 1,079 1947 Fewest Yards Penalized, Game 2,0 1,109 1947 Fewest Yards Penalized, Game 2,0 1,109 1947 Fewest Yards Penalized, Game 3,0 1,109 1947 Fewest Yards Penalized, Game 4,0 1,109 1947 Fewest Yards Penalized, Game 3,0 1,109 1947 Fewest Yards Penalized, Game 4,0 1,109 1947 Fewest Yards Penalized, Game 5,0 1,109 1	28 GB (11) vs. Seattle (17), Oct. 21, 1984	
25 GB (11) at LA Rams (14), Sept. 20, 1981 GB (13) at Minnesota (12), Nov. 17, 2002 YARDS PENALIZED Fewest Yards Penalized, Season 250 1938 295 1935 259 1939 1940 291 1937 Most Yards Penalized, Season 1,103 1987 1,006 2007 1,057 2009 934 2008 1,019 1947 Fewest Yards Penalized, Game 1 vs. New York Glants, Oct. 1, 1933 at Chicago Bars, Sept. 18, 1938 at Cleveland Rams. Nov. 26, 1939 at Chicago Bears, Nov. 15, 1942 at Betroit, Nov. 17, 1935 vs. Chicago Bears, Sept. 18, 1938 at Cleveland Rams. Nov. 26, 1939 at Chicago Bears, Nov. 15, 1942 at San Francisco, Dec. 14, 1963 vs. Baltimore Colts, Sept. 20, 1994 vs. Minnesota, Nov. 27, 1997 vs. Lampa Bay, Nov. 25, 1990 vs. Chicago Bears, Dec. 25, 2011 Most Yards Penalized, Game 184 vs. Boston Yanks, Oct. 21, 1945 175 vs. Baltimore Routs, Game 184 vs. Boston Yanks, Oct. 21, 1945 GB (0) at Barfancisco (5), Dec. 14, 1963 GB (5) vs. Baltimore Colts, (0), Sept. 10, 1966 GB (0) at Detroit (5), Nov. 17, 1935 GB (10) at Carolina (0), Dec. 14, 1963 GB (5) vs. Baltimore Rodskins (0), Nov. 11, 1934 GB (5) at Philadelphia (5), Dec. 14, 1963 GB (10) at Carolina (0), Dec. 14, 1997 Most Yards Penalized, Game Most Yards Penalized, Game Fewest First Downs Allowed, Season 16 1935 (12 games) 179 118 1999 Most Yards Penalized, Game 184 vs. Boston Yanks (125), Dec. 14, 1963 GB (6) vs. Baltimore Rodskins (0), Nov. 11, 1934 GB (6) at Datroit (6), Nov. 17, 1935 GB (10) at Carolina (0), Dec. 14, 1963 GB (6) vs. Baltimore Rodskins (0), Nov. 11, 1934 GB (6) at Datroit (7), Nov. 11, 1934 GB (10) at Carolina (0), Dec. 14, 1963 GB (10) at Carolina (0), Dec. 14, 1967 299 GB (146) at LA. Rams (133), Dec. 3, 1950 264 GB (94) vs. Brooklyn Tigers (170), Sept. 17, 1944		
Fewest Yards Penalized, Season 250 1938 295 1935 291 1937 1940 291 1937 1940 291 1937 1940 291 1937 1940 291 1937 1947 1947 1947 1947 1947 1947 1947 1947 1947 1947 1947 1947 1947 1947 1947 1947 1948 19	25 GB (13) at Uakiana (13), UCL 24, 1975 25 GB (11) at L A Rams (14) Sent 20 1981	
Fewest Yards Penalized, Season 250 1938 295 1935 259 1939 1940 291 1937 Most Yards Penalized, Season 1,103 1987 1,006 2007 1,057 2009 984 2008 1,019 1947 Fewest Yards Penalized, Game **Tewest Yards Penalized, Game **To vs. New York Giants, Oct. 1, 1933 at Chicago Cardinals, Nov. 29, 1934 at Detroit, Nov. 17, 1935 vs. Chicago Bears, Seps. 18, 1938 at Cleveland Rams, Nov. 26, 1939 at Chicago Bears, Nov. 15, 1942 at San Francisco, Dec. 14, 1963 vs. Baltimore Colts, Sept. 20, 1964 vs. Minnesota, Nov. 27, 1977 vs. Tampa Bay, Nov. 25, 1990 vs. Chicago Bears, Nov. 15, 1942 at San Francisco, Dec. 14, 1963 vs. Baltimore Ravens, Cet. 22, 2011 **Most Yards Penalized, Game 184 vs. Boston Yanks, 20t. 21, 1945 175 vs. Baltimore Ravens, Dec. 7, 2009 152 at Chicago Bears, Sept. 27, 2010 151 at Oakland, Oct. 22, 1976 146 vs. Detroit, Oct. 3, 1948 at Los Angeles Rams, Dec. 32, 2011 **Most Yards Penalized, Both Teams, Game 5 GB (0) at Detroit (5), Nov. 17, 1935 GB (10) at Candina (0), Dec. 14, 1963 GB (5) vs. Baltimore Ravens (13b), Dec. 7, 2009 309 GB (10) at Carolina (0), Dec. 14, 1997 **Most Yards Penalized, Both Teams, Game (Since 1935) 310 GB (175) vs. Baltimore Ravens (13b), Dec. 7, 2099 309 GB (191) at Boston Parks (13c), Oct. 21, 1945 270 GB (151) at Oakland (119), Oct. 24, 1976 289 GB (146) at La Rams (123), Dec. 3, 1950 289 GB (146) at La Rams (123), Dec. 3, 1950 280 GB (146) at La Rams (123), Dec. 3, 1950 280 GB (146) at La Rams (123), Dec. 3, 1950 280 GB (146) at La Rams (123), Dec. 3, 1950 280 GB (146) at La Rams (123), Dec. 3, 1950 280 GB (146) at La Rams (123), Dec. 3, 1950 280 GB (146) at La Rams (123), Dec. 3, 1950 280 GB (146) at La Rams (123), Dec. 3, 1950 280 GB (146) at La Rams (123), Dec. 3, 1950 280 GB (146) at La Rams (123), Dec. 3, 1950 280 GB (146) at La Rams (123), Dec. 3, 1950 280 GB (146) at La Rams (123), Dec. 3, 1950 280 GB (146) at La Rams (123), Dec. 3, 1950 280 GB (146) at La Rams (123), Dec. 3, 1950 280 GB (146) at La Rams (123), Dec. 3, 1950 280 GB (146) at La Rams (123), Dec. 3, 1950 2	GB (13) at Minnesota (12), Nov. 17, 2002	
Second color	VADDE DEMALIZED	
250 1938		
291 1937 Most Yards Penalized, Season 1,103 1987 1,006 2007 1,019 1947 Fewest Yards Penalized, Game *0 vs. New York Giants, Oct. 1, 1933 at Chicago Cardinals, Nov. 29, 1934 at Detroit, Nov. 17, 1935 vs. Chicago Bears, Sept. 18, 1938 at Cleveland Rams, Nov. 26, 1939 at Chicago Cardinals, Nov. 26, 1939 at Chicago Bears, Nov. 15, 1942 at San Francisco, Dec. 14, 1963 vs. Baitimore Colts, Sept. 20, 1964 vs. Minnesota, Nov. 27, 1977 vs. Tampa Bay, Nov. 25, 1990 vs. Chicago Bears, Dec. 25, 2011 Most Yards Penalized, Game 184 vs. Boston Yanks, Oct. 21, 1945 175 vs. Baltimore Ravens, Dec. 7, 2009 152 at Chicago Bears, Sept. 27, 2010 151 at Oakland, Oct. 24, 1976 146 vs. Detroit, Oct. 3, 1948 at Los Angeles Rams, Dec. 3, 1950 Fewest Yards Penalized, Both Teams, Game 5 GB (0) at Detroit (5), Nov. 17, 1935 GB (0) at San Francisco (6), Dec. 14, 1997 Most Yards Penalized, Both Teams, Game 5 GB (10) at Row York Giants (0), Nov. 11, 1934 GB (5) are Philadelphia (5), Dec. 8, 1935 GB (10) at Row York Giants, (0), Nov. 8, 1936 GB (5) at Philadelphia (5), Dec. 8, 1935 310 GB (175) vs. Baltimore Ravens (135), Dec. 7, 2009 309 GB (184) vs. Boston Yanks (125), Oct. 21, 1945 270 GB (151) at Oakland (119), Oct. 24, 1976 289 GB (146) at L. A Rams (123), Dec. 3, 1950 264 GB (94) vs. Brooklyn Tigers (170), Sept. 17, 1944 *2 vs. Chicago Bears, Sept. 18, 1938 Fewest Touchdowns Allowed, 16-Game Season 19 1996 28 2001 24 2010 30 1997 27, 1993 Most Touchdowns Allowed, Season 9 1996 28 2001 24 2010 30 1997 27, 1993 Most Touchdowns Allowed, Game 9 at Chicago Bears, Dec. 17, 1980 8 at Baltimore Colts, Nov. 2, 1958 55 1983 (16 games) 55 1983 (12 games) 55 1983 (16 games) 56 1950 (12 games) 57 1980 (16 games) 58 1950 (12 games) 59 1951 (12 games) 59 1951 (12 games) 59 1951 (12 games) 51 1933 (16 games) 51 1939 (12 games) 51 1939 (12 games) 51 1939 (12 games) 51 1939 (12 games) 51 1939 (12 games) 51 1939 (12 games) 51 1939 (12 games) 51 1939 (12 games) 51 1939 (12 games) 51 1939 (12 games) 51 1939 (12 games) 51 1939 (12 games) 51 1939 (12		
Nost Yards Penalized, Season 1,006 2007 1,057 2009 984 2008 1,019 1947 1,006 2007 1,057 2009 984 2008 1,019 1947 1,019 1947 1,019 1947 1,019 1947 1,019 1,01		
1,103 1987 1,006 2007 1,1057 2009 984 2008 1,019 1947 Fewest Yards Penalized, Game **O vs. New York Giants, Oct. 1, 1933 at Chicago Cardinals, Nov. 29, 1934 at Detroit, Nov. 17, 1935 vs. Chicago Bears, Sept. 18, 1938 at Cleveland Rams, Nov. 26, 1939 at Chicago Bears, Nov. 15, 1942 at San Francisco, Dec. 14, 1963 vs. Baltimore Colts, Sept. 20, 1964 vs. Minnesota, Nov. 27, 1977 vs. Tampa Bay, Nov. 25, 1990 vs. Chicago Bears, Sept. 27, 2010 Most Yards Penalized, Game 184 vs. Boston Yanks, Oct. 21, 1945 175 vs. Baltimore Ravens, Dec. 7, 2009 152 at Chicago Bears, Sept. 27, 2010 151 at Cakland, Oct. 24, 1976 146 vs. Detroit, Oct. 3, 1948 at Los Angeles Rams, Dec. 3, 1950 Fewest Yards Penalized, Both Teams, Game Fewest Frat Downs Allowed, Season Flewst First Downs Allowed, Season 96 1935 (12 games) Most Touchdowns Allowed, Game 9 at Chicago Bears, Dec. 1, 1963 8 at Baltimore Colts, Oly, Nov. 17, 1935 GB (0) at Detroit (5), Nov. 17, 1935 GB (0) at Detroit (5), Nov. 17, 1935 GB (0) at Detroit (5), Nov. 17, 1935 GB (10) at Carolina (0), Dec. 14, 1963 GB (5) at Philadelphia (5), Dec. 8, 1935 GB (10) at Carolina (0), Dec. 14, 1967 Most Yards Penalized, Both Teams, Game (Since 1935) GB (10) at Carolina (0), Dec. 14, 1967 Most Yards Penalized, Both Teams, Game (Since 1935) GB (10) at Carolina (0), Dec. 14, 1967 Most Yards Penalized, Both Teams, Game (Since 1935) GB (10) at Carolina (0), Dec. 14, 1967 Most Yards Penalized, Both Teams, Game (Since 1935) GB (10) at Carolina (0), Dec. 14, 1967 Most Yards Penalized, Both Teams, Game (Since 1935) GB (10) at Los Angeles Rams (12), Oct. 24, 1976 269 GB (164) at L.A. Rams (123), Dec. 3, 1950 68 (165) at L.A. Rams (123), Dec. 3, 1950 69 (151) at Oakland (119), Oct. 24, 1976 269 GB (166) at L.A. Rams (123), Dec. 3, 1950 60 (167) at La. A. Rams (123), Dec. 3, 1950 60 (167) at Roakland (16-Game Season 61 (163 at Chicago Bears, Bec. 10, 1933 vs. Chicago Cardinals, Nov. 18, 1934 7 (163 at Chicago Bears, Bec. 10, 1933 vs. Chicago Cardinals, Nov. 18, 1934 8 (183 2 (14 g		
Fewest Yards Penalized, Game *0 vs. New York Giants, Oct. 1, 1933 at Chicago Cardinals, Nov. 29, 1934 at Detroit, Nov. 17, 1935 vs. Chicago Bears, Sept. 18, 1938 at Cleveland Rams, Nov. 26, 1939 at Chicago Bears, Sept. 18, 1938 at Cleveland Rams, Nov. 25, 1990 at Chicago Bears, Sept. 18, 1938 vs. Baltimore Colts, Sept. 20, 1964 vs. Minnesota, Nov. 27, 1977 vs. Tampa Bay, Nov. 25, 1990 vs. Chicago Bears, Dec. 25, 2011 Most Yards Penalized, Game 184 vs. Boston Yanks, Oct. 21, 1945 175 vs. Baltimore Ravens, Dec. 7, 2009 152 at Chicago Bears, Sept. 27, 2010 151 at Oakland, Oct. 24, 1976 146 vs. Detroit, Oct. 3, 1948 at Los Angeles Rams, Dec. 3, 1950 Fewest Yards Penalized, Both Teams, Game 5 GB (0) at San Francisco (5), Dec. 14, 1963 GB (5) vs. Baltimore Colts (0), Sept. 10, 1966 10 GB (10) at Carolina (0), Dec. 14, 1997 Most Yards Penalized, Both Teams, Game (5), Dec. 16, 1962 GB (10) at Carolina (0), Dec. 14, 1997 Most Yards Penalized, Both Teams, Game (5), Dec. 16, 1962 GB (10) at Carolina (0), Dec. 14, 1997 Most Yards Penalized, Both Teams, Game (5), Dec. 16, 1962 GB (10) at Larolina (0), Dec. 14, 1997 Most Yards Penalized, Both Teams, Game (5), Dec. 16, 1962 GB (10) at Larolina (0), Dec. 14, 1997 Most Yards Penalized, Both Teams, Game (5), Dec. 16, 1962 GB (10) at Larolina (0), Dec. 14, 1997 Most Yards Penalized, Both Teams, Game (Since 1935) 310 GB (15) x Baltimore Ravens (135), Dec. 7, 2009 309 GB (184) x B. Boston Yanks (125), Dec. 7, 2009 310 GB (151) at Oakland (119), Oct. 24, 1976 **O vs. New York Giants, Oct. 1, 1933 2 at Chicago Bears, Dec. 10, 1933 vs. Chicago Cardinals, Nov. 18, 1934 3 vs. Minnesota, Nov. 28, 1939 **O vs. New York Giants, Oct. 11, 1934 5 def (6) 4d vs. Boston Yanks (125), Dec. 7, 2009 309 GB (184) x B. Boston Yanks (125), Dec. 7, 2009 310 GB (151) at Oakland (119), Oct. 24, 1976 5 vs. Tampa Bay, Dec. 1, 1985	1,103 1987 1,006 2007	
Fewest Yards Penalized, Game *0 vs. New York Giants, Oct. 1, 1933 at Chicago Cardinals, Nov. 29, 1934 at Detroit, Nov. 17, 1935 vs. Chicago Bears, Sept. 18, 1938 at Cleveland Rams, Nov. 26, 1939 at Chicago Bears, Nov. 26, 1939 at Chicago Bears, Nov. 27, 1977 vs. Tampa Bay, Nov. 27, 1977 vs. Saltimore Colts, Sept. 20, 1964 vs. Minnesota, Nov. 27, 1977 vs. Sampa Bay, Nov. 25, 1990 vs. Chicago Bears, Dec. 25, 2011 Most Yards Penalized, Game 184 vs. Boston Yanks, Oct. 21, 1945 175 vs. Baltimore Ravens, Dec. 7, 2009 151 at Oakland, Oct. 24, 1976 146 vs. Detroit, Oct. 3, 1948 at Los Angeles Rams, Dec. 3, 1950 Fewest Yards Penalized, Both Teams, Game 5 GB (0) at San Francisco (5), Dec. 14, 1963 GB (5) vs. Baltimore Colts (0), Nov. 11, 1934 GB (5) at Los Angeles Rams (5), Dec. 16, 1962 GB (10) at Carolina (0), Dec. 14, 1997 Most Yards Penalized, Both Teams, Game (Since 1935) 310 GB (175) vs. Baltimore Ravens (125), Dec. 7, 2009 309 GB (184) vs. Boston Yanks (125), Oct. 21, 1945 270 GB (151) at Oakland (119), Oct. 24, 1976 289 GB (146) at L.A. Rams (123), Dec. 3, 1950 264 GB (94) vs. Brooklyn Tigers (170), Sept. 17, 1944		
*0 vs. New York Giants, Oct. 1, 1933 at Chicago Cardinals, Nov. 29, 1934 at Detroit, Nov. 17, 1935 vs. Chicago Bears, Sept. 18, 1938 at Cleveland Rams, Nov. 26, 1939 at Chicago Bears, Nov. 15, 1942 at San Francisco, Dec. 14, 1963 vs. Baltimore Colts, Sept. 20, 1964 vs. Minnesota, Nov. 27, 1977 vs. Tampa Bay, Nov. 25, 1990 vs. Chicago Bears, Dec. 25, 2011 Most Yards Penalized, Game 184 vs. Boston Yanks, Oct. 21, 1945 175 vs. Baltimore Ravens, Dec. 7, 2009 152 at Chicago Bears, Sept. 27, 2010 151 at Oakland, Oct. 24, 1976 146 vs. Detroit, Oct. 3, 1948 at Los Angeles Rams, Dec. 3, 1950 Fewest Yards Penalized, Both Teams, Game 5 GB (0) at San Francisco (5), Dec. 14, 1963 GB (5) vs. Baltimore Colts (0), Sept. 10, 1966 10 GB (10) at Soston Redskins (0), Nov. 11, 1934 GB (5) at Philadelphia (5), Dec. 8, 1935 GB (10) at Carolina (0), Dec. 14, 1997 Most Yards Penalized, Both Teams, Game (Since 1935) 310 GB (175) vs. Baltimore Ravens, Dec. 16, 1962 GB (10) at Carolina (0), Dec. 14, 1997 Most Yards Penalized, Both Teams, Game (Since 1935) 310 GB (175) vs. Baltimore Ravens, Dec. 19, 1936 GB (5) at Los Angeles Rams (5), Dec. 7, 2009 309 GB (184) vs. Boston Yanks (125), Oct. 21, 1945 270 GB (151) at Oakland (119), Oct. 24, 1976 269 GB (146) at L.A. Rams (123), Dec. 3, 1950 264 GB (94) vs. Brooklyn Tigers (170), Sept. 17, 1944 19 1996 28 2010 30 1997 24 2010 30 1997 25 1936 (16 games) 55 1983 (16 games) 55 1983 (16 games) 52 1986 (16 games) 53 (16 games) 54 1933 (16 games)	Fewest Yards Penalized. Game	
at Chicago Cardinals, Nov. 29, 1934 at Detroit, Nov. 17, 1935 vs. Chicago Bears, Sept. 18, 1938 at Cleveland Rams, Nov. 26, 1939 at Chicago Bears, Nov. 26, 1939 at Chicago Bears, Nov. 26, 1939 at Chicago Bears, Nov. 27, 1964 vs. Minnesota, Nov. 27, 1977 vs. Tampa Bay, Nov. 25, 1990 vs. Chicago Bears, Dec. 25, 2011 Most Yards Penalized, Game 184 vs. Boston Yanks, Oct. 21, 1945 175 vs. Baltimore Ravens, Dec. 7, 2009 152 at Chicago Bears, Sept. 27, 2010 151 at Oakland, Oct. 24, 1976 146 vs. Detroit, Oct. 3, 1948 at Los Angeles Rams, Dec. 3, 1950 170 gB (0) at Detroit (5), Nov. 17, 1935 GB (0) at Detroit (5), Nov. 17, 1935 GB (10) at Boston Redskins (0), Nov. 11, 1934 GB (5) at Philadelphia (5), Dec. 14, 1963 GB (10) at Carolina (0), Dec. 14, 1997 Most Yards Penalized, Both Teams, Game (Since 1935) 310 GB (175) vs. Baltimore Colts (0), Sept. 10, 1966 GB (10) at Carolina (0), Dec. 14, 1997 Most Yards Penalized, Both Teams, Game (Since 1935) 310 GB (175) vs. Baltimore Ravens (135), Dec. 7, 2009 309 GB (184) vs. Boston Yanks (125), Oct. 21, 1945 270 GB (151) at Oakland (119), Oct. 24, 1976 269 GB (146) at L.A. Rams (123), Dec. 3, 1950 300 GB (184) vs. Brooklyn Tigers (170), Sept. 17, 1944 24 2010 30 1997 Most Touchdowns Allowed, Season 56 1950 (12 games) 55 1983 (16 games) 5195 (12 games) 1951 (12 games) 1951 (12 games) 20 1958 (12 games) 1951 (12 games	*O vs. New York Giants, Oct. 1, 1933	
vs. Chicago Bears, Sept. 18, 1938 at Cleveland Rams, Nov. 26, 1939 at Chicago Bears, Nov. 15, 1942 at San Francisco, Dec. 14, 1963 vs. Baltimore Colts, Sept. 20, 1964 vs. Minnesota, Nov. 27, 1977 vs. Tampa Bay, Nov. 25, 1990 vs. Chicago Bears, Dec. 25, 2011 Most Yards Penalized, Game 184 vs. Boston Yanks, Oct. 21, 1945 175 vs. Baltimore Ravens, Dec. 7, 2009 152 at Chicago Bears, Sept. 27, 2010 151 at Oakland, Oct. 24, 1976 146 vs. Detroit, Oct. 3, 1948 at Los Angeles Rams, Dec. 3, 1950 Fewest Yards Penalized, Both Teams, Game 5 GB (0) at San Francisco (5), Dec. 14, 1963 GB (5) vs. Baltimore Colts (0), Sept. 10, 1966 10 GB (10) at New York Giants (0), Nov. 11, 1934 GB (5) at Philadelphia (5), Dec. 8, 1935 GB (10) at Carolina (0), Dec. 14, 1967 Most Yards Penalized, Both Teams, Game (Since 1935) 310 GB (175) vs. Baltimore Ravens (135), Dec. 7, 2009 309 GB (184) vs. Boston Yanks (125), Oct. 21, 1945 269 GB (146) at L.A. Rams (123), Dec. 3, 1950 264 GB (94) vs. Brooklyn Tigers (170), Sept. 17, 1944 Most Yards Penalized, Goth Teams, Game (Since 1935) 310 GB (175) vs. Baltimore Ravens (135), Dec. 7, 2009 309 GB (184) vs. Boston Yanks (125), Oct. 21, 1945 269 GB (146) at L.A. Rams (123), Dec. 3, 1950 264 GB (94) vs. Brooklyn Tigers (170), Sept. 17, 1944 Most Yards Penalized, Goth Teams, Game (Since 1935) 310 GB (175) vs. Baltimore Colts (0), Sept. 10, 1966 327 GB (151) at Oakland (119), Oct. 24, 1976 328 Coltable		24 2010 30 1997
at Cleveland Rams, Nov. 26, 1939 at Chicago Bears, Nov. 15, 1942 at San Francisco, Dec. 14, 1963 vs. Baltimore Colts, Sept. 20, 1964 vs. Minnesota, Nov. 27, 1977 vs. Tampa Bay, Nov. 25, 1990 vs. Chicago Bears, Dec. 25, 2011 Most Yards Penalized, Game 184 vs. Boston Yanks, Oct. 21, 1945 175 vs. Baltimore Ravens, Dec. 7, 2009 152 at Chicago Bears, Sept. 27, 2010 151 at Oakland, Oct. 24, 1976 146 vs. Detroit, Oct. 3, 1948 at Los Angeles Rams, Dec. 3, 1950 Fewest Yards Penalized, Both Teams, Game 5 GB (0) at Detroit (5), Nov. 17, 1935 GB (5) vs. Baltimore Colts (0), Dec. 14, 1963 GB (5) vs. Baltimore Colts (0), Dec. 14, 1963 GB (5) vs. Baltimore Colts (0), Nov. 11, 1934 GB (5) at Philadelphia (5), Dec. 18, 1935 GB (10) at Boston Redskins (0), Nov. 8, 1936 GB (10) at Boston Redskins (0), Nov. 8, 1936 GB (10) at Carolina (0), Dec. 14, 1997 Most Yards Penalized, Both Teams, Game (Since 1935) 310 GB (175) vs. Baltimore Ravens (135), Dec. 7, 2009 309 GB (184) vs. Boston Yanks (125), Oct. 21, 1945 269 GB (146) at L.A. Rams (123), Dec. 3, 1950 264 GB (94) vs. Brooklyn Tigers (170), Sept. 17, 1944		
at Chicago Bears, Nov. 15, 1942 at San Francisco, Dec. 14, 1963 vs. Baltimore Colts, Sept. 20, 1964 vs. Minnesota, Nov. 27, 1977 vs. Tampa Bay, Nov. 25, 1990 vs. Chicago Bears, Dec. 25, 2011 Most Yards Penalized, Game 184 vs. Boston Yarks, Oct. 21, 1945 175 vs. Baltimore Ravens, Dec. 7, 2009 152 at Chicago Bears, Sept. 27, 2010 151 at Oakland, Oct. 24, 1976 146 vs. Detroit, Oct. 3, 1948	at Cleveland Rams, Nov. 26, 1939	
vs. Baltimore Colts, Sept. 20, 1964 vs. Minnesota, Nov. 27, 1977 vs. Tampa Bay, Nov. 25, 1990 vs. Chicago Bears, Dec. 25, 2011 Most Yards Penalized, Game 184 vs. Boston Yarks, Oct. 21, 1945 175 vs. Baltimore Ravens, Dec. 7, 2009 152 at Chicago Bears, Sept. 27, 2010 151 at Oakland, Oct. 24, 1976 146 vs. Detroit, Oct. 3, 1948 at Los Angeles Rams, Dec. 3, 1950 Fewest Yards Penalized, Both Teams, Game 5 GB (0) at Detroit (5), Nov. 17, 1935 GB (6) at Saltimore Colts (0), Dec. 14, 1963 GB (5) vs. Baltimore Colts (0), Dec. 14, 1963 GB (5) vs. Baltimore Colts (0), Nov. 11, 1934 GB (5) at Philadelphia (5), Dec. 8, 1935 GB (10) at Boston Redskins (0), Nov. 8, 1936 GB (5) at Chicago Bears, Dec. 3, 1950 Fewest First Downs Allowed, Season 96 1935 (12 games) 113 1939 (11 games) Fewest First Downs Allowed, Season 246 1998 270 2010 261 1993 Most Yards Penalized, Both Teams, Game 6B (5) at Los Angeles Rams (5), Dec. 16, 1962 GB (10) at Carolina (0), Dec. 14, 1997 Most Yards Penalized, Both Teams, Game (Since 1935) 310 GB (175) vs. Baltimore Ravens (135), Dec. 7, 2009 309 GB (184) vs. Boston Yanks (125), Oct. 21, 1945 269 GB (146) at L.A. Rams (123), Dec. 3, 1950 264 GB (94) vs. Brooklyn Tigers (170), Sept. 17, 1944		
vs. Minnesota, Nov. 27, 1977 vs. Tampa Bay, Nov. 25, 1990 vs. Chicago Bears, Dec. 25, 2011 Most Yards Penalized, Game 184 vs. Boston Yanks, Oct. 21, 1945 175 vs. Baltimore Ravens, Dec. 7, 2009 152 at Chicago Bears, Sept. 27, 2010 151 at Oakland, Oct. 24, 1976 146 vs. Detroit, Oct. 3, 1948 at Los Angeles Rams, Dec. 3, 1950 Fewest Yards Penalized, Both Teams, Game 5 GB (0) at Detroit (5), Nov. 17, 1935 GB (0) at San Francisco (5), Dec. 14, 1963 GB (5) vs. Baltimore Colts (0), Sept. 10, 1966 GB (10) at New York Giants (0), Nov. 11, 1934 GB (5) at Philadelphia (5), Dec. 8, 1935 GB (10) at Boston Redskins (0), Nov. 8, 1936 GB (5) at Los Angeles Rams (5), Dec. 16, 1962 GB (10) at Carolina (0), Dec. 14, 1997 Most Yards Penalized, Both Teams, Game (Since 1935) 310 GB (175) vs. Baltimore Ravens (135), Dec. 7, 2009 309 GB (184) vs. Boston Yanks (125, Oct. 21, 1945 269 GB (146) at L.A. Rams (123), Dec. 3, 1950 264 GB (94) vs. Brooklyn Tigers (170), Sept. 17, 1944		
Most Yards Penalized, Game 184 vs. Boston Yanks, Oct. 21, 1945 175 vs. Baltimore Ravens, Dec. 7, 2009 152 at Chicago Bears, Sept. 27, 2010 151 at Oakland, Oct. 24, 1976 164 vs. Detroit, Oct. 3, 1948 at Los Angeles Rams, Dec. 3, 1950 Fewest Yards Penalized, Both Teams, Game 5 GB (0) at Detroit (5), Nov. 17, 1935 GB (10) at New York Giants (0), Nov. 11, 1934 GB (5) at Philadelphia (5), Dec. 8, 1935 GB (10) at Boston Redskins (0), Nov. 11, 1934 GB (5) at Daton Redskins (0), Nov. 8, 1936 GB (10) at Carolina (0), Dec. 14, 1997 Most Yards Penalized, Both Teams, Game (Since 1935) 310 GB (175) vs. Baltimore Ravens (135), Dec. 7, 2009 309 GB (184) vs. Boston Yanks (125), Oct. 21, 1945 269 GB (146) at L.A. Rams (123), Dec. 3, 1950 264 GB (94) vs. Brooklyn Tigers (170), Sept. 17, 1944 Most Yards Penalized, Goth Teams, Game (Since 1935) 270 GB (151) at Oakland (119), Oct. 24, 1976 269 GB (146) at L.A. Rams (123), Dec. 3, 1950 264 GB (94) vs. Brooklyn Tigers (170), Sept. 17, 1944	vs. Minnesota, Nov. 27, 1977	
Second		
8 at Baltimore Cofts, Nov. 2, 1958 175 vs. Baltimore Ravens, Dec. 7, 2009 152 at Chicago Bears, Sept. 27, 2010 151 at Oakland, Oct. 24, 1976 146 vs. Detroit, Oct. 3, 1948	Most Yards Penalized. Game	9 at Chicago Bears, Dec. 7, 1980
152 at Chicago Bears, Sept. 27, 2010 151 at Oakland, Oct. 24, 1976 146 vs. Detroit, Oct. 3, 1948	184 vs. Boston Yanks, Oct. 21, 1945	
151 at Oakland, Oct. 24, 1976 146 vs. Detroit, Oct. 3, 1948		7 Several times, last: at New Orleans, Nov. 24, 2008
Fewest First Downs Allowed, Season 96 1935 (12 games) 113 1939 (11 games)		
Fewest Yards Penalized, Both Teams, Game 5 GB (0) at Detroit (5), Nov. 17, 1935 GB (5) vs. Baltimore Colts (0), Sept. 10, 1966 10 GB (10) at New York Giants (0), Nov. 11, 1934 GB (5) vs. Baltimore Colts (0), Nov. 11, 1934 GB (5) at Philadelphia (5), Dec. 8, 1935 GB (10) at Boston Redskins (0), Nov. 8, 1936 GB (5) at Los Angeles Rams (5), Dec. 16, 1962 GB (10) at Carolina (0), Dec. 14, 1997 Most Yards Penalized, Both Teams, Game (Since 1935) 310 GB (175) vs. Baltimore Ravens (135), Dec. 7, 2009 309 GB (184) vs. Boston Yanks (125), Oct. 21, 1945 269 GB (146) at L.A. Rams (123), Dec. 3, 1950 264 GB (94) vs. Brooklyn Tigers (170), Sept. 17, 1944		
Fewest First Downs Allowed, 16-Game Season 3	at Los Angeles Rams, Dec. 3, 1950	
GB (5) vs. Baltimore Colts (0), Sept. 10, 1966 10 GB (10) at New York Giants (0), Nov. 11, 1934 GB (5) at Philadelphia (5), Dec. 8, 1935 GB (10) at Boston Redskins (0), Nov. 8, 1936 GB (5) at Los Angeles Rams (5), Dec. 16, 1962 GB (10) at Carolina (0), Dec. 14, 1997 Most Yards Penalized, Both Teams, Game (Since 1935) 310 GB (175) vs. Baltimore Ravens (135), Dec. 7, 2009 309 GB (184) vs. Boston Yanks (125), Oct. 21, 1945 269 GB (146) at L.A. Rams (123), Dec. 3, 1950 264 GB (94) vs. Brooklyn Tigers (170), Sept. 17, 1944 248 1996 272 2009 261 1993 Most First Downs Allowed, Season 366 1983 (16 games) 326 1981 (16 games) 327 1979 (16 games) 327 1979 (16 games) 327 1979 (16 games) 328 2011 (16 games) 329 1984 (16 games) 320 1984 (16 games) 327 1979 (16 games) 327 1979 (16 games) 327 1979 (16 games) 327 1979 (16 games) 327 1979 (16 games) 328 2011 (16 games) 329 1984 (16 games) 320 1981 (16 games) 320 1984 (16 games) 327 1979 (16 games) 327 1979 (16 games) 328 2011 (16 games) 329 1984 (16 games) 320 1984 (16 games) 327 1979 (16 games) 327 1979 (16 games) 328 2011 (16 games) 329 2017 (16 games) 320 1984 (16 games) 320 1984 (16 games) 327 1979 (16 games) 327 1979 (16 games) 328 2017 (16 games) 329 2017 (16 games) 320 1984 (16 games) 327 1979 (16 games) 327 1979 (16 games) 328 2017 (16 games) 329 2017 (16 games) 320 1984 (16 games) 327 1979 (16 games) 327 1979 (16 games) 328 2017 (16 games) 329 327 1979 (16 games) 329 327 1979 (16 games) 320 1984 (16 games) 327 1979 (16 games) 328 2017 (16 games) 329 327 1979 (16 games) 329 327 1979 (16 games) 329 327 1979 (16 games) 320 1984 (16 games) 320 1981 (16 games		Fewest First Downs Allowed, 16-Game Season
10 GB (10) at New York Giants (0), Nov. 11, 1934 GB (5) at Philadelphia (5), Dec. 8, 1935 GB (10) at Boston Redskins (0), Nov. 8, 1936 GB (5) at Los Angeles Rams (5), Dec. 16, 1962 GB (10) at Carolina (0), Dec. 14, 1997 Most Yards Penalized, Both Teams, Game (Since 1935) 310 GB (175) vs. Baltimore Ravens (135), Dec. 7, 2009 309 GB (184) vs. Boston Yanks (125), Oct. 21, 1945 270 GB (151) at Oakland (119), Oct. 24, 1976 269 GB (146) at L.A. Rams (123), Dec. 3, 1950 264 GB (94) vs. Brooklyn Tigers (170), Sept. 17, 1944 261 1993 Most First Downs Allowed, Season 362 1981 (16 games) 327 1979 (16 games) Fewest First Downs Allowed, Game 10 vs. New York Giants, Oct. 1, 1933 2 at Chicago Bears, Dec. 10, 1933 2 vs. Chicago Cadrinals, Nov. 18, 1934 3 vs. Minnesota, Dec. 21, 2006 5 vs. Tampa Bay, Dec. 1, 1985		
GB (5) at Philadelphia (5), Dec. 8, 1935 GB (10) at Boston Redskins (0), Nov. 8, 1936 GB (10) at Carolina (0), Dec. 14, 1997 Most Yards Penalized, Both Teams, Game (Since 1935) 310 GB (175) vs. Baltimore Ravens (135), Dec. 7, 2009 309 GB (184) vs. Boston Yanks (125), Oct. 21, 1945 270 GB (151) at Oakland (119), Oct. 24, 1976 269 GB (146) at L.A. Rams (123), Dec. 3, 1950 264 GB (94) vs. Brooklyn Tigers (170), Sept. 17, 1944 Most First Downs Allowed, Season 366 1983 (16 games) 326 1981 (16 games) 327 1979 (16 games) 327 1979 (16 games) 327 1979 (16 games) 327 1979 (16 games) 328 2011 (16 games) 329 (175 games) 329 (175 games) 320 vs. New York Giants, Oct. 1, 1933 320 vs. Chicago Cardinals, Nov. 18, 1934 33 vs. Minnesota, Dec. 21, 2006 54 vs. Tampa Bay, Dec. 1, 1985		
GB (10) at Boston Redskins (0), Nov. 8, 1936 GB (5) at Los Angeles Rams (5), Dec. 16, 1962 GB (10) at Carolina (0), Dec. 14, 1997 Most Yards Penalized, Both Teams, Game (Since 1935) 310 GB (175) vs. Baltimore Ravens (135), Dec. 7, 2009 309 GB (184) vs. Boston Yanks (125), Oct. 21, 1945 270 GB (151) at Oakland (119), Oct. 24, 1976 269 GB (146) at L.A. Rams (123), Dec. 3, 1950 264 GB (94) vs. Brooklyn Tigers (170), Sept. 17, 1944 366 1983 (16 games) 326 1981 (16 games) 327 1979 (16 games) 377 1979 (16 games) 386 1983 (16 games) 326 1981 (16 games) 387 2011 (16 games) 388 201 (18 games) 388 2011 (16 games) 388 201 (16 games) 388 201 (16 games) 388 201 (16 games) 388 201 (16 games) 388 201 (16 games) 388 201 (16 games) 388 201 (16 games) 388 201 (16 games) 388 201 (16 games) 388 201 (16 games) 388 201 (16 games) 388 201 (16 games) 388 201 (16 games) 388 201 (16 games) 388 201 (16 games)		
Section Column		366 1983 (16 games) 326 1981 (16 games)
Fewest First Downs Allowed, Game Since 1935 310 GB (175) vs. Baltimore Ravens (135), Dec. 7, 2009 309 GB (184) vs. Boston Yanks (125), Oct. 21, 1945 270 GB (151) at Oakland (119), Oct. 24, 1976 269 GB (146) at L.A. Rams (123), Dec. 3, 1950 264 GB (94) vs. Brooklyn Tigers (170), Sept. 17, 1944 5 vs. Minnesota, Dec. 21, 2006 5 vs. Tampa Bay, Dec. 1, 1985		
310 GB (175) vs. Batimore Ravens (135), Dec. 7, 2009 309 GB (184) vs. Boston Yanks (125), Oct. 21, 1945 270 GB (151) at Oakland (119), Oct. 24, 1976 269 GB (146) at L.A. Rams (123), Dec. 3, 1950 264 GB (94) vs. Brooklyn Tigers (170), Sept. 17, 1944 3 vs. Minnesota, Dec. 21, 2006 5 vs. Tampa Bay, Dec. 1, 1985		
270 GB (151) at Oakland (119), Oct. 24, 1976 269 GB (146) at L.A. Rams (123), Dec. 3, 1950 264 GB (94) vs. Brooklyn Tigers (170), Sept. 17, 1944 vs. Chicago Cardinals, Nov. 18, 1934 3 vs. Minnesota, Dec. 21, 2006 5 vs. Tampa Bay, Dec. 1, 1985		*0 vs. New York Giants, Oct. 1, 1933
269 GB (146) at L.A. Rams (123), Dec. 3, 1950 3 vs. Minnesota, Dec. 21, 2006 5 vs. Tampa Bay, Dec. 1, 1985		
264 GB (94) vs. Brooklyn Tigers (170), Sept. 17, 1944 5 vs. Tampa Bay, Dec. 1, 1985		
* — holds or shares NFL record at Detroit, Oct. 17, 2004		
	* — holds or shares NFL record	at Detroit, Oct. 17, 2004

* — holds or shares NFL record

PACKERS VS. NFL AT LAMBEAU FIELD (208-112-4, .649)											
Ari./StL Cardinals 7	0	0	1.000	Houston Texans 0	-1	0	.000	Philadelphia Eagles 8	4	0	.667
Atlanta Falcons5	4	0	.555	Ind./Bal. Colts 7	3	0	.700	Pittsburgh Steelers 2	3	0	.400
Baltimore Ravens3	0	0	1.000	Jacksonville Jaguars 1	- 1	0	.500	StL/L.A. Rams9	5	0	.643
Buffalo Bills3	1	0	.750	Kansas City Chiefs 0	3	0	.000	San Diego Chargers 3	1	0	.750
Carolina Panthers 3	2	0	.600	Miami Dolphins 2	3	0	.400	San Francisco 49ers12	4	0	.750
Chicago Bears32	22	0	.593	Minnesota Vikings21	17	-1	.551	Seattle Seahawks 6	1	0	.857
Cincinnati Bengals 4	1	0	.800	New England Patriots 1	- 1	0	.500	Tampa Bay Buccaneers16	5	0	.762
Cleveland Browns 2	1	0	.667	New Orleans Saints 4	- 1	0	.800	Ten. Titans/Hou. Oilers 2	4	0	.333
Dallas Cowboys 7	1	0	.875	New York Giants 4	5	0	.444	Washington Redskins5	2	0	.714
Denver Broncos 4	0	0	1.000	New York Jets 1	3	0	.250	NOTE: Figures include regular	r-sea	ason	and
Detroit Lions30	10	3	.744	Oakland/L.A. Raiders 4	3	0	.571	postseason contests.			



Phil Bengtson

Fewest First Downs Allowed, Rushing, Season

40 1939 (12 games) 56 1944 (10 games) 58 1982 (9 games)

Most First Downs Allowed, Rushing, Season

171 1983 (16 games) 162 1979 (16 games) 140 1977 (14 games) 1981 (16 games)

53 1940 (11 games)

Fewest First Downs Allowed, Rushing, Game

*0 vs. New York Giants, Oct. 1, 1933 at Philadelphia, Nov. 11, 1962

vs. Detroit, Dec. 3, 1972

vs. Chicago Bears, Dec. 11, 1994 1 Several times, last:

vs. Jacksonville, Oct. 28, 2012

Fewest First Downs Allowed, Passing, Season

49 1941 (11 games)

1944 (10 games) Most First Downs Allowed, Passing, Season

*246 2011 (16 games) 188 1995 (16 games) 191 2012 (16 games) 187 1983 (16 games)

Fewest First Downs Allowed, Passing, Game

*0 vs. Chicago Bears, Sept. 25, 1932

vs. New York Giants, Oct. 2, 1932

vs. New York Giants, Oct. 1, 1933

vs. Chicago Cardinals, Nov. 18, 1934

vs. Chicago Bears, Sept. 28, 1941 at New York Giants, Nov. 19, 1944

Fewest First Downs Allowed, By Penalty, Season

4 1943 (10 games) 7 1955 (12 games)

6 1940 (11 games) 1967 (14 games) Most First Downs Allowed, By Penalty, Season

44 2007 (16 games) 34 2012 (16 games) 36 2009 (16 games) 33 2008 (16 games)

34 2004 (16 games)

NET YARDS RUSHING AND PASSING

Fewest Yards Allowed, Season

1,913 1933 (13 games) 2,299 1937 (11 games)

2,091 1935 (12 games)

Most Yards Allowed, Season 6,585 2011 (16 games) 5,782 1980 (16 games)

6,403 1983 (16 games)

Fewest Yards Allowed, Game

33 at Boston Yanks, Nov. 18, 1945 50 vs. Chicago Cardinals, Nov. 18, 1934

54 at Philadelphia, Nov. 11, 1962

Most Yards Allowed, Game

611 at Los Angeles Rams, Dec. 16, 1956

599 at Los Angeles Rams, Dec. 8, 1957

594 at Chicago Bears, Dec. 7, 1980

RUSHING DEFENSE

Fewest Attempts Allowed, Rushing, Season

275 1982 (9 games) 350 1943 (10 games)

1960 (12 games) 333 1939 (11 games)

Most Attempts Allowed, Rushing, Season

639 1979 (16 games) 597 1983 (16 games) 620 1978 (16 games)

Fewest Yards Allowed, Rushing, Season

932 1982 (9 games) 1,112 1943 (10 games)

1,040 1940 (11 games)

Most Yards Allowed, Rushing, Season

2,885 1979 (16 games)

2,619 1956 (12 games)

2,641 1983 (16 games)

* - holds or shares NFL record

CARRIED OFF THE FIELD

The Packers played a major role in launching the football tradition of carrying a coach off the field after a significant victory. The Packers lifted Vince Lombardi after at least five games (believed to be an NFL record). His players carried him (1) after his first NFL victory, a 9-6 win in his Packers debut, in Green Bay, Sept. 27, 1959, vs. Chicago; (2) after his first NFL championship, a 37-0 win over the Giants in Green Bay, Dec. 31, 1961; (3) after his third NFL championship, a 23-12 win over the Browns in Green Bay, Jan. 2, 1966; (4) after his fourth NFL championship, a 34-27 win over the Cowboys at the Cotton Bowl in Dallas, Jan. 1, 1967; and (5) after his last game as Packers head coach, a 33-14 win over the Raiders in Super Bowl II at Miami's Orange Bowl, Jan. 14, 1968.

Nearly 30 years later, the Packers carried Mike Holmgren (below) off the field after a 35-21 win over New England in Super Bowl XXXI at the Louisiana Superdome



TEAM RECORDS

Fewest Yards Allowed, Rushing, Game

- -7 vs. Philadelphia, Sept. 15, 1940
- 12 at Boston Yanks, Nov. 18, 1945
- at Chicago Cardinals, Nov. 10, 1946 13 vs. Carolina, Dec. 12, 1999
- at Chicago Bears, Sept. 25, 2011

Fewest Touchdowns Allowed, Rushing, Season (since 1932)

- 4 1932 1933
 - 1962

Most Touchdowns Allowed, Rushing, Season

- 28 1983 24 1950
 - 1953 1958

Most Touchdowns Allowed, Rushing, Game

- 5 at Chicago Bears, Nov. 6, 1955 at Chicago Bears, Dec. 7, 1980
- vs. Carolina Panthers, Nov. 30, 2008
- 4 Several times, last: at Houston Oilers, Sept. 4, 1983

PASSING DEFENSE

Seasons Leading League, Fewest Yards Allowed

*10 1947-48, 1962, 1964-68, 1996, 2005

Most Consecutive Seasons Leading League, Fewest Yards Allowed *5 1964-68

Fewest Attempts Allowed, Passing, Season

173 1934 (13 games) 191 1935 (12 games) 179 1933 (13 games)

Most Attempts Allowed, Passing, Season

637 2011 (16 games) 605 1994 (16 games) 616 1995 (16 games)

Fewest Completions Allowed, Season

61 1935 (12 games) 48 1933 (13 games) 56 1934 (13 games)

Fewest Completions Allowed, Game

- *O vs. Chicago Cardinals, Nov. 18, 1934
- 1 Several times, last:

at New York Giants, Nov. 19, 1944

Most Completions Allowed, Season

390 2011 (16 games) 341 2001 (16 games) 351 1995 (16 games)

Fewest Yards Allowed, Net Passing, Season

676 1934 (13 games) 837 1935 (12 games) 711 1933 (13 games)

Most Yards Allowed, Net Passing, Season

*4,796 2011 (16 games) 3,663 2004 (16 games)

3,762 1983 (16 games)

Fewest Yards Allowed, Net Passing, Game

- -6 at Chicago Cardinals, Nov. 29, 1934
 - -1 vs. Dallas Cowboys, Oct. 24, 1965
- 0 vs. Chicago Cardinals, Nov. 18, 1934

Most Yards Allowed, Net Passing, Game

502 vs. Detroit Lions, Jan. 1, 2012

472 at Pittsburgh Steelers, Dec. 20, 2009

449 at Philadelphia Eagles, Dec. 5, 2004

Lowest Completion Percentage Allowed, Season

26.82 1933 (179 att., 48 comp.)

31.94 1935 (191 att., 61 comp.)

32.37 1934 (173 att., 56 comp.)

Highest Completion Percentage Allowed, Season

63.45 1989 (476 att., 302 comp.)

61.22 2011 (637 att., 390 comp.) 60.62 2004 (518 att., 314 comp.)

Fewest Touchdowns Allowed, Passing, Season (since 1932)

3 1932 (14 games)

6 1938 (11 games)

1934 (13 games) 1946 (11 games) Most Touchdowns Allowed, Passing, Season

33 2004 (16 games) 29 2009 (16 games)

31 1986 (16 games) 2011 (16 games) Most Touchdowns Allowed, Passing, Game

6 at Minnesota, Sept. 28, 1986

SACKS BY

First recorded as team statistic in 1963

Most Sacks, Season

52 2001 (16 games) 48 1978 (16 games) 50 1998 (16 games) 1985 (16 games)

Fewest Sacks, Season

19 1971 (14 games) 25 1973 (14 games)

20 1982 (9 games)

Most Sacks, Game

- 9 vs. Dallas Cowboys, Oct. 24, 1965
 - vs. San Francisco, Nov. 1, 1998
- at Chicago Bears, Jan. 2, 2005
- 8 Several times, last:

vs. Los Angeles Raiders, Dec. 26, 1993

* - holds or shares NFL record

PA	CKERS IN I	NFL RANK	INGS,	1932-2	2012									
	OFFENSE	DEFENSE	NFL		OFFENS	SE DE	FENSE	NFL		OF	FENSE	DE	FENSI	NFL
Year	Tot Ru Pa	Tot Ru Pa	Teams	Year	Tot Ru I	a Tot	Ru Pa	Teams	Year	Tot	Ru Pa	Tot	Ru Pa	<u>Teams</u>
2012	13 20 9	11 17 11	32	1984	6 13	9 16	20 8	28	1957	9	11 6	11	11 10	0 12
2011	3 27 3	32 14 32	32	1983	2 21	2 28	26 24	28	1956	5	10 2	12	12 !	9 12
2010	9 24 5	5 18 5	32	1982	12 12	14 8	6 12	28	1955	7	5 8	6	12	4 12
2009	6 14 7	2 1 5	32	1981	23 26	14 9	19 10	28	1954	8	8 9	10	9	8 12
2008	8 17 8	20 26 12	32	1980	14 22	8 25	24 23	28	1953	9	6 10	9	9	7 12
2007	2 21 2	11 14 12	32	1979	25 21	16 23	28 13	28	1952	5	9 2	7	5	5 12
2006	9 23 8	12 13 17	32	1978	24t 24 2	23 19	22 16	28	1951	6	12 2	11	10 10	0 12
2005	18 30 7	7 23 1	32	1977	27 27 2	22 18	24 5	28	1950	12	9 11	11	7 1	3 13
2004	3 10 3	25 14 25	32	1976	26 24 2	21 14	20 5	28	1949	9	4 10	7	8	5 10
2003	4 3 16	17 10 23	32	1975	23 26	18 16	22 10	26	1948	9	5 9	5	7	1 10
2002	12 12 10	12 21 3	32	1974	21 19	17 6	8 7	26	1947	4	2 7	1	5	1 10
2001	6 21 3	12 16 15	31	1973	25 12 2	24 10	13 11	26	1946	8	1 10	3	7	2 10
2000	15 23 8	15 8 19	31	1972	22 7 2	25 2	2 8	26	1945	5	5 6	10	8 1	0 10
1999	9 21 7	19 22 18	31	1971	16 42	24 13	10 17	26	1944	2	4 4	5	4	4 10
1998	5 25 3	4 4 10	30	1970	23 16 2	24 16	19 13	26	1943	2	3 2	4	3 4	4 8
1997	4 12 3 5 11 5	7 20 8	30	1969	11 8	11 4	12 4	16	1942	2	5 1	8	7	7 10
1996			30	1968	10 10	10 3	9 1	16	1941	2	3 2	5	5	5 10
1995 1994	7 26 3 9 19 9	14 7 21 6 3 15	30 28	1967	9 2	1 1	13 1	16	1940	1	2 3	3	3	8 10
1994	19 22 18	2 8 7	28	1966	8 8	6 3	6 1	15	1939	3	3 2	6	3 !	9 10
1993	15 21 9	23 16 23	28	1965	12 10	11 3	13 1	14	1938	1	3 2	6	3	8 10
1992	24 22 19	10 7 17	28	1964	5 1	12 1	3 1	14	1937	- 1	3 2	6	3	8 10
1991	20 26 8	22 20 22	28	1963	6 2	7 2	3 2	14	1936	3	4 1	3	3	8 9
1989	6 20 5	16 19t 13	28	1962	4 1	10 2	5 1	14	1935	2	3 1	5	4	2 9
1989	24 26 13	7 20 5	28	1961	4 1	9 6	7 4	14	1934	6	7 1	6	5	8 11
1987	22 18 25	14 18 13	28	1960	4 2	7 8	3 10	13	1933	4	5 3	2	4	3 10
1986	18 23 14	12 21 5	28	1959	6 3	8 3	7 2	12	1932	4	3 3			8
1985	12 11 15	12 16 13	28	1958	11 10	8 11	11 10	12						

Most Opponent Yards Lost Attempting to Pass, Season+ 383 1985 (16 games)

443 1952 (12 games) 386 1978 (16 games)

-since 1947

Fewest Opponent Yards Lost Attempting to Pass, Season+ 80 1955 (12 games)

75 1956 (12 games)

78 1958 (12 games)

-since 1947

INTERCEPTIONS BY

Seasons Leading League

10 1940, 1942-43, 1947, 1955, 1957, 1962, 1965, 2009, 2011

Most Consecutive Seasons Leading League

2 1942-43

Most Passes Intercepted By, Season

42 1943 (10 games)

40 1940 (11 games)

33 1942 (11 games)



Henry Jordan, Willie Davis

Fewest Passes Intercepted By, Season

8 2004 (16 games)

10 2005 (16 games)

11 1976 (14 games)

12 1960 (12 games) 1982 (9 games)

Most Passes Intercepted By, Game

*9 at Detroit, Oct. 24, 1943

7 at Cleveland Rams, Oct. 30, 1938

at Cleveland Rams, Nov. 8, 1942

at Cleveland Rams, Nov. 12, 1944

vs. Los Angeles Rams, Oct. 17, 1948 Most Touchdowns, Returning Interceptions, Season

6 1966 (14 games)

2008 (16 games)

Most Touchdowns, Returning Interceptions, Game

2 vs. New York Giants, Sept. 29, 1935

at Pittsburgh Pirates, Nov. 24, 1935

vs. Detroit, Oct. 7, 1945

vs. Chicago Bears, Oct. 1, 1950

vs. Baltimore Colts, Sept. 10, 1966

vs. Atlanta, Oct. 23, 1966

vs. New Orleans, Dec. 2, 1973

vs. New Orleans, Oct. 9, 2005

at Chicago Bears, Dec. 31, 2006

at Detroit, Sept. 14, 2008

vs. Indianapolis, Oct. 19, 2008

at San Diego, Nov. 6, 2011

Most Touchdowns, Returning Interceptions, Both Teams, Game

GB (0) at Baltimore Colts (3), Nov. 5, 1950

Several times, last:

GB (2) at San Diego (0), Nov. 6, 2011

PUNT RETURNS

Fewest Opponent Punt Returns, Season

13 1967 (14 games) 18 1944 (10 games) 1969 (14 games)

Most Opponent Punt Returns, Season

55 2006 (16 games) 53 1977 (14 games)

54 1987 (15 games)

Fewest Yards Allowed, Punt Returns, Season

*22 1967 (14 games)

66 1968 (14 games)

62 1969 (14 games)

Most Yards Allowed, Punt Returns, Season

*932 1949 (12 games)

511 1981 (16 games)

564 1951 (12 games)

Lowest Average Allowed, Punt Returns, Season

1.69 1967 (13 returns, 22 yards)

3.44 1969 (18 returns, 62 yards)

3.47 1968 (19 returns, 66 yards)

Highest Average Allowed, Punt Returns, Season

18.64 1949 (50 returns, 932 yards)

14.84 1951 (38 returns, 564 yards)

13.94 1941 (31 returns, 432 yards)

Most Touchdowns Allowed, Punt Returns, Season

3 1949 (12 games)

Most Touchdowns Allowed, Punt Returns, Game

2 at Detroit, Nov. 22, 1951

KICKOFF RETURNS

Fewest Opponent Kickoff Returns, Season

22 1948 (12 games)

29 1949 (12 games)

28 1946 (11 games)

Most Opponent Kickoff Returns, Season

83 2002 (16 games)

82 2003 (16 games)

80 2009 (16 games) 79 2004 (16 games)

78 1983 (16 games)

1997 (16 games)

Fewest Yards Allowed, Kickoff Returns, Season

583 1949 (12 games) 611 1948 (12 games)

606 1943 (10 games)

Most Yards Allowed, Kickoff Returns, Season

1.824 2009 (16 games) 1.707 2003 (16 games) 1.807 1998 (16 games) 1,687 2008 (16 games)

1,800 2002 (16 games)

Most Yards Allowed, Kickoff Returns, Game

304 at Chicago Bears, Nov. 9, 1952 (7 returns)

Lowest Average Allowed, Kickoff Returns, Season

15.81 1992 (57 returns, 901 yards)

16.04 1984 (73 returns, 1,171 yards) 16.90 1981 (70 returns, 1,183 yards)

Highest Average Allowed, Kickoff Returns, Season

27.77 1948 (22 returns, 611 yards)

25.73 1952 (51 returns, 1,312 yards)

24.67 1970 (36 returns, 888 yards)

Most Touchdowns Allowed, Kickoff Returns, Season

2 1940 (11 games) 1952 (12 games)

1985 (16 games) 1998 (16 games)

Most Touchdowns Allowed, Kickoff Returns, Game

2 vs. Chicago Bears, Sept. 22, 1940

at Chicago Bears, Nov. 9, 1952

at Los Angeles Rams, Nov. 24, 1985

* - holds or shares NFL record

TWO GREAT DEFENSIVE BACKS, TWO GOOD EYES

Bobby Dillon and Irv Comp, two of the leading interceptors in Packers history, had only two good eyes between them. Dillon, the team's all-time career leader with 52 thefts, played with a glass eye after suffering an accident in childhood. Comp, who established the single-season franchise record with 10 interceptions in 1943, also was blind in one eye.

FUMBLES

Fewest Opponent Fumbles, Season

12 1995 (16 games) 16 2000 (16 games) 15 1940 (11 games)

Most Opponent Fumbles, Season

45 1946 (11 games)

44 1975 (12 games)

1985 (16 games)

Most Opponent Fumbles, Game

9 at Philadelphia, Oct. 13, 1946

at San Diego, Sept. 24, 1978

8 at Pittsburgh Steelers, Nov. 23, 1941

vs. Detroit, Dec. 6, 1992

Most Opponent Fumbles Lost, Game 6 at Pittsburgh Steelers, Nov. 23, 1941

at San Diego, Sept. 24, 1978

5 Several times, last:

vs. Seattle, Oct. 15, 1978

TURNOVERS

Fewest Opponent Turnovers, Season

15 2004 (16 games) 23 1982 (9 games) 16 1995 (16 games) 1998 (16 games) 21 2005 (16 games) 2012 (16 games)

Most Opponent Turnovers, Season

54 1981 (16 games) 51 1943 (10 games) 52 1946 (11 games) 1947 (12 games)

Most Opponent Turnovers, Game

11 at San Diego, Sept. 24, 1978

10 at Pittsburgh Steelers, Nov. 23, 1941 at Detroit, Oct. 24, 1943 at Chicago Cardinals, Nov. 10, 1946

PENALTIES

Fewest Opponent Penalties, Season

50 1972 (14 games) 51 1943 (10 games)

1959 (12 games)

Most Opponent Penalties, Season

145 1984 (16 games) 122 2011 (16 games) 118 2007 (16 games) 123 2012 (16 games)

Fewest Opponent Penalties, Game

*0 at New York Giants, Nov. 11, 1934

at Chicago Cardinals, Nov. 28, 1935

at Boston Redskins, Nov. 8, 1936

at Detroit, Oct. 31, 1937

at Pittsburgh Steelers, Sept. 19, 1965

vs. Baltimore Colts. Sept. 10, 1966

at Detroit, Dec. 20, 1970 at Carolina, Dec. 14, 1997

Most Opponent Penalties, Game

vs. Brooklyn Tigers, Sept. 17, 1944

17 vs. Seattle, Oct. 21, 1984

16 vs. Chicago Cardinals, Sept. 13, 1936 at Atlanta, Dec. 26, 1982

MISCELLANEOUS

Most Blocked Kicks, Season

12 1974 (4 FGs, 4 punts, 4 PATs)

Most Safeties, Season

4 1985 (16 games)

3 1932 (14 games)

1973 (14 games)

1975 (14 games)

* - holds or shares NFL record

MEMORABLE VINCE LOMBARDI OUOTES

- There is no substitute for work: it is the price of success.
- Fatigue makes cowards of us all; high physical condition is vital to victory.
- Two or three plays in a game spell victory or defeat; you never know when that play is coming up.
- A winning football team must avoid mistakes with a passion; treat mistakes with a vengeance.
- The harder a man works, the harder it is to surrender. The goal line is the moment of truth;
- there is no room for a timid person
- Every play must be considered a game breaker.
- Physical pressure on an opponent is necessary; mental pressure will make him crack
- Desire is a hate for your opponent.
- Football is a game of inches and inches make a champion.
- Defeat must be admitted before it
- If two teams are the same in physical ability, it is the team with pride that rakes in the chips.
- Desire is cold fury burning within a man.
- Every man must leave the field with the feeling that every spectator is convinced they have seen the best player in the country.
- Pride is what causes a winning team performance.

- Maybe winning isn't everything, but it sure comes way ahead of whatever
- On the goal line, the defense must attack.
- Pursuit is an all-out effort on defense. Our greatest glory is not in never falling, but in rising every time we fall. If the defense is scattered all over the field, it means that they are either confused, tired, or without desire.
- Want it; desire it; earn it; take it.
- Anything is ours providing we're willing to pay the price.
- You must forget about being cautious or you are licked before you start.
- Mental attitude is 75 percent of winning.
- You need fear nothing as long as you are aggressive and keep going.
- Football desire is built on pride and effort forged by raw combat.
- We have been accused of playing mean, vicious, hungry football. It has been said we only play to win. How else is there to play?
- You never lose a game if your opponent doesn't score.
- Winning is a habit.
- Covering kicks is football's biggest test of courage.
- Good fellows are a dime a dozen; aggressive leaders are priceless.
- You must force things to happen; you must grab the initiative.

- You win games with aggressiveness and precise execution, not gimmicks.
- Desire is a constant thing.
- Confidence is contagious; so is a lack of confidence.
- Pursuit is the shortest course to the ball carrier and arriving there in bad humor
- You will find the extent of a man's determination on the goal line.



Regular-Season Games Only

SERVICE

Most Games Played

- 120 Brett Favre, 1991-2010
- 102 Donald Driver, 1999-2012
- 93 William Henderson, 1995-2006
- 84 Rob Davis, 1997-2007
- 83 Chad Clifton, 2000-11

SCORING

Most Points, Career

- 581 Ryan Longwell, 1997-2011
- 388 Mason Crosby, 2007-12
- 304 Chris Jacke, 1989-99

Most Points, Game

- 33 Paul Hornung, GB vs. BalC, Oct. 8, 1961 28 Paul Hornung, GB vs. Min., Sept. 16, 1962
- 24 Three times, last: DeAngelo Williams, Car. at GB, Nov. 30, 2008

Most Field Goals, Career

- 122 Ryan Longwell, 1997-2011
- 72 Mason Crosby, 2007-12
- 59 Chris Jacke, 1989-99

Most Field Goals, Game

- 5 Chris Jacke, GB vs. SF, Oct. 14, 1996
- 4 Several times, last: Mason Crosby, GB vs. Oak., Dec. 11, 2011

Longest Field Goals

- 63 David Akers, SF at GB, Sept. 9, 2012
- Josh Brown, Sea. at GB, Oct. 5, 2003
- Efren Herrera, Sea. at GB, Nov. 1, 1981 Mason Crosby, GB vs. ChiB, Sept. 13, 2012
- Fred Cox, Min. at GB, Dec. 5, 1965 Donald Igwebuike, TB at GB, Sept. 11, 1988 Chris Jacke, GB vs. LARm, Sept. 9, 1990 Chris Jacke, GB vs. SF, Oct. 14, 1996 James Tuthill, Was. at GB, Oct. 20, 2002 Ryan Longwell, GB vs. Ten., Oct. 11, 2004 Mason Crosby, GB vs. Phi., Sept. 9, 2007 Mason Crosby, GB vs. ChiB, Nov. 16, 2008 Dan Carpenter, Mia. at GB, Oct. 17, 2010

RUSHING

Most Yards, Career

- 4,507 Ahman Green, 1998-2009
- 2,315 Dorsey Levens, 1994-2001
- 2,285 Jim Taylor, 1958-66

Most Yards, Game

- 218 Ahman Green, GB vs. Den., Dec. 28, 2003
- 210 Adrian Peterson, Min. at GB, Dec. 2, 2012
- 205 Gale Sayers, ChiB at GB, Nov. 3, 1968
- Walter Payton, ChiB at GB, Oct. 30, 1977
 192 Walter Payton, ChiB at GB, Nov. 3, 1985 Ahman Green, GB vs. Phi., Nov. 10, 2003

Longest Run from Scrimmage (All TDs)

- 98 Ahman Green, GB vs. Den., Dec. 28, 2003
- 90 Ahman Green, GB vs. DalC, Oct. 24, 2004
- 84 Jim Taylor, GB vs. Det., Nov. 8, 1964

Most Rushing Touchdowns, Game

- Bobby Douglass, ChiB at GB, Nov. 4, 1973 Dorsey Levens, GB vs. Ari., Jan. 2, 2000 DeAngelo Williams, Car. at GB, Nov. 30, 2008
- 3 Several times, last: Ahman Green, GB vs. Was., Oct. 20, 2002

PASSING

Most Yards, Career

- 28,240 Brett Favre, 1991-2010
- 10,726 Aaron Rodgers, 2005-12
- 6,583 Bart Starr, 1957-71

Most Yards, Game

- 520 Matthew Stafford, Det. at GB, Jan. 1, 2012
- 480 Matt Flynn, GB vs. Det., Jan. 1, 2012 448 Marc Bulger, StLR at GB, Nov. 29, 2004
- 446 Drew Brees, NO at GB, Sept. 30, 2012
- 442 Randall Cunningham, Min. at GB, Oct. 5, 1998

Most Touchdown Passes, Career

- 214 Brett Favre, 1991-2010
- 89 Aaron Rodgers, 2005-12
- 40 Bart Starr, 1957-71

Most Touchdown Passes, Game

- 6 Matt Flynn, GB vs. Det., Jan. 1, 2012
- Several times, last: Matthew Stafford, Det. at GB, Jan. 1, 2012

Longest Pass Completion (All TDs)

- 93 Aaron Rodgers to Jordy Nelson, GB vs. StLR, Oct. 16, 2011
- 89 Don Horn to Carroll Dale, GB vs. Atl., Sept. 27, 1970
- Jim McMahon to Willie Gault, ChiB at GB, Dec. 4, 1983 Vinny Testaverde to Willie Drewrey, TB at GB, Sept. 15, 1991

PASS RECEIVING

Most Receptions, Career

- 363 Donald Driver, 1999-2012
- 213 Antonio Freeman, 1995-2003
- 205 Greg Jennings, 2006-12

Most Receptions, Game

- 15 Kellen Winslow, SD at GB, Oct. 7, 1984
- 13 Frank Sanders, Ari. at GB, Jan. 2, 2000
- 12 Vince Workman, GB vs. Min., Sept. 6, 1992

Most Yards Receiving, Career

- 5,000 Donald Driver, 1999-2012
- 3,477 Antonio Freeman, 1995-2003
- 3,330 James Lofton, 1978-93

Most Yards Receiving, Game

- 244 Calvin Johnson, Det. at GB, Jan. 1, 2012
- 220 Don Beebe, GB vs. SF, Oct. 14, 1996
- 208 Jim Phillips, LARm at GB, Nov. 16, 1958

Most Receiving Touchdowns, Career 36 Antonio Freeman, 1995-2003

- Donald Driver, 1999-2012
- 23 Greg Jennings, 2006-12
- 20 Sterling Sharpe, 1988-94

Most Receiving Touchdowns, Game

3 Several times, last: Jordy Nelson, GB vs. Det., Jan. 1, 2012

INTERCEPTIONS BY

Most Interceptions, Career

- 23 Darren Sharper, 1997-2010
- 15 Charles Woodson, 1998-2012
- 14 LeRoy Butler, 1990-2001

Most Interceptions By, Game 3 Several times, last: Tom Flynn, GB vs. Det., Oct. 28, 1984

Longest Interception Return (All TDs)

- 99 Aaron Rouse, GB vs. Ind., Oct. 19, 2008
 - Willie Alexander, HouO at GB, Sept. 25, 1977 Nick Barnett, GB vs. NO, Oct. 9, 2005
- LeRoy Butler, GB vs. SD, Sept. 15, 1996 Mike McKenzie, GB vs. ChiB, Dec. 7, 2003

Most Touchdowns on Interceptions, Game

1 Several times, last: Charles Woodson, GB vs. Den., Oct. 2, 2011

PUNTING

Longest Punt

- 90 Don Chandler, GB vs. SF, Oct. 10, 1965
- 84 Brian Moorman, Buf. at GB, Dec. 22, 2002
- 77 Mike Mercer, Min. at GB, Sept. 16, 1962

PUNT RETURNS

Longest Punt Return (All TDs)

- 95 Carl Pickens, Cin. at GB, Sept. 20, 1992
- Jacquez Green, TB at GB, Sept. 13, 1998
- Tramon Williams, GB vs. Car., Nov. 18, 2007
- 90 Phillip Epps, GB vs. TB, Oct. 2, 1983

Most Touchdowns on Punt Returns, Game

1 Several times, last: Randall Cobb, GB vs. SF, Sept. 9, 2012

KICKOFF RETURNS

Longest Kickoff Return (All TDs)

- 108 Randall Cobb, GB vs. NO, Sept. 8, 2011
- 103 Herb Adderley, GB vs. BalC, Nov. 18, 1962101 Terry Fair, Det. at GB, Sept. 6, 1998

Roell Preston, GB vs. Min., Oct. 5, 1998 Most Touchdowns on Kickoff Returns, Game

1 Several times, last: Randall Cobb, GB vs. NO, Sept. 8, 2011

SACKS Became an official NFL individual statistic in 1982 Most Sacks. Game

- 5.0 Vonnie Holliday, GB vs. Buf., Dec. 22, 2002 Antwan Odom, Cin. at GB, Sept. 20, 2009
- 4.5 Bryce Paup, GB vs. TB, Sept. 15, 1991
- 4.0 Doug Martin, Min. at GB, Oct. 23, 1983 Alphonso Carreker, GB vs. TB, Dec. 1, 1985

THE LAST TIME

Regular-Season Games Only

RUSHING

200 Yards Rushing, Individual

BY PACKERS — Ahman Green, Dec. 28, 2003, vs. Denver (218 yards)

BY OPPONENT — Adrian Peterson, Dec. 2, 2012, vs. Minnesota (210 yards)

100 Yards Rushing, Individual

BY PACKERS — Brandon Jackson, Oct. 10, 2010, at Washington (115 yards)

BY OPPONENT — Adrian Peterson, Dec. 30, 2012, at Minnesota (199 yards)

100 Yards Rushing, Individual, One Half

BY PACKERS — Ryan Grant, Oct. 25, 2009, at Cleveland Browns (100 yards in second half)

BY OPPONENT — Adrian Peterson, Dec. 30, 2012, at Minnesota (108 yards in second half)

100 Yards Rushing and Receiving, Individual

BY PACKERS — Never

BY OPPONENT — Darrin Nelson, Nov. 13, 1983, at Minnesota (119 yards rushing, 137 receiving)

Two 100-Yard Rushers

BY PACKERS — Ryan Grant (106 yards) and DeShawn Wynn (106), Dec. 28, 2008, vs. Detroit

BY OPPONENT — Tony Dorsett (149 yards) and Robert Newhouse (101), Nov. 12, 1978, vs. Dallas at Milw.

Four Touchdowns Rushing, Individual

BY PACKERS — Dorsey Levens, Jan. 2, 2000, vs. Arizona (8, 1, 5, 1 yards)

BY OPPONENT — DeAngelo Williams, Nov. 30, 2008, vs. Carolina (1, 1, 1, 1 yards)

Three Touchdowns Rushing, Individual

BY PACKERS — Ahman Green, Oct. 20, 2002, vs. Washington (24, 2, 8 yards)

BY OPPONENT — DeAngelo Williams, Nov. 30, 2008, vs. Carolina (1, 1, 1, 1 yards)

Two Touchdowns Rushing, Individual

BY PACKERS — Ryan Grant, Dec. 23, 2012, vs. Tennessee (7, 9 yards)

BY OPPONENT — Arian Foster, Oct. 14, 2012, at Houston Texans (1, 1 yards)

PASSING

400 Yards Passing, Individual

BY PACKERS — Matt Flynn, Jan. 1, 2012, vs. Detroit (480 yards) BY OPPONENT — Drew Brees, Sept. 30, 2012, vs. New Orleans (446 yards)

300 Yards Passing, Individual

BY PACKERS — Aaron Rodgers, Dec. 30, 2012, at Minnesota (365 yards)

BY OPPONENT — John Skelton, Nov. 4, 2012, vs. Arizona (306 yards)

Five Touchdown Passes, Individual

BY PACKERS — Aaron Rodgers, Oct. 14, 2012, at Houston Texans (41, 6, 21, 1, 48, 18 yards)

BY OPPONENT — Matthew Stafford, Jan. 1, 2012, vs. Detroit (8, 13, 2, 5, 12 yards)

Four Touchdown Passes, Individual

BY PACKERS — Aaron Rodgers, Dec. 30, 2012, at Minnesota (3, 5, 8, 2 yards)

BY OPPONENT — Matthew Stafford, Jan. 1, 2012, vs. Detroit (8, 13, 2, 5, 12 yards)

Three Touchdown Passes, Individual

BY PACKERS — Aaron Rodgers, Dec. 30, 2012, at Minnesota (3, 5, 8, 2 yards)

BY OPPONENT — Christian Ponder, Dec. 30, 2012, at Minnesota (8, 2, 3 yards)

Six Interceptions Thrown, Individual

BY PACKERS — Tom O'Malley, Sept. 17, 1950, vs. Detroit BY OPPONENT — Don Horn, Sept. 26, 1971, vs. Denver at Milw.

Five Interceptions Thrown, Individual

BY PACKERS — Brett Favre, Oct. 30, 2005, at Cincinnati BY OPPONENT — Rich Gannon, Oct. 28, 1990, vs. Minnesota at Milw.

Four Interceptions Thrown, Individual

BY PACKERS — Brett Favre, Dec. 25, 2005, vs. Chicago Bears BY OPPONENT — Jay Cutler, Sept. 13, 2012, vs. Chicago Bears

RECEIVING

10 or More Receptions, Individual

BY PACKERS — Donald Driver, Nov. 22, 2007, at Detroit (10 receptions)

BY OPPONENT — Calvin Johnson, Dec. 9, 2012, vs. Detroit (10 receptions)

200 Yards Receiving, Individual

BY PACKERS — Javon Walker, Sept. 26, 2004, at Indianapolis (200 yards)

BY OPPONENT — Reggie Wayne, Oct. 7, 2012, at Indianapolis (212 yards)

100 Yards Receiving, Individual

BY PACKERS — Greg Jennings, Dec. 30, 2012, at Minnesota (120 yards)

BY OPPONENT — Calvin Johnson, Dec. 9, 2012, vs. Detroit (118 yards)

100 Yards Receiving, One Half, Individual

BY PACKERS — James Jones, Oct. 9, 2011, at Atlanta (132 yards in second half)

BY OPPONENT — Reggie Wayne, Oct. 7, 2012, at Indianapolis (108 yards in second half)

Two 100-Yard Receivers

BY PACKERS — Jordy Nelson (121 yards) and Randall Cobb (102 yards), Oct. 14, 2012, at Houston Texans

BY OPPONENT — Calvin Johnson (244 yards) and Brandon Pettigrew (116), Jan. 1, 2012, vs. Detroit





Nels

Four Touchdown Receptions, Individual

BY PACKERS — Sterling Sharpe, Nov. 24, 1994, at Dallas Cowboys (1, 36, 30, 5 yards) BY OPPONENT — Never

Three Touchdown Receptions, Individual

BY PACKERS — James Jones, Dec. 16, 2012, at Chicago Bears (29, 8, 6 yards)

BY OPPONENT — Vincent Jackson, Nov. 6, 2011, at San Diego (23, 5, 29 yards)

Two Touchdown Receptions, Individual

BY PACKERS — Greg Jennings, Dec. 30, 2012, at Minnesota (3, 5 yards)

BY OPPONENT — Golden Tate, Sept. 24, 2012, at Seattle (41, 24 yards)

RUSHING & RECEIVING

Two 100-Yard Rushers and Two 100-Yard Receivers

BY PACKERS — Ryan Grant (106 yards) and DeShawn Wynn (106) rushing, Donald Driver (111) and Greg Jennings (101) receiving, Dec. 28, 2008, vs. Detroit*

BY OPPONENT - Never

*First time in NFL history

INTERCEPTIONS

Four Interceptions, Individual

BY PACKERS — Willie Buchanon, Sept. 24, 1978, at San Diego BY OPPONENT — Never

Three Interceptions, Individual

BY PACKERS — Tom Flynn, Oct. 28, 1984, vs. Detroit
BY OPPONENT — Vencie Glenn, Dec. 27, 1992, at Minnesota

Two Interceptions, Individual

BY PACKERS — Morgan Burnett, Dec. 2, 2012, vs. Minnesota BY OPPONENT — Jason David, Nov. 24, 2008, at New Orleans

Interception Returned for Touchdown

BY PACKERS — M.D. Jennings, Nov. 18, 2012, at Detroit (72 yards)
BY OPPONENT — Kyle Arrington, Dec. 19, 2010, at New England
(36 yards)

TOUCHDOWNS

Five Touchdowns, Individual

BY PACKERS — Paul Hornung, Dec. 12, 1965, at Baltimore Colts (2-, 9-, 3-yard runs; 50-, 65-yard receptions)
BY OPPONENT — Never

Four Touchdowns, Individual

BY PACKERS — Dorsey Levens, Jan. 2, 2000, vs. Arizona (8-, 1-, 5-, 1-yard runs)

BY OPPONENT — Deangelo Williams, Nov. 30, 2008, vs. Ca

BY OPPONENT — DeAngelo Williams, Nov. 30, 2008, vs. Carolina (1-, 1-, 1-, 1-yard runs)

Three Touchdowns, Individual

BY PACKERS — James Jones, Dec. 16, 2012, at Chicago Bears (29-, 8-, 6-yard receptions)

BY OPPONENT — Vincent Jackson, Nov. 6, 2011, at San Diego (23-, 5-, 29-yard receptions)

FIELD GOALS/PATS

Five Field Goals Made, Individual

BY PACKERS — Ryan Longwell, Sept. 24, 2000, at Arizona (38, 47, 48, 37, 22 yards)

BY OPPONENT — Jason Hanson, Nov. 27, 2003, at Detroit (42, 28, 49, 46, 32 yards)

Four Field Goals Made, Individual

BY PACKERS — Mason Crosby, Dec. 11, 2011, vs. Oakland (34, 38, 49, 33 yards)

BY OPPONENT — Ryan Succop, Dec. 18, 2011, at Kansas City (19, 32, 46, 20 yards)

60-Yard Field Goal

BY PACKERS — Never

BY OPPONENT — David Akers, Sept. 9, 2012, vs. San Francisco (63 yards)

50-Yard Field Goal

BY PACKERS — Mason Crosby, Oct. 23, 2011, at Minnesota (58 yards)

BY OPPONENT — Blair Walsh, Dec. 30, 2012, at Minnesota (54 yards)

Blocked Opponent Field-Goal Attempt

BY PACKERS — Johnny Jolly, Sept. 27, 2009, at St. Louis Rams (48-yard Josh Brown attempt)

BY OPPONENT — Jay Ratliff, Nov. 7, 2010, vs. Dallas Cowboys (54-yard Mason Crosby attempt)



Hornung

Two-Point Conversion

BY PACKERS — Jordy Nelson, Sept. 9, 2012, vs. San Francisco (pass from Aaron Rodgers)

BY OPPONENT — Donald Brown, Oct. 7, 2012, at Indianapolis (rush)

Point After Touchdown Missed

BY PACKERS — Mason Crosby, Dec. 11, 2011, vs. Oakland (blocked, fifth attempt)

BY OPPONENT — John Kasay, Oct. 3, 2005, at Carolina (blocked, second attempt)

Blocked Point After Touchdown

BY PACKERS — Cullen Jenkins, Oct. 3, 2005, at Carolina (John Kasay, second attempt)

BY OPPONENT — Desmond Bryant, Dec. 11, 2011, vs. Oakland (Mason Crosby, fifth attempt)

PUNTING

70-Yard Punt

BY PACKERS — Tim Masthay, Dec. 18, 2011, at Kansas City (71 yards)

BY OPPONENT — Jon Ryan, Sept. 24, 2012, at Seattle (73 yards)

60-Yard Punt

BY PACKERS — Tim Masthay, Oct. 28, 2012, vs. Jacksonville (65 yards)

BY OPPONENT — Dave Zastudil, Nov. 4, 2012, vs. Arizona (65 yards)

Blocked Punt

BY PACKERS — Davon House, Oct. 28, 2012, vs. Jacksonville (Bryan Anger, punter)

BY OPPONENT — Bryan Braman, Oct. 14, 2012, at Houston Texans (Tim Masthay, punter)

10 Punts, Individual

BY PACKERS — Jon Ryan, Nov. 19, 2006, vs. New England (10 punts; 459 yards)

BY OPPONENT — Chris Kluwe, Dec. 21, 2006, vs. Minnesota (10 punts; 434 yards)

No Punts

BY PACKERS — Dec. 17, 1989, at Chicago Bears BY OPPONENT — Nov. 22, 1981, at Tampa Bay

OTHER SPECIAL TEAMS

Kickoff Returned for Touchdown

BY PACKERS — Randall Cobb, Sept. 8, 2011, vs. New Orleans (108 yards)

BY OPPONENT — Jerry Azumah, Dec. 7, 2003, vs. Chicago Bears (88 yards)

/ETERANS

Punt Returned for Touchdown

BY PACKERS — Randall Cobb, Sept. 9, 2012, vs. San Francisco (75 yards)

BY OPPONENT — Darren Sproles, Sept. 8, 2011, vs. New Orleans (72 yards)

Blocked (Opponent) Field Goal Returned for Touchdown

BY PACKERS — Willie Buchanon, Dec. 17, 1972, at New Orleans (57 yards)

BY OPPONENT — Shawn Springs, Nov. 1, 1999, vs. Seattle (61 yards)

Blocked Punt Returned for Touchdown

BY PACKERS — Dezman Moses, Oct. 28, 2012, vs. Jacksonville (0 yards; Bryan Anger, punter)

BY OPPONENT — DeVier Posey, Oct. 14, 2012, at Houston Texans (0 yards; Tim Masthay, punter)



Fans congratulate Vince Lombardi after he won his debut as a head coach, Sept. 27, 1959.

Recovered Own Onside Kick Attempt

BY PACKERS — Jamari Lattimore, Oct. 21, 2012, at St. Louis Rams (Mason Crosby, kicker)

BY OPPONENT — Darrell Stuckey, Nov. 6, 2011, at San Diego (Nick Novak, kicker)

OTHER DEFENSE

Shutout Posted

BY PACKERS — Oct. 31, 2010, at N.Y. Jets (9-0) BY OPPONENT — Nov. 19, 2006, vs. New England (35-0)

Fumble Returned for Touchdown

BY PACKERS — Mike Daniels, Dec. 9, 2012, vs. Detroit (43 yards)
BY OPPONENT — Jermaine Phillips, Sept. 28, 2008, at Tampa Bay
(38 yards)

Safety Scored

BY PACKERS — Team, Jan. 3, 2010, at Arizona (Reggie Wells holding penalty in end zone)

BY OPPONENT — Rolando McClain, Dec. 11, 2011, vs. Oakland (Matt Flynn tackled)

Five Sacks, Individual

BY PACKERS — Vonnie Holliday, Dec. 22, 2002, vs. Buffalo BY OPPONENT — Antwan Odom, Sept. 20, 2009, vs. Cincinnati

Four Sacks, Individual

BY PACKERS — Kabeer Gbaja-Biamila, Jan. 2, 2005, at Chicago Bears

BY OPPONENT — Chris Clemons, Sept. 24, 2012, at Seattle

Three Sacks, Individual

BY PACKERS — Clay Matthews, Sept. 13, 2012, vs. Chicago Bears (3.5 sacks)

BY OPPONENT — Everson Griffen, Dec. 30, 2012, at Minnesota

MISCELLANEOUS

No Penalties

BY PACKERS — Dec. 25, 2011, vs. Chicago Bears BY OPPONENT — Dec. 14, 1997, at Carolina

Game Without Touchdown

BY PACKERS — Dec. 12, 2010, at Detroit BY OPPONENT — Oct. 16, 2011, vs. St. Louis

50 Points, Game

BY PACKERS — 55, Dec. 23, 2012, vs. Tennessee BY OPPONENT — 51, Nov. 24, 2008, at New Orleans

40 Points, Game

BY PACKERS — 55, Dec. 23, 2012, vs. Tennessee BY OPPONENT — 41, Jan. 1, 2012, vs. Detroit

500 Yards Total Offense

BY PACKERS — 550, Jan. 1, 2012, vs. Detroit BY OPPONENT — 575, Jan. 1, 2012, vs. Detroit

Tie Game

Green Bay 17, Denver 17, Sept. 20, 1987, at Milwaukee



Buchanon

PAC	KERS II	N WISCONSIN ATHLETIC HALL OF	FAME		
1951	_	Don Hutson, E/DB	1976	_	Vince Lombardi, Coach/GM
100		Clarke Hinkle, B	1978	_	Lisle Blackbourn, Coach
1955	-	Howard "Cub" Buck, T	1981	_	Ray Nitschke, LB
1957	_	Joseph "Red" Dunn, B			Bart Starr, QB
1960	-	Johnny "Blood" McNally, B	1988	_	Willie Davis, DE
1961	_	Earl "Curly" Lambeau, Coach & B	1990	_	Paul Hornung, B
1967	-31	Lavvie Dilweg, E	1993		Jerry Kramer, G
33 n		Arnie Herber, B	2001	_	Jim Taylor, FB
		Verne Lewellen, B	2003	_	Fuzzy Thurston, G
1970	-	Mike Michalske, G	2005		Reggie White, DE
1973	2	Tony Canadeo, B	2009	-	Bob Harlan, President & CEO
		Charles "Buckets" Goldenberg, G/B			

SCORING

						Ranking
Year	<u>Player</u>					NFC NFL
1921	Curly Lambeau	2	3	7	28	— 11t
1922	Curly Lambeau	3	1	3	24	— 14t
1923	Cub Buck		6	5	23	— 18
1924	Walter Voss	5	0	0	30	— 12t
1925	Myrt Basing		0	0	36	— 9t
	Marty Norton	6	0	0	36	— 9t
1926	Verne Lewellen	7	0	0	42	— 9
1927	Verne Lewellen	5	0	0	30	— 10t
1928	Verne Lewellen	9	0	0	54	— 2
1929	Verne Lewellen	8	0	0	48	— 6
1930	Verne Lewellen	9	0	0	54	— 2
1931	Johnny (Blood) McNally		0	0	84	- 1
1932		4	0	0	24	— 6t
	Hank Bruder		Ō	0	24	— 6t
1933	Charles Goldenberg	7	0	Ō	42	— 6
1934	Bob Monnett	2	4	6	30	— 12t
1935	Don Hutson	7	0	1	43	— 2
1936	Don Hutson		0	Ö	54	— 3
1937		7	2	9	57	— ž
1938	Clarke Hinkle		3	7	58	- ī
1939		6	0	2	38	— 7t
1940		7	0	15	57	- 1
1941	Don Hutson		1	20	95	- i
1942	Don Hutson		i	33	138	_ i
1943	Don Hutson		3	36	117	- i
1944	Don Hutson		0	31	85	_ i
1945		. 10	2	31	97	— i
1945		. 10	9	13	100	— ₂
1947	Ted Fritsch		6	2	56	— i
1948	Ted Fritsch		6	5	29	— 38
1940	Ted Fritsch	1	5	11	32	— 36 — 27t
1950			0	0	48	— 2/1 — 16t
1951	Billy Grimes		5	29	50	— 15t
1951	Fred Cone		0	29	78	— 15t — 7
1953			5	23	74	— 7 — 6
1953	Fred Cone		9	27	54	— 0 — 11t
1954	Fred Cone		0	0	54	— 11t
1955	Max McGee		16	30	78	— III
	Fred Cone		5			— 4 — 4t
1956	Fred Cone		0	33 0	72 72	— 41 — 41
1057	Billy Howton		-			
1957	Fred Cone		12	26	74	— 3
1958	Paul Hornung		11	22	67	— 7t
1959	Paul Hornung		7	31	94	- 1 - 1
1960	Paul Hornung		15	41	176	
1961	Paul Hornung		15	41	146	- 1 - 1
1962	Jim Taylor		0	0	114	
1963	Jerry Kramer		16	43	91	— 4 — 4
1964	Paul Hornung		12	41	107	
1965	Don Chandler		17	37	88	— 8
1966	Don Chandler		12	41	77	— 16t
1967	Don Chandler		19	39	96	- 4
1968	Carroll Dale		0	0	48	— 22t
1969	Travis Williams		0	0	54	— 22t
1970	Dale Livingston		15	19	64	18 31
1971	Lou Michaels		8	19	43	18 41
1972	Chester Marcol		33	29	128	1 1
1973	Chester Marcol		21	19	82	10 18
1974	Chester Marcol		25	19	94	1 1
1975	Joe Danelo		11	20	53	14 40
1976	Chester Marcol		10	24	54	13t 32t
1977	Chester Marcol	0	13	11	50	16 32



Paul Hornung, Jerry Kramer

						Ranl	king
Year	<u>Player</u>		FG	PAT			NFL
1978	Terdell Middleton	. 12	0	0	72	7t	19t
1979	Tom Birney		7	7	28		104t
	Chester Marcol	0	4	16	28	48t	104t
1980	Gerry Ellis	8	0	0	48	26t	47t
1981	Jan Stenerud	0	22	35	101	6t	12t
1982	Jan Stenerud	0	13	25	64	4	9
1983	Jan Stenerud	0	21	52	115	7	9
1984	Al Del Greco	0	9	34	61	22	39
1985	Al Del Greco	0	19	38	95	- 11	20
1986	Al Del Greco	0	17	29	80	14	28
1987	Max Zendejas		16	13	61	15	27t
1988	Brent Fullwood	8	0	0	48	23t	48t
1989	Chris Jacke	0	22	42	108	5t	8t
1990	Chris Jacke	0	23	28	97	6	12
1991	Chris Jacke	0	18	31	85	11t	21t
1992	Chris Jacke	0	22	30	96	7	13
1993	Chris Jacke	0	31	35	128	2	3
1994	Sterling Sharpe	. 18	0	0	108	5	10t
1995	Chris Jacke	0	17	43	94	13	26
1996	Chris Jacke	0	21	51	114	7	12
1997	Ryan Longwell	0	24	48	120	3	5t
1998	Ryan Longwell	0	29	41	128	2	4
1999	Ryan Longwell	0	25	38	113	3	10
2000	Ryan Longwell	0	33	32	131	2	3
2001	Ryan Longwell	0	20	44	104	7	14t
2002	Ryan Longwell	0	28	44	128	4t	5t
2003	Ahman Green	. 20	0	0	120	3t	7t
	Ryan Longwell	0	23	51	120	3t	7t
2004	Ryan Longwell	0	24	48	120	2t	6t
2005	Ryan Longwell	0	20	30	90	12	28t
2006	Dave Rayner	0	26	31	109	8	16
2007	Mason Crosby	0	31	48	141	1	1
2008	Mason Crosby		27	46	127	6t	7t
2009	Mason Crosby	0	27	48	129	3	4
2010	Mason Crosby		22	46	112	5	11
2011	Mason Crosby		24	68	140	3	4
2012	Mason Crosby	0	21	50	113	9	17
	•						$\overline{}$

TOUCHDOWNS

Year	Player	TD	Rush	Rec	Ret
1921	Curly Lambeau	2	2	0	0
	Bill DuMoe	2	1	1	0
1922	Curly Lambeau	3	3	0	0
1923	Curly Lambeau	3	1	2	0
	Stan Mills	3	1	2	0
1924	Walter Voss	5	0	5	0
1925	Myrt Basing	6	4	2	0
	Marty Norton	6	1	4	1
1926	Verne Lewellen	7	3	3	1
1927	Verne Lewellen	5	5	0	0
1928	Verne Lewellen	9	6	3	0
1929	Verne Lewellen	8	6	1	1
1930	Verne Lewellen	9	8	1	0
1931	Johnny (Blood) McNally	.14	2	11	1
1932	Johnny (Blood) McNally	4	0	3	1
	Hank Bruder	4	2	2	0
1933	Charles Goldenberg	7	4	1	2
1934	Roger Grove	4	1	3	0
1935	Don Hutson	7	0	6	1
1936	Don Hutson	9	0	8	1
1937	Clarke Hinkle	7	5	2	0
	Don Hutson	7	0	7	0
1938	Don Hutson	9	0	9	0
1939	Don Hutson	6	0	6	0
1940	Don Hutson	7	0	7	0
	Carl Mulleneaux	7	0	6	1
1941	Don Hutson	.12	2	10	0
1942	Don Hutson	.17	0	17	0
1943	Don Hutson	.12	0	11	1
1944	Don Hutson	9	0	9	0
1945	Don Hutson	.10	1	9	0
1946	Ted Fritsch	.10	9	1	0
1947	Nolan Luhn	7	0	7	0
1948	Tony Canadeo	4	4	0	0
	Walt Schlinkman	4	4	0	0
1949	Tony Canadeo		4	0	0
1950	Billy Grimes	8	5	1	2
1951	Bob Mann	8	0	8	0

VETERANS

ANNUAL



Sterling Sharpe

	Sterling Sharpe			
TOUC	CHDOWNS continued			
Year	Player TD	Rush	Rec	Ret
1952	Billy Howton	0	13	0
1953	Fred Cone 6	5	1	0
1954	Max McGee9	0	9	0
1955	Gary Knafelc 8	0	8	0
1956	Billy Howton	0	12	0
1957	Billy Howton	0	5	0
1958 1959	Max McGee7 Jim Taylor8	0 6	7 2	0
1960	Paul Hornung	13	2	0
1961	Jim Taylor16	15	1	0
1962	Jim Taylor19	19	Ó	0
1963	Jim Taylor10	9	1	Ö
1964	Jim Taylor15	12	3	0
1965	Paul Hornung 8	5	3	0
1966	Elijah Pitts10	7	3	0
1967	Donny Anderson 9	6	3	0
1968	Carroll Dale 8	0	8	0
1969	Travis Williams 9	4	3	2
1970	Donny Anderson 5	5	0	0
1971	Donny Anderson 6	5	1	0
1972 1973	John Brockington	8 1	1 3	0
1973	Jon Staggers4	3	3	0
1974	MacArthur Lane 6 John Brockington	3 7	ა 1	0
1976	Barty Smith5	5	Ó	0
1977	Steve Odom3	0	3	0
	Barty Smith3	2	1	Ö
1978	Terdell Middleton	11	1	0
1979	Paul Coffman 4	0	4	0
	James Lofton 4	0	4	0
	Barty Smith4	3	1	0
	Aundra Thompson 4	0	3	1
4000	David Whitehurst 4	4	0	0
1980 1981	Gerry Ellis	5 5	3	0
1901	Harlan Huckleby	0	8	0
1982	Eddie Lee Ivery	9	1	0
1983	Paul Coffman	0	11	0
1984	Paul Coffman9	Ö	9	Ö
1985	Jessie Clark7	5	2	Ō
1986	Paul Ott Carruth 4	2	2	0
	Phillip Epps4	0	4	0
	James Lofton 4	0	4	0
1987	Brent Fullwood 5	5	0	0
1988	Brent Fullwood 8	7	1	0
1989	Sterling Sharpe	0	12	1
1990	Sterling Sharpe	0	6 4	0
1991 1992	Vince Workman	7 0	13	0
1993	Sterling Sharpe	0	11	0
1994	Sterling Sharpe	0	18	0
1995	Robert Brooks	0	13	0
1996	Keith Jackson	Ö	10	Ö
	Dorsey Levens	5	5	0
1997	Antonio Freeman12	Ō	12	Ō
	Dorsey Levens	7	5	0
1998	Antonio Freeman14	0	14	0
1999	Dorsey Levens	9	1	0
2000	Ahman Green	10	3	0
2001	Ahman Green	9	2	0
2002	Donald Driver	0 7	9	0
2003	Ahman Green	15	5	0
2003	Javon Walker	0	12	0
2005	Samkon Gado	6	1	0
			•	

2006	Donald Driver 8	0	8	0	
2007	Greg Jennings12	0	12	0	
2008	Greg Jennings9	0	9	0	
2009	Ryan Grant	11	0	0	
2010	Greg Jennings12	0	12	0	
2011	Jordy Nelson	0	15	0	
2012	James Jones	0	14	0	

FIELD GOALS MADE

	NFL 4 11t NA
1922 Charlie Mathys 2 1 50.0 NA —	11t
Curiy Lanibeau 6 1 16.7 NA —	IVA
	NA
1923 Cub Buck 16 6 37.5 NA —	5t
1924 Cub Buck	7t
	13t
1926 Pid Purdy	8t
1927 Pid Purdy	7t
1928 Harry O'Boyle 6 3 50.0 NA —	1
1929 Red Dunn 4 2 50.0 NA —	2t
1930 — none made —	
1931 — none made —	
1933 Clarke Hinkle 7 2 28.6 NA —	5t
1934 Bob Monnett	2t
1935 Ade SchwammelNA 4 NA NA —	4t
1936 Paul Engebretsen NA 5 NA NA —	3t
1937 Clarke HinkleNA 2 NA NA —	6t
1938 Clarke Hinkle 9 3 33.3 NA —	4t
1939 Paul Engebretsen 8 4 50.0 NA —	3t
1940 Clarke Hinkle14 9 64.3 45 —	1
1941 Clarke Hinkle14 6 42.9 NA —	1
1942 Ted Fritsch	2t
1943 Don Hutson	1t
1945 Ted Fritsch 8 3 37.5 49 —	6
1946 Ted Fritsch 17 9 52.9 46 —	1
1947 Ward Cuff 16 7 43.8 39 —	1t
1948 Ted Fritsch 16 6 37.5 47 —	3t
1949 Ted Fritsch 20 5 25.0 46 —	5t
	11t
1951 Fred Cone	11t
1952 Bill Reichardt 20 5 25.0 43 — 1953 Fred Cone	8
	8t 5
1954 Fred Cone 16 9 56.3 45 — 1955 Fred Cone 24 16 66.7 45 —	1
1956 Fred Cone 8 5 62.5 45 —	9t
1957 Fred Cone	4
1958 Paul Hornung 21 11 52.4 45 —	5t
1959 Paul Hornung 17 7 41.2 46 —	8t
1960 Paul Hornung 28 15 53.6 47 —	2t
1961 Paul Hornung 22 15 68.2 51 —	3t
1962 Jerry Kramer11 9 81.8 37 —	11t
1963 Jerry Kramer34 16 47.1 46 — 1964 Paul Hornung38 12 31.6 52 —	4 10t
1964 Paul Hornung 38	3t
1966 Don Chandler 28 12 42.9 47 —	13
1967 Don Chandler 29 19 65.5 49 —	4
1968 Mike Mercer 12 7 58.3 45 —	15
1969 Mike Mercer 17 5 29.4 48 —	15
1970 Dale Livingston 28 15 53.6 49 11	19
	24t
1972 Chester Marcol 48 33 68.8 51 1	1 13t
1973 Chester Marcol35 21 60.0 46 7t 1974 Chester Marcol39 25 64.1 52 1	131
1975 Joe Danelo	19
	22t
1977 Chester Marcol 21 13 61.9 44 6	13t
	21t
1979 Tom Birney	28
1980 Tom Birney 12 6 50.0 50 14	28
1981 Jan Stenerud24 22 91.7 53 4	7t
1982 Jan Stenerud18 13 72.2 48 3	7
1983 Jan Stenerud26 21 80.8 48 7 1984 Al Del Greco12 9 75.0 45 14	10t
1984 Al Del Greco	26t 18t
1986 Al Del Greco 27 17 63.0 50 8t	16t
1987 Max Zendejas 19 16 84.2 48 7t	15t

ANNUAL

FIELL	O GOALS MADE co	ntinu	ied			Ra	nking
Year	Player	Att	Made	Pct	LG	NFC	NFL
1988	Max Zendejas	. 16	9	56.3	50	15	26
1989	Chris Jacke	. 28	22	78.6	52	6t	11t
1990	Chris Jacke	. 30	23	76.7	53	4t	6t
1991	Chris Jacke	. 24	18	75.0	53	10	19t
1992	Chris Jacke	. 29	22	75.9	53	4	8t
1993	Chris Jacke	. 37	31	83.8	54	2	3t
1994	Chris Jacke	. 26	19	73.1	50	10	22
1995	Chris Jacke	. 23	17	73.9	51	13	26t
1996	Chris Jacke	. 27	21	77.8	53	10t	20t
1997	Ryan Longwell	. 30	24	80.0	50	8	12t
1998	Ryan Longwell		29	87.9	45	3t	4t
1999	Ryan Longwell	. 30	25	83.3	50	5	12
2000	Ryan Longwell		33	86.8	52	5	10
2001	Ryan Longwell		20	64.5	54	16	28
2002	Ryan Longwell		28	82.4	49	3	8
2003	Ryan Longwell		23	88.5	50	3	4
2004	Ryan Longwell		24	85.7	53	3t	7t
2005	Ryan Longwell		20	74.1	53	11	26
2006	Dave Rayner		26	74.3	54	14	26
2007	Mason Crosby		31	79.5	53	12	24
2008	Mason Crosby		27	79.4	53	14	26
2009	Mason Crosby		27	75.0	52	11	23
2010	Mason Crosby		22	78.6	56	13	22t
2011	Mason Crosby		24	85.7	58	6	10
2012	Mason Crosby	. 33	21	63.6	54	15	31

RUSHING YARDS

					Ra	anking
Year	Player Att	Yds	Avg	TD I	NFC	NFL
1923	Curly Lambeau 133	416	3.1	1	_	NA
1924	Curly Lambeau 132	457	3.5	0	_	NA
1925	Myrt Basing 149	430	2.9	4	_	NA
1926	Verne Lewellen 83	275	3.3	3	_	NA
1927	*Verne Lewellen 91	305	3.4	5	_	NA
1928	Verne Lewellen 106	349	3.3	6	_	NA
1929	J. (Blood) McNally 104	406	3.9	2	_	NA
1930	*Bo Molenda 146	458	3.1	2	_	NA
1931	Bo Molenda 100	425	4.3	3	_	NA
1932	Clarke Hinkle 95	331	3.5	3	_	NA
1933	Bob Monnett 108	413	3.8	3	_	7t
	Clarke Hinkle 139	413	3.0	4	_	7t
1934	Clarke Hinkle 144	359	2.5	1	_	13
1935	Bob Monnett 68	336	4.9	1	_	7
1936	Clarke Hinkle 100	476	4.8	5	_	9
1937	Clarke Hinkle 129	552	4.3	5	_	2
1938	Cecil Isbell 85	445	5.2	2	_	4
1939	Cecil Isbell 132	407	3.1	2	_	10
1940	Clarke Hinkle 109	383	3.5	2	_	6
1941	Clarke Hinkle 129	393	3.0	5	_	5
1942	Ted Fritsch 74	323	4.4	0	_	11
1943	Tony Canadeo 94	489	5.2	3	_	5
1944	Ted Fritsch 94	322	3.4	4	_	11t
1945	Ted Fritsch 89	282	3.2	7	_	10
1946	Tony Canadeo 122	476	3.9	0	_	4t
1947	Tony Canadeo 103	464	4.5	2	_	3
1948	Tony Canadeo 123	589	4.8	4	_	5
1949	Tony Canadeo 208	1,052	5.1	4	_	2
1950	Billy Grimes 84	480	5.7	5	_	12
1951	Tobin Rote 76	523	6.9	3	_	8
1952	Tobin Rote 58	313	5.4	2	_	23



Edgar Bennett

					Ran	king
	Player Att		Avg		NFC	NFL
1953	Floyd Reid 95	492	5.2	3	_	8
1954	Floyd Reid 99	507	5.1	5	_	9
1955	Howie Ferguson 192	859	4.5	4	_	2
1956	Tobin Rote 84	398	4.7	11	_	21
1957	Don McIlhenny 100	384	3.8	1	_	21
1958	Paul Hornung 69	310	4.5	2	_	26
1959	Paul Hornung 152	681	4.5	7	_	8
1960	Jim Taylor 230	1,101	4.8	11	_	2
1961	Jim Taylor 243	1,307	5.4	15	_	2
1962	Jim Taylor 272	1,474	5.4	19	_	1
1963	Jim Taylor 248	1,018	4.1	9	_	2
1964	Jim Taylor 235	1,169	5.0	12	_	2
1965	Jim Taylor 207	734	3.5	4	_	5
1966	Jim Taylor 204	705	3.5	4	_	10
1967	Jim Grabowski 120	466	3.9	2	_	19
1968	Donny Anderson 170	761	4.5	5	_	9
1969	Travis Williams 129	536	4.2	4	_	14
1970	Donny Anderson 222	853	3.8	5	4	7
1971	John Brockington 216	1,105	5.1	4	1	2
1972	John Brockington 274	1,027	3.7	8	4	9
1973	John Brockington 265	1,144	4.3	3	1	2
1974	John Brockington 266	883	3.3	5	2	6
1975	John Brockington 144	434	3.0	7	20	42
1976	Willard Harrell 130	435	3.3	3	23	48
1977	Barty Smith 166	554	3.3	2	16	31
1978	Terdell Middleton 284	1,116	3.9	11	4	6
1979	Terdell Middleton 131	495	3.8	2	20	39
1980	Eddie Lee Ivery 202	831	4.1	3	8	12
1981	Gerry Ellis 196	860	4.4	4	11	19
1982	Eddie Lee Ivery 127	453	3.6	9	11	21
1983	Gerry Ellis 141	696	4.9	4	14	27
1984	Gerry Ellis 123	581	4.7	4	16	30
1985	Eddie Lee Ivery 132	636	4.8	2	17	33
1986	Kenneth Davis 114	519	4.6	0	19	35t
1987	Kenneth Davis 109	413	3.8	3	19	40
1988	Brent Fullwood 101	483	4.8	7	17	37
1989	Brent Fullwood 204	821	4.0	5	9	16
1990	Michael Haddix 98	311	3.2	0	30	58
1991	Darrell Thompson 141	471	3.3	1	15	36

MILESTONE LEAGUE GAMES	Note: Regular-season games only
------------------------	---------------------------------

Game	Date	Opponent	Site	Result
1	10/23/21	Minneapolis Marines	Hagemeister Park	W, 7-6
50	12/06/25	at Providence Steam Roller	Cyclodrome	W, 13-10
100	09/21/30	Chicago Cardinals	City Stadium	W, 14-0
200	11/14/37	Philadelphia Eagles	State Fair Park	W, 37-7
300	09/28/47	Chicago Bears	City Stadium	W, 29-20
400	10/29/55	at Baltimore Colts	Memorial Stadium	L, 14-10
500	10/20/63	at St. Louis Cardinals	Busch Stadium	W, 30-7
600	11/09/70	Baltimore Colts	County Stadium	L, 13-10
700	11/21/77	at Washington Redskins	RFK Stadium	L, 10-9
800	10/21/85	at Chicago Bears	Soldier Field	L, 23-7
900	11/02/90	at Minnesota Vikings	Metrodome	L, 23-7
1,000	12/22/96	Minnesota Vikings	Lambeau Field	W, 38-10
1,100	09/29/03	at Chicago Bears	Soldier Field	W, 38-23
1,200	11/08/09	at Tampa Bay Buccaneers	Raymond James St.	L, 38-28

Head Coaches (GB, Opp.)
Curly Lambeau, Rube Ursella
C. Lambeau, Archie Golembeski
Curly Lambeau, Ernie Nevers
Curly Lambeau, Ernie Nevers
Curly Lambeau, George Halas
Lisle Blackbourn, Weeb Ewbank
Vince Lombardi, Wally Lemm
Phil Bengtson, Don McCafferty
Bart Starr, George Allen
Forrest Gregg, Mike Ditka
Lindy Infante, Jerry Burns
Mike Holmgren, Dennis Green
Mike Sherman, Dick Jauron
Mike McCarthy, Raheem Morris

Starting QBs (GB, Opp.)
Adolph Kleibhan, Rube Ursella
Charlie Mathys, Curly Oden
Arnie Herber, Roy Baker
Buckets Goldenberg, Emmett Mortell
Jack Jacobs, Sid Luckman
Tobin Rote, George Shaw
Bart Starr, Charley Johnson
Don Horn, Johnny Unitas
David Whitehurst, Joe Theismann
Lynn Dickey, Jim McMahon
Anthony Dilweg, Rich Gannon
Brett Favre, Rrad Johnson
Brett Favre, Kordell Stewart
Aaron Rodgers, Josh Freeman

	HING continued					king
Year	<u>Player</u> <u>Att</u>	Yds	Avg	TD	NFC	NFL
1992	Vince Workman 159	631	4.0	2	11	21
1993	Darrell Thompson 169	654	3.9	3	12	24
1994	Edgar Bennett 178	623	3.5	5	12	26
1995	Edgar Bennett 316	1,067	3.4	3	10	15
1996	Edgar Bennett 222	899	4.0	2	7	14
1997	Dorsey Levens 329	1,435	4.4	7	2	4
1998	Darick Holmes 93	386	4.2	1	21	42
1999	Dorsey Levens 279	1,034	3.7	9	6	13
2000	Ahman Green 263	1,175	4.5	10	6	15
2001	Ahman Green 304	1,387	4.6	9	2	4
2002	Ahman Green 286	1,240	4.3	7	4	12
2003	Ahman Green 355	1,883	5.3	15	1	2
2004	Ahman Green 259	1,163	4.5	7	4	12
2005	Samkon Gado 143	582	4.1	6	16	34
2006	Ahman Green 266	1,059	4.0	5	11	19
2007	Ryan Grant 188	956	5.1	8	9	19
2008	Ryan Grant 312	1,203	3.9	4	6	9
2009	Ryan Grant 282	1,253	4.4	11	3	7
2010	Brandon Jackson 190	703	3.7	3	15	33
2011	James Starks 133	578	4.3	1	18	38
2012	Alex Green 135	464	3.4	0	21	38
*—Do	esn't include one game (only i	ncompl	ete info	rmati	on avail	able)

PASSING

	THURST	AJJ.					
Curre	ent rating system im	plemen	ted in	1973			
Year	Player Att	Comp	Yds	Pct 1	ΓD	Int	Rtng
1932	Arnie Herber 101	37	639	36.6	9	9	51.5
1933	Arnie Herber 124	50	656	40.3	4	12	28.2
1934	Arnie Herber 115	42	799	36.5	8	12	41.2
1935	Arnie Herber 109	40	729	36.7	8	14	31.5
1936	Arnie Herber 173	77	1,239	44.5	11	13	58.9
1937	Arnie Herber 104	47	684	45.2	7	10	49.5
1938	Cecil Isbell 91	37	659	40.7	7	10	46.0
1939	Arnie Herber 139	57	1,107	41.0	8	9	61.6
1940	Cecil Isbell 150	68	1,037	45.3	9	12	55.3
1941	Cecil Isbell 206	117	1,479	56.8	15	11	81.4
1942	Cecil Isbell 268	146	2,021	54.5	24	14	87.0
1943	Irv Comp 92	46	662	50.0	7	4	81.0
1944	Irv Comp 177	80	1,159	45.2	12	21	50.0
1945	Irv Comp 106	44	865	41.5	7	11	53.1
1946	Irv Comp 94	27	333	28.7	1	8	9.9
1947	Jack Jacobs 242	108	1,615	44.6	16	17	59.8
1948	Jack Jacobs 184	82	848	44.6	5	21	27.9
1949	Jug Girard 175	62	881	35.4	4	12	31.6
1950	Tobin Rote224	83	1,231	37.1	7	24	21.6
1951	B.Thomason221	125	1,306	56.6	11	9	73.5
1952	Tobin Rote157	82	1,268	52.2	13	8	85.6
1953	Tobin Rote185	72	1,005	38.9	5	15	32.4
1954	Tobin Rote382	180	2,311	47.1	14	18	59.1
1955	Tobin Rote342	157	1,977	45.9	17	19	57.8
1956	Tobin Rote308	146	2,203	47.4	18	15	70.6
1957	Bart Starr215	117	1,489	54.4	8	10	69.3
1958	Babe Parilli 157	68	1,068	43.3	10	13	53.3
1959	Bart Starr134	70	972	52.2	6	7	69.0
1960	Bart Starr172	98	1,358	57.0	4	8	70.8
1961	Bart Starr295	172	2,418		16	16	80.3
1962	Bart Starr285	178	2,438		12	9	90.7
1963	Bart Starr244	132	1,855		15	10	82.3
1964	Bart Starr272	163	2,144		15	4	97.1
1965	Bart Starr251	140	2,055		16	9	89.0
1966	Bart Starr251	156	2,257		14	3	105.0
1967	Bart Starr210	115	1,823	54.8	9	17	64.4
1968	Bart Starr171	109	1,617		15	8	104.3
1969	Bart Starr148	92	1,161	62.2	9	6	89.9
1970	Bart Starr255	140	1,645	54.9	8	13	63.9
1971	Scott Hunter 163	75	1,210	46.0	7	17	42.2
1972	Scott Hunter 199	86	1,252	43.2	6	9	55.5
1973	Jerry Tagge 106	56	720	52.8	2	7	53.2
1974	John Hadl 184	89	1,072	48.4	3	8	54.0
1975	John Hadl 353	191	2,095	54.1	6	21	52.8
1976	Lynn Dickey 243	115	1,465	47.3	7	14	52.2
1977	Lynn Dickey 220	113	1,346	51.4	5	14	51.4
1978	D.Whitehurst 328	168	2,093		10	17	59.9
1979	D.Whitehurst 322	179	2,247		10	18	64.5
1980	Lynn Dickey 478	278	3,529		15	25	70.0
1981	Lynn Dickey 354	204	2,593		17	15	79.0
1982	Lynn Dickey 218	124	1,790		12	14	75.3
1983	Lynn Dickey 484	289	4,458		32	29	87.3
1984	Lynn Dickey 401	237	3,195	59.1	25	19	85.6



Don Majkowski

Year	Player Att	Comp	Yds	Pct	TD	Int	Rtng
1985	Lynn Dickey 314	172	2,206	54.8	15	17	70.4
1986	Randy Wright 492	263	3,247	53.5	17	23	66.2
1987	Randy Wright 247	132	1,507	53.4	6	11	61.6
1988	Don Majkowski336	178	2,119	53.0	9	11	67.8
1989	Don Majkowski . 599	353	4,318	58.9	27	20	82.3
1990	Don Majkowski . 264	150	1,925	56.8	10	12	73.5
1991	Mike Tomczak 238	128	1,490	53.8	11	9	72.6
1992	Brett Favre 471	302	3,227	64.1	18	13	85.3
1993	Brett Favre 522	318	3,303	60.9	19	24	72.2
1994	Brett Favre 582	363	3,882	62.4	33	14	90.7
1995	Brett Favre 570	359	4,413	63.0	38	13	99.5
1996	Brett Favre 543	325	3,899	59.9	39	13	95.8
1997	Brett Favre 513	304	3,867	59.3	35	16	92.6
1998	Brett Favre 551	347	4,212	63.0	31	23	87.8
1999	Brett Favre 595	341	4,091	57.3	22	23	74.7
2000	Brett Favre 580	338	3,812	58.3	20	16	78.0
2001	Brett Favre 510	314	3,921	61.6	32	15	94.1
2002	Brett Favre 551	341	3,658	61.9	27	16	85.6
2003	Brett Favre 471	308	3,361	65.4	32	21	90.4
2004	Brett Favre 540	346	4,088	64.1	30	17	92.4
2005	Brett Favre 607	372	3,881	61.3	20	29	70.9
2006	Brett Favre 613	343	3,885	56.0		18	72.7
2007	Brett Favre 535	356	4,155	66.5		15	95.7
2008	Aaron Rodgers 536	341	4,038	63.6		13	93.8
2009	Aaron Rodgers 541	350	4,434	64.7	30	7	103.2
2010	Aaron Rodgers 475	312	3,922	65.7		11	101.2
2011	Aaron Rodgers502	343	4,643	68.3	45	6	122.5
2012	Aaron Rodgers 552	371	4,295	67.2	39	8	108.0

RECEPTIONS, OVERALL

					3	
						NFC/NFL
Year	Player No	Yds	Avg	LG		Rank
1932	J. (Blood) McNally14	168	12.0	_	3	_
1933	Roger Grove18	215	11.9	_	0	_
1934	Clarke Hinkle 12	113	9.4	69t	1	_
1935	J. (Blood) McNally25	404	16.2	70t	3	_
1936	Don Hutson	526	15.5	58t	8	1
1937	Don Hutson	552	13.5	78t	7	1
1938	Don Hutson	548	17.1	54	9	_
1939	Don Hutson 34	846	24.9	92t	6	1
1940	Don Hutson	664	14.8	36t	7	2
1941	Don Hutson 58	738	12.7	45t	10	1
1942	Don Hutson	1,211	16.4	73t	17	1
1943	Don Hutson	776	16.5	79t	11	1
1944	Don Hutson 58	866	14.9	55t	9	1
1945	Don Hutson 47	834	17.7	75t	9	1
1946	Clyde Goodnight 16	308	19.3	51t	1	17t
	Nolan Luhn 16	224	14.0	36	2	17t
1947	Nolan Luhn	696	16.6	44	7	4t
1948	Clyde Goodnight 28	448	16.0	57	3	14t
1949	Ted Cook	442	17.7	50	1	20t
1950	Al Baldwin 28	555	19.8	85t	3	23
1951	Bob Mann50	696	13.9	52	8	4
1952	Billy Howton53	1,231	23.2	90t	13	6
1953	Billy Howton25	463	18.5	80t	4	25t
1954	Billy Howton52	768	14.8	59	2	4
1955	Billy Howton44	697	15.8	60	5	3t
1956	Billy Howton55	1,188	21.6	66t	12	2
1957	Billy Howton38	727	19.1	77t	5	6
1958	Max McGee37	655	17.7	80t	7	9

ANNUAL

RECEPTIONS, OVERALL continued						- 1	NFC/NFL
Year	Player N	lo	Yds	Avg	LG	TD	Rank
1959	Boyd Dowler	32	549	17.2	35	4	19t
1960	Max McGee	38	787	20.7	57t	4	13t
1961	Max McGee	51	883	17.3	53	7	11
1962	Max McGee	49	820	16.7	64	3	15t
	Boyd Dowler	49	724	14.8	41	2	15t
1963	Boyd Dowler	53	901	17.0	53t	6	9
1964	Boyd Dowler	45	623	13.8	50t	5	15t
1965	Boyd Dowler	44	610	13.9	47t	4	15t
1966	Jim Taylor	41	331	8.1	21	2	24t
1967	Boyd Dowler	54	836	15.5	57t	4	9
1968	Boyd Dowler	45	668	14.8	72t	6	10
1969	Carroll Dale	45	879	19.5	48	6	17t
1969	Carroll Dale	45	879	19.5	48	6	17t



Boyd Dowler

Boya Dowler								
1970 1971 1972 1973 1974 1975 1976 1977 1978 1979 1980 1981 1982 1983	Carroll Dale	814 598 285 255 314 766 467 340 818 711 1,226 1,294 696 1,300	16.6 19.3 11.0 9.4 7.3 13.2 14.2 9.2 17.8 12.7 17.3 18.2 19.9 22.4	89t 77t 49 30 29 54 57t 42 58t 78t 47 75t 80t 74t	2 4 0 1 0 0 4 1 6 4 4 8 4 8	7/8 25t/46t 38t/74t 33t/61t 10t/12t 2/4 24t/46t 14/31t 16t/28t 11/22 3/5t 5/7t 8t/21t		
	James Lofton				7	9/20t		
1984 1985	James Lofton	1,361 1,153	22.0 16.7	79t 56t	4	10/24t 6/14		
1986	James Lofton	840	13.1	36	4	8/19		
1987	Walter Stanley 38	672	17.7	70t	3	19t/49t		
1988	Sterling Sharpe 55	791	14.4	51	1	20/33		
1989	Sterling Sharpe 90	1,423	15.8	79t	12	1/1		
1990	Sterling Sharpe 67	1,105	16.5	76t	6	8/14		
1991	Sterling Sharpe 69	961	13.9	58t	4	7/18		
1992	Sterling Sharpe 108	1,461	13.5	76t	13	1/1		
1993 1994	Sterling Sharpe	1,274 1,119	11.4 11.9	54 49	11 18	1/1 4/5		
1994	Robert Brooks 102	1,119	14.7	99t	13	8/8		
1996	Antonio Freeman 56	933	16.7	51t	9	20/41t		
1997	Antonio Freeman81	1,243	15.3	58t	12	5/8		
1998	Antonio Freeman 84	1,424	17.0	84t	14	2/5		
1999	Antonio Freeman74	1,074	14.5	51	6	14t/21t		
	Bill Schroeder74	1,051	14.2	51	5	14t/21t		
2000	Ahman Green	559	7.7	31	3	12t/24t		
2001	Ahman Green	594	9.6	42	2	18/38t		
2002	Donald Driver	1,064	15.2	85t	9	14/28t		
2003	Donald Driver	621	11.9	41	2	24t/50t		
2004	Javon Walker 89	1,382	15.5	79t	12	5t/8t		
2005	Donald Driver86 Donald Driver92	1,221 1,295	14.2 14.1	59 82t	5 8	5/7t 3/5		
2006	Donald Driver	1,048	12.8	47	2	9/17t		
2008	Greg Jennings 80	1,292	16.2	63	9	7/16t		
2009	Donald Driver	1,061	15.2	71t	6	13t/27t		
2010	Greg Jennings 76	1,265	16.6	86t	12	11/18		
2011	Jordy Nelson 68	1,263	18.6	93t	15	17t/30t		
2012	Randall Cobb 80	954	11.9	39t	8	11/17		

RECEPTIONS, TIGHT ENDS

Voor	Player I	No	Vde	Δνα	ıc	TD	Team Rank
	Ron Kramer		337	12.0	31		2
	Steve Meilinger				19	•	5
		.10	139	10.7	19	- 1	5
1909	— no receptions —						

							Team
Year	Player	No	Yds	Avg	LG	TD	Rank
1960	Ron Kramer		55	13.8	18	0	7
1961	Ron Kramer		559	16.0	53t	4	3
1962	Ron Kramer	37	555	15.0	54t	7	3
1963	Ron Kramer		537	16.8	49	4	3
1964	Ron Kramer		551	16.2	55	0	3
1965	Mary Fleming		141	10.1	31t	2	5
1966	Mary Fleming		361	11.6	53t	2	3
1967	Mary Fleming		126	12.6	19	1	7
1968	Mary Fleming		278	11.1	32t	3	3t
1969	Mary Fleming		226	12.6	23	2	4
1970	John Hilton		350	14.0	65t	4	3
1971	Rich McGeorge		463	17.1	50	4	2
1972	Len Garrett		66	16.5	21	0	6t
	Rich McGeorge		50	12.5	23t	2	6t
1973		16	260	16.3	44	1	3t
1974	Rich McGeorge		440	14.7	51	0	4
1975	Rich McGeorge		458	14.3	43	1	4
1976		24	278	11.6	28	1	2
1977	Rich McGeorge		142	8.4	18	1	5
1978	Rich McGeorge		247	10.7	25	1	5
1979	Paul Coffman	56	711	12.7	78t	4	1
1980	Paul Coffman	42	496	11.8	25	3	4
1981	Paul Coffman	55	687	12.5	29	4	3
1982	Paul Coffman	23	287	12.5	42	2	3
1983	Paul Coffman	54	814	15.1	74	11	3
1984	Paul Coffman	43	562	13.1	44t	9	2
1985	Paul Coffman	49	666	13.6	32	6	2
1986	Dan Ross	17	143	8.4	16	1	8
1987	Ed West		261	13.7	40	1	5
1988	Ed West		276	9.2	35	3	4
1989	Ed West		269	12.2	31	5	6
1990	Ed West		356	13.2	50	5	6
1991	Jackie Harris		264	11.0	35	3	4
1992	Jackie Harris		595	10.8	40	2	2
1993	Jackie Harris		604	14.4	66t	4	3
1994	Ed West		377	12.2	26	2	5
1995	Mark Chmura		679	12.6	33	7	3
1996	Keith Jackson		505	12.6	51t	10	2 5
1997 1998	Mark Chmura Mark Chmura		417 554	11.0 11.8	32t 25t	6 4	2 2
1999			204	10.2	33	2	6
2000	Tyrone Davis Bubba Franks		363	10.2	27t	1	5
2000	Bubba Franks		322	8.9	31	9	4
2001	Bubba Franks		442	8.2	20t	7	4
2002	Bubba Franks		241	8.0	24	4	5
2003	Bubba Franks		361	10.6	29	7	5t
2005	Donald Lee		294	8.9	27	2	4
2005	Bubba Franks		232	9.3	19	0	5
2007	Donald Lee		575	12.0	60	6	3
2007	Donald Lee		303	7.8	26	5	3
2009	Jermichael Finley		676	12.3	62t	5	3
2010	Jermichael Finley		301	14.3	34	1	6t
_010	Andrew Quarless		238	11.3	23	i	6t
2011	Jermichael Finley		767	13.9	41	8	3
2012	Jermichael Finley		667	10.9	40	2	3
_0.2	ondor					_	ŭ




Bubba Franks

VETERANS

INTERCEPTIONS

					NFC	NFL
Year	Player	Int	Yards	TD	Rank	Rank
1923	Charlie Mathys	4	58	0	_	NA
	Curly Lambeau		10	0	_	NA
1924	Walter Voss		NA	NA	_	NA
1925	Fred Larson		NA	NA	_	NA
1926	Verne Lewellen		NA	NA	_	NA
1927	Red Dunn		NA	NA	_	NA
	Curly Lambeau		NA	NA	_	NA
1928	Eddie Kotal		NA	NA	_	NA
1929	Lavvie Dilweg		NA	NA	_	NA
1930	Lavvie Dilweg		NA	NA	_	NA
1931	Johnny (Blood) McNally		NA	NA	_	NA
1932	Arnie Herber		NA	NA	_	NA
TOOL	Johnny (Blood) McNally		NA	NA	_	NA
1933	Roger Grove		NA	NA	_	3t
1934	Hank Bruder		108	1		2t
1304	Joe Laws		35	0		2t
1935	Chester Johnston		17	0	_	NA
1936	George Svendsen		122	0	_	NA
1937	Clarke Hinkle		77	0		NA
1937	Clarke Hinkle		15	0	_	NA
1939			133	1		NA
1939	Charley Brock		24	0	_	1t
1940	Don Hutson		104	1	_	11t
1941	Hal Van Every		71		_	
	Don Hutson			0	_	2
1943 1944	Irv Comp		149 115	1	_	2
1944	Ted Fritsch		115 54	0	_	3t
1045	Irv Comp			-	_	3t
1945	Charley Brock		122	2	_	6t
4040	Don Hutson		15	0	_	6t
1946	Herm Rohrig		134	0	_	4t
1947	Bob Forte		140	1	_	3t
1948	Ted Cook		81	0	_	8t
1949	Ted Cook		52	0	_	13t
1950	Rebel Steiner		190	1	_	10t
1951	Jug Girard		25	0	_	9t
1952	Ace Loomis		115	1	_	21t
	Bob Forte		50	0	_	21t
	Bobby Dillon		35	0	_	21t
1953	Bobby Dillon		112	1	_	5t
1954	Bobby Dillon		111	1	_	7t
1955	Bobby Dillon		153	0	_	2t
1956	Bobby Dillon		244	1	_	5t
1957	John Symank		198	0	_	4t
	Bobby Dillon	9	180	1	_	4t
1958	Bobby Dillon		134	1	_	7t
1959	Bill Forester		48	0	_	34t
	John Symank		46	0	_	34t
	Bob Freeman		22	0	_	34t
	Emlen Tunnell	2	20	0	_	34t
	-			-		



Darren Sharper

					NFC	NFL
Year	Player	<u>Int</u>	Yards	TD	Rank	
1960	Jesse Whittenton		101	0	_	7t
1961	John Symank		99	0	_	16t
	Jesse Whittenton		98	1	_	16t
	Hank Gremminger Willie Wood		54 52	0	_	16t 16t
1962	Willie Wood		132	0	_	1
1963	Herb Adderley		86	0	_	14t
	Willie Wood		67	0	_	14t
1964	Herb Adderley	4	56	0	_	12t
1965	Herb Adderley		175	3	_	3t
	Willie Wood		65	0	_	3t
1966	Bob Jeter		142 60	2	_	9t 9t
1967	Bob Jeter		78	0	_	3t
1968	Tom Brown		66	0	_	19t
1969	Herb Adderley		169	1	_	7t
1970	Willie Wood	7	110	0	2t	5t
1971	Ken Ellis		10	0	4t	9t
1972	Ken Ellis		106	1	7t	20t
	Willie Buchanon		62 37	0	7t 7t	20t 20t
1973	Jim Hill		53	1	24t	201 41t
1313	Jim Hill		53	0	24t	41t
	Jim Carter		44	1	24t	41t
1974	Ted Hendricks		74	0	6t	13t
1975	Perry Smith	6	97	0	4t	7t
1976	Johnnie Gray		101	1	11t	24t
1977	Steve Luke		9	0	15t	29t
1978	Mike C. McCoy		2 93	0	15t	29t
1979	Willie Buchanon Johnnie Gray		93 66	1	1t 8t	2t 17t
1980	Johnnie Gray		54	0	10t	24t
1981	Maurice Harvey		217	0	11t	14t
	Mark Lee		50	0	11t	14t
1982	John Anderson		22	0	8t	21t
1983	Tim Lewis		111	0	12t	23t
1004	John Anderson		54	1	12t	23t
1984 1985	Tom Flynn		106 4	0	1 22t	2 39t
1986	Mark Lee		33	0	22t	2t
1987	Jim Bob Morris		135	0	17t	31t
	Dave Brown		16	0	17t	31t
1988	Mark Murphy		19	0	7t	13t
1989	Dave Brown		12	0	3t	7t
1990	LeRoy Butler		42	0	17t	33t
	Jerry Holmes		39 6	0	17t 17t	33t 33t
1991	Chuck Cecil		76	0	22t	42t
1001	Mark Murphy		27	0	22t	42t
	LeRoy Butler		6	0	22t	42t
1992	Chuck Cecil		52	0	9t	22t
1993	LeRoy Butler		131	0	2t	7t
1994	Terrell Buckley		38	0	5t	10t
1995 1996	LeRoy Butler		105 107	0	10t 2t	15t 4t
1997	LeRoy Butler		4	0	6t	10t
1998	Tyrone Williams		40	0	5t	14t
1999	Mike McKenzie		4	0	3t	6t
2000	Darren Sharper		109	0	1	1
2001	Darren Sharper	6	78	0	6t	9t
2002	Darren Sharper		233	1	2t	3t
2003	Darren Sharper		78 07	0	6t 10t	17t
2004 2005	Darren Sharper		97 30	2	10t 21t	21t 36t
2005	Charles Woodson		61	1	211 1t	361 3t
2007	Atari Bigby		50	0	4t	9t
2008	Nick Collins	7	295	3	1t	2t
	Charles Woodson	7	169	2	1t	2t
2009	Charles Woodson		179	3	1t	1t
2010	Tramon Williams		87	0	2t	5t
2011	Charles Woodson		63	1	1 5t	1t 5+
2012	Casey Hayward	0	81	U	Эl	5t

PUNTING

	J. H. H. C.					
			Gross			NFC/NFL
Year	<u>Player</u>	Punts		LG	Blk	Rank
1939	Clarke Hinkle		40.7	65	0	_
1940	Clarke Hinkle		37.2	59	0	18
1941	Clarke Hinkle	22	44.5	63	0	_
1942	Lou Brock		38.1	52	2	_
1943	Lou Brock		36.4	72	1	9
1944	Tony Canadeo		36.8	46	0	13
1945	Roy McKay		41.2	73	0	1
1946	Roy McKay		42.7	64	1	1
1947	Jack Jacobs		43.5	74	1	1
1948	Jack Jacobs		40.3	78	1	3
1949	Jug Girard		39.0	72	3	5
1950	Jug Girard		38.2	63	2	13
1951	Jug Girard		40.4	66	0	6
1952 1953	Clive Rush		40.7 37.7	63 60	0	10 13
1954	Max McGee		41.7	63	0	5
1955	Dick Deschaine		43.2	73	0	2
1956	Dick Deschaine		42.7	57	0	2
1957	Dick Deschaine		42.0	71	2	6
1958	Max McGee		42.3	61	0	4
1959	Max McGee		42.4	61	1	7
1960	Max McGee		41.6	58	1	10
1961	Boyd Dowler		44.1	75	0	5
1962	Boyd Dowler		43.1	75	0	6
1963	Jerry Norton		44.7	61	0	6
1964	Jerry Norton		42.2	61	0	11
1965	Don Chandler	74	42.9	90	0	5
1966	Don Chandler		40.9	58	0	10
1967	Donny Anderson	65	36.6	63	1	14
1968	Donny Anderson	59	40.0	65	0	9
1969	Donny Anderson	58	40.2	58	0	9
1970	Donny Anderson	81	40.8	62	0	6/15
1971	Donny Anderson		40.4	58	0	8/17
1972	Ron Widby		41.8	64	2	5/10
1973	Ron Widby	56	43.1	60	0	3/6
1974	Randy Walker		38.4	58	0	8/18
1975	David Beverly		37.6	55	0	13/24
1976	David Beverly		37.0	60	1	12/25
1977	David Beverly		39.9	59	1	5t/7t
1978	David Beverly		35.5	57	0	15/29
1979	David Beverly		40.4	65	0	4/10
1980 1981	David Beverly		38.3	55 72	0 2	14/26t
1982	Ray Stachowicz Ray Stachowicz		40.6 40.2	53	0	11/18t 11/17
1983	Bucky Scribner		41.6	70	1	3/10
1984	Bucky Scribner		42.3	61	Ó	3/8
1985	Joe Prokop		39.5	66	0	14/28
1986	Don Bracken		40.1	63	2	11/21
1987	Don Bracken		40.9	65	1	5/9
1988	Don Bracken		38.7	62	1	12/24
1989	Don Bracken		40.6	63	0	7/11
1990	Don Bracken		38.0	59	1	13/25
1991	Paul McJulien		40.4	62	0	10/19t
1992	Bryan Wagner	30	40.7	52	0	NQ*
1993	Bryan Wagner	74	42.9	60	0	6t/12t
1994	Craig Hentrich	81	41.4	70	0	7t/17t
1995	Craig Hentrich	65	42.2	61	2	7/14t
1996	Craig Hentrich	68	42.4	65	0	10/20
1997	Craig Hentrich	75	45.0	65	0	3/5t
1998	Sean Landeta		42.9	72	0	8/20
1999	Louie Aguiar		39.4	64		13t/28t
2000	Josh Bidwell		38.5	53	0	14/29t
2001	Josh Bidwell		42.5	68	0	7/13
2002	Josh Bidwell		41.7	57	0	10/16
2003	Josh Bidwell		41.7	60	0	6/14
2004	Bryan Barker		40.1	64	0	14/27
2005	B.J. Sander		39.2	53	0	15/30
2006	Jon Ryan		44.5	66	0	7/9 5/0
2007	Jon Ryan		44.4	72 65	2	5/9
2008 2009	Jeremy Kapinos		42.1 43.8	65 58	1	11/23 8/16
2010	Tim Masthay		43.9	62	0	7/14
2010	Tim Masthay		45.6	71	0	6/15
2012	Tim Masthay		43.5	65	1	13/27
2012				50		. 5, 21

PUNT RETURNS

							NFC/NFL
		<u>let</u>	Yds	Avg	LG		Rank
1941 1942	Andy Uram		121 76	17.3 10.9	90t 26	1	_
1943	Joe Laws		84	8.4	19	0	7
1944	Joe Laws		118	7.9	23	0	7
1945	Joe Laws		78	6.5	21	0	10
1946	Bob Nussbaumer		98	8.2	21	0	11
1947 1948	Jim Gillette		168 208	15.3 11.6	26 40	0	8 9
1949	Ralph Earhart		161	11.5	57t	1	14
1950	Billy Grimes		555	19.1	85t	2	2
1951	Billy Grimes		100	6.3	26	0	20
1952 1953	Billy Grimes		179 199	9.9 10.0	72 52	0	11 2
1954	Al Carmichael Veryl Switzer		314	12.1	93t	1	1
1955	Veryl Switzer		158	6.6	38	0	8
1956	Al Carmichael		165	7.9	22	0	6
1957	Al Carmichael		190	7.6	48	0	2
1958 1959	Jim Shanley Lew Carpenter		105 150	7.5 11.5	26 51	0	7 2
1960	Willie Wood		106	6.6	33	0	7
1961	Willie Wood		225	16.1	72t	2	1
1962	Willie Wood		273	11.9	65	0	2
1963	Willie Wood		169	8.9	41	0	10
1964 1965	Willie Wood		252 38	13.3	64 14	0	2 14
1966	Willie Wood		82	3.7	13	0	11
1967	Donny Anderson		98	10.9	43	0	3
1968	Tom Brown		111	6.9	52t	1	10
1969	Elijah Pitts		60	3.8	10	0	10
1970 1971	Willie Wood Ken Ellis		58 107	5.3 4.9	12 30	0	NQ* 11/24
1972	Ken Ellis		215	15.4	80t	1	1/1
1973	Jon Staggers		90	4.7	26	0	13/28
1974	Steve Odom		191	12.7	95t	1	5t/11t
1975	Willard Harrell		136	6.5	25	0	16/26
1976 1977	Johnnie Gray Willard Harrell		307 253	8.3 9.0	27 75t	0 1	11/21 5/16
1978	Steve Odom		298	9.0	48	0	5/11
1979	Steve Odom		80	5.3	19	0	12/26
1980	Ron Cassidy		139	8.2	20	0	11t/19t
1981	Mark Lee		187	9.4	94t	1	6/11
1982 1983	Phillip Epps		150 324	7.5 9.0	35 90t	0 1	9/19 6/13
1984	Phillip Epps		199	6.9	39	0	11/22t
1985	Walter Stanley	14	179	12.8	27	0	NQ*
1986	Walter Stanley		316	9.6	83t	1	4/7
1987 1988	Walter Stanley		173 93	6.2	48 63t	0 1	12/22 NQ*
1989	Ron Pitts Jeff Query		247	10.3	15	0	11/15
1990	Jeff Query		308	9.6	25	0	4/6t
1991	Vai Sikahema		239	9.2	62	0	6/10
1992	Terrell Buckley		211	10.0	58t	1	5/10t
1993 1994	Mike Prior		194	11.4	24 85t	0 1	NQ* 7/14
1995	Robert Brooks Charles Jordan		352 213	10.1	18	0	5t/10t
1996	Desmond Howard		875	15.1	92t	3	1/1
1997	Bill Schroeder	33	342	10.4	46	0	8/15t
1998	Roell Preston		398	9.0	71t	1	9/18
1999 2000	Desmond Howard	12 29	93 248	7.8	20 43	0	NQ* 8t/16t
2000	Allen Rossum Antonio Freeman	17	114	8.6 6.7	29	0	NQ*
2002			180	5.1	27	0	14/24
2003	Antonio Chatman	33	277	8.4	33	0	9/20
2004	Antonio Chatman		245	7.7	28	0	8/19
2005	Antonio Chatman		381	8.5	85t	1 0	7/12t
2006 2007	Charles Woodson		363 268	8.9 8.1	40 34	0	8/19 7/16
2008	Will Blackmon		398	11.1	76t	2	4/9
2009	Jordy Nelson	17	90	5.3	14	0	NQ*
2010	Tramon Williams		326	8.0	52	0	10/19
2011	Randall Cobb		295 292	11.3 9.4	80t 75t	1	4/7 5/14
2012	Randall Cobb * —	∠ı - Dir					e leaders
			4				

VETERANS

ANNUAL LEADERS

KICKOFF RETURNS

	KICKOFF	RET	URN	S		
						NFC/NFL
Year	Player Ret	Yds	Avg	LG	TD	Rank
1941	Tony Canadeo 4	110	27.5	55	0	_
1942	Andy Uram 8	208	26.0	98t	1	_
1943 1944	Tony Canadeo 10 Ted Fritsch	242 288	24.2 26.2	43 44	0	6 2
1944	Ted Fritsch 8	279	34.9	79	0	5
1946	Tony Canadeo6	163	27.2	38	Õ	15
1947	Ed Cody	269	26.9	39	0	5t
1948	Ed Smith	287	23.7	36	0	8
1949 1950	Jack Kirby	315 411	22.5 25.7	34 48	0	10 10
1951	Tony Canadeo 16 Dom Moselle 20	547	27.4	44	0	4
1952	Billy Grimes	422	23.4	34	Ö	15
1953	Billy Grimes	641	24.7	43	0	8
1954	Al Carmichael 19	531	27.9	49	0	3
1955 1956	Al Carmichael	418 927		100t 106t	1	1 3
1957	Don McIlhenny14	362	25.9	53	0	6
1958	Al Carmichael 29	700	24.1	60	0	5
1959	John Symank	338	24.1	39	0	5
1960	Tom Moore	397	33.1	84	0	1
1961 1962	Tom Moore	409 418	27.3 27.9	60 103t	0 1	7
1962	Herb Adderley 15 Herb Adderley 20	597	29.9	98t	1	3
1964	Tom Moore16	431	26.9	55	Ó	5
1965	Tom Moore	361	24.1	52	0	15
1966	Donny Anderson 23	533	23.2	61	0	15
1967	Travis Williams 18	739		104t	4	1
1968 1969	Herb Adderley 14 Dave Hampton 22	331 582	23.6 26.5	50 87t	0	11 5
1970	Larry Krause18	513		100t	i	3/7
1971	Dave Hampton 46	1,314	28.6	90t	1	3/3
1972	Ike Thomas 21	572	27.2	89	0	5/7
1973	Ike Thomas	527	22.9	34	0	9t/22t
1974 1975	Steve Odom	713 1,034	23.0 24.6	52 93t	0	14/25 6/11
1976	Mike C. McCoy18	457	25.4	65	Ó	4/9t
1977	Steve Odom	468	20.3	37	0	17/30
1978	Steve Odom	677	27.1	95t	1	1/1
1979	Aundra Thompson15	346		100t	1	NQ*
1980 1981	Mark Lee	589 270	19.6 19.3	35 31	0	15t/28t 19/40
1982	Mark Lee	436	21.8	76	0	11/21
1983	Harlan Huckleby41	757	18.5	57	0	17/37
1984	Del Rodgers	843	21.6	97t	1	6/14
1985	Gary Ellerson 29	521	18.0	32	0	15/32
1986 1987	Walter Stanley 28 Brent Fullwood 24	559 510	20.0 21.3	55 46	0	9/22t 9/13
1988	Brent Fullwood	421	20.0	31	0	9/22
1989	Vince Workman 33	547	16.6	46	0	16/31
1990	Charles Wilson 35	798	22.8	36	0	3/5
1991	Charles Wilson 23	522	22.7	82t	1	3t/5t
1992 1993	Corey Harris	485 611	21.1 26.6	50 95t	0 1	11/14t 1/1
1994	Corey Harris	618	21.3	59	0	12/23t
1995	Antonio Freeman 24	556	23.2	45	0	5/14
1996	Desmond Howard22	460	20.9	40	0	17/34
1997	Bill Schroeder 24	562	23.4	40	0	8t/14t
1998 1999	Roell Preston	1,497		101t 88t	2	3/6
2000	Basil Mitchell 21 Allen Rossum 50	464 1,288	22.1 25.8	92t	1	10t/20t 3/4
2001	Allen Rossum23	431	18.7	27	Ó	16/34
2002	Javon Walker	769	22.0	55	0	15/25
2003	Najeh Davenport 16	505	31.6	60	0	NQ*
2004	Robert Ferguson 21	526	25.0	71	0	4/7 NO*
2005 2006	ReShard Lee	319 670	21.3 21.6	35 35	0	NQ* 16t/30t
2007	Koren Robinson 25	596	23.8	67	0	11t/20t
2008	Will Blackmon 55	1,157	21.0	45	0	19/34
2009	Jordy Nelson 25	635	25.4	54	0	6/11
2010	Jordy Nelson	496	22.5	51	0	11/24
2011	Randall Cobb 34 Randall Cobb 38	941 964	27.7 1 25.4	108t 46		1/2 6/12

2012 Randall Cobb 38 964 25.4 46 0 6/12
* — Did not qualify for league leaders

TOTAL TACKLES

Year	Player TT	Solo	Ast	FF	FR
	Johnnie Gray	70	53	1	4
1976	Johnnie Gray	95	24	1	3
1977	Jim Carter157	121	36	11/2	0
1978	Steve Luke	133	17	4	2

Year 1979 1980 1981 1982 1983 1984 1985 1986 1987	Player TT Rich Wingo 166 Mike Douglass 165 Mike Douglass 180 George Cumby 94 Mike Douglass 162 Mark Murphy 116 Randy Scott 151 Brian Noble 113 Brian Noble 89	Solo 151 122 146 69 127 94 98 82 76	Ast 15 43 34 25 35 22 53 31 13	FF 3 3 7 2 4 0 2 1 0	FR 1 2 3 1 4 1 2 0 5
1988 1989	Tim Harris .111 Mark Murphy .111 Brian Noble .138	83 86 71	28 25 67	2 1 1	0 4 1
1990 1991 1992	Mark Murphy	103 64 80	25 57 37	1 1 1	0 1 2
1993 1994 1995	Johnny Holland 145 George Koonce	97 78 97	48 41 20	2 1 1	2 2 0
1996 1997 1998	George Koonce	76 86 79	41 33 42	0	1 0 0
1999 2000 2001	Darren Sharper	84 85 81	29 47 49	0 1 2	1 0 3
2002 2003	Nate Wayne 132 Nick Barnett	94 95	38 39	3	2
2004 2005 2006	Nick Barnett	116 128 112	46 66 43	0 1 1	1 3 2
2007 2008 2009	Nick Barnett 165 A.J. Hawk 121 Nick Barnett 122	109 84 96	56 37 26	0	1 0 0
2010 2011 2012	A.J. Hawk	97 109 105	37 33 37	0 2 0	1 0 0
		. 50			_

		SACKS		
		me official NFL statistic in 198.		NFL
		Player Sacks	Rank	Rank
	1972		NA	NA
	1973		NA	NA
	1974		NA	NA
	1975	Dave Pureifory 11	NA	NA
	1976	Mike P. McCoy8½	NA	NA
		Alden Roche8½	NA	NA
	1977	Dave Pureifory 8	NA	NA
		Dave Roller	NA	NA
	1978	Ezra Johnson 20½	NA	NA
	1979	Bob Barber 6	NA	NA
		Ezra Johnson 6	NA	NA
	1980	Mike Butler	NA	NA
		Ezra Johnson 9	NA	NA
	1981	Mike Butler10½	NA	NA
	1982	Ezra Johnson 5½	13t	21t
	1983		3	7
	1984	Mike Douglass 9	21	37t
	1985	Ezra Johnson 9½	19	30
	1986	Tim Harris 8	18t	34t
	1987	Tim Harris 7	16t	25t
	1988	Tim Harris 13½	5	5
	1989	Tim Harris 19½	2	2
	1990	Tim Harris	21t	40t
	1991	Tony Bennett	3t	6t
	1992	Tony Bennett 13½	6t	13t
	1993	Reggie White 13	1t	4t
	1994	Sean Jones 10½	5t	10t
	1995	Reggie White 12	.3	6t
	1996	Reggie White 8½	17	26
	1997	Reggie White 11	7	10
	1998	Reggie White 16	1	2
	1999	Keith McKenzie8	15t	30t
	2000	John Thierry6½	20t	42t
	2001	Kabeer Gbaja-Biamila 13½	3t	4t
	2002	Kabeer Gbaja-Biamila 12	4t	6t
s	2003	Kabeer Gbaja-Biamila 10	6t	13t
3	2004	Kabeer Gbaja-Biamila 131/2	2	3
	2005	Kabeer Gbaja-Biamila8	11t	24t
	2006	Aaron Kampman 15½	1	2
	2007	Aaron Kampman 12	6	11t
	2008	Aaron Kampman 9½	7	13
	2009	Clay Matthews 10	8	11t
	2010	Clay Matthews 13½	2	4
	2011	Clay Matthews 6	26t	49t
36	2012 52	Clay Matthews 13	2	5

	To	-1 044			Due	la las as					N	at Danai			
Year	Plays	tal Offe	ense <u>Y/G</u>	Att	Yards	hing <u>Y/G</u>	TD		Att	Cmp	Pct	et Passi Yards	ng <u>Y/G</u>	TD	Int
1932	568	2131	163.92	434	1333	95.21	7		134	48	35.8	798	61.38	9	14
1933	705	2702	207.85	487	1513	116.38	13		209	89	42.6	1186	91.23	6	18
1934	654	2340	180.00	456	1183	91.00	8		197	74	37.6	1165	89.62	10	19
1935	682	3021	251.75	447	1562	130.17	7		230	93	40.4	1449	131.73	11	27
1936	750	3323	276.92	490	1664	138.67	11		255	108	42.4	1629	148.09	17	19
1937 1938	702 665	3201 3037	291.00 276.09	483 454	1786 1571	162.36 142.82	10 9		216 210	95 91	44.0 43.3	1398 1466	127.09 133.27	16 20	26 20
1939	748	3445	313.18	500	1574	143.09	13		248	101	40.7	1871	170.09	14	15
1940	746	3400	309.09	463	1604	145.82	10		283	118	41.7	1796	163.27	18	26
1941	721	3294	299.45	467	1550	140.91	13		253	133	52.6	1731	157.36	17	13
1942	755	3790	344.55	422	1374	124.91	10		330	172	52.1	2407	218.82	28	18
1943 1944	652 651	3351 3024	335.10 302.40	397 395	1442 1517	144.20 151.70	13 16		253 253	114 105	45.1 41.5	1909	190.90 147.10	21 15	19 24
1944	596	2869	286.90	377	1325	132.50	15		218	81	37.2	1471 1536	153.60	14	24
1946	741	2618	238.00	560	1765	160.45	12		178	54	30.3	841	76.45	4	18
1947	763	3769	314.08	510	2149	179.08	14		253	112	44.3	1620	135.00	17	19
1948	721	2842	236.83	446	1759	146.58	- 11		274	109	39.8	1071	89.25	8	29
1949	802	3119	259.92	503	2061	171.75	7		299	91	30.4	1058	88.17	5	29
1950 1951	765 791	3210 3753	267.50 312.75	398 313	1706 1196	142.17 99.67	15 8		367 478	140 231	38.1 48.3	1504 2557	125.33 213.08	14 26	37 29
1952	742	3859	321.58	405	1485	123.75	11		337	161	47.8	2374	197.83	26	25
1953	776	3220	268.33	424	1665	138.75	14		352	147	41.8	1555	129.58	9	34
1954	733	3487	290.58	321	1328	110.67	13		412	195	47.3	2159	179.92	14	19
1955	781	3662	305.17	433	1883	156.92	11		348	159	45.7	1779	148.25	17	19
1956	690	3819	318.25	337	1421	118.42	13		353	171	48.4	2398	199.83	21	18
1957 1958	705 693	3232 3241	269.33 270.08	380 345	1441 1421	120.08 118.42	13 7		325 348	157 161	48.3 46.3	1791 1820	149.25 151.67	12 15	23 27
1959	689	3739	311.58	421	1907	158.92	15		268	128	47.8	1832	152.67	16	17
1960	742	4025	335.42	463	2150	179.17	29		279	137	49.1	1875	156.25	9	13
1961	780	4714	392.83	474	2350	195.83	27		306	177	57.8	2364	197.00	18	16
1962	829	4791	342.21	518	2460	175.71	36		311	187	60.1	2331	166.50	14	13
1963	869	4781	341.50	504	2248	160.57	22		345	179	51.9	2533	180.93	22	21
1964 1965	863 781	4381 3601	312.93 257.21	495 432	2276 1488	162.57 106.29	23 14		321 306	186 166	57.9 54.2	2105 2113	150.36 150.93	16 19	6 14
1966	824	4275	305.36	475	1673	119.50	18		318	193	60.7	2602	185.86	18	5
1967	846	4279	305.64	474	1915	136.79	18		331	182	55.0	2364	168.86	15	27
1968	809	4024	287.43	450	1749	124.93	12		318	188	59.1	2275	162.50	21	15
1969	785	4068	290.57	432	1692	120.86	11		319	182	57.1	2376	169.71	20	17
1970	847	3409	243.50	453	1595	113.93	8		351	177	50.4	1814	129.57	11	24
1971 1972	772 798	3914 3539	279.57 252.79	500 544	2229 2127	159.21 151.93	18 17		254 237	121 101	47.6 42.6	1685 1412	120.36 100.86	12 7	24 9
1973	809	3256	232.57	527	1973	140.93	10		255	119	46.7	1283	91.64	7	17
1974	884	3607	257.64	482	1571	112.21	10		385	187	48.6	2036	145.43	5	21
1975	867	3619	258.50	431	1547	110.50	14		394	212	53.8	2072	148.00	11	22
1976	883	3452	246.57	485	1722	123.00	15		357	164	45.9	1730	123.57	10	22
1977	828 944	3212 4107	229.43	469	1464 2023	104.57	5 16		327	164 180	50.2	1748	124.86	6 11	21 18
1978 1979	974	4542	256.69 283.88	550 483	1861	126.44 116.31	14		357 444	240	50.4 54.1	2084 2681	130.25 167.56	15	22
1980	1047	5097	318.56	493	1806	112.88	13		511	289	56.6	3291	205.69	15	29
1981	1044	4859	303.69	478	1670	104.38	- 11		514	286	55.6	3189	199.31	24	24
1982	578	2910	323.33	283	1081	120.11	12		267	143	53.6	1829	203.22	12	15
1983	1007	6172	385.75	439	1807	112.94	15		526	311	59.1	4365	272.81	33	32
1984 1985	1009 1031	5449 5371	340.56 335.69	461 470	2019 2208	126.19 138.00	18 16		506 513	281 267	55.5 52.0	3430 3163	214.38 197.69	30 21	30 27
1986	1026	5061	316.31	424	1614	100.88	8		565	305	54.0	3447	215.44	18	27
1987	964	4482	298.80	464	1801	120.07	13		455	234	51.4	2681	178.73	15	17
1988	1018	4664	291.50	385	1379	86.19	14	7 3	582	319	54.8	3285	205.31	13	24
1989	1045	5780	361.25	397	1732	108.25	13		600	354	59.0	4048	253.00	27	20
1990 1991	953 940	4675 4332	292.19 270.75	350 381	1369 1389	85.56 86.81	5 12		541 514	302 272	55.8 52.9	3306 2943	206.63 183.94	20 17	21 19
1992	990	4785	299.06	420	1555	97.19	7		527	340	64.5	3230	201.88	20	15
1993	1006	4750	296.88	448	1619	101.19	14		528	322	61.0	3131	195.69	19	24
1994	1059	5316	332.25	417	1543	96.44	11		609	375	61.6	3773	235.81	33	14
1995	1036	5750	359.38	410	1428	89.25	9		593	372	62.7	4322	270.13	39	15
1996	1053	5475	342.19	485	1838	114.88	9		548	328	59.9 50.1	3637	227.31	39	13
1997 1998	1008 1036	5614 5636	350.88 352.25	459 447	1909 1526	119.31 95.38	7		523 575	309 361	59.1 62.8	3705 4110	231.56 256.88	35 33	16 23
1999	1030	5419	338.69	386	1519	94.94	13		605	344	56.9	3900	243.75	23	23
2000	1038	5321	332.56	404	1643	102.69	13		600	348	58.0	3678	229.88	21	16
2001	942	5463	341.44	410	1693	105.81	- 11		510	314	61.6	3770	235.63	32	15
2002	1058	5560	347.50	451	1933	120.81	12		580	361	62.2	3627	226.69	29	16
2003	999	5798	362.38	507	2558	159.88	18		473	310	65.5	3240	202.50	32	21
2004 2005	1053 1051	6357 5118	397.31 319.88	441 398	1908 1352	119.25 84.50	9		598 626	382 383	63.9 61.2	4449 3766	278.06 235.38	36 20	19 30
2005	1085	5458	341.13	431	1663	103.94	9		630	350	55.6	3795	237.19	18	18
2007	985	5931	370.69	388	1597	99.82	13		578	383	66.3	4334	270.88	30	15
2008	1012	5618	351.13	437	1805	112.81	11	2 3	541	343	63.4	3813	238.31	28	13
2009	1042	6065	379.06	438	1885	117.81	20		553	357	64.6	4180	261.25	30	8
2010	1000	5730 6482	358.13	421 395	1606 1558	100.38	11		541 552	352 376	65.1 68.1	4124	257.75	31 51	13
2011 2012	988 1042	6482 5751	405.13 359.44	395 433	1558 1702	97.38 106.38	12 9		552 558	376 374	68.1 67.0	4924 4049	307.75 253.06	51 40	8 8
				statistics, a cat											

NOTE: Total Offense from 1932-49 includes lateral statistics, a category eliminated before the 1950 season. In 1947, the league began charting "yards lost attempting to pass." Passing figures from 1932-46 not include this number. Totals from 1947-2012 are NET figures, passing totals from 1932-46 are GROSS figures. In 1963, Elias Sports Bureau and the NFL changed "yards lost attempting to pass" to "team sacks." In 1982, Elias officially began keeping individual sacks.

2012 REVIEW

	Tot	tal Defe	neo	THE REAL PROPERTY.	Due	hing				/4 /52	N	et Passi	ina	X SE	
Year	Plays		Y/G	Att	Yards	Y/G	TD		Att	Cmp	Pct	Yards	Y/G	TD	Int
1933	629	1929	148.38	442	1210	93.08	4		179	48	26.8	711	54.69	7	30
1934 1935	699 649	2334 2091	179.54 174.25	517 448	1564 1219	120.31 101.58	9 6		172 190	56 61	32.6 32.1	686 837	52.77 76.09	3 11	25 27
1936	713	2664	222.00	479	1494	124.50	5		227	81	35.7	1170	106.36	7	31
1937	603	2299	209.00	400	1184	107.64	8		197	70	35.5	1115	101.36	7	22
1938	613	2594	235.82	372	1206	109.64	8		232	92	39.7	1343	122.09	5	22
1939 1940	575 639	2770 2532	251.82 230.18	333 387	1165 1040	105.91 94.55	12 9		239 2 52	106 98	44.4 38.9	1602 1492	145.64 135.64	9	26 40
1941	604	2586	235.09	356	1221	111.00	10		233	104	44.6	1343	122.09	8	25
1942	622	3076	279.64	376	1559	141.73	17	2	242	100	41.3	1471	133.73	8	33
1943	607	2707	270.70	350	1112	111.20	9		242	111	45.9	1420	142.00	16	42
1944 1945	592 628	2417 3116	241.70 311.60	357 388	1130 1349	113.00 134.90	10 16		227 231	89 111	39.4 48.1	1229 1708	122.90 170.80	10	29 24
1946	581	2660	241.82	367	1372	124.73	15		214	94	43.9	1288	117.09	8	24
1947	712	3206	267.17	433	1606	133.83	13		277	122	44.0	1600	133.33	14	30
1948 1949	802 800	3667 3956	305.58 329.67	537 501	2153 2077	179.42 173.08	21 20		260 292	134 138	51.5 47.3	1514 1879	126.17 156.58	13 15	29 20
1950	801	4473	372.75	422	1885	157.08	24		379	185	48.8	2588	215.67	24	27
1951	809	4470	372.50	496	2152	179.33	22		313	157	50.2	2318	193.17	25	22
1952	755	3269	272.42	415	1507	125.58	16		340	162	47.6	1762	146.83	17	22
1953 1954	719 777	3851 4350	320.92 362.50	407 403	1746 1871	145.50 155.92	24 13		312 374	144 208	46.2 55.6	2105 2479	175.42 206.58	15 17	28 19
1955	734	3862	321.83	475	2174	181.17	18		259	118	45.6	1688	140.67	13	31
1956	772	4710	392.50	512	2619	218.25	21		260	144	55.4	2091	174.25	17	21
1957	776	4197	349.75	462	2159	179.92	18		314	153	48.7	2038	169.83	18	30
1958 1959	763 759	4615 3552	384.58 296.00	427 430	2040 1770	170.00 147.50	24 14		336 329	175 169	52.1 51.4	2575 1782	214.58 148.50	24 14	13 14
1960	715	3442	286.83	350	1285	107.08	7		365	192	52.6	2157	179.75	19	22
1961	826	4051	337.58	412	1694	141.17	12		414	218	52.7	2357	196.42	13	29
1962 1963	759 845	3277 3599	234.07 257.07	404 428	1531 1586	109.36 113.29	4 11		355 378	187 180	52.7 47.6	1746 2013	124.71 143.79	10	31 22
1964	780	3179	227.07	417	1532	109.43	15		318	173	54.4	1647	117.64	11	16
1965	907	3969	283.50	480	1988	142.00	10		383	187	48.8	1981	141.50	11	27
1966	883	3603	257.36	446	1644	117.43	9 7		390	202	51.8	1959	139.93 98.36	7	28
1967 1968	809 831	3300 3596	235.71 256.86	443 476	1923 1800	137.36 128.57	11		337 327	155 157	46.0 48.0	1377 1796	128.29	13 14	26 17
1969	881	3827	273.36	485	1982	141.57	7		360	177	49.2	1845	131.79	13	19
1970	854	4055	289.64	453	1829	130.64	14		369	177	48.0	2226	159.00	13	20
1971 1972	861 812	4008 3474	286.29 248.14	489 443	1707 1517	121.93 108.36	7 14		353 340	186 174	52.7 51.2	2301 1957	164.36 139.79	21 7	16 17
1973	858	3821	272.93	506	1999	142.79	13		327	180	56.0	1822	130.14	14	15
1974	876	3641	260.07	465	1641	117.21	10		383	188	49.1	2000	142.86	10	23
1975	981	4511	322.21	580	2339	167.07	14		369	192	52.0	2172	155.14	13	14
1976 1977	943 938	4123 4033	294.50 288.07	546 582	2288 2314	163.43 165.29	17 16		354 319	196 186	55.4 58.3	1835 1719	131.07 122.79	13 10	11 13
1978	1131	4963	310.19	620	2439	152.44	19		463	254	54.9	2524	157.75	16	27
1979	1114	5647	352.94	639	2885	180.31	14		440	249	56.6	2762	172.63	21	18
1980 1981	1059 1087	5782 5185	361.38 324.06	565 546	2399 2098	149.94 131.13	19 21		460 505	259 284	56.3 56.2	3383 3087	211.44 192.94	19 18	13 30
1982	622	2707	300.78	275	932	103.56	9		327	177	54.1	1775	197.22	9	12
1983	1156	6403	400.19	597	2641	165.06	28		518	300	57.9	3762	235.13	20	19
1984	1140	5291	330.69	545	2145	134.06	14		551	315	57.2 58.0	3146	196.63	16	27
1985 1986	1051 1041	5173 5015	323.31 313.44	494 565	2047 2095	127.94 130.94	17 16		509 448	295 267	59.6	3126 2920	195.38 182.50	22 31	15 20
1987	1024	4923	328.20	521	1920	128.00	15	4	469	279	59.5	3003	200.20	14	18
1988	1018	4843	302.69	514	2110	131.88	17		474	256	54.0	2733	170.81	12	20
1989 1990	970 981	5347 5442	334.19 340.13	460 475	2008 2059	125.50 128.69	15 16		476 479	302 256	63.4 53.4	3339 3383	208.69 211.44	22	25 16
1991	1033	4812	300.75	457	1546	96.63	10		531	305	57.4	3266	204.13	20	15
1992	923	5098	318.63	406	1821	113.81	12		483	277	57.3	3277	204.81	16	15
1993 1994	999 1023	4482 4764	280.13 297.75	424 381	1582 1363	98.88 85.19	6 9		529 605	290 337	54.8 55.7	2900 3401	181.25 212.56	16 20	18 21
1995	1023	5155	322.19	374	1515	94.69	12		616	351	57.0	3640	227.50	25	13
1996	981	4156	259.75	400	1416	88.50	7		544	283	52.0	2740	171.25	12	26
1997	1047	4827	301.69	443	1876	117.25	16		563	288	51.2	2951	184.44	10	21
1998 1999	980 1040	4507 5309	281.69 331.81	390 472	1442 1804	90.13 112.75	23 16		540 538	296 304	54.8 56.5	3065 3505	191.56 219.06	23 20	13 26
2000	1012	5069	316.81	417	1618	101.13	7		557	307	55.1	3451	215.69	28	21
2001	1041	4937	308.56	406	1769	110.56	10		583	341	58.5	3168	198.00	14	20
2002 2003	987 1036	4985 5101	311.56 318.81	413 413	1998 1701	124.88 106.31	14 10		531 589	287 326	54.0 55.3	2987 3400	186.69 212.50	24 18	24 21
2003	967	5541	346.31	409	1878	117.38	12		518	314	60.6	3663	228.94	33	8
2005	969	4690	293.13	504	2010	125.63	10	4	430	252	58.6	2680	167.50	22	10
2006	1002	5134	320.88	441	1825	114.06	12		515	286	55.5	3309	206.81	25	23
2007 2008	994	5013 5349	313.31 334.31	424 458	1647 2105	102.94 131.56	6 20		534 518	295 287	55.2 55.4	3366 3244	210.38 202.75	23 22	19 22
2009	948	4551	284.44	371	1333	83.31	5		540	294	54.4	3218	201.13	29	30
2010	969	4945	309.06	395	1838	114.88	6		527	296	56.2	3107	194.19	16	24
2011 2012	1049 1033	6585 5388	411.56 336.75	383 418	1789 1896	111.81 118.50	10 12		637 568	390 313	61.2 55.1	4796 3492	299.75 218.25	29 24	31 18
	. 555	2200	0		. 500	5.00		,							

NOTE: Total Defense from 1933-49 includes lateral statistics, a category eliminated before the 1950 season. In 1947, the league began charting "yards lost attempting to pass." Passing figures from 1932-46 do not include this number. Totals from 1947-2012 are NET figures; passing totals from 1932-46 are GROSS figures. In 1963, Elias Sports Bureau and the NFL changed "yards lost attempting to pass" to "team sacks." In 1982, Elias officially began keeping individual sacks.

TOP INDIVIDUAL SEASONS, RUSHING

				TOP
	AN GRE			
Date S 7	Opp Min	<u>Att</u> 15	<u>Yds</u> 53	<u>TD</u> 2
S 14	Det	23	160	1
S 21 at	Ari	21	53	0
		19	176	2
0 5 0 12	Sea KC	27	118 139	2 1
	StLR	20	35	Ó
	Min	21	137	0
N 10 N 16 at	Phi	0.4	192 109	1 1
N 16 at N 23	SF	07	154	0
	Det	13	57	Õ
D 7	ChiB	30	80	1
D 14 at D 22 at	SD Oak	0.4	75 127	1 1
D 28	Den	20	218	2
16 gan		. 355	1883	15
		, 196		
Date S 16	Opp Min	<u>Att</u>	<u>Yds</u> 75	<u>TD</u> 0
S 23	StLC		122	0
S 30	ChiB		126	3
0 7	Det	20	95	0
0 14 at 0 21	Min SF	17	164 160	2
0 28 at		40	68	1
		25	124	4
N 11 at N 18	Phi	25	141 46	4 0
	Det	19	47	1
D 2	LAB	16	71	2
D 9 at		24	79	1
	:LARm 1es	23	156 1474	1 19
	-YARD R			
Year Pl 1949 T.	<u>ayer</u> Canadeo		ards Av 1052 5.	g <u>TD</u>
1960 J.T	Taylor	.230	1101 4.	
	Taylor Taylor	.243	1307 5. 1474 5.	
1962 J.1	Taylor	.248	1018 4.	.1 9
1964 J.T	Taylor	.235	1169 5.	
1971 J.E	Brockington Brockington	.274	1105 5. 1027 3.	
1973 J.E	Brockington	.265	1144 4.	.3 3
	Middleton Bennett		I 116 3. I 067 3.	
1997 D.	Levens	.329	1435 4.	.4 7
1999 D. 2000 A.	Levens Green	.279	1034 3. 1175 4.	
2000 A. 2001 A.	Green	.304	1387 4.	6 9
2002 A.	Green	.286	1240 4.	
	Green		1883 5. 1163 4.	
	Green		1059 4.	
2009 R.	Grant	.282	1203 3. 1253 4.	
DOR	SEY LE	VEN:	S, 199	97
Date S 1	Opp ChiB	Att 22	<u>Yds</u> 80	<u>TD</u> 1
	Phi		91	0
S 14	Mia		121	0
S 21	Min		79	0
S 28 at 0 5	Det	16	107 44	0
	ChiB		74	0
0 27 at	NE	26	100	1
N 2	Det		59 81	0
N 9 N 16 at	StLR		103	0 2
N 23	DalC		190	1
D 1 at	Min	31	108	2
	TB		54 73	0
D 14 at D 20	Car	17	73 71	0
			1435	7
io gaii	nes	. 329	1433	•

AHMAN GREEN,	2001	
Date Opp Att	Yds	TD
S 9 Det 17		2
S 24 Was 25	116	0
S 30 at Car 19	53	0
0 7 at TB	59	0
0 14 BalR 20	54	1
0 21 at Min11	73	0
N 4 TB24	169	1
N 11 at ChiB 18	93	0
N 18 Atl17	62	0
N 22 at Det 22	102	1
D 3 at Jax 17	31	0
D 9 ChiB 29	125	1
D 16 at Ten 10	11	0
D 23 CleB 21	150	Ō
	31	1
J 6 at NYG 23		2
16 games304		9



JIM T	AYLOR,	196	31	
Date	Opp	Att	Yds	TD
S 17	Det	. 15	85	1
S 24	SF	. 13	63	0
0 1	ChiB	. 19	130	1
0 8	BalC	. 13	82	1
0 15 at	CleB	. 21	158	4
0 22 at	Min	. 14	46	1
0 29	Min	. 16	54	0
N 5 at	BalC	. 12	93	0
N 12 at	ChiB	. 15	69	0
N 19	LARm	. 19	47	2
N 23 at	Det	. 19	94	2
D 3	NYG	. 27	186	2
D 10 at	SF	. 22	122	1
D 17 at	LARm	. 18	78	0
14 gam	es:	243	1307	15

RYAN GRANT, 20	009	
Date Opp Att	Yds	TD
S 13 ChiB 16	61	1
S 20 Cin 14	46	1
S 27 at StLR26	99	0
0 5 at Min11	51	0
0 18 Det 24	90	0
O 25 at CleB 27	148	1
N 1 Min10	30	0
N 8 at TB	96	1
N 15 DalC 19	79	0
N 22 SF21	129	1
N 26 at Det 20	61	0
D 7 BalR 18	41	0
D 13 at ChiB 20	137	2
D 20 at Pit8	37	1
D 27 Sea16	97	2
J 3 at Ari11	51	1
16 games 282	1253	11

AHMAN GREEN, 2002				
Date	Орр	Att	Yds	TD
S 8	Atl	. 27	155	0
S 15 at	NO	. 17	81	0
S 22 at	Det	(inactive)	
S 29	Car	. 17	73	0
0 7 at	ChiB	. 27	107	0
0 13 at	NE	. 31	136	1
0 20	Was	. 24	88	3
N 4	Mia	. 19	72	1
N 10	Det	. 12	50	0
N 17 at	Min	. 18	71	1
N 24 at	TB	. 18	56	0
D 1	ChiB	. 12	78	0
D 8	Min	(inactive)	
D 15 at	SF	. 24	90	1
D 22	Buf	. 26	116	0
D 29 at	NYJ	. 14	67	0
14 gam	es	286	1240	7

RYA	RYAN GRANT, 2008				
Date	Орр	Att	Yds	TD	
S 8	Min	. 12	92	0	
S 14 a	t Det	. 15	20	0	
S 21	DalC	. 13	54	0	
S 28 a	t TB	. 15	20	0	
0 5	Atl	. 18	83	0	
0 12 a	t Sea	. 33	90	0	
0 19	Ind	. 31	105	1	
N 2 a	t Ten	. 20	86	0	
N 9 a	t Min	. 16	75	1	
N 16	ChiB	. 25	145	1	
N 24 a	t NO	. 18	67	0	
N 30	Car	. 12	39	0	
D 7	HouT	. 19	104	1	
D 14 a	t Jax	. 21	56	0	
D 22 a	t ChiB	. 25	61	0	
D 28	Det	. 19	106	0	
16 gar	nes	312	1203	4	

AHM/	AN GRE	EN,	2000	
Date	Орр	Att	Yds	TD
S 3	NYJ			0
S 10 at	Buf	. 11	46	0
S 17	Phi	3	3	0
S 24 at	Ari	. 12	93	1
0 1	ChiB	3	20	0
0 8 at	Det	. 22	69	0
0 15	SF	. 11	40	2
0 29 at	Mia	. 15	94	0
N 6	Min	. 23	68	1
N 12 at	TB	. 16	65	0
N 19	Ind	. 24	153	0
N 27 at	Car	. 12	61	1
D 3 at	ChiB	. 20	69	2
D 10	Det	. 27	118	1
D 17 at	Min	. 25	161	0
D 24	TB	. 27	74	2
16 gam	es	263	1175	10

J	IM	Т	AYLOR, 1	96	4	
D	ate		Opp A	\tt	Yds	TD
			ChiB			0
S	20		BalC	18	98	1
S	28	at	Det	20	50	0
0	4		Min	. (0	lid not p	lay)
0	11		SF	23	133	2
0	18	at	BalC	17	82	1
0	25		LARm	13	31	1
N	1	at	Min	17	108	1
N	8		Det	19	145	2
N	15	at	SF	15	44	0
N	22		CleB	22	63	2
N	29	at	DalC	17	82	0
D	5	at	ChiB	21	89	1
D	13	at	LARm	17	165	1
1:	3 ga	am	es23	35	1169	12

TOP IND RATING

			N ROI					
			NO					
			Car					
			ChiB .					
			Den					
			Atl					
			StLR.					
			Min					
			SD					-
			Min					
			TB					
			Det					
			NYG .					
			Oak					
			KC					
			ChiB .					
								-
			Det					
1;	ga	am	es	504	2-343-	6	4643	45
Α	AR	OI	N ROI	DGI	ERS.	201	2 (10	8.0)

AARON RODGERS		
Date Opp A-	C-I Yds	TD
S 9 SF44-30)-1 303	2
S 13 ChiB 32-22	2-1 219	1
S 24 at Sea 39-20	3-0 223	0
S 30 NO 41-3	1-1 319	4
0 7 at Ind 32-20)-1 235	3
0 14 at HouT37-24	4-0 338	6
0 21 at StLR 37-30	0-0 342	3
0 28 Jax 35-25	2-0 186	2
N 4 Ari30-14	4-1 218	4
N 18 at Det 27-19	9-1 236	2
N 25 at NYG 25-14	4-1 219	1
D 2 Min35-2	7-1 286	1
D 9 Det 24-14	4-0 173	0
D 16 at ChiB 36-23	3-0 291	3
D 23 Ten 38-2	7-0 342	3
D 30 at Min 40-28	3-0 365	4
16 games 552-371	I-8 4295	39

Year Player	Pct	Yds	TD	Int
1983 L.Dickey	59.7	4458	32	29
1989 D.Majkowsk	ki 58.9	4318	27	20
1995 B.Favre	63.0	4413	38	13
1998 B.Favre	63.0	4212	31	23
1999 B.Favre	57.3	4091	22	23
2004 B.Favre	64.1	4088	30	17
2007 B.Favre	66.5	4155	28	15
2008 A.Rodgers.	63.6	4038	28	13
2009 A.Rodgers.	64.7	4434	30	7
2011 A.Rodgers.	68.3	4643	45	6
2012 A.Rodgers.	67.2	4295	39	8

	AF			R, 1966 A-C-I		
				. 19-14-1		0
				. 30-20-0		_
				. 20-12-0		
0	2		Det	. 19-11-0	212	2
0	9	at	SF	. 26-18-1	287	2
0	16	at	ChiB	18-8-1	80	0
0	23		Atl	13-8-0	217	1
0	30	at	Det	. 13-11-0	154	1
Ν	6		Min	. 18-11-0	140	0
Ν	20		ChiB	5-3-0	53	0
Ν	27	at	Min	. 31-20-0	149	2
D	4		SF	. 24-13-0	236	1
D	10	at	BalC	15-7-0	96	1
D	18	at	LARm	0-0-0	0	0
14	1 ga	am	es25	1-156-3	2257	14

IVIDUAL SEASONS	, PAS	SER
AARON RODGERS, 20	09 (10	3.2)
Date Opp A-C-I	Yds	TD
S 13 ChiB 28-17-0	184	1
S 20 Cin 39-21-0	261	1
S 27 at StLR 23-13-0	269	2
0 5 at Min 37-26-1	384	2
O 18 Det 37-29-1	358	2
O 25 at CleB 20-15-0	246	3
N 1 Min41-26-0	287	3
N 8 at TB35-17-3	266	2
N 15 DalC 36-25-0	189	1
N 22 SF 45-32-0	344	2
N 26 at Det 39-28-0	348	3
D 7 BalB 40-26-2	263	3
D 13 at ChiB 24-16-0	180	0
D 20 at Pit 48-26-0	383	3
D 27 Sea 23-12-0	237	1
.I 3 at Ari 26-21-0	235	i
AARON RODGERS, 20 Date Opp A-C-1 S 13 ChiB 28-17-0 S 20 Cin 39-21-0 S 27 at StLR 23-13-0 O 5 at Min 37-26-1 O 25 at CleB 20-15-0 N 1 Min 41-26-0 N 8 at TB 35-17-3 N 15 DalC 36-25-0 N 22 SF 45-32-0 N 26 at Det 39-28-0 D 7 BalR 40-26-2 D 3 at ChiB 24-16-0 D 20 at Pit 48-26-0 D 27 Sea 23-12-0 J 3 at Ari 26-21-0 16 games 541-350-7	4434	30
AARON RODGERS, 20 Date Opp A-C-1 S 12 at Phi 31-19-2 S 19 Buf 29-19-0 O 3 Det 17-12-2 O 10 at Was 46-27-1 O 17 Mia 33-18-1 O 24 Min 34-21-2 O 31 at NVJ 34-15-0 N 7 DalC 34-27-0 N 28 at Atl 35-26-0 D 5 SF 30-21-0 D 12 at Det 11-7-1 D 19 at NE (i	10 (10	1 2)
Date Onn A-C-I	2hY	TD
S 12 at Phi 31-19-2	188	2
S 19 Ruf 29-19-0	255	2
S 27 at ChiB 45-34-1	316	1
0 3 Det 17-12-2	181	3
0 10 at Was 46-27-1	203	1
0 10 at Was 40 27 1	313	1
0 24 Min 34-21-2	205	2
0 31 at NVI 34-15-0	170	'n
N 7 DalC 34-27-0	280	3
N 21 at Min 21-22-0	203	4
N 20 at Atl 25 26 0	244	4
D 5 CE 20.21 0	200	2
D 12 at Dat 11 7 1	290 46	0
D 10 at NE /i	nantiva)	۰
D 26 NVC 27.25.0	10011100)	4
D 20 NTG 37-25-0	404	4
D 19 at NE	2022	28
Data Onn ACL	20 (aa	.3)
C 2 C+I D 51 20 2	200	10
0 11 at Chip 27 21 1	212	2
3 11 at UIID 3/-21-1	1/1	o o
0 1/ NTU 20-14-U	202	2
BRETT FAVRE, 198 Date Opp A-C-4 S 3 Stl.R. .51-29-3 S 11 at ChiB .37-21-1 S 17 NYG .25-14-0 S 24 at Jac .30-20-1 O 8 at DalC .41-21-1 0 15 Det .34-23-0 0 22 Min .43-22-0 0 29 at Det .43-26-3 N 5 at Min .30-17-2 N 12 ChiB .33-25-0	20Z	4
0 0 at Dat 04.00.0	290	1
U 15 Det 34-23-0	342	2
U ZZ MIN 43-22-0	295	4
U 29 AT Det 43-26-3	304	1
N 5 AT MIN30-1/-2	1//	Ü
N 12 ChiB 33-25-0	336	5

BRETT FAVRE, 1	
Date Opp A-C-	I Yds TD
S 3 StLR 51-29-	
S 11 at ChiB 37-21-	
S 17 NYG 25-14-	
S 24 at Jax 30-20-	1 202 2
O 8 at DalC 41-21-	1 295 1
O 15 Det 34-23-	0 342 2
0 22 Min 43-22-	0 295 4
0 29 at Det 43-26-	3 304 1
N 5 at Min30-17-	2 177 0
N 12 ChiB 33-25-	0 336 5
N 19 at CleB 28-23-	0 210 3
N 26 TB 24-16-	0 267 3
D 3 Cin 43-31-	1 339 3
D 10 at TB 46-27-	1 285 1
D 16 at NO 30-21-	0 308 4
D 24 Pit 32-23-	0 301 2
16 games 570-359-1	3 4413 38
BART STARR, 19	64 (97.1)
Date Opp A-C-	

BAR1		RR, 1964		
Date	Opp	A-C-I	Yds	TD
S 13	ChiB	16-8-0	127	2
S 20	BalC	21-16-3	175	0
S 28 at	Det	16-12-1	160	0
0 4	Min	21-11-0	216	2
0 11	SF	22-13-0	144	1
0 18 at	BalC	33-18-0	286	1
0 25	LARm.	23-12-0	111	0
N 1 at	Min	18-12-0	186	4
N 8	Det	20-14-0	190	0
N 15 at	SF	5-1-0	44	1
N 22	CleB	18-13-0	131	0
N 29 at	DalC	20-9-0	105	3
D 5 at	ChiB	13-9-0	75	0
D 13 at	LARm.	26-15-0	194	1
14 gam	es2	272-163-4	2144	15

BRFT	ΤF	AVRE, 19	96 (95 8)
Date	Opp	A-C-I	Yds TD 247 4 261 3 231 3 198 2
	TB	27-20-0	247 4
S 9	Phi .	31-17-0	261 3
S 15	SD .	33-22-1	231 3
S 22 at S 29 at	IVIIII .	3/1-14-1	209 4
0 6 at	ChiB		246 4
0 14	SF	61-28-2	395 1
0 27	TB	31-19-1	178 0
N 3	Det .	35-24-1	281 4
N 10 at	NU DalC	49-27-1	314 2 194 1
N 24 at	StLR	37-21-0 38-25-2 27-19-0 38-20-2	192 2
D 1	ChiB	27-19-0	231 1
D 8	Den.	38-20-2	280 4
D 15 at	Det .	25-16-1	240 1
16 gam	IVIIN .	25-16-1 23-15-0 543-325-13	202 3 3899 39
BRF1	TF	AVRE, 20	07 (95 7)
Date	Opp	A-C-I	Yds TD
S 9	Phi .	42-23-1 38-29-1 45-28-0	206 0
S 16 at	NYG	38-29-1	286 3
S 23	SD .	45-28-0	369 3 344 2
0 30 at	ChiR	40-29-1	322 1
0 14	Was	45-32-0 40-29-1 37-19-2 27-21-0 34-24-2	188 0
0 29 at	Den.	27-21-0	331 2
N 4 at	KC	34-24-2	360 2
N 11	Min.	46-33-0	351 3
N 18	Dat .	3U-22-U 41-31-N	218 3 381 3
N 29 at	DalC	14-5-2	56 0
D 9	Oak.	23-15-1	266 2
D 16 at	StLR	30-19-2	225 2
D 23 at	ChiB	32-17-2	153 0
16 gam	Det .		99 2 4155 28
RREI	II I-	ひいんト うい	M1 (QZ 1)
RREI	II I-	ひいんト うい	M1 (QZ 1)
RREI	II I-	ひいんト うい	M1 (QZ 1)
RREI	II I-	ひいんト うい	M1 (QZ 1)
RREI	II I-	ひいんト うい	M1 (QZ 1)
RREI	II I-	ひいんト うい	M1 (QZ 1)
Date S 9 S 24 S 30 at O 7 at O 14 O 21 at	Opp Det . Was Car . TB BalR	AVRE, 20 A-C-1 28-22-0 31-20-1 39-25-2 35-20-3 34-27-0	Yds TD 260 2 236 3 308 3 258 1 337 3
Date S 9 S 24 S 30 at O 7 at O 14 O 21 at N 4	Opp Det . Was Car . TB BalR	AVRE, 20 A-C-1 28-22-0 31-20-1 39-25-2 35-20-3 34-27-0	Yds TD 260 2 236 3 308 3 258 1 337 3
Date S 9 S 24 S 30 at O 7 at O 14 O 21 at N 4 N 11 at	Opp Det. Was Car. TB BalR Min. TB ChiB	AVRE, 20 <u>A-C-I</u> . 28-22-0 . 31-20-1 . 39-25-2 . 35-20-3 . 34-27-0 . 35-21-1 . 27-16-2 . 32-19-1	Yds TD 260 2 236 3 308 3 258 1 337 3 169 2 180 1 268 2
Date S 9 S 24 S 30 at O 7 at O 14 O 21 at N 4 N 11 at	Opp Det. Was Car. TB BalR Min. TB ChiB	AVRE, 20 <u>A-C-I</u> . 28-22-0 . 31-20-1 . 39-25-2 . 35-20-3 . 34-27-0 . 35-21-1 . 27-16-2 . 32-19-1	Yds TD 260 2 236 3 308 3 258 1 337 3 169 2 180 1 268 2
Date S 9 S 24 S 30 at O 7 at O 14 O 21 at N 4 N 11 at	Opp Det. Was Car. TB BalR Min. TB ChiB	AVRE, 20 <u>A-C-I</u> . 28-22-0 . 31-20-1 . 39-25-2 . 35-20-3 . 34-27-0 . 35-21-1 . 27-16-2 . 32-19-1	Yds TD 260 2 236 3 308 3 258 1 337 3 169 2 180 1 268 2
Date S 9 S 24 S 30 at O 7 at O 14 O 21 at N 4 N 11 at	Opp Det. Was Car. TB BalR Min. TB ChiB	AVRE, 20 <u>A-C-I</u> . 28-22-0 . 31-20-1 . 39-25-2 . 35-20-3 . 34-27-0 . 35-21-1 . 27-16-2 . 32-19-1	Yds TD 260 2 236 3 308 3 258 1 337 3 169 2 180 1 268 2
Date S 9 S 24 S 30 at O 7 at O 14 O 21 at N 4 N 11 at	Opp Det. Was Car. TB BalR Min. TB ChiB	AVRE, 20 <u>A-C-I</u> . 28-22-0 . 31-20-1 . 39-25-2 . 35-20-3 . 34-27-0 . 35-21-1 . 27-16-2 . 32-19-1	Yds TD 260 2 236 3 308 3 258 1 337 3 169 2 180 1 268 2
Date S 9 S 24 O 7 at O 14 O 21 at N 4 N 11 at N 18 N 22 at D 3 at D 9 D 16 at D 23	Opp Det . Was Car . TB BalR Min . TB ChiB Atl Det . Jax . ChiB Ten . CleB	AVRE, 20 A-C-1 28-22-0 31-20-1 39-25-2 35-20-3 34-27-0 35-21-1 27-16-2 29-16-3 26-18-0 42-24-0 27-15-1 38-20-1 28-18-0	Yes To Yes To Yes To Yes To Yes To Yes To Yes
Date S 9 S 24 S 30 at 0 7 at 0 14 0 21 at N 4 N 11 at N 18 N 22 at D 3 at D 9 D 16 at D 23 D 30	Opp Det. Was Car. TB BalR Min. TB ChiB Atl Det. Jax. ChiB Ten. CleB Min.	AVRE, 20 A-C-1	194.1 Yds TD 260 2 236 3 308 3 3 37 3 369 2 262 2 262 2 252 2 362 2 362 362 362 369 3 169 0 3 169 0 3 169 0
Date Date S 9 S 24 S 30 at 0 7 at 0 14 N 11 at N 18 N 22 at D 3 D 30 D 16 at D 23 D 30 T 4 D 4 D 4 D 5 D 6 D 7 D 7 D 7 D 7 D 7 D 7 D 7 D 7 D 7 D 7	Opp Det. Was Car. TB BalR Min. TB ChiB Atl Det. Jax. ChiB Ten. CleB Min. NYG	AVKE, 20 A-C-1	Yes Yes
Date S 9 S 24 S 30 at O 7 at O 14 N 11 at N 18 N 22 at D 3 at D 9 D 16 at D 23 D 3 6 at 16 gam AARO	Opp Det . Was Car . TB BalR Min. TB ChiB Atl Det . Jax . ChiB Ten. CleB Min. NYG	AVRE, 20 A-C-1 28-22-0 31-20-1 39-25-2 35-20-3 34-27-0 35-21-1 27-16-2 32-19-1 29-16-3 26-18-0 42-24-0 27-15-1 38-20-1 28-18-0 29-18-0 30-15-0 510-314-15 DDGERS, 2	Yes Yes
Date Date S 9 S 24 S 30 at O 7 at O 14 O 21 at N 4 N 11 at D 3 at D 9 D 16 at D 23 D 30 J 6 at C 4ARO Date	Opp Det . Was Car . TB BalR Min. TB Det . Jax . ChiB Ten. CleB Min. NYG	AVRE, 20 A-C-1 28-22-0 31-20-1 39-25-2 35-20-3 34-27-0 35-21-1 27-16-2 32-19-1 29-16-3 29-16-3 27-15-1 38-20-1 28-18-0 29-18-0 30-15-0 510-314-15 DDGERS, 2 A-C-L	194.1 Yds TD Y
Date Date S 9 S 24 S 30 at O 7 at O 14 O 21 at N 4 N 11 at D 3 at D 9 D 16 at D 23 D 30 J 6 at C 4ARO Date	Opp Det. Was Car. TB BalR Min. TB Det. Jax. ChiB Ten. CleB Min. NYG	AVRE, 20 A-C-1 28-22-0 31-20-1 39-25-2 35-20-3 34-27-0 35-21-1 27-16-2 32-19-1 29-16-3 29-16-3 27-15-1 38-20-1 28-18-0 29-18-0 30-15-0 510-314-15 DDGERS, 2 A-C-L	194.1 Yds TD Y
Date Date S 9 S 24 S 30 at 0 14 0 21 at N 18 N 22 at D 30 at D 9 D 16 at D 23 D 30 J 6 at AARO Date S 8 S 14 at S 21	Opp Det	AVRE, 20 A-C-1 28-22-0 31-20-1 39-25-2 35-20-3 34-27-0 35-21-1 27-16-2 32-19-1 29-16-3 26-18-0 27-15-1 28-18-0 29-18-0 30-15-0 DOGERS, 2 A-C-1 22-18-0 38-20-1	194.1 Yes TD 178 1388 1990 190
Date S 9 S 24 S 30 at 0 7 at 0 14 0 21 at N 18 N 22 at D 3 at D 9 D 16 at D 23 D 30 J 6 at 16 gar AARO Date S 8 S 14 at S 28 at	Opp Det	AVRE, 20 A-C-1	194.1 Yds TD 194.1
Date S 9 S 24 at 0 14 S 30 at 1 S 14 S 14 S 15 S 15 S 25 S 26 S 26 S 27 S 26 S 27 S 26 S 27 S 27 S 27 S 27 S 27 S 27 S 27 S 27	Opp Det	AVKE, 20 A-C-I 28-22-0 31-20-1 39-25-2 35-20-3 34-27-0 35-21-1 27-16-2 32-19-1 29-16-3 26-18-0 42-24-0 27-15-1 28-18-0 29-18-0 30-15-0 510-314-15 DDGERS, 2 A-C-I 22-18-0 38-24-0 39-22-0 39-22-0 37-25-1	194.1 194.
Date S 9 S 24 at 0 14 S 30 at 1 S 14 S 14 S 15 S 15 S 25 S 26 S 26 S 27 S 26 S 27 S 26 S 27 S 27 S 27 S 27 S 27 S 27 S 27 S 27	Opp Det . Was Car . TB BalR Min. TB ChiB Atl Det . Jax CleB Min. Res NYG Det	AVRE, 20 A-C-1	194.1 Yds TD 194.1
Date Date S 9 S 24 S 3 0 at 0 14 O 21 at N 14 N 11 at N 18 D 3 at D 3 D 30 J 6 at 16 gar AARO Date S 8 S 14 at S 21 S 21 S 21 S 21 S 21 S 21 S 21 S 21	Opp Det. Was Car. TB BalR Min. TB ChiB Atl Jax. ChiB Ten NYG Opp Min NYG Det. DalC TB Atl Latl DalC TB Sea Ind Ten	AVKE, 20 A-C-I 28-22-0 31-20-1 39-25-2 35-20-3 34-27-0 35-21-1 27-16-2 32-19-1 29-16-3 26-18-0 42-24-0 27-15-1 28-18-0 29-18-0 30-15-0 510-314-15 DDGERS, 2 A-C-I 22-18-0 38-24-0 39-22-0 27-14-3 37-25-1 30-21-0 41-22-1	194.1 194.
Date Date S 9 S 24 S 30 at 0 14 0 21 at N 14 N 11 at N 18 N 22 at D 3 at D 9 D 16 at D 23 D 30 J 6 at S 24 S 28 S 28 S 28 S 21 S 28 S 31 S 21 S 28 S 31 S 21 S 28 S 31 S 31 S 31 S 31 S 31 S 31 S 31 S 31	Dep Det . Was Car . TB	AVRE, 20 A-C-1 39-25-2 35-20-3 34-27-0 35-21-1 27-16-2 32-19-1 29-16-3 26-18-0 42-24-0 27-15-1 38-20-1 28-18-0 29-18-0 39-15-0 DOGERS, 2 A-C-1 22-18-0 38-24-0 39-22-0 27-14-3 39-22-0 27-14-3 37-25-1 30-21-0 41-22-1 26-15-0	194.1 Yell 194.1 Yell 194.1 Yell 194.1 Yell Yel
Date Date S 9 S 24 S 30 at 0 14 0 21 at N 18 N 12 at D 3 at D 9 D 16 at D 23 D 30 J 6 at 16 gar AARO Date S 8 S 14 at S 28 at 0 19 N 2 at 0 19 N 2 at N 19 N 16	Depoper Service Seasing Control of the Control of t	AVRE, 20 A-C-1 28-22-0 31-20-1 39-25-2 35-20-3 34-27-0 35-21-1 27-16-2 32-19-1 29-16-3 29-16-3 29-18-0 27-15-1 38-20-1 29-18-0 30-15-0 510-314-15 DDGERS, 2 42-24-0 27-14-3 39-22-0 27-14-3 37-25-1 30-21-0 28-21-0 41-22-1	194.1 Yds TD 165 2 2 2 2 2 2 2 2 2
Date Date S 9 S 24 at 0 14 O 14 O 14 N 11 at N 18 N 22 at D 3 at D 3 D 30 D 16 at D 23 D 30 S 24 S 14 at C 23 S 14 at C 21 S 21 S 21 S 21 S 21 S 21 S 21 S 21 S	Opp Det . Was Car	AVKE, 20 A-C-I 28-22-0 31-20-1 39-25-2 35-20-3 34-27-0 35-21-1 27-16-2 32-19-1 29-16-3 26-18-0 42-24-0 27-15-1 28-18-0 30-15-0 510-314-15 DDGERS, 2 A-C-I 22-18-0 38-24-0 39-22-0 37-14-3 37-25-1 30-21-0 41-22-1 26-15-0 30-23-1 41-23-3	194.1 Yes 194 19
Date Date S 9 S 24 S 30 at 0 14 0 21 at N 18 N 12 at D 3 at D 9 D 16 at D 23 D 30 J 6 at 16 gar AARO Date S 8 S 14 at S 28 at 0 19 N 2 at 0 19 N 2 at N 19 N 16	Deppet of the second of the se	AVRE, 20 A-C-1 28-22-0 31-20-1 39-25-2 35-20-3 34-27-0 35-21-1 27-16-2 32-19-1 29-16-3 29-16-3 29-18-0 27-15-1 38-20-1 29-18-0 30-15-0 510-314-15 DDGERS, 2 42-24-0 27-14-3 39-22-0 27-14-3 37-25-1 30-21-0 28-21-0 41-22-1	194.1 Yds TD 165 2 2 2 2 2 2 2 2 2
Date Date S 9 S 24 S 3 0 at 0 14 O 14 N 11 at N 18 N 22 at D 3 at D 9 D 16 at D 16 at D 16 at C 20 S 8 S 14 at S 21 S 21 S 21 S 21 S 21 S 21 S 21 S 21	Opp Det . Was Car TB TB TB TB TB TB TB TB TB TB TB TB TB	AVKE, 20 A-C-I 28-22-0 31-20-1 39-25-2 35-20-3 34-27-0 35-21-1 27-16-2 32-19-1 29-16-3 26-18-0 42-24-0 27-15-1 28-18-0 30-15-0 510-314-15 DOGERS, 2 A-C-I 22-18-0 38-24-0 39-22-0 27-14-3 37-25-1 30-21-0 41-22-1 26-15-0 41-22-1 26-15-0 30-23-1 41-23-3 45-29-1 30-19-1 30-19-1 30-19-1 30-19-1	194.1 Yes TD 198.2 199.2 1
Date S 9 S 24 S 30 at 0 14 O 21 at N 14 N 11 at N 18 N 22 at D 3 at D 3 D 16 at D 3 J 6 at D 3 J 6 at S 21 S 28 at O 19 S 24 S 21 S 28 at O 19 N 2 at N 16 S 14 S 21 S 28 at N 16 S 21 S 28 at N 16 S 21 S 28 S 14 S 21 S 21 S 28 S 14 S 21 S 21 S 28 S 14 S 21 S 21 S 21 S 28 S 14 S 21 S 21 S 21 S 28 S 14 S 21 S 21 S 21 S 28 S 14 S 21 S 21 S 21 S 22 S 31 S 21 S 21 S 21 S 22 S 31 S 21 S 21 S 21 S 21 S 21 S 21 S 21 S 2	Opp Det . Was Car	AVRE, 20 A-C-1 28-22-0 31-20-1 39-25-2 35-20-3 34-27-0 35-21-1 27-16-2 32-19-1 29-16-3 26-18-0 42-24-0 27-15-1 38-20-1 28-18-0 29-18-0 30-15-0 510-314-15 DGERS, 2 A-C-1 22-18-0 39-22-1 30-21-0 41-22-1 26-15-0 30-23-1 41-23-3 45-29-1 30-19-1 30-19-1 30-19-1 30-20-1 31-20-1 31-20-1 31-20-1 31-20-1 31-20-1 31-20-1 31-20-1 31-20-1 31-20-1 31-20-1 31-20-1 31-20-1 31-20-1 31-20-1 31-20-1 31-20-1 31-20-1	Yes Yes
Date Date S 9 S 24 S 30 at 0 14 0 21 at N 18 N 18 N 22 at D 30 D 30 D 30 D 30 D 30 D 30 D 30 D 30	Opp Det. Was Car	AVKE, 20 A-C-I 28-22-0 31-20-1 39-25-2 35-20-3 34-27-0 35-21-1 27-16-2 32-19-1 29-16-3 26-18-0 42-24-0 27-15-1 28-18-0 30-15-0 510-314-15 DOGERS, 2 A-C-I 22-18-0 38-24-0 39-22-0 27-14-3 37-25-1 30-21-0 41-22-1 26-15-0 41-22-1 26-15-0 30-23-1 41-23-3 45-29-1 30-19-1 30-19-1 30-19-1 30-19-1	194.1 Yes TD 198.2 199.2 1

TOP INDIVIDUAL SEASONS, RECEPTIONS

S	TE	ER	LING	SH	IAR	PE, 1	993
Da	ate		Opp		No	Yds	TD
S	5		LARm		7	120	1
S	12		Phi		7	72	1
S	26	at	Min		5	46	0
0	3	at	DalC		4	34	0
0	10		Den		. 10	70	0
0	24	at	TB		. 10	147	4
0	31		ChiB		7	75	1
N	8	at	KC				
N	14	at	NO		6	79	0
N	21		Det		7	75	0
N	28		TB		6	43	1
D	5	at	ChiB		. 10	114	1
D	12	at	SD		7	65	0
D	19		Min		6	106	1
D	26		LARd		7	119	1
J	2	at	Det		6	33	0
16	ga	am	es	٠	112	1274	11
			LING				

STERLING SHAR	PF 1	994
Date Opp No		
S 4 Min7		1
S 11 Mia5	48	1
S 18 at Phi 6	108	0
S 25 TB5	43	1
0 2 at NE9	132	1
0 9 LARm7	62	1
0 20 at Min3	16	0
0 31 at ChiB 3	43	0
N 6 Det 5	27	0
N 13 NYJ1	13	0
N 20 at Buf 5	86	2
N 24 at DalC 9	122	4
D 4 at Det 10	115	1
D 11 ChiB 7	86	2
D 18 Atl3	33	1
D 24 at TB9	132	3
16 games94	1119	18
DONALD DRIVER	2000	6

No Yds

96

153 n

20

50 0

24 0

93

48 0

96

191

42 0

89

41 1

160 1

70 0

99 0

23 1

0

1

JAVON WALKER	2004	
Date Opp No	Yds	TD
S 13 at Car 2	37	0
S 19 ChiB 7	102	0
S 26 at Ind 11	200	3
0 3 NYG 3	37	1
0 11 Ten8	159	1
0 17 at Det 2	62	0
0 24 DalC 8	129	- 1
0 31 at Was 5	57	- 1
N 14 Min 3	74	- 1
N 21 at HouT9	88	0
N 29 StLR 2	15	1
D 5 at Phi	72	1
D 12 Det 3	26	0
D 19 Jax 11	152	0
D 24 at Min5	90	- 1
J 2 at ChiB 3	82	1
16 games 89	1382	12



Sterling Sharpe

Date Opp No Yds TD S 6 Min.....8 99 S 13 at TB......5 62 n S 20 Cin 7 109 S 27 Pit..... 2 93 0 4 at Atl.....9 107 1 0 18 at CleB 4 48 0 ChiB 9 0 25 144 1 N 1 at Det 6 84 1 N 8 at NYG 11 160 0 Phi 7 N 15 116 1 N 22 at ChiB 5 79 N 29 TB.....9 52 0 D 6 Det 6 107 2 D 13 at HouO 6 46 D 20 LARm.....8 110 2 45 0

16 games 108	1461	13	16 games 92 1295	8
ROBERT BROOK	S, 19	95	STERLING SHARPE, 19	89
Date Opp No	Yds	TD	Date Opp No Yds	TD
S 3 StLR8	70	0	S 10 TB 3 25	0
S 11 at ChiB 8	161	2	S 17 NO 8 107	1
S 17 NYG 5	47	1	S 24 at LARm 8 164	1
S 24 at Jax 4	30	1	0 1 Atl 4 78	0
O 8 at DalC 10	124	0	O 8 DalC 6 132	1
0 15 Det 4	66	1	0 15 at Min 2 82	0
0 22 Min 2	41	0	0 22 at Mia 7 81	2
O 29 at Det 6	127	1	0 29 Det 7 105	1
N 5 at Min9	120	0	N 5 ChiB 2 19	1
N 12 ChiB 6	138	2	N 12 at Det 6 74	0
N 19 at CleB 5	48	0	N 19 at SF 6 59	1
N 26 TB 6	114	2	N 26 Min 10 157	2
D 3 Cin 4	34	0	D 3 at TB 8 169	2
D 10 at TB9	122	0	D 10 KC 1 5	0
D 16 at NO 5	118	2	D 17 at ChiB 7 94	0
D 24 Pit11	137	1	D 24 at DalC 5 72	0

Date

S 10

S 17

0 8

0 29

N 19

D 3

D 17

D 21

Opp

ChiB

S 24 at Det 3

0 2 at Phi 5

0 22 at Mia......10

N 5 at Buf.....9

N 12 at Min......6

D 10 at SF.....9

D 31 at ChiB 3

NO 8

StLR 3

Ari. 5

Det 7

Min.....9

16 games92 1295 8						
STERLING SHAR	PE, 1	989				
Date Opp No	Yds	TD				
S 10 TB3		0				
S 17 NO 8	107	1				
S 24 at LARm8	164	1				
0 1 Atl4	78	0				
0 8 DalC 6	132	1				
0 15 at Min2	82	0				
0 22 at Mia 7	81	2				
0 29 Det 7	105	1				
N 5 ChiB 2	19	1				
N 12 at Det 6	74	0				
N 19 at SF6	59	1				
N 26 Min 10	157	2				
D 3 at TB8	169	2				
D 10 KC1	5	0				
D 17 at ChiB 7	94	0				
D 24 at DalC 5	72	0				
16 games 90	1423	12				

16 games 102	1497	13	;	16 games90 1423 12					
1,000-YARD RECEIVERS (31)									
Year Player No	Yards	Avg	TD	Year Player No Yards Avg TD					
1942 D.Hutson74	1211	16.4	17	1999 B.Schroeder 74 1051 14.2 5					
1952 B.Howton 53	1231	23.2	13	2002 D.Driver70 1064 15.2 9					
1956 B.Howton 55	1188	21.6	12	2004 J.Walker89 1382 15.5 12					
1980 J.Lofton 71	1226	17.3	4	D.Driver84 1208 14.4 9					
1981 J.Lofton 71	1294	18.2	8	2005 D.Driver86 1221 14.2 5					
1983 J.Lofton 58	1300	22.4	8	2006 D.Driver92 1295 14.1 8					
1984 J.Lofton 62	1361	22.0	7	2007 D.Driver82 1048 12.8 2					
1985 J.Lofton 69	1153	16.7	4	2008 G.Jennings 80 1292 16.2 9					
1989 S.Sharpe 90	1423	15.8	12	D.Driver74 1012 13.7 5					
1990 S.Sharpe 67	1105	16.5	6	2009 D.Driver70 1061 15.2 6					
1992 S.Sharpe 108	1461	13.5	13	G.Jennings 68 1113 16.4 4					
1993 S.Sharpe112	1274	11.4	11	2010 G.Jennings 76 1265 16.6 12					
1994 S.Sharpe94	1119	11.9	18	2011 J.Nelson68 1263 18.6 15					
1995 R.Brooks 102	1497	14.7	13	100-CATCH SEASONS (3)					
1997 A.Freeman 81	1243	15.3	12	Year Player No Yards Avg TD					
R.Brooks 60	1010	16.8	7	1992 S.Sharpe108 1461 13.5 13					
1998 A.Freeman 84	1424	17.0	14	1993 S.Sharpe112 1274 11.4 11					
1999 A.Freeman 74	1074	14.5	6	1995 R.Brooks102 1497 14.7 13					

DONALD DE	RIVER, 2005	
Date Opp	No Yds	TD
S 11 at Det	4	0
S 18 CleB	6 105	1
S 25 TB	2 49	0
0 3 at Car	6 92	1
0 9 NO	5 48	0
0 23 at Min	8 114	1
0 30 at Cin	5 76	0
N 6 Pit	5 64	0
N 13 at Atl	10 114	0
N 21 Min	5 84	2
N 27 at Phi	3 50	0
D 4 at ChiB	8 64	0
D 11 Det	4 32	0
D 19 at BalR	3 56	0
D 25 ChiB	6 107	0
J 1 Sea	6 118	0
16 games	86 1221	5

*	٩N	T	OINC	FRE	Ε	M	AN,	1998
D	ate		Opp		N	lo	Yds	TD
S	6		Det			4	110	2
S	13		TB			5	83	1
S	20	at	Cin			5	68	0
S	27	at	Car			6	84	0
0	5		Min			3	53	0
0	15	at	Det			6	126	2
0	25		BalR			9	103	1
Ν	1		SF			7	193	2
Ν	9	at	Pit			6	83	0
Ν	15	at	NYG			5	54	0
Ν	22	at	Min			3	46	0
Ν	29		Phi			3	67	1
D	7	at	TB			. (i	nactive	e)
D	13		ChiB			8	103	1
D	20		Ten			7	186	3
D	27	at	ChiB			7	65	1
1	5 ga	am	es		8	4	1424	14

^{* -} Donald Driver also had 84 catches, in 2004.

VETERANS

100 YARDS RUSHING

							_	•••••	DO MOOI		
Date	Opp	Player	Att	Yds	l	Date		Opp	Player	Att	Yds
12/03/33	at Phi	C.Hinkle	15	116		12/10/72	at	Min	J.Brockington		114
11/28/35	at ChiC	B.Monnett	12	107		09/23/73		Det	J.Brockington	22	118
11/01/36	at ChiB	C.Hinkle	13	109		10/14/73		KC	J.Brockington		106
10/08/39	ChiC	A.Uram	2	108		11/11/73		StLC	J.Brockington		137
11/10/40	at ChiC	C.Isbell	11	118		12/08/73		Min	J.Brockington		124
10/26/41	at Det	A.Uram	7	103		12/16/73	at	ChiB	J.Brockington		142
11/22/42 10/31/43	at NYG	T.Fritsch	18	111 122		11/17/74		Min	M.Lane	19	101
10/31/43	at NYG CleR	T.Canadeo T.Canadeo	12	107		11/17/74 11/30/75	at	Min ChiB	J.Brockington J.Brockington		137 111
10/22/44	Det	E.Cody	9	111		10/03/76		Det	W.Harrell	17	111
10/20/47	Det	T.Canadeo	17	118		09/10/78		NO	T.Middleton	19	114
10/17/48	LARm	T.Canadeo	16	105		10/01/78		Det	T.Middleton	11	148
10/07/49	at NYB	T.Canadeo	16	100		10/15/78		Sea	T.Middleton	23	121
10/23/49	at LARm	T.Canadeo	26	122		11/26/78		Min	T.Middleton	39	110
10/30/49	Det	T.Canadeo	21	117		09/09/79		NO	S.Atkins	12	110
11/20/49	Pit	T.Canadeo	21	116		10/14/79		Det	N.Simpson	19	121
11/27/49	at ChiC	T.Canadeo	20	122		11/11/79		Min	T.Middleton	27	135
10/01/50	ChiB	L.Coutre	8	101		11/23/80	at	Min	E.Ivery	24	145
10/08/50	NYY	B.Grimes	10	167					G.Ellis	15	101
11/18/51	at ChiB	T.Rote	14	150		11/01/81		Sea	G.Ellis	23	127
11/22/51	at Det	T.Rote	15	131		09/12/82		LARm	E.Ivery	17	109
10/12/52	LARm	T.Rote	14	106		12/04/83		ChiB	G.Ellis	18	141
10/31/53	at BalC	F.Reid	9 15	120		10/28/84		Det	E.Ivery	9	116
11/13/54 10/02/55	BalC ChiB	H.Ferguson	15	112 153		11/11/84	o+	Min StLC	G.Ellis J.Clark	9	110 112
11/06/55	at ChiB	H.Ferguson H.Ferguson	17	120		09/29/85 11/10/85		Min	E.Ivery	15	111
11/00/55	NYG	P.Hornung	16	112		12/01/85	dl	TB	G.Ellis	9	101
10/19/58	at Was	H.Ferguson	11	100		12/01/03		10	E.Ivery	13	109
12/07/58	at SF	J.Taylor	22	137		10/18/87		Phi	K.Wilhite	16	100
10/11/59	SF	P.Hornung	28	138		10/25/87	at	Det	K.Davis	23	129
12/13/59	at SF	L.Carpenter	16	113		10/09/88		NE	B.Fullwood	14	118
10/02/60	Det	J.Taylor	26	151		09/17/89		NO	B.Fullwood	18	125
10/30/60	at Pit	J.Taylor	25	105		10/08/89		DalC	B.Fullwood	28	119
11/13/60	DalC	J.Taylor	15	121		12/17/89		ChiB	K.Woodside	10	116
11/20/60	LARm	T.Moore	11	105		11/01/92		Det	V.Workman	23	101
12/04/60	at ChiB	J.Taylor	24	140		11/22/92		ChiB	E.Bennett	29	107
12/10/60	at SF	J.Taylor	27	161		10/24/93	at	TB	D.Thompson	21	105
10/01/61	ChiB	J.Taylor	19	130		12/26/93		LARd	D.Thompson	21	101
10/08/61 10/15/61	BalC at CleB	P.Hornung	11 21	111 158		10/31/94	at	ChiB ChiB	E.Bennett E.Bennett	26 22	105 106
10/13/61	at Min	J.Taylor T.Moore	16	159		12/11/94 12/24/94	o+	TB	E.Bennett	21	100
12/03/61	NYG	J.Taylor	27	186		10/29/95		Det	E.Bennett	22	121
12/10/61	at SF	J.Taylor	22	122		12/22/96	αι	Min	E.Bennett	18	109
09/23/62	StLC	J.Taylor	23	122		09/14/97		Mia	D.Levens	21	121
09/30/62	ChiB	J.Taylor	17	126		09/28/97	at	Det	D.Levens	16	107
10/14/62	at Min	J.Taylor	17	164		10/27/97	at	NE	D.Levens	26	100
10/21/62	SF	J.Taylor	17	160		11/16/97	at	Ind	D.Levens	14	103
11/04/62	at ChiB	J.Taylor	25	124		11/23/97		DalC	D.Levens	33	190
11/11/62	at Phi	J.Taylor	25	141		12/01/97		Min	D.Levens	31	108
12/16/62	at LARm	J.Taylor	23	156		11/15/98	at	NYG	D.Holmes	27	111
09/22/63	Det	T.Moore	17	122		11/29/98		Phi	D.Holmes	26	163
10/27/63	at BalC	J.Taylor	26	107		12/13/98	- 4	ChiB	D.Levens	15	105
11/03/63	Pit SF	J.Taylor	30 15	141 119		09/19/99	at	Det Sea	D.Levens	29 24	153 104
11/24/63 12/07/63	at LARm	J.Taylor J.Taylor	17	113		11/01/99 12/05/99	at	ChiB	D.Levens D.Parker	19	113
10/11/64	SF	J.Taylor	23	133		01/02/00	aı	Ari	D.Levens	24	146
11/01/64	at Min	J.Taylor	17	108		11/19/00		Ind	A.Green	24	153
11/08/64	Det	J.Taylor	19	145		12/10/00		Det	A.Green	27	118
12/13/64	at LARm	J.Taylor	17	165		12/17/00	at	Min	A.Green	25	161
11/21/65	at Min	J.Taylor	25	111		09/09/01		Det	A.Green	17	157
09/24/67	ChiB	J.Grabowski	32	111		09/24/01		Was	A.Green	25	116
10/22/67	at NYG	J.Grabowski	21	123		11/04/01		TB	A.Green	24	169
11/12/67	CleB	B.Wilson	16	100		11/22/01	at	Det	A.Green	22	102
10/06/68	at Atl	D.Anderson	15	101		12/09/01		ChiB	A.Green	29	125
10/26/69	Atl	D.Anderson	18	114		12/23/01		CleB	A.Green	21	150
10/12/70	at SD	T.Williams	21	109		01/06/02	at	NYG	A.Green	23	101
11/01/70	at SF	D.Anderson	15	105		09/08/02		Atl	A.Green	27	155
10/03/71	Cin	J.Brockington		120		10/07/02		ChiB	A.Green	27	107
11/01/71	Det et Chip	J.Brockington		111		10/13/02	at	NE	A.Green	31	136
11/07/71 11/14/71	at ChiB at Min	J.Brockington J.Brockington		142 149		12/22/02		Buf	A.Green	26 23	116
11/05/72	SF	J.Brockington		133		09/14/03 09/29/03	at	Det ChiB	A.Green A.Green	19	160 176
11/19/72	at Hou0	M.Lane	16	126		10/05/03	al	Sea	A.Green	27	118
. 1/10/12	ac 11000			.20	l	. 3/ 00/ 00		Jou	,		. 10

<u>Date</u> 10/12/03 Opp Player Att Yds A.Green 26 11/02/03 at Min A.Green 21 137 11/10/03 Phi A.Green 192 29 21 27 24 20 33 24 15 11/16/03 at TB A.Green 109 154 127 11/23/03 SF A.Green 12/22/03 at Oak A.Green 12/28/03 218 Den A.Green A.Green A.Green at Car ChiB 119 128 09/13/04 09/19/04 A.Green 10/24/04 DalC 163 11/14/04 21 145 Min A.Green 11/29/04 StLR N.Davenport 19 178 11/13/05 at Atl S.Gado 25 103 11/27/05 at Phi S.Gado 26 111 12/11/05 Det S.Gado 29 171 09/10/06 ChiB A.Green 20 110 10/08/06 StLR N.Herron 20 106 10/22/06 at Mia A.Green 18 118 10/29/06 Ari A.Green 21 11 106 V.Morency 101 23 14 22 25 15 11/05/06 at Buf A.Green 122 12/03/06 10/29/07 11/11/07 102 104 119 NYJ A.Green at Den R.Grant R.Grant Min 11/22/07 at Det R.Grant 101 29 14 12/09/07 Oak R.Grant 156 12/23/07 at ChiB R.Grant 100 12/30/07 Det B.Jackson 20 113 10/19/08 R.Grant 31 105 Ind 11/16/08 ChiB R.Grant 25 145 12/07/08 HouT R.Grant 19 104 19 7 12/28/08 Det R.Grant 106 D.Wynn 106 10/25/09 at CleB R.Grant 27 148 21 129 148 11/22/09 SF R.Grant at ChiB 20 12/13/09 R.Grant 137



B.Jackson

10 115

10/10/10

at Was

Ryan Grant

100-yard rushers (47 players, 183 games): A.Green 33, J.Taylor 26, J.Brockington 13, R.Grant 12, D.Levens 10, T.Canadeo 9, E.Bennett 6, G.Ellis 5, E.Ivery 5, T.Middleton 5, H.Ferguson 4, D.Anderson 3, B.Fullwood 3, S.Gado 3, P.Hornung 3, T.Moore 3, T.Rote 3, J.Grabowski 2, C.Hinkle 2, D.Holmes 2, B.Jackson 2, M.Lane 2, D.Thompson 2, A.Uram 2, S.Atkins 1, L.Carpenter 1, J.Clark 1, E.Cody 1, L.Coutre 1, N.Davenport 1, K.Davis 1, T.Fritsch 1, B.Grimes 1, W.Harrell 1, N.Herron 1, C.Isbell 1, B.Monnett 1, V.Morency 1, D.Parker 1, F.Reid 1, N.Simpson 1, K.Wilhite 1, T.Williams 1, B.Wilson 1, K.Woodside 1, V.Workman 1, D.Wynn 1.

100 YARDS RECEIVING

D-4-	0	Diaman	N- V-I-	D-4-	0	Diama	N- V-I-	D-4-	0	Diaman	N- V-I-
Date 10/06/35	<u>Opp</u> PitP	<u>Player</u>	No Yds 4 109	<u>Date</u> 10/18/64	Opp at BalC	Player M.McGee	No Yds 4 123	<u>Date</u> 11/23/86	Opp at ChiB	Player E.West	No Yds 5 103
10/06/35	at ChiB	D.Hutson	4 109 5 103	11/15/64	at SF	M.McGee		11/23/86	at ChiB at Det		5 103 4 124
11/10/35	Det	D.Hutson J.B-McNally	3 100	09/19/65	at Pit	B.Dowler	6 139 6 104	10/18/87	Phi	W.Stanley L.Morris	6 132
11/07/37	at ChiB	D.Hutson	5 140	10/17/65	at Det	C.Dale	3 108	10/15/87	at Det	W.Stanley	6 150
10/30/38	at CleR	D.Hutson	6 148	10/17/03	at Dot	B.Long	4 106	11/08/87	ChiB	P.Epps	6 139
10/08/39	ChiC	D.Hutson	3 126	11/28/65	at LARm	E.Pitts	4 111	12/27/87	at NO	W.Stanley	4 109
10/22/39	Det	D.Hutson	2 111	12/12/65	at BalC	P.Hornung	2 115	09/25/88	ChiB	S.Sharpe	7 137
11/12/39	at Phi	D.Hutson	5 112	12/19/65	at SF	B.Dowler	6 117	10/02/88	at TB	W.Stanley	6 107
11/19/39	at BrkD	D.Hutson	3 149	10/23/66	Atl	C.Dale	4 110	10/16/88	at Min	W.Stanley	5 101
10/13/40	CleR	C.Mulleneaux	4 111	12/04/66	SF	C.Dale	3 142	11/20/88	Det	S.Sharpe	8 124
10/12/41	BrkD	D.Hutson	8 126	12/18/66	at LARm	C.Dale	3 121	12/11/88	Min	P.Kemp	6 108
11/30/41	at Was	D.Hutson	9 135	09/17/67	Det	C.Dale	4 109	09/17/89	NO	S.Sharpe	8 107
09/27/42	ChiB	D.Hutson	8 147	10/01/67	Atl	B.Dowler	8 105	09/24/89	at LARm	S.Sharpe	8 164
10/11/42	Det	D.Hutson	5 149	11/12/67	CleB	D.Anderson	5 103	10/08/89	DalC	S.Sharpe	6 132
10/18/42	CleR	D.Hutson	13 209	11/26/67	at ChiB	B.Dowler	6 105	10/29/89	Det	S.Sharpe	7 105
11/01/42	ChiC	D.Hutson	5 207	12/03/67	at Min	B.Dowler	3 100	11/26/89	Min	S.Sharpe	10 157
		A.Uram	4 174	09/15/68	Phi	B.Dowler	5 110	12/03/89	at TB	S.Sharpe	8 169
11/15/42	at ChiB	D.Hutson	10 117	09/29/68	Det	C.Dale	6 205	10/07/90	at ChiB	S.Sharpe	5 129
11/22/42	at NYG	D.Hutson	14 134	11/17/68	NO	C.Dale	8 161	10/14/90	at TB	S.Sharpe	7 139
10/31/43	at NYG	D.Hutson	8 103	12/15/68	at ChiB	B.Dowler	8 182	11/18/90	at Pho	S.Sharpe	10 157
		H.Jacunski	5 124	10/12/69	at Det	C.Dale	7 167	12/22/90	Det	E.West	7 103
11/14/43	ChiC	H.Jacunski	3 120	10/19/69	at LARm	B.Dowler	6 100	11/10/91	Buf	S.Sharpe	8 133
11/21/43	at BrkD	D.Hutson	8 237	11/02/69	at Pit	C.Dale	7 134	09/20/92	Cin	S.Sharpe	7 109
10/08/44	C-Pit	D.Hutson	11 207	12/21/69	StLC	C.Dale	9 195	10/04/92	at Atl	S.Sharpe	9 107
11/12/44	at CleR	D.Hutson	5 107	00/07/70	***	B.Dowler	6 102	10/25/92	ChiB	S.Sharpe	9 144
10/07/45	Det	D.Hutson	6 144	09/27/70	Atl	C.Dale	4 186	11/08/92	at NYG	S.Sharpe	11 160
10/14/45	CleR	D.Hutson	7 110	12/13/70	at ChiB	C.Dale	8 128	11/15/92	Phi	S.Sharpe	7 116
10/21/45	BosY	D.Hutson	6 169 7 141	10/17/71	Min	C.Dale	8 151	12/06/92	Det	S.Sharpe	6 107
10/28/45	ChiC	D.Hutson		09/29/75	at Den	K.Payne	12 167 4 103	12/20/92	LARm	S.Sharpe	8 110
10/19/47 11/30/47	Was at LARm	N.Luhn C.Goodnight	9 140 5 107	11/23/75 10/24/76	NYG at Oak	K.Payne K.Payne	4 103 6 120	09/05/93 10/10/93	LARm Den	S.Sharpe J.Harris	7 120 5 128
12/14/47	at Phi	N.Luhn	8 135	11/28/76	ChiB	0.Smith	4 121	10/10/93	at TB	S.Sharpe	10 147
10/24/48	Was	C.Goodnight	5 117	11/13/77	LARm	S.Odom	4 115	12/05/93	at ChiB	S.Sharpe	10 147
10/24/40	at NYY	A.Baldwin	3 106	09/10/78	NO NO	J.Lofton	3 107	12/19/93	Min	S.Sharpe	6 106
10/28/51	at NYY	J.Girard	4 130	10/01/78	Det	A.Thompson	3 111	12/26/93	LARd	S.Sharpe	7 119
12/16/51	at LARm	B.Mann	11 123	10/21/79	at TB	P.Coffman	7 106	09/18/94	at Phi	S.Sharpe	6 108
10/05/52	Was	B.Howton	3 128	10/28/79	at Mia	P.Coffman	5 116	10/02/94	at NE	S.Sharpe	9 132
10/12/52	LARm	B.Howton	5 156	11/04/79	NYJ	J.Lofton	6 114	11/24/94	at DalC	S.Sharpe	9 122
10/26/52	Det	B.Howton	7 151	11/18/79	at Buf	J.Lofton	4 112	12/04/94	at Det	S.Sharpe	10 115
11/27/52	at Det	B.Howton	7 123	12/09/79	ChiB	J.Lofton	6 112	12/01/01	at Dot	A.Morgan	6 103
12/07/52	at LARm	B.Howton	6 200	10/05/80	Cin	J.Lofton	8 114	12/11/94	ChiB	R.Brooks	6 105
12/14/52	at SF	B.Howton	8 162	10/12/80	at TB	P.Coffman	9 109	12/18/94	Atl	E.Bennett	8 101
10/04/53	ChiB	B.Bailey	4 100			E.Ivery	11 128	12/24/94	at TB	S.Sharpe	9 132
10/11/53	LARm	C.Rush	7 101			A.Thompson	7 102	09/11/95	at ChiB	R.Brooks	8 161
11/08/53	at ChiB	B.Mann	6 101	10/19/80	at CleB	J.Lofton	8 136	10/08/95	at DalC	R.Brooks	10 124
10/03/54	ChiB	B.Howton	4 100	11/02/80	at Pit	G.Ellis	7 106	10/22/95	Min	M.Chmura	5 101
10/17/54	LARm	B.Howton	5 105	11/09/80	SF	J.Lofton	8 146	10/29/95	at Det	R.Brooks	6 127
10/24/54	at BalC	B.Howton	11 147	11/16/80	at NYG	J.Lofton	8 175	11/05/95	at Min	R.Brooks	9 120
10/30/54	at Phi	M.McGee	3 104	12/07/80	at ChiB	J.Lofton	6 111	11/12/95	ChiB	R.Brooks	6 138
11/21/54	Det	B.Howton	7 101	09/13/81	Atl	J.Lofton	8 179	11/26/95	TB	R.Brooks	6 114
12/12/54	at LARm		9 105	09/27/81	Min	J.Jefferson	7 121	12/03/95	Cin	M.Chmura	7 109
10/16/55	LARm		8 158			J.Lofton	8 101	12/10/95	at TB	R.Brooks	9 122
10/21/56	LARm		7 257	11/22/81	at TB	J.Lofton	6 102	12/16/95	at NO	R.Brooks	5 118
11/11/56	at ChiB	B.Howton	4 151	11/29/81	at Min	J.Lofton	7 159	12/24/95	Pit	R.Brooks	11 137
11/18/56	SF	B.Howton	3 121	12/06/81	Det	J.Jefferson	8 113	09/09/96	Phi	R.Brooks	5 130
11/22/56	at Det	H.Ferguson	7 106 8 165	09/12/82	LARm	J.Jefferson	6 116	09/15/96	SD	R.Brooks	8 108 7 108
09/29/57	ChiB	B.Howton	0 .00	09/20/82	at NYG	J.Lofton	4 101	09/29/96	at Sea	A.Freeman	
11/03/57 10/19/58	NYG at Was	B.Howton B.Howton	4 111 5 130	12/19/82 12/26/82	at BalC at Atl	J.Jefferson J.Lofton	5 101 3 146	10/06/96 10/14/96	at ChiB SF	A.Freeman D.Beebe	7 146 11 220
10/19/30	Phi	M.McGee	6 100	01/02/83	at Det	J.Lofton	7 128	11/03/96	Det	T.Mickens	7 152
10/04/59	Det	M.McGee	3 124	09/04/83	at HouO	J.Lofton	8 154	11/03/30	Dut	D.Beebe	4 106
10/04/39	at BalC	M.McGee	3 110	09/11/83	Pit	J.Lofton	5 169	12/01/96	ChiB	A.Freeman	10 156
11/15/59	BalC	B.Dowler	8 147	10/02/83	TB	J.Lofton	4 112	12/08/96	Den	A.Freeman	9 175
11/26/59	at Det	B.Dowler	4 107	10/17/83	Was	P.Coffman	6 124	09/21/97	Min	A.Freeman	7 122
10/23/60	SF	M.McGee	5 110	10,11,00	***	G.Ellis	4 105	09/28/97	at Det	R.Brooks	9 164
12/04/60	at ChiB	M.McGee	6 121	11/06/83	CleB	J.Jefferson	7 102	11/09/97	StLR	A.Freeman	7 160
12/17/60	at LARm	M.McGee	4 125	11/27/83	at Atl	J.Lofton	7 161	11/16/97	at Ind	D.Mayes	3 119
09/17/61	Det	M.McGee	7 127	12/04/83	ChiB	J.Lofton	6 120	12/14/97	at Car	A.Freeman	10 166
10/15/61	at CleB	M.McGee	5 120	12/18/83	at ChiB	P.Coffman	4 122	09/06/98	Det	A.Freeman	4 110
10/22/61	at Min	B.Dowler	2 100	09/02/84	StLC	J.Lofton	7 134	10/15/98	at Det	A.Freeman	6 126
10/29/61	Min	B.Dowler	5 121	10/07/84	SD	P.Coffman	8 104	10/25/98	BalR	A.Freeman	9 103
		M.McGee	6 102			J.Lofton	5 158	11/01/98	SF	A.Freeman	7 193
10/14/62	at Min	B.Dowler	7 124	10/15/84	at Den	J.Lofton	11 206	11/29/98	Phi	B.Schroeder	5 128
		M.McGee	10 159	10/21/84	Sea	J.Lofton	5 162	12/13/98	ChiB	A.Freeman	8 103
11/11/62	at Phi	B.Dowler	7 101	11/11/84	Min	J.Lofton	4 119	12/20/98	Ten	A.Freeman	7 186
40/		M.McGee	7 174	11/18/84	LARm	J.Lofton	6 129	09/12/99	Oak	A.Freeman	7 111
10/13/63	at Min	M.McGee	5 104	10/06/85	Det	J.Lofton	10 151	10/10/99	TB	B.Schroeder	7 158
11/10/63	Min	B.Dowler	8 134	10/21/85	at ChiB	J.Lofton	7 103		_	A.Freeman	7 152
11/28/63	at Det	B.Dowler	9 178	11/10/85	at Min	P.Epps	6 118	11/01/99	Sea	C.Bradford	3 106
12/07/63	at LARm	M.McGee	7 105	12/01/85	TB	J.Lofton	6 106	11/14/99	at DalC	A.Freeman	6 110
12/14/63 10/04/64	at SF Min	B.Dowler B.Dowler	8 188 6 128	09/14/86 10/05/86	at NO Cin	J.Lofton J.Lofton	8 100 7 109	10/01/00	ChiB	B.Schroeder	8 108
10/04/04	IVIIII	D.DOWIEI	0 120	10/00/80	GIII	J.LUIIUII	1 109	10/15/00	SF	A.Freeman	6 116

100-yard receivers (57 players, 333 games): J.Lofton 32, S.Sharpe 29, D.Hutson 24, G.Jennings 23, D.Driver 22, A.Freeman 20, B.Dowler 19, B.Howton 17, M.McGee 17, R.Brooks 13, C.Dale 13, B.Schroeder 10, J.Nelson 8, J.Jones 7, P.Coffman 6, J.Walker 6, J.Jefferson 5, W.Stanley 5, C.Bradford 3, R.Cobb 3, J.Finley 3, K.Payne 3, D.Beebe 2, M.Chmura 2, G.Ellis 2, P.Epps 2, C.Goodnight 2, H.Jacunski 2, N.Luhu 2, B.Man 2, A.Thompson 2, E.West 2, D.Anderson 1, B.Bailey 1, A.Baldwin 1, E.Bennett 1, J.Blood McNally 1, H.Ferguson 1, R.Ferguson 1, S.Giard 1, T.Glenn 1, J.Harris 1, P.Horrung 1, E.Wey 1, P.Kemp 1, B.Long 1, R.Martin 1, D.Mayes 1, T.Mickens 1, A.Morgan 1, L.Morris 1, C.Mulleneaux 1, S.Odom 1, E.Pitts 1, C.Rush 1, O.Smith 1, A.Uram 1.

100	YAR	DS RECE	IVING
CONTINU	ED		
Date	Opp	Player	No Yds
11/06/00 11/19/00	Min Ind	A.Freeman B.Schroeder	5 118 8 155
12/03/00	at ChiB	B.Schroeder	6 119
09/09/01	Det	B.Schroeder	4 104
10/07/01	at TB	B.Schroeder	4 119
10/14/01 11/11/01	BalR at ChiB	A.Freeman B.Schroeder	9 138 4 100
11/11/01	Atl	C.Bradford	3 117
12/03/01	at Jax	A.Freeman	3 104
04 (00 (00	-1.80/0	B.Schroeder	6 106
01/06/02	at NYG	B.Schroeder C.Bradford	5 102 3 111
10/07/02	at ChiB	D.Driver	4 120
444000		T.Glenn	8 154
11/10/02 11/17/02	Det at Min	D.Driver D.Driver	11 130 4 121
12/08/02	Min	R.Ferguson	6 105
12/14/03	at SD	D.Driver	8 112
12/22/03	at Oak	J.Walker	4 124
09/19/04 09/26/04	ChiB at Ind	J.Walker J.Walker	7 102 11 200
10/11/04	Ten	D.Driver	10 150
		J.Walker	8 159
10/17/04	at Det	D.Driver	9 110 8 129
10/24/04 11/21/04	DalC at HouT	J.Walker D.Driver	10 148
12/19/04	Jax	J.Walker	11 152
12/24/04	at Min	D.Driver	11 162
09/18/05 10/23/05	CleB at Min	D.Driver D.Driver	6 105 8 114
11/13/05	at Atl	D.Driver	10 114
12/25/05	ChiB	D.Driver	6 107
01/01/06	Sea	D.Driver	6 118
09/17/06 09/24/06	NO at Det	D.Driver G.Jennings	8 153 3 101
10/08/06	StLR	G.Jennings	5 105
11/12/06	at Min	D.Driver	6 191
12/10/06 12/31/06	at SF	D.Driver R.Martin	9 160 7 118
09/23/07	at ChiB SD	D.Driver	7 118 6 126
10/29/07	at Den	G.Jennings	6 141
10/29/07	at Den	J.Jones	3 107
11/22/07 12/09/07	at Det Oak	D.Driver G.Jennings	10 147 2 100
09/14/08	at Det	G.Jennings	6 167
09/21/08	DalC	G.Jennings	8 115
09/28/08	at TB at Ten	G.Jennings	6 109 7 136
11/02/08 11/24/08	at NO	D.Driver G.Jennings	7 136 8 101
12/14/08	at Jax	J.Jones	4 132
12/28/08	Det	D.Driver	6 111
09/13/09	ChiB	G.Jennings G.Jennings	5 101 6 106
09/27/09	at StLR	G.Jennings	2 103
10/05/09	at Min	J.Finley	6 128
10/18/09	Det	D.Driver	7 107
11/08/09 11/22/09	at TB SF	J.Jones G.Jennings	4 103 5 126
11/26/09	at Det	D.Driver	7 142
12/20/09	at Pit	G.Jennings	5 118
12/27/09 09/19/10	Sea Buf	G.Jennings J.Finley	4 111 4 103
09/27/10	at ChiB	J.Finley	9 115
10/17/10	Mia	G.Jennings	6 133
10/24/10	Min DalC	J.Jones	4 107 8 123
11/07/10 11/21/10	at Min	J.Jones G.Jennings	8 123 7 152
11/28/10	at Atl	G.Jennings	5 119
12/05/10	SF	G.Jennings	6 122
12/26/10	NYG	G.Jennings J.Nelson	7 142 4 124
09/25/11	at ChiB	G.Jennings	9 119
10/02/11	Den	G.Jennings	7 103
10/09/11 10/16/11	at Atl StLR	J.Jones J.Nelson	5 140 2 104
10/16/11	at Min	G.Jennings	7 147
11/06/11	at SD	J.Nelson	5 105
11/20/11	TB	J.Nelson	6 123
12/25/11 01/01/12	ChiB Det	J.Nelson J.Nelson	6 115 9 162
10/14/12	at HouT	J.Nelson	9 121
		R.Cobb	7 102
10/21/12 12/09/12	at StLR Det	J.Nelson B.Cobb	8 122 7 102
	at ChiB	R.Cobb R.Cobb	6 115
12/16/12	at OIIID	ก.บบบบ	0 113
12/16/12 12/23/12 12/30/12	Ten at Min	J.Jones G.Jennings	7 100 8 120

300 YARDS PASSING

•										
	Date	Opp	Player	A-C	Yds	Date	Opp	Player	A-C	Yds
	11/01/42	ChiC	C.Isbell	21-10	333	01/02/00	Ari	B.Favre	34-21	311
	12/16/51	at LARm	T.Rote	40-20	335	10/01/00	ChiB	B.Favre	48-31	333
	11/22/56	at Det	T.Rote	40-21	301					301
						11/19/00	Ind	B.Favre	36-23	
	10/12/58	BalC	B.Starr	46-26	320	09/30/01	at Car	B.Favre	39-25	308
	10/29/61	Min	B.Starr	24-18	311	10/14/01	BalR	B.Favre	34-27	337
	12/14/63	at SF	B.Starr	27-17	306	12/03/01	at Jax	B.Favre	42-24	362
	10/17/65	at Det	B.Starr	23-15	301	01/06/02	at NYG	B.Favre	30-15	315
	09/17/67	Det	B.Starr	23-14	321	09/22/02	at Det	B.Favre	47-31	357
	12/21/69	StLC	D.Horn	31-22	410	10/07/02	at ChiB	B.Favre	33-22	359
	10/24/76	at Oak	L.Dickey	34-22	303	11/10/02	Det	B.Favre	39-26	351
	10/12/80	at TB	L.Dickey	51-35	418	12/22/03	at Oak	B.Favre	30-22	399
	11/16/80	at NYG	L.Dickey	36-20	331	09/26/04	at Ind	B.Favre	44-30	360
	12/14/80	HouO	L.Dickey	37-18	309	10/11/04	Ten	B.Favre	44-24	338
	09/13/81	Atl	L.Dickey	44-30	342		at HouT	B.Favre	50-33	383
	09/04/83	at HouO	L.Dickey	31-27	333	11/21/04				
	10/17/83	Was		31-22	387	12/19/04	Jax	B.Favre	44-30	367
			L.Dickey			12/24/04	at Min	B.Favre	43-30	365
	10/23/83	Min	L.Dickey	41-23	383	09/18/05	CleB	B.Favre	44-32	342
	11/27/83	at Atl	L.Dickey	37-25	366	10/03/05	at Car	B.Favre	47-28	303
	12/04/83	ChiB	L.Dickey	34-16	345	10/23/05	at Min	B.Favre	36-28	315
	10/07/84	SD	L.Dickey	39-25	384	12/25/05	ChiB	B.Favre	51-30	317
	10/15/84	at Den	L.Dickey	37-27	371	09/17/06	NO	B.Favre	55-31	340
	10/21/84	Sea	L.Dickey	38-24	364	09/24/06	at Det	B.Favre	36-25	340
	11/11/84	Min	L.Dickev	40-22	303	11/12/06	at Min	B.Favre	42-24	347
	11/17/85	NO	L.Dickey	35-22	302	09/23/07	SD	B.Favre	45-28	369
	10/26/86	SF	R.Wright	54-30	328	09/30/07	at Min	B.Favre	45-32	344
	10/25/87	at Det	D.Mjkski	29-19	323	10/07/07	ChiB	B.Favre	40-29	322
	10/02/88	at TB	R.Wright	51-28	321		at Den		27-21	331
	11/20/88	Det	D.Mjkski	43-30	327	10/29/07		B.Favre		
	09/17/89	NO			354	11/04/07	at KC	B.Favre	34-24	360
			D.Mjkski	32-25		11/11/07	Min	B.Favre	46-33	351
	09/24/89	at LARm	D.Mjkski	43-25	335	11/22/07	at Det	B.Favre	41-31	381
	10/08/89	DalC	D.Mjkski	32-21	313	09/14/08	at Det	A.Rodgers		328
	10/29/89	Det	D.Mjkski	45-29	367	10/05/08	Atl	A.Rodgers	37-25	313
	11/12/89	at Det	D.Mjkski	59-34	357	11/02/08	at Ten	A.Rodgers	41-22	314
	12/03/89	at TB	D.Mjkski	53-25	331	12/28/08	Det	A.Rodgers	31-21	308
	10/14/90	at TB	D.Mjkski	42-25	355	10/05/09	at Min	A.Rodgers	37-26	384
	11/10/91	Buf	M.Tmczk	38-23	317	10/18/09	Det	A.Rodgers	37-29	358
	12/05/93	at ChiB	B.Favre	54-36	402	11/22/09	SF	A.Rodgers		344
	09/11/94	Mia	B.Favre	51-31	362	11/26/09	at Det	A.Rodgers		348
	09/25/94	TB	B.Favre	39-30	306	12/20/09	at Pit	A.Rodgers		383
	12/04/94	at Det	B.Favre	43-29	366	09/27/10	at ChiB	A.Rodgers		316
	12/18/94	Atl	B.Favre	44-29	321	10/17/10	Mia	A.Rodgers		313
	09/11/95	at ChiB	B.Favre	37-21	312	11/21/10	at Min	A.Rodgers		301
	10/15/95	Det	B.Favre	34-23	342					
		at Det	B.Favre	43-26	304	11/28/10	at Atl	A.Rodgers		344
	10/29/95					12/26/10	NYG	A.Rodgers		404
	11/12/95	ChiB	B.Favre	33-25	336	09/08/11	NO	A.Rodgers		312
	12/03/95	Cin	B.Favre	43-31	339	09/18/11	at Car	A.Rodgers		308
	12/16/95	at NO	B.Favre	30-21	308	10/02/11	Den	A.Rodgers	38-29	408
	12/24/95	Pit	B.Favre	32-23	301	10/09/11	at Atl	A.Rodgers	39-26	396
	10/14/96	SF	B.Favre	61-28	395	10/16/11	StLR	A.Rodgers	29-18	316
	11/10/96	at KC	B.Favre	49-27	314	10/23/11	at Min	A.Rodgers	30-24	335
	11/09/97	StLR	B.Favre	37-18	306	11/24/11	at Det	A.Rodgers		307
	11/16/97	at Ind	B.Favre	25-18	363	12/04/11	at NYG	A.Rodgers		369
	09/27/98	at Car	B.Favre	45-27	388	01/01/12	Det	M.Flynn	44-31	480
	10/15/98	at Det	B.Favre	43-22	300	09/09/12	SF	A.Rodgers		303
	11/22/98	at Min	B.Favre	39-31	303	09/30/12	NO	A.Rodgers		319
	11/29/98	Phi	B.Favre	33-20	321	10/14/12	at HouT	A.Rodgers		338
	09/12/99	Oak	B.Favre	47-28	333	10/14/12	at StLR	A.Rodgers		342
	09/26/99	Min	B.Favre	39-24	304		Ten			342
	10/10/99	TB	B.Favre	40-22	390	12/23/12		A.Rodgers		
						12/30/12	at Min	A.Rodgers	40-28	365
	11/21/99	Det Car	B.Favre	40-26	309					
	12/12/99	Gai	B.Favre	38-26	002					

300-yard passers (11 players, 120 games): B.Favre 55, A.Rodgers 28, L.Dickey 15, D.Majkowski 9, B.Starr 5, T.Rote 2, R.Wright 2, M.Flynn 1, D.Horn 1, C.Isbell 1, M.Tomczak 1.



Aaron Rodgers

CAREER PASSING

YARDS

	<u>Player</u>	Att	Cmp	Yds	Pct	TD	Int	Yrs
1	Brett Favre	8,754	5,377	61,655	61.4	442	286	16
2	Bart Starr	3,149	1,808	24,718	57.4	152	138	16
3	Aaron Rodgers	2,665	1,752	21,661	65.7	171	46	8
4	Lynn Dickey	2,831	1,592	21,369	56.2	133	151	9
5	Tobin Rote	1,854	826	11,535	44.6	89	119	7
6	Don Majkowski	1,607	889	10,870	55.3	56	56	6
7	Randy Wright	1,119	602	7,106	53.8	31	57	5
8	Arnie Herber	1,009	410	6,749	40.6	66	90	11
9	David Whitehurst	980	504	6,205	51.4	28	51	7
10	Cecil Isbell	818	411	5,945	50.2	61	52	5

TOUCHDOWN PASSES

	Player	TD
1	Brett Favre	.442
2	Aaron Rodgers	.171
3	Bart Starr	.152
4	Lynn Dickey	.133
5	Tobin Rote	89
6	Arnie Herber	66
7	Cecil Isbell	61
8	Don Majkowski	56
9	Red Dunn	31
	Babe Parilli	31
	Randy Wright	31

	PASSER RATING
	Player Rtng
1	Aaron Rodgers 104.9
2	Brett Favre 85.8
3	Bart Starr 80.5
4	Lynn Dickey 73.8
5	Don Majkowski73.5
6	Cecil Isbell 72.6
7	Randy Wright 61.4
8	David Whitehurst 59.2
9	Tobin Rote 54.4
10	Arnie Herber 48.5

-minimum 800 attempts

CAREER RUSHING

VADDS

YARDS							
Player No	Yds	Avg '	Yrs				
1 A.Green 1,851	8,322	4.5	8				
2 J.Taylor 1,811	8,207	4.5	9				
3 J.Brockington . 1,293	5,024	3.9	7				
4 T.Canadeo 1,025	4,197	4.1	11				
5 R.Grant 955	4,143	4.3	6				
6 D.Levens1,006	3,937	3.9	8				
7 C.Hinkle 1,171	3,860	3.3	10				
8 G.Ellis 836	3,826	4.6	7				
9 P.Hornung 893	3,711	4.2	9				
10 E.Bennett 936	3,353	3.6	5				
11 D.Anderson 787	3,165	4.0	6				
12 E.Ivery 667	2,933	4.4	8				
13 T.Rote 419	2,205	5.3	7				
14 T.Fritsch 620	2,200	3.5	9				
15 H.Ferguson 544	2,120	3.9	6				
16 T.Moore 503	2,069	4.1	6				
17 T.Middleton559	2,044	3.7	5				
18 F.Reid 459	1,964	4.3	7				
19 B.Smith544	1,942	3.6	7				
20 J.Laws 470	1,932	4.1	12				

Donald Driver

CAREER RECEIVING

RECEPTIONS

	Player	No	Yds	Avg	Yrs
1	D.Driver	.743	10,137	13.6	14
2	S.Sharpe	.595	8,134	13.7	7
3	J.Lofton	.530	9,656	18.2	9
4	D.Hutson	.488	7,991	16.4	11
5	B.Dowler	.448	6,918	15.4	11
6	A.Freeman	.431	6,651	15.4	8
7	G.Jennings	.425	6,537	15.4	7
8	A.Green	.350	2,726	7.8	8
9	M.McGee	.345	6,346	18.4	12
10	P.Coffman	.322	4,223	13.1	8
11	W.Henderson	.320	2,409	7.5	12
12	R.Brooks	.306	4,225	13.8	7
13	B.Howton	.303	5,581	18.4	7
14	C.Dale	.275	5,422	19.7	8
15	D.Levens	.271	2,079	7.7	8
16	G.Ellis	.267	2,514	9.4	7
17	B.Franks	.256	2,300	9.0	8
18	J.Jones	.251	3,488	13.9	6
19	E.Bennett	.242	1,920	7.9	5
20	B.Schroeder .	.225	3,435	15.3	5

	YARDS	
	Player	Yards
1	Donald Driver	10,137
2	James Lofton	. 9,656
3	Sterling Sharpe	. 8,134
4	Don Hutson	. 7,991
5	Boyd Dowler	. 6,918
6	Antonio Freeman	. 6,651
7	Greg Jennings	. 6,537
8	Max McGee	. 6,346
9	Billy Howton	. 5,581
10	Carroll Dale	. 5,422
11	Robert Brooks	. 4,225
12	Paul Coffman	. 4,223
13	James Jones	. 3,488
14	Bill Schroeder	. 3,435
15	Jordy Nelson	. 3,276
16	Phillip Epps	. 2,884
17	Ahman Green	. 2,726
18	Ron Kramer	. 2,594
19	Gerry Ellis	. 2,514
20	Jermichael Finley	. 2,485

ALL-TIME SCORING

Player	Years	TD	PAT	FG Pts
Ryan Longwell		0	376	226 1,054
Don Hutson Chris Jacke		105 0	172 301	7 823 173 820
Mason Crosby	2007-12	0	306	152 762
Paul Hornung		62	190	66 760
Jim Taylor Chester Marcol		91 1	0 155	0 546 120 521
Fred Cone	1951-57	16	200	53 455
Ahman Green		68	0	0 408
Sterling Sharpe Ted Fritsch		66 35	0 62	0 396 36 380
Clarke Hinkle	1932-41	44	31	28 379
Donald Driver Antonio Freeman		62 57	0	0 * *376 0 * *346
Greg Jennings		53	0	0***324
Verne Lewellen	1924-32	51	1	0 307
Max McGee James Lofton		51 50	0	0 306 0 300
Jan Stenerud	1980-83	0	115	59 292
Dorsey Levens		44 0	0 112	0 *266 50 262
Al Del Greco Don Chandler		0	117	48 261
Billy Howton	1952-58	43	0	0 258
Boyd Dowler		40 39	0	0 240 0 234
Paul Coffman J. (Blood) McNally	. 1929-33, 35-36	38	2	0 230
Robert Brooks	1992-98	35	0	0 210
Carroll Dale		35 35	0	0 210 0 210
Elijah Pitts		35	0	0 210
James Jones		34	0	0 204
Bubba Franks John Brockington		32 32	0	0 **196 0 192
Donny Anderson	1966-71	31	0	0 186
Tony Canadeo Eddie Lee Ivery		31 30	0 0	0 186 0 180
Tobin Rote		30	0	0 180
Edgar Bennett		29	0	0 **178
Jerry Kramer Ryan Grant		0 29	90 0	29 177 0 174
Jordy Nelson	2008-12	28	0	0 *170
Tom Moore		27 26	0	0 162 0 *158
Ed West Javon Walker		22	0	0 130
Gary Knafelc		21	0	0 126
Joe Laws Barty Smith		21 21	0	0 126 0 126
Bill Schroeder	. 1994, 97-2001	20	0	0 120
Brent Fullwood William Henderson		19 19	0	0 114 0 114
John Kuhn		19	0	0 114
Terdell Middleton	1977-81	19	0	0 114
Curly Lambeau Dave Rayner		12 0	20 31	6 110 26 109
Floyd Reid		18	0	0 108
Aaron Rodgers		18	0	0 108
Max Zendejas Mark Chmura		0 17	30 0	25 105 0 *104
Jermichael Finley	2008-12	17	0	0 102
Donald Lee		17 17	0	0 102 0 102
Travis Williams		17	0	0 102
Lou Brock		16	2	0 98
Andy Uram		16 16	2 0	0 98 0 96
Hank Bruder		15	4	0 94
Jessie Clark		15 15	0	0 90 0 90
Bob Monnett		8	27	5 90
Steve Odom		15	0	0 90
Bart Starr Vince Workman		15 15	0	0 90 0 90
Tyrone Davis		14	0	0 *86
Lavvie Dilweg	1927-34	14	2	0 86
Paul Engebretsen Nolan Luhn		0 13	43 0	14 85 0 +80
Brett Favre	1992-2007	13	0	0 78
Clyde Goodnight		13 13	0	0 78 0 78
Dave Hampton Harlan Huckleby		13	0	0 78
Rich McGeorge	1970-78	13	0	0 78
Robert Ferguson Randall Cobb		12 12	0	0 **76 0 72
Marv Fleming		12	0	0 72



Curly Lambeau

Player	Years	TD	PAT	FG	Pts
Hurdis McCrary	1929-33	12	0	0	72
Carl Mulleneaux 1938-4		12	0	0	72
Mike Mercer		0	35	12	71
Ed Jankowski	1937-41	10	4	1	67
Irv Comp	1943-49	11	0	0	66
Jim Grabowski	1966-70	11	0	0	66
Keith Jackson	1995-96	11	0	0	66
John Jefferson	1981-84	11	0	0	66
MacArthur Lane		11	0	0	66
Dale Livingston		0	19	15	64
Bo Molenda		9	10 3	0	64
Cecil Isbell	1938-42 1979-80	10 0	ა 21	13	63 60
Tom Birney	1927-31	1	48	2	60
Wuert Englemann	1930-33	10	0	0	60
Charles Goldenberg	1933-45	10	0	0	60
Billy Grimes	1950-52	10	Ō	Ō	60
Scott Hunter		10	0	0	60
Eddie Kotal	1925-29	10	0	0	60
	35-37, 39	0	42	6	60
Charles Woodson		10	0	0	60
Roger Grove	1931-35	7	16	0	58
Brandon Jackson		9	0	0	*56
David Martin		9	0	0	*56
Herb Adderley		9	0	0	54 54
Myrt Basing		0	24	10	54
Lynn Dickey 1976-7	77 79-85	9	0	0	54
Tony Fisher		9	0	0	54
Willard Harrell	1975-77	9	Ō	Ō	54
Jackie Harris	1990-93	9	0	0	54
Don Majkowski	1987-92	9	0	0	54
Darrell Thompson	1990-94	9	0	0	54
	74-79, 81	9	0	0	54
Joe Danelo		0	20	11	53
Ward Cuff		0 8	30 0	7 0	51 48
Paul Ott Carruth	1931-40	8	0	0	48
Anthony Morgan		8	0	0	48
Walt Schlinkman		8	Ö	0	48
Aundra Thompson	1977-81	8	0	0	48
Keith Woodside	1988-91	8	0	0	48
Corey Bradford 19	998-2001	7	0	0	*44
Arnie Herber		7	2	0	44
Lou Michaels		0	19	8	43
Al Carmichael	1953-58	7	0	0	42
Najeh Davenport		7	0	0	42 42
Carlton Elliott	1951-54 1953-58	7 7	0	0	42
Samkon Gado		7	0	0	42
Carl Lidberg 192	26 29-30	7	0	0	42
Don McIlhenny	1957-59	7	Ö	Ö	42
Babe Parilli 1952-	53, 57-58	7	0	0	42
George Sauer		7	0	0	42
Darren Sharper 19		7	0	0	42
Jon Staggers		7	0	0	42
David Whitehurst	1977-83	7	0	0	42
Ruvell Martin	2006-08	6	0	0	*38
Don Beebe	1996-97	6 6	0	0	36 36
Antonio Chatman		6	0	0	36
Perry Kemp	1988-91	6	0	0	36
Marty Norton		6	0	0	36
Walter Stanley	1985-88	6	0	0	36
Charlie Mathys	1922-26	5	0	1	33
Doug Hart		5	0	0	+32
Jack Cloud	1950-51	5	0	0	30
Nick Collins	2005-11	5	0	0	30

<u>Player</u> <u>Years</u>	TD	PAT	FG	Pts	Player Years TD PAT FG Pts
Kenneth Davis	5	0	0	30	Randy Wright
Bobby Dillon 1952-59	5	0	0	30	Bob Adkins
Gary Ellerson 1985-86	5	0	0	30	Willie Davis
Ken Ellis	5	0	0	30	Booth Lusteg
Rex Enright	5 5	0	0	30 30	Craig Hentrich
Noah Herron 2005-07	5	0	0	30	Bruce Smith
Derrick Mayes	5	Ö	0	30	Margues Anderson 2002-03 2 0 0 12
Harry O'Boyle 1928, 32	1	15	3	30	Carl Bland
Ken Payne	5	0	0	30	Tom Brown
Ray Pelfrey	5 1	0	0	30 30	Terrell Buckley
Pid Purdy	5	15 0	0	30	Lee Roy Caffey
Al Rose	5	0	0	30	Preston Dennard1985 2 0 0 12
Chuck Sample 1942, 45	5	0	0	30	Clint Didier
Veryl Switzer	5	0	0	30	Bill DuMoe
Walter Voss	5	0	0	30	Dick Flaherty
DeShawn Wynn 2007-08 Bill Reichardt 1952	5 1	0 5	0 5	30 26	Terry Glenn
Ade Schwammel 1934-36, 43-44	0	8	6	26	DuJuan Harris
Tim Webster 1971	0	8	6	26	Cal Hubbard 1929-33, 35 2 0 0 12
Chuck Mercein 1967-69	2	7	2	25	Jack Jacobs
Willie Wood 1960-71	4	1	0	25	Claudis James
Will Blackmon	4	0	0	24	Bob Jeter
Charley Brock 1939-47	4	0	0	24 24	Chester Johnston 1931, 34-38 2 0 0 12 Charles Jordan 1994-95, 99 2 0 0 12
Reggie Cobb	4	0	0	24	Walt Landers
Tom Crabtree	4	0	0	24	Gary Lewis
Paul Duhart	4	0	0	24	Mark Lewis
Ralph Earhart 1948-49	4	0	0	24	Tim Lewis
Bob Forte	4	0	0	24	Larry Marks
Earl Gros	4	0	0	24 24	John Martinkovic
Spencer Havner 2008-10 John Hilton 1970	4	0	0	24	Joel Mason
Joe Johnson	4	0	0	24	Mike McKenzie 1999-2004 2 0 0 12
Bob Long 1964-67	4	Ő	0	24	Rondell Mealey
Keith McKenzie 1996-99, 2002	4	0	0	24	Blake Moore
Paul Miller 1936-38	4	0	0	24	Vernand Morency
Dick O'Donnell	4	0	0	24	Ray Nitschke
Steve Pritko	4	0	0	24 24	De'Mond Parker 1999-2000 2 0 0 12 Allen Rossum
Bernie Scherer	4	0	0	24	Art Schmaehl
Barry Smith 1973-75	4	Ő	0	24	Herm Schneidman 1935-39 2 0 0 12
Ed Cody 1947-48	2	11	0	23	James Starks
Eddie Garcia 1983-84	0	14	3	23	Ben Starret
Dutch Hendrian	3	0	1	21	John Thompson
Roy McKay	3	3 0	0	21 +20	Gabe Wilkins
Paul Fitzgibbon	3	1	0	19	Tyrone Williams 1996-2002 2 0 0 12
Steve Atkins 1979-81	3	0	0	18	Ben Wilson
Al Baldwin	3	0	0	18	Charles Wilson
Willie Buchanon 1972-78	3	0	0	18	Faye Wilson
LeRoy Butler 1990-2001	3	0	0	18	Ben Agajanian
Mark Clayton	3	0	0	18 18	John Anderson 1978-89 1 1 1 10 Dale Dawson 1988 0 1 3 10
Mike Douglass 1978-85	3	0	0	18	Tim Harris
Jug Girard	3	Ō	0	18	Whitey Woodin 1922-31 1 4 0 10
Michael Haddix 1989-90	3	0	0	18	George Abramson
Jack Harris 1925-26	3	0	0	18	Robert Brown
Desmond Howard 1996, 99	3	0	0	18	Bryce Paup
Mark Ingram	3	0	0	18 18	Frank Balasz
Mike Meade	3	0	0	18	Nate Abrams
Terry Mickens 1994-97	3	0	0	18	Bill Anderson 1965-66 1 0 0 6
Stan Mills 1922-23	3	Ō	0	18	Bert Askson
Dom Moselle 1951-52	3	0	0	18	Frank Baker1931 1 0 0 6
Frankie Neal	3	0	0	18	Nick Barnett
Don Perkins	3	0	0	18	Norm Barry
Roell Preston	3	0	0	18 18	Don Barton 1953 1 0 0 6 Sanjay Beach 1992 1 0 0 6
Jerry Tagge	3	0	0	18	Wayland Becker
Jeff Thomason 1995-99	3	0	0	18	Tony Bennett
Hal Van Every 1940-41	3	0	0	18	Cedric Benson
ALL-TIME SCORING, TEA	AM (1921-	PRES	SENT	

L-TIME SCORING, TEAM (192	21-PRESE	ENT)
<u>GB</u>	Орр	GB Opp
Total Points	22,144	Two-Point Conversions
Touchdowns	2,636	Field Goals
Rushing	1,063	Safeties
Passing	1,319	Individual22
Return290	254	Team21
PAT#	2,389	#—includes one team PAT (opponent offside on attempt, 1922)

COMMUNITY

VETERANS

	M.	971			WAS TO SERVE THE SERVE	
Player Years	TD	PAT	FG	Pts		PAT
Desmond Bishop 2007-11 J.R. Boone	1	0	0	6 6	Ed Neal	0
Zeke Bratkowski 1963-68, 71	i	0	0	6	Dan Orlich	0
Mark Brunell 1993-94	1	0	0	6	Ernie Pannell 1941-42, 45	0
Bill Butler	1	0	0	6	Johnny Papit	0
Mike Butler	1	0	0	6 6	Shawn Patterson	0
Lew Carpenter 1959-63	i	0	0	6	Charlie Peprah 2006-08, 10-11 1	0
Fred Carr	1	0	0	6	Ron Pitts	0
Ahmad Carroll	1	0	0	6	Andrew Quarless 2010-11 1	0
Jim Carter	1	0	0	6 6	B.J. Raji	0
Paul Christman	i	Ö	0	6	Ray Riddick 1940-42, 46 1	Ö
Jack Concannon 1974	1	0	0	6	Alan Risher	0
Larry Craig 1939-49	1	0	0	6	Andre Rison	0
Bernie Crimmins 1945 Tommy Cronin 1922	1	0	0	6 6	Koren Robinson 2006-07 1	0
Ray Crouse	1	Ö	0	6	Ken Roskie	Ō
Jim Crowley 1925	1	0	0	6	Dan Ross	0
Dan Currie	1	0	0	6 6	Aaron Rouse	0
Mike Daniels	i	0	0	6	Francis Schammel	0
Gib Dawson 1953	1	0	0	6	Patrick Scott 1987-88 1	0
Patrick Dendy 2005-06	1	0	0	6	John Simmons	0
Dean Dorsey	0	3 0	1	6 6	Nate Simpson	0
Antuan Edwards 1999-2003	i	0	0	6	John Spilis 1969-71 1	0
Doug Evans 1993-97	1	0	0	6	Rebel Steiner 1950-51 1	0
Tony Falkenstein	1	0	0	6	John Stephens	0
Bobby Jack Floyd	1	0	0	6 6	Ken Stills	0
Joe Francis 1958-59	i	0	0	6	Don Summers1987 1	0
Milton Gardner 1922-26	1	0	0	6	Earl Svendsen	0
Kabeer Gbaja-Biamila 2000-08	1	0	0	6 6	Karl Swanke	0
Jim Gillette	i	0	0	6	Claude Taugher	0
Les Goodman 1973-74	1	0	0	6	Cliff Taylor	0
Johnnie Gray 1975-83	1	0	0	6	Kitrick Taylor	0
Tiger Greene	1	0	0	6 6	Ryan Taylor	0
Hank Gremminger 1956-65	i	0	0	6	Gerald Tinker	0
Joey Hackett 1987-88	1	0	0	6	Mike Tomczak	0
Korey Hall 2007-10	1	0	0	6 6	Walter Tullis	0
James Hargrove	1	0	0	6	Eddie Usher	0
Maurice Harvey 1981-83	1	0	0	6	Erik Walden	0
Michael Hawthorne 2003-04	1	0	0	6	Val Joe Walker 1953-56 1	0
Aaron Hayden	1	0	0	6 6	Wesley Walls 2003 1 Clarence Weathers 1990-91 1	0
Stan Heath 1949	i	0	0	6	Lyle Wheeler	0
Abdul Hodge 2006	1	0	0	6	Tracy White	0
Darick Holmes	1	0	0	6 6	Jesse Whittenton 1958-64 1 Marcus Wilkins 2002-03 1	0
Estus Hood	i	0	0	6	Clarence Williams 1970-77 1	0
Lynn Howard 1921-22	i	Ö	Ő	6	Perry Williams 1969-73 1	0
Jason Hunter 2006-08	1	0	0	6	Paul Winslow	0
Bob Ingalls	1	0	0	6 6	Dave Conway	5 1
Jim Jensen	i	0	0	6	Errol Mann	4
Travis Jervey 1995-98	1	0	0	6	Dave Pureifory 1972-77 0	2
Glenn Johnson	1	0	0	6 6	Herman Rohrig 1941, 46-47 0 Chet Adams 1943 0	1
Randy Johnson	i	0	0	6	Greg Boyd	0
Sean Jones 1994-96	1	Ö	0	6	Bob Brown 1966-73 0	Ō
Henry Jordan 1959-69	1	0	0	6	Curtis Burrow	2
Jim Keane	1	0	0	6 6	Bill Forester	0
Blair Kiel	i	0	0	6	Ted Hendricks	0
George Koonce 1992-99	1	0	0	6	Russell Maryland 2000 0	0
Larry Krause 1970-71, 73-74	1	0	0	6	Urban Odson	0
Bill Larson	1	0	0	6 6	John Thierry	0
Mark Lee	i	0	0	6	Dick Weisgerber 1938-40, 42 0	2
Ace Loomis	1	0	0	6	Dick Wildung 1946-51, 53 0	0
Steve Luke 1975-80	1	0	0	6	Cal Clemens	1
Marquand Manuel	1	0	0	6 6	Glen Sorenson 1943-45 0 Clayton Tonnemaker 1950, 53-54 0	1
Al Matthews 1970-75	i	0	0	6	Rich Wingo 1979, 81-84 0	i
Mike P. McCoy 1970-76	1	0	0	6		
Lamar McHan	1	0	0	6 6	++—incl	-—inc udes
Steve Meilinger	1	0	0	6	*—includes two	
Lee Morris 1987	1	0	0	6	**—includes two two-p	point
Dezman Moses	1	0	0	6	***—includes three two-p	point
Mark Murphy 1980-85, 87-91	1	0	0	6		
					374	

-includes safety des two safeties oint conversion int conversions includes three two-point conversions

PACKERS VS. THE NFL

REGULAR SEASON					Р	05	STSE	ASC	N	PRE	SEA	SON		
First							ı					1		
Franchise Meeting	W	L	T	Pct	PF	PA	<u>w</u>	L	Pct	PF	PA	w	L	I
Arizona Cardinals ¹ 1921	44	22	4	.667	1,264	908	1	1	.500	86	67	16	6	0
Atlanta Falcons 1966	13	12	0	.520	595	495	2	1	.667	92	68	5	2	0
Baltimore Ravens 1998	3	1	0	.750	89	95	0	0		0	0	1	0	0
Buffalo Bills 1974	4	7	0	.364	199	237	0	0		0	0	10	3	0
Carolina Panthers 1996*	7	4	0	.636	303	246	1	0	1.000	30	13	0	1	0
Chicago Bears ² 1921	87	91	6	.489	3,054	3,121	1	1	.500	35	47	12	5	2
Cincinnati Bengals 1971	5	6	0	.455	189	230	0	0		0	0	5	11	1
Cleveland Browns ³ 1953	10	7	0	.588	398	321	1	0	1.000	23	12	10	14	0
Dallas Cowboys 1960	12	12	0	.500	539	502	2	4	.333	134	181	9	6	0
Denver Broncos 1971	6	5	1	.542	274	211	0	1	.000	24	31	3	6	0
Detroit Lions ⁴ 1930	93	65	7	.588	3,509	2,985	2	0	1.000	44	36	1	0	0
Houston Texans 2004	2	1	0	.667	79	61	0	0		0	0	0	0	0
Indianapolis Colts ⁵ 1953	20	21	1	.488	922	950	1	0	1.000	13	10	4	5	0
Jacksonville Jaguars 1995	3	2	0	.600	117	98	0	0		0	0	0	2	0
Kansas City Chiefs61966*	2	7	1	.250	166	202	1	0	1.000	35	10	7	6	1
Miami Dolphins 1971	3	10	0	.231	229	309	0	0		0	0	5	4	0
Minnesota Vikings 1961	54	48	1	.529	2,218	1,987	1	1	.500	41	41	0	0	0
New England Patriots ⁷ 1973	4	5	0	.444	215	179	1	0	1.000	35	21	6	7	0
New Orleans Saints 1968	16	7	0	.696	657	518	0	0		0	0	6	2	0
New York Giants 1928	27	22	2	.551	910	897	4	3	.571	151	97	19	9	2
New York Jets ⁸ 1973	3	8	0	.273	149	230	0	0		0	0	6	2	0
Oakland Raiders ⁹ 1967*	6	5	0	.545	248	184	1	0	1.000	33	14	3	5	0
Philadelphia Eagles 1933	24	13	0	.649	737	599	1	2	.333	51	53	6	8	0
Pittsburgh Steelers ¹⁰ 1933	18	14	0	.563	755	573	1	0	1.000	31	25	14	9	1
St. Louis Rams ¹¹ 1937	44	45	2	.494	2,070	2,095	1	1	.500	45	52	1	2	0
San Diego Chargers 1970	9	1	0	.900	315	166	0	0		0	0	1	2	1
San Francisco 49ers 1950	30	26	1	.536	1,165	1,166	4	2	.667	168	131	1	3	0
Seattle Seahawks 1976	8	6	0	.571	364	288	2	0	1.000	75	47	2	2	0
Tampa Bay Buccaneers 1977	30	21	1	.587	1,012	850	1	0	1.000	21	7	1	1	0
Tennessee Titans ¹² 1972	5	6	0	.455	244	253	0	0		0	0	3	7	0
Washington Redskins ¹³ 1932	17	13	1	.567	584	487	1	1	.500	24	22	14	11	0

* first meeting came in the postseason

Note: From 1921-71, tie games were not included in winning percentage

- 1-Phoenix Cardinals (1988-93), St. Louis Cardinals (1960-87) and Chicago Cardinals (1920-59)
- 2—Chicago Staleys (1921); Decatur Staleys (1920)
- 3—Did not play from 1996-98; rejoined league as expansion franchise in 1999
- -Portsmouth (Ohio) Spartans (1930-33)
- 5-Baltimore Colts (1953-83); does not include 1950 meeting with original franchise (see defunct teams below)
- -Dallas Texans (1960-62)
- -Boston Patriots (1960-70)
- 8-New York Titans (1960-62)
- -Oakland Raiders (1960-81, 1995-present); Los Angeles Raiders (1982-94)
- 10—Pittsburgh Pirates (1933-39)
- 11—Los Angeles Rams (1946-94); Cleveland Rams (1937-42, 1944-45) 12—Tennessee Oilers (1997-98); Houston Oilers (1960-96)
- 13-Boston Redskins (1933-36); Boston Braves (1932)



PACKERS ALL-TIME VS. DEFUNCT TEAMS (1921-52)

Baltimore Colts*0-1-0	Milwaukee Badgers9-0-1
Boston Yanks	Minneapolis Marines/Red Jackets 8-0-0
Brooklyn Dodgers/Tigers 10-0-0	New York Bulldogs/Yanks2-3-0
Card-Pitt	New York Yankees1-0-1
Cincinnati Reds1-0-0	Phil-Pitt Steagles1-0-0
Cleveland Bulldogs1-0-0	Pottsville Maroons1-2-0
Cleveland Indians1-0-0	Providence Steam Roller4-0-1
Columbus Panhandles 1-0-0	Racine Legion/Tornadoes4-3-1
Dallas Texans2-0-0	Rochester Jeffersons1-0-0
Dayton Triangles 5-0-0	Rock Island Independents
Detroit Panthers2-0-0	St. Louis All-Stars1-0-1
Duluth Kelleys/Eskimos3-1-1	St. Louis Gunners1-0-0
Evansville Crimson Giants 1-0-0	Staten Island Stapletons
Frankford Yellow Jackets5-4-1	
Hammond Pros	* — Franchise folded after 1950 season
Kansas City Blues2-0-0	replaced in 1953 by current team, which move
Louisville Colonels1-0-0	to Indianapolis in 1984.

RESULTS BY TEAM



ARIZONA*

1921 - Tie, 3-3 (C, Nov. 20) Cardinals, 16-3 (C, Oct. 15) - Cardinals, 3-0 (C, Oct. 5) - Cardinals, 9-6 (C, Nov. 8) 1925

1926 Cardinals, 13-7 (GB, Oct. 10) Packers, 3-0 (C, Oct. 31) Packers, 13-0 (GB, Oct. 16)

Tie, 6-6 (C, Nov. 6) Packers, 20-0 (GB, Oct. 14) 1928 -Packers, 9-2 (GB, Oct. 6) 1929 -Packers, 7-6 (C, Oct. 27)

Packers, 12-0 (C, Nov. 17) Packers, 14-0 (GB, Sept. 21) Cardinals, 13-6 (C, Nov. 16)

Packers, 26-7 (GB, Oct. 11) Cardinals, 21-13 (C, Nov. 15)

Packers, 15-7 (GB, Sept. 18) Packers, 19-9 (C, Nov. 6) Packers, 14-6 (C, Nov. 5)

1934 - Packers, 15-0 (GB, Oct. 21) Cardinals, 9-0 (Milw, Nov. 18) Cardinals, 6-0 (C. Nov. 29)

Cardinals, 7-6 (GB, Sept. 15) Cardinals, 3-0 (Milw, Oct. 13) Cardinals, 9-7 (C, Nov. 28)

Packers, 10-7 (GB, Sept. 13) Packers, 24-0 (Milw, Oct. 4)

Tie, 0-0 (C, Dec. 6) 1937 -Cardinals, 14-7 (GB, Sept. 12) Packers, 34-13 (Milw, Oct. 10)

Packers, 28-7 (Milw, Sept. 25) Packers, 24-22 (Buffalo, Sept. 28)

Packers, 14-10 (GB, Sept. 17) Packers, 27-20 (Milw, Oct. 8)

Packers, 31-6 (Milw, Sept. 29) Packers, 28-7 (C, Nov. 10)

Packers, 14-13 (Milw, Oct. 5) Packers, 17-9 (GB, Nov. 16)

Packers, 17-13 (C, Oct. 4) Packers, 55-24 (GB, Nov. 1)

Packers, 28-7 (C, Oct. 3) Packers, 35-14 (Milw, Nov. 14)

Packers, 33-14 (GB, Oct. 28) Packers, 19-7 (C, Nov. 10) Cardinals, 24-6 (GB, Nov. 24)

Cardinals, 14-10 (GB, Oct. 12)

Cardinals, 21-20 (C, Nov. 16) Cardinals, 17-7 (Milw, Oct. 10) Cardinals, 42-7 (C, Dec. 5)

Cardinals, 39-17 (Milw, Oct. 16)

Cardinals, 41-21 (C, Nov. 27) Packers, 31-14 (GB, Nov. 13)

1956 - Packers, 24-21 (C, Dec. 2) 1962 - Packers, 17-0 (Milw, Sept. 23)

1963 - Packers, 30-7 (StL, Oct. 20) 1967 - Packers, 31-23 (StL, Oct. 30) 1969 - Packers, 45-28 (GB, Dec. 21)

1971 — Tie, 16-16 (StL, Dec. 5)

1973 - Packers, 25-21 (GB, Nov. 11)

 Cardinals, 29-0 (StL, Sept. 19) 1982 - **Packers, 41-16 (GB, Jan. 8, 1983)

1984 - Packers, 24-23 (GB, Sept. 2) 1985 — Cardinals, 43-28 (StL, Sept. 29)

1988 — Packers, 26-17 (P, Dec. 18) 1990 - Packers, 24-21 (P, Nov. 18)

1999 - Packers, 49-24 (GB, Jan. 2, 2000)

2000 — Packers, 29-3 (Ari, Sept. 24) 2003 - Cardinals, 20-13 (Ari, Sept. 21)

2006 - Packers, 31-14 (GB, Oct. 29) 2009 - Packers, 33-7 (Ari, Jan. 3)

***Cardinals, 51-45 OT (Ari, Jan. 10) 2009 -2012 — Packers, 31-17 (GB, Nov. 4)

*Franchise location known as Phoenix prior to 1994, located in St. Louis prior to 1988, and in Chicago prior to 1960

*NFC First-Round Playoff ***NFC Wild Card Playoff

ATLANTA

1966 - Packers, 56-3 (Milw, Oct. 23) 1967 - Packers, 23-0 (Milw, Oct. 1)

1968 - Packers, 38-7 (A, Oct. 6) 1969 - Packers, 28-10 (GB, Oct. 26)

1970 - Packers, 27-24 (GB, Sept. 27) 1971 — Falcons, 28-21 (A, Nov. 22)

1972 - Falcons, 10-9 (Milw, Oct. 22) 1974 — Falcons, 10-3 (A, Dec. 15)

1975 - Packers, 22-13 (GB, Dec. 21) 1976 - Packers, 24-20 (A, Dec. 12)

1979 - Falcons, 25-7 (A, Oct. 7) 1981 - Falcons, 31-17 (GB, Sept. 13)

1982 - Packers, 38-7 (A, Dec. 26) 1983 - Falcons, 47-41 OT (A, Nov. 27)

1988 — Falcons, 20-0 (A, Nov. 6) 1989 - Packers, 23-21 (Milw, Oct. 1)

1991 — Falcons, 35-31 (A, Dec. 1) 1992 - Falcons, 24-10 (A, Oct. 4) 1994 - Packers, 21-17 (Milw, Dec. 18)

1995 - *Packers, 37-20 (GB, Dec. 31) 2001 — Falcons, 23-20 (GB, Nov. 18)

2002 - Packers, 37-34 OT (GB, Sept. 8) *Falcons, 27-7 (GB, Jan. 4, 2003)

2005 - Packers, 33-25 (A, Nov. 13) 2008 — Falcons, 27-24 (GB, Oct. 5)

2010 - Falcons, 20-17 (A, Nov. 28) **Packers, 48-21 (A, Jan. 15, 2011)

Packers, 25-14 (A, Oct. 9) *NFC Wild Card Playoff

**NFC Divisional Playoff

BALTIMORE

1998 - Packers, 28-10 (GB, Oct. 25) 2001 - Packers, 31-23 (GB, Oct. 14) 2005 - Ravens, 48-3 (B, Dec. 19) 2009 - Packers, 27-14 (GB, Dec. 7)

BUFFALO 1974 - Bills, 27-7 (GB, Oct. 6)

1979 - Bills, 19-12 (B, Nov. 18) 1982 - Packers, 33-21 (Milw, Dec. 5) 1988 - Bills, 28-0 (B, Oct. 30)

1991 — Bills, 34-24 (Milw, Nov. 10)

1994 — Bills, 29-20 (B, Nov. 20) 1997 - Packers, 31-21 (GB, Dec. 20) 2000 - Bills, 27-18 (B, Sept. 10)

2002 - Packers, 10-0 (GB, Dec. 22)

2006 — Bills, 24-10 (B, Nov. 5) 2010 — Packers, 34-7 (GB, Sept. 19)

CAROLINA

1996 - *Packers, 30-13 (GB, Jan. 12, 1997) 1997 - Packers, 31-10 (C, Dec. 14)

1998 - Packers, 37-30 (C. Sept. 27) 1999 - Panthers, 33-31 (GB, Dec. 12)

Panthers, 31-14 (C, Nov. 27) 2001 - Packers, 28-7 (C, Sept. 30)

2002 — Packers, 17-14 (GB, Sept. 29) 2004 — Packers, 24-14 (C, Sept. 13)

2005 - Panthers, 32-29 (C, Oct. 3) 2007 - Packers, 31-17 (GB, Nov. 18)

2008 - Panthers, 35-31 (GB, Nov. 30) 2011 - Packers, 30-23 (C, Sept. 18)

*NFC Championship

CHICAGO*

1921 - *Staleys, 20-0 (C, Nov. 27)

1923 - Bears, 3-0 (GB, Oct. 14)

1924 - Bears, 3-0 (C, Nov. 23) 1925 -Packers, 14-10 (GB, Sept. 27)

Bears, 21-0 (C, Nov. 22) Tie, 6-6 (GB, Sept. 26) Bears, 19-13 (C, Nov. 21)

Tie, 3-3 (C, Dec. 19) 1927 - Bears, 7-6 (GB, Oct. 2) Bears, 14-6 (C, Nov. 20)

Tie. 12-12 (GB, Sept. 30) 1928 -Packers, 16-6 (C, Oct. 21) Packers, 6-0 (C, Dec. 9)

- Packers, 23-0 (GB, Sept. 29) Packers, 14-0 (C. Nov. 10) Packers, 25-0 (C, Dec. 8)

1930 - Packers, 7-0 (GB, Sept. 28) Packers, 13-12 (C, Nov. 9) Bears, 21-0 (C, Dec. 7)

1931 — Packers, 7-0 (GB, Sept. 27) Packers, 6-2 (C, Nov. 1) Bears, 7-6 (C, Dec. 6)

1932 — Tie, 0-0 (GB, Sept. 25) Packers, 2-0 (C, Oct. 16) Bears, 9-0 (C, Dec. 11)

1933 — Bears, 14-7 (GB, Sept. 24) Bears, 10-7 (C, Oct. 22) Bears, 7-6 (C, Dec. 10)

1934 - Bears, 24-10 (GB, Sept. 23) Bears, 27-14 (C, Oct. 28) 1935 ---

Packers, 7-0 (GB, Sept. 22) Packers, 17-14 (C, Oct. 27) Bears, 30-3 (GB, Sept. 20)

Packers, 21-10 (C, Nov. 1) Bears, 14-2 (GB, Sept. 19) 1937 —

Packers, 24-14 (C, Nov. 7) Bears, 2-0 (GB, Sept. 18)

Packers, 24-17 (C. Nov. 6) 1939 -Packers, 21-16 (GB, Sept. 4)

Bears, 30-27 (C, Nov. 5) 1940 ---Bears, 41-10 (GB, Sept. 22)

Bears, 14-7 (C, Nov. 3) - Bears, 25-17 (GB, Sept. 28) Packers, 16-14 (C, Nov. 2)

**Bears, 33-14 (C, Dec. 14) Bears, 44-28 (GB, Sept. 27)

Bears, 38-7 (C, Nov. 15) - Tie, 21-21 (GB, Sept. 26) 1943

Bears, 21-7 (C, Nov. 7) 1944 Packers, 42-28 (GB, Sept. 24) Bears, 21-0 (C, Nov. 5)

1945 - Packers, 31-21 (GB, Sept. 30) Bears, 28-24 (C, Nov. 4)

1946 - Bears, 30-7 (GB, Sept. 29)

Bears, 10-7 (C, Nov. 3) Packers, 29-20 (GB, Sept. 28)

Bears, 20-17 (C, Nov. 9)

— Bears, 45-7 (GB, Sept. 26) 1948

Bears, 7-6 (C, Nov. 14) Bears, 17-0 (GB, Sept. 25)

Bears, 24-3 (C, Nov. 6) 1950 -Packers, 31-21 (GB, Oct. 1)

Bears, 28-14 (C, Oct. 15) Bears, 31-20 (GB, Sept. 30) Bears, 24-13 (C, Nov. 18)

1952 - Bears, 24-14 (GB, Sept. 28) Packers, 41-28 (C, Nov. 9)

10 1	C CERTIFICATION OF THE PERSON
	GO continued
	Bears, 17-13 (GB, Oct. 4) Tie, 21-21 (C, Nov. 8)
1954 —	Bears, 10-3 (GB, Oct. 3) Bears, 28-23 (C, Nov. 7)
1955 —	Packers, 24-3 (GB, Oct. 2)
1956 —	Bears, 52-31 (C, Nov. 6) Bears, 37-21 (GB, Oct. 7)
1057	Bears, 37-21 (GB, Oct. 7) Bears, 38-14 (C, Nov. 11)
1957 —	Packers, 21-17 (GB, Sept. 29) Bears, 21-14 (C, Nov. 10)
1958 —	Bears, 34-20 (GB, Sept. 28) Bears, 24-10 (C, Nov. 9)
1959 —	Packers, 9-6 (GB, Sept. 27) Bears, 28-17 (C, Nov. 8)
1960 —	Bears, 17-14 (GB, Sept. 25) Packers, 41-13 (C, Dec. 4)
1961 —	Packers, 24-0 (GB, Oct. 1)
1962 —	Packers, 31-28 (C, Nov. 12) Packers, 49-0 (GB, Sept. 30)
1963 —	Packers, 49-0 (GB, Sept. 30) Packers, 38-7 (C, Nov. 4) Bears, 10-3 (GB, Sept. 15) Bears, 26-7 (C, Nov. 17) Packers, 23-12 (GB, Sept. 13)
1964 —	Bears, 26-7 (C, Nov. 17) Packers, 23-12 (GB, Sept. 13)
1965 —	Packers, 17-3 (G, Dec. 5)
1966 —	Bears, 31-10 (C, Oct. 31) Packers, 17-0 (C, Oct. 16)
1000	Packers, 13-6 (GB, Nov. 20)
1967 —	Packers, 13-6 (GB, Nov. 20) Packers, 13-10 (GB, Sept. 24) Packers, 17-13 (C, Nov. 26)
1968 —	Bears, 13-10 (GB, Nov. 3) Packers, 28-27 (C, Dec. 15) Packers, 17-0 (GB, Sept. 21)
1969 —	Packers, 17-0 (GB, Sept. 21) Packers, 21-3 (C. Dec. 14)
1970 —	Packers, 21-3 (C, Dec. 14) Packers, 20-19 (GB, Nov. 15) Bears, 35-17 (C, Dec. 13)
1971 —	Packers, 17-14 (C, Nov. 7) Packers, 31-10 (GB, Dec. 12)
1972 —	Packers, 20-17 (GB, Oct. 8) Packers, 23-17 (C, Nov. 12)
1973 —	Bears, 31-17 (GB, Nov. 4)
1974 —	Packers, 21-0 (C, Dec. 16) Bears, 10-9 (C, Oct. 21)
1975 —	Packers, 20-3 (Milw, Nov. 10) Bears, 27-14 (C, Nov. 9)
1976 —	Packers, 28-7 (GB, Nov. 30) Bears, 24-13 (C, Nov. 14)
1977 —	Bears, 16-10 (GB, Nov. 28) Bears, 26-0 (GB, Oct. 30) Bears, 21-10 (C, Dec. 11)
1078	Bears, 21-10 (C, Dec. 11) Packers, 24-14 (GB, Oct. 8)
1370 —	Bears, 14-0 (C, Dec. 10) Bears, 6-3 (C, Sept. 2)
1979 —	Bears, 6-3 (C, Sept. 2) Bears, 15-14 (GB, Dec. 9)
1980 —	Packers, 12-6 OT (GB, Sept. 7) Bears, 61-7 (C, Dec. 7)
1981 —	Packers, 16-9 (C, Sept. 6)
1983 —	Packers, 21-17 (GB, Nov. 15) Packers, 31-28 (GB, Dec. 4)
1984 —	Packers, 31-28 (GB, Dec. 4) Bears, 23-21 (C, Dec. 18) Bears, 9-7 (GB, Sept. 16)
1985 —	Packers, 20-14 (C, Dec. 9) Bears, 23-7 (C, Oct. 21)
	Bears, 16-10 (GB, Nov. 3) Bears, 25-12 (GB, Sept. 22)
	Bears, 12-10 (C, Nov. 23)
	Bears, 26-24 (GB, Nov. 8) Bears, 23-10 (C, Nov. 29)
1988 —	Bears, 24-6 (GB, Sept. 25) Bears, 16-0 (C, Nov. 27)
1989 —	Packers, 14-13 (GB, Nov. 5)
	Packers, 40-28 (C, Dec. 17) Bears, 31-13 (GB, Sept. 16) Bears, 27-13 (C, Oct. 7)
1991 —	Bears, 10-0 (GB, Oct. 17) Bears, 27-13 (C, Dec. 8) Bears, 30-10 (GB, Oct. 25)
1992 —	Bears, 30-10 (GB, Oct. 25)
1002	Packers, 17-3 (C, Nov. 22)

1993 — Packers, 17-3 (GB, Oct. 31) Bears, 30-17 (C, Dec. 5)

Packers, 33-6 (C, Oct. 31) Packers, 40-3 (GB, Dec. 11)

1994 —

	Packers, 27-24 (C, Sept. 11)
1996 —	Packers, 35-28 (GB, Nov. 12) Packers, 37-6 (C, Oct. 6)
	Packers, 28-17 (GB, Dec. 1)
1997 —	Packers, 38-24 (GB, Sept. 1) Packers, 24-23 (C, Oct. 12)
1008	Packers, 26-20 (GB, Dec. 13)
1330 —	Packers, 16-13 (C, Dec. 27)
1999 —	Bears, 14-13 (GB, Nov. 7)
	Packers, 35-19 (C, Dec. 5)
2000 —	Bears, 27-24 (GB, Oct. 1)
	Packers, 28-6 (C, Dec. 3)
2001 —	Packers, 20-12 (C, Nov. 11)
	Packers, 17-7 (GB, Dec. 9)
2002 —	Packers, 34-21 (Champaign, Oct. 7)
0000	Packers, 30-20 (GB, Dec. 1)
2003 —	Packers, 38-23 (C, Sept. 29) Packers, 34-21 (GB, Dec. 7)
2004 —	Bears, 21-10 (GB, Sept. 19)
200.	Packers, 31-14 (C, Jan. 2, 2005)
2005 —	Bears, 19-7 (C, Dec. 4)
	Bears, 24-17 (GB, Dec. 25)
2006 —	Bears, 26-0 (GB, Sept. 10)
	Packers, 26-7 (C, Dec. 31)
2007 —	Bears, 27-20 (GB, Oct. 7)
2000	Bears, 35-7 (C, Dec. 23) Packers, 37-3 (GB, Nov. 16)
2000 —	Bears, 20-17 OT (C, Dec. 22)
	Packers, 21-15 (GB, Sept. 13)
	Packers, 21-14 (C. Dec. 13)
2010 —	Bears, 20-17 (C, Sept. 27)
	Packers, 10-3 (GB, Jan. 2, 2011)
	+Packers, 21-14 (C, Jan. 23, 2011)
	Packers, 27-17 (C, Sept. 25)
	Packers, 35-21 (GB, Dec. 25)
2012 —	Packers, 23-10 (GB, Sept. 13) Packers, 21-13 (C, Dec. 16)
*Roarc k	nown as Staleys prior to 1922
	rn Division Plavoff
	ampionship
	· · · · · ·
	INNATI
1971 —	Packers, 20-17 (GB, Oct. 3)

1976 — Bengals, 28-7 (C, Sept. 26) 1977 - Bengals, 17-7 (Milw, Oct. 9) 1980 — Packers, 14-9 (GB, Oct. 5) 1983 - Bengals, 34-14 (C, Oct. 30) 1986 - Bengals, 34-28 (Milw, Oct. 5) 1992 — Packers, 24-23 (GB, Sept. 20) 1995 - Packers, 24-10 (GB, Dec. 3) 1998 — Packers, 13-6 (C, Sept. 20)

2005 — Bengals, 21-14 (C, Oct. 30)

2009 - Bengals, 31-24 (GB, Sept. 20)

CLEVELAND

7)

1953 - Browns, 27-0 (Milw, Sept. 27) 1955 — Browns, 41-10 (C, Oct. 23) 1956 - Browns, 24-7 (Milw, Nov. 4) 1961 — Packers, 49-17 (C, Oct. 15) Packers, 28-21 (Milw, Nov. 22) - *Packers, 23-12 (GB, Jan. 2, 1966) 1966 - Packers, 21-20 (C, Sept. 18) 1967 — Packers, 55-7 (Milw, Nov. 12) 1969 - Browns, 20-7 (C, Dec. 7)

1972 — Packers, 26-10 (C, Sept. 17) 1980 — Browns, 26-21 (C, Oct. 19) 1983 - Packers, 35-21 (Milw, Nov. 6) 1986 - Packers, 17-14 (C, Oct. 19) 1992 - Browns, 17-6 (C, Oct. 18) 1995 - Packers, 31-20 (C, Nov. 19) 2001 - Packers, 30-7 (GB, Dec. 23) 2005 — Browns, 26-24 (GB, Sept. 18) 2009 - Packers, 31-3 (C, Oct. 25) *NFL Championship

DALLAS 1960 — Packers, 41-7 (GB, Nov. 13) 1964 — Packers, 45-21 (D, Nov. 29) 1965 - Packers, 13-3 (Milw, Oct. 24) 1966 - *Packers, 34-27 (D, Jan. 1, 1967) 1967 - *Packers, 21-17 (GB, Dec. 31) 1968 — Packers, 28-17 (D, Oct. 28) 1970 — Cowboys, 16-3 (D, Nov. 26) 1972 - Packers, 16-13 (Milw, Oct. 1) 1975 - Packers, 19-17 (D, Oct. 19) 1978 — Cowboys, 42-14 (Milw, Nov. 12) 1980 — Cowboys, 28-7 (Milw, Sept. 28) 1982 — **Cowboys, 37-26 (D, Jan. 16, 1983) 1984 — Cowboys, 20-6 (D, Sept. 23) 1989 — Packers, 31-13 (GB, Oct. 8) Packers, 20-10 (D, Dec. 24) 1991 — Cowboys, 20-17 (Milw, Oct. 6) 1993 — Cowboys, 36-14 (D, Oct. 3) +Cowboys, 27-17 (D, Jan. 16, 1994) 1994 — Cowboys, 42-31 (D, Nov. 24) +Cowboys, 35-9 (D, Jan. 8, 1995) 1995 — Cowboys, 34-24 (D, Oct. 8) ++Cowboys, 38-27 (D, Jan. 14, 1996) - Cowboys, 21-6 (D, Nov. 18) 1997 - Packers, 45-17 (GB, Nov. 23) 1999 — Cowboys, 27-13 (D, Nov. 14) 2004 - Packers, 41-20 (GB, Oct. 24) 2010 - Packers, 45-7 (GB, Nov. 7) *NFL Championship **NFC Second-Round Playoff +NFC Divisional Playoff ++NFC Championship

2007 — Cowboys, 37-27 (D, Nov. 29) 2008 — Cowboys, 27-16 (GB, Sept. 21) 2009 - Packers, 17-7 (GB, Nov. 15)

1975 - Broncos, 23-13 (D, Sept. 29)

DENVER 1971 — Packers, 34-13 (Milw, Sept. 26)

1978 — Broncos, 16-3 (D, Nov. 19) 1984 — Broncos, 17-14 (D, Oct. 15) 1987 — Tie. 17-17 (Milw. Sept. 20) OT 1990 — Broncos, 22-13 (D, Dec. 30) 1993 - Packers, 30-27 (GB, Oct. 10) 1996 - Packers, 41-6 (GB, Dec. 8) 1997 — *Broncos, 31-24 (S.D., Jan. 25, 1998) 1999 — Broncos, 31-10 (D, Oct. 17) 2003 — Packers, 31-3 (GB, Dec. 28) 2007 - Packers, 19-13 OT (D, Oct. 29) 2011 - Packers, 49-23 (GB, Oct. 2) *Super Bowl XXXII



DETROIT*

- 1930 Packers, 47-13 (GB, Nov. 2) Tie, 6-6 (P, Dec. 14)
- Packers, 15-10 (GB, Oct. 9) Spartans, 19-0 (P, Dec. 4)
- Packers, 17-0 (GB, Oct. 8) Spartans, 7-0 (P, Nov. 12)
- Lions, 3-0 (GB, Oct. 7) 1934 -
- Packers, 3-0 (D, Nov. 25) Packers, 13-9 (Milw, Oct. 20) Packers, 31-7 (GB, Nov. 10) Lions, 20-10 (D, Nov. 17)
- Packers, 20-18 (GB, Oct. 18) 1936 -Packers, 26-17 (D, Nov. 29)
- Packers, 26-6 (GB, Oct. 3)
- Packers, 14-13 (D, Oct. 31) Lions, 17-7 (GB, Oct. 9)
- Packers, 28-7 (D, Nov. 13) Packers, 26-7 (GB, Oct. 22) 1939 -
- Packers, 12-7 (D, Dec. 3) Lions, 23-14 (GB, Oct. 20)
- Packers, 50-7 (D, Nov. 24) Packers, 23-0 (GB, Sept. 14)
- Packers, 24-7 (D, Oct. 26) Packers, 38-7 (Milw, Oct. 11) Packers, 28-7 (D, Oct. 25)
- Packers, 35-14 (GB, Oct. 10) 1943 -Packers, 27-6 (D, Oct. 24)
- Packers, 27-6 (Milw, Oct, 1) Packers, 14-0 (D, Oct. 29) Packers, 57-21 (Milw, Oct. 7) 1945 -
- Lions, 14-3 (D, Dec. 2) 1946 -Packers, 10-7 (Milw, Oct. 27)
- Packers, 9-0 (D, Nov. 17) Packers, 34-17 (GB, Oct. 26)
- Packers, 35-14 (D, Dec. 7)
- Packers, 33-21 (GB, Oct. 3) 1948 -Lions, 24-20 (D, Oct. 31)
- Packers, 16-14 (Milw, Oct. 30) Lions, 21-7 (D, Dec. 11) Lions, 45-7 (GB, Sept. 17) 1950 -
- Lions, 24-21 (D, Nov. 19) Lions, 24-17 (GB, Nov. 4)
- Lions, 52-35 (D, Nov. 22) Lions, 52-17 (GB, Oct. 26)
- Lions, 48-24 (D, Nov. 27) Lions, 14-7 (GB, Nov. 15) 1953
- Lions, 34-15 (D, Nov. 26) Lions, 21-17 (GB, Nov. 21)
- Lions, 28-24 (D, Nov. 25) Packers, 20-17 (GB, Sept. 25)
- Lions, 24-10 (D, Nov. 24) 1956 -
- Lions, 20-16 (GB, Sept. 30) Packers, 24-20 (D, Nov. 22)
- Lions, 24-14 (GB, Oct. 6) Lions, 18-6 (D, Nov. 28)
- Tie, 13-13 (GB, Oct. 5) Lions, 24-14 (D, Nov. 27)
- Packers, 28-10 (GB, Oct. 4) Packers, 24-17 (D, Nov. 26)
- Packers, 28-9 (GB, Oct. 2) Lions, 23-10 (D. Nov. 24)
- Lions, 17-13 (Milw, Sept. 17) Packers, 17-9 (D, Nov. 23)
- Packers, 9-7 (GB, Oct. 7) 1962 -Lions, 26-14 (D, Nov. 22)
- Packers, 31-10 (Milw, Sept. 22)
- Tie, 13-13 (D, Nov. 28) Packers, 14-10 (D, Sept. 28) Packers, 30-7 (GB, Nov. 8)
- 1965 Packers, 31-21 (D, Oct. 17) Lions, 12-7 (GB, Nov. 7)
- Packers, 23-14 (GB, Oct. 2) 1966 -Packers, 31-7 (D, Oct. 30)
- 1967 -Tie, 17-17 (GB, Sept. 17) Packers, 27-17 (D, Oct. 8)
- Lions, 23-17 (GB, Sept. 29) Tie, 14-14 (D, Oct. 20)
- Packers, 28-17 (D, Oct. 12) 1969 Lions, 16-10 (GB, Nov. 23)
- Lions, 40-0 (GB, Sept. 20) 1970 -Lions, 20-0 (D, Dec. 20)

- 1971 Lions, 31-28 (D, Oct. 10) Tie, 14-14 (Milw, Nov. 1)
- Packers, 24-23 (D, Oct. 16) Packers, 33-7 (GB, Dec. 3)
- 1973 Tie, 13-13 (GB, Sept. 23) Lions, 34-0 (D, Oct. 28)
- Packers, 21-19 (Milw, Sept. 29) Lions, 19-17 (D, Oct. 27)
- 1975 Lions, 30-16 (Milw, Sept. 21) Lions, 13-10 (D, Nov. 16)
- Packers, 24-14 (GB, Oct. 3) Lions, 27-6 (D, Oct. 31)
- 1977 Lions, 10-6 (D, Oct. 16)
- Packers, 10-9 (GB, Dec. 4) 1978 — Packers, 13-7 (D, Sept. 3)
- Packers, 35-14 (Milw, Oct. 1) Packers, 24-16 (Milw, Oct. 14) 1979 -Packers, 18-13 (D, Dec. 15)
- 1980 Lions, 29-7 (Milw, Sept. 14) Lions, 24-3 (D, Dec. 21)
- Lions, 31-27 (D, Oct. 25) 1981 -
- Packers, 31-17 (GB, Dec. 6) 1982 - Lions, 30-10 (GB, Dec. 12)
- Lions, 27-24 (D, Jan. 2, 1983) 1983 — Lions, 38-14 (D, Oct. 9)
- Lions, 23-20 OT (Milw, Nov. 30) Packers, 41-9 (GB, Oct. 28) 1984 -
- Lions, 31-28 (D, Nov. 22) 1985 Packers, 43-10 (GB, Oct. 6)
- Packers, 26-23 (D, Dec. 15) Lions, 21-14 (GB, Oct. 12) 1986 -
- Packers, 44-40 (D, Nov. 27)
- Lions, 19-16 OT (GB, Oct. 11) 1987 -Packers, 34-33 (D, Oct. 25)
- Lions, 19-9 (Milw, Nov. 20) Lions, 30-14 (D, Dec. 4)
- Packers, 23-20 OT (Milw, Oct. 29) 1989 -
- Lions, 31-22 (D, Nov. 12) 1990 -Packers, 24-21 (D, Sept. 30)
- Lions, 24-17 (GB, Dec. 22) 1991 - Lions, 23-14 (D, Sept. 8)
- Lions, 21-17 (GB, Dec. 15) 1992 - Packers, 27-13 (D, Nov. 1)
- Packers, 38-10 (Milw, Dec. 6) 1993 - Packers, 26-17 (Milw, Nov. 21) Lions, 30-20 (D, Jan. 2, 1994)
- **Packers, 28-24 (D, Jan. 8, 1994) 1994 — Packers, 38-30 (Milw, Nov. 6) Lions, 34-31 (D, Dec. 4)
- **Packers, 16-12 (GB, Dec. 31) 1995 - Packers, 30-21 (GB, Oct. 15)
- Lions, 24-16 (D, Oct. 29) 1996 - Packers, 28-18 (GB, Nov. 3)
- Packers, 31-3 (D, Dec. 15) 1997 - Lions, 26-15 (D, Sept. 28)
- Packers, 20-10 (GB, Nov. 2)
- 1998 Packers, 38-19 (GB, Sept. 6) Lions, 27-20 (D, Oct. 15) - Lions, 23-15 (D, Sept. 19)
- 1999 -Packers, 26-17 (GB, Nov. 21)
- 2000 -Lions, 31-24 (D, Oct. 8)
- Packers, 26-13 (GB, Dec. 10) 2001 -Packers, 28-6 (GB, Sept. 9)
- Packers, 29-27 (D, Nov. 22) 2002 — Packers, 37-31 (D, Sept. 22)
- Packers, 40-14 (GB, Nov. 1) 2003 -Packers, 31-6 (GB, Sept. 14)
- Lions, 22-14 (D, Nov. 27) Packers, 38-10 (D, Oct. 17) 2004 -
- Packers, 16-13 (GB, Dec. 12) 2005 Lions, 17-3 (D, Sept. 11)
- Packers, 16-13 OT (GB, Dec. 11) 2006 -Packers, 31-24 (D, Sept. 24)
- Packers, 17-9 (GB, Dec. 17) 2007 —
- Packers, 37-26 (D, Nov. 22) Packers, 34-13 (GB, Dec. 30)
- 2008 -Packers, 48-25 (D, Sept. 14) Packers, 31-21 (GB, Dec. 28) Packers, 26-0 (GB, Oct. 18)
- 2010 Packers, 28-26 (GB, Oct. 3) Lions, 7-3 (D, Dec. 12)

- 2011 Packers, 27-15 (D, Nov. 24)
 - Packers, 45-41 (GB, Jan. 1, 2012)
 - Packers, 24-20 (D, Nov. 18)
 - Packers, 27-20 (GB, Dec. 9)
 - *Located in Portsmouth, Ohio, prior to 1934 and known as Spartans
 - **NFC Wild Card Playoff

HOUSTON

- 2004 Packers, 16-13 (H, Nov. 21)
- 2008 Texans, 24-21 (GB, Dec. 7)
- 2012 Packers, 42-24 (H, Oct. 14)

INDIANAPOLIS*

- Packers, 37-14 (GB, Oct. 18) Packers, 35-24 (B, Oct. 31)
- Packers, 7-6 (B, Oct. 24) Packers, 24-13 (Milw, Nov. 13)
- Colts, 24-20 (Milw, Oct. 8) 1955 Colts, 14-10 (B, Nov. 29)
- 1956 Packers, 38-33 (Milw, Oct. 14) Colts, 28-21 (B, Oct. 28)
- 1957 Colts, 45-17 (Milw, Oct. 13) Packers, 24-21 (B. Oct. 27)
- Colts, 24-17 (Milw, Oct. 12) 1958 Colts, 56-0 (B, Nov. 2)
- 1959 Colts, 38-21 (B, Oct. 25) Colts, 28-24 (Milw, Nov. 15)
- Packers, 35-21 (GB, Oct. 9) 1960 Colts, 38-24 (B, Nov. 6) Packers, 45-7 (GB, Oct. 8) 1961 -
- Colts. 45-21 (B. Nov. 5)
- Packers, 17-6 (B, Oct. 28) 1962 Packers, 17-13 (GB, Nov. 18)
- 1963 Packers, 31-20 (GB, Sept. 29) Packers, 34-20 (B, Oct. 27)
- Colts, 21-20 (GB, Sept. 20) 1964 -Colts, 24-21 (B, Oct. 18)
- 1965 Packers, 20-17 (Milw, Sept. 26) Packers, 42-27 (B, Dec. 12)
- **Packers, 13-10 OT (GB, Dec. 26) 1966 Packers, 24-3 (Milw, Sept. 10)
- Packers, 14-10 (B. Dec. 10)
- Colts, 13-10 (B, Nov. 5) 1967 1968 -Colts, 16-3 (GB, Dec. 7)
- 1969 Colts, 14-6 (B, Nov. 9) 1970 -Colts, 13-10 (Milw, Nov. 9)
- 1974 Packers, 20-13 (B, Sept. 22)
- 1982 Tie, 20-20 OT (B, Dec. 19)
- Colts, 37-10 (I, Oct. 27) 1985
- 1988 Colts, 20-13 (GB, Nov. 13) 1991 — Packers, 14-10 (Milw, Nov. 24)
- 1997 Colts, 41-38 (I, Nov. 16)
- 2000 Packers, 26-24 (GB, Nov. 19) 2004 - Colts, 45-31 (I, Sept. 26)
- 2008 Packers, 34-14 (GB, Oct. 19) 2012 — Colts, 30-27 (I, Oct. 7)
- *Franchise located in Baltimore prior to 1984 **Western Conference Championship

JACKSONVILLE

- 1995 Packers, 24-14 (J, Sept. 24)
- 2001 Packers, 28-21 (J, Dec. 3) 2004 - Jaguars, 28-25 (GB, Dec. 19) 2008 - Jaguars, 20-16 (J, Dec. 14)
- 2012 Packers, 24-15 (GB, Oct. 28)

KANSAS CITY

- 1966 *Packers, 35-10 (L.A., Jan. 15, 1967)
- 1973 Tie, 10-10 (Milw, Oct. 14) Chiefs, 20-10 (KC, Nov. 6)
- 1987 Packers, 23-3 (KC, Nov. 22)
- 1989 Chiefs, 21-3 (GB, Dec. 10)
- 1990 Chiefs, 17-3 (GB, Sept. 23)
- 1993 Chiefs, 23-16 (KC, Nov. 8) 1996 - Chiefs, 27-20 (KC, Nov. 10)
- 2003 Chiefs, 40-34 OT (GB, Oct. 12)
- 2007 Packers, 33-22 (KC, Nov. 4) 2011 — Chiefs, 19-14 (KC, Dec. 18)
- *Super Bowl I

Packers, 34-12 (D, Nov. 26)

MIAMI

1971 — Dolphins, 27-6 (Mia, Dec. 19) Dolphins, 31-7 (GB, Oct. 5) 1979 Dolphins, 27-7 (Mia, Oct. 28) 1985 Dolphins, 34-24 (GB, Dec. 8) 1988 Dolphins, 24-17 (Mia, Sept. 18) 1989 Dolphins, 23-20 (Mia, Oct. 22) Dolphins, 16-13 (Mia, Sept. 22) Dolphins, 24-14 (Milw, Sept. 11) Packers, 23-18 (GB, Sept. 14) 1997 Dolphins, 28-20 (Mia, Oct. 29) 2000 2002 Packers, 24-10 (GB, Nov. 4) Packers, 34-24 (Mia, Oct. 22) 2010 - Dolphins, 23-20 OT (GB, Oct. 17)

MINNESOTA 1961 - Packers, 33-7 (Minn, Oct. 22) Packers, 28-10 (Milw, Oct. 29) Packers, 34-7 (GB, Sept. 16) 1962 Packers, 48-21 (Minn, Oct. 14) Packers, 37-28 (Minn, Oct. 13) Packers, 28-7 (GB, Nov. 10) 1964 -Vikings, 24-23 (GB, Oct. 4) Packers, 42-13 (Minn, Nov. 1) 1965 -Packers, 38-13 (Minn, Nov. 21) Packers, 24-19 (GB, Dec. 5) Vikings, 20-17 (GB, Nov. 6) Packers, 28-16 (Minn, Nov. 27) Vikings, 10-7 (Milw, Oct. 15) 1967 -Packers, 30-27 (Minn, Dec. 3) 1968 Vikings, 26-13 (Milw, Sept. 22) Vikings, 14-10 (Minn, Nov. 10) 1969 Vikings, 19-7 (Minn, Oct. 5) Vikings, 9-7 (Milw, Nov. 16) Packers, 13-10 (Milw, Oct. 4) 1970 -Vikings, 10-3 (Minn, Nov. 22) 1971 -Vikings, 24-13 (GB, Oct. 17) Vikings, 3-0 (Minn, Nov. 14) Vikings, 27-13 (GB, Oct. 29) Packers, 23-7 (Minn, Dec. 10) Vikings, 11-3 (Minn, Sept. 30) Vikings, 31-7 (GB, Dec. 8) 1974 Vikings, 32-17 (GB, Sept. 15) Packers, 19-7 (Minn, Nov. 17) Vikings, 28-17 (GB, Nov. 2) 1975 -Vikings, 24-3 (Minn, Dec. 7) Vikings, 17-10 (Milw, Nov. 21) 1976 -Vikings, 20-9 (Minn, Dec. 5) Vikings, 19-7 (Minn, Oct. 2) Vikings, 13-6 (GB, Nov. 27) Vikings, 21-7 (Minn, Oct. 22) 1978 Tie, 10-10 OT (GB, Nov. 26) 1979 -Vikings, 27-21 OT (Minn, Sept. 23) Packers, 19-7 (Milw, Nov. 11) Packers, 16-3 (GB, Oct. 26) Packers, 25-13 (Minn, Nov. 23) 1981 -Vikings, 30-13 (Milw, Sept. 27) Packers, 35-23 (Minn, Nov. 29) Packers, 26-7 (Milw, Nov. 21) Vikings, 20-17 OT (GB, Oct. 23) 1983 Packers, 29-21 (Minn, Nov. 13) Packers, 45-17 (Milw, Nov. 11) Packers, 38-14 (Minn, Dec. 16)

Packers, 20-17 (Milw, Oct. 13) Packers, 27-17 (Minn, Nov. 10) Vikings, 42-7 (Minn, Sept. 28) Vikings, 32-6 (GB, Dec. 7)

Packers, 23-16 (Minn, Oct. 4) Packers, 16-10 (Milw, Dec. 13)

Packers, 34-14 (Minn, Oct. 16) Packers, 18-6 (GB, Dec. 11)

Vikings, 26-14 (Minn, Oct. 15) Packers, 20-19 (Milw, Nov. 26) Packers, 24-10 (Milw, Oct. 28)

Vikings, 23-7 (Minn, Dec. 2)

Vikings, 35-21 (GB, Nov. 17) Packers, 27-7 (Minn, Dec. 21) Vikings, 23-20 OT (GB, Sept. 6)

Vikings, 27-7 (Minn, Dec. 27)

Vikings, 15-13 (Minn, Sept. 26) Vikings, 21-17 (Milw, Dec. 19)

1984 -1985

1987 -

1988

1989

1990 -

1991

1992

1993

1994 - Packers, 16-10 (GB, Sept. 4) Vikings, 13-10 OT (Minn, Oct. 20) 1995 Packers, 38-21 (GB, Oct. 22) Vikings, 27-24 (Minn, Nov. 5) Vikings, 30-21 (Minn, Sept. 22) Packers, 38-10 (GB, Dec. 22) Packers, 38-32 (GB, Sept. 21) 1997 Packers, 27-11 (Minn, Dec. 1) 1998 Vikings, 37-24 (GB, Oct. 5) Vikings, 28-14 (Minn, Nov. 22) 1999 Packers, 23-20 (GB, Sept. 26) Vikings, 24-20 (Minn, Dec. 20) 2000 -Packers, 26-20 OT (GB, Nov. 6) Packers, 33-28 (Minn, Dec. 17) 2002 2003 2004

Vikings, 35-13 (Minn, Oct. 21) Packers, 24-13 (GB, Dec. 30) Vikings, 31-21 (Minn, Nov. 17) Packers, 26-22 (GB, Dec. 8) Vikings, 30-25 (GB, Sept. 7) Packers, 30-27 (Minn, Nov. 2) Packers, 34-31 (GB, Nov. 14) Packers, 34-31 (Minn, Dec. 24) *Vikings, 31-17 (GB, Jan. 9, 2005) 2005 Vikings, 23-20 (Minn, Oct. 23) Vikings, 20-17 (GB, Nov. 21) 2006 Packers, 23-17 (Minn, Nov. 12) Packers, 9-7 (GB, Dec. 21) 2007 -Packers, 23-16 (Minn, Sept. 30)

Packers, 34-0 (GB, Nov. 11) 2008 Packers, 24-19 (GB, Sept. 8) Vikings, 28-27 (Minn, Nov. 9) Vikings, 30-23 (Minn, Oct. 5) Vikings, 38-26 (GB, Nov. 1) 2010 Packers, 28-24 (GB, Oct. 24)

Packers, 31-3 (Minn, Nov. 21) Packers, 33-27 (Minn, Oct. 23) Packers, 45-7 (GB, Nov. 14)

Packers, 23-14 (GB, Dec. 2) Vikings, 37-34 (Minn, Dec. 30) *Packers, 24-10 (GB, Jan. 5, 2013) *NFC Wild Card Playoff

NEW ENGLAND

1973 - Patriots, 33-24 (NE, Nov. 18) 1979 - Packers, 27-14 (GB, Oct. 1) Patriots, 26-20 (NE, Sept. 8) 1988 - Packers, 45-3 (Milw, Oct. 9) 1994 — Patriots, 17-16 (NE, Oct. 2) 1996 - *Packers, 35-21 (NO, Jan. 26, 1997) 1997 - Packers, 28-10 (NE, Oct. 27) 2002 - Packers, 28-10 (NE, Oct. 13) 2006 — Patriots, 35-0 (GB, Nov. 19) 2010 — Patriots, 31-27 (NE, Dec. 19) *Super Bowl XXXI

NEW ORLEANS 1968 - Packers, 29-7 (Milw, Nov. 17)

1971 — Saints, 29-21 (Milw, Nov. 28) Packers, 30-20 (NO, Dec. 17) 1973 - Packers, 30-10 (Milw, Dec. 2) 1975 — Saints, 20-19 (NO, Oct. 12) 1976 - Packers, 32-27 (Milw, Nov. 7) 1977 - Packers, 24-20 (NO, Sept. 18) 1978 - Packers, 28-17 (Milw, Sept. 10) 1979 - Packers, 28-19 (Milw, Sept. 9) 1981 — Packers, 35-7 (NO, Dec. 13) 1984 - Packers, 23-13 (NO, Nov. 4) 1985 — Packers, 38-14 (Milw, Nov. 17) 1986 - Saints, 24-10 (NO, Sept. 14) 1987 - Saints, 33-24 (NO, Dec. 27) 1989 Packers, 35-34 (GB, Sept. 17) - Packers, 19-17 (NO, Nov. 14) 1993 - Packers, 34-23 (NO, Dec. 16) 1995 - Saints, 35-20 (NO, Sept. 15) 2002 -2005 - Packers, 52-3 (GB, Oct. 9) 2006 - Saints, 34-27 (GB, Sept. 17) 2008 - Saints, 51-29 (NO, Nov. 24) 2011 - Packers, 42-34 (GB, Sept. 8)

2012 - Packers, 28-27 (GB, Sept. 30)

Packers, 7-0 (NY, Nov. 18)

- Packers, 20-6 (NY, Nov. 24)

Giants, 13-6 (NY, Nov. 23)

Packers, 14-7 (GB, Oct. 5)

1928 - Giants, 6-0 (GB, Oct. 7)

N.Y. GIANTS


1929

1930

Packers, 27-7 (GB, Oct. 4) Packers, 14-10 (NY, Nov. 22) Packers, 13-0 (GB, Oct. 2) 1932 Giants, 6-0 (NY, Nov. 20) 1933 Giants, 10-7 (Milw, Oct. 1) Giants, 17-6 (NY, Nov. 26) Packers, 20-6 (Milw, Sept. 30) Giants, 17-3 (NY, Nov. 11) Packers, 16-7 (GB, Sept. 29) 1935 1936 - Packers, 26-14 (NY, Nov. 22) 1937 - Giants, 10-0 (NY, Nov. 21) 1938 -Giants, 15-3 (NY, Nov. 20) *Giants, 23-17 (NY, Dec. 11)

1939 *Packers, 27-0 (Milw, Dec. 10) 1940 - Giants, 7-3 (NY, Nov. 17) - Tie, 21-21 (NY, Nov. 22) 1942 -1943 — Packers, 35-21 (NY, Oct. 31) 1944 -Giants, 24-0 (NY, Nov. 19)

*Packers, 14-7 (NY, Dec. 17) Packers, 23-14 (NY, Nov. 25) - Tie, 24-24 (NY, Nov. 23) 1948 — Giants, 49-3 (Milw, Nov. 21) 1949 — Giants, 30-10 (GB, Nov. 13)



PACKERS VS. NFL

N.Y. GIANTS continued 1957 — Giants, 31-17 (GB, Nov. 3) 1959 — Giants, 20-3 (NY, Nov. 1)
1961 — Packers, 20-17 (Milw, Dec. 3) *Packers, 37-0 (GB, Dec. 31) 1962 — *Packers, 16-7 (NY, Dec. 30)
1967 — Packers, 48-21 (NY, Oct. 22) 1969 — Packers, 20-10 (Milw, Nov. 30) 1971 — Giants, 42-40 (GB, Sept. 19) 1973 — Packers, 16-14 (New Haven, Oct. 7)
1975 — Packers, 40-14 (Milw, Nov. 23) 1980 — Giants, 27-21 (NY, Nov. 16) 1981 — Packers, 27-14 (NY, Oct. 4)
Packers, 26-24 (Milw, Nov. 8) 1982 — Packers, 27-19 (NY, Sept. 20) 1983 — Giants, 27-3 (NY, Sept. 26)
1985 — Packers, 23-20 (GB, Sept. 15) 1986 — Giants, 55-24 (NY, Dec. 20) 1987 — Giants, 20-10 (NY, Dec. 19)
1992 — Giants, 27-7 (NY, Nov. 8) 1995 — Packers, 14-6 (GB, Sept. 17) 1998 — Packers, 37-3 (NY, Nov. 15) 2001 — Packers, 34-25 (NY, Jan. 6, 2002)
2004 — Giants, 14-7 (GB, Oct. 3) 2007 — Packers, 35-13 (NY, Sept. 16) **Giants, 23-20 OT (GB, Jan. 20, 2008)
2010 — Packers, 45-17 (GB, Dec. 26) 2011 — Packers, 38-35 (NY, Dec. 4) +Giants, 37-20 (GB, Jan. 15, 2012)
2012 — Giants, 38-10 (NY, Nov. 25) *NFL Championship **NFC Championship
+NFC Divisional Playoff

N.Y.	JETS	5

1973 — Packers, 23-7 (Milw, Sept. 17) 1979 - Jets, 27-22 (GB, Nov. 4) 1981 - Jets, 28-3 (NY, Dec. 20)

Jets, 15-13 (NY, Nov. 28)

1985 - Jets, 24-3 (Milw, Sept. 22) 1991 - Jets, 19-16 OT (NY, Nov. 3) 1994 - Packers, 17-10 (GB, Nov. 13)

2000 - Jets, 20-16 (GB, Sept. 3) 2002 - Jets, 42-17 (NY, Dec. 29)

2006 - Jets, 38-10 (GB, Dec. 3) 2010 - Packers, 9-0 (NY, Oct. 31)

OAKLAND* 1967 - **Packers, 33-14 (Mia, Jan. 14, 1968)

Raiders, 18-14 (0, Oct. 24) Raiders, 28-3 (GB, Sept. 17) 1984 - Raiders, 28-7 (LA, Sept. 9) 1987 — Raiders, 20-0 (GB, Sept. 13) 1990 -Packers, 29-16 (LA, Nov. 11) Packers, 28-0 (GB, Dec. 26) Packers, 28-24 (GB, Sept. 12) Packers, 41-7 (O, Dec. 22) 2007 - Packers, 38-7 (GB, Dec. 9) 2011 - Packers, 46-16 (GB, Dec. 11) *Franchise located in Los Angeles, 1982-94

1972 - Raiders, 20-14 (GB, Sept. 24)

PHILADELPHIA

**Super Bowl II

1933 - Packers, 35-9 (GB, Oct. 29) Packers, 10-0 (P, Dec. 3) Packers, 19-6 (GB, Sept. 16) 1935 Packers, 13-6 (P, Dec. 8) 1937 - Packers, 37-7 (Milw, Nov. 14) 1939 - Packers, 23-16 (P, Nov. 12) 1940 - Packers, 27-20 (GB, Sept. 15)

1942 - Packers, 7-0 (P, Nov. 29) Packers, 19-7 (P, Oct. 13) 1947 — Eagles, 28-14 (P, Dec. 14)

1951 — Packers, 37-24 (GB, Oct. 14) 1952 - Packers, 12-10 (Milw, Nov. 2) 1954 - Packers, 37-14 (P, Oct. 30)

1958 - Packers, 38-35 (GB, Oct. 26) 1960 - *Eagles, 17-13 (P. Dec. 26) 1962 - Packers, 49-0 (P, Nov. 11)

1968 - Packers, 30-13 (GB, Sept. 15) 1970 — Packers, 30-17 (Milw, Oct. 25) 1974 - Eagles, 36-14 (P, Dec. 1) 1976 - Packers, 28-13 (GB, Oct. 17) 1978 - Eagles, 10-3 (P, Nov. 5) 1979 - Eagles, 21-10 (GB, Nov. 25) 1987 - Packers, 16-10 OT (GB, Oct. 18) 1990 - Eagles, 31-0 (P, Dec. 16) 1991 - Eagles, 20-3 (GB, Sept. 1) 1992 - Packers, 27-24 (Milw, Nov. 15) 1993 - Eagles, 20-17 (GB, Sept. 12) 1994 - Eagles, 13-7 (P, Sept. 18) 1996 - Packers, 39-13 (GB, Sept. 9) 1997 — Eagles, 10-9 (P, Sept. 7) 1998 — Packers, 24-16 (GB, Nov. 29) 2000 - Packers, 6-3 (GB, Sept. 17) 2003 - Eagles, 17-14 (GB, Nov. 10) **Eagles, 20-17 OT (P, Jan. 11, 2004) 2004 - Eagles, 47-17 (P, Dec. 5) 2005 — Eagles, 19-14 (P, Nov. 27) 2006 — Eagles, 31-9 (P, Oct. 2) 2007 - Packers, 16-13 (GB, Sept. 9) 2010 - Packers, 27-20 (P, Sept. 12) +Packers, 21-16 (P, Jan. 9, 2011) *NFL Championship **NFC Divisional Playoff +NFC Wild Card Playoff PITTSBURGH* 1933 - Packers, 47-0 (GB, Oct. 15) Packers, 27-0 (GB, Oct. 6) Packers, 34-14 (P, Nov. 24) 1936 - Packers, 42-10 (Milw, Oct. 25) 1938 — Packers, 20-0 (GB, Oct. 23) 1940 - Packers, 24-3 (Milw, Oct. 27) 1941 - Packers, 54-7 (P, Nov. 23)

1942 - Packers, 24-21 (Milw, Dec. 6) 1946 - Packers, 17-7 (GB, Oct. 20) 1947 - Steelers, 18-17 (Milw, Nov. 2)

1948 — Steelers, 38-7 (P, Nov. 7) 1949 — Steelers, 30-7 (Milw, Nov. 20) 1951 - Packers, 35-33 (Milw, Oct. 7) Steelers, 28-7 (P, Nov. 11)

Steelers, 31-14 (P, Oct. 24) 1954 - Steelers, 21-20 (GB, Sept. 26) 1957 — Packers, 27-10 (P, Nov. 24) 1960 — Packers, 19-13 (P, Oct. 30)

1963 - Packers, 33-14 (Milw, Nov. 3) 1965 - Packers, 41-9 (P, Sept. 19)

1967 - Steelers, 24-17 (GB, Dec. 17) 1969 - Packers, 38-34 (P, Nov. 2) 1970 - Packers, 20-12 (P, Dec. 6)

1975 — Steelers, 16-13 (Milw, Oct. 26) 1980 - Steelers, 22-20 (P, Nov. 2) 1983 - Steelers, 25-21 (GB, Sept. 11)

1986 - Steelers, 27-3 (P, Nov. 2) 1992 - Packers, 17-3 (GB, Sept. 27) 1995 - Packers, 24-19 (GB, Dec. 24)

1998 — Steelers, 27-20 (P, Nov. 9) 2005 — Steelers, 20-10 (GB, Nov. 6) 2009 - Steelers, 37-36 (P, Dec. 20)

2010 - **Packers, 31-25 (N. Tex., Feb. 6, 2011) *Steelers known as Pirates prior to 1940 * *Super Bowl XLV

Packers, 35-7 (GB, Oct. 24)

ST. LOUIS* 1937 - Packers, 35-10 (C, Oct. 17)

1938 — Packers, 26-17 (GB, Sept. 11) Packers, 28-7 (C, Oct. 30) 1939 — Rams, 27-24 (GB, Oct. 1) Packers, 7-6 (C, Nov. 26) 1940 - Packers, 31-14 (GB, Oct. 13) Tie, 13-13 (C, Dec. 1) 1941 — Packers, 24-7 (Milw, Sept. 21) Packers, 17-14 (C, Oct. 19)

1942 - Packers, 45-28 (GB, Oct. 18) Packers, 30-12 (C, Nov. 8)

380

1944 — Packers, 30-21 (GB, Oct. 22) Packers, 42-7 (C, Nov. 12)

1945 — Rams, 27-14 (GB, Oct. 14) Rams, 20-7 (C, Nov. 11) Rams, 21-17 (Milw, Oct. 6) Rams, 38-17 (LA, Dec. 8) Packers, 17-14 (Milw, Oct. 5) Packers, 30-10 (LA, Nov. 30) 1948 - Packers, 16-0 (GB, Oct. 17) Rams, 24-10 (LA, Nov. 28) 1949 Rams, 48-7 (GB, Oct. 2) Rams, 35-7 (LA, Oct. 23) 1950 Rams, 45-14 (Milw, Nov. 12) Rams, 51-14 (LA, Dec. 3) 1951 - Rams, 28-0 (Milw, Oct. 21) Rams, 42-14 (LA, Dec. 16) 1952 -Rams, 30-28 (Milw, Oct. 12) Rams, 45-27 (LA, Dec. 7) - Rams, 38-20 (Milw, Oct. 11) Rams, 33-17 (LA, Dec. 12) 1954 - Packers, 35-17 (Milw, Oct. 17) Rams, 35-27 (LA, Dec. 12) 1955 Packers, 30-28 (Milw, Oct. 16) Rams, 31-17 (LA, Dec. 11) Packers, 42-17 (Milw, Oct. 21) Rams, 49-21 (LA, Dec. 16) 1957 — Rams, 31-27 (Milw, Nov. 17) Rams, 42-17 (LA, Dec. 8) 1958 Rams, 20-7 (GB, Nov. 16) Rams, 34-20 (LA, Dec. 14) Rams, 45-6 (Milw, Oct. 18) Packers, 38-20 (LA, Dec. 6) Rams, 33-31 (Milw, Nov. 20) 1960 -Packers, 35-21 (LA, Dec. 17) 1961 - Packers, 35-17 (GB, Nov. 19) Packers, 24-17 (LA, Dec. 17) Packers, 41-10 (Milw, Dec. 2) 1962 Packers, 20-17 (LA, Dec. 16) Packers, 42-10 (GB, Oct. 6) 1963 -Packers, 31-14 (LA, Dec. 7) 1964 - Rams, 27-17 (Milw, Oct. 25) Tie, 24-24 (LA, Dec. 13) Packers, 6-3 (Milw, Nov. 14) Rams, 21-10 (LA, Nov. 28) 1966 Packers, 24-13 (GB, Sept. 25) Packers, 27-23 (LA, Dec. 18) 1967 — Rams, 27-24 (LÀ, Dec. 9) **Packers, 28-7 (Milw, Dec. 23) 1968 Rams, 16-14 (Milw, Oct. 13) 1969 - Rams, 34-21 (LA, Oct. 19) 1970 - Rams, 31-21 (GB, Oct. 18) 1971 — Rams, 30-13 (LA, Oct. 24) 1973 - Rams, 24-7 (LA, Oct. 21) 1974 - Packers, 17-6 (Milw, Oct. 13) 1975 - Rams, 22-5 (LA, Dec. 14) 1977 - Rams, 24-6 (Milw, Nov. 13) 1978 - Rams, 31-14 (LA, Dec. 17) 1980 - Rams, 51-21 (LA, Sept. 21) 1981 — Rams, 35-23 (LA, Sept. 20) 1982 — Packers, 35-23 (Milw, Sept. 12) 1983 - Packers, 27-24 (Milw, Sept. 18) 1984 - Packers, 31-6 (Milw, Nov. 18) 1985 — Rams, 34-17 (LA, Nov. 24) — Rams, 34-7 (GB, Sept. 4) 1989 - Rams, 41-38 (LA, Sept. 24) 1990 - Packers, 36-24 (GB, Sept. 9) 1991 — Rams, 23-21 (LA, Sept. 29) 1992 - Packers, 28-13 (GB, Dec. 20) - Packers, 36-6 (Milw, Sept. 5) 1994 - Packers, 24-17 (GB, Oct. 9) 1995 — Rams, 17-14 (GB, Sept. 3) 1996 — Packers, 24-9 (StL, Nov. 24) 1997 - Packers, 17-7 (GB, Nov. 9) 2001 - +Rams, 45-17 (StL, Jan. 20, 2002) 2003 - Rams, 34-24 (StL, Oct. 19) 2004 - Packers, 45-17 (GB, Nov. 29) 2006 - Rams, 23-20 (GB, Oct. 8) 2007 - Packers, 33-14 (StL, Dec. 16) 2009 - Packers, 36-17 (StL, Sept. 27) 2011 - Packers, 24-3 (GB, Oct. 16)

2012 - Packers, 30-20 (StL, Oct. 21)

1995; in Cleveland prior to 1946

**Western Conference Championship

+NFC Divisional Playoff

*Franchise located in Los Angeles prior to

SAN DIEGO

1970 - Packers, 22-20 (SD, Oct. 12) 1974 — Packers, 34-0 (GB, Nov. 24) Packers, 24-3 (SD, Sept. 24) 1978 -

1984 Chargers, 34-28 (GB, Oct. 7) Packers, 20-13 (SD, Dec. 12) 1996 Packers, 42-10 (GB, Sept. 15)

1999 Packers, 31-3 (SD, Oct. 24) 2003 — Packers, 38-21 (SD, Dec. 14) 2007 - Packers, 31-24 (GB, Sept. 23)

2011 - Packers, 45-38 (SD, Nov. 6)

SAN FRANCISCO

Packers, 25-21 (GB, Nov. 26) 49ers, 30-14 (SF, Dec. 10) 49ers, 31-19 (SF, Dec. 9)

1952 49ers, 24-14 (SF, Dec. 14)

49ers, 37-7 (Milw, Nov. 22) 1953 49ers, 48-14 (SF, Dec. 6) 49ers, 23-17 (Milw, Oct. 10)

1954 -49ers, 35-0 (SF, Dec. 5) Packers, 27-21 (Milw, Nov. 20) 1955

Packers, 28-7 (SF, Dec. 4) 1956 -49ers, 17-16 (GB, Nov. 18)

49ers, 38-20 (SF, Dec. 8) 1957 -49ers, 24-14 (Milw, Oct. 20)

49ers, 27-20 (SF, Dec. 15) 1958 49ers, 33-12 (Milw, Nov. 23)

49ers, 48-21 (SF, Dec. 2) Packers, 21-20 (GB, Oct. 11) 1959 -Packers, 36-14 (SF, Dec. 13)

1960 Packers, 41-14 (Milw, Oct. 23) Packers, 13-0 (SF, Dec. 10)

1961 -Packers, 30-10 (GB, Sept. 24) 49ers, 22-21 (SF, Dec. 10)

Packers, 31-13 (Milw, Oct. 21) 1962 -Packers, 31-21 (SF, Dec. 9)

Packers, 28-10 (Milw, Nov. 24) Packers, 21-17 (SF, Dec. 14)

Packers, 24-14 (Milw, Oct. 11) 1964 -49ers, 24-14 (SF, Nov. 15)

1965 Packers, 27-10 (GB, Oct. 10)

Tie, 24-24 (SF, Dec. 19) 49ers, 21-20 (SF, Oct. 9) 1966

Packers, 20-7 (Milw, Dec. 4) 1967 -Packers, 13-0 (GB, Nov. 19)

49ers, 27-20 (SF, Dec. 1) Packers, 14-7 (Milw, Sept. 28) 1969

1970 -49ers, 26-10 (SF, Nov. 1) 1972 -Packers, 34-24 (Milw, Nov. 5)

1973 49ers, 20-6 (SF, Nov. 22)

49ers, 7-6 (SF, Dec. 8) 49ers, 26-14 (GB, Sept. 12) 1976

1977 - Packers, 16-14 (Milw, Dec. 18)

1980 -Packers, 23-16 (Milw, Nov. 9) 49ers, 13-3 (Milw, Oct. 18)

1986 49ers, 31-17 (Milw, Oct. 26) 1987 49ers, 23-12 (GB, Dec. 6)

1989 ---Packers, 21-17 (SF, Nov. 19) 1990 -— 49ers, 24-20 (GB, Nov. 4)

*Packers, 27-17 (SF, Jan. 6, 1996) Packers, 23-20 OT (GB, Oct. 14) 1996

*Packers, 35-14 (GB, Jan. 4, 1997) 1997 -**Packers, 23-10 (SF, Jan. 11, 1998)

- Packers, 36-22 (GB, Nov. 1) 1998 +49ers, 30-27 (SF, Jan. 3, 1999)

1999 - Packers, 20-3 (SF, Nov. 29) 2000 - Packers, 31-28 (GB, Oct. 15)

2001 - +Packers, 25-15 (GB, Jan. 13, 2002)

2002 -- Packers, 20-14 (SF, Dec. 15)

2003 - Packers, 20-10 (GB, Nov. 23) 2006 - Packers, 30-19 (SF, Dec. 10)

2009 - Packers, 30-24 (GB, Nov. 22) Packers, 34-16 (GB, Dec. 5)

2012 49ers, 30-22 (GB, Sept. 9)

*49ers, 45-31 (SF Jan. 12, 2013)

*NFC Divisional Playoff **NFC Championship +NFC Wild Card Playoff

SEATTLE

1976 - Packers, 27-20 (Milw, Oct. 10) 1978 - Packers, 45-28 (Milw, Oct. 15) 1981 - Packers, 34-24 (GB, Nov. 1)

Seahawks, 30-24 (Milw, Oct. 21) Seahawks, 24-13 (S. Nov. 15)

1990 — Seahawks, 20-14 (Milw, Dec. 9) 1996 Packers, 31-10 (S, Sept. 29) 1999

Seahawks, 27-7 (GB, Nov. 1) 2003 Packers, 35-13 (GB, Oct. 5) *Packers, 33-27 OT (GB, Jan. 4, 2004)

2005 Packers, 23-17 (GB, Jan. 1, 2006) 2006 - Seahawks, 34-24 (S, Nov. 27)

- **Packers, 42-20 (GB, Jan. 12, 2008) 2008 - Packers, 27-17 (S. Oct. 12)

2009 - Packers, 48-10 (GB, Dec. 27) 2012 - Seahawks, 14-12 (S, Sept. 24) *NFC Wild Card Playoff

**NFC Divisional Playoff

TAMPA BAY

1977 - Packers, 13-0 (TB, Oct. 23)

Packers, 9-7 (GB, Oct. 29) Packers, 17-7 (TB, Dec. 3)

1979 -Buccaneers, 21-10 (GB, Sept. 16) Buccaneers, 21-3 (TB, Oct. 21)

Tie, 14-14 OT (TB, Oct. 12) Buccaneers, 20-17 (Milw, Nov. 30)

Buccaneers, 21-10 (GB, Oct. 11) Buccaneers, 37-3 (TB, Nov. 22)

1983 Packers, 55-14 (GB, Oct. 2) Packers, 12-9 OT (TB, Dec. 12)

1984 -Buccaneers, 30-27 OT (TB, Sept. 30) Packers, 27-14 (GB, Dec. 2)

1985 -Packers, 21-0 (GB, Dec. 1) Packers, 20-17 (TB, Dec. 22)

Packers, 31-7 (Milw, Nov. 16) Packers, 21-7 (TB, Dec. 14) 1987 -Buccaneers, 23-17 (Milw, Nov. 1)

1988 - Buccaneers, 13-10 (GB, Sept. 11) Buccaneers, 27-24 (TB, Oct. 2)

1989 Buccaneers, 23-21 (GB, Sept. 10) Packers, 17-16 (TB, Dec. 3)

1990 Buccaneers, 26-14 (TB, Oct. 14) Packers, 20-10 (Milw, Nov. 25) Packers, 15-13 (GB, Sept. 15)

Packers, 27-0 (TB, Oct. 27) 1992 -Buccaneers, 31-3 (TB, Sept. 13) Packers, 19-14 (Milw, Nov. 29)

Packers, 37-14 (TB, Oct. 24) Packers, 13-10 (GB, Nov. 28)

Packers, 30-3 (GB, Sept. 25) 1994 -

Packers, 34-19 (TB, Dec. 24) 1995 Packers, 35-13 (GB, Nov. 26) Buccaneers, 13-10 OT (TB, Dec. 10)

1996 Packers, 34-3 (TB, Sept. 1) Packers, 13-7 (GB, Oct. 27)

1997 - Packers, 21-16 (GB, Oct. 5) Packers, 17-6 (TB, Dec. 7) *Packers, 21-7 (GB, Jan. 4, 1998)

Packers, 23-15 (GB, Sept. 13) 1998 -Buccaneers, 24-22 (TB, Dec. 7) 1999 -

Packers, 26-23 (GB, Oct. 10) Buccaneers, 29-10 (TB, Dec. 26) Buccaneers, 20-15 (TB, Nov. 12) Packers, 17-14 OT (GB, Dec. 24)

2001 -Buccaneers, 14-10 (TB, Oct. 7) Packers, 21-20 (GB, Nov. 4)

- Buccaneers, 21-7 (TB, Nov. 24) 2002 -2003 - Packers, 20-13 (TB, Nov. 16)

2005 - Buccaneeers, 17-16 (GB, Sept. 25) 2008 - Buccaneeers, 30-21 (TB, Sept. 28) 2009 - Buccaneeers, 38-28 (TB, Nov. 8) 2011 — Packers, 35-26 (GB, Nov. 20)

NFC Divisional Playoff TENNESSEE

1972 - Packers, 23-10 (H, Nov. 19)

1977 — Oilers, 16-10 (GB, Sept. 25) 1980 - Oilers, 22-3 (GB, Dec. 14)

1983 - Packers, 41-38 OT (H, Sept. 4)

- Oilers, 31-3 (GB, Sept. 7) Packers, 16-14 (H, Dec. 13)

1998 - Packers, 30-22 (GB, Dec. 20) 2001 — Titans, 26-20 (T, Dec. 16)

2004 - Titans, 48-27 (GB, Oct. 11) 2008 - Titans, 19-16 OT (T, Nov. 2) 2012 - Packers, 55-7 (GB, Dec. 23) *Franchise located in Houston prior to

1997; known as Oilers prior to 1999

WASHINGTON*

1932 - Packers, 21-0 (B, Nov. 13)

1933 - Tie, 7-7 (GB, Sept. 17) Redskins, 20-7 (B, Nov. 19) 1934 - Packers, 10-0 (B, Nov. 4)

1936 — Packers, 31-2 (GB, Oct. 11) Packers, 7-3 (B, Nov. 8)

*Packers, 21-6 (N.Y., Dec. 13) - Redskins, 14-6 (W, Nov. 28) 1939 - Packers, 24-14 (Milw, Oct. 29)

1941 — Packers, 22-17 (W, Nov. 30) 1943 — Redskins, 33-7 (Milw, Oct. 17)

1946 - Packers, 20-7 (W, Dec. 1) 1947 - Packers, 27-10 (Milw, Oct. 19)

- Redskins, 23-7 (Milw, Oct. 24) - Redskins, 30-0 (W, Dec. 4)

- Packers, 35-21 (Milw, Sept. 24) 1950 -1952 - Packers, 35-20 (Milw, Oct. 5) 1958 — Redskins, 37-21 (W, Oct. 19)

1959 - Packers, 21-0 (GB, Nov. 22) 1968 - Packers, 27-7 (W, Nov. 24)

1972 - Redskins, 21-16 (W, Nov. 26) +Redskins, 16-3 (W, Dec. 24) 1974 — Redskins, 17-6 (GB, Nov. 3)

1977 — Redskins, 10-9 (W, Nov. 21) 1979 - Redskins, 38-21 (W, Dec. 2) 1983 - Packers, 48-47 (GB, Oct. 17)

1986 - Redskins, 16-7 (GB, Nov. 9) 1988 - Redskins, 20-17 (Milw, Oct. 23)

2001 - Packers, 37-0 (GB, Sept. 24) 2002 - Packers, 30-9 (GB, Oct. 20)

2004 - Packers, 28-14 (W, Oct. 31) 2007 - Packers, 17-14 (GB, Oct. 14) 2010 - Redskins, 16-13 OT (W, Oct. 10)

*Franchise located in Boston prior to 1937: known as Braves prior to 1933 **NFL Championship

+NFC Divisional Playoff



VETERANS

Non-league games are indicated by an asterisk (*). Beginning with 1921, the Packers' first season in the National Football League, non-league game results are not reflected in won-lost record, nor in seasonal totals of points for, points against and attendance. From 1920-71, tie games were not included in winning percentage. Overtime games are indicated by the "+" symbol. The Packers' league-high 13 NFL championship seasons are highlighted in gold.

1919 (10-1-0, .	.909)
------------------------	-------

Head	Coach: Earl "Curly" Lambeau	GB	Opp	Attend
S 14	Menominee North End A.C W	53	0	
S 21	Marinette Northerners W	61	0	
S 28	New LondonW	54	0	
0 5	Sheboygan Company C W	87	0	
0 12	Racine W	76	6	
0 19	@ Ishpeming W	33	0	3,000
0 26	Oshkosh Professionals W	85	0	
N 2	Milwaukee Maple Leaf A.C W	53	0	
N 9	Chicago Chilar A.C W	46	0	
N 16	@ Stambaugh Miners W	17	0	2,500
N 23	@ Beloit ProfessionalsL	0	6	
Home	e: 8-0 Away: 2-1	565	12	

1920 (9-1-1, .900)

Head	Coach: Earl "Curly" Lambeau	GB	Орр	Attend
S 26	Chicago BoostersT	3	3	1,200
0 3	Kaukauna American Legion W	56	0	
0 10	Stambaugh Miners W	3	0	800
0 17	Marinette Professionals W	25	0	
0 24	De Pere W	62	0	3,500
0 31	Beloit Fairies W	7	0	2,000
N 7	Milwaukee All-Stars W	9	0	
N 14	@ Beloit FairiesL	3	14	
N 21	Menominee Professionals W	19	7	800
N 25	Stambaugh Miners W	14	0	
N 28	Milwaukee Lapham A.C W	26	0	
Home	e: 9-0-1 Away: 0-1	227	24	

1921 (3-2-1, .600)

Sixt	th (tie), American Professio	nal F	ootba	II Assoc.
Head	Coach: Earl "Curly" Lambeau	GB	Opp	Attend
0 23	Minneapolis Marines W	7	6	6,000
0 30	Rock Island IndependentsL	3	13	6,000
N 6	Evansville Crimson Giants W	43	6	
N 13	Hammond Pros W	14	7	
N 20	@ Chicago CardinalsT	3	3	2,000
N 27	@ Chicago StaleysL	0	20	7,000
*D 4	Racine Legion (@ Milw)T	3	3	6,200
Home	• 3-1 Away• 0-1-1 (9 000)	70	55	

1922 (4-3-3, .571)

		Seventh (tie), National Fo	otba	all Lea	igue
He	ad	Coach: Earl "Curly" Lambeau	GB	Opp	Attend
0	1	@ Rock Island IndependentsL	14	19	3,500
0	8	Racine LegionL	6	10	3,603
0	15	@ Chicago CardinalsL	3	16	3,500
0	22	@ Milwaukee BadgersT	0	0	6,000
0	29	Rock Island IndependentsT	0	0	8,000
N	5	Columbus Panhandles W	3	0	2,000
N	12	Minneapolis Marines W	14	6	2,000
Ν	19	@ Racine LegionT	3	3	3,000
N	26	Milwaukee Badgers W	13	0	
*N	30	Duluth Kelleys W	10	0	2,000
D	3	Racine Legion (@ Milw) W	14	0	4,500
Но	me	e: 3-1-1 Away: 0-2-2 (16,000) Neutral: 1-0 (4.500)	70	54	
*N D	30	Duluth Kelleys W Racine Legion (@ Milw) W	10 14	0	

1923 (7-2-1, .778)

	Third (tie), National Fo	otbal	I Leag	gue
Head	Coach: Earl "Curly" Lambeau	GB	Opp	Attend
S 30	Minneapolis Marines W	12	0	3,008
0 7	St. Louis All-StarsT	0	0	2,831
0 14	Chicago BearsL	0	3	4,451
0 21	Milwaukee Badgers W	12	0	5,000
0 28	Racine LegionL	3	24	2,800
N 4	@ St. Louis All-Stars W	3	0	750
N 11	@ Racine LegionW	16	0	3,500
N 18	@ Milwaukee Badgers W	10	7	5,400
N 25	Duluth Kelleys W	10	0	
N 29	Hammond ProsW	19	0	
Home	e: 4-2-1 Away: 3-0 (9,650)	85	34	

1924 (7-4-0, .636)

Sixth, National Football League						
Head	Coach: Earl "Curly" Lambeau	GB	Opp	Attend		
S 28	@ Duluth KelleysL	3	6	2,200		
0 5	@ Chicago CardinalsL	0	3	2,852		
0 12	Kansas City Blues W	16	0	2,800		
0 19	Milwaukee Badgers W	17	0	4,150		
0 26	Minneapolis Marines W	19	0	2,500		
N 2	Racine Legion W	6	3	4,000		
N 9	Duluth Kelleys W	13	0	2,700		
N 16	@ Milwaukee Badgers W	17	10	3,800		
N 23	@ Chicago BearsL	0	3	6,000		
N 27	@ Kansas City Blues W	17	6	1,542		
N 30	@ Racine LegionL	0	7	2,200		
	-	108	38	34,744		
Home	Home: 5-0 (16 150) Away: 2-4 (18 594)					

Home: 5-0 (16,150) Away: 2-4 (18,594)

1925 (8-5-0, .615)

Ninth, National Football League				
Head	Coach: Earl "Curly" Lambeau	GB	Opp	Attend
S 20	Hammond Pros W	14	0	3,000
S 27	Chicago Bears W	14	10	5,389
0 4	@ Rock Island Independents L	0	3	3,000
0 11	Milwaukee Badgers W	31	0	2,300
0 18	Rock Island Independents W	20	0	5,000
0 25	Rochester Jeffersons W	33	13	2,700
N 1	@ Milwaukee Badgers W	6	0	2,300
N 8	@ Chicago CardinalsL	6	9	3,000
N 15	Dayton Triangles W	7	0	3,000
N 22	@ Chicago BearsL	0	21	6,898
N 26	@ Pottsville MaroonsL	0	31	3,500
N 28	@ Frankford Yellow JacketsL	7	13	10,000
D 6	@ Providence Steam Roller W	13	10	10,000
	-	151	110	60,087

Home: 6-0 (21,389) Away: 2-5 (38,698)

1926 (7-3-3, .700)

	1 720 (1-5-5,	.700	J)	
	Fifth, National Footb	all L	eague)
Head	Coach: Earl "Curly" Lambeau	GB	Opp	Attend
S 19	Detroit Panthers W	21	0	4,500
S 26	Chicago BearsT	6	6	7,000
0 3	Duluth EskimosT	0	0	2,500
0 10	Chicago CardinalsL	7	13	5,000
0 17	Milwaukee Badgers W	7	0	3,000
0 24	Racine Tornadoes W	35	0	
0 31	@ Chicago Cardinals W	3	0	2,500
N 7	@ Milwaukee Badgers W	21	0	4,300
N 14	Louisville Colonels W	14	0	1,300
N 21	@ Chicago BearsL	13	19	7,500
N 25	@ Frankford Yellow JacketsL	14	20	10,000
N 28	@ Detroit Panthers W	7	0	1,000
D 19	@ Chicago BearsT	3	3	10,000
Home	: 4-1-2 Away: 3-2-1 (35,300)	151	61	

1927 (7-2-1, .778)

Second, National Football League

Head	Coach: Earl "Curly" Lambeau	GB	Opp	Attend
S 18	Dayton Triangles W	14	0	3,600
S 25	Cleveland Bulldogs W	12	7	4,500
0 2	Chicago BearsL	6	7	5,500
0 9	Duluth EskimosW	20	0	4,000
0 16	Chicago Cardinals W	13	0	4,500
0 23	New York Yankees W	13	0	11,000
*030	@ Milwaukee Eagles W	22	7	2,700
N 6	@ Chicago CardinalsT	6	6	3,500
N 13	Dayton Triangles W	6	0	2,500
N 20	@ Chicago BearsL	6	14	6,000
N 24	@ Frankford Yellow Jackets W	17	9	9,000
		113	43	54,100

Home: 6-1 (35,600) Away: 1-1-1 (18,500)

1928 (6-4-3, .600)

Fourth, National Football League

Head	Coach: Earl "Curly" Lambeau	GB	Opp	Attend
S 23	Frankford Yellow JacketsL	9	19	6,500
S 30	Chicago BearsT	12	12	8,500
0 7	New York GiantsL	0	6	7,000
0 14	Chicago Cardinals W	20	0	4,200
0 21	@ Chicago Bears W	16	6	15,000
0 28	Dayton Triangles W	17	0	3,100
N 4	Pottsville Maroons W	26	14	5,000
N 11	New York YankeesT	0	0	5,000
N 18	@ New York GiantsW	7	0	12,000
N 25	@ Pottsville MaroonsL	0	26	1,600
N 29	@ Frankford Yellow Jackets L	0	2	8,000
D 2	@ Providence Steam Roller T	7	7	9,000
D 9	@ Chicago Bears W	6	0	14,000
		120	92	98,900

Home: 3-2-2 (39,300) Away: 3-2-1 (59,600)

1929 (12-0-1, 1.000)

First, National Football League								
Head	Head Coach: Earl "Curly" Lambeau GB Opp Attend							
S 22	Dayton Triangles W	9	0	5,000				
S 29	Chicago Bears W	23	0	13,000				
0 6	Chicago Cardinals W	9	2	6,000				
0 13	Frankford Yellow Jackets W	14	2	9,000				
0 20	Minneapolis Red Jackets W	24	0	6,000				
0 27	@ Chicago Cardinals W	7	6	8,000				
N 3	@ Minneapolis Red Jackets W	16	6	3,000				
N 10	@ Chicago Bears W	14	0	13,000				
N 17	@ Chicago Cardinals W	12	0	10,000				
N 24	@ New York Giants W	20	6	25,000				
N 28	@ Frankford Yellow Jackets T	0	0	8,500				
D 1	@ Providence Steam Roller W	25	0	6,500				
D 8	@ Chicago Bears W	25	0	6,000				
*D 15	@ Memphis TigersL	6	16					
		198	22	119 000				

1930 (10-3-1, .769)

Home: 5-0 (39,000) Away: 7-0-1 (80,000)

	10001,	., 0	,				
	First, National Football League						
Head	Coach: Earl "Curly" Lambeau	GB	Opp	Attend			
S 21	Chicago Cardinals W	14	0	8,000			
S 28	Chicago Bears W	7	0	10,000			
0 5	New York Giants W	14	7	11,000			
0 12	Frankford Yellow Jackets W	27	12	8,000			
0 19	@ Minneapolis Red Jackets W	13	0				
0 26	Minneapolis Red Jackets W	19	0	6,000			
N 2	Portsmouth SpartansW	47	13	7,500			
N 9	@ Chicago Bears W	13	12	22,000			
N 16	@ Chicago CardinalsL	6	13	12,000			
N 23	@ New York GiantsL	6	13	37,000			
N 27	@ Frankford Yellow Jackets W	25	7	5,000			
N 30	@ Staten Island Stapletons W	37	7	9,500			
D 7	@ Chicago BearsL	0	21	20,000			
D 14	@ Portsmouth SpartansT	6	6	4,500			
Home	: 6-0 (50 500) Away: 4-3-1	234	111				

1931 (12-2-0, .857)

First, National Football League

Head (Coach: Earl "Curly" Lambeau	GB	Opp	Attend
S 13	Cleveland Indians W	26	0	5,000
S 20	Brooklyn Dodgers W	32	6	7,000
S 27	Chicago Bears W	7	0	13,500
0 4	New York Giants W	27	7	14,000
0 11	Chicago Cardinals W	26	7	8,000
0 18	Frankford Yellow Jackets W	15	0	6,000
0 25	Providence Steam Roller W	48	20	
N 1	@ Chicago Bears W	6	2	30,000
N 8	Staten Island Stapletons W	26	0	7,000
N 15	@ Chicago CardinalsL	13	21	8,000
N 22	@ New York Giants W	14	10	35,000
N 26	@ Providence Steam Roller W	38	7	5,000
N 29	@ Brooklyn Dodgers W	7	0	10,000
D 6	@ Chicago BearsL	6	7	18,000
Home:	8-0 Away: 4-2 (106,000)	291	87	

1932 (10-3-1, .769) Second, National Football League

Second, National Football League							
Head	Head Coach: Earl "Curly" Lambeau GB Opp Attend						
S 18	Chicago Cardinals W	15	7	3,500			
S 25	Chicago BearsT	0	0	13,000			
0 2	New York Giants W	13	0	5,500			
0 9	Portsmouth Spartans W	15	10	5,500			
0 16	@ Chicago Bears W	2	0	17,500			
0 23	Brooklyn Dodgers W	13	0	5,000			
0 30	Staten Island Stapletons W	26	0				
N 6	@ Chicago Cardinals W	19	9	8,323			
N 13	@ Boston Braves W	21	0	16,500			
N 20	@ New York GiantsL	0	6	17,000			
N 24	@ Brooklyn Dodgers W	7	0	17,000			
N 27	@ Staten Island Stapletons W	21	3	3,500			
D 4	@ Portsmouth SpartansL	0	19	10,000			
D 11	@ Chicago BearsL	0	9	5,000			
Home	: 5-0-1 Away: 5-3 (94,823)	152	63				

1933 (5-7-1, .417)

Third. Western Division

	Tillia, Wootoili D	1 1 1011	J11	
Fi	rst season home games also p	layed	d in M	lwaukee
Head	Coach: Earl "Curly" Lambeau	GB	Opp	Attend
S 17	Boston Redskins (GB)T	7	7	5,000
S 24	Chicago Bears (GB)L	7	14	12,000
0 1	New York Giants (Milw)L	7	10	12,467
0 8	Portsmouth Spartans (GB) W	17	0	5,200
0 15	Pittsburgh Pirates (GB) W	47	0	4,000
0 22	@ Chicago BearsL	7	10	19,000
0 29	Philadelphia Eagles (GB) W	35	9	3,007
N 5	@ Chicago Cardinals W	14	6	5,000
N 12	@ Portsmouth SpartansL	0	7	7,500
N 19	@ Boston RedskinsL	7	20	16,399
N 26	@ New York GiantsL	6	17	17,000
*N 30	@ Staten Island Stapletons W	21	0	3,000
D 3	@ Philadelphia Eagles W	10	0	9,500
D 10	@ Chicago BearsL	6	7	7,000
		170	107	123,073

Home: 3-2-1 (41,674) Away: 2-5 (81,399)

VETERANS

ALL-TIME RESULTS

1934 (7-6-0, .538)

Third, Western Division

Head	Coach: Earl "Curly" Lambeau	GB	Opp	Attend
S 16	Philadelphia Eagles (GB) W	19	6	5,000
S 23	Chicago Bears (GB)L	10	24	13,500
S 30	New York Giants (Milw) W	20	6	11,000
0 7	Detroit Lions (GB)L	0	3	7,500
0 14	Cincinnati Reds (GB) W	41	0	3,000
0 21	Chicago Cardinals (GB) W	15	0	4,000
0 28	@ Chicago BearsL	14	27	11,000
N 4	@ Boston Redskins W	10	0	23,722
N 11	@ New York GiantsL	3	17	22,000
N 18	Chicago Cardinals (Milw)L	0	9	3,000
N 25	@ Detroit Lions W	3	0	12,000
N 29	@ Chicago CardinalsL	0	6	1,738
D 4	@ St. Louis Gunners W	21	14	6,300
		156	112	123,760

Home: 4-3 (47,000) Away: 3-3 (76,760)

1935 (8-4-0, .667)

Second, Western Division

	occond, western Division						
Head	Coach: Earl "Curly" Lambeau	GB	Opp	Attend			
S 15	Chicago Cardinals (GB)L	6	7	10,000			
S 22	Chicago Bears (GB) W	7	0	13,600			
S 29	New York Giants (GB) W	16	7	10,000			
0 6	Pittsburgh Pirates (GB) W	27	0	5,000			
0 13	Chicago Cardinals (Milw)L	0	3	13,000			
0 20	Detroit Lions (Milw)W	13	9	9,500			
0 27	@ Chicago Bears W	17	14	29,386			
N 10	Detroit Lions (GB) W	31	7	12,000			
N 17	@ Detroit LionsL	10	20	12,500			
N 24	@ Pittsburgh Pirates W	34	14	12,902			
N 28	@ Chicago CardinalsL	7	9	7,500			
D 8	@ Philadelphia Eagles W	13	6	4,000			
	-	181	96	139,388			
Home: 5-2 (73,100) Away: 3-2 (66,288)							

1936 (10-1-1 909)

	(10 1	1, .000)
First	Western	Division

First, Western Division					
Head	Coach: Earl "Curly" Lambeau	GB	Opp	Attend	
S 13	Chicago Cardinals (GB) W	10	7	8,900	
S 20	Chicago Bears (GB)L	3	30	14,312	
0 4	Chicago Cardinals (Milw) W	24	0	11,000	
0 11	Boston Redskins (GB) W	31	2	6,100	
0 18	Detroit Lions (GB)W	20	18	13,500	
0 25	Pittsburgh Pirates (Milw) W	42	10	10,000	
N 1	@ Chicago Bears W	21	10	31,346	
N 8	@ Boston Redskins W	7	3	11,220	
N 15	@ Brooklyn Dodgers W	38	7	25,325	
N 22	@ New York Giants W	26	14	20,000	
N 29	@ Detroit Lions W	26	17	22,000	
D 6	@ Chicago CardinalsT	0	0	4,793	
		248	118	178,496	
Home	· 5-1 (63 812) Away: 5-0-1 (11	4 684	1)		

NFL Championship Opp Attend D 13 Boston Redskins (@ New York) . W 29,545

Weste	ern Tour	GB	Орр	Attend
*J 1	Brooklyn Dodgers (@ Denver). W	21	13	6,000
*J 10	Salinas Icebergs (@ San Fran.) W	42	7	2,500
*J 17	@ Los Angeles Bulldogs W	49	0	12,000
*J 24	Chicago Bears (@ Los Angeles) T	20	20	10,000
*J 31	Chicago Bears (@ Los Angeles), W	17	14	12,000

VINCE LOMBARDI TROPHY

The Vince Lombardi Trophy, given annually to the Super Bowl champion, was renamed in honor of the former Packers coach shortly after his death in 1970, before Super Bowl V.

The gesture, made by commissioner Pete Rozelle, was arguably the greatest tribute in

Each trophy, molded and customized every year, is sterling silver and takes 72 manhours for Tiffany & Company to handcraft in Parsippany, N.J. Three concave sides form a pyramid, which supports a life-size, regulation football. The icon is 22 inches tall, weighs 7 pounds and is valued at more than \$10,000. Former Tiffany V.P. of design Oscar Riedener first sketched the trophy on a napkin in 1966.

1937 (7-4-0, .636)

Second (tie), Western Division

Head	Coach: Earl "Curly" Lambeau	GB	Opp	Attend
S 12	Chicago Cardinals (GB)L	7	14	10,000
S 19	Chicago Bears (GB)L	2	14	16,658
0 3	Detroit Lions (GB)W	26	6	17,553
0 10	Chicago Cardinals (Milw) W	34	13	16,181
0 17	@ Cleveland Rams W	35	10	12,100
0 24	Cleveland Rams (GB)W	35	7	8,600
0 31	@ Detroit Lions W	14	13	21,311
N 7	@ Chicago Bears W	24	14	44,977
N 14	Philadelphia Eagles (Milw) W	37	7	13,340
N 21	@ New York GiantsL	0	10	38,965
N 28	@ Washington RedskinsL	6	14	30,000
	-	220	122	229,685

Home: 4-2 (82,332) Away: 3-2 (147,353)

1938 (8-3-0, .727)

Firet Wastern Division

FIRST, WESTERN DIVISION							
Head	Coach: Earl "Curly" Lambeau	GB	Opp	Attend			
S 11	Cleveland Rams (GB)W	26	17	8,247			
S 18	Chicago Bears (GB)L	0	2	15,172			
S 25	Chicago Cardinals (Milw) W	28	7	18,000			
S 28	Chicago Cardinals (@ Buff.) W	24	22	10,678			
0 9	Detroit Lions (GB)L	7	17	21,968			
0 16	Brooklyn Dodgers (Milw) W	35	7	11,892			
0 23	Pittsburgh Pirates (GB) W	20	0	12,142			
0 30	@ Cleveland Rams W	28	7	18,843			
N 6	@ Chicago Bears W	24	17	40,208			
N 13	@ Detroit Lions W	28	7	45,139			
N 20	@ New York GiantsL	3	15	48,279			
		223	118	250,568			
Home	: 4-2 (87,421) Away: 3-1 (152	,469)					
	Neutral: 1-0 (10,678)						
NFL C	Championship	GB	Opp	Attend			

1939 (9-2-0, .818)

D 11 @ New York Giants.....L 17

First, Western Division						
Head	Coach: Earl "Curly" Lambeau	GB	Opp	Attend		
S 17	Chicago Cardinals (GB) W	14	10	11,792		
S 24	Chicago Bears (GB) W	21	16	19,192		
0 1	Cleveland Rams (GB)L	24	27	9,988		
0 8	Chicago Cardinals (Milw) W	27	20	18,965		
*0 15	@ St. Louis Gunners W	31	0	11,000		
0 22	Detroit Lions (GB)W	26	7	22,558		
0 29	Washington Redskins (Milw) W	24	14	24,308		
N 5	@ Chicago BearsL	27	30	40,537		
N 12	@ Philadelphia Eagles W	23	16	23,862		
N 19	@ Brooklyn Dodgers W	28	0	19,843		
N 26	@ Cleveland Rams W	7	6	30,691		
D 3	@ Detroit Lions W	12	7	30,699		
		233	153	252,435		
Home	Home: 5-1 (106,803) Away: 4-1 (145,632)					
	Championship	GB	Opp	Attend		
D 10	New York Giants (Milw) W	27	0	32,279		

J 14 NFL All-Stars (@ Los Angeles) .. W 16



Attend

6-4-1, .600, SECOND, WESTERN DIVISION 1

Scoring

Hutson

Hinkle

Isbell

Uram

*Adkins

Ralasz

Laws

TD Ru Pa Rt PAT

3 2 1 0

3 1 2 0

2 0 1 1

1 1 0 0

1 0 1 0

Packers 30 10 18 2 28/30 10/20 0 238 Opponents 22 9 9 4 17/21 2/3 0 155 Interceptions No Yds Avg Long TD

24 4.0

51 12.8

7 2.3

14 7.0

11 5.5

0 0.0

6 6.0 6 0

5

Λ 0.0 0 0

Punting No Yds Avg TB In Lg B Hinkle 22 819 37.2

63 31.5 Packers . . . 57 2131 37.4 -

Punt Returns Ret FC Yds Avg Long TD

Kickoff Returns No Yds Avg Long TD Packers 11 410 37.3

116 23.2

30 10.0

27 9 0

58 29.0

35 17.5

14 14.0

11 11.0

5.0

5.0 5 n

7

4 4 0 0

Mulleneaux 7 0 6 1

Jankowski 2 2 0 0

Engebretsen 0 0 0 0

 $Isbell \dots \dots 2$

Packers 40 414 10.4

Opponents....26 290 11.2

*Van Every . 17 620 36.5

Herber.....13 504 38.8 *L.Brock 3 125 41.7

Opponents. 76 3004 39.5

Packers 76 - 494 6.5 Opponents . . . 57 - 231 4.1

Opponents....13 1050 80.8

0 7 0 15/16

1/1 0/0 0 19

1/2

8/8

FG S PTS

0 24

0/1 0 13

0 12

1/5 0 11

n 6

Λ 6

0

0

0

0

n

n

0

1

n

0

0

0

0

1

1

0

0

0

- 50

- 37

- 59

11 0

0 42

0/0 0 57

3/3 9/14 0 48

Head	Coach: Earl "Curly" Lambeau	GB	Орр	Attend	Site
S 15	Philadelphia Eagles (GB)W	27	20	11,657	CtS
S 22	Chicago Bears (GB)L	10	41	22,557	CtS
S 29	Chicago Cardinals (Milw)W	31	6	20,234	SFP
0 13	Cleveland Rams (GB)W	31	14	16,299	CtS
0 20	Detroit Lions (GB)L	14	23	21,001	CtS
0 27	Pittsburgh Steelers (Milw) W	24	3	13,703	SFP
N 3	@ Chicago BearsL	7	14	45,434	WF
N 10	@ Chicago CardinalsW	28	7	11,364	CoP
N 17	@ New York GiantsL	3	7	28,262	PG
N 24	@ Detroit LionsW	50	7	26,019	BrS
D 1	@ Cleveland RamsT	13	13	16,249	CMS
		238	155	232,779	
Hama	• 4-9 (105 451) Away: 9-9-1 (197 398)				

Home: 4-2 (105,451) Away: 2-2-1 (127,328)

GB	Opp
Total First Downs 154	120
Rushing	61
Passing	53
Penalty6	6
Total Net Yards 3400	2532
Avg. Per Game 309.1	230.2
Total Plays746	639
Avg. Per Play 4.6	4.0
Net Yards Rushing 1604	1040
Avg. Per Game 145.8	94.5
Total Rushes 463	387
Net Yards Passing 1796	1492
Avg. Per Game 163.3	135.6
Gross Yards1796	1492
Att./Completions 283/118	252/98
Completion Pct 41.7	38.9
Had Intercepted 26	40
Punts/Average 57/37.4	76/39.5
Penalty Yards295	342
Fumbles/Ball Lost 21/13	15/7
Touchdowns30	22
Rushing	9
Passing	9
Returns	4

Q1 Q2 Q3 Q4 OT Pts 44

68 0 238

0 155

Prin	nary Starters
LE	D.Hutson
	H.Jacunski
LT	B.Ray
LG	R.Letlow
C	C.Brock (4)
	Svendsen (4)
	Greenfield (3)
RG (:.Goldenberg
RT	B.Lee
RE	*R.Riddick
	I.Mulleneaux
QB	L.Craig
	*B.Adkins
LHB	A.Uram
	C.Isbell
RHB	A.Herber (4)
100	*L.Brock (3)
FB	C.Hinkle

74 52

24 54 36 41

By Quarter

Packers

Opponents

328)					Interceptions No
					Hutson 6
Rushing No	<u>Yds</u>		Long		*L.Brock 5
Hinkle 109	383	3.5	31	2	Weisgerber 4
Isbell 97	270	2.8	-	4	*Van Every 3
Uram71	270	3.8	-	1	Uram3
Jankowski 48	211	4.4	-	2	C.Brock 3
*Van Every 38	154	4.1	-	0	Buhler 2
Buhler 36	118	3.3	-	0	*Adkins2
Balasz 25	107	4.3	-	1	Isbell 2
*L.Brock 18	60	3.3	5	0	Hinkle 2
Laws 7	21	3.0	-	0	Herber2
Feathers 4	19	4.8	-	0	Lee 1
Craig 3	9	3.0	-	0	Balasz 1
*Adkins1	5	5.0	5	0	Svendsen 1
Herber6	-23	-3.8	-	0	Goldenberg 1
Packers 463	1604	3.5	-	10	Greenfield 1
Opponents387	1040	2.7	-	9	Craig 1
					Packers 40
	L I	Pct	<u>Pts</u>	OP	Opponents26
Chi Rears 8	3 0	727	238	152	Opponenta20

Westelli Div.	14	느		FUL	FIS	OF
Chi. Bears	8	3	0	.727	238	152
Green Bay	6	4	1	.600	238	155
Detroit	5	5	1	.500	138	153
Cleveland	4	6	1	.400	171	191
Chi. Cardinals	2	7	2	.222	139	222
Receiving	No		Yds	Avg	Lon	g TD

Passing	Att Cr	np Y	'ds	Cmp%	Yds
Opponents.	98	1492	15.2	-	9
Packers	118	1796	15.2	-	18
Balasz	1	7	7.0	7	0
Gantenbein	1	12	12.0	12	0
Berry	1	17	17.0	17	0
Weisgerber	1	37	37.0	37	0
Jacunski	2	29	14.5	-	0
*Evans	2	40	20.0	-	0
Hinkle	4	28	7.0	-	1
*Van Every	4	41	10.3	-	0
*Adkins	4	73	18.3	-	1
Laws	5	60	12.0	-	1
*L.Brock	5	97	19.4	-	0
Craig	6	67	11.2	-	0
Uram	10	188	18.8	-	2
*Riddick	11	148	13.5	-	0
Mulleneaux	16	288	18.0	-	6
Hutson	45	664	14.8	36t	7

68 1037

98 1492

38 560

12 199 29.3

n n 0.0

0 0 0.0

45.3 42.7

41.7

38.9

18 9						7001110	
Yds/Att	TD	TD%	Int	Int%	LG	Sck Yds	Rtng
6.91	8	5.3	12	8.0	-	-	53.1
6.29	6	6.7	7	7.9	-	-	53.6
4.85	4	9.8	6	14.6	-	-	40.2
0.00	0	0.0	0	0.0	-	-	39.6
0.00	0	0.0	11	100.0	-	-	0.0
6.35	18	6.4	26	9.2	-	-	46.2
5.92	9	3.6	40	15.9	-	-	31.5

STADIUM ABBREVIATIONS, A-L

3CP 3Com Park, SF
AC Adelphia C., Nashville
AD Astrodome, Houston
AISALLTEL S., Jax.
ArSArrowhead S., KC
BAS. Bank of America S., Char.
BMSMemorial S., Bal.
BrS Briggs S., Detroit
BuS Busch Stadium, StL
CB Cotton Bowl, Dallas

.. Cinergy Field, Cin. CiS . . new City S., Green Bay . Municipal S., Cle. CoMS . Connie Mack S., Phi. CoP . . Comiskey P., Chicago CoS . .County S., Milwaukee CtS...old City S., Green Bay CP Candlestick Park, SF

DAC...D. at America's Center, StL

.Cowboys S., Arlington

DF . Dudley Field, Nashville Dolphin S., Miami .Ebbets Field, Brooklyn Edward Jones D., StL Fricsson S., Charlotte Fulton Co. S., Atlanta ...Ford Field, Detroit FoF .. Forbes Field, Pit. Fenway Park, Boston

Isbell 150

Herber..... 89

*Van Every . . 41

*L.Brock 2

Balasz 1

Opponents, 252

Packers . . . 283 118 1796

. Foxboro S., Foxboro FxF. . FedEx Field, Maryland GD. Georgia Dome, Atlanta . Gillette S., Foxboro GrS. Griffith S., Washington .. Giants Stadium, N.J. .Hoosier Dome, Ind. HS ... Houlihan's S., Tampa .. INVESCO Field, Denver JMS . . . Jack Murphy S., SD

JRS... Joe Robbie S., Miami KD Kingdome, Seattle . . Memorial Col., LA . Lambeau Field, GB LFF. .Lincoln Financial F., Phi. LFS. . Lakefront S., Kenosha LP. . League Park, Cleveland LSDLa. Superdome, NO

* - rookio

194.1 10-1-0, .909, FIRST (TIE), WESTERN DIVISION

						Щ
Head	Coach: Earl "Curly" Lambeau	GB	Орр	Attend	Site	
S 14	Detroit Lions (GB)W	23	0	16,734	CtS	ı
S 21	Cleveland Rams (Milw) W	24	7	18,463	SFP	ı
S 28	Chicago Bears (GB)L	17	25	24,876	CtS	ı
0 5	Chicago Cardinals (Milw)W	14	13	10,000	SFP	ı
0 12	Brooklyn Dodgers (Milw)W	30	7	15,621	SFP	ı
0 19	@ Cleveland Rams W	17	14	13,086	CMS	ı
0 26	@ Detroit Lions W	24	7	30,269	BrS	ı
N 2	@ Chicago BearsW	16	14	46,484	WF	ı
*N 9	@ Kenosha Cardinals W	65	2	7,200	LFS	ı
N 16	Chicago Cardinals (GB)W	17	9	15,495	CtS	ı
N 23	@ Pittsburgh Steelers W	54	7	15,202	FoF	ı
N 30	@ Washington Redskins W	22	17	35,594	GrS	ı
		258	120	241,824		l
Home	e: 5-1 (101,189) Away: 5-0 (140,635)					ı
Weste	ern Division Playoff					
D 14	@ Chicago BearsL	14	33	43,425	WF	
						•

GB	Орр
Total First Downs 166	124
Rushing 82	68
Passing 69	46
Penalty15	10
Total Net Yards 3294	2586
Avg. Per Game 299.5	235.1
Total Plays720	589
Avg. Per Play 4.6	4.4
Net Yards Rushing 1550	1221
Avg. Per Game 140.9	111.0
Total Rushes	356
Net Yards Passing1731	1343
Avg. Per Game 157.4	122.1
Gross Yards1731	1343
Att./Completions 253/133	233/104
Completion Pct 52.6	44.6
Had Intercepted 13	25
Yards Gained/Laterals 13	22
Punts/Average 53/42.1	58/40.8
Penalties/Yards 47/509	63/539
Fumbles/Ball Lost 20/11	41/23
Touchdowns33	16
Rushing	7
Passing	8
Returns	1

By Quarter	Q1	Q2	Q3	Q4	ОТ	Pts
Packers	54	58	54	92	0	258
Opponents	39	23	20	38	0	120

Primary Starters H.Jacunski D.Hutson B.Ray LG *L.McLaughlin G.Svendsen RG P.Tinsley C.Schultz B.Lee RT RE R.Riddick L.Buhler QB L.Craig LHB *T.Canadeo C.Isbell RHB L.Brock J.Laws C.Hinkle

L	14	33	43,42	5	WF
Rushing	No	Yds	Avgl	ong	TD
Hinkle	. 129	393	3.0	20	5
Isbell	72	317	4.4	24	1
Uram	49	258	5.3	61	0
*Canadeo	43	137	3.2	16	3
Van Every	25	127	5.1	31t	2
*Paskvan	38	116	3.1	12	0
Jankowski	47	65	1.4	13	0
Laws	21	58	2.8	10	0
L.Brock	14	44	3.1	14	0
Hutson	4	22	5.5	18t	2
*Frutig	1	11	11.0	11	0
*Rohrig	21	2	0.1	18	0
Craig	1	1	1.0	1	0
Balasz	2	-1	-0.5	-	0
Packers	467	1550	3.3	61	13
Opponents .	356	1221	3.4	31	7

Western Div. W	L	T	Pct	Pts	OP
Chi. Bears10	1	0	.909	396	147
Green Bay. 10	1	0	.909	258	120
Detroit4	6	1	.400	121	195
Chi. Cardinals 3	7	1	.300	127	197
Cleveland 2	9	0	.182	116	244

Receiving N	lo	Yds	Avg	Long	TD
Hutson 5	8	738	12.7	45t	10
L.Brock 2	22	307	14.0	36t	2
*Rohrig1	1	58	5.3	19t	0
Mulleneaux	9	216	24.0	56	2
Hinkle	8	78	9.8	28	- 1
Uram	6	124	20.7	44	0
Jacunski	4	48	12.0	27	0
Laws	4	48	12.0	18t	- 1
Riddick	3	33	11.0	45	0
*Frutig	2	40	20.0	34	0
*Urban	2	26	13.0	14	- 1
Craig	2	13	6.5	12	0
Van Every	1	3	3.0	3	0
Isbell	1	-1	-1.0	-1	0
Packers 13	33	1731	13.0	56	17
Opponents10)4	1343	12.9	80t	8

* — rookie

Scoring	TD				PA				PTS
Hutson	12		10	0	20/2	24	1/1	0	95
Hinkle	6	5	1	0	2	/2	6/14	0	56
*Canadeo	3	3	0	0				0	18
Van Every	3	2	0	1				0	18
L.Brock	2	0	2	0				0	12
Mulleneaux	2	0	2	0				0	12
Isbell	1	1	0	0				0	6
Laws	1	0	1	0				0	6
*Pannell	1	0	0	1				0	6
Uram	1	0	0	1				0	6
*Urban	1	0	1	0				0	6
Jankowski	0	0	0	0	1/	/2	1/1	0	4
*Rohrig	0	0	0	0	1/	/1	1/1	0	4
Adkins	0	0	0	0	3/	/3	0/0	0	3
Engebretse	n 0	0	0	0	0,	/0	1/3	0	3
Balasz	0	0	0	0	1/	/1	0/0	0	1
Packers	33	13	17	3	28/3	33 1	0/20	1	258
Opponents	16	7	8	1	12/1	16	4/12	0	120
Interception	ns	N	lo	Y	ds /	Ava	Lor	ıa	TD
Van Every .				10		34.7		91	1
Adkins						9.5		54	0
Uram						8.5		28	ō
Laws			2			18.0		26	ñ

					_
	Opponents 13	170	13.1	-	0
7	Packers 25	455	18.2	91	1
3	*Pannell 1	0	0.0	0	0
)	Isbell 1	0	0.0	0	0
)	Goldenberg 1	0	0.0	0	0
)	Hinkle 1	2	2.0	2	0
)	S.Johnson1	10	10.0	10	0
2	*Rohrig1	17	17.0	17	0
)	Tinsley 1	24	24.0	24	0
	Hutson 1	32	32.0	32	0
)	Jankowski 1	33	33.0	33	0
)	Svendsen 1	42	42.0	42	0
)	L.Brock 2	3	1.5	3	0
2	*Paskvan2	6	3.0	4	0
3	*Canadeo 2	30	15.0	32	0
)	Laws 2	36	18.0	36	0
1	Uram2	37	18.5	28	0
,	Adkins2	79	39.5	54	U

Punting	No					Lg	
Hinkle	22	980	44.5	-	-	63	0
Van Every	13	505	38.8	-	-	65	0
*Canadeo	10	405	40.5	-	-	62	0
*Rohrig	. 5	214	42.8	-	-	52	0
L.Brock	. 3	128	42.7	-	-	48	0
Packers	53	2232	42.1	-	-	65	0
Opponents.	58	2367	40.8	-	-	-	1
Punt Returns							TD
I Brock	- 1	5 -	153	10 2		15	Λ

L.Brock 15	-	153	10.2	45	U
Uram7	-	121	17.3	90t	1
*Canadeo 4	-	26	6.5	10	0
*Rohrig4	-	46	11.5	14	0
Van Every 4	-	58	14.5	20	0
Isbell 3	-	19	6.3	7	0
Hinkle 2	-	61	30.5	36	0
Laws 2	-	3	1.5	3	0
Packers 41	-	487	11.9	90t	1
Opponents31	-	432	13.9	77t	1
Kickoff Returns No	,	Yds	Avg	Long	TD
	•		23.5	36	0
L.Brock 4		94		36	
L.Brock 4 *Canadeo 4		94 110	23.5	36 55	0
L.Brock 4		94 110 99	23.5 27.5	36 55	0

Laws	75	25.0	26	(
*Rohrig3	60	20.0	29	(
Isbell 2	32	16.0	20	0
Uram2	27	13.5	14	(
Buhler 1	10	10.0	10	0
Hutson 1	8	8.0	8	(
Riddick 1	14	14.0	14	(
Packers 28	567	20.3	55	(
Opponents39	870	22.3	51	(

Passing A	Att (Cmp	Yds	Cmp%	Yds/Att	TD	TD%	Int	Int%	LG	Sck Yds	Rtng
Isbell 20)6	117	1479	56.8	7.18	15	7.3	11	5.3	56	-	81.4
Van Every 3	30	11	195	36.7	6.50	0	0.0	2	6.7	44	-	31.9
*Canadeo	16	4	54	25.0	3.38	2	12.5	0	0.0	18	-	80.7
*Rohrig	1	1	3	100.0	3.00	0	0.0	0	0.0	3	-	79.2
Packers 25	53	133	1731	52.6	6.84	17	6.7	13	5.1	56	-	75.4
Opponents . 23	33	104	1343	44.6	5.76	8	3.4	25	10.7	80t	-	35.2

81.5

33.3

8-2-1, .800, SECOND, WESTERN DIVISION

Scoring

TD Ru Pa Rt PAT

FG S PTS

Head	Coach: Earl "Curly" Lambeau	GB	Орр	Attend	Site
S 27	Chicago Bears (GB)L	28	44	20,007	CtS
0 4	@ Chicago CardinalsW	17	13	24,897	CoP
0 11	Detroit Lions (Milw)W	38	7	19,500	SFP
0 18	Cleveland Rams (GB)W	45	28	12,847	CtS
0 25	@ Detroit LionsW	28	7	19,097	BrS
N 1	Chicago Cardinals (GB)W	55	24	14,782	CtS
N 8	@ Cleveland RamsW	30	12	16,473	LP
N 15	@ Chicago BearsL	7	38	42,787	WF
N 22	@ New York GiantsT	21	21	30,246	PG
N 29	@ Philadelphia Eagles W	7	0	13,700	SP
D 6	Pittsburgh Steelers (Milw) W	24	21	5,138	SFP
		300	215	219,474	
Home	• A-1 (72 274) Away • A-1-1 (147 200)				

Home: 4-1 (72,274) Away: 4-1-1 (147,200)

			(ЗB	O	рp
Total First D	Oowi	ns	1	76	1	47
Rushing				.65		79
Passing				.97		59
Penalty				.14		9
Total Net Ya	ards		37	790	30	77
Avg. Per Ga	me		34	4.5	279	9.7
Total Plays.			7	752	6	17
Avg. Per Pla	y			5.0	į	5.0
Net Yards F					15	50
Avg. Per Ga					140	0.9
Total Rushe					3	75
Net Yards P	assi	ing .	24	107	14	71
Avg. Per Ga					133	
Gross Yards						71
Att./Comple						
Completion						1.3
Had Interce						33
Yards Gaine						56
Punts/Avera					56/3	
Penalties/Ya					63/5	
Fumbles/Ba					22/	
Touchdown						28
Rushing				.10		14
Passing						8
Returns				3		6
By Quarter	Q1	Q2	Q3	Q4	OT	Pts
Packers	57	00		105	0	000
Opponents	45	61	43	66	0	215

Prir	mary Starte	ers
LE	J.Mason	
100	D.Hutson	
LT	B.Ray	
1991	E.Pannell	
LG	B.Kuusisto	
186	R.Letlow	
C	*B.Ingalls	
	C.Brock	
RG	C.Goldenberg	
RT	*P.Berezney	
RE	J.Carter (5)	
*J.S	tonebraker (2)	
	*E.Ohlgren (2)	
QB	L.Craig	
155	D.Weisgerber	
LHB	T.Canadeo	
500	C.Isbell	
RHB	J.Laws (5)	
	A.Uram (2)	
200	L.Brock (2)	
FB	*T.Fritsch	

Rushing No	Yds	Avg	Long	TD
*Fritsch74	323	4.4	55	0
Canadeo 89	272	3.1	50t	3
*Sample 57	255	4.5	31	4
L.Brock 95	237	2.5	24	2
Laws 29	100	3.4	17	0
Isbell 36	83	2.3	32	- 1
Uram24	75	3.1	8	0
Weisgerber 5	21	4.2	6	0
Hutson 3	4	1.3	-	0
*B.Kahler 8	4	0.5	13	0
Craig 2	0	0.0	9	0
Packers 422	1374	3.3	55	10
Opponents375	1550	4.1	54	14

Western Div. W	L	I	Pct	Pts	OP
Chi. Bears11	0	0	1.000	376	84
Green Bay 8	2	1	.800	300	215
Cleveland 5	6	0	.455	150	207
Chi. Cardinals 3	8	0	.273	98	209
Detroit 0	11	0	.000	38	263

Receiving	No	Yds	Avg	Long	TD
Hutson	. 74	1211	16.4	73t	17
Uram	. 21	420	20.0	64t	4
L.Brock	. 20	139	7.0	29	1
Canadeo	. 10	66	6.6	15	0
*Fritsch	9	60	6.7	21	0
Jacunski	8	125	15.6	49t	1
Mason	7	86	12.3	19	0
Riddick	6	104	17.3	24t	1
Laws	6	96	16.0	28	1
*Sample	6	35	5.8	10t	1
*B.Kahler	2	21	10.5	12	0
Carter	2	19	9.5	10t	1
Ranspot	1	25	25.0	25t	1
Packers	172	2407	14.0	73t	28
Opponents	100	1471	14.7	67t	8

* - rookie

Passing Att Cmp Yds Isbell 268 146 2021

Packers ... 330 172 2407

Opponents . 242 100 1471

Canadeo 59 24

Laws 3

007		tS	Hutson	17	0 1	7	0 33	3/34	1/4 0	138
397		οР	Uram	5		4	1	1/1	0/0 0	31
500		FP	*Sample	5	4		0	0.10	0	30
347 097		tS "C	L.Brock	3	2	1	0	2/2	0/1 0	20
782		rS tS	Canadeo *Fritsch	3	3	0	0	1/1	0 4/5 0	18 13
473		LP	C.Brock	1	0	0	1	1/1	4/5 0	6
787		VF	Carter	1	0	1	0		0	6
246		G	*Ingalls	1	0	0	1		0	6
700		SP	Isbell	1	1		0		0	6
138		FP	Jacunski	1	0		0		0	6
174		- 1	Laws	1	0	1	0		0	6
7/7		- 1	Ranspot	1	0	1	0		0	6
		_	Riddick	1	0	1	0		0	6
/g L	ong	TD	Weisgerbe		0	0	0	2/2	0/0 0	2
.4	55	0	Packers		10 2			9/40	5/10 0	
.1	50t	3	Opponents			8		7/28	6/7 1	
.5	31	4	Interception		No	_	Yds			<u>TD</u>
.5	24	2	Hutson				71 47	10.1		0
.4	17	0	Isbell C.Brock				25	7.8 4.2		0
.3	32	1					31	7.8		0
1.1	8	0	Goldenberg Laws				67	22.3		0
.2	-	0	L.Brock				32	16.0		0
.5 1.5	13	0	Uram				18	9.0		Ö
1.0	9	0	Canadeo .				35	35.0		0
.3	55	10	*Ingalls				23	23.0	23	1
.1	54	14	Tinsley			l	3	3.0		0
_			Packers .				352	10.7		1
37		<u>P</u> 84	Opponent	s	. 18	3	282	15.7	54t	2
		04	Punting	No	o Y	de	Αv	~ TD	In Lq	В
30	10 2	15								_
30 18		15 07	L.Brock	32	2 12	218	38.	ī -	- 52	2
15	50 2		L.Brock Canadeo .	32 18	2 12	218 345	38. 35.	1 - 8 -	- 52 - 47	0
15	50 2 98 2	07	L.Brock Canadeo . Isbell	32 18	2 12 3 6 4 1	218 345 141	38. 35. 35.	1 - 8 - 3 -	- 52 - 47 - 46	0
15	50 2 98 2 38 2	07 09 63	L.Brock Canadeo . Isbell *Fritsch	32	2 12 3 6 4 1 3 1	218 645 141 122	38. 35. 35. 40.	1 - 8 - 3 - 7 -	- 52 - 47 - 46 - 54	0 0 0
15 5 g <u>L</u>	50 2 98 2 38 2 ong	07 09 63 TD	L.Brock Canadeo . Isbell	32	2 12 3 6 4 1 3 1	218 645 141 122 43	38. 35. 35. 40. 43.	1 - 8 - 3 - 7 - 0 -	- 52 - 47 - 46	0 0 0 0
15 9 9 <u>L</u> 4	50 2 98 2 38 2 ong 73t	07 09 63 <u>TD</u> 17	L.Brock Canadeo . Isbell *Fritsch Starret	32	2 12 3 6 4 1 3 1 1 3 21	218 645 141 122 43 169	38. 35. 35. 40. 43.	1 - 8 - 3 - 7 - 0 - 4 -	- 52 - 47 - 46 - 54 - 43	0 0 0 0
15 9 9 <u>L</u> 4 7	50 2 98 2 38 2 ong 73t 54t	07 09 63 <u>TD</u> 17 4	L.Brock Canadeo . Isbell *Fritsch Starret Packers .	32	2 12 3 6 4 1 3 1 1 3 21 6 20	218 645 141 122 43 1 69	38. 35. 35. 40. 43. 37. 37.	1 - 8 - 3 - 7 - 0 - 4 - 0 -	- 52 - 47 - 46 - 54 - 43 - 54	0 0 0 0 2
15 9 9 <u>L</u> 4 7 0 6	50 2 98 2 38 2 ong 73t 54t 29	07 09 63 TD 17 4 1	L.Brock Canadeo . Isbell *Fritsch Starret Packers . Opponents	32 18 3 58 s56	2 12 3 6 4 1 3 1 6 20 Ret	218 645 141 122 43 1 69	38. 35. 35. 40. 43. 37. 37.	1 - 8 - 3 - 7 - 0 - 4 - 6 Avg	- 52 - 47 - 46 - 54 - 43 - 54 	0 0 0 0 2 1
15 9 <u>L</u> 4 7 0 6	50 2 98 2 38 2 ong 73t 64t 29	07 09 63 TD 17 4 1 0	L.Brock Canadeo . Isbell *Fritsch Starret Packers . Opponents	32 18 3 58 s56 ns. F	2 12 3 6 4 1 3 1 6 20 <u>Ret</u> .8	218 645 141 122 43 1 69	38. 35. 35. 40. 43. 37. Yds	1 - 8 - 3 - 7 - 0 - 4 - 0 - <u>8 Avg</u> 6 10.8	- 52 - 47 - 46 - 54 - 43 - 54 	0 0 0 2 1
15 9 L 4 7 0 6 7	50 2 98 2 38 2 ong 73t 54t 29	07 09 63 TD 17 4 1	L.Brock Canadeo . Isbell *Fritsch Starret Packers . Opponents Punt Return L.Brock Canadeo . Laws	32 18 3 58 s . 56 	2 12 3 6 4 1 3 1 6 20 6 20 .8 .7	218 645 141 122 43 169 FC	38. 35. 40. 43. 37. Yds 76	1 - 8 - 3 - 7 - 0 - 4 - 0 - 5 Avg 6 10.8	- 52 - 47 - 46 - 54 - 43 - 54 - 54 - 54 - 2 2 2 3 22 3 26) 15	0 0 0 2 1 <u>TD</u> 0 0
15 9 <u>L</u> 4 7 0 6 7	ong 73t 64t 29 15 21	07 09 63 TD 17 4 1 0	L.Brock Canadeo . Isbell *Fritsch . Starret Packers . Opponents Opponents	32 18 58 s . 56 	22 12 3 6 4 1 1 3 21 1 .8 .7 .7 .7	218 645 141 122 43 169 70 FC -	38. 35. 35. 40. 43. 37. Yds 56 56	1 - 8 - 3 - 7 - 0 - 4 - 0 - 6 10.8 6 10.8 6 8.0 7.1	- 52 - 47 - 46 - 54 54 54 1 Long 3 22 9 26 0 15 24	0 0 0 2 1 <u>TD</u> 0 0
15 9 9 4 1 0 0 6 7 6 3	ong 73t 64t 29 15 21 49t	07 09 63 TD 17 4 1 0 0	L.Brock Canadeo . Isbell *Fritsch . Starret Packers . Opponents	32 18 58 s56	22 12 3 6 4 1 1 3 21 1 8 20 Ret .7 .7 .7	218 645 141 122 43 169 FC - -	38. 35. 35. 40. 43. 37. 37. Yds 56 56 50	1 - 8 - 3 - 7 - 0 - 4 - 0 - 5 Avg 6 10.8 6 10.9 6 8.0 0 7.1	- 52 - 47 - 46 - 54 - 43 - 54 1 Long 3 22 9 26 0 15 24 0 31	0 0 0 2 1 <u>TD</u> 0 0 0
15 9 L 4 7 0 6 7 6 4 3 3 4	ong 73t 64t 29 15 21 49t 19	07 09 63 TD 17 4 1 0 0 1 0	L.Brock Canadeo . Isbell	32 18 58 58 58	2 12 3 6 4 1 1 1 3 21 6 20 8 .7 .7 .7 .1 .1	218 645 141 122 43 169 70 - - -	38. 35. 35. 40. 43. 37. Yds 86 56 56 31	1 - 8 - 3 - 7 - 0 - 4 - 0 - 6 10.8 6 10.9 6 10.9 1 31.0 1 14.0	- 52 - 47 - 46 - 54 - 43 - 54 	0 0 0 2 1 <u>TD</u> 0 0 0 0
15 9 L 4 7 6 7 6 4 3 3 8	50 2 98 2: 88 2 ong 73t 64t 29 15 21 49t 19 24t 28 10t	07 09 63 17 4 1 0 0 1 0 1	L.Brock Canadeo . Isbell	32 18 58 58 58	22 12 3 6 4 1 1 1 3 21 .8 .7 .7 .7 .1 .1	218 345 141 122 43 169 FC - - -	38. 35. 35. 40. 43. 37. Ydd 86 76 56 50 31	1 - 8 - 3 - 7 - 0 - 4 - 0 - 5 Avg 6 10.8 6 10.9 6 8.0 7.1 1 31.0 1 14.0 1 14.0 1 14.0	- 52 - 47 - 46 - 54 - 34 - 54 - 1 Long 3 22 3 26 3 15 1 24 3 31 3 14 3 14	0 0 0 2 1 <u>TD</u> 0 0 0 0
9 L 3 6 7 6 3 3 6 5 5	50 2 98 2 98 2 0000 73t 64t 29 15 21 49t 19 24t 28 10t	07 09 63 17 4 1 0 0 1 1 1 1	L.Brock Canadeo Isbell Fritsch Packers Opponents Punt Return L.Brock Canadeo Uram *Fritsch Isbell *B.Kahler Packers	32 18 58 s. 56 58	2 12 3 6 4 1 1 3 21 8 20 8 20 .7 .7 .7 .7 .1 .1	218 645 141 122 43 169 70 FC - - -	38. 35. 35. 40. 43. 37. 37. Yds 56 56 50 31 14 327	1 - 8 - 3 - 7 - 0 - 4 - 7 - 10.8 6 10	- 52 - 47 - 46 - 54 - 34 - 54 - 1 Long 3 22 3 26 3 15 1 24 3 31 1 14 2 31	0 0 0 2 1 1 <u>TD</u> 0 0 0 0 0 0
9 L 4 0 0 6 7 6 3 3 0 8 5 5 5	50 2 98 2 98 2 0000 73t 54t 29 15 21 49t 19 24t 28 10t 12	07 09 63 TD 17 4 1 0 0 1 1 1 1 0	L.Brock Canadeo Isbell *Fritsch Starret Packers Opponents Punt Return L.Brock Canadeo Laws Uram *Fritsch Isbell *B.Kahler Packers Opponent	32 18 58 58 58	2 12 3 6 4 1 1 3 21 6 20 .7 .7 .7 .1 .1 .1 32	218 645 141 122 43 169 70 	38. 35. 35. 40. 43. 37. Yds 86 56 56 31 14 327 396	11	- 52 - 47 - 46 - 54 - 43 - 54 	0 0 0 2 1 TD 0 0 0 0 0 0 0 0
9 L 4 0 0 6 7 6 3 3 0 8 5 5 0 2 6 6 7 6 6 7 6 8 7 6 7 6	50 2 98 2 988 2 0000 73t 64t 29 15 21 49t 19 24t 12 10t 25t	07 09 63 TD 17 4 1 0 0 1 1 1 0 1 1	L.Brock. Canadeo Isbell. *Fritsch. Starret. Packers. Opponents Punt Retur L.Brock. Canadeo Laws. Uram. *Fritsch. Isbell. *Bl.Kahler Packers. Opponents Kickoff Ret		2 12 3 6 4 1 1 1 3 21 8 21 .8 .7 .7 .7 .7 .1 .1 .1 .1 .1 .1 .32 .38	218 645 141 122 43 169 70 	38. 35. 40. 43. 37. Yds 86 56 56 31 14 327 396 Yds	1 - 1 - 2 - 3 - 3 - 3 - 3 - 3 - 3 - 3 - 3 - 3	- 52 - 47 - 46 - 54 - 43 - 54 1 Long 3 22 9 26 1 15 1 24 0 31 1 14 0 14 1 44 Long	0 0 0 2 1 TD 0 0 0 0 0 0 0 0 0
9 L 9 L 7 6 3 3 0 8 5 5 0 0 7 6 3 3 0 8 5 5 0 0 7 6 3 3 0 8 5 5 0 0 7 6 7 6 7 6 7 6 7 6 7 6 7 6 7 6 7 6	50 2: 98 2 2 000 2: 73t 64t 29 15 21 49t 19 24t 19 10t 12 10t 25t 73t	07 09 63 TD 17 4 1 0 0 1 1 0 1 1 1 2 8	L.Brock. Canadeo Isbell. Fritsch. Fritsch. Starret. Packers. Opponents Punt Return L.Brock. Canadeo Laws. Uram. Fritsch. Isbell. Bbell. Packers. Opponent Kickoff Ret L.Brock.		2 12 3 6 4 1 1 1 3 21 8 21 .8 .7 .7 .7 .7 .1 .1 .1 .1 .1 .1 .32 .38	218 645 141 122 43 169 070 FC 	38. 35. 40. 43. 37. 37. Yds 86 76 56 32 396 Yds 179	1 - 1 - 2 - 3 - 3 - 3 - 3 - 3 - 3 - 3 - 3 - 3	- 52 - 47 - 46 - 54 - 54 - 54 - 15 - 26 - 15 - 24 - 31 - 14 - 31 - 44 - 44 - 44 - 44 - 44 - 40 - 40	0 0 0 0 2 1 1 <u>TD</u> 0 0 0 0 0 0 0 0 0 0 0 0 0 0 0 0 0 0 0
9 L 9 L 7 6 3 3 0 8 5 5 0 0 7 6 3 3 0 8 5 5 0 0 7 6 7 6 7 6 7 6 7 6 7 6 7 6 7 6 7 6	50 2 98 2 988 2 0000 73t 64t 29 15 21 49t 19 24t 12 10t 25t	07 09 63 TD 17 4 1 0 0 1 1 1 0 1 1	L.Brock Canadeo Isbell *Fritsch Starret Packers Opponents Punt Return L.Brock Canadeo Laws Uram *Fritsch Isbell *B.Kahler Packers Opponent Kickoff Ret L.Brock Uram		2 12 12 12 13 14 14 15 16 16 16 16 16 16 16 16 16 16 16 16 16	218 645 141 122 43 169 70 	38. 35. 40. 43. 37. Yds 86 56 56 31 14 327 396 Yds	1 - 1 - 2 - 3 - 3 - 3 - 3 - 3 - 3 - 3 - 3 - 3	- 52 - 47 - 46 - 54 - 54 - 54 - 15 - 22 - 31 - 15 - 24 - 31 - 14 - 14 - 14 - 15 - 15 - 15 - 15 - 16 - 17 - 18 - 18 - 18 - 18 - 18 - 18 - 18 - 18	0 0 0 2 1 TD 0 0 0 0 0 0 0 0 0
9 L 9 L 7 6 3 3 0 8 5 5 0 0 7 6 3 3 0 8 5 5 0 0 7 6 3 3 0 8 5 5 0 0 7 6 7 6 7 6 7 6 7 6 7 6 7 6 7 6 7 6	50 2: 98 2 2 000 2: 73t 64t 29 15 21 49t 19 24t 19 10t 12 10t 25t 73t	07 09 63 TD 17 4 1 0 0 1 1 0 1 1 1 2 8	L.Brock. Canadeo Isbell. Fritsch. Fritsch. Starret. Packers. Opponents Punt Return L.Brock. Canadeo Laws. Uram. Fritsch. Isbell. Bbell. Packers. Opponent Kickoff Ret L.Brock.		2 12 12 12 13 14 14 15 15 16 16 16 16 16 16 16 16 16 16 16 16 16	218 645 141 122 43 169 70 	38. 35. 40. 43. 37. 37. Yds 86 50 314 14 327 396 Yds 179 208	1 - 8 - 7 - 7 - 7 - 7 - 7 - 7 - 7 - 7 - 7	- 52 - 47 - 46 - 54 - 43 - 54 - 22 3 26 3 26 3 15 24 3 31 1 44 2 31 4 44 2 6 9 8t 35	0 0 0 0 2 1 1 <u>TD</u> 0 0 0 0 0 0 0 0 0 0 0 0 0
9 L 9 L 7 6 3 3 0 8 5 5 0 0 7 6 3 3 0 8 5 5 0 0 7 6 3 3 0 8 5 5 0 0 7 6 7 6 7 6 7 6 7 6 7 6 7 6 7 6 7 6	50 2: 98 2 2 000 2: 73t 64t 29 15 21 49t 19 24t 19 10t 12 10t 25t 73t	07 09 63 TD 17 4 1 0 0 1 1 0 1 1 1 2 8	L.Brock. Canadeo Isbell. *Fritsch. Starret. Packers. Opponents Laws. Uram *Fritsch. Isbell *Bbell *Bbell LBrock. Canadeo Laws. Uram *Canadeo Laws. Uram *Britsch. Isbell *B.Kahler Packers. Opponent Kickoff Ret L.Brock. Uram Canadeo Isbell *Sample.		2 12 3 6 4 1 3 1 1 3 21 8 20 8 20 8 20 7 .7 .7 .1 .1 .1 .1 .1 .1 .1 .1 .1 .1 .1 .1 .1	218 645 141 122 43 169 70 	38. 35. 40. 43. 37. 74. 86. 76. 56. 56. 32. 396. Yds. 179. 208. 137. 63. 91.	1	- 52 - 47 - 46 - 54 - 54 - 54 - 54 - 1 Long 3 22 0 15 0 15 0 14 2 31 1 44 Long 26 98t 35 17 35	0 0 0 0 2 1 TD 0 0 0 0 0 0 0 0 0 0 0 0 0 0 0 0 0 0
9 L 9 L 7 6 3 3 0 8 5 5 0 0 7 6 3 3 0 8 5 5 0 0 7 6 3 3 0 8 5 5 0 0 7 6 7 6 7 6 7 6 7 6 7 6 7 6 7 6 7 6	50 2: 98 2 2 000 2: 73t 64t 29 15 21 49t 19 24t 19 10t 12 10t 25t 73t	07 09 63 TD 17 4 1 0 0 1 1 0 1 1 1 2 8	L.Brock. Canadeo Isbell *Fritsch. *Fritsch. Starret. Packers. Opponents Punt Retur L.Brock. Canadeo Laws Uram *Fritsch. Isbell *B.Kahler Packers. Opponent Kickoff Ret L.Brock. Uram. Canadeo Isbell *Sample Craig		2 12 12 13 6 14 1 1 1 1 1 1 1 1 1 1 1 1 1 1 1 1 1	218 645 141 122 43 169 70 	38. 35. 40. 43. 37. Yds 86 56 56 56 579 208 137 63 91 24	1 - 88 - 33 - 7 - 64 - 64 - 65 6 10.8 6 6 10.8 6 6 10.8 6 6 10.8 6 6 10.8 6 6 10.8 6 6 10.8 6 6 10.8 6 6 10.8 6 6 10.8 6	- 52 - 47 - 46 - 54 - 54 - 54 - 15 - 18 - 20 - 10 - 10 - 10 - 10 - 10 - 10 - 10 - 1	0 0 0 0 2 1 TD 0 0 0 0 0 0 0 0 0 0 0 0 0 0 0 0 0 0
9 L 9 L 7 6 3 3 0 8 5 5 0 0 7 6 3 3 0 8 5 5 0 0 7 6 3 3 0 8 5 5 0 0 7 6 7 6 7 6 7 6 7 6 7 6 7 6 7 6 7 6	50 2: 98 2 2 000 2: 73t 64t 29 15 21 49t 19 24t 19 10t 12 10t 25t 73t	07 09 63 TD 17 4 1 0 0 1 1 0 1 1 1 2 8	L.Brock. Canadeo Isbell. *Fritsch. Starret. Packers. Opponents Punt Retur L.Brock. Canadeo Laws. Uram. *Fritsch. Isbell. *Bl.Kahler Packers. Opponent Kickoff Ret L.Brock. Uram. *Canadeo L.Brock. *Sample Craig. *Sample Craig.		2 12 12 12 13 14 15 15 16 16 16 16 16 16 16 16 16 16 16 16 16	218 645 141 122 43 169 FC 	38. 35. 40. 43. 37. Yds 86 56 56 56 579 208 137 63 91 24 43	1 - 8 - 3 - 3 - 7 - 9 - 9 - 9 - 9 - 9 - 9 - 9 - 9 - 9	- 52 - 47 - 46 - 54 - 54 - 54 - 54 - 12 - 12 - 12 - 13 - 14 - 14 - 14 - 14 - 14 - 14 - 14 - 14	0 0 0 2 1 1 <u>TD</u> 0 0 0 0 0 0 0 0 0 0 0 0 0 0 0 0 0 0 0
9 L 9 L 7 6 3 3 0 8 5 5 0 0 7 6 3 3 0 8 5 5 0 0 7 6 3 3 0 8 5 5 0 0 7 6 7 6 7 6 7 6 7 6 7 6 7 6 7 6 7 6	50 2: 98 2 2 000 2: 73t 64t 29 15 21 49t 19 24t 19 10t 12 10t 25t 73t	07 09 63 TD 17 4 1 0 0 1 1 0 1 1 1 2 8	L.Brock. Canadeo Isbell. *Fritsch. Starret. Packers. Opponents Laws. Uram. *Fritsch. Isbell. *Bock. Canadeo Laws. Uram. *Kritsch. Laws. Uram. *Shaller Packers. Opponent Kickoff Ret L.Brock. Uram. *Canadeo Lisbell. *Shaller *Shal		2 12 12 12 13 14 15 15 16 16 16 16 16 16 16 16 16 16 16 16 16	218 645 141 122 43 169 FC 	38. 35. 40. 43. 37. Yds 86 56 56 56 31 14 179 208 137 63 91 24 43 36	1 - 8 - 3 - 3 - 7 6 - 7 6 - 7 6 - 7 7 7 - 7	- 52 - 47 - 46 - 54 - 54 - 54 - 54 - 15 - 12 - 26 - 31 - 31 - 44 - 23 - 31 - 35 - 35 - 35 - 35 - 35 - 35 - 35 - 35	0 0 0 2 1 1 <u>TD</u> 0 0 0 0 0 0 0 0 0 0 0 0 0 0 0 0 0 0 0
9 L 9 L 7 6 3 3 0 8 5 5 0 0 7 6 3 3 0 8 5 5 0 0 7 6 3 3 0 8 5 5 0 0 7 6 7 6 7 6 7 6 7 6 7 6 7 6 7 6 7 6	50 2: 98 2 2 000 2: 73t 64t 29 15 21 49t 19 24t 19 10t 12 10t 25t 73t	07 09 63 TD 17 4 1 0 0 1 1 0 1 1 1 2 8	L.Brock. Canadeo Isbell *Fritsch. *Fritsch. Starret. Packers. Opponents Punt Retur L.Brock. Canadeo Laws Uram *Fritsch. Isbell *B.Kahler Packers. Opponent Kickoff Ret L.Brock. Uram. Canadeo Isbell *		2 12 12 12 13 14 14 15 15 16 16 16 16 16 16 16 16 16 16 16 16 16	218 645 141 122 43 169 70 	38. 35. 40. 43. 37. Yds 86 56 56 56 31 14 179 208 137 63 91 24 43 36 7	1 - 88 - 33 - 30 - 30 - 30 - 30 - 30 - 30	- 52 - 47 - 46 - 43 - 54 - 12 - 12 - 13 - 14 - 14 - 15 - 14 - 15 - 16 - 16 - 16 - 16 - 16 - 16 - 16 - 16	0 0 0 0 2 1 TD 0 0 0 0 0 0 0 0 0 0 0 0 0 0 0 0 0 0
9 L 9 L 7 6 3 3 0 8 5 5 0 0 7 6 3 3 0 8 5 5 0 0 7 6 3 3 0 8 5 5 0 0 7 6 7 6 7 6 7 6 7 6 7 6 7 6 7 6 7 6	50 2: 98 2 2 000 2: 73t 64t 29 15 21 49t 19 24t 19 10t 12 10t 25t 73t	07 09 63 TD 17 4 1 0 0 1 1 0 1 1 1 2 8	L.Brock. Canadeo Isbell. *Fritsch. Starret. Packers. Opponents L.Brock. Canadeo Luws. 'Fritsch. Isbell. *Fritsch. Isbell. *Beraney. Canadeo L.Brock. Canadeo L.Brock. Canadeo L.Brock. Canadeo L.Brock. Canadeo L.Brock. Canadeo L.Brock. Canadeo Laws. *Sample Craig. *Fritsch. Laws. *Brezeney. Packers.		2 12 12 12 13 14 14 15 15 16 16 16 16 16 16 16 16 16 16 16 16 16	218 645 141 122 43 169 70 	38. 35. 40. 43. 37. 37. Yds 86 76 56 50 31 14 14 327 63 396 179 208 137 63 36 7 788	1 - 88 - 33 - 33 - 34 - 34 - 34 - 34 - 34	- 52 - 47 - 46 - 54 - 54 - 54 - 54 - 54 - 54 - 54 - 54	0 0 0 0 2 1 TD 0 0 0 0 0 0 0 0 0 0 0 0 0 0 0 0 0 0
15 9 L 16 9 9 9 9 9 9 9 9 9 9 9 9 9 9 9 9 9 9	50 2 98 2 98 2 0000 73t 64t 19 24t 28 10t 10t 12 10t 73t 73t	07 09 63 TD 17 4 1 0 0 0 1 1 1 0 1 1 2 8 8	L.Brock. Canadeo Isbell. *Fritsch. *Fritsch. Packers. Opponents Punt Retur L.Brock. Canadeo Laws. 'Fritsch. Isbell. *Fritsch. Isbell. *Boponents Kickoff Ret L.Brock. Uram. *Sample. Canadeo Isbell. *Sample. *Fritsch. Laws. *Packers. Opponents *Sample. *Packers. Opponents *Sample.		2 12 12 12 13 14 14 15 15 16 16 16 16 16 16 16 16 16 16 16 16 16	218 645 141 122 43 169 70 FC 	38. 35. 40. 43. 37. 37. Yds 86 76 56 50 39 208 137 63 91 24 43 36 7 788 050	1	- 52 - 47 - 46 - 54 - 33 - 54 - 14 - 23 - 14 - 24 - 15 - 24 - 35 - 35	0 0 0 0 2 1 1 0 0 0 0 0 0 0 0 0 0 0 0 0
15 94 16 16 16 16 16 16 16 16 16 16 16 16 16	50 2: 98 2: 98 2: 90 2: 90 3: 91 3: 91 49: 91 49: 91 49: 91 19: 92 4: 93 19: 94 19: 95 19: 96 73: 97 3: 97 4: 97 4: 97 4: 97 4: 97 5: 97 07 09 63 TD 17 4 1 0 0 1 1 1 1 28 8	L.Brock. Canadeo Isbell. *Fritsch. Starret. Packers. Opponents Punt Return L.Brock. Canadeo Laws. Uram. *Bisbell. *Bisbell. *Bisbell. *Canadeo Laws. *Sample Canadeo Lisbell. *Sample Craig. *Sample Craig. *Sample Craig. *Sample Craig. *Sample Craig. *Sample Craig. *Berezney. *Berezney. *Boponent Katt TD TD		2 12 12 12 13 14 14 15 15 16 16 16 16 16 16 16 16 16 16 16 16 16	218 345 141 122 43 169 70 FC 	38. 35. 40. 43. 37. Ydd 86 76 56 50 31 14 12 32 396 Yds 179 208 137 63 91 24 43 36 7 788 050	1 - 88 - 78 - 78 - 78 - 78 - 78 - 78 - 7	- 52 - 47 - 46 - 34 - 54 - 54 - 24 3 22 3 22 3 26 3 14 2 31 3 14 4 44 4 49 2 31 17 35 16 7 98t 8 7 98t 8 8t 8 7 98t 8 8t 8 7 98t 8 8t 8 7 98t 8 8t 8 7 98t 8 8t 8 7 98t 8 8t 8 8t 8 8t 8 9t 8 10 8 10	0 0 0 0 2 1 1 0 0 0 0 0 0 0 0 0 0 0 0 0	
15 94 5 6 7 6 3 3 4 5 5 5 6 6 7 6 6 7 6 6 7 6 6 7 6 6 7 6 6 7 6 6 7 6 6 7 6 6 7 6 6 7 6 6 7 6 6 7 6 6 7 6 7 6 6 7	50 2: 98 2 98 2 900g 734 229 15 21 49t 19 24t 12 10t 25t 73t 67t	07 09 63 TD 17 4 1 0 0 0 1 1 1 0 1 1 2 8 8	L.Brock. Canadeo Isbell		2 12 12 12 13 14 14 15 15 16 16 16 16 16 16 16 16 16 16 16 16 16	218 345 141 122 43 169 70 FC 	38. 35. 35. 40. 43. 37. Yds 86 56 56 56 31 14 14 327 63 63 179 208 137 63 36 7 788 050 ½ 1 2 4 3 36 7 788 050	1	- 52 - 47 - 46 - 54 - 43 - 54 - 10ng - 26 - 26 - 21 - 24 - 31 - 14 - 44 - 31 - 16 - 23 - 35 - 17 - 35 - 18 - 7 - 98t - 85 - 85	0 0 0 0 2 1 1 0 0 0 0 0 0 0 0 0 0 0 0 0
15 9 L S S S S S S S S S S S S S S S S S S	50 2: 98 2: 98 2: 90 2: 90 3: 91 3: 91 49: 91 49: 91 49: 91 19: 92 4: 93 19: 94 19: 95 19: 96 73: 97 3: 97 4: 97 4: 97 4: 97 4: 97 5: 97 07 09 63 TD 17 4 1 0 0 1 1 1 1 1 28 8	L.Brock. Canadeo Isbell. *Fritsch. *Fritsch. Packers. Opponents Punt Retur L.Brock. Canadeo L.Brock. Canadeo Laws. *Fritsch. Isbell. *Fritsch. Isbell. *Brock. Canadeo Canadeo Canadeo Laws. *Britsch. Laws. *Britsch. *Fritsch. Lavs. *Packers. Opponent Kickoff Ret L.Brock. *Canadeo Isbell. *Sample Craig. *Fritsch. Laws. *Serezney. *Packers. Opponent Kut TD TD Td Td Td Td Td Td Td Td		2 12 3 6 4 1 1 1 1 21 3 21 8 27 7 7 7 .7 .1 1 .1 1 32 38 No 3	218 345 441 122 43 169 70 FC 	38. 35. 35. 40. 43. 37. 37. Yds 86 56 56 33 14 14 327 63 91 24 43 36 7 788 050 ½ 2 738 3 3	1	- 52 - 47 - 54 - 43 - 54 - 11 - 12 - 12 - 13 - 14 - 14 - 15 - 15	0 0 0 0 2 1 1 TD 0 0 0 0 0 0 0 0 0 0 0 0 0 0 0 0 0 0	

310 40.7

52.1

41.3

6.08

7.29 28 8.5 18 5.5 73t

8 3.3 33 13.6 67t

2 76 66.7

1943 7-2-1, .778, SECOND, WESTERN DIVISION

Head	Coach: Earl "Curly" Lambeau	GB	Opp	Attend	Site	Scoring	TD F	Ru Pa	Rt	PAT	FG S PTS	ò
S 26	Chicago Bears (GB)T	21	21	23,675	CtS	Hutson	12	0 11	1	36/36	3/5 0 117	7
0 3	@ Chicago CardinalsW	28	7	15,563	CoP	Canadeo	5	3 2	0		0 30)
0 10	Detroit Lions (GB)W	35	14	21,396	CtS	*Comp	4	3 0	1		0 24	ļ
0 17	Washington Redskins (Milw)L	7	33	23,058	SFP	Fritsch	4	4 0	0	0/0	0/2 0 24	ļ
0 24	@ Detroit LionsW	27	6	41,463	BrS	L.Brock	3	2 1	0		0 18	3
0 31	@ New York GiantsW	35	21	46,208	PG	Jacunski	3	0 3	0		0 18	3
N 7	@ Chicago BearsL	7	21	43,425	WF	Mason	2	0 2	0		0 12)
N 14	Chicago Cardinals (Milw)W	35	14	10,831	SFP	Uram	2	0 2	0		0 12)
N 21	@ Brooklyn DodgersW	31	7	18,992	EF	*Falkensteir	a 1	1 0	0		0 6	ò
*N 28	New London (Conn.) Diesels					Adams	0	0 0	0	0/0	1/6 0 3	3
	(@ Bristol, Conn.) W	62	14	10,000	MF	*Sorenson	0	0 0	0	0/0	0/2 0 0)
D 5	@ Phil-Pitt Steagles (@ Phil.) W	38	28	34,294	SP	Packers	36	13 21	2	36/36	4/15 0 264	ļ
		264	172	278,905		Opponents	25	9 16	0	22/24	0/3 1 172	2
Home	e: 2-1-1 (78,960) Away: 5-1 (199,945)					Interceptio	ns	No	Y	ds Avo	Long TD	<u>)</u>

Scoring	TD	Ru	<u>Pa</u>	Rt	PAT	FG S	PTS
Hutson	12	0	11	1	36/36	3/5 0	117
Canadeo	5	3	2	0		0	30
*Comp	4	3	0	1		0	24
Fritsch	4	4	0	0	0/0	0/2 0	24
L.Brock	3	2	1	0		0	18
Jacunski	3	0	3	0		0	18
Mason	2	0	2	0		0	12
Uram	2	0	2	0		0	12
*Falkenstei	n 1	1	0	0		0	6
Adams	0	0	0	0	0/0	1/6 0	3
*Sorenson	0	0	0	0	0/0	0/2 0	0
Packers	36	13	21	2	36/36	4/15 0	264
Opponents	25	9	16	0	22/24	0/3 1	172

149 14.9

197 24.6

67 9.6

61 15.3

40 20.0

37 18.5

15 7.5

6 3.0

9 9.0

8 8.0

7 7.0

35 1

84t 1

17 0

41 0

22 0 30

15 0

> 9 0

8 0

7 0

19 0

32 0

n

0

*Comp 10

Hutson 8

Laws 7 C.Brock 4

Uram.....2

 $Goldenberg \dots \dots 2$

Canadeo2

*Fries 2

L.Brock 1

Tinsley 1

Jacunski 1

	0
GB	Opp
Total First Downs 134	122
Rushing60	62
Passing 66	56
Penalty8	4
Total Net Yards 3351	2707
Avg. Per Game 335.1	270.7
Total Plays650	592
Avg. Per Play 5.2	4.6
Net Yards Rushing 1442	1112
Avg. Per Game 144.2	111.2
Total Rushes 397	350
Net Yards Passing1909	1420
Avg. Per Game 190.9	142.0
Gross Yards1909	1420
Att./Completions 253/114	242/111
Completion Pct 45.1	45.9
Had Intercepted 19	42
Yards Gained/Laterals0	175
Punts/Average 52/36.0	55/36.7
Penalties/Yards 52/403	51/391
Fumbles/Ball Lost 15/6	22/9
Touchdowns36	25
Rushing13	9
	16
Passing	0
netuins	U

Rushing No	Yds	Avq	Long	TD
Canadeo94	489	5.2	35t	3
Laws 43	232	5.4	31	0
*Falkenstein 58	198	3.4	59	1
*Comp77	182	2.4	27	3
Fritsch54	169	3.1	14	4
L.Brock 45	67	1.5	9	2
Uram15	53	3.5	9	0
Hutson 6	41	6.8	16	0
Kahler 1	5	5.0	5	0
Craig 1	3	3.0	3	0
Lankas2	2	1.0	1	0
Starret1	1	1.0	1	0
Packers 397	1442	3.6	59	13
Opponents350	1112	3.2	47	10

 Western Div.
 W
 L
 T
 Pct
 Pts
 OP

 Chi. Bears.....8
 1
 1
 .889
 303
 157
 Green Bay. . 7 2 1 .778 264 172

Detroit 3 6 1 .333 178 218

95 238

Chi. Cardinals . . 0 10 0 .000

Starret		. 1	4	4.0	4	0
Flowers		. 1	0	0.0	0	0
Packers		42	616	14.7	84t	2
Opponents.		19	188	9.9	24	0
Punting	No	Yds	Avg	TB	In Lg	В
L.Brock	32	1164	36.4	-	- 72	1
*Comp	12	453	37.8	-	- 46	0
Fritsch	. 5	151	30.2	-	- 47	0
Canadeo	. 3	102	34.0	-	- 39	0
Packers	52	1870	36.0	-	- 72	1
Opponents.	55	2017	36.7	-		-

Punt Returns Ret FC Yds Avg Long TD

L.Brock 8 - 126 15.8

By Quarter	Q1	Q2	Q3	Q4	ОТ	Pts
Packers	80	62	56	66	0	264
Opponents	47	28	34	63	0	172

Receiving No	Yds	Avgl	Long	TD
Hutson 47	776	16.5	79t	11
Jacunski 24	528	22.0	86t	3
Uram10	212	21.2	51	2
Mason8	107	13.4	21	2
Evans 8	71	8.9	13	0
Laws 5	33	6.6	22	0
L.Brock 4	57	14.3	32	1
*Falkenstein 3	39	13.0	18	0
Canadeo3	31	10.3	13t	2
Fritsch2	55	27.5	32	0
Packers 114	1909	16.7	86t	21
Opponents 111	1420	12.8	66t	15

* - rookie

E.B. 0011		0		-	-
Canadeo 8	-	93	11.6	22	0
Uram5	-	48	9.6	17	0
*Comp 1	-	20	20.0	20	0
Packers 32	-	371	11.6	32	0
Opponents28	-	330	11.8	22	0
W. I. W. D. I. I. I.					
Kickoff Returns No		Yas	Avg	Long	TD
Canadeo 10		242	24.2	43	0
L.Brock 5		112	22.4	40	0
*Comp4		81	20.3	24	0
Fritsch4		99	24.8	32	0
*Falkenstein 2		47	23.5	24	0
Laws 2		47	23.5	24	0
Jacunski 1		33	33.0	33	0
Packers 28		661	23.6	43	0
Opponents31		606	19.5	37	0

Pri	mary Starte	ers
LE	D.Hutson	
LT	B.Ray	
LG	B.Kuusisto	
C	C.Brock	
	B.Flowers	
RG	C.Goldenberg	
2.0	P.Tinsley	
RT	P.Berezney	
100	C.Adams	
RE	H.Jacunski	
QB	L.Craig	
LHB	T.Canadeo	
RHB	L.Brock	
FB	T.Fritsch	
7	*T.Falkenstein	

Passing At	Cmp	Yds	Cmp%	Yds/Att	TD	TD%	Int	Int%	LG	Sck Yds	Rtng
Canadeo 129	56	875	43.4	6.78	9	7.0	12	9.3	51	-	51.0
*Comp 92	46	662	50.0	7.20	7	7.6	4	4.3	79	-	81.0
L.Brock 22	9	274	40.9	12.45	3	13.6	1	4.5	86t	-	108.7
Uram6	2	60	33.3	10.00	1	16.7	1	16.7	48	-	71.5
Hutson 4	1	38	25.0	9.50	1	25.0	1	25.0	38	-	66.7
Packers 253	114	1909	45.1	7.55	21	8.3	19	7.5	86t	-	67.4
Opponents . 242	111	1420	45.9	5.87	16	6.2	42	17.4	66t	-	47.2

4 2 2 0

3 2 1 0

2 0 0 2

Opponents 20 8 11 1 18/19

Schwammel 0 0 0 0

Fritsch.....6

Comp6

Hutson 4

*Duhart.....4

Laws 3

*Bilda 1

Craig 1

Wehba.....1

C.Brock 1

Packers 29

Opponents....24

Fritsch....10

Starret.....2

*Perkins 1

Punting No Yds Avg TB L.Brock . . . 14 491 35.1

Canadeo . . . 13 479 36.8

*McKay.....8 297 37.1

Packers . . . 48 1772 36.9

Opponents . 57 2092 36.7

*Perkins 2

9 0 9 0 31/33

5 3 2 0

5 4 0 1

4 3 1 0

2 2 0 0

0 0 0 0

34 16 15 3 32/34

Interceptions No Yds Avg Long TD

1/1 0/1 0

0/0 0/1 0 n

115 19.2

54 9.0

50 12.5

36 12.0

123 61.5

25 25 0

20 20.0

1 1.0 1 0

408 40.8

66 33.0

31 31.0

484 16.7

344 14.3

7.0 7 0

23 5.8 14 0

FG S PTS

0/3 0 85

0 24

n 18

0 12

0 12

0/5 1 238

1/2 0 141

50t

43 0

43 0

83t 2

25 n

20 0

83t 3

48 In Lg B

- 50 - 46 0

- 54 0

- 31

- 73 0

- 55 0

n

0 - 55 - 43 Ω

0

0

0 30 0 30

0 24

1

	8-2-0, .800, FIRST,	WES	TER	RN DIVI	SION	194
Head	Coach: Earl "Curly" Lambeau	GB	Орр	Attend	Site	Scoring T
S 17	Brooklyn Tigers (Milw)W	14	7	12,994	SFP	Hutson
S 24	Chicago Bears (GB)W	42	28	24,362	CtS	L.Brock
0 1	Detroit Lions (Milw)	27	6	18,556	SFP	Fritsch
0 8	Card-Pitt (GB)W	34	7	16,535	CtS	*Duhart
*014	Philadelphia Éagles					Laws
100	(@ Nashville)L	13	38	20,000	DF	Comp
0 22	Cleveland Rams (GB)W	30	21	18,780	CtS	*Perkins
0 29	@ Detroit Lions	14	0	30,844	BrS	Starret
N 5	@ Chicago BearsL	0	21	45,553	WF	Sorenson
N 12	@ Cleveland Rams	42	7	17,166	CMS	Schwammel
N 19	@ New York GiantsL	0	24	56,481	PG	Packers 3
N 26	@ Card-Pitt (@ Chicago)W	35	20	7,158	CoP	Opponents 2
	: 5-0 (91,227) Away: 3-2 (157,202)	238	141	248,429		Interception Fritsch
	@ New York GiantsW	14	7	46,016	PG	Comp Hutson *Duhart

Rushing

Fritsch...

<u>GB</u>	Орр
Total First Downs 147	114
Rushing70	56
Passing	49
Penalty14	9
Total Net Yards 3024	2417
Avg. Per Game 302.4	241.7
Total Plays648	583
Avg. Per Play 4.7	4.1
Net Yards Rushing 1517	1130
Avg. Per Game 151.7	113.0
Total Rushes 395	357
Net Yards Passing 1471	1229
Avg. Per Game 147.1	122.9
Gross Yards1471	1229
Att./Completions 253/105	226/89
Completion Pct 41.5	39.4
Had Intercepted 24	29
Yards Gained/Laterals 36	58
Punts/Average 48/36.9	57/36.7
Penalties/Yards 62/558	88/700
Fumbles/Ball Lost 11/7	25/13
Touchdowns34	20
Rushing16	8
Passing	11
Returns	1

By Quarter	Q1	Q2	Q3	Q4	OT Pts
Packers	56	77	41	64	0 238
Opponents	34	27	38	42	0 141

Prim	ary Starter	'S
LE	D.Hutson	
LT	M.Croft	
	B.Ray	
LG	G.Sorenson	
	B.Kuusisto	
C	C.Brock	
	B.Flowers	
RG	P.Tinsley	
	G.Sorenson	
RT	P.Berezney	
A	.Schwammel	
RE	H.Jacunski	
QB	L.Craig	
LHB	I.Comp	
RHB	L.Brock	
100	J.Laws	
FB	T.Fritsch	

	34			10	4
*Perkins	58	207	3.6	26	0
L.Brock	36	200	5.6	42t	3
Laws	45	200	4.4	20	3
*Duhart	51	183	3.6	16	2
Canadeo	31	149	4.8	34	0
Comp	52	134	2.6	28	2
Hutson	12	87	7.3	27	0
Starret	10	21	2.1	8	2
*McKay	5	12	2.4	11	0
Urban	1	2	2.0	2	0
Packers	. 395	1517	3.8	42t	16
Opponents	. 357	1130	3.2	75t	8
Western Div.	w	LT	Pct	Pts	OP I
Western Div.		<u>L T</u>	Pct .800	Pts 238	<u>OP</u> 141
Green Bay.	. 8	2 0		Pts 238 258	_
Green Bay. Chi. Bears	. 8 6	2 0 .	.800	238	141
Green Bay. Chi. Bears Detroit	. 8 6	2 0 . 3 1 3 1	. 800 .667	238 258	1 41 172 151
Green Bay. Chi. Bears Detroit Cleveland	. 8 6 6	2 0 . 3 1 3 1 6 0	.800 .667	238 258 216	141 172
Green Bay. Chi. Bears Detroit	. 8 6 6	2 0 . 3 1 3 1 6 0	. 800 .667 .667 .400	238 258 216 188	141 172 151 224
Green Bay. Chi. Bears Detroit Cleveland	. 8 6 6	2 0 . 3 1 3 1 6 0	. 800 .667 .667 .400	238 258 216 188	141 172 151 224
Green Bay. Chi. Bears Detroit Cleveland Card-Pitt	. 8 6 6	2 0 . 3 1 3 1 6 0 0 0	. 800 .667 .667 .400	238 258 216 188 108	141 172 151 224 328
Green Bay. Chi. Bears Detroit Cleveland Card-Pitt	. 8 6 6 4 0 1	2 0 . 3 1 3 1 6 0 0 0	.667 .667 .400 .000	238 258 216 188 108	141 172 151 224 328

. 94 322 3.4 18 4

No Yds Avg Long TD

Receiving	No	Yds	Avg	Long	TD
Hutson	58	866	14.9	55t	9
*Duhart	9	176	19.6	32	2
Jacunski	9	151	16.8	48	0
Laws	7	61	8.7	29t	1
Wehba	6	67	11.2	17	0
L.Brock	4	74	18.5	52t	2
Fritsch	3	5	1.7	13	0
Craig	2	17	8.5	9	0
Comp	2	16	8.0	11t	- 1
Canadeo	1	12	12.0	12	0
Urban	1	10	10.0	10	0
Mason	1	9	9.0	9	0
Starret	1	6	6.0	6	0
*Perkins	1	1	1.0	1	0
Packers	105	1471	14.0	55t	15
Opponents.	. 89	1224	13.8	72t	11

				I					
				24	Punt Returns Ret F	C Yd	s Avg	Long	TD
 .01	00.	.000	108 3	28	Laws 15	- 11	8 7.9	23	0
					L.Brock 4	- 3	6 9.0	22	0
					*Duhart3	- 3	2 10.7	18	0
No			Long	<u>TD</u>	Comp2	- 3	2 16.0	18	0
	866	14.9		9	*McKay2	- 1	9 9.5	17	0
 9	176	19.6	32	2	Canadeo 1	-	4 4.0	4	0
 9	151	16.8	48	0	Packers 27	- 24	1 8.9	23	0
 7	61	8.7	29t	1	Opponents18	- 19	2 10.7	20	0
 6	67	11.2	17	0	- - - - - - - - - - - - - -				-
 4	74	18.5	52t	2					
 3	5	1.7	13	0	Kickoff Returns No	Yds	Avg	Long	TD
 2	17	8.5	9	0	Fritsch11	288	26.2	44	0
 2	16	8.0	11t	1	Laws 8	132	16.5	25	0
 1	12	12.0	12	0	L.Brock 2	41	20.5	21	0
	10	10.0	10	0	Comp2	35	17.5	18	0
	9	9.0	9	0	*Perkins 2	34	17.0	18	0
	6	6.0	6	0	Canadeo 1	12	12.0	12	0
	1	1.0	1	0	Craig 1	17	17.0	17	0
	1471			15	*Duhart1	18	18.0	18	0
	1224			11	Starret 1	13	13.0	13	0
 00	1227			• •	Urban 1	20	20.0	20	0
					Packers 30	610	20.3	44	0
					Opponents34	806	23.7	44	0
		* — n	ookie						

Passing	Att	Cmp	Yds	Cmp%	Yds/Att	TD	TD%	Int	Int%	LG	Sck Yds	Rtng
Comp	177	80	1159	45.2	6.55	12	6.8	21	11.9	55t	-	50.0
L.Brock	. 21	5	94	23.8	4.48	2	9.5	0	0.0	48	-	77.5
Canadeo	. 20	9	89	45.0	4.45	0	0.0	0	0.0	51	-	58.1
*McKay	. 14	6	72	42.9	5.14	1	7.1	2	14.3	26t	-	43.5
*Duhart	. 13	4	42	30.8	3.23	0	0.0	0	0.0	12	-	41.2
Laws	4	- 1	15	25.0	3.75	0	0.0	1	25.0	15	-	3.1
Hutson	3	0	0	0.0	0.00	0	0.0	0	0.0	0	-	39.6
*Bilda	1	0	0	0.0	0.00	0	0.0	0	0.0	0	-	39.6
Packers	253	105	1471	41.5	5.81	15	5.9	24	9.5	55t	-	41.1
Opponents.	226	89	1229	39.4	5.44	11	4.9	29	12.8	72t	-	34.2

1945 6-4-0, .600, THIRD, WESTERN DIVISION

Head	Coach: Earl "Curly" Lambeau	GB	Opp	Attend	Site
S 30	Chicago Bears (GB)W	31	21	24,525	CtS
0 7	Detroit Lions (Milw)W	57	21	20,463	SFP
0 14	Cleveland Rams (GB)L	14	27	24,607	CtS
0 21	Boston Yanks (Milw)W	38	14	20,846	SFP
0 28	Chicago Cardinals (GB)W	33	14	19,221	CtS
N 4	@ Chicago BearsL	24	28	45,527	WF
N 11	@ Cleveland RamsL	7	20	28,686	CMS
N 18	@ Boston YanksW	28	0	31,923	FP
N 25	@ New York GiantsW	23	14	52,681	PG
D 2	@ Detroit LionsL	3	14	23,468	BrS
	4.4 (400.000)	258	173	291,947	

Home: 4-1 (109,662) Away: 2-3 (182,285)

Penalties/Yards 69/723 68/701 Fumbles/Ball Lost.... 21/9 31/17

<u>GB</u>	Opp	Rushing No	Yds	Avg L
Total First Downs 131	137	Fritsch89	282	3.2
Rushing	65	McKay71	231	3.3
Passing	57	L.Brock 46	196	4.3
Penalty14	15	Perkins 35	175	5.0
Total Net Yards2869	3116	*Smith 21	94	4.5
Avg. Per Game 286.9	311.6	Comp 57	92	1.6
Total Plays595	619	Laws 16	82	5.1
Avg. Per Play 4.8	5.0	Hutson 8	60	7.5
Net Yards Rushing 1325	1349	*Mosley 16	49	3.1
Avg. Per Game 132.5	134.9	Starret5	26	5.2
Total Rushes 377	388	*Goodnight8	26	3.3
Net Yards Passing1536	1708	*Snelling3	10	3.3
Avg. Per Game 153.6	170.8	Sample 2	2	1.0
Gross Yards1536	1708	Packers 377	1325	3.5
Att./Completions 218/81	231/111	Opponents388	1349	3.5
Completion Pct 37.2	48.1			
Had Intercepted 24	24			
Yards Gained/Laterals 8	59	Western Div. W	LI	Pct P
Punts/Average 46/40.0	59/37.5	Cleveland 9	1 0	.900 2

Touchdown	ıs		35	25	Chi. Bears3	7
Rushing			15	16	Chi. Cardinals 1	9
Passing			14	9		
Returns			.6	0		
					Receiving No	Υ
By Quarter	Q1 Q2	Q3	Q4	OT Pts	Hutson 47	
Packers	52 116	56	34	0 258		8
	52 116	56	34		Hutson 47	1

Pri	mary Starte	ers
LE	*C.Goodnight	P 10 1996
333	D.Hutson	
LT	B.Ray	- Y
LG	C.Tollefson	
C	C.Brock	E STATE OF THE STA
3	B.Flowers	
RG	P.Tinsley	
RT	*P.Lipscomb	
RE	*N.Luhn	
	J.Mason	
QB	L.Craig	
LHB	I.Comp	0530000
RHB	J.Laws	
	L.Brock	
FB	T.Fritsch	

Rushing	No	Yds	Avg	Long	TD
Fritsch	. 89	282	3.2	31	7
McKay	. 71	231	3.3	41	2
L.Brock	. 46	196	4.3	28	3
Perkins	. 35	175	5.0	49	1
*Smith	. 21	94	4.5	27	0
Comp	. 57	92	1.6	18	1
Laws	. 16	82	5.1	20	0
Hutson	8	60	7.5	18	1
*Mosley	. 16	49	3.1	9	0
Starret	5	26	5.2	13	0
*Goodnight	8	26	3.3	12	0
*Snelling	3	10	3.3	8	0
Sample	2	2	1.0	3	0
Packers	377	1325	3.5	49	15
Opponents	388	1349	3.5	72t	16

Western Div. W	L	Τ	Pct	Pts	OP
Cleveland 9	1	0	.900	244	136
Detroit7	3	0	.700	195	194
Green Bay 6	4	0	.600	258	173
Chi. Bears3	7	0	.300	192	235
Chi. Cardinals 1	9	0	.100	98	228

Receiving	No	Yds	Avg	Long	TD
Hutson	. 47	834	17.7	75t	9
*Luhn	. 10	151	15.1	44t	1
*Goodnight	7	283	40.4	75t	3
L.Brock	4	87	21.8	46	0
Mulleneaux	3	31	10.3	13	0
Fritsch	3	13	4.3	9	0
Laws	2	11	5.5	7	0
Perkins	2	11	5.5	10	0
Urban	1	55	55.0	55	0
Comp	1	50	50.0	50t	0
*Mosley	1	10	10.0	10	0
Packers	. 81	1536	19.0	75t	14
Opponents	111	1708	15.4	84t	9

* - rookie

Fritsch 8 7 0 1 0/0 3/8 0 1 LBrock 3 3 0 0 Comp 3 1 1 1 1 Godnight 3 0 3 0 C.Brock 2 0 0 2 McKay 2 2 0 0 2 McKay 2 2 0 0 1 Craig 1 0 0 1 0 Chimmins 1 0 0 1 Luhn 1 0 1 0 Perkins 1 1 0 0 Packers 35 15 14 6 31/35 5/13 1 2									
Fritsch 8 7 0 1 0/0 3/8 0 1 LBrock 3 3 0 0 Comp 3 1 1 1 1 Godnight 3 0 3 0 C.Brock 2 0 0 2 McKay 2 2 0 0 2 McKay 2 2 0 0 0 1 Craig 1 0 0 1 0 Chimmins 1 0 0 1 Luhn 1 0 1 0 Perkins 1 1 0 0 Packers 35 15 14 6 31/35 5/13 1 2	Scoring	TD	Ru	Pa	Rt	PAT	FG	s	PTS
L.Brock 3 3 3 0 0 0 0 0 0 0 0 0 0 0 0 0 0 0 0	Hutson	10	1	9	0	31/35	2/4	0	97
Comp 3 1 1 1 1 0 0 0 0 0 0 0 0 0 0 0 0 0 0 0	Fritsch	8	7	0	1	0/0	3/8	0	57
Goodnight 3 0 3 0 0 0 0 0 0 0 0 0 0 0 0 0 0 0 0	L.Brock	3	3	0	0			0	18
C.Brock 2 0 0 2 0 0 0 0 0 0 0 0 0 0 0 0 0 0 0	Comp	3	1	1	1			0	18
McKay 2 2 0 0 1 0 1 0 1 0 1 0 1 0 1 0 0 1 0 <td>*Goodnight</td> <td>3</td> <td>0</td> <td>3</td> <td>0</td> <td></td> <td></td> <td>0</td> <td>18</td>	*Goodnight	3	0	3	0			0	18
Craig 1 0 0 1 0 *Crimmins 1 0 0 1 0 *Luhn 1 0 1 0 0 Perkins 1 1 0	C.Brock	2	0	0	2			0	12
*Crimmins 1 0 0 1 0 0 0 0 0 0 0 0 0 0 0 0 0 0 0	McKay	2	2	0	0			0	12
*Luhn 1 0 1 0 0 Perkins 1 1 0 0 0 Sorenson 0 0 0 0 0/0 0/1 0 Packers 35 15 14 6 31/35 5/13 1 2	Craig	1	0	0	1			0	6
Perkins 1 1 0 0 0 0 0 Sorenson 0 0 0 0 0/0 0/1 0 Packers 35 15 14 6 31/35 5/13 1 2	*Crimmins	1	0	0	1			0	6
Sorenson 0 0 0 0 0/0 0/1 0 Packers 35 15 14 6 31/35 5/13 1 2	*Luhn	1	0	1	0			0	6
Packers 35 15 14 6 31/35 5/13 1 2	Perkins	1	1	0	0			0	6
	Sorenson	0	0	0	0	0/0	0/1	0	0
Opponents 25 16 9 0 23/25 0/3 0 1	Packers	35	15	14	6	31/35	5/13	1	258
	Opponents	25	16	9	0	23/25	0/3	0	173

Interceptions No	Yds	Avg	Long	TD
C.Brock 4	122	30.5	38	2
Hutson 4	15	3.8	15	0
Laws 3	60	20.0	35	0
L.Brock 3	33	11.0	23	0
McKay3	33	11.0	18	0
Comp 2	67	33.5	54t	1
Fritsch1	69	69.0	69t	1
Starret1	27	27.0	27	0
*Mosley 1	20	20.0	20	0
*Crimmins 1	12	12.0	12t	1
Tinsley 1	6	6.0	6	0
Packers 24	464	19.3	69t	5
Opponents24	356	14.8	-	0

Punting No	Yds	Avg	TB	In Lg	В
McKay 44	1814	41.2	-	- 73	0
*Keuper 1	12	12.0	-	- 12	0
Perkins 1	13	13.0	-	- 13	0
Packers 46	1839	40.0	-	- 73	0
Opponents . 59	2210	37.5	-	- 56	0

Punt Returns Ret	FC	Yds	Avg	Long	TD
Laws	-	78	6.5	21	0
McKay7	-	66	9.4	17	0
*Smith 6	-	67	11.2	20	0
L.Brock 4	-	37	9.3	18	0
Comp 4	-	36	9.0	15	0
Mason1	-	20	20.0	20	0
*Mosley 1	-	13	13.0	13	0
Packers 35	-	317	9.1	21	0
Opponents25	-	284	11.4	32	0

Kickoff Returns No	Yds	Avg	Long	TD
Fritsch8	279	34.9	79	0
Comp 5	110	22.0	31	0
Hutson 4	37	9.3	12	0
Laws 4	72	18.0	29	0
McKay4	67	16.8	26	0
*Smith 2	46	23.0	26	0
L.Brock 1	12	12.0	12	0
Craig 1	11	11.0	11	0
*Goodnight1	8	8.0	8	0
Mason1	15	15.0	15	0
Pannell 1	10	10.0	10	0
Starret1	3	3.0	3	0
Packers 33	670	20.3	79	0
Opponents39	737	18.9	36	0

Passing A	t Cmp	Yds	Cmp%	Yds/Att	TD	TD%	Int	Int%	LG	Sck Yds	Rtng
Comp 10	6 44	865	41.5	8.16	7	6.6	11	10.4	75t	-	53.1
McKay 8	9 32	520	36.0	5.84	5	5.6	9	10.1	59t	-	35.5
L.Brock 2	2 5	151	22.7	6.86	2	9.1	3	13.6	50t	-	46.4
*Mosley	1 0	0	0.0	0.00	0	0.0	1	100.0	0	-	0.0
Packers 21	8 81	1536	37.2	7.05	14	6.4	24	11.0	75t	-	44.2
Opponents, 23	1 111	1708	48.1	7.39	9	3.9	24	10.4	84t	-	46.3

Head	Coach: Earl "Curly" Lambeau	GB	Орр	Attend	Site
S 29	Chicago Bears (GB)L	7	30	25,049	CtS
0 6	Los Angeles Rams (Milw)L	17	21	27,049	SFP
0 13	@ Philadelphia Eagles W	19	7	36,127	SP
0 20	Pittsburgh Steelers (GB)W	17	7	22,588	CtS
0 27	Detroit Lions (Milw)W	10	7	23,564	SFP
N 3	@ Chicago BearsL	7	10	46,321	WF
N 10	@ Chicago CardinalsW	19	7	30,681	CoP
N 17	@ Detroit LionsW	9	0	21,055	BrS
N 24	Chicago Cardinals (GB)L	6	24	16,150	CtS
D 1	@ Washington RedskinsW	20	7	33,691	GrS
D 8	@ Los Angeles RamsL	17	38	46,838	LAC
		148	158	329,113	
Home	· 2-3 (114 400) Away· 4-2 (214 713)				

Home: 2-3 (114,400) Away: 4-2 (214,713)

<u>GB</u>	Орр
Total First Downs 160	156
Rushing	82
Passing	59
Penalty14	15
Total Net Yards 2618	2661
Avg. Per Game 238.0	241.9
Total Plays738	581
Avg. Per Play 3.5	4.6
Net Yards Rushing 1765	1372
Avg. Per Game 160.5	124.7
Total Rushes 560	367
Net Yards Passing841	1288
Avg. Per Game 76.5	117.1
Gross Yards841	1288
Att./Completions 178/54	214/94
Completion Pct 30.3	43.9
Had Intercepted 18	24
Yards Gained/Laterals 12	1
Punts/Average 65/42.9	60/41.9
Penalties/Yards 82/693	76/628
Fumbles/Ball Lost 24/11	45/28
Touchdowns17	21
Rushing	12
Passing 4	6
Returns 0	3

By Quarter	Q1	Q2	Q3	Q4	OT Pts	i
Packers	13	47	33	55	0 148	ó
Opponents	24	38	45	51	0 158	ó

Prin	nary Starte	ers
LE	C.Goodnight	
LT	B.Ray	
LG	*D.Wildung	
C	C.Brock	
RG *	M.Pregulman	
RT	P.Lipscomb	
RE	N.Luhn	
	*D.Wells	
QB	L.Craig	
LHB	B.Smith (3)	
	I.Comp (2)	
	T.Canadeo (2)	
*	C.Aberson (2)	
RHB	H.Rohrig	
*E	3. Nussbaumer	
FB	T.Fritsch	

Rushing	No	Yds	Avg	Long	TD
Canadeo	. 122	476	3.9	27	0
Fritsch	. 128	444	3.5	32	9
*Schlinkman.	97	379	3.9	44	2
*Aberson	48	161	3.4	13	0
Smith	22	119	5.4	36	0
*Forte	17	73	4.3	20	0
Comp	61	62	1.0	29	1
*Nussbaumer	29	43	1.5	16	0
McKay	21	34	1.6	9t	1
Craig	1	-3	-3.0	-3	0
Rohrig	14	-23	-1.6	15	0
Packers	. 560	1765	3.2	44	13
Opponents	. 367	1372	3.7	61t	12

Western Div. W	L	Т	Pct	Pts	OP
Chi. Bears8	2	1	.800	289	193
Los Angeles 6	4	1	.600	277	257
Green Bay 6	5	0	.545	148	158
Chi. Cardinals 6	5	0	.545	260	198
Detroit 1	10	0	.091	142	310

Receiving	No	Yds	Avg	Long	TD
Goodnight	. 16	308	19.3	51t	1
Luhn	. 16	224	14.0	36t	2
*Nussbaumer	. 10	143	14.3	35	0
*Wells	2	74	37.0	65	0
Rohrig	2	36	18.0	21	0
Canadeo	2	25	12.5	15	0
Fritsch	2	13	6.5	12t	1
*Forte	2	5	2.5	4	0
*Prescott	1	8	8.0	8	0
*Schlinkman	1	5	5.0	5	0
Packers	54	841	15.6	65	4
Opponents	94	1288	13.7	54	6

* – rookie

Scoring	TD	Ru	Pa	Rt	PAT	FG S	PTS
Fritsch	10	9	1	0	13/15	9/17 0	100
Luhn	2	0	2	0		1	14
*Schlinkma	n 2	2	0	0		0	12
McKay	1	1	0	0	2/2	0/0 0	8
Comp	1	1	0	0		0	6
Goodnight	1	0	1	0		0	6
*Odson	0	0	0	0		1	2
Packers	17	13	4	0	15/17	9/17 2	148
Opponents	21	12	6	3	20/21	4/7 0	158

Interceptions No	Yds	Avg	Long	TD
Rohrig5	134	26.8	51	0
*Aberson3	53	17.7	33	0
*Nussbaumer 3	31	10.3	16	0
Keuper 3	22	7.3	10	0
Comp 2	38	19.0	21	0
*Forte 2	23	11.5	16	0
Canadeo 1	23	23.0	23	0
McKay1	20	20.0	20	0
Mosley 1	20	20.0	20	0
Mitchell 1	18	18.0	18	0
Fritsch1	15	15.0	15	0
Ray 1	2	2.0	2	0
Packers 24	399	16.6	51	0
Opponents18	275	15.3	85t	1

Punting I	No	Yds	Avg	ТВ	<u>In</u>	Lg	В
McKay	64	2735	42.7	-	-	64	1
Fritsch	. 1	52	52.0	-	-	52	0
Packers	65	2787	42.9	-	-	64	1
Opponents .	60	2513	41.9	-	-	69	0

Punt Returns Ret	FC	Yds	Avg	Long	TD
*Nussbaumer .12	-	98	8.2	21	0
Rohrig8	-	98	12.3	18	0
Canadeo 6	-	76	12.7	22	0
Smith 2	-	12	6.0	8	0
Packers 28	-	284	10.1	22	0
Opponents35	-	414	11.8	70	0

Kickoff Returns No	Yds	Avq	Long	TD
Canadeo 6		27.2	38	0
*Nussbaumer 6	148	24.7	44	0
Rohrig5	106	21.2	27	0
*Aberson 3	69	23.0	26	0
Fritsch3	68	22.7	37	0
Craig 2	18	9.0	11	0
Luhn 2	28	14.0	17	0
McKay2	41	20.5	22	0
*Schlinkman 2	43	21.5	23	0
Comp 1	29	29.0	29	0
Keuper 1	6	6.0	6	0
Smith 1	21	21.0	21	0
Packers 34	740	21.8	44	0
Opponents 28	683	24.4	51	0

Passing Att	Cmp	Yds	Cmp%	Yds/Att	TD	TD%	Int	Int%	LG	Sck Yds	Rtng
Comp 94	27	333	28.7	3.54	1	1.1	8	8.5	35	-	9.9
*Aberson 41	14	184	34.1	4.49	0	0.0	5	12.2	30	-	9.7
Canadeo 27	7	189	25.9	7.00	1	3.7	3	11.1	51t	-	29.0
Rohrig8	2	97	25.0	12.13	1	12.5	1	12.5	65	-	77.6
*Forte 7	3	28	42.9	4.00	1	14.3	1	14.3	15	-	54.5
*Nussbaumer . 1	1	10	100.0	10.00	0	0.0	0	0.0	10	- '	108.3
Packers 178	54	841	30.3	4.72	4	2.2	18	10.1	65	-	15.0
Opponents . 214	94	1288	43.9	6.02	6	2.8	24	11.2	54	-	33.5

1947 6-5-1, .545, THIRD, WESTERN DIVISION

Head	Coach: Earl "Curly" Lambeau	GB	Opp	Attend	Site
S 28	Chicago Bears (GB)W	29	20	25,461	CtS
0 5	Los Angeles Rams (Milw)W	17	14	31,613	SFP
0 12	Chicago Cardinals (GB)L	10	14	25,562	CtS
0 19	Washington Redskins (Milw)W	27	10	28,572	SFP
0 26	Detroit Lions (GB)W	34	17	25,179	CtS
N 2	Pittsburgh Steelers (Milw)L	17	18	30,073	SFP
N 9	@ Chicago BearsL	17	20	46,112	WF
N 16	@ Chicago CardinalsL	20	21	40,086	CoP
N 23	@ New York GiantsT	24	24	27,939	PG
N 30	@ Los Angeles RamsW	30	10	31,040	LAC
D 7	@ Detroit LionsW	35	14	14,055	BrS
D 14	@ Philadelphia EaglesL	14	28	24,216	SP
		274	210	349,908	
Home	: 4-2 (166,400) Away: 2-3-1 (183,508)				

Scoring	TD	Ru	Pa	Rt	PAT	FG	S	PTS
Fritsch	6	6	0	0	2/2	6/13	0	56
Cuff	0	0	0	0	30/30	7/16	0	51
Luhn	7	0	7	0			0	42
Goodnight	6	0	6	0			0	36
B.Forte	3	0	2	1			0	18
Smith	2	1	1	0			1	14
Canadeo	2	2	0	0			0	12
*Cody	2	2	0	0			0	12
Schlinkmar	1 2	2	0	0			0	12
Gillette	1	0	1	0			0	6
Jacobs	1	1	0	0			0	6
Neal	1	0	0	1			0	6
Wildung	0	0	0	0			1	2
McKay	0	0	0	0	1/1	0/0	0	1
Packers	33	14	17	2	33/33	13/29	2	274
Opponents	28	13	14	1	25/28	5/11	1	210

Interceptions No Yds Avg Long TD B.Forte 9 140 15.6 Comp 6 65 10.8

Fritsch.......... 1 12 12.0 12

Packers 30 428 14.3 68t 1 Opponents....19 293 15.4 63t

 Punting
 No
 Yds
 Avg TB
 In
 Lg
 B

 Jacobs
 ...
 57
 2481
 43.5
 74
 1

 McKay
 ...
 ...
 350
 43.8
 54
 0

80 16.0

64 16.0

14 7.0

12 12.0

41 20.5

Rohrig. . . . 5
Jacobs 4
Keuper 2

Brock 2 Flowers 1

68t 0 30

29 0

26 n

0

0

0

n

Cab	44.0 30 0 65/43.5
Had Intercepted 19	
	•

Rushing	No	Yds	Avg	Long	TD
Canadeo	103	464	4.5	35	2
Schlinkman	115	439	3.8	20	2
Smith	. 47	288	6.1	37	1
*Cody	. 56	263	4.7	32t	2
Fritsch	. 68	247	3.6	48	6
Gillette	. 50	207	4.1	26	0
B.Forte	. 29	80	2.8	12	0
Jacobs	. 18	64	3.6	15t	1
Comp	5	46	9.2	34	0
Rohrig	7	22	3.1	6	0
Keuper	6	14	2.3	8	0
McKay	3	11	3.7	5	0
Cuff	1	7	7.0	7	0
Goodnight	1	-1	-1.0	-1	0
*Wilson	1	-2	-2.0	-2	0
Packers	510	2149	4.2	48	14
Opponents	433	1606	3.7	41	13

Western Div. W L T Chi. Cardinals . . 9 3 0

Chi. Bears.....8 4 0 Green Bay.. 6 5 1 Los Angeles . . . 6 6 0 Detroit 9 0

6 3.7 41 13	Packers 65 2831 43.6 74 1 Opponents 65 2830 43.5 86 0
Pct Pts OP	Punt Returns Ret FC Yds Avg Long TD
.750 306 231 .667 363 241	Rohrig18 - 213 11.8 28 0
.545 274 210	Gillette11 - 168 15.3 26 0
.500 259 214	Canadeo 10 - 111 11.1 24 0
.250 231 305	*Cody 2 - 30 15.0 20 0

Receiving	No	Yds	Avg	Long	TD
Luhn	42	696	16.6	44	7
Goodnight	38	593	15.6	69t	6
Gillette	12	224	18.7	50	1
B.Forte	. 7	80	11.4	22t	2
Smith	. 4	50	12.5	36t	1
*Wilson	. 3	34	11.3	15	0
Keuper	. 2	37	18.5	26	0
Schlinkman	. 2	-6	-3.0	-1	0
Craig	. 1	14	14.0	14	0
*Cody	. 1	2	2.0	2	0
Packers 1	12	1724	15.4	69t	17
Opponents1	22	1790	14.7	66t	14

Punt Returns Ret	FC	Yds	Avg	Long	TD
Rohrig18	-	213	11.8	28	0
Gillette11	-	168	15.3	26	0
Canadeo 10	-	111	11.1	24	0
*Cody 2	-	30	15.0	20	0
Comp 1	-	0	0.0	0	0
B.Forte 1	-	15	15.0	15	0
Jacobs1	-	4	4.0	4	0
Smith 1	-	22	22.0	22	0
Packers 45	-	563	12.5	28	0
Opponents44	-	483	11.0	35	0

Kickoff Returns No	Yds	Avg	Long	TD
Canadeo 15	312	20.8	35	0
*Cody 10	269	26.9	39	0
Fritsch5	100	20.0	25	0
Gillette3	66	22.0	29	0
Smith 3	61	20.3	23	0
B.Forte 2	28	14.0	23	0
Luhn 2	30	15.0	18	0
Goodnight1	7	7.0	7	0
Lipscomb 1	1	1.0	1	0
Packers 42	874	20.8	39	0
Opponents48	1034	21.5	40	0

* - rookie

Passing A	t Cmp	Yds	Cmp%	Yds/Att	TD	TD%	Int	Int%	LG	Sck Yds	Rtng
Jacobs 24	108	1615	44.6	6.67	16	6.6	17	7.0	69t	-	59.8
Canadeo	3	101	37.5	12.63	1	12.5	1	12.5	38	-	85.4
B.Forte	2 1	8	50.0	4.00	0	0.0	0	0.0	8	-	60.4
Comp	0	0	0.0	0.00	0	0.0	1	100.0	0	-	0.0
Packers 25	112	1724	44.3	6.81	17	6.7	19	7.5	69t	104	58.5
Opponents . 27	122	1790	44.0	6.46	14	5.1	30	10.8	66t	190	43.0

Prin	mary Starters	
LE	C.Goodnight	
LT	B.Ray	
LG	D.Wildung	
C	L.Gatewood	
	C.Brock	
RG	D.Tassos	
	*R.Davis	
RT	P.Lipscomb	
RE	N.Luhn	
QB	J.Jacobs	
300	L.Craig	
LHB	B.Smith	
	T.Canadeo	
RHB	B.Forte	
E	H.Rohrig	
FB	T.Fritsch	

Head	Coach: Earl "Curly" Lambeau	GB	Орр	Attend	Site
S 17	@ Boston YanksW	31	0	15,443	FP
S 26	Chicago Bears (GB)L	7	45	25,546	CtS
0 3	Detroit Lions (GB)W	33	21	24,206	CtS
0 10	Chicago Cardinals (Milw)L	7	17	34,369	SFP
0 17	Los Angeles Rams (GB)W	16	0	25,119	CtS
0 24	Washington Redskins (Milw)L	7	23	13,433	SFP
0 31	@ Detroit LionsL	20	24	16,174	BrS
N 7	@ Pittsburgh SteelersL	7	38	26,058	FoF
N 14	@ Chicago BearsL	6	7	48,113	WF
N 21	New York Giants (Milw)L	3	49	12,639	SFP
N 28	@ Los Angeles RamsL	10	24	23,874	LAC
D 5	@ Chicago CardinalsL	7	42	26,072	CoP
	0.4 (405.040)	154	290	291,046	

Home: 2-4 (135,312) Away: 1-5 (155,734)

<u>GB</u>	Opp
Total First Downs 172	222
Rushing	132
Passing	74
Penalty25	16
Total Net Yards 2842	3698
Avg. Per Game 236.8	308.2
Total Plays720	797
Avg. Per Play 3.9	4.6
Net Yards Rushing 1759	2153
Avg. Per Game 146.6	179.4
Total Rushes 446	537
Net Yards Passing1071	1476
Avg. Per Game 89.3	123.0
Gross Yards1364	1626
Att./Completions 274/109	260/134
Completion Pct 39.8	51.5
Had Intercepted 29	29
Yards Gained/Laterals 12	69
Punts/Average 78/40.3	70/43.3
Penalties/Yards 104/941	91/771
Fumbles/Ball Lost 30/19	23/15
Touchdowns20	39
Rushing	21
Passing8	13
Returns	5

By Quarter	Q1	Q2	Q3	Q4	ОТ	Pts
Packers	40	44	20	50	0	154
Opponents	55	90	59	86	0	290

Primary Players by Position

200	,,		,
Е	T.Cook	QB	J.Jacobs
	L.Craig	HB	T.Canadeo
	C.Goodnight		I.Comp
25	N.Luhn		*R.Earhart
	D.Wells		B.Forte
	G.Wilson		*J.Girard
Т	P.Lipscomb		*F.Provo
	E.Neal		*E.Smith
	U.Odson	FB	E.Cody
	B.Ray		T.Fritsch
C	*L.Baxter		W.Schlinkman
	B.Flowers		
	*J.Rhodemyre		
G	E.Bell		
	R.Davis		
	*L.Olsonoski		
	D.Tassos		
	E.Vogds		
	D.Wildung		
			/

Rushing Canadeo Schlinkman. Fritsch. *Earhart *Provo *E.Smith Jacobs Cody Forte Roskie *Girard B.Smith Comp *Moss Packers Packers Pacpopents	123 106 .37 .30 .29 .27 .24 .26 .12 5 .13 6	Yds 589 441 173 140 90 85 73 58 30 28 26 21 3 2 1759 2153	4.8 4.2 4.7 4.7 3.1 3.0 2.2 2.5 5.6 2.0 3.5 1.0 0.4 3.9	23 10 9 7 20 2 3 72t	4 4 4 0 1 0 0 0 1 0 0 0 1 0 0 0 0 0 0 0
Opponents			4.0	72t 72t	11 20

L	Τ	Pct	Pts	OP
1	0	.917	395	226
2	0	.833	375	151
5	1	.545	327	269
9	0	.250	154	290
10	0	.167	200	407
	1 2 5 9	1 0 2 0 5 1 9 0	1 0 .917 2 0 .833 5 1 .545 9 0 .250	L T Pct Pts 1 0 .917 395 2 0 .833 375 5 1 .545 327 9 0 .250 154 10 0 .167 200

Receiving N	<u>0 Yc</u>	ls Av	Lone	g TD
Goodnight2	8 44	18 16.	0 57	3
Luhn 1	7 28	35 16.	8 40	2
*Earhart 1	7 19	94 11.	4 64t	2
Cook 1	3 15	6 12.	0 23	0
*E.Smith 1	2 12	21 10.	1 49	0
Canadeo	9 8	31 9.	0 32	0
Forte	6 6	3 10.	5 19	1
*Provo	4	-9 -2.	2 3	0
Wilson	2 2	23 11.	5 14	0
*Girard	1	2 2.	0 2	0
Packers 10	9 136	64 12.	5 64t	8
Opponents13	4 162	26 12.	1 61t	13

* — rookie

Scoring	TD	Ru	Pa	Rt	PAT	FG S	PTS
Fritsch	1	0	0	1	5/6	6/16 0	29
Canadeo	4	4	0	0		0	24
Schlinkman	4	4	0	0		0	24
*Earhart	3	1	2	0		0	18
Goodnight	3	0	3	0		0	18
Luhn	2	0	2	0		0	12
Cody	0	0	0	0	11/13	0/0 0	11
Forte	- 1	0	1	0		0	6
Jacobs	- 1	1	0	0		0	6
Roskie	- 1	1	0	0		0	6
Packers	20	11	8	1	16/19	6/16 0	154
Opponents	39	21	13	5	38/39	6/14 0	290
Interception	ns	N	lo	Y	ds Av	g Long	TD
Cook			c		111	E 07	0

Cook 6	81	13.5	27	0
Comp5	86	17.2	28	0
Forte 5	56	11.2	40	0
Flowers 4	21	5.3	19	0
Canadeo3	26	8.7	25	0
Wilson	13	6.5	13	0
Fritsch1	52	52.0	52	0
*Girard 1	34	34.0	34	0
*Rhodemyre 1	24	24.0	24	0
Roskie1	12	12.0	12	0
Packers 29	405	14	52	0
Opponents 29	457	15.8	82t	3
Punting No Yds			<u>In Lg</u>	<u>B</u>

Punting N	10	Yas	Avg	IB	ın	<u>Lg</u>	В
Jacobs6	69	2782	40.3	-	-	78	1
*Girard	8	320	40.0	-	-	49	0
Canadeo	1	38	38.0	-	-	38	0
Packers 7	78	3140	40.3	-	-	78	1
Opponents . 7	70	3029	43.3	-	-	88	0

Punt Returns Ret	FC	Yds	Avg	Long	TD
*Provo18	-	208	11.6	40	0
*Earhart 11	-	137	12.5	27	0
*E.Smith 8	-	71	8.9	27	0
Canadeo 4	-	55	13.8	20	0
Comp3	-	35	11.7	16	0
Cook 2	-	18	9.0	14	0
Jacobs1	-	3	3.0	3	0
Packers47	-	527	11.2	40	0
Opponents38	-	473	12.4	49t	1

Passing Att	Cmp	Yds	Cmp%	Yds/Att	TD	TD%	Int	Int%	LG	Sck Yds	Rtng
Jacobs 184	82	848	44.6	4.61	5	2.7	21	11.4	64t	-	27.9
Comp 49	16	335	32.7	6.84	1	2.0	7	14.3	50t	-	25.0
*Moss17	4	20	23.5	1.18	0	0.0	0	0.0	10	-	39.6
*Girard 14	4	117	28.6	8.36	1	7.1	1	7.1	40	-	56.0
Canadeo 8	2	24	25.0	3.00	0	0.0	0	0.0	15	-	39.6
*Provo 1	1	20	100.0	20.00	1	100.0	0	0.0	20	-	158.3
B.Smith 1	0	0	0.0	0.00	0	0.0	0	0.0	0	-	39.6
Packers 274	109	1364	39.8	4.98	8	2.9	29	10.6	64t	293	26.1
Opponents . 260	134	1626	51.5	6.25	13	5.0	29	11.2	61t	150	48.2

1949 2-10-0, .167, FIFTH, WESTERN DIVISION

1747	2-10-0, .107, FIFTH, WESTE	KN DIVISION
Head Coach: Earl "Curly" Lambeau	GB Opp Attend Site	Scoring TD Ru Pa Rt PAT FG S PTS
S 25 Chicago Bears (GB)		Fritsch 1 1 0 0 11/13 5/20 0 32
0 2 Los Angeles Rams (GB)		Canadeo 4 4 0 0 0 24
0 7 @ New York Bulldogs		Pritko 2 0 2 0 0 12
0 16 Chicago Cardinals (Milw) 0 23 @ Los Angeles Rams		Cook 1 0 1 0 0 6 Earhart 1 0 0 1 0 6
0 23 @ Los Angeles Rams 0 30 Detroit Lions (Milw)		Girard 1 1 0 0 1 0 6
N 6 @ Chicago Bears		*Heath 1 1 0 0 0 6
N 13 New York Giants (GB)		Johnson 1 0 0 1 0 6
N 20 Pittsburgh Steelers (Milw)		*Kelley 1 0 1 0 0 6
N 27 @ Chicago Cardinals	L 21 41 16,787 CoP	Luhn 1 0 1 0 0 6
D 4 @ Washington Redskins		*Ethridge 0 0 0 0 1/1 1/2 0 4
D 11 @ Detroit Lions	L 7 21 12,576 BrS	Packers 14 7 5 2 12/14 6/22 0 114
	114 329 247,258	Opponents 42 20 15 7 40/41 11/26 2 329
Home: 1-5 (104,832) Away: 1-5 (142,42	6)	Interceptions No Yds Avg Long TD
GB Opp	Rushing No Yds Avg Long TD	Cook 5 52 10.4 30 0
Total First Downs 182 218	Canadeo 208 1052 5.1 54 4	Rhodemyre 4 12 3.0 9 0
Rushing99 110	Fritsch69 227 3.3 27 1	Comp 3 24 8.0 14 0
Passing	Girard 45 198 4.4 35 1	Jacobs 2 26 13.0 26 0
Penalty15 19	Schlinkman 47 196 4.2 37 0	Forte
Total Net Yards 3119 3999	Forte	Tassos 1 10 10.0 10 0
Avg. Per Game	*Summerhays29 101 3.5 14 0 Earhart20 54 2.7 14 0	Harding1 5 5.0 5 0
Total Plays802 794 Avg. Per Play3.9 5.0	Cifers 23 52 2.3 19 0	*Burris 1 0 0.0 0 0
Net Yards Rushing 2061 2077	*Heath 10 25 2.5 18 1	Packers 20 187 9.4 41 0
Avg. Per Game 171.8 173.1	Smith 9 15 1.7 - 0	Opponents29 406 14.0 68 4
Total Rushes 503 501	*Kirby3 6 2.0 8 0	
Net Yards Passing 1058 1879	Packers 503 2061 4.1 54 7	Punting No Yds Avg TB In Lg B
Avg. Per Game 88.2 156.6	Opponents501 2077 4.1 80t 20	Girard 69 2694 39.0 72 3
Gross Yards1291 2123		Jacobs 17 757 44.5 58 0
Att./Completions 299/91 293/139	Western Div. W L T Pct Pts OP	Cifers 1 49 49.0 49 0
Completion Pct30.4 47.4 Had Intercepted29 20	Los Angeles 8 2 2 .800 360 239	Packers 87 3500 40.2 72 3
Yards Gained/Laterals0 43	Chi. Bears9 3 0 .750 332 218	Opponents . 68 2708 39.8 82 1
Punts/Average 87/40.2 68/39.8	Chi. Cardinals 6 5 1 .545 360 301	
Penalties/Yards 76/722 91/836	Detroit 4 8 0 .333 237 259	Punt Returns Ret FC Yds Avg Long TD
Fumbles/Ball Lost 32/16 23/15	Green Bay 2 10 0 .167 114 329	Earhart 14 - 161 11.5 57t 1 Girard
Touchdowns14 42		*Kirby8 - 48 6.0 13 0
Rushing		Smith 2 - 9 4.5 9 0
Passing	Receiving No Yds Avg Long TD	Forte 1 - 13 13.0 13 0
Returns	Cook 25 442 17.7 50 1	Jacobs 1 - 9 9.0 9 0
By Quarter Q1 Q2 Q3 Q4 OT Pts	*Kelley 17 222 13.1 32 1	Packers 37 - 310 8.4 57t 1
Packers 6 47 26 35 0 114	Luhn	Opponents50 - 932 18.6 85 3
Opponents 95 47 83 104 0 329	Forte	
	Pritko 6 94 15.7 24t 2 Fritsch 6 81 13.5 35 0	Kickoff Returns No Yds Avg Long TD
	Fritsch6 81 13.5 35 0 Earhart5 109 21.8 50 0	*Kirby 14 315 22.5 34 0
Primary Players by Position	*Orlich 4 39 9.8 12 0	Earhart
	Canadeo 3 -2 -0.7 3 0	Forte
E T.Cook QB *S.Heath	*Summerhays1 34 34.0 34 0	Canadeo 2 20 10.0 12 0 Girard 2 45 22.5 24 0
L.Craig J.Jacobs *B.Kelley HB T.Canadeo	Girard	Smith 2 36 18.0 21 0
N.Luhn B.Cifers	Cifers	Cook
*D.Orlich R.Earhart	Packers 91 1291 14.2 50 5	Fritsch 1 23 23.0 23 0
S.Pritko B.Forte	Opponents. 139 2123 15.3 64t 15	Schlinkman1 23 23.0 23 0
T *J.Ethridge J.Girard		Vogds 1 0 0.0 0 0
*L.Ferry FB T.Fritsch	* — rookie	Packers 42 815 19.4 36 0
G.Johnson W.Schlinkman		Opponents29 583 20.1 48 0
P.Lipscomb *B.Summerhays E.Neal		
U.Odson		
G E.Bell	Passing Att Cmp Yds Cmp% Yds	/Att TD TD% Int Int% LG Sck Yds Rtng
*P.Burris		03 4 2.3 12 6.9 50 - 31.6
R.Eason		35 1 0.9 14 13.2 42 - 4.6
D.Tassos		44 0 0.0 3 18.8 39 - 1.8
E.Vogds		00 0 0.0 0 0.0 0 - 39.6
D.Wildung C J.Rhodemyre		00 0 0.0 0 0.0 0 - 39.6
C S.Milodelliyle	Packers 299 91 1291 30.4 4.	32 5 1.7 29 9.7 50 233 11.4

30.4 47.3

4.32 7.27 5 15 1.7

5.1

29 9.7 50 20 6.8 64t

244 60.3

Packers . . . 299 91 1291 Opponents . 292 138 2123

Head	Coach: Gene Ronzani	GB	Орр	Attend	Site	Scoring
S 17	Detroit Lions (GB)L	7	45	22,096	CtS	Grimes
S 24	Washington Redskins (Milw)W	35	21	14,109	SFP	Fritsch
0 1	Chicago Bears (GB)W	31	21	24,893	CtS	Canadeo
0 8	New York Yanks (GB)L	31	44	23,871	CtS	Baldwin
0 15	@ Chicago BearsL	14	28	51,065	WF	*Cloud
0 19	@ New York YanksL	17	35	13,661	YS	Cook
N 5	@ Baltimore ColtsL	21	41	12,971	BMS	*Coutre
N 12	Los Angeles Rams (Milw)L	14	45	20,456	SFP	*Reid
N 19	@ Detroit LionsL	21	24	17,752	BrS	Pritko
N 26	San Francisco 49ers (GB)W	25	21	13,196	CtS	Christman
D 3	@ Los Angeles RamsL	14	51	39,323	LAC	Dreyer
D 10	@ San Francisco 49ersL	14	30	20,797	KS	Mann
		244	406	274.190		Orlich
Home	: 3-3 (118,621) Away: 0-6 (155,569)	211	100	27 1,100		*Steiner
						*Tonnemake

<u>GB</u>	Opp
Total First Downs 174	220
Rushing	91
Passing 70	110
Penalty	19
Total Net Yards 3210	4473
Avg. Per Game 267.5	372.8
Total Plays765	801
Avg. Per Play 4.2	5.6
Net Yards Rushing 1706	1885
Avg. Per Game 142.2	157.1
Total Rushes 398	422
Net Yards Passing1504	2588
Avg. Per Game 125.3	215.7
Gross Yards1831	2818
Att./Completions 367/140	379/185
Completion Pct 38.1	48.8
Had Intercepted 37	27
Punts/Average 74/38.1	72/40.2
Penalties/Yards 85/757	95/919
Fumbles/Ball Lost 35/20	34/15
Touchdowns34	56
Rushing 15	23
Passing	24
Returns	9

By Quarter	Q1	Q2	Q3	Q4	OT	Pts
Packers	41	58	77	68	0	244
Opponents	53	123	127	103	0	406

Primary Players by Position							
Е	A.Baldwin	QB	P.Christman				
	T.Cook		*T.Rote				
	D.Orlich	HB	*R.Steiner				
35	S.Pritko		B.Boedeker				
	A.Wimberly		T.Canadeo				
T	E.Ecker		*L.Coutre				
	*C.McGeary		W.Dreyer				
530	E.Neal		B.Forte				
93	J.Spencer		J.Girard				
	*D.Stansauk		B.Grimes				
	D.Wildung		*F.Reid				
G	P.Burris	FB	A.Wizbicki				
	*R.DiPierro		*J.Cloud				
38	C.Drulis		T.Fritsch				
	*L.Manley		B.Summerhays				
	L.Szafaryn						
C	CSchuette						

*C.Tonnemaker

Duching	Na	Vda	A	Lana	TD
	No	Yds	_	Long	_
Grimes	. 84	480	5.7	73t	5
*Reid	. 87	394	4.5	57	1
*Coutre	. 41	283	6.9	53	1
Canadeo	. 93	247	2.7	15	4
*Rote	. 27	158	5.9	29	0
*Cloud	. 18	52	2.9	13	3
Girard	. 14	39	2.8	11	0
Christman	7	18	2.6	4	1
Boedeker	8	16	2.0	8	0
Fritsch	7	13	1.9	5	0
Forte	9	13	1.4	11	0
*Cannava	1	2	2.0	2	0
Dreyer	1	0	0.0	0	0
*O'Malley	1	-9	-9.0	-9	0
Packers		1706	4.3	73t	15
Opponents.	422	1885	4.5	96t	23

National Conf. W	L	Τ	Pct	Pts	OP
Los Angeles 9	3	0	.750	466	309
Chi. Bears9	3	0	.750	279	207
N.Y. Yanks 7	5	0	.583	366	367
Detroit6	6	0	.500	321	285
Green Bay 3	9	0	.250	244	406
San Francisco 3	9	0	.250	213	300
Baltimore 1	11	0	.083	213	462

Receiving No	Yds	Avg	Long	TD
Baldwin28	555	19.8	85t	3
Grimes 17	261	15.4	96t	1
*Coutre17	206	12.1	77t	2
Pritko 17	125	7.4	14	2
Cook 16	182	11.4	21t	3
*Reid 11	120	10.9	44t	2
Canadeo 10	54	5.4	20	0
Mann6	89	14.8	40	1
*Manley 5	66	13.2	18	0
Girard 4	89	22.3	55	0
*Cloud3	19	6.3	13	0
Wimberly2	18	9.0	10	0
Forte 2	9	4.5	10	0
*Cannava1	28	28.0	28	0
Boedeker1	10	10.0	10	0
Packers 140	1831	13.1	96t	14
Opponents185	2818	15.2	74t	24
• •				

*	_	rookie
	_	rookie

Scoring	TD	Ru	Pa	Rt	PAT	FG S	PTS
Grimes	8	5	1	2		0	48
Fritsch	0	0	0	0	30/33	3/17 0	39
Canadeo	4	4	0	0		0	24
Baldwin	3	0	3	0		0	18
*Cloud	3	3	0	0		0	18
Cook	3	0	3	0		0	18
*Coutre	3	1	2	0		0	18
*Reid	3	1	2	0		0	18
Pritko	2	0	2	0		0	12
Christman	1	1	0	0		0	6
Dreyer	1	0	0	1		0	6
Mann	1	0	1	0		0	6
Orlich	1	0	0	1		0	6
*Steiner	1	0	0	1		0	6
*Tonnemak	er O	0	0	0	1/1	0/0 0	1
Packers	34	15	14	5	31/34	3/17 0	244
Opponents	56	23	24	9	50/56	6/13 1	406

Opponenta 30 20 24	3 30	,,50	0/10 1	700
Interceptions No	Yds	Avg	Long	TD
*Steiner 7	190	27.1	94t	1
Dreyer 5	62	12.4	34	1
Baldwin5	35	7.0	22	0
Wizbicki2	38	19.0	34	0
Girard 1	6	6.0	6	0
Forte 1	5	5.0	5	0
*Tonnemaker 1	1	1.0	1	0
Orlich 1	0	0.0	0	0
Schuette 1	0	0.0	0	0
Spencer 1	0	0.0	0	0
Summerhays1	0	0.0	0	0
Wimberly1	0	0.0	0	0
Packers 27	337	12.5	94t	2
Opponents37	575	15.5	56t	5

Punting No	Yds	Avg	ТВ	ln	Lg	В
Girard 71	2715	38.2	-	-	63	2
Forte 3	107	35.7	-	-	39	0
Packers 74	2822	38.1	-	-	63	2
Opponents . 72	2891	40.2	-	-	65	1

Punt Returns Ret	FC	Yds	Avg	Long	TD
Grimes 29	-	555	19.1	85t	2
Boedeker5	-	49	9.8	12	0
Canadeo 5	-	68	13.6	21	0
Dreyer3	-	48	16.0	22	0
*Cannava 2	-	9	4.5	9	0
Packers 44	-	729	16.6	85t	2
Opponents49	-	372	7.6	29	0

Kickoff Returns No	Yds	Avg	Long	TD
Grimes 26	600	23.1	36	0
Canadeo 16	411	25.7	48	0
Burris 3	18	6.0	11	0
*DiPierro3	42	14.0	26	0
Forte 3	73	24.3	34	0
Fritsch2	34	17.0	19	0
Boedeker1	20	20.0	20	0
*Cannava1	10	10.0	10	0
Girard 1	25	25.0	25	0
Packers 56	1233	22.0	48	0
Opponents41	845	20.6	50	0

Passing A	t Cmp	Yds	Cmp%	Yds/Att	TD	TD%	Int	Int%	LG	Sck Yds	Rtng
*Rote 22	4 83	1231	37.1	5.50	7	3.1	24	10.7	96t	-	26.7
Christman 12	6 51	545	40.5	4.33	7	5.6	7	5.6	44t	-	49.2
*0'Malley 1	5 4	31	26.7	2.07	0	0.0	6	40.0	20	-	0.0
Forte	2 2	24	100.0	12.00	0	0.0	0	0.0	14	-	116.7
Packers 36	7 140	1831	38.1	4.99	14	3.8	37	10.1	96t	327	27.8
Opponents . 37	9 185	2818	48.8	7.44	24	6.3	27	7.1	74t	230	65.2

1951 3-9-0, .250, FIFTH, NATIONAL CONFERENCE

19913	-9-0, .250, FIFTH, NATIONA	LCONFERENCE
Head Coach: Gene Ronzani S 30 Chicago Bears (GB)		Scoring TDRu Pa Rt PAT FG S PTS *Cone 1 1 0 0 29/35 5/7 0 50 Mann 8 0 8 0 0 48 *Elliott 5 0 5 0 0 30 *Pelfrey 5 0 5 0 0 30 Canadeo 3 1 2 0 0 18 Moselle 3 1 2 0 0 18 Moselle 3 1 2 0 0 18
N 11 @ Pittsburgh Steelers N 18 @ Chicago Bears N 22 @ Detroit Lions D 2 New York Yanks (GB) D 9 @ San Francisco 49ers D 16 @ Los Angeles Rams Home: 2-4 (105,969) Away: 1-5 (135,26	L 13 24 36,771 WF L 35 52 32,247 BrS L 28 31 14,297 CtS L 19 31 15,121 KS L 14 42 23,698 LAC 254 375 241,237	Rote 3 3 0 0 18 Cloud 2 1 1 0 0 12 Girard 2 0 2 0 0 1 2 1 12 Summerhays 1 0
GB Opp Total First Downs 218 236 Rushing .75 127 Passing .115 95 Penalty .28 14 Total Net Yards .3753 4470 Avg. Per Game .312.8 372.5 Total Plays .791 809 Avg. Per Play .4.7 5.5 Net Yards Rushing .1196 2152 Avg. Per Game .99.7 179.3 Total Rushes .313 496 Net Yards Passing .2557 2318 Avg. Per Game 213.1 193.2 Avg. Per Game .201.2 201.2	Rushing No Yds Avg Long TD Rote .76 523 6.9 55t 3 *Cone .56 190 3.4 16 1 Canadeo .54 131 2.4 15 1 Grimes .44 123 2.8 18t 1 Reid .23 .73 3.2 .33 0 Cloud .29 61 2.1 19 1 *Pelfrey .3 44 14.7 24 0 Moselle .12 23 1.9 7 1 Girard .4 20 5.0 32 0 Mann .2 9 4.5 9 0 Collins .5 4 0.8 1 0 Thomason .5 -5 -1.0 10 0 Packers .313 1196 .4 2.8 55t 8	Interceptions No Yds Avg Long TD
Gross Yards	National Conf. W Los Angeles Los Angeles Total Conf. W Angeles Los Angeles Total Conf. W Angeles Los Angeles Total Conf. W Angeles Los Angeles Total Conf. W Angeles Pet Detroit Pet Detroit March Conf. W Angeles Pet Detroit Pet Detroit Pet Detroit Detroit Angeles Pet Detroit Pet Detroit	Punting No Yds Avg TB In Lg B Girard 52 2101 40.4 - -66 0 *Pelfrey .5 220 44.0 - -49 0 Collins .2 81 40.5 - -49 0 *Cone .1 47 47.0 - -47 0 Rote .1 55 55.0 - -56 0 Packers .61 2504 41.0 - -66 0 Opponents .62 2333 37.6 - -72 0
By Quarter Q1 Q2 Q3 Q4 OT Pts Packers 62 56 44 92 0 254 Opponents 68 96 86 125 0 375	Receiving No Yds Avg Long TD Mann. .50 696 13.9 52 8 *Pelfrey. .38 462 12.2 49t 5 *Elliott. .35 317 9.1 33t 5 *Cone .28 315 11.3 49 0 Canadeo .22 226 10.3 46 2 Grimes .15 170 11.3 38t 1 Moselle .14 233 16.6 85 2	Punt Returns Ret FC Vds Avg Long TD Grimes 16 - 100 6.3 26 0 Moselle 80 8.9 17 0 Davis 2 - 21 10.5 17 0 Girard 9 9.0 9 9 0 Nussbaumer 3 3.0 3 0 Packers 29 - 213 7.3 26 0 Opponents 3 564 14.8 89t 2
Primary Players by Position E *C.Elliott QB T.Rote B.Mann B.Thomason *J.Martinkovic HB T.Canadeo D.Orlich *R.Pelfrey H.Davis A.Wimberly J.Girard T E.Ecker B.Grimes *H.Ruetz *A.Loomis J.Spencer D.Midung F.Reid G *D.Afflis R.Steiner P.Burris FB *F.Cone L.Manley *W.Michaels H.Nichols	Moselle	Kickoff Returns No Yds Avg Long TD Grimes 23 582 25.3 47 0 Moselle 20 547 27.4 44 0 *Michaels 5 86 17.2 26 0 Canadeo 4 101 25.3 48 0 *Martinkovic 2 34 17.0 31 0 Wimberly 2 4 2.0 3 0 Collins 1 14 40 40 40 0 *Cone 1 20 20.0 20 0 *Elliott 1 14 14.0 14 0 Summerhays 1 21 21.0 21 24 28 0 Opponents 40 741 18.5 41 0
C.Schroll D.Stephenson C J.Rhodemyre C.Schuette	Thomason. 221 125 1306 56.6 5.1 Reid 1 0 0 0.0 0.1 Packers 478 231 2846 48.3 5.1	/Att TD TD% Int Int% LG Sck Yds Rtng 02 15 5.9 20 7.8 85 - 48.6 91 11 5.0 9 4.1 75t - 73.5 90 0 0.0 0 0 - 39.6 95 26 5.4 29 6.1 85 289 60.0 10 25 8.0 22 7.0 81t 217 75.0

Head	Coach: Gene Ronzani	GB	Орр	Attend	Site
S 28	Chicago Bears (GB)L	14	24	24,656	CtS
0 5	Washington Redskins (Milw)W	35	20	9,657	MqS
0 12	Los Angeles Rams (Milw)L	28	30	21,693	MqS
0 18		24	14	14,000	CB
0 26	Detroit Lions (GB)L	17	52	24,656	CtS
N 2	Philadelphia Eagles (Milw)W	12	10	10,149	MqS
N 9	@ Chicago BearsW	41	28	41,751	WF
N 16	@ New York GiantsW	17	3	26,723	PG
N 23	Dallas Texans (GB)W	42	14	16,340	CtS
N 27	@ Detroit LionsL	24	48	39,101	BrS
D 7	@ Los Angeles RamsL	27	45	49,822	LAC
D 14	@ San Francisco 49ersL	14	24	17,579	KS
		295	312	296,127	

Home: 3-3 (107,151) **Away:** 3-3 (188,976)

GB

Opp

40

15

17

8

<u>ub</u>	Opp	-
Total First Downs 197	202	F
Rushing	87	(
Passing 95	97	*
Penalty18	18	(
Total Net Yards3859	3269	F
Avg. Per Game 321.6	272.4	*
Total Plays742	755	*
Avg. Per Play 5.2	4.3	(
Net Yards Rushing 1485	1507	*
Avg. Per Game 123.8	125.6	F
Total Rushes 405	415	5
Net Yards Passing2374	1762	F
Avg. Per Game 197.8	146.8	(
Gross Yards2688	2205	
Att./Completions 337/161	340/162	[]
Completion Pct 47.8	47.6	- 1
Had Intercepted 25	22	- 1
Punts/Average 65/40.7	72/39.0	- 1
Penalties/Yards 83/739	96/752	- (
Fumbles/Ball Lost 40/31	28/19	- (
T	40	- 1

By Quarter Q1 Q2 Q3 Q4 OT Pts 51 97 80 67 Packers 0 295 Opponents 58 75 77 102 0 312

Touchdowns.....40

Primary Players by Position

1	,, .	,	
E	C.Elliott	DE	*H.Faverty
8	*B.Howton		J.Martinkovic
	J.Keane	DT	*D.Hanner
23	B.Mann		*T.Johnson
	A.Wimberly		*D.Logan
T	*B.Dees		W.Serini
	*S.Dowden	LB	B.Forte
G	D.Afflis		*D.Teteak
34	R.Bray	DB	*B.Dillon
	*S.Ruzich		A.Loomis
30	D.Stephenson		D.Sandifer
C	J.Rhodemyre		
	*G.Schmidt		
QB	*B.Parilli		
	T.Rote		
HB	T.Canadeo		
	B.Grimes		
1	D.Moselle		
1	F.Reid		
2	C.Self		
FB	F.Cone		
6.3	*B.Floyd		

*B.Reichardt

Rushing	NO	Yds	Avg	Long	
Rote	. 58	313	5.4	30	2
Cone	. 70	276	3.9	30t	2
*Floyd	. 61	236	3.9	17	1
Canadeo	. 65	191	2.9	35	2
Reid	. 58	156	2.7	14	2
*Reichardt	. 39	121	3.1	14	1
*Parilli	. 32	106	3.3	19	1
Grimes	. 17	59	3.5	31	0
*Robinson	3	4	1.3	4	0
Pearson	2	2	1.0	2	0
Self	0	21	-	21	0
Packers	405	1485	3.7	35	11
Opponents	415	1507	3.6	74	15
National Conf.	W	LI	Pct	Pts	OP

National Conf. W	L	Τ	Pct	Pts	OP
Detroit9	3	0	.750	344	192
Los Angeles 9	3	0	.750	349	234
San Francisco 7	5	0	.583	285	221
Green Bay 6	6	0	.500	295	312
Chi. Bears5	7	0	.417	245	326
Dallas Texans 1	11	0	.083	182	427

Receiving N	o	Yds	Avg	Long	TD
*Howton 5	3	1231	23.2	90t	13
Mann3	0	517	17.2	42	6
Keane 1	8	191	10.6	29t	1
Reid 1	2	250	20.8	81t	2
Elliott1	2	114	9.5	15	1
*Floyd1	1	129	11.7	44	0
Canadeo	9	86	9.6	21t	1
Cone	8	98	12.3	37t	1
*Reichardt	5	18	3.6	12	0
Rote	1	28	28.0	28	1
Pearson	1	16	16.0	16	0
Pelfrey	1	10	10.0	10	0
Packers 16	1	2688	16.7	90t	26
Opponents16	2	2205	13.6	78t	17

* – rookie

Scoring	TD	Ru	Pa	Rt	PAT	FG	s	PTS
*Howton	13	0	13	0			0	78
Cone	3	2	1	0	32/34	1/1	0	53
Mann	6	0	6	0			0	36
*Reichardt	1	1	0	0	5/5	5/20	0	26
Reid	4	2	2	0			0	24
Canadeo	3	2	1	0			0	18
Rote	3	2	1	0			0	18
Martinkovi	c 2	0	0	2			0	12
Elliott	1	0	1	0			0	6
*Floyd	1	1	0	0			0	6
Keane	- 1	0	1	0			0	6
Loomis	1	0	0	1			0	6
*Parilli	1	1	0	0			0	6
Packers	40	11	26	3	37/39	6/21	0	295
Opponents	s 40	15	17	8	39/40	11/20	0	312

Interceptions No	Yds	Avg	Long	TD
Loomis 4	115	28.8	45t	1
Forte 4	50	12.5	25	0
*Dillon 4	35	8.8	17	0
Moselle 3	2	0.7	2	0
Sandifer2	25	12.5	19	0
M.Johnson 2	22	11.0	22	0
Wimberly 1	5	5.0	5	0
Self 1	0	0.0	0	0
*Teteak 1	0	0.0	0	0
Packers 22	254	11.5	45t	1
Opponents 25	339	13.6	80t	3

Punting N	0	Yds	Avg	TB	<u>In</u>	Lg	В	
*Parilli6	5	2645	40.7	-	-	63	0	
Packers 6	5	2645	40.7	-	-	63	0	
Opponents . 7	2	2808	39.0	-	-	68	2	

Punt Returns	Ret	FC	Yds	Avg	Long	TD
Grimes	.18	-	179	9.9	72	0
Loomis	8	-	83	10.4	31	0
Moselle	7	-	77	11.0	24	0
*Dillon	2	-	22	11.0	13	0
Sandifer	2	-	5	2.5	5	0
Canadeo	1	-	4	4.0	4	0
Packers	.38	-	370	9.7	72	0
Opponents	.36	-	281	7.8	65t	1

Kickoff Returns No	Yds	Avg	Long	TD
Grimes 18	422	23.4	34	0
Loomis 10	207	20.7	34	0
*Floyd5	75	15.0	26	0
Moselle 5	83	16.6	26	0
Self 3	85	28.3	33	0
Canadeo 2	62	31.0	40	0
Cone 2	23	11.5	13	0
*Robinson 2	49	24.5	26	0
*Dees 1	20	20.0	20	0
Martinkovic 1	0	0.0	0	0
Pelfrey1	26	26.0	26	0
*Reichardt 1	19	19.0	19	0
*Schmidt 1	14	14.0	14	0
Packers 52	1085	20.9	40	0
Opponents51	1312	25.7	89t	2

Passing Att	Cmp	Yds	Cmp%	Yds/Att	TD	TD%	Int	Int%	LG	Sck Yds	Rtng
*Parilli 177	77	1416	43.5	8.00	13	7.3	17	9.6	90t	-	56.6
Rote 157	82	1268	52.2	8.08	13	8.3	8	5.1	81t	-	85.6
Forte 2	2	4	100.0	2.00	0	0.0	0	0.0	5	-	79.2
Canadeo 1	0	0	0.0	0.00	0	0.0	0	0.0	0	-	39.6
Packers 337	161	2688	47.8	7.98	26	7.7	25	7.4	90t	314	69.9
Opponents . 340	162	2205	47.6	6.49	17	5.0	22	6.5	78t	443	58.5

1953 2-9-1, .182, SIXTH, WESTERN CONFERENCE

Head	Coach: Gene Ronzani#	GB	Opp	Attend	Site
S 27	Cleveland Browns (Milw)L	0	27	22,604	CoS
0 4	Chicago Bears (GB)L	13	17	24,835	CtS
0 11	Los Angeles Rams (Milw)L	20	38	23,353	CoS
0 18	Baltimore Colts (GB)W	37	14	18,713	CtS
0 24	@ Pittsburgh SteelersL	14	31	22,918	FoF
0 31	@ Baltimore Colts W	35	24	33,797	BMS
N 8	@ Chicago BearsT	21	21	39,889	WF
N 15	Detroit Lions (GB)L	7	14	20,834	CtS
N 22	San Francisco 49ers (Milw)L	7	37	16,378	CoS
N 26	@ Detroit LionsL	15	34	52,607	BrS
D 6	@ San Francisco 49ersL	14	48	31,337	KS
D 12	@ Los Angeles RamsL	17	33	23,069	LAC
		200	338	330,334	
Hama	. 1 E (100 717) A 1 4 1 (202 017)				

Home: 1-5 (126,717) Away: 1-4-1 (203,617)
#— Ray "Scooter" McLean and Hugh Devore served as co-head coaches for last two games of season

Scoring	TD	Ru	Da	Rt	PAT	FG	S	PTS
Cone	6	5	1	_	23/25		_	74
Howton	4	0	4	0	20/20	3/10	0	24
Parilli	4	4	'n	0			n	24
Reid	3		0	n			0	18
Mann	2	_	2	0			0	12
*Barton	1	0	1	0			0	6
Boone	1	0	1	0			Ō	6
*Carmichae	el 1	1	0	0			0	6
*Dawson	1	0	0	1			0	6
Dillon	1	0	0	1			0	6
Elliott	1	0	0	1			0	6
Papit	1	1	0	0			0	6
*Walker	1	0	0	1			0	6
Packers	27	14	9	4	23/25	5/16	0	200
Opponents	44	25	15	4	41/44	11/22	0	338

GB	Opp
Total First Downs 189	199
Rushing	95
Passing	91
Penalty17	13
Total Net Yards3220	3851
Avg. Per Game 268.3	320.9
Total Plays	719
Avg. Per Play 4.1	5.4
Net Yards Rushing 1665	1746
Avg. Per Game 138.8	145.5
Total Rushes 424	407
Net Yards Passing1555	2105
Avg. Per Game 129.6	175.4
Gross Yards1833	2341
Att./Completions 352/147	312/144
Completion Pct 41.8	46.2
Had Intercepted 34	28
Punts/Average 80/37.6	66/41.7
Penalties/Yards 67/624	84/617
Fumbles/Ball Lost 29/14	28/19
Touchdowns27	44
Rushing	25
Passing	15
Returns	4

By Quarter	Q1	Q2	Q3	Q4	OT Pts
Packers	52	62	31	55	0 200
Opponents	98	76	92	72	0 338

Oppon	ents	98	76	92	72	0 338
Prim	ary P	laye	ers	by	Posi	tion
E	C.E	lliott	D	E		G.Hays
200	B.Hov	vton			J.Mar	inkovic
	B.N	1ann	D	Т	*B.F	orester
255	*C.I	Rush			D.	Hanner
T	G.C	ifelli).Logan
1500	D.Wild	lung	LI	3		B.Forte
	*R.Za	tkoff				.Teteak
G	D.	Afflis		(.Tonn	emaker
200	B.Br	own	D	В	A	Loomis
	S.Ru	ızich			*V	.Walker
D.	Stephe					
	L.Szaf					
C		ingo				
QB		arilli				
200		Rote				
HB	B.B	ailey				

J.Boone A.Carmichael L.Coutre

*G.Dawson

*H.Ferguson

F.Reid F.Cone

492 301 199	5.2 3.3 4.1	43 41t	3 5
199		41t	5
	4.1		
	4.1	41t	- 1
180	5.5	21	0
171	4.1	19	4
134	2.6	12	0
44	7.3	21	- 1
40	5.7	14	0
39	1.8	8	0
29	2.2	13	0
24	3.4	24	0
18	3.6	18	0
-6	-6.0	-6	0
1665	3.9	43	14
1746	4.3	58	25
	134 44 40 39 29 24 18 -6	134 2.6 44 7.3 40 5.7 39 1.8 29 2.2 24 3.4 18 3.6 -6 -6.0 1665 3.9	134 2.6 12 44 7.3 21 40 5.7 14 39 1.8 8 29 2.2 13 24 3.4 24 18 3.6 18 -6 -6.0 -6 1665 3.9 43

Western Conf. W	L	Τ	Pct	Pts	OP
Detroit10	2	0	.833	271	205
San Francisco 9	3	0	.750	372	237
Los Angeles 8	3	1	.727	366	236
Chi. Bears3	8	1	.273	218	262
Baltimore 3	9	0	.250	182	350
Green Bay 2	9	1	.182	200	338

Receiving	No	Yds	Avg	Long	TD
Howton	25	463	18.5	80t	4
Mann	23	327	14.2	45	2
Cone	18	165	9.2	30	1
*Ferguson	15	86	5.7	23	0
*Rush	14	190	13.6	24	0
Elliott	13	150	11.5	19	0
*Carmichael .	12	131	10.9	52	0
Reid	10	100	10.0	26	0
Bailey	8	119	14.9	50	0
Boone	6	55	9.2	18	1
*Barton	2	51	25.5	42t	1
Coutre	1	-4	-4.0	-4	0
Packers	. 147	1833	12.5	80t	9
Opponents	. 144	2341	16.3	97t	15

-	_	rookie

Passing	Att	Cmp	Yds	Cmp%	Yds/Att	TD	TD%	Int	Int%	LG	Sck Yds	Rtng
Rote	185	72	1005	38.9	5.43	5	2.7	15	8.1	80t	-	32.4
Parilli	166	74	830	44.6	5.00	4	2.4	19	11.4	45	-	28.5
Boone	1	1	-2	100.0	-2.00	0	0.0	0	0.0	-2	-	79.2
Packers	352	147	1833	41.8	5.21	9	2.6	34	9.7	80t	278	27.5
Opponents .	312	144	2341	46.2	7.50	15	4.8	28	9.0	97t	236	50.4

Interceptions No	Yds	Avg	Long	TD
Dillon 9	112	12.4	49t	1
Aldridge5	85	17.0	34	0
*Walker4	74	18.5	54t	1
Johnson 4	39	9.8	36	0
Loomis 4	39	9.8	27	0
Hanner 1	2	2.0	2	0
*Forester1	0	0.0	0	0
Packers 28	351	12.5	54t	2
Opponents34	407	12.0	67t	2

Punting No	Yds	Avg	TB	ln	Lg	В
*Rush 60	2263	37.7	-	-	60	0
Parilli19	685	36.1	-	-	58	0
Rote 1	57	57.0	-	-	57	0
Packers 80	3005	37.6	-	-	60	0
Opponents . 66	2750	41.7	-	-	60	1

Punt Returns Ret	FC	Yds	Avg	Long	TD
*Carmichael20	-	199	10.0	52	0
*Dawson7	-	72	10.3	60t	1
Boone 5	-	24	4.8	9	0
Sandifer3	-	35	11.7	23	0
*Barton 2	-	13	6.5	9	0
Aldridge1	-	0	0.0	0	0
Coutre 1	-	5	5.0	5	0
Packers 39	-	348	8.9	60t	1
Opponents41	-	232	5.7	71t	1

Kickoff Returns No	Yds	Avg	Long	TD
*Carmichael 26	641	24.7	43	0
*Ferguson7	123	17.6	30	0
*Dawson4	102	25.5	33	0
Reid4	82	20.5	23	0
Coutre3	52	17.3	27	0
Bailey 2	34	17.0	21	0
Martinkovic 2	12	6.0	8	0
Papit 2	38	19.0	21	0
Teteak 2	62	31.0	47	0
*Barton1	14	14.0	14	0
*Forester1	12	12.0	12	0
Loomis 1	19	19.0	19	0
Wildung1	6	6.0	6	0
Packers 56	1197	21.4	47	0
Opponents40	851	21.3	47	0

Scoring

	4-8-0, .333, FIFTH, WE	STE	RN	CONFE	RENG	Œ
Hea	d Coach: Lisle Blackbourn	GB	Орр	Attend	Site	S
S 2	6 Pittsburgh Steelers (GB)L	20	21	20,675	CtS	C
0	3 Chicago Bears (GB)L	3	10	24,414	CtS	*
0 1	0 San Francisco 49ers (Milw)L	17	23	15,571	CoS	R
0 1	7 Los Angeles Rams (Milw)W	35	17	17,455	CoS	R
0 2	4 @ Baltimore Colts W	7	6	28,680	BMS	*:
0.3		37	14	25,378	CoMS	Н
N	. O omougo bourommine	23	28	47,038	WF	D
N 1		24	13	19,786	CoS	*,
N 2		17	21	20,767	CtS	P
N 2		24	28	55,532	BrS	0
D	5 @ San Francisco 49ersL	0	35	32,012	KS	
D 1	2 @ Los Angeles RamsL	27	35	38,839	LAC	<u>In</u>
		234	251	346,147		D W
Hon	ne: 2-4 (118 668) Away: 2-4 (227 479)					V۷

nome: 2-4 (110,000)	Away: 2-4 (221,419)

GB	Орр
Total First Downs 207	228
Rushing	101
Passing	119
Penalty16	8
Total Net Yards 3487	4350
Avg. Per Game 290.6	362.5
Total Plays	777
Avg. Per Play 4.8	5.6
Net Yards Rushing 1328	1871
Avg. Per Game 110.7	155.9
Total Rushes 321	403
Net Yards Passing2159	2479
Avg. Per Game 179.9	206.6
Gross Yards2454	2690
Att./Completions 412/195	374/208
Completion Pct 47.3	55.6
Had Intercepted 19	19
Punts/Average 72/41.7	64/40.1
Penalties/Yards 57/522	72/666
Fumbles/Ball Lost 21/12	22/14
Touchdowns30	33
Rushing	13
Passing	17
Returns	3

By Quarter	Q1	Q2	Q3	Q4	OT	Pts
Packers	38	70	77	49	0	234
Opponents	72	73	34	72	0	251

Primary Players by Positio

Pri	mary Player	rs D	y Position
E	C.Elliott	DE	J.Martinkovic
23	B.Howton	DT	B.Forester
93	*G.Knafelc		D.Hanner
23	*G.Knutson		J.Helluin
	*M.McGee	LB	C.Tonnemaker
T	*A.Hunter	DB	B.Dillon
	R.Zatkoff		C.Self
G	D.Afflis		V.Walker
38	*A.Barry		*G.White
	B.Brown		
300	S.Ruzich		
-92	D.Stephenson		
	L.Szafaryn		
C	J.Ringo		
QB	*B.Garrett		
	T.Rote		
HB	A.Carmichael		
100	*J.Johnson		
14	J.Psaltis		
28	F.Reid		
	*V.Switzer		
FB	F.Cone		
	H.Ferguson		

				_
Rushing No Reid .99 Rote .67 Ferguson .83 Carmichael .33	<u>Yds</u> 507 301 276 130	5.1 4.5 3.3 3.9	Long 69t 30 25 23	TD 5 8 0
*Switzer 15	59	3.9	33	0
*Johnson 7 Cone 15	31 18	4.4 1.2	10 11	0
*McGee1 *Garrett1	9 -3	9.0 -3.0	9 -3	0
Packers 321 Opponents 403	1328 1871	4.1 4.6	69t 44	13 13

Western Conf. W	L	Т	Pct	Pts	OP
Detroit 9					
Chi. Bears8	4	0	.667	301	279
San Francisco 7	4	1	.636	313	251
Los Angeles 6	5	1	.545	314	285
Green Bay 4	8	0	.333	234	251
Baltimore 3	9	0	.250	131	279

Receiving	No	Yds	Avg	Long	TD
Howton	52	768	14.8	59	2
Ferguson	41	398	9.7	49	0
*McGee	36	614	17.1	82t	ć
Carmichael	18	251	13.9	45	0
*Switzer	17	166	9.8	28	2
Reid	14	129	9.2	25	0
*Johnson	10	72	7.2	17	1
Cone	4	19	4.8	13	0
*Knafelc	3	37	12.3	15	0
Packers	. 195	2454	12.6	82t	14
Opponents	. 208	2690	12.9	71t	17

Onnonente	45	833	18 5	35	0
Packers	49	1185	24.3	88	0
Forester	1	18	18.0	18	0
Cone	1	22	22.0	22	0
Brown	1	0	0.0	0	0
Ferguson	2	31	15.5	22	0
*Johnson	4	91	22.8	28	0
*Switzer	20	500	25.0	88	0
Carmichael	20	531	26.6	49	0

* — rookie

Passing	Att	Cmp	Yds	Cmp%	Yds/Att	TD	TD%	Int	Int%	LG	Sck Yds	Rtng
Rote	382	180	2311	47.1	6.05	14	3.7	18	4.7	82t	-	59.1
*Garrett	. 30	15	143	50.0	4.77	0	0.0	1	3.3	16	-	49.7
Packers	412	195	2454	47.3	5.96	14	3.4	19	4.6	82t	295	58.5
Opponents .	374	208	2690	55.6	7.19	17	4.5	19	5.1	71t	211	72.4

Scoring	IUI	1 u	Pa	Ħι	<u> </u>	AI.	ru	3	113	
Cone	0	0	0	0	27	/29	9/16	0	54	
*McGee	9	0	9	0				0	54	
Rote	8	8	0	0				0	48	
Reid	5	5	0	0				0	30	
*Switzer	4	0	2	2				0	24	
Howton	2	0	2	0				0	12	
Dillon	1	0	0	1				0	6	
*Johnson	1	0	1	0				0	6	
Packers	30	13	14	3	27	/29	9/16	0	234	
Opponents	33	13	17	3	32	/33	7/14	0	251	
Interception	ons	N	0	Y	ds	Av	g Loi	ng	TD	
Dillon			7	1	11	15.	9 5	9t	1	
Walker			4	8	33	20.	8 .	44	0	
Self			2	2	23	11.	5	23	0	

TDRu Pa Rt PAT

FG S PTS

Dillon 7	111	15.9	59t	1
Walker4	83	20.8	44	0
Self 2	23	11.5	23	0
Teteak 1	23	23.0	23	0
Forester1	21	21.0	21	0
*White 1	20	20.0	20	0
Afflis 1	3	3.0	3	0
Tonnemaker 1	1	1.0	1	0
Zatkoff1	0	0.0	0	0
Packers 19	285	15.0	59t	1
Opponents19	380	20.0	57	1

Punting No	Yds	Avg TB	In Lg	В
*McGee72	2999	41.7 -	- 63	0
Packers 72	2999	41.7 -	- 63	0
Opponents . 64	2568	40.1 -	- 72	0

Punt Returns Ret	FC	Yds	Avg	Long	TD
*Switzer 24	-	306	12.8	93t	1
Carmichael 9	-	43	4.3	14	0
*Johnson 5	-	38	7.6	9	0
Dillon 1	-	7	7.0	7	0
Psaltis1	-	0	0.0	0	0
Packers 40	-	394	9.9	93t	1
Opponents43	-	290	6.7	61t	1

1955 6-6-0, .500, THIRD, WESTERN CONFERENCE

Head	Coach: Lisle Blackbourn	GB	Opp	Attend	Site	Scorin
S 25	Detroit Lions (GB)W	20	17	22,217	CtS	Cone
0 2	Chicago Bears (GB)W	24	3	24,662	CtS	Knafe
0 8	Baltimore Colts (Milw)L	20	24	40,199	CoS	Howto
0 16	Los Angeles Rams (Milw)W	30	28	26,960	CoS	Rote
0 23	@ Cleveland BrownsL	10	41	51,482	CMS	Fergu:
0 29	@ Baltimore ColtsL	10	14	34,411	BMS	Reid
N 6	@ Chicago BearsL	31	52	48,890	WF	Carmi
N 13	Chicago Cardinals (GB)W	31	14	20,104	CtS	Johns
N 20	San Francisco 49ers (Milw)W	27	21	19,099	CoS	Switze
N 24	@ Detroit LionsL	10	24	51,685	BrS	Szafar
D 4	@ San Francisco 49ers W	28	7	32,897	KS	Packe
D 11	@ Los Angeles RamsL	17	31	90,535	LAC	Oppoi
		258	276	463,141		

Home: 5-1 (153,241) Away: 1-5 (309,900)

GB	Opp
Total First Downs 213	196
Rushing 106	118
Passing 95	71
Penalty12	7
Total Net Yards3662	3862
Avg. Per Game 305.2	321.8
Total Plays781	734
Avg. Per Play 4.7	5.3
Net Yards Rushing 1883	2174
Avg. Per Game 156.9	181.2
Total Rushes	475
Net Yards Passing1779	1688
Avg. Per Game 148.3	140.7
Gross Yards2004	1768
Att./Completions 348/159	259/118
Completion Pct 45.7	45.6
Had Intercepted 19	31
Punts/Average 56/43.2	52/41.8
Penalties/Yards 41/401	56/490
Fumbles/Ball Lost 37/25	27/18
Touchdowns30	36
Rushing	18
Passing	13
Returns	5

By Quarter	Q1	Q2	Q3	Q4	OT	Pts
Packers	40	101	38	79	0	258
Opponents	77	59	58	82	0	276

Primary Players by Position

	,, .	,	
Е	B.Howton	DE	*N.Borden
	G.Knafelc		J.Martinkovic
T	T.Dahms		P.O'Donahue
23	R.Zatkoff	DT	B.Forester
G	B.Brown		D.Hanner
	*H.Bullough		J.Helluin
	J.Skibinski		*B.Lucky
	L.Szafaryn	LB	*T.Bettis
C	J.Ringo		D.Teteak
QB	*C.Brackins	DB	*B.Bookout
300	T.Rote		B.Dillon
HB	A.Carmichael		*D.Nix
	J.Johnson		V.Walker
	F.Reid		
	V.Switzer		Carrier .
FB	F.Cone		
	H.Ferguson		

Describing N	-	V-I-	A		TD
Rushing N	0	Yds	Avg	Long	<u> 1D</u>
Ferguson19	2	859	4.5	57	4
Rote 7	4	332	4.5	49	5
Reid 8	3	303	3.7	28	2
Johnson 4	9	210	4.3	21	0
Switzer 1	6	101	6.3	38	0
Carmichael	6	45	7.5	20	0
Cone 1	2	25	2.1	14	0
Held	1	8	8.0	8	0
Packers 43	3	1883	4.3	57	11
Opponents47	5	2174	4.6	55t	18

Western Conf. W	L	Τ	Pct	Pts	OP
Los Angeles 8	3	1	.727	260	231
Chi. Bears8	4	0	.667	294	251
Green Bay 6	6	0	.500	258	276
Baltimore 5	6	1	.455	214	239
San Francisco 4	8	0	.333	216	298
Detroit3	9	0	.250	230	275

Receiving No			Long	TD
Howton 44	697	15.8	60	5
Knafelc 40	613	15.3	48	8
Ferguson22	153	7.0	16	0
Carmichael 16	222	13.9	32	- 1
Switzer 14	103	7.4	22	1
Reid13	138	10.6	60t	1
Johnson9	71	7.9	30t	1
Cone 1	7	7.0	7	0
Packers 159	2004	12.6	60t	17
Opponents118	1768	15.0	98t	13

١	Scoring	TD	Ru	Pa	Rt	PAT	FG S	PTS
ı	Cone	0	0	0	0	30/30	16/24 0	78
ı	Knafelc	8	0	8	0		0	48
ı	Howton	5	0	5	0		0	30
ı	Rote	5	5	0	0		0	30
ı	Ferguson	4	4	0	0		0	24
ı	Reid	3	2	1	0		0	18
ı	Carmichael	2	0	1	1		0	12
ı	Johnson	1	0	1	0		0	6
ı	Switzer	1	0	1	0		0	6
ı	Szafaryn	1	0	0	1		0	6
1	Packers	30	11	17	2	30/30	16/24 0	258
ı	Opponents	36	18	13	5	36/36	8/17 0	276

Interceptions No	Yds	Avg	Long	TD
Dillon9	153	17.0	61	0
Walker6	77	12.8	36	0
*Nix5	33	6.6	12	0
Forester4	32	8.0	17	0
Zatkoff3	25	8.3	15	0
Teteak 2	41	20.5	32	0
*Bookout2	39	19.5	27	0
Packers 31	400	12.9	61	0
Opponents19	268	14.1	36	1

Punting No	Yds	Avg	ТВ	In Lo	В
*Deschaine . 56	2420	43.2	-	- 73	0
Packers 56	2420	43.2	-	- 73	0
Opponents . 52	2174	41.8	-	- 55	1

Punt Returns	Ret	FC	Yds	Avg	Long	TD
Switzer	.24	-	158	6.6	38	0
Carmichael	.10	-	89	8.9	40	0
Johnson	1	-	5	5.0	5	0
Szafaryn	1	-	28	28.0	28t	1
Packers	.36	-	280	7.8	40	1
Opponents	.36	-	223	6.2	55t	1

Kickoff Returns No	Yds	Avg	Long	TD
Switzer 17	445	26.2	57	0
Carmichael 14	418	29.9	100t	1
Forester3	52	17.3	20	0
Johnson 2	46	23.0	27	0
Reid2	21	10.5	17	0
Ferguson1	20	20.0	20	0
Packers 39	1002	25.7	100t	1
Opponents48	1157	24.1	-	0

* - rookie

Passing A	tt	Cmp	Yds	Cmp%	Yds/Att	TD	TD%	Int	Int%	LG	Sck Yds	Rtng
Rote 34	12	157	1977	45.9	5.78	17	5.0	19	5.6	60t	-	57.8
Held	4	2	27	50.0	6.75	0	0.0	0	0.0	18	-	71.9
*Brackins	2	0	0	0.0	0.00	0	0.0	0	0.0	0	-	39.6
Packers 34	18	159	2004	45.7	5.76	17	4.9	19	5.5	60t	225	57.7
Opponents 25	9	118	1768	45.6	6.83	13	5.0	31	12.0	98t	80	45.6

STADIUM ABBREVIATIONS, M-Z

MHS ..Mile High S., Denver MP Monster Park, SF MqS....Marquette S., Milw. MS . Memorial S., Champaign MTS . . M&T Bank S., Baltimore NAC . . Net. Associates C., Oak.

PBS Paul Brown S., Cin. PG Polo Grounds, N.Y. Pro Player S., Miami Pitt Stadium, Pit. . Pontiac Silverdome . Qwest Field, Seattle PSD .

QSQualcomm S., SD RCA RCA Dome, Ind. RFK .RFK Stadium, Was. RIS . RJS. .Rich Stadium, Buf. . Raymond James S., TB Reliant S., Houston RtS. . Riverfront S., Cin ...Ralph Wilson S., Buf. ...San Diego Stadium RWS.

SDv ... Sun Devil S., Tempe SF... Soldier Field, Chicago SFP ..State Fair P., Milwaukee SfS....Schaefer S., Foxboro ShS...Shea S., Flushing, N.Y. SP.. Shibe Park, Philadelphia SuS ... Sullivan S., Foxboro TaS......Tampa Stadium TgS .Tiger Stadium, Detroit

. Three Rivers S., Pit. TuS . . Tulane S., New Orleans TxS...Texas Stadium, Irving VS. Veterans S., Phi. WF . . Wrigley Field, Chicago YB Yale Bowl, Conn. ... Yankee S., Bronx

	4-8-0, .333, FIFTH (TIE), \	NES	TER	N CON	FERE	NCE 195	6
S	7 Chicago Bears (GB)	GB 16 21 38 42 21 7	20 37 33 17 28 24	Attend 24,668 24,668 24,214 24,200 40,086 28,590	Site CtS CtS CoS CoS BMS CoS	Howton 12 0 12 Rote 11 11	2 0 33 2 0 0 0 6 0 1 1
N : N : D : D :	11	14 16 24 24 20 21	38 17 20 21 38 49	49,172 17,986 54,087 22,620 32,433 45,209	WF CtS BrS CoP KS LAC	Packers 36 13 2 Opponents 44 20 11 Interceptions No Dillon	1 2 33 7 7 42 <u>Yds</u> 244
Но	me: 2-4 (144,326) Away: 2-4 (243,607)	264	342	387,933		Forester4 Capuzzi2 *Gremminger2	65

<u>GB</u>	Opp
Total First Downs 211	246
Rushing	129
Passing	104
Penalty14	13
Total Net Yards 3819	4710
Avg. Per Game 318.3	392.5
Total Plays690	772
Avg. Per Play 5.5	6.1
Net Yards Rushing 1421	2619
Avg. Per Game 118.4	218.3
Total Rushes	512
Net Yards Passing2398	2091
Avg. Per Game 199.8	174.3
Gross Yards2591	2166
Att./Completions 353/171	260/144
Completion Pct 48.4	55.4
Had Intercepted 18	21
Punts/Average 62/42.7	50/40.8
Penalties/Yards 42/393	52/493
Fumbles/Ball Lost 24/11	17/8
Touchdowns36	44
Rushing13	20
Passing 21	17
Returns 2	7

Pri	mary Playe	rs by	Position
	100		OF LEASE T
E	B.Howton	DE	N.Borden
33	G.Knafelc		J.Martinkovic
T	*F.Gregg	DT	B.Forester
25	*B.Skoronski		D.Hanner
	R.Zatkoff		J.Helluin
G	B.Brown		J.Sandusky
	J.Skibinski	LB	T.Bettis
	L.Szafaryn		D.Teteak
C	J.Ringo	DB	B.Bookout
QB	T.Rote		J.Capuzzi
30	*B.Starr		B.Dillon
НВ	A.Carmichael	*	H.Gremminger
	J.Johnson		V.Walker
	*J.Losch		DIES I
	F.Reid		
FR	F.Cone		DESTRUCTION OF THE PARTY OF THE
. 0	7.00116		STATE OF THE PARTY NAMED IN

H.Ferguson

 Q1
 Q2
 Q3
 Q4
 OT
 Pts

 51
 61
 62
 90
 0
 264

 78
 125
 54
 85
 0
 342

By Quarter Packers

Opponents

Rushing N	0	Yds	Avg	Long	TD
Rote 8	4	398	4.7	39	11
Ferguson9	9	367	3.7	24	0
Cone 4	9	211	4.3	21	2
Carmichael 3	2	199	6.2	35	0
Johnson 3	5	129	3.7	14	0
*Losch 1	9	43	2.3	8	0
Reid 1	4	39	2.8	11	0
*Starr	5	35	7.0	14	0
Packers 33	7	1421	4.2	39	13
Opponents 51	2	2619	5.1	86t	20

Western Conf. W	L	Τ	Pct	Pts	OP
Chi. Bears9	2	1	.818	363	246
Detroit9	3	0	.750	300	188
San Francisco 5	6	1	.455	233	284
Baltimore 5	7	0	.417	270	322
Green Bay 4	8	0	.333	264	342
Los Angeles 4	8	0	.333	291	307

Receiving No	Yds	Avg	Long	TD
Howton 55	1188	21.6	66t	12
Knafelc 30	418	13.9	38	6
Johnson 28	258	9.2	20	0
Ferguson22	214	9.7	25	0
Carmichael 13	180	13.8	63	1
Cone 12	218	18.2	69t	2
*Losch 7	85	12.1	43	0
Reid3	16	5.3	12	0
*Roberts 1	14	14.0	14	0
Packers 171	2591	15.2	69t	21
Opponents144	2166	15.0	70t	17

TD	Ru	Pa	Rt	PAT	FG	s	PTS
4	2	2	0	33/36	5/8	0	72
12	0	12	0			0	72
11	11	0	0			0	66
6	0	6	0			0	36
2	0	1	1			0	12
1	0	0	1			0	6
36	13	21	2	33/36	5/8	0	264
44	20	17	7	42/44	12/18	0	342
	4 12 11 6 2 1 36	4 2 12 0 11 11 6 0 2 0 1 0 36 13	4 2 2 12 012 11 11 0 6 0 6 2 0 1 1 0 0 36 13 21	4 2 2 0 12 0 12 0 11 11 0 0 6 0 6 0 2 0 1 1 1 0 0 1 36 13 21 2	12 0 12 0 11 11 0 0 6 0 6 0 2 0 1 1 1 0 0 1 36 13 21 2 33/36	4 2 2 0 33/36 5/8 12 012 0 11 11 0 0 6 0 6 0 2 0 1 1 1 0 0 1 36 13 21 2 33/36 5/8	4 2 2 0 33/36 5/8 0 12 0 12 0 0 11 11 0 0 0 6 0 6 0 0 2 0 1 1 0

Interceptions No	Yds	Avg	Long	TD
Dillon	244	34.9	45	1
Forester4	35	8.8	13	0
Capuzzi 2	65	32.5	65	0
*Gremminger 2	36	18.0	21	0
Teteak 2	20	10.0	18	0
Gorgal 2	2	1.0	2	0
Bookout1	4	4.0	4	0
Walker1	0	0.0	0	0
Packers 21	406	19.3	65	1
Opponents 18	312	17.3	95t	3

Punting No	Yds	Avg TB	In Lg	В
Deschaine 62	2649	42.7 -	- 57	0
Packers 62	2649	42.7 -	- 57	0
Opponents . 50	2040	40.8 -	- 56	0

Punt Returns Ret	FC	Yds	Avg	Long	TD
Carmichael21	-	165	7.9	22	0
*Losch 8	-	74	9.3	58	0
Reid 1	-	0	0.0	0	0
Packers 30	-	239	8.0	58	0
Opponents49	-	280	5.7	90t	1

Kickoff Returns No	Yds	Avg	Long	TD
Carmichael 33	927	28.1	106t	1
*Losch 15	390	26.0	51	0
Ferguson5	83	16.6	34	0
Forester4	36	9.0	17	0
Borden 1	0	0.0	0	0
*Gremminger 1	6	6.0	6	0
Packers 59	1442	24.4	106t	1
Opponents 48	924	19.3	45	0

* — rookie

Passing Att	Cmp	Yds	Cmp%	Yds/Att	TD	TD%	Int	Int% LC	Sck Yd	s Rtng
Rote 308	146	2203	47.4	7.15	18	5.8	15	4.9 69	-	70.6
*Starr 44	24	325	54.5	7.39	2	4.5	3	6.8 39	-	65.1
*Losch 1	1	63	100.0	63.00	1	100.0	0	0.0 63	-	158.3
Packers 353	171	2591	48.4	7.34	21	5.9	18	5.1 69	193	71.6
Opponents . 260	144	2166	55.4	8.33	17	6.5	21	8.1 70	75	71.1

1957 3-9-0, .250, SIXTH, WESTERN CONFERENCE

	50, 5	,,,,,	,		
Head Coach: Lisle Blackbourn	GB	Орр	Attend	Site	Scorin
S 29 Chicago Bears (GB)W	21	17	32,132	CiS	Cone
O 6 Detroit Lions (GB)L	14	24	32,120	CiS	Howto
0 13 Baltimore Colts (Milw)L	17	45	26,322	CoS	*Horr
0 20 San Francisco 49ers (Milw)L	14	24	18.919	CoS	McIIh
0 27 @ Baltimore Colts	24	21	48,510	BMS	Starr
N 3 New York Giants (GB)L	17	31	32,070	CiS	Fergu
N 10 @ Chicago BearsL	14	21	47,153	WF	Knafe
N 17 Los Angeles Rams (Milw)L	27	31	19,540	CoS	Parilli
N 24 @ Pittsburgh Steelers W	27	10	29,701	FoF	Carmi
N 28 @ Detroit LionsL	6	18	54,301	BrS	Dillon
D 8 @ Los Angeles RamsL	17	42	70,572	LAC	Johns
D 15 @ San Francisco 49ersL	20	27	59,100	KS	McGe
	218	311	470,440		Packe
Home: 1-5 (161,103) Away: 2-4 (309,337)	210	311	470,440		Oppo
GB Opp Rushing Total First Downs 179 226 McIlhenny			ls <u>Avg Lo</u> 34 3.8 4		*Sym
Total I list Downs 175 220 momonly		0 00		70 0	Dillon

Scoring	TD	Ru	Pa	Rt	PAT	FG	s	PTS
Cone	2	2	0	0	26/26	12/17	0	74
Howton	5	0	5	0			0	30
*Hornung	3	3	0	0	0/0	0/4	0	18
McIlhenny	3	1	2	0			0	18
Starr	3	3	0	0			0	18
Ferguson	2	1	1	0			0	12
Knafelc	2	0	2	0			0	12
Parilli	2	2	0	0			0	12
Carmichael	1	1	0	0			0	6
Dillon	1	0	0	1			0	6
Johnson	1	0	1	0			0	6
McGee	1	0	1	0			0	6
Packers	26	13	12	1	26/26	12/21	0	218
Opponents	39	18	18	3	39/39	12/22	1	311
Interception	ns	Ν	lo	Y	ds Av	g Lor	ıg	TD
*Symank			9	19	98 22	.Ō 3	36	0

GB	Орр
Total First Downs 179	226
Rushing72	117
Passing 90	97
Penalty17	12
Total Net Yards 3232	4197
Avg. Per Game 269.3	349.8
Total Plays705	776
Avg. Per Play 4.6	5.4
Net Yards Rushing 1441	2159
Avg. Per Game 120.1	179.9
Total Rushes 380	462
Net Yards Passing1791	2038
Avg. Per Game 149.3	169.8
Gross Yards2157	2185
Att./Completions 325/157	314/153
Completion Pct 48.3	48.7
Had Intercepted 23	30
Punts/Average 63/42.0	50/43.0
Penalties/Yards 43/516	75/709
Fumbles/Ball Lost 28/18	26/17
Touchdowns26	39
Rushing13	18
Passing	18
Returns	3

Rushing No	Yds	Avg	Long	TD
McIlhenny 100	384	3.8	40t	1
*Hornung 60	319	5.3	72	3
Ferguson59	216	3.7	40t	1
Cone 53	3 135	2.5	26t	2
Carmichael 37	7 118	3.2	10	1
Starr 31	98	3.2	16	3
Parilli24	1 83	3.5	20	2
McGee	5 40	8.0	24	0
*Purnell5	5 22	4.4	7	0
Howton 4	1 20	5.0	11	0
Johnson 2	2 6	3.0	3	0
Packers 380	1441	3.8	72	13
Opponents, 462	2159	4.7	76	18

Syllialik9	190	22.0	30	U
Dillon9	180	20.0	55t	1
Gremminger 5	93	18.6	45	0
Forester4	79	19.8	37	0
Palumbo 1	11	11.0	11	0
Helluin1	0	0.0	0	0
Petitbon1	0	0.0	0	0
Packers 30	EG1	18.7	55t	1
Packers 30	301	10.7	ວວເ	
Opponents 23		11.0	52t	2
				-
	252	11.0		-
Opponents 23	252	11.0 g <u>TB</u>	52t	2
Opponents 23 <u>Punting No Y</u>	252 ds Av 45 42.	11.0 g <u>TB</u>	52t	2 B
Opponents 23 Punting No Y Deschaine 63 26	252 ds Av 45 42.1 45 42.1	11.0 g <u>TB</u> 0 -	52t In Lg - 71	2 B 2

48.7
30
0/43.0
75/709
26/17
39
18
18
3

Western Conf. W	L	Т	Pct	Pts	OP
Detroit8	4	0	.667	251	231
San Francisco 8	4	0	.667	260	264
Baltimore 7	5	0	.583	303	235
Los Angeles 6	6	0	.500	307	278
Chi. Bears5	7	0	.417	203	211
Green Bay 3	9	0	.250	218	311

Punt Returns Ret	FC	Yds	Avg	Long	TD
Carmichael25	-	190	7.6	48	0
Johnson 4	-	39	9.8	13	0
Kinard 3	-	19	6.3	19	0
*Symank3	-	0	0.0	0	0
Dillon 1	-	8	8.0	8	0
Packers 36	-	256	7.1	48	0
Opponents. 40	-	149	3.7	22	0

By Quarter	Q1	Q2	Q3	Q4	ОТ	Pts
Packers	30	99	7	82	0	218
Opponents	72	61	84	94	0	311

Receiving	No	Yds	Avg	Long	TD
Howton	38	727	19.1	77t	5
*Kramer	28	337	12.0	31	0
McIlhenny	18	210	11.7	28t	2
McGee	17	273	16.1	49	1
Ferguson	15	107	7.1	17	1
Carmichael	13	184	14.2	39	0
Knafelc	9	164	18.2	53	2
Johnson	7	75	10.7	14	1
*Hornung	6	34	5.7	16	0
Cone	4	30	7.5	10	0
*Purnell	2	16	8.0	15	0
Packers	157	2157	13.7	77t	12
Opponents.	153	2185	14.3	61t	18

Kickoff Returns No	Yds	Avg	Long	TD
Carmichael 31	690	22.3	33	0
McIlhenny 14	362	25.9	53	0
Cone 5	83	16.6	25	0
Forester4	57	14.3	32	0
McGee4	69	17.3	27	0
Packers 58	1261	21.7	53	0
Opponents 42	897	21.4	46	0

* – rookie

Pri	imary Playe	rs b	y Position
E	B.Howton	DE	N.Borden
93	*R.Kramer		C.Massey
	M.McGee		*J.Temp
T	*N.Masters	DT	D.Hanner
	O.Spencer		J.Helluin
33	*C.Vereen	LB	T.Bettis
G	*N.Amundsen		*E.Danjean
	A.Barry		B.Forester
20	J.Salsbury		S.Palumbo
C	L.Lauer	DB	B.Dillon
	J.Ringo		H.Gremminger
QB	B.Parilli		B.Kinard
	B.Starr		J.Petitbon
НВ	A.Carmichael		*J.Symank
	*P.Hornung		
	J.Johnson		
-	D.McIlhenny		
FB	F.Cone		
2.3	H.Ferguson		
93	*F.Purnell		

Passing Att	Cmp	Yds	Cmp%	Yds/Att	TD	TD%	Int	Int%	LG	Sck Yds	Rtng
Starr 215	117	1489	54.4	6.93	8	3.7	10	4.7	77t	-	69.3
Parilli 102	39	669	38.2	6.56	4	3.9	12	11.8	75t	-	34.8
*Hornung 6	1	-1	16.7	-0.17	0	0.0	0	0.0	-1	-	39.6
Ferguson1	0	0	0.0	0.00	0	0.0	0	0.0	0	-	39.6
*Kramer 1	0	0	0.0	0.00	0	0.0	1:	100.0	0	-	0.0
Packers 325	157	2157	48.3	6.64	12	3.7	23	7.1	77t	366	52.8
Opponents. 314	153	2185	48.7	6.96	18	5.7	30	9.6	61t	147	51.2

Head Coach: Ray "Scooter" McLean	GE	Орр	Attend	Site
S 28 Chicago Bears (GB)	L 20	34	32,150	CiS
0 5 Detroit Lions (GB)	T 13	13	32,053	CiS
0 12 Baltimore Colts (Milw)		24	24,553	CoS
0 19 @ Washington Redskins	L 21	37	25,228	GrS
0 26 Philadelphia Eagles (GB)	W 38	35	31,043	CiS
N 2 @ Baltimore Colts	L (56	51,333	BMS
N 9 @ Chicago Bears	L 10	24	48,424	WF
N 16 Los Angeles Rams (GB)	L 7	20	28,051	CiS
N 23 San Francisco 49ers (Milw)	L 12	33	19,786	CoS
N 27 @ Detroit Lions	L 14	24	50,971	BrS
D 7 @ San Francisco 49ers	L 21	48	50,793	KS
D 14 @ Los Angeles Rams	L 20	34	54,634	LAC
1 1 1 (107 000)	193	382	449,019	

Home: 1-4-1 (167,636) Away: 0-6 (281,383)

Scoring	TD	Ru	Pa	Rt	PAT	FG	S	PTS
Hornung	2	2	0	0	22/23	11/21	0	67
McGee	7	0	7	0			0	42
Howton	2	0	2	0			0	12
McIlhenny	2	1	1	0			0	12
*Taylor	2	1	1	0			0	12
Carmichael	1	0	1	0			0	6
Dillon	1	0	0	1			0	6
Ferguson	1	1	0	0			0	6
*Francis	- 1	1	0	0			0	6
Johnson	1	0	1	0			0	6
Knafelc	1	0	1	0			0	6
Meilinger	1	0	1	0			0	6
Starr	1	1	0	0			0	6
Packers	23	7	15	1	22/23	11/21	0	193
Opponents	50	24	24	2	46/50	12/25	0	382
•								

<u>GB</u>	Орр
Total First Downs 177	236
Rushing	109
Passing	111
Penalty14	16
Total Net Yards 3241	4615
Avg. Per Game 270.1	384.6
Total Plays693	763
Avg. Per Play 4.7	6.0
Net Yards Rushing 1421	2040
Avg. Per Game 118.4	170.0
Total Rushes 345	427
Net Yards Passing1820	2575
Avg. Per Game 151.7	214.6
Gross Yards2118	2653
Att./Completions 348/161	336/175
Completion Pct 46.3	52.1
Had Intercepted 27	13
Punts/Average 62/42.3	42/41.6
Penalties/Yards 52/545	72/657
Fumbles/Ball Lost 26/17	31/19
Touchdowns23	50
Rushing	24
Passing	24
Returns	2

 By Quarter
 Q1
 Q2
 Q3
 Q4
 OT
 Pts

 Packers
 63
 44
 41
 45
 0
 193

77 113 93 99

Opponents

Rushing	No	Yds	Avg	Long	TD
Hornung	. 69	310	4.5	55	2
Ferguson	. 59	268	4.5	29	1
*Taylor	. 52	247	4.8	25	1
McIlhenny	. 74	239	3.2	36	1
*Francis	. 24	153	6.4	20	1
Starr	. 25	113	4.5	20	1
*Shanley	. 23	30	1.3	5	0
Carmichael	9	21	2.3	8	0
Parilli	8	15	1.9	5	0
McGee	1	9	9.0	9	0
Romine	1	0	0.0	0	0
Ringo	0	13	-	13	0
Salsbury	0	3	-	3	0
Packers		1421	4.1	55	7
Opponents	427	2040	4.8	80t	24
Western Conf.	W	L T	Pct	Pts	OP

		_			
Western Conf. W	L	I	Pct	Pts	OP
Baltimore 9	3	0	.750	381	203
Chi. Bears8	4	0	.667	298	230
Los Angeles 8	4	0	.667	344	278
San Francisco 6	6	0	.500	257	324
Detroit4	7	1	.364	261	276
Green Bay 1	10	1	.091	193	382

Receiving 1	OV	Yds	Avg	Long	TD
McGee	37	655	17.7	80t	7
Howton	36	507	14.1	50	2
McIlhenny	20	154	7.7	55t	1
Hornung	15	137	9.1	39	0
Meilinger	13	139	10.7	19	1
Ferguson	12	121	10.1	27	0
Johnson	10	176	17.6	61	1
Knafelc	. 8	118	14.8	40	1
*Taylor	. 4	72	18.0	31t	1
Carmichael	. 3	26	8.7	14t	1
*Shanley	. 3	13	4.3	7	0
Packers 1	61	2118	13.2	80t	15
Opponents 1	75	2653	15.2	93t	24

* - rookie

				M
Pri	mary Playe	rs b	v Position	Fe
				Jo
E	B.Howton	DE	N.Borden	Kr
	M.McGee		L.Ford	*1
	S.Meilinger		J.Temp	Ca
T	N.Masters	DT	D.Hanner	*5
	O.Spencer		J.Kimmel	Pa
G	H.Bullough	LB	T.Bettis	0
	F.Gregg		*D.Currie	"
	*J.Kramer		B.Forester	
	J.Salsbury		*R.Nitschke	
C	J.Ringo	DB	B.Dillon	
QB	*J.Francis		H.Gremminger	
	B.Parilli		B.Kinard	<u>Pa</u>
	B.Starr		J.Symank	Pa
HB	A.Carmichael		J.Whittenton	St

0 382

	B.Starr	
HB	A.Carmichael	
	P.Hornung	
	D.McIlhenny	
	A.Romine	
	*J.Shanley	
FB	H.Ferguson	
	*J.Taylor	
	<u> </u>	

Yds	Avg	Long	TD
655	17.7	80t	7
507	14.1	50	2
154	7.7	55t	1
137	9.1	39	0
139	10.7	19	1
121	10.1	27	0
176	17.6	61	1
118	14.8	40	1
72	18.0	31t	1
26	8.7	14t	1
13	4.3	7	0
2118	13.2	80t	15
2653	15.2	93t	24
	655 507 154 137 139 121 176 118 72 26 13 2118	655 17.7 507 14.1 154 7.7 137 9.1 139 10.7 121 10.1 176 17.6 118 14.8 72 18.0 26 8.7	655 17.7 80t 507 14.1 50 154 7.7 55t 137 9.1 39 139 10.7 19 121 10.1 27 176 17.6 61 118 14.8 40 72 18.0 31t 14 14 43 26 8.7 14t 13 4.3 7 2118 13.2 80t

Passing At	Cmp	Yds	Cmp%	Yds/Att	TD	TD%	Int	Int%	LG	Sck Yds	Rtng
Parilli 157	68	1068	43.3	6.80	10	6.4	13	8.3	80t	-	53.3
Starr 157	78	875	49.7	5.57	3	1.9	12	7.6	55t	-	41.2
*Francis 31	15	175	48.4	5.65	2	6.5	2	6.5	50t	-	60.6
Ferguson1	0	0	0.0	0.00	0	0.0	0	0.0	0	-	39.6
Hornung 1	0	0	0.0	0.00	0	0.0	0	0.0	0	-	39.6
McGee 1	0	0	0.0	0.00	0	0.0	0	0.0	0	-	39.6
Packers 348	161	2118	46.3	6.09	15	4.3	27	7.8	80t	298	48.0
Opponents . 336	175	2653	52.1	7.90	24	7.1	13	3.9	93t	78	86.1

Interceptions No Dillon 6 Gremminger 3		Avg 22.3 5.0	Long 46 14	TD 1
Symank1		23.0	23	0
*Nitschke 1	2	2.0	2	0
Romine 1	0	0.0	0	0
Whittenton 1	0	0.0	0	0
Packers 13 Opponents 27	174 371	13.4 13.7	46 69	1

Punting No	Yds	Avg	TB	<u>In</u>	Lg	В
McGee 62	2625	42.3	-	-	61	0
Packers 62	2625	42.3	-	-	61	0
Opponents . 42	1747	41.6	-	-	61	0

Punt Returns Ret	FC	Yds	Avg	Long	TD
Carmichael15	-	67	4.5	51	0
*Shanley 14	-	105	7.5	26	0
Romine 2	-	7	3.5	7	0
McIlhenny 1	-	0	0.0	0	0
Symank1	-	0	0.0	0	0
Packers 33	-	179	5.4	51	0
Opponents46	-	268	5.8	38	0

Kickoff Returns No	Yds	Avg	Long	TD
Carmichael 29	700	24.1	60	0
Hornung 10	248	24.8	39	0
McIlhenny 7	146	20.9	45	0
*Taylor 7	185	26.4	47	0
*Currie 2	14	7.0	7	0
Forester1	6	6.0	6	0
*Kramer 1	0	0.0	0	0
Massey 1	10	10.0	10	0
*Nitschke 1	0	0.0	0	0
Temp 1	0	0.0	0	0
Packers 60	1309	21.8	60	0
Opponents32	710	22.2	50	0

1959 7-5-0, .583, THIRD (TIE), WESTERN CONFERENCE

			_				_
Head	Coach: Vince Lombardi	GB	Opp	Attend	Site	Starting QB	Temp
S 27	Chicago Bears (GB)W	9	6	32,150	CiS	L.McHan	69
0 4	Detroit Lions (GB)W	28	10	32,150	CiS	L.McHan	59
0 11	San Francisco 49ers (GB)W	21	20	32,150	CiS	L.McHan	38
0 18	Los Angeles Rams (Milw)L	6	45	36,194	CoS	L.McHan	51
0 25	@ Baltimore Colts L	21	38	57,557	BMS	L.McHan	
N 1	@ New York GiantsL	3	20	68,837	YS	L.McHan	56
N 8	@ Chicago BearsL	17	28	46,205	WF	L.McHan	41
N 15	Baltimore Colts (Milw) L	24	28	25,521	CoS	B.Starr	34
N 22	Washington Redskins (GB)W	21	0	31,853	CiS	B.Starr	38
N 26	@ Detroit LionsW	24	17	49,221	TgS	B.Starr	32
D 6	@ Los Angeles Rams W	38	20	61,044	LAC	B.Starr	80
D 13	@ San Francisco 49ers W	36	14	55,997	KS	B.Starr	50
		248	246	528,879			
Home	e: 4-2 (190.018) Away: 3-3 (33	38.86	31)				

Home: 4-2 (190,018)	Away: 3-3 (338,861)

	_	
	GB	<u>Opp</u> 215
Total First Downs		
Rushing		101
Passing		102
Penalty		12
Total Net Yards 3		3552
Avg. Per Game 31	1.6	296.0
Total Plays	389	759
Avg. Per Play	5.4	4.7
Net Yards Rushing 19	907	1770
Avg. Per Game 15	8.9	147.5
Total Rushes	421	430
Net Yards Passing 18	832	1782
Avg. Per Game 15		148.5
Yds Lst Att to Pass	131	248
Gross Yards19		2030
Att./Completions 268/	128	329/169
Completion Pct 4		51.4
Had Intercepted		14
Punts/Average 64/4		56/44.3
Net Punting Avg 64/3		56/36.2
Penalties/Yards 49/4		51/450
Fumbles/Ball Lost 24		28/15
Touchdowns		30
Rushing		14
Passing		14
Returns		2
notarrio	!	2

By Quarter	Q1	Q2	Q3	Q4	OT	Pts
Packers	55	82	44	67	0	248
Opponents	66	68	75	37	0	246

Primary Starters

	,		
LE	M.McGee	DE	J.Temp
LT	N.Masters		B.Quinlan
	B.Skoronski	DT	H.Jordan
LG	F.Thurston		D.Hanner
C	J.Ringo	LB	D.Currie
RG	J.Kramer		R.Nitschke
RT	F.Gregg		B.Forester
RE	G.Knafelc	DB	B.Dillon
QB	L.McHan		H.Gremminger
	B.Starr		E.Tunnell
HB	P.Hornung		J.Whittenton
HB	*B.Dowler		
-	L.McIllhenny		
FB	J.Taylor		

,					
Rushing N	0	Yds	Avg	Long	TE
Hornung 15	2	681	4.5	63	7
Taylor 12	0	452	3.8	21	6
Carpenter 6	0	322	5.4	55t	•
McIlhenny 4	7	231	4.9	46	1
Starr 1	6	83	5.2	39	(
McHan1	6	64	4.0	19	(
Butler	7	49	7.0	16	(
*Dowler	1	20	20.0	20	(
Francis	2	5	2.5	8	(
Packers 42	1	1907	4.5	63	15
Opponents43	0	1770	4.1	49t	14

Western Conf. W					
Bal. Colts 9	3	0	.750	374	251
Chi. Bears8	4	0	.667	252	196
Green Bay 7	5	0	.583	248	246
San Francisco7	5	0	.583	255	237
Detroit3	8	1	.273	203	275
L.A. Rams 2	10	0	.167	242	315

Description	M-	V-I-	A		TD
Receiving	NO	Yas	Avg	Long	Iυ
*Dowler	32	549	17.2	35	4
McGee	30	695	23.2	81t	5
Knafelc	27	384	14.2	38	4
Hornung	15	113	7.5	19	0
Taylor	9	71	7.9	20t	2
McIlhenny	8	95	11.9	30	1
Carpenter	5	47	9.4	23	0
*Williams	1	11	11.0	11	0
*Butler	1	-2	-2.0	-2	0
Packers	. 128	1963	15.3	81t	16
Opponents	. 169	2030	12.0	75t	14

* — rookie

Scoring	TD	Ru	Pa	Rt	PAT	FG	S PTS	ò
Hornung	7	7	0	0	31/32	7/17	0 94	1
Taylor	8	6	2	0			0 48	3
McGee	5	0	5	0			0 30)
*Dowler	4	0	4	0			0 24	1
Knafelc	4	0	4	0			0 24	1
McIlhenny	2	1	1	0			0 12	2
*Butler	1	0	0	1			0 6	6
Carpenter	1	1	0	0			0 6	6
Forester	0	0	0	0			1 2	2
Hanner	0	0	0	0			1 2	2
Packers	32	15	16	1	31/32	7/17	2 248	3
Opponents	30	14	14	2	28/29	12/22	1 246	6
Field Goal	s 1	19	20	-29	30-39	40-4	9 50-	Ŀ
Hornung	. 0	/6	5	/7	1/2	1/3	2 0/0)
Packers	0	/6	5	7/	1/2	1/2	2 0/0)
Opponents	s1	/4	3	3/3	2/4	5/	8 1/3	3
Hornung:	10)	1,0	N)()(4	7N)(22	G,46G	()	
(29G,14N)(I)
(24N,23G)(251	l)						
Opponen	ts:	, (01)	1,46	3G,	42G)(5	5N,50	G)	
(28G,32G,4	7N,	<u>3</u> 7ا	V)(118	3,22G,1	7G,33	G)	
(43N,43G)(521	1,49	٩Ġ,	490	G,47N)()()(0B)	
(22G,32N)(. ,			

Interceptions No	Yds	Avg	Long	TD
Forester2	48	24.0	34	0
Symank2	46	23.0	25	0
Freeman 2	22	11.0	22	0
Tunnell 2	20	10.0	18	0
Gremminger 1	45	45.0	45	0
Currie 1	25	25.0	25	0
Temp 1	13	13.0	13	0
Dillon 1	7	7.0	7	0
Quinlan 1	5	5.0	5	0
Bettis 1	0	0.0	0	0
Packers 14	231	16.5	45	0
Opponents17	227	13.4	49	1

Punting No	Yds	Avg	TB	<u>In Lg</u>	В
McGee 64	2716	42.4	5	- 61	1
Packers 64	2716	42.4	5	- 61	1
Opponents . 56	2481	44.3	7	- 61	0

Punt Returns	Ret	FC	Yds	Avg	Long	TD
*Butler	.18	0	163	9.1	61t	1
Carpenter	.13	0	150	11.5	51	0
Symank	1	0	0	0.0	0	0
Tunnell	1	0	3	3.0	3	0
Packers	.33	0	316	9.6	61t	1
Opponents	.40	0	291	7.3	71t	1

Kickoff Returns No	Yds	Avg	Long	TD
*Butler 21	472	22.5	35	0
Symank14	338	24.1	39	0
McIlhenny 3	50	16.7	24	0
Francis 2	52	26.0	28	0
Nitschke 2	13	6.5	10	0
Carpenter 1	24	24.0	24	0
Packers 43	949	22.1	39	0
Opponents 40	917	22.9	85	0

Passing Att	Cmp	Yds	Cmp%	Yds/Att	TD	TD%	Int	Int%	LG	Sck Yd	s Rtng	
Starr 134	70	972	52.2	7.25	6	4.5	7	5.2	44	30	69.0	
McHan 108	48	805	44.4	7.45	8	7.4	9	8.3	81t	94	60.1	
Francis 18	5	91	27.8	5.06	0	0.0	1	5.6	24	7	25.0	
Hornung 8	5	95	62.5	11.88	2	25.0	0	0.0	30t	0	143.2	
Packers 268	128	1963	47.8	7.32	16	6.0	17	6.3	81t	131	65.9	
Opponents 329	169	2030	51 4	6 17	14	43	14	43	75t	248	67 1	

8-4-0, .667, FIRST, WESTERN CONFERENCE 1960

Head	Coach: Vince Lombardi	GB	Opp	Attend	Site	Starting QB	Temp
S 25	Chicago Bears (GB)L	14	17	32,150	CiS	B.Starr	52
0 2	Detroit Lions (GB)W	28	9	32,150	CiS	L.McHan	57
0 9	Baltimore Colts (GB) W	35	21	32,150	CiS	L.McHan	66
0 23	San Francisco 49ers (Milw) . W	41	14	39,914	CoS	L.McHan	50
0 30	@ Pittsburgh Steelers W	19	13	30,155	FoF	L.McHan	
N 6	@ Baltimore Colts L	24	38	57,808	BMS	B.Starr	
N 13	Dallas Cowboys (GB) W	41	7	32,294	CiS	B.Starr	51
N 20	Los Angeles Rams (Milw)L	31	33	35,763	CoS	B.Starr	47
N 24	@ Detroit LionsL	10	23	51,123	BrS	B.Starr	48
D 4	@ Chicago BearsW	41	13	46,406	WF	B.Starr	
D 10	@ San Francisco 49ers W	13	0	53,612	KS	B.Starr	49
D 17	@ Los Angeles Rams W	35	21	53,445	LAC	B.Starr	72
		332	209	496,970			
Home	: 4-2 (204,421) Away: 4-2 (29	2,54	19)				
NFL C	Championship						
D 26	@ Philadelphia EaglesL	13	17	67,325	FrF	B.Starr	35

<u>GB</u>	Opp
Total First Downs 237	199
Rushing	74
Passing	110
Penalty16	15
Total Net Yards 4025	3442
Avg. Per Game 335.4	286.8
Total Plays742	715
Avg. Per Play 5.4	4.8
Net Yards Rushing 2150	1285
Avg. Per Game 179.2	107.1
Total Rushes 463	350
Net Yards Passing1875	2157
Avg. Per Game 156.3	179.8
Yds Lst Att to Pass 118	275
Gross Yards1993	2432
Att./Completions 279/137	365/192
Completion Pct 49.1	52.6
Had Intercepted 13	22
Punts/Average 49/41.2	66/39.4
Net Punting Avg 49/37.1	66/36.2
Penalties/Yards 64/578	61/636
Fumbles/Ball Lost 18/12	23/15
Touchdowns41	26
Rushing 29	7
Passing	19
Returns	0

By Quarter	Q1	Q2	Q3	Q4	OT Pts
Packers	47	98	69	118	0 332
Opponents	40	53	34	82	0 209

Primary Starters									
LE	M.McGee	DE	W.Davis						
LT	B.Skoronski		B.Quinlan						
LG	F.Thurston	DT	D.Hanner						
C	J.Ringo		H.Jordan						
RG	J.Kramer	LB	D.Currie						
RT	F.Gregg		R.Nitschke						
RE	G.Knafelc		B.Forester						
QB	B.Starr	DB	H.Gremminger						
HB	P.Hornung		J.Symank						
НВ	B.Dowler		E.Tunnell						
FB	J.Taylor		J.Whittenton						

17	07,323	1111	D.C	ιαιι	55	
Rushi	ing	No	Yds	Avg	Long	
Taylor	٠	230	1101	4.8	32	11
Hornu	ng	160	671	4.2	37	13
*Moo	re	. 45	237	5.3	59t	4
McHai	n	8	67	8.4	35t	1
Carpe	nter	1	24	24.0	24	0
Hickm	an	7	22	3.1	4	0
Starr .		7	12	1.7	13	0
McGe	e	2	11	5.5	16	0
Dowle	r	1	8	8.0	8	0
*Wins	low	2	-3	-1.5	3	0
Packe	ers	463	2150	4.6	59t	29
Орро	nents	350	1285	3.7	35	7
•						
West	ern Conf.	w	L T	Pct	Pts	OP
	n Bay.				332 2	
	it			.583		212
Deno	11	/	J	.000	200 2	-11

Western Conf. W					
Green Bay 8	4	0	.667	332	209
Detroit7	5	0	.583	239	212
San Francisco 7	5	0	.583	208	205
Baltimore 6	6	1	.500	288	234
Chicago5	6	1	.455	194	299
L.A. Rams 4	7	1	.364	265	297
Dal. Cowboys 0	11	1	.000	177	369

Receiving	No	Yds	Avg	Long	TD
McGee	38	787	20.7	57t	4
Dowler	30	505	16.8	91t	2
Hornung	28	257	9.2	33	2
Taylor	15	121	8.1	27	0
Knafelc	14	164	11.7	23	0
*Moore	5	40	8.0	12t	- 1
R.Kramer	4	55	13.8	18	0
Meilinger	2	43	21.5	23	0
Carpenter	1	21	21.0	21	0
Packers	. 137	1993	14.5	91t	9
Opponents	. 192	2432	12.7	59	19
• •					

* – rookie

		_						
Scoring	TD	Ru	Pa	Rt	PAT	FG	s	PTS
Hornung	15	13	2	0	41/41	15/28	0	176
Taylor	11	11	0	0			0	66
*Moore	5	4	1	0			0	30
McGee	4	0	4	0			0	24
Dowler	2	0	2	0			0	12
Davis	1	0	0	1			0	6
McHan	1	1	0	0			0	6
Nitschke	1	0	0	1			0	6
*Winslow	1	0	0	1			0	6
Packers	41	29	9	3	41/41	15/28	0	332
Opponents	26	7	19	0	24/25	9/13	1	209

Field Goals 1-19	<u> 20-29</u>	30-39	40-49	<u>50+</u>
Hornung 3/7	5/6	4/9	3/5	0/1
Packers 3/7	5/6	4/9	3/5	0/1
Opponents4/5	2/2	2/4	1/1	0/1
Hornung: (0N,0N				
(35G,35G,45G,17G	,50N,4	ION)(32	2B,21G)
(18N,21G,21G)(12)	G,37B,	22N)(1	2G)	
(21G,41G)(30N,38)	G,23G)	(41N,3	2N)	
Opponents: (0N	,16G)(14G,20	G,48G)	1
() (33N)()(31G)()(2	23G,17	G,31G,	9G)(53	N)
() ()(35N)				

Interceptions No	Yds	Avg	Long	TD
Whittenton 6	101	16.8	52	0
Currie 4	75	18.8	33	0
Nitschke 3	90	30.0	43t	1
Gremminger 3	52	17.3	21	0
Tunnell 3	22	7.3	22	0
Forester2	18	9.0	15	0
Symank1	0	0.0	0	0
Packers 22	358	16.3	52	1
Opponents13	185	14.2	44	0

Punting N	o Yds	Avg	TB	In Lg	В
McGee3	1 1291	41.6	1	- 58	1
Dowler 1	8 729	40.5	2	- 61	2
Packers 4	9 2020	41.2	3	- 61	3
Opponents . 6	6 2600	36.2	2	- 59	3

Punt Returns Re	et I	FC	Yds	Avg	Long	TD
*Wood 1	6	0	106	6.6	33	0
Carpenter	9	0	59	6.6	12	0
Forester	1	0	7	7.0	7	0
Packers 2	6	0	172	6.6	33	0
Opponents2	2	0	144	6.5	25	0
Kickoff Returns	No	,	Yds	Avg	Long	TD
Carpenter	12	- 1	249	20.8	29	0
****	40		207	00.4	0.4	0

KICKOTT RETURNS NO	Yas	Avg	Long	Iυ
Carpenter 12	249	20.8	29	0
*Moore 12	397	33.1	84	0
Symank4	103	25.8	32	0
Hickman 3	54	18.0	27	0
Nitschke 2	33	16.5	17	0
Meilinger1	0	0.0	0	0
Temp 1	16	16.0	16	0
Packers 35	852	24.3	84	0
Onnonents 57	1158	20.3	42	0

Passing	Att	Cmp	Yds	Cmp%	Yds/Att	TD	TD%	Int	Int%	LG	Sck Yd	s Rtng	
Starr	172	98	1358	57.0	7.90	4	2.3	8	4.7	91t	78	70.8	
McHan	. 91	33	517	36.3	5.68	3	3.3	5	5.5	47	33	44.1	
Hornung	. 16	6	118	37.5	7.38	2	12.5	0	0.0	40t	7	103.6	
Packers	279	137	1993	49.1	7.14	9	3.2	13	4.7	91t	118	64.1	
Opponents .	365	192	2432	52.6	6.66	19	5.2	22	6.0	59	275	65.9	

L	_	
ũ	'n	

1901	1-3-0, ./80, FIRST, WESTERI	CONFERENCE
Head Coach: Vince Lombardi GB	Opp Attend Site Starting QB Temp	Scoring TD Ru Pa Rt PAT FG S PTS
S 17 Detroit Lions (Milw) L 13	17 44,307 CoS B.Starr 72	Hornung 10 8 2 0 41/41 15/22 0 146
S 24 San Francisco 49ers (GB)W 30	10 38,669 CiS B.Starr 52	Taylor 16 15 1 0 0 96
O 1 Chicago Bears (GB)	0 38,669 CiS B.Starr 45	McGee 7 0 7 0 0 42
O 8 Baltimore Colts (GB) W 45	7 38,669 CiS B.Starr 72	R.Kramer 4 0 4 0 0 24
0 15 @ Cleveland BrownsW 49		Dowler 3 0 3 0 0 18
0 22 @ Minnesota Vikings W 33	7 42,007 Met B.Starr 53	Moore 2 1 1 0 0 12
0 29 Minnesota Vikings (Milw)W 28	10 44,112 CoS B.Starr 64	Wood 2 0 0 2 0 12
N 5 @ Baltimore ColtsL 21	45 57,641 BMS B.Starr	Agajanian 0 0 0 0 8/8 1/2 0 11 Currie 1 0 0 1 0 6
N 12 @ Chicago Bears	28 49,711 WF B.Starr 39	Currie 1 0 0 1 0 6 *Pitts 1 1 0 0 0 6
N 19 Los Angeles Rams (GB) W 35	17 38,669 CiS B.Starr 31 9 55.662 TgS B.Starr 44	Roach 1 1 0 0 0 6
N 23 @ Detroit Lions		Starr 1 1 0 0 0 6
D 10 @ San Francisco 49ers L 21	22 55,722 KS B.Starr 50	Whittenton 1 0 0 1 0 6
D 17 @ Los Angeles Rams W 24		Packers 49 27 18 4 49/49 16/24 0 391
the state of the s	223 675,061	Opponents 26 12 13 1 26/26 13/21 1 223
Home: 6-1 (290,107) Away: 5-2 (384,9		
NFL Championship	0 1)	Field Goals 1-19 20-29 30-39 40-49 50+
D 31 New York Giants (GB)W 37	0 39,029 CiS B.Starr 20	Hornung 8/9 3/4 2/4 1/1 1/4
2 0 0 110 120 120 120 120 120 120 120 12		Agajanian 0/0 1/1 0/1 0/0 0/0
GB Opp	Rushing No Yds Avg Long TD	Packers 8/9 4/5 2/5 1/1 1/4 Opponents 7/7 2/3 1/3 3/7 0/1
Total First Downs 274 245	Taylor 243 1307 5.4 53 15	Opponents7/7 2/3 1/3 3/7 0/1 Hornung: (55N,15G,26G)(13G,43G,15G,
Rushing	Hornung 127 597 4.7 54t 8	8N)(37G)(38G)(21N)(13G,18G,13G,16G)()
Passing	Moore	(52B)(51G,51B)()(36N,9G)(23G,25G)(34N)()
Penalty	*Pitts	Agajanian: ()()()()()()()()(35B)()()()(28G)
Total Net Yards 4714 4051 Avg. Per Game 336.7 289.4	Starr	Opponents: (44G,52B)(46G)()()
Total Plays780 826	Carpenter	(27G,42N) (42N)(13G)(12G)(33N)(48N,27G)
Avg. Per Play 6.0 4.9	Roach 2 -5 -2.5 1t 1	(13G,34G,28N,16G)(41G,34N)(10G,14G)
Net Yards Rushing 2350 1694	Packers 474 2350 5.0 69 27	(44B,17G)
Avg. Per Game 167.9 121.0	Opponents412 1694 4.1 55t 12	
Total Rushes 474 412		Interceptions No. Vdc Ave Long TD
Net Yards Passing 2364 2357	Western Conf. W. I. T. Det. Dtc. OD	Interceptions No Yds Avg Long TD Symank5 99 19.8 41 0
Avg. Per Game 168.9 168.4	Western Conf. W L T Pct Pts OP Green Bay. 11 3 0 .786 391 223	Whittenton 5 98 19.6 41t 1
Yds Lst Att to Pass 138 273	Detroit 8 5 1 .615 270 258	Gremminger 5 54 10.8 41 0
Gross Yards2502 2630	Baltimore 8 6 0 .571 302 307	Wood 5 52 10.4 21 0
Att./Completions 306/177 414/218 Completion Pct 57.8 52.7	Chicago 8 6 0 .571 326 302	Currie
Had Intercepted	San Francisco 7 6 1 .538 346 272	Nitschke 2 41 20.5 27 0
Punts/Average 51/43.0 49/37.8	L.A. Rams 4 10 0 .286 263 333	Forester 2 33 16.5 33 0
Net Punting Avg 51/33.0 49/29.7	Minnesota 3 11 0 . 214 285 407	*Adderley 1 9 9.0 9 0
Penalties/Yards 66/647 52/609		Hanner
Fumbles/Ball Lost 18/10 30/17	Receiving No Yds Avg Long TD	Packers 29 446 15.4 41t 2 Opponents 16 238 14.9 63 0
Touchdowns49 26	McGee51 883 17.3 53 7	Opponents16 236 14.9 63 0
Rushing	Dowler 36 633 17.6 78t 3	Punting No Yds Avg TB In Lg B
Passing	R.Kramer 35 559 16.0 53t 4	Dowler 38 1674 44.1 10 - 75 0
Returns 4 1	Taylor	McGee13 520 40.0 0 - 51 0
	Hornung 15 145 9.7 34t 2	Packers 51 2194 43.0 10 - 75 0
By Quarter Q1 Q2 Q3 Q4 OT Pts	Moore 8 41 5.1 11 1 Knafelc 3 32 10.7 13 0	Opponents . 49 1851 29.7 2 - 61 0
Packers 100 123 44 124 0 391	Carpenter 3 29 9.7 16 0	
Opponents 45 81 39 58 0 223	*Pitts 1 5 5.0 5 0	Punt Returns Ret FC Yds Avg Long TD
	Packers 177 2502 14.1 78t 18	Wood 14 11 225 16.1 72t 2
	Opponents218 2630 12.1 51t 13	Carpenter 6 5 130 21.7 48 0
Primary Starters	••	Packers 20 16 355 17.8 72t 2
LE M.McGee LE W.Davis	* — rookie	Opponents25 4 313 12.5 90t 1
LT B.Skoronski LT D.Hanner		
LG F.Thurston RT H.Jordan		Kickoff Returns No Yds Avg Long TD
C J.Ringo RE B.Quinlan		*Adderley 18 478 26.6 61 0
RG J.Kramer LLB D.Currie		Moore15 409 27.3 60 0
F.Gregg MLB R.Nitschke		Symank4 121 30.3 38 0 Forester3 55 18.3 20 0
RT F.Gregg RLB B.Forester		Forester3 55 18.3 20 0 *Pitts1 14 14.0 14 0
N.Masters LH H.Gremminger		Packers 41 1077 26.3 61 0
RE R.Kramer RH J.Whittenton QB B.Starr LS J. Symank		Opponents69 1597 23.1 64 0
HB P.Hornung RS W.Wood		- F.F
HB B.Dowler	Passing Att Cmp Yds Cmp% Yds	
FB J.Taylor		20 16 5.4 16 5.4 78t 138 80.3
	Hornung 5 3 42 60.0 8.	
	Roach 4 0 0 0 0.0 0.1	00 0 0.0 0 0.0 0 0 39.6

Moore 2 2 42 Packers . . . 306 177 2502

Opponents . 414 218 2630

5.9 16

3.1 29

0 158.3

82.2

5.2 78t 138

7.0 51t 273 53.7

1 50.0 0 0.0 22t

21.00

8.18 18

6.35 13

100.0 **57.8**

52.7

13-1-0, .929, FIRST, WESTERN CONFERENCE 1962

Head Coach: Vince Lombardi	GB	Орр	Attend	Site	Starting QB	Temp
S 16 Minnesota Vikings (GB) W	34	7	38,669	CiS	B.Starr	74
S 23 St. Louis Cardinals (Milw) W	17	0	44,885	CoS	B.Starr	61
S 30 Chicago Bears (GB)W	49	0	38,669	CiS	B.Starr	70
0 7 Detroit Lions (GB)W	9	7	38,669	CiS	B.Starr	58
0 14 @ Minnesota Vikings W	48	21	41,475	Met	B.Starr	75
0 21 San Francisco 49ers (Milw) . W	31	13	46,010	CoS	B.Starr	55
0 28 @ Baltimore Colts	17	6	57,966	BMS	B.Starr	1970
N 4 @ Chicago BearsW	38	7	48,753	WF	B.Starr	30
N 11 @ Philadelphia EaglesW	49	0	60,671	FrF	B.Starr	53
N 18 Baltimore Colts (GB)W	17	13	38,669	CiS	B.Starr	36
N 22 @ Detroit LionsL	14	26	57,598	TgS	B.Starr	32
D 2 Los Angeles Rams (Milw)W	41	10	46,833	CoS	B.Starr	57
D 9 @ San Francisco 49ers W	31	21	53,769	KS	B.Starr	60
D 16 @ Los Angeles Rams W	20	17	60,353	LAC	B.Starr	70
ATC AND SER	415	148	672,989			-
Home: 7-0 (292,404) Away: 6-1 (38	30,58	35)				
NFL Championship						3
D 30 @ New York GiantsW	16	7	64,892	YS	B.Starr	17
GB Opp		Rushi	ng I	No Y	ds Avg Loi	ng TD

GB Total First Downs 281	<u>Opp</u> 191 88
Rushing	94
Penalty16	9
Total Net Yards 4791	3277
Avg. Per Game 342.2	234.1
Total Plays829	759
Avg. Per Play 5.8	4.3
Net Yards Rushing 2460	1531
Avg. Per Game 175.7	109.4
Total Rushes 518	404
Net Yards Passing2331	1746
Avg. Per Game 166.5	124.7
Yds Lst Att to Pass 290	338
Gross Yards2621	2084
Att./Completions 311/187	355/187
Completion Pct 60.1	52.7
Had Intercepted 13	31
Punts/Average 50/40.9	58/43.2
Net Punting Avg 50/36.1	58/37.2
Penalties/Yards 59/617	54/611
Fumbles/Ball Lost 29/15	28/19
Touchdowns53	17
Rushing36	4
Passing	10
Returns	3

By Quarter	Q1	Q2	Q3	Q4	OT Pts
Packers	71	115	93	136	0 415
Opponents	26	71	16	35	0 148

Prir	nary Starte	rs	
LE	M.McGee	LE	W.Davis
LT	B.Skoronski	LT	D.Hanner
LG	F.Thurston	RT	H.Jordan
C	J.Ringo	RE	B.Quinlan
RG	J.Kramer	LLB	D.Currie
RT	F.Gregg	MLB	R.Nitschke
RE	R.Kramer	RLB	B.Forester
QB	B.Starr	LH	H.Adderley
НВ	P.Hornung	RH .	J.Whittenton
НВ	B.Dowler	LS H.	Gremminger
ED	LTouler	DC	14/14/aad

Rushing	Nο	Vds	Δνα	Long	TD
Taylor				51	19
Moore	112	377	3.4	32t	7
Hornung	. 57	219	3.8	37t	5
*Gros	. 29	155	5.3	26	2
Pitts	. 22	110	5.0	26t	2
Starr	. 21	72	3.4	18	1
McGee	3	52	17.3	36	0
Roach	1	5	5.0	5	0
R.Kramer	1	-4	-4.0	-4	0
Packers	518	2460	4.7	51	36
Opponents	404	1531	3.8	40	4

Western Conf. W	L	T	Pct	Pts	OP
Green Bay. 13	1	0	.929	415	148
Detroit 11	3	0	.786	315	177
Chicago9	5	0	.643	321	287
Baltimore 7	7	0	.500	293	288
San Francisco 6	8	0	.429	282	331
Minnesota2	11	1	.154	254	410
L.A. Rams 1	12	1	.077	220	334

Receiving	No	Yds	Avg	Long	<u> 1D</u>
McGee	. 49	820	16.7	64	3
Dowler	. 49	724	14.8	41	2
R.Kramer	. 37	555	15.0	54t	7
Taylor	. 22	106	4.8	24	0
Moore	. 11	100	9.1	34	0
Hornung	9	168	18.7	83t	2
Carpenter	7	104	14.9	22	0
Pitts	3	44	14.7	29	0
Packers	187	2621	14.0	83t	14
Opponents	187	2084	11.1	63	10

* —	rookie
-----	--------

	Scoring	TD	Ru	Do	D÷	PAT	FG S	DTC
1		19	_	0	<u>Ur</u>	FAI	<u>ru s</u>	
ı	Taylor			-	•		•	
ı	Hornung	7	5	2	0	14/14	6/10 0	74
ı	J.Kramer	0	0	0	0	38/39	9/11 0	65
ı	R.Kramer	7	0	7	0		0	42
ı	Moore	7	7	0	0		0	42
ı	McGee	3	0	3	0		0	18
ı	Adderley	2	0	0	2		0	12
ı	Dowler	2	0	2	0		0	12
ı	*Gros	2	2	0	0		0	12
ı	Pitts	2	2	0	0		0	12
ı	Davis	1	0	0	1		0	6
ı	Starr	1	1	0	0		0	6
ı	Packers	53	36	14	3	52/53	15/21 0	415
١	Opponents	17	4	10	3	17/17	9/23 1	148

Field Goals 1-19	20-29	30-39	40-49 50+
J.Kramer 3/3	3/3	3/4	0/1 0/0
Hornung 4/5	1/2	0/1	1/2 0/0
Packers 7/8	4/5	3/5	1/3 0/0
Opponents3/4	0/2	4/9	2/8 0/0
J.Kramer: ()()()()(14G,	35G,43	B)(27G)
(23G)(17G)()(24G))(31B)(35G,37	G)(17G)()
Hornung: (36N,1	10G,45	G)(0N,1	3G)()(15G,
15G,47N,21G)()()()()(251	d)()()()	00
Opponents: ()(0	N)(34f	V)(25B,	41N)()
(31G,13G,36N)(34	G,47N	34G,38	N)(47N)
()(42G,18G)(38B,4	17G,24I	B)(13G)	(36N)
(39G,41N,43N,43N	1)		

Interceptions No	Yds	Avg	Long	TD
Wood9	132	14.7	37	0
Adderley 7	132	18.9	50t	1
Gremminger 5	88	17.6	35	0
Nitschke 4	56	14.0	28	0
Whittenton 3	40	13.3	36	0
Quinlan 1	4	4.0	4	0
Hanner 1	0	0.0	0	0
Jordan1	0	0.0	0	0
Packers 31	452	14.6	50t	1
Opponents 13	122	9.4	35	1

ı <u>Punting No</u>	Yds	Avg	ТВ	<u>In</u>	Lg	В
Dowler 36	1550	43.1	2	-	75	0
McGee 14	496	35.4	1	-	56	0
Packers 50	2046	40.9	3	-	75	0
Opponents . 58	2506	43.2	3	-	80	0

Punt Returns	Ret	FC	Yds	Avg	Long	TD
Wood	.23	9	273	11.9	65	0
Pitts	7	3	17	2.4	7	0
Kostelnik	1	0	0	0.0	0	0
Packers	.31	12	290	9.4	65	0
Opponents	.20	6	183	9.2	85t	1

Kickoff Returns No	Yds	Avg	Long	TD	
Adderley 15	418	27.9	103t	1	
Moore 13	284	21.8	28	0	
*Gros 1	7	7.0	7	0	
Nitschke 1	7	7.0	7	0	
Packers 30	716	23.9	103t	1	
Opponents76	1524	20.1	47	0	

Passing Att	Cmp	Yds	Cmp%	Yds/Att	TD	TD%	Int	Int%	LG	Sck Yds	Rtng
Starr 285	178	2438	62.5	8.55	12	4.2	9	3.2	83t	286	90.7
Roach 12	3	33	25.0	2.75	0	0.0	0	0.0	18	4	39.6
Hornung 6	4	80	66.7	13.33	0	0.0	2	33.3	41	0	70.1
Moore 5	2	70	40.0	14.00	2	40.0	1	20.0	45t	0	87.5
Pitts 2	0	0	0.0	0.00	0	0.0	0	0.0	0	0	39.6
McGee 1	0	0	0.0	0.00	0	0.0	11	100.0	0	0	0.0
Packers 311	187	2621	60.1	8.43	14	4.5	13	4.2	83t	290	84.9
Opponents . 355	187	2084	52.7	5.87	10	2.8	31	8.7	63	338	43.4

1963 11-2-1, .846, SECOND, WESTERN CONFERENCE

Head	Coach: Vince Lombardi	GB	Орр	Attend	Site	Starting QB	Temp
S 15			10	42,327	CiS	B.Starr	70
S 22	Detroit Lions (Milw) W	31	10	45,912	CoS	B.Starr	58
S 29			20	42,327	CiS	B.Starr	56
0 6	Los Angeles Rams (GB) W	42	10	42,327	CiS	B.Starr	84
0 13	@ Minnesota Vikings W	37	28	42,567	Met	B.Starr	75
0 20	@ St. Louis Cardinals W	30	7	32,224	BuS	B.Starr	85
0 27	@ Baltimore Colts W	34	20	60,065	BMS	J.Roach	- 1
N 3	Pittsburgh Steelers (Milw) W	33	14	46,293	CoS	J.Roach	57
N 10	Minnesota Vikings (GB) W	28	7	42,327	CiS	J.Roach	50
N 17	@ Chicago BearsL	7	26	49,166	WF	J.Roach	67
N 24	San Francisco 49ers (Milw) . W	28	10	45,905	CoS	B.Starr	39
N 28	@ Detroit LionsT	13	13	54,016	TgS	B.Starr	50
D 7	@ Los Angeles Rams W	31	14	52,357	LAC	B.Starr	82
D 14	@ San Francisco 49ers W	21	17	31,031	KS	B.Starr	45
	-	369	206	628,844			
Home	e: 6-1 (307,418) Away: 5-1-1 (321.	,426)				

Home: 6-1 (307,418) Away: 5-1-1 (321,426) Playoff Bowl

*J 5 Cleveland Browns (@ Miami) W 40 23 54,921

GB	Opp
Total First Downs 258	193
Rushing	92
Passing	87
Penalty18	14
Total Net Yards 4781	3599
Avg. Per Game 341.5	257.1
Total Plays869	845
Avg. Per Play 5.5	4.3
Net Yards Rushing 2248	1586
Avg. Per Game 160.6	113.3
Total Rushes 504	428
Net Yards Passing2533	2013
Avg. Per Game 180.9	143.8
Sacked/Yards Lost 20/178	39/327
Gross Yards2711	2340
Att./Completions 345/179	378/180
Completion Pct 51.9	47.6
Had Intercepted 21	22
Punts/Average 51/44.7	59/43.4
Net Punting Avg 51/39.2	59/38.1
Penalties/Yards 53/517	59/568
Fumbles/Ball Lost30/20	31/21
Touchdowns46	23
Rushing	11
Passing	9
Returns	3

By Quarter	Q1	Q2	Q3	Q4	OT	Pts
Packers	66	97	92	114	0	369
Opponents	47	47	44	68	0	206

Prin	nary Starte	ers	
LE	M.McGee	LE	W.Davis
LT	B.Skoronski	LT	D.Hanner
LG	F.Thurston	RT	H.Jordan
C	J.Ringo	RE	*L.Aldridge
RG	J.Kramer	LLB	D.Currie
RT	F.Gregg	MLB	R.Nitschke
RE	R.Kramer	RLB	B.Forester
QB	B.Starr	LH	H.Adderley
HB	T.Moore	RH .	J.Whittenton
HB	B.Dowler	LS H.	Gremminger
FB	J.Taylor	RS	W.Wood
		-5	

Rushing	No	Yds	Avg	Long	TD
Taylor	248	1018	4.1	40t	9
Moore	132	658	5.0	77t	6
Pitts	. 54	212	3.9	34t	5
Gros	. 48	203	4.2	19t	2
Starr	. 13	116	8.9	20	0
Roach	3	31	10.3	22	0
Carpenter	2	8	4.0	5	0
Mestnik	1	4	4.0	4	0
Norton	2	0	0.0	4	0
Bratkowski	1	-2	-2.0	-2	0
Packers	504	2248	4.5	77t	22
Opponents	428	1586	3.7	52t	11

Western Conf. W	L	Τ	Pct	Pts	OP
Chicago11	1	2	.917	301	144
Green Bay. 11	2	1	.846	369	206
Baltimore 8	6	0	.571	316	285
Detroit5	8	1	.385	326	265
Minnesota 5	8	1	.385	309	390
Los Angeles 5	9	0	.357	210	350
San Francisco 2	12	0	.143	198	391

Receiving	No	Yds	Avg	Long	TD
Dowler	. 53	901	17.0	53t	6
McGee	. 39	749	19.2	64	6
R.Kramer	. 32	537	16.8	49	4
Moore	. 23	237	10.3	45t	2
Taylor	. 13	68	5.2	27t	1
Pitts	9	54	6.0	21	1
*Fleming	7	132	18.9	33	2
Gros	1	19	19.0	19	0
Carpenter	1	12	12.0	12	0
Jeter	1	2	2.0	2	0
Packers	179	2711	15.1	64	22
Opponents	180	2340	13.0	62	9

* – rookie

		_	_	_				
Scoring	TD	Ru	<u>Pa</u>		PAT			PTS
J.Kramer	0	0	0	0	43/46	16/34	0	91
Taylor	10	9	1	0			0	60
Moore	8	6	2	0			0	48
Dowler	6	0	6	0			0	36
McGee	6	0	6	0			0	36
Pitts	6	5	1	0			0	36
R.Kramer	4	0	4	0			0	24
*Fleming	2	0	2	0			0	12
Gros	2	2	0	0			0	12
Adderley	1	0	0	1			0	6
Gremminge	er 1	0	0	1			0	6
Davis	0	0	0	0			1	2
Packers	46	22	22	2	43/46	16/34	1	369
Opponents	23	11	9	3	23/23	15/33	0	206

Opponents: (32G,27N)(36G)(43N,9G,52G) (33G)(28N,10B)(42N)(0B,45G,33G)(40N) (36G,50N,47N)(29G,46G,19N,19G,35N, 35G,49N)(32G)(42N,27G,37G,52N,40N)() (52N,50N,44G)

Interceptions No	Yds	Avg	Long	TD
Adderley 5	86	17.2	39	0
Wood5	67	13.4	22	0
Whittenton 4	90	22.5	33	0
Gremminger 3	25	8.3	16	0
Nitschke2	8	4.0	5	0
Currie 1	23	23.0	23	0
Forester1	13	13.0	13	0
Hanner 1	0	0.0	0	0
Packers 22	312	14.2	39	0
Opponents 21	297	14.1	47t	1
Punting No Y	ds Ave	TB	In Lg	В
Norton 51 22	79 44.	7 3	- 61	0

Packers 51 2 Opponents . 59 2					•
Punt Returns Ret Wood 19 Pitts 7	9	169	8.9	41	0

41 0

Packers 26 16 229 8.8

Opponents...29 10 220 7.6 32

Kickoff Returns No	Yds	Avg	Long	TD
Adderley 20	597	29.9	98t	1
Gros 17	430	25.3	51	0
Carpenter 5	75	15.0	24	0
*Fleming 1	0	0.0	0	0
J.Kramer 1	0	0.0	0	0
Mestnik1	0	0.0	0	0
Wood 1	20	20.0	20	0
Packers 46	1122	24 4	981	1

Opponents....69 1331 19.3 93

Passing Att	Cmp	Yds	Cmp%	Yds/Att	TD	TD%	Int	Int%	LG	Sck/Yds	Rtng
Starr 244	132	1855	54.1	7.60	15	6.1	10	4.1	53t	11/109	82.3
Bratkowski 11	4	96	36.4	8.73	1	9.1	3	27.3	64	0/0	59.5
Roach 84	38	620	45.2	7.38	4	4.8	8	9.5	45t	7/53	46.8
Moore 4	3	99	75.0	24.75	1	25.0	0	0.0	49	1/6	156.3
Pitts 2	2	41	100.0	20.50	1	50.0	0	0.0	21t	0/0	158.3
Taylor 0	0	0	0.0	0.00	0	0.0	0	0.0	0	1/10	0.0
Packers 345	179	2711	51.9	7.86	22	6.4	21	6.1	64	20/178	74.0
Opponents . 378	180	2340	47.6	6.19	9	2.4	22	5.8	62	39/327	51.2

Head	Coach: Vince Lombardi	GB	Opp	Attend	Site	Starting QB	Temp
S 13	Chicago Bears (GB)W	23	12	42,327	CiS	B.Starr	64
S 20	Baltimore Colts (GB) L	20	21	42,327	CiS	B.Starr	68
S 28	@ Detroit Lions	14	10	59,203	TgS	B.Starr	
0 4	Minnesota Vikings (GB) L	23	24	42,327	CiS	B.Starr	52
0 11	San Francisco 49ers (Milw) . W	24	14	47,380	CoS	B.Starr	43
0 18	@ Baltimore Colts L	21	24	60,213	BMS	B.Starr	
0 25	Los Angeles Rams (Milw)L	17	27	47,617	CoS	B.Starr	75
N 1	@ Minnesota Vikings W	42	13	44,278	Met	B.Starr	58
N 8	Detroit Lions (GB)W	30	7	42,327	CiS	B.Starr	50
N 15	@ San Francisco 49ers L	14	24	38,483	KS	B.Starr	50
N 22	Cleveland Browns (Milw) W	28	21	48,065	CoS	B.Starr	25
N 29	@ Dallas Cowboys W	45	21	44,975	CB	B.Starr	64
D 5	@ Chicago BearsW	17	3	43,636	WF	B.Starr	28
D 13	@ Los Angeles Rams T	24	24	40,735	LAC	B.Starr	62
		342	245	643,893			
Home	: 4-3 (312,370) Away: 4-2-1 (331	523)				
Playo	ff Bowl						
*J 3	St. Louis Cardinals (@ Miami) L	17	24	56,218			

<u>GB</u>	Opp
Total First Downs 250	197
Rushing	95
Passing 106	91
Penalty11	11
Total Net Yards 4381	3179
Avg. Per Game 312.9	227.1
Total Plays863	780
Avg. Per Play 5.1	4.1
Net Yards Rushing 2276	1532
Avg. Per Game 162.6	109.4
Total Rushes 495	417
Net Yards Passing2105	1647
Avg. Per Game 150.4	117.6
Sacked/Yards Lost 47/369	45/333
Gross Yards2474	1980
Att./Completions 321/186	
Completion Pct 57.9	54.4
Had Intercepted 6	16
Punts/Average 56/42.2	72/43.5
Net Punting Avg 56/33.0	72/36.2
Penalties/Yards 50/576	56/521
Fumbles/Ball Lost 25/17	34/25
Touchdowns44	30
Rushing23	15
Passing	11
Returns 5	4

By Quarter	Q1	Q2	Q3	Q4	OT Pts
Packers	63	132	65	82	0 342
Opponents	49	92	57	47	0 245

_			$\overline{}$
Prin	nary Starte	rs	
LE	M.McGee	LE	W.Davis
LT	N.Masters	LT	R.Kostelnik
LG	F.Thurston		D.Hanner
C	B.Skoronski	RT	H.Jordan
	*K.Bowman	RE	L.Aldridge
RG	D.Grimm	LLB	D.Currie
RT	F.Gregg	MLB	R.Nitschke
RE	R.Kramer	RLB	L.Caffey
QB	B.Starr	LH	H.Adderley
HB	P.Hornung	RH	J.Whittenton
HB	B.Dowler	LS	*T.Brown
FB	J.Taylor	RS	W.Wood

Rushing No	Yds	Avg	Long	TD
Taylor 235	1169	5.0	84t	12
Hornung 103	415	4.0	40	5
Moore 102	371	3.6	35	2
Starr 24	165	6.9	28	3
Pitts 27	127	4.7	27	1
Norton 1	24	24.0	24	0
*Crutcher 1	5	5.0	5	0
Bratkowski 2	0	0.0	0	0
Packers 495	2276	4.6	84t	23
Opponents417	1532	3.7	53t	15

Western Conf. W	L	T	Pct	Pts	OP
Baltimore 12	2	0	.857	428	225
Green Bay 8	5	1	.615	342	245
Minnesota8	5	1	.615	355	296
Detroit7	5	2	.583	280	260
L.A. Rams 5	7	2	.417	283	339
Chicago5	9	0	.357	260	379
San Francisco 4	10	0	.286	236	330

Receiving	No	Yds	Avg	Long	TD
Dowler	. 45	623	13.8	50t	5
Taylor	. 38	354	9.3	35t	3
R.Kramer	. 34	551	16.2	55	0
McGee	. 31	592	19.1	55	6
Moore	. 17	140	8.2	33t	2
Hornung	9	98	10.9	40	0
Pitts	6	38	6.3	22	0
Fleming	4	36	9.0	10	0
Jeter	1	23	23.0	23	0
*Long	1	19	19.0	19	0
Packers	186	2474	13.3	73	16
Opponents	173	1980	11.4	95t	11

* – rookie

		ъ.,	n -	ъ.	DAT		_	DTO
Scoring	עו	Ru	Pa	_	PAT			PTS
Hornung	5	5	0	0	41/43	12/38	0	107
Taylor	15	12	3	0			0	90
McGee	7	0	6	1			0	42
Dowler	5	0	5	0			0	30
Moore	4	2	2	0			0	24
Starr	3	3	0	0			0	18
Pitts	2	1	0	1			0	12
Wood	1	0	0	1	1/1	0/1	0	7
Aldridge	1	0	0	1			0	6
Jordan	1	0	0	1			0	6
Packers	44	23	16	5	42/44	12/39	0	342
Opponents	30	15	11	4	29/30	12/23	0	245

Field Goals 1-19 20-29 30-39 40-49 50+ Hornung . . . 3/7 5/9 1/10 2/11 1/1 Wood 0/0 0/0 0/1 0/0 0/0 1/11 Packers 3/7 5/9 2/11 1/1 Opponents. .2/2 2/3 3/4 5/10 0/4 Hornung: (42N,52G,29G,29B,20G)()(32N, 46N)(20G)(15N,36B,21G)(46N,43N,17N, 33N,46B)(21N,12G,36B)(45N)(40G,19G, 41N,34G)(43N,38N,34B,17N)(37N)(25G, 29N)(38N,9G,33N)(28B,43N,13N,40G) Wood: ()()()(32N)()()()()()()()() Opponents: (8G,36G)(46N,45N)(45G, 53N)(27G)(49N)(54N,40G,21N,47N)(37G, 43G)(44N,16G,43G)()(54N,49G)(52N)() (36N,31G)(27G)

Interceptions No	Yds	Avg	Long	TD
Adderley 4	56	14.0	35	0
Wood 3	73	24.3	42t	1
Nitschke 2	36	18.0	29	0
Currie 2	11	5.5	10	0
Caffey 1	44	44.0	44	0
*Brown 1	30	30.0	30	0
Gremminger 1	13	13.0	13	0
*Hart1	0	0.0	0	0
Whittenton 1	0	0.0	0	0
Packers 16	263	16.4	44	1
Opponents 6	58	97	23	n

Punting	No	Yds	Avg	ТВ	In Lg	В
Norton	. 56	2365	42.2	6	- 61	0
Packers	. 56	2365	42.2	6	- 61	0
Opponents	. 72	3131	43.5	4	- 66	0
Opponents	. 72	3131	43.5	4	- 66	
	_					
Punt Return	s Ro	et FC	Yds	Avg	Long	TD
\ \ / I	_	0 11	050	400	0.4	-

Punt Returns	Ret	FC	Yds	Avg	Long	TD
Wood	.19	11	252	13.3	64	0
Pitts	.15	7	191	12.7	65t	1
Packers	.34	18	443	13.0	65t	1
Opponents	.31	9	397	12.8	70t	2
Kickoff Return	s N	0	Yds	Avg	Long	TD
Adderley	- 1	q	508	26.7	43	Λ

Kickoff Returns No	Yds	Avg	Long	TD
Adderley 19	508	26.7	43	0
Moore 16	431	26.9	55	0
*Brown 7	167	23.9	34	0
*Crutcher 2	54	27.0	37	0
Caffey 1	0	0.0	0	0
Packers 45	1160	25.8	55	0
Opponents60	1320	22.0	53	0

Passing At	Cmp	Yds	Cmp%	Yds/Att	TD	TD%	Int	Int%	LG	Sck/Yds	Rtng
Starr 272	163	2144	59.9	7.88	15	5.5	4	1.5	73	42/323	97.1
Bratkowski 36	19	277	52.8	7.69	1	2.8	1	2.8	33t	5/46	75.8
Hornung 10	3	25	30.0	2.50	0	0.0	1	10.0	10	0/0	0.0
Moore 3	1	28	33.3	9.33	0	0.0	0	0.0	28	0/0	68.8
Packers 321	186	2474	57.9	7.71	16	5.0	6	1.9	73	47/369	91.3
Opponents . 318	173	1980	54.4	6.23	11	3.5	16	5.0	95t	45/333	63.9

2012 REVIEW

1965 10-3-1, .769, FIRST (TIE), WESTERN CONFERENCE

Head (Coach: Vince Lombardi	GB	Орр	Attend	Site	Starting QB	Temp
S 19	@ Pittsburgh Steelers W	41	9	38,383	PS	B.Starr	90
S 26	Baltimore Colts (Milw) W	20	17	48,130	CoS	B.Starr	43
0 3	Chicago Bears (GB)W	23	14	50,852	LF	B.Starr	53
0 10	San Francisco 49ers (GB)W	27	10	50,852	LF	B.Starr	60
0 17	@ Detroit LionsW	31	21	56,712	TgS	B.Starr	56
0 24	Dallas Cowboys (Milw) W	13	3	48,311	CoS	B.Starr	41
0 31	@ Chicago BearsL	10	31	45,664	WF	B.Starr	59
N 7	Detroit Lions (GB)L	7	12	50,852	LF	B.Starr	44
N 14	Los Angeles Rams (Milw)W	6	3	48,485	CoS	B.Starr	33
N 21	@ Minnesota Vikings W	38	13	47,426	Met	B.Starr	37
N 28	@ Los Angeles Rams L	10	21	39,733	LAC	B.Starr	70
D 5	Minnesota Vikings (GB) W	24	19	50,852	LF	B.Starr	40
D 12	@ Baltimore Colts W	42	27	60,238	BMS	B.Starr	
D 19	@ San Francisco 49ers T	24	24	45,710	KS	B.Starr	50
		316	224	682,200			
Home:	6-1 (348,334) Away: 4-2-1 (333.	866)	,,,,,,,,,,,,,,,,,,,,,,,,,,,,,,,,,,,,,,,			
	rn Conference Championsh						
	Baltimore Colts (GB) +W		10	50,484	LF	B.Starr	32
	hampionship						
	Cleveland Browns (GB) W	23	12	50,777	LF	B.Starr	33
A						+ - sudden	death

GB	Орр
Total First Downs 201	240
Rushing85	115
Passing	111
Penalty13	14
Total Net Yards3601	3969
Avg. Per Game 257.2	283.5
Total Plays781	907
Avg. Per Play 4.6	4.4
Net Yards Rushing 1488	1988
Avg. Per Game 106.3	142.0
Total Rushes 432	480
Net Yards Passing 2113	1981
Avg. Per Game 150.9	141.5
Sacked/Yards Lost 43/395	44/335
Gross Yards2508	2316
Att./Completions 306/166	
Completion Pct 54.2	48.8
Had Intercepted 14	27
Punts/Average 74/42.9	60/42.1
Net Punting Avg 74/35.5	60/39.3
Penalties/Yards 48/529	67/677
Fumbles/Ball Lost 18/12	37/23
Touchdowns	22
Rushing14	10
Passing	11
Returns 5	1

By Quarter	Q1	Q2	Q3	Q4	OT Pts
Packers	65	66	82	103	0 316
Opponents	40	85	37	62	0 224

Primary Starters										
LE	B.Dowler	LE	W.Davis							
LT	B.Skoronski	LT	R.Kostelnik							
LG	F.Gregg	RT	H.Jordan							
C	K.Bowman	RE	L.Aldridge							
RG	J.Kramer	LLB	D.Robinson							
RT	S.Wright	MLB	R.Nitschke							
RE	M.Fleming	RLB	L.Caffey							
FL	C.Dale	LH	H.Adderley							
QB	B.Starr	RH	D.Hart							
HB	P.Hornung	LS	W.Wood							
FB	J.Taylor	RS	T.Brown							

Rushing	No	Yds	Avg	Long	TD
Taylor	207	734	3.5	35	4
Hornung	. 89	299	3.4	17	5
Starr	. 18	169	9.4	38	1
Moore	. 51	124	2.4	13	0
Pitts	. 54	122	2.3	12	4
Chandler	1	27	27.0	27	0
*Coffey	3	12	4.0	10	0
*Jacobs	3	5	1.7	2	0
Bratkowski	4	-1	-0.3	1	0
*Claridge	2	-3	-1.5	1	0
Packers	432	1488	3.4	38	14
Opponents	480	1988	4.1	43	10
Western Conf.	w	L T	Pct	Pts	OP

Western Conf. W					
Green Bay. 10	3	1	.769	316	224
Baltimore 10	3	1	.769	389	284
Chicago9	5	0	.643	409	275
San Francisco 7	6	1	.538	421	402
Minnesota7	7	0	.500	383	403
Detroit6	7	1	.462	257	295
L.A. Rams 4	10	0	.286	269	328

Receiving	No	Yds	Avg	Long	TD
Dowler	. 44	610	13.9	47t	4
Dale	. 20	382	19.1	77t	2
Taylor	. 20	207	10.4	41	0
Hornung	. 19	336	17.7	65t	3
Fleming	. 14	141	10.1	31t	2
Long	. 13	304	23.4	62t	4
Pitts	. 11	182	16.5	80t	1
McGee	. 10	154	15.4	37t	1
Anderson	8	105	13.1	27t	1
Moore	7	87	12.4	31t	1
Packers	166	2508	15.1	80t	19
Opponents	187	2316	12.4	65t	11

* – rookie

	Scoring	TD	Ru	Pa	Rt	PAT	FG	s	PTS
١	Chandler	0	0	0	0	37/38	17/26	0	88
1	Hornung	8	5	3	0			0	48
ı	Pitts	5	4	1	0			0	30
١	Dowler	4	0	4	0			0	24
ı	Long	4	0	4	0			0	24
ı	Taylor	4	4	0	0			0	24
ì	Adderley	3	0	0	3			0	18
ı	Dale	2	0	2	0			0	12
ı	Fleming	2		2	0			0	12
ı	Anderson	1	0	1	0			0	6
ı	Caffey	1	0	0	1			0	6
ı	Hart	1	0	0	1			0	6
ı	McGee	1	0	1	0			0	6
١	Moore	1	0	1	0			0	6
ı	Starr	1	1	0	0			0	6
	Packers				-	37/38		-	
١	Opponents	22	10	11	1	22/22	22/33	2	224

Opponents 22 10 11 1 22/22 22/33 2 224

Field Goals 1-19 20-29 30-39 40-49 50Chandler . . . 7/9 4/5 2/3 4/8 0/1

Packers 7/9 4/5 2/3 4/8 0/1

Opponents . . 2/4 9/10 6/7 4/8 1/4

Chandler : (33N,96,196)(43N,196,416)
(16G)(18G,24G)(49G)(44G,22G)(45N,43G)()
(0N,0N,22G,7G)(36G)(14G,45N)(25G,27N)()

(01,01),226,7(030)(146,430)(236,271)() (50),411,316) **Opponents:** (216,346,326)(266,461,38N) ()(29N,52N,396)(50N)(206)(46N,246) (136)(0N,0N,356)(346,276)(266,496, 436,42N,416)(256,366,536,59N,236) (146,456,49N)(216)

Interceptions N	lo	Yds	Avg	Long	TD
Adderley	6	175	29.2	44t	3
Wood	6	65	10.8	28	0
Hart	4	29	7.3	24	0
Robinson	3	141	47.0	87	0
Brown	3	42	14.0	27	0
Caffey	1	42	42.0	42t	1
Davis	1	21	21.0	21	0
Jeter	1	21	21.0	21	0
Nitschke	1	21	21.0	21	0
Crutcher	1	4	4.0	4	0
Packers 2	27	561	20.8	87	4
Opponents1	14	209	14.9	36t	1

ı	Punting N	10	Yds	Avg	<u>TB</u>	ln	Lg	В
	Chandler 7	74	3176	42.9	13	-	90	0
	Packers 7	74	3176	42.9	13	-	90	0
	Opponents . 6	60	2523	42.1	5	-	63	0

Punt Returns Ret	FC	Yds	Avg	Long	TD
Wood 13	10	38	2.9	14	0
Pitts 8	6	27	3.4	12	0
Adderley 1	0	0	0.0	0	0
Brown 0	1	0	0.0	0	0
Packers 22	17	65	3.0	14	0
Opponents36	11	290	8.1	62	0

Kickoff Returns No	Yds	Avg	Long	TD
Pitts 20	396	19.8	29	0
Moore 15	361	24.1	52	0
Adderley 10	221	22.1	33	0
Crutcher 3	53	17.7	21	0
*Coffey 1	9	9.0	9	0
Grimm 1	0	0.0	0	0
Packers 50	1040	20.8	52	0
Opponents52	1216	23.4	68	0

Passing Att	Cmp	Yds	Cmp%	Yds/Att	TD	TD%	Int	Int%	LG	Sck/Yds Rtng
Starr 251	140	2055	55.8	8.19	16	6.4	9	3.6	77t	34/303 89.0
Bratkowski 48	21	348	43.8	7.25	3	6.3	4	8.3	80t	8/79 54.9
Hornung 2	1	19	50.0	9.50	0	0.0	1	50.0	19	1/13 43.8
Moore 2	2	22	100.0	11.00	0	0.0	0	0.0	13	0/0 112.5
Pitts 2	1	51	50.0	25.50	0	0.0	0	0.0	51	0/0 95.8
*Claridge 1	1	13	100.0	13.00	0	0.0	0	0.0	13	0/0 118.8
Packers 306	166	2508	54.2	8.20	19	6.2	14	4.6	80t	43/395 83.1
Opponents . 383	187	2316	48.8	6.05	11	2.9	27	7.0	65t	44/335 48.2

Head	Coach: Vince Lombardi	GB	Opp	Attend	Site	Starting QB	Temp
S 10	Baltimore Colts (Milw) W	24	3	48,650	CoS	B.Starr	63
S 18	@ Cleveland BrownsW	21	20	83,943	CMS	B.Starr	72
S 25	Los Angeles Rams (GB) W	24	13	50,861	LF	B.Starr	58
0 2	Detroit Lions (GB)W	23	14	50,861	LF	B.Starr	56
0 9	@ San Francisco 49ers L	20	21	39,290	KS	B.Starr	82
0 16	@ Chicago BearsW	17	0	48,573	WF	B.Starr	47
0 23	Atlanta Falcons (Milw) W	56	3	48,623	CoS	B.Starr	55
0 30	@ Detroit LionsW	31	7	56,954	TgS	B.Starr	44
N 6	Minnesota Vikings (GB) L	17	20	50,861	LF	B.Starr	45
N 20	Chicago Bears (GB)W	13	6	50,861	LF	B.Starr	34
N 27	@ Minnesota Vikings W	28	16	47,426	Met	B.Starr	33
D 4	San Francisco 49ers (Milw) . W	20	7	48,725	CoS	B.Starr	27
D 10	@ Baltimore Colts W	14	10	60,238	BMS	B.Starr	
D 18	@ Los Angeles Rams W	27	23	72,416	LAC	Z.Bratkowsk	d 72
10 B		335	163	758.282			
Home	: 6-1 (349,442) Away : 6-1 (40			700,202			
	Championship	,0	,				
	@ Dallas Cowboys W	34	27	74.152	CB	B.Starr	52
	IFL World Championship (S						
	Kansas City Chiefs (@ L.A.) . W		10	61,946	LAC	B.Starr	72

<u>GB</u>	Орр
Total First Downs 231	211
Rushing98	90
Passing	106
Penalty18	15
Total Net Yards 4275	3603
Avg. Per Game 305.4	257.4
Total Plays824	883
Avg. Per Play 5.2	4.1
Net Yards Rushing 1673	1644
Avg. Per Game 119.5	117.4
Total Rushes 475	446
Net Yards Passing2602	1959
Avg. Per Game 185.9	139.9
Sacked/Yards Lost 31/229	47/357
Gross Yards2831	2316
Att./Completions 318/193	390/202
Completion Pct 60.7	51.8
Had Intercepted 5	28
Punts/Average 62/41.0	69/41.3
Net Punting Avg 62/36.6	69/36.7
Penalties/Yards 57/544	67/745
Fumbles/Ball Lost 23/19	26/14
Touchdowns43	17
Rushing 18	9
Passing 18	7
Returns	1

By Quarter	Q1	Q2	Q3	Q4	ОТ	Pts
Packers	62	110	61	102	0	335
Opponents	13	66	23	61	0	163

Prir	mary Starte	rs	
LE	M.Fleming	LE	W.Davis
LT	B.Skoronski	LT	R.Kostelnik
LG	F.Thurston	RT	H.Jordan
C	B.Curry	RE	L.Aldridge
RG	J.Kramer	LLB	D.Robinson
RT	F.Gregg	MLB	R.Nitschke
RE	C.Dale	RLB	L.Caffey
FL	B.Dowler	LH	H.Adderley
QB	B.Starr	RH	B.Jeter
HB	P.Hornung	LS	W.Wood
	E.Pitts	RS	T.Brown
FB	J.Taylor		

Rushing	No	Y	'ds	Avg	Long	TD
Taylor	204	7	705	3.5	19	4
Pitts	115	3	393	3.4	20	7
Hornung	. 76	2	200	2.6	9	2
*Grabowski	. 29	- 1	27	4.4	36t	1
Starr	. 21	- 1	04	5.0	21	2
*D.Anderson	. 25	- 1	04	4.2	15	2
Chandler	1		33	33.0	33	0
Bratkowski	4		7	1.8	4	0
Packers	475	16	73	3.5	36t	18
Opponents.	446	16	44	3.7	38	9
Opponents.	446	16	44	3.7	38	9
Western Conf.			144 T	3.7 Pct	38 Pts	9 <u>OP</u> I
	W		Ι	Pct	Pts	
Western Conf.	<u>W</u>	L	Ι	Pct	Pts 335	<u>OP</u>
Western Conf. Green Bay.	<u>W</u> 12	<u>L</u> 2	<u>T</u>	Pct .857	Pts 335 314	<u>OP</u> 163
Western Conf. Green Bay. Baltimore	<u>W</u> 12 .9	<u>L</u> 2	<u>T</u> 0	Pct . 857 .643	Pts 335 314 289	<u>OP</u> 1 63 226
Western Conf. Green Bay. Baltimore L.A. Rams	<u>W</u> 12 .9 .8	<u>L</u> 2 5	T 0 0	Pct .857 .643	Pts 335 314 289 320	<u>OP</u> 1 63 226 212
Western Conf. Green Bay. Baltimore L.A. Rams San Francisco.	<u>W</u> 12 .9 .8 .6	<u>L</u> 2 5 6	T 0 0 0 2	Pct .857 .643 .571 .500	Pts 335 314 289 320 234	<u>OP</u> 1 63 226 212 325
Western Conf. Green Bay. Baltimore L.A. Rams San Francisco. Chicago	W 12 .9 .8 .6 .5	<u>L</u> 2 5 6 7	T 0 0 0 2 2	Pct .857 .643 .571 .500 .471	Pts 335 314 289 320 234 206	OP 163 226 212 325 272

Receiving	No	Yds	Avg	Long	TD
Taylor	41	331	8.1	21	2
Dale	37	876	23.7	83t	7
Fleming	31	361	11.6	53t	2
Dowler	29	392	13.5	40	0
Pitts	26	460	17.7	80t	3
Hornung	14	192	13.7	44t	3
McGee	4	91	22.8	39	1
*Grabowski	4	13	3.3	7	0
Long	3	68	22.7	42	0
*D.Anderson.	2	33	16.5	22	0
B.Anderson	2	14	7.0	8	0
Packers	193	2831	14.7	83t	18
Opponents.	202	2316	11.5	65t	7

* - rookie

Scoring	TD	Ru	Pa	Rt	PAT	FG	S	PTS
Chandler	0	0	0	0	41/43	12/28	0	77
Pitts	10	7	3	0			0	60
Dale	7	0	7	0			0	42
Taylor	6	4	2	0			0	36
Hornung	5	2	3	0			0	30
*D.Anderso	n 3	2	0	1			0	18
Fleming	2	0	2	0			0	12
Jeter	2		0	2			0	12
Starr	2	2	0	0			0	12
Adderley	1	0	0	1			0	6
Caffey	1	0	0	1			0	6
*Grabowsk	i 1	1	0	0			0	6
Hart	1	0	0	1			0	6
McGee	1	0	1	0			0	6
Wood	1	0	0	1			0	6
Packers	43	18	18	7	41/43	12/28	0	335
Opponents	17	9	7	1	16/17	15/27	0	163
Field Goals	s 1	-19	20)-29	30-3	9 40-4	19	50+
Chandler	c	17		1/4	0.4		/7	0/4

Chandler . . . 6/7 2/4 2/9 2/7 0/1 Packers . . 6/7 2/4 2/9 2/7 0/1 Opponents 3/3 4/4 5/9 3/11 0/0 Chandler: (15B,15G)(34N)(45B,14G)(14G, 43N,22G,31G)(18G,22G,26N,39N)(30G, 47N,29N)(38N)(40G)(11G,53N)(39N,37N) (36N)()(46N,47N,30N)(10G,47G) Opponents: (26G)(42G,46G)(13G,35G, 40N,48N)(49N)(41N)(36N)(41G)(41N)

(31G,16G)()(27G,34N,30G,22G)(37B,45N) (45N,26G,47N,37N)(36G,30G,17G)

Interceptions No Yds Avg Long TD 75t Robinson5 60 12.0 Adderley 4 125 31.3 68t 1 T.Brown 4 21 5.3 15 0 Caffey 3 62 20.7 1 38 12.7 Wood3 20t 44 22.0 Nitschke 2 23 0 Hart.....1 40 40.0 40t Crutcher 1 15 15.0 15 0 Packers 28 547 19.5 75t 6 Opponents... 5 75 15.0 44 0

Punting !							<u>Lg</u> 58	<u>B</u> ∩
*D.Anderson							49	0
Packers	62	2	541	41.0	5	-	58	0
Opponents .	69	28	B50	41.3	5	-	58	0
Punt Returns	Re	et	FC	Yds	Avg	Lo	ng	TD
Punt Returns Wood							<u>ng</u> 13	
	2	2	9					
Wood	2	2 7	9 4	82 9	3.7 1.3		13 6	0
Wood Pitts	2	2 7 6	9 4 1	82 9 124	3.7 1.3		13 6	0

Opponents. 30 1	5 171	5.7	29	0
Kickoff Returns No	Yds	Avg	Long	TD
*D.Anderson 23	533	23.2	61	0
Adderley 14	320	22.9	65	0
*Vandersea3	50	16.7	21	0
Pitts 1	0	0.0	0	0
Wood 1	0	0.0	0	0
Packers 42	903	21.5	65	0
Opponents 52	1213	23.3	51	0

Packers . . . 37 15 215 5.8 77t 1

Passing Att	Cmp	Yds	Cmp%	Yds/Att	TD	TD%	Int	Int%	LG	Sck/Yds	Rtng
Starr 251	156	2257	62.2	8.99	14	5.6	3	1.2	83t	26/183	105.0
Bratkowski 64	36	569	56.3	8.89	4	6.3	2	3.1	74	5/46	93.8
Pitts 2	0	0	0.0	0.00	0	0.0	0	0.0	0	0/0	39.6
Hornung 1	1	5	100.0	5.00	0	0.0	0	0.0	5	0/0	87.5
Packers 318	193	2831	60.7	8.90	18	5.7	5	1.6	83t	31/229	102.1
Opponents. 390	202	2316	51.8	5.94	7	1.8	28	7.2	65t	47/357	46.1

2012 REVIEW

1967 9-4-1, .692, FIRST, NFL CENTRAL

Head	Coach: Vince Lombardi	GB	Орр	Attend	Site	Starting QB	Temp
S 17	Detroit Lions (GB)T		17	50,861	LF	B.Starr	78
S 24	Chicago Bears (GB)W	13	10	50,861	LF	B.Starr	58
0 1	Atlanta Falcons (Milw) W	23	0	49,467	CoS	B.Starr	69
0 8	@ Detroit Lions W	27	17	57,877	TgS	Z.Bratkowski	58
0 15	Minnesota Vikings (Milw) L	7	10	49,601	CoS	Z.Bratkowski	58
0 22	@ New York Giants	48	21	62,585	YS	B.Starr	58
0 30	@ St. Louis Cardinals W	31	23	49,792	BuS	B.Starr	54
N 5	@ Baltimore Colts L	10	13	60,238	BMS	B.Starr	44
N 12	Cleveland Browns (Milw) W	55	7	50,074	CoS	B.Starr	42
N 19	San Francisco 49ers (GB) W		0	50,861	LF	B.Starr	31
N 26	@ Chicago BearsW	17	13	47,513	WF	B.Starr	45
D 3	@ Minnesota Vikings W	30	27	47,693	Met	B.Starr	43
D 9	@ Los Angeles Rams L	24	27	76,637	LAC	B.Starr	64
D 17	Pittsburgh Steelers (GB)L	17	24	50,861	LF	B.Starr	34
		332	209	754,921			
Home	: 4-2-1 (352,586) Away: 5-2 (402,	335)				
Weste	rn Conference Championsh	nip					
D 23	Los Angeles Rams (Milw)W	28	7	49,861	CoS	B.Starr	20
NFL C	hampionship						
D 31	Dallas Cowboys (GB) W	21	17	50,861	LF	B.Starr	-13
AFL-N	IFL World Championship (S	upe	r Bow	ıl II)			
J 14	Oakland Raiders (@ Miami) . W	33	14	75,546	OB	B.Starr	68

The second secon	
GB	Орр
Total First Downs 243	183
Rushing	98
Passing	78
Penalty16	7
Total Net Yards 4279	3300
Avg. Per Game 305.6	235.7
Total Plays846	809
Avg. Per Play 5.1	4.1
Net Yards Rushing 1915	1923
Avg. Per Game 136.8	137.4
Total Rushes 474	443
Net Yards Passing2364	1377
Avg. Per Game 168.9	98.4
Sacked/Yards Lost 41/394	29/267
Gross Yards2758	1644
Att./Completions 331/182	337/155
Completion Pct 55.0	46.0
Had Intercepted 27	26
Punts/Average 66/36.5	75/41.6
Net Punting Avg 66/35.9	75/38.4
Penalties/Yards 48/541	55/482
Fumbles/Ball Lost 19/10	23/14
Touchdowns39	24
Rushing	7
Passing	13
Returns 6	4

By Quarter	Q1	Q2	Q3	Q4	OT Pts
Packers	76	93	53	110	0 332
Opponents	40	69	30	70	0 209

Pri	mary Starte	rs	
LE	B.Dowler	RE	L.Aldridge
LT	B.Skoronski	LE	W.Davis
LG	G.Gillingham	RT	H.Jordan
C	K.Bowman	LT	R.Kostelnik
	*B.Hyland	RLB	L.Caffey
RG	J.Kramer	LLB	D.Robinson
RT	F.Gregg	MLB	R.Nitschke
RE	M.Fleming	LH	H.Adderley
FL	C.Dale	RH	B.Jeter
QB	B.Starr	LS	T.Brown
RB	E.Pitts	RS	W.Wood
	D.Anderson		
FB	J.Grabowski		
	B.Wilson		

				36	100	
Rushing	No		Yds	Avg	Long	TD
Grabowski	120		466	3.9	24	2
Wilson	103		453	4.4	40	2
Anderson	. 97		402	4.1	40	6
Pitts	. 77		247	3.2	30	6
*Williams	. 35		188	5.4	37	1
Starr	. 21		90	4.3	23	0
Mercein	. 14		56	4.0	15	1
Dale	1		9	9.0	9	0
Bratkowski	5		6	1.2	4	0
Horn	1		-2	-2.0	-2	0
Packers	474	1	915	4.0	40	18
Opponents	443	1	923	4.3	59t	7
NFL Central	W	L	Τ	Pct	Pts	OP I
Green Bay.	. 9	4	1	.692	332 2	209
Chicago	. 7	6	1	.538	239	218
Detroit	. 5	7	2	.417	260	259
Minnesota	. 3	8	3	.273	233	294

Receiving No	Yds	Avg	Long	I TE
Dowler 54	836	15.5	57t	4
Dale35	738	21.1	86t	5
Anderson22	331	15.0	37	3
Pitts 15	210	14.0	84	(
Wilson 14	88	6.3	21	(
Grabowski12	171	14.3	53	1
Fleming10	126	12.6	19	1
Long 8	96	12.0	21	(
*Williams 5	80	16.0	29t	- 1
A.Brown 3	43	14.3	17	(
McGee3	33	11.0	13	(
Mercein1	6	6.0	6	(
Packers 182	2758	15.2	86t	15
Opponents155	1644	10.6	49t	13

* – rookie

Scoring	TD	Ru	Da	Rt	PAT	FG	c	PTS
Chandler	0	0	0	_	39/39		0	96
Anderson	9	6	3	0	,		0	54
Pitts	6	6	0	0			0	36
*Williams	6	1	1	4			0	36
Dale	5	0	5	0			0	30
Dowler	4	0	4	0			0	24
Grabowski	3	2	1	0			0	18
Wilson	2	2	0	0			0	12
Adderley	1	0	0	1			0	6
Fleming	1	0	1	0			0	6
Mercein	1	1	0	0			0	6
Nitschke	1	0	0	1			0	6
Davis	0	0	0	0			1	2
Packers	39	18	15	6	39/39	19/29	1	332
Opponents	24	7	13	4	23/24	14/28	0	209

Field Goals 1-19	20-29	30-39	40-49	50+
Chandler 2/2	6/8	7/8	4/11	0/0
Packers 2/2	6/8	7/8	4/11	0/0
Opponents6/6	6/6	1/6	1/8	0/2
Chandler: (28G)(20G,4	6G)(25	N,45B,	46N
46N)(32G,16G)(3	4N)(210	G,36G)(43G)	
(42N,49G)(24G,30	OG)(40N	I,41G,2	6G)(38	3G,
42N,27B)(30G,34	G,19G)	41N,32	2G)(250	G)
Onnonents: (4)	R 37N	47G)		

(49N,22G)(47N,52N)(38G)(12G) (49N,22G)(47N,52N)(38G)(12G) (40N)(39N,12G,22G,8G)(57B,32N)() (38N,34N,43N)(10G,15G)(24G,27G) (46B,23G,16G)(41N,27G)

Interceptions No	Yds	Avg	Long	TD
Jeter 8	78	9.8	25	0
Wood 4	60	15.0	25	0
Adderley 4	16	4.0	12t	1
Robinson 4	16	4.0	12	0
Nitschke 3	35	11.7	20t	1
Caffey 2	28	14.0	24	0
T.Brown 1	51	51.0	51	0
Packers 26	284	10.9	51	2
Opponents 27	370	13.7	37	3
Punting No Yd	s Avo	ı TB	In La	В

ı	Punting i	ON	tus	Avg	ID	<u>III</u>	<u>Lg</u>	₽
	Anderson	65	2378	36.6	1	-	63	1
	Chandler	. 1	31	31.0	0	-	31	0
	Packers	66	2409	36.5	1	-	63	1
	Opponents .	75	3119	41.6	4	-	78	0
	Punt Returns	Re	et FC	Yds	Ava	Lo	na	TD

i unit ricturno	HOL		1 40	A v	Long	
Wood	.12	6	3	0.3	8	0
Anderson	9	3	98	10.9	43	0
T.Brown	9	1	40	4.4	12	0
Pitts	9	3	16	1.8	10	0
Packers	.39	13	157	4.0	43	0
Opponents	.13	27	22	1.7	10	0

Kickoff Returns No	Yds	Avg	Long	TD
*Williams 18	739	41.1	104t	4
Anderson11	226	20.5	30	0
Adderley 10	207	20.7	37	0
Crutcher 3	48	16.0	23	0
A.Brown 1	13	13.0	13	0
Hart1	8	8.0	8	0
Robinson1	0	0.0	0	0
Wood1	0	0.0	0	0
Packers 46	1241	27.0	104t	4
Opponents59	1276	21.6	50	0

Passing Att	Cmp	Yds	Cmp%	Yds/Att	TD	TD%	Int	Int%	LG	Sck/Yds Rtng
Starr 210	115	1823	54.8	8.68	9	4.3	17	8.1	84	34/322 64.4
Bratkowski 94	53	724	56.4	7.70	5	5.3	9	9.6	86t	6/64 59.3
*Horn 24	12	171	50.0	7.13	1	4.2	1	4.2	29t	1/8 70.0
Anderson 2	1	19	50.0	9.50	0	0.0	0	0.0	19	0/0 83.3
Pitts 1	1	21	100.0	21.00	0	0.0	0	0.0	21	0/0 118.8
Packers 331	182	2758	55.0	8.33	15	4.5	27	8.2	86t	41/394 63.7
Opponents . 337	155	1644	46.0	4.88	13	3.9	26	7.7	49t	29/267 41.5

- 65 0

				N. F.			
Head	Coach: Phil Bengtson	GB	Орр	Attend	Site	Starting QB	Temp
S 15	Philadelphia Eagles (GB)W	30	13	50,861	LF	B.Starr	80
S 22	Minnesota Vikings (Milw) L	13	26	49,346	CoS	B.Starr	75
S 29	Detroit Lions (GB)L	17	23	50,861	LF	B.Starr	65
0 6	@ Atlanta Falcons W	38	7	58,850	FCS	B.Starr	60
0 13	Los Angeles Rams (Milw)L	14	16	49,646	CoS	Z.Bratkowski	74
0 20	@ Detroit LionsT	14	14	57,302	TgS	Z.Bratkowski	58
0 28	@ Dallas Cowboys W	28	17	74,604	CB	B.Starr	60
N 3	Chicago Bears (GB)L	10	13	50,861	LF	B.Starr	50
N 10	@ Minnesota Vikings L	10	14	47,644	Met	B.Starr	36
N 17	New Orleans Saints (Milw) W	29	7	49,644	CoS	B.Starr	41
N 24	@ Washington RedskinsW	27	7	50,621	RFK	Z.Bratkowski	63
D 1	@ San Francisco 49ers L	20	27	47,218	KS	B.Starr	
D 7	Baltimore Colts (GB) L	3	16	50,861	LF	Z.Bratkowski	28
D 15	@ Chicago BearsW	28	27	46,435	WF	Z.Bratkowski	27
		281	227	734,754			

Home: 2-5 (352,080) Away: 4-2-1 (382,674)

<u>GB</u>	Opp
Total First Downs 240	213
Rushing 96	105
Passing	92
Penalty14	16
Total Net Yards 4024	3596
Avg. Per Game 287.4	256.9
Total Plays809	831
Avg. Per Play5.0	4.3
Net Yards Rushing 1749	1800
Avg. Per Game 124.9	128.6
Total Rushes 450	476
Net Yards Passing2275	1796
Avg. Per Game 162.5	128.3
Sacked/Yards Lost 41/376	28/235
Gross Yards2651	2031
Att./Completions 318/188	327/157
Completion Pct 59.1	48.0
Had Intercepted 15	17
Punts/Average 59/40.0	77/39.6
Net Punting Avg 59/37.8	77/34.9
Penalties/Yards 64/653	60/541
Fumbles/Ball Lost 31/18	28/17
Touchdowns35	25
Rushing	11
Passing	14

Packers

Opponents

 By Quarter
 Q1
 Q2
 Q3
 Q4
 OT
 Pts

 Packers
 68
 61
 95
 57
 0
 281

55 69 40 63 0 227

Rushing	No	Yds	Avg	Long	TD
Anderson 1		761	4.5	42	5
Grabowski1	35	518	3.8	25	3
Pitts	72	264	3.7	14	2
Williams	33	63	1.9	9	0
Starr	11	62	5.6	15	1
Mercein	17	49	2.9	8	1
Bratkowski	. 8	24	3.0	13	0
James	. 1	15	15.0	15	0
Horn	. 3	-7	-2.3	1	0
Packers 4	150	1749	3.9	42	12
Opponents4	176	1800	3.8	63	11

NFL Central W	L	T	Pct	Pts	OP
Minnesota8	6	0	.571	282	242
Chicago7	7	0	.500	250	333
Green Bay 6	7	1	.462	281	227
Detroit4	8	2	.333	207	241

Receiving	No	Yds	Avg	Long	TD
Dowler	45	668	14.8	72t	6
Dale	42	818	19.5	63t	8
Anderson	25	333	13.3	47t	1
Fleming	25	278	11.1	32t	3
Grabowski	18	210	11.7	67t	1
Pitts	17	142	8.4	19	0
James	. 8	148	18.5	24	2
Williams	. 5	48	9.6	17	0
Mercein	. 3	6	2.0	9	0
Packers 1	88	2651	14.1	72t	21
Opponents1	57	2031	12.9	60t	14

* - rookie

Pri	Primary Starters								
E	B.Dowler	LE	W.Davis						
LT	B.Skoronski	LT	R.Kostelnik						
LG	G.Gillingham	RT	H.Jordan						
C	K.Bowman	RE	L.Aldridge						
RG	J.Kramer	LLB	D.Robinson						
RT	F.Gregg	MLB	R.Nitschke						
TE	M.Fleming	RLB	L.Caffey						
FL	C.Dale	LCB	H.Adderley						
QB	B.Starr	RCB	B.Jeter						
НВ	D.Anderson	SS	T.Brown						
HB	J.Grabowski	FS	W.Wood						

Scoring	TD	Ru	Pa	Rt	PAT	FG	s	PTS
Dale	8	0	8	0			0	48
Anderson	6	5	1	0			0	36
Dowler	6	0	6	0			0	36
Mercer	0	0	0	0	12/14	7/12	0	33
Grabowski	4	3	1	0			0	24
Kramer	0	0	0	0	9/10	4/9	0	21
Mercein	1	1	0	0	7/7	2/5	0	19
Fleming	3	0	3	0			0	18
T.Brown	2	0	0	2			0	12
James	2	0	2	0			0	12
Pitts	2	2	0	0			0	12
Starr	1	1	0	0			0	6
*Mann	0	0	0	0	4/4	0/3	0	4
Packers	35	12	21	2	32/35	13/29	0	281
Opponents	25	11	14	0	24/25	17/26	1	227

20-29	30-39	40-49	50+
2/4	2/3	3/5	0/0
1/3	2/3	0/1	0/1
1/2	0/0	0/2	0/0
0/1	0/1	0/1	0/0
4/10	4/7	3/9	0/1
6/7	3/4	1/7	0/0
()()()(2	4N,320	a)(30B,	35G)
G,44G)	(45G)(41N,44	lB)
(G,35G)	()(21N)	,52N,3	8G)
()()()()	()()()()		
5N,210	G)()(40I	V)()(22	N,19G)
	2/4 1/3 1/2 0/1 4/10 6/7 ()()()(2 G,44G) (G,35G)	2/4 2/3 1/3 2/3 1/2 0/0 0/1 0/1 4/10 4/7 6/7 3/4 ()()()(24N,320 G,44G)(45G)(G,35G)()(21N	1/3 2/3 0/1 1/2 0/0 0/2 0/1 0/1 0/1 4/10 4/7 3/9 6/7 3/4 1/7 ()()()(24N,32G)(30B, G,44G)(45G)(41N,44/G,35G)()(21N,52N,3

()()()()()()()Mann: ()()()()()()(37N)(29N,44N)()()()()()() Opponents: (27G,17G)(49N,29G)(40N,30G) ()(19N,22G,26G,27G)()(16G,47N)

(29B,10G,43G)(34N)()()(42N,46N,37G,13G) (47N,37G,15G,15G)(14G,26G) Interceptions No Yds Ava Long TD

interceptions	NO.	TUS	Avg	Long	עו
T.Brown	. 4	66	16.5	25	0
Jeter	. 3	35	11.7	29	0
Adderley	. 3	27	9.0	17	0
Wood	. 2	54	27.0	35	0
Nitschke	. 2	20	10.0	11	0
Robinson	. 2	18	9.0	18	0
Hart	. 1	24	24.0	24	0
Packers	17	244	14.4	35	0
Opponents	15	150	10.0	36	0
Punting No				<u>In Lg</u>	В
Anderson 59	2359	40.0	3	- 65	0

Punt Returns	Ret	FC	Yds	Avg	Long	TD
Wood	.26	11	126	4.8	16	0
T.Brown	.16	5	111	6.9	52t	1
Pitts	1	1	- 1	1.0	1	0
Packers	.43	17	238	5.5	52t	1
Opponents.	.19	20	66	3.5	16	0

Packers . . . 59 2359 40.0 3

Opponents . 77 3049 39.6 6

Kickoff Returns No	Yds	Avg	Long	TD
Williams 28	599	21.4	60	0
Adderley 14	331	23.6	50	0
Pitts 2	40	20.0	27	0
Robinson2	29	14.5	19	0
Vandersea1	8	8.0	8	0
*Winkler 1	0	0.0	0	0
Packers 48	1007	21.0	60	0
Opponents56	1211	21.6	46	0

Passing	Att	Cmp	Yds	Cmp%	Yds/Att	TD	TD%	Int	Int%	LG	Sck/Yds	Rtng
Starr 1	71	109	1617	63.7	9.46	15	8.8	8	4.7	63t	29/261	104.3
Bratkowski . 1	26	68	835	54.0	6.63	3	2.4	7	5.6	72t	11/107	59.5
Horn	16	10	187	62.5	11.69	2	12.5	0	0.0	67t	1/8	142.4
Anderson	. 3	1	12	33.3	4.00	1	33.3	0	0.0	12t	0/0	86.1
*Stevens	. 2	0	0	0.0	0.00	0	0.0	0	0.0	0	0/0	39.6
Packers 3	18	188	2651	59.1	8.34	21	6.6	15	4.7	72t	41/376	88.4
Opponents 3	27	157	2031	48.0	6.21	14	4.3	17	5.2	60t	28/235	60.6

By Quarter Packers Opponents

1969 8-6-0, .571, THIRD, NFL CENTRAL

Head	Coach: Phil Bengtson	GB	Opp	Attend	Site	Starting QB	Temp
S 21	Chicago Bears (GB)W	17	0	50,861	LF	B.Starr	68
S 28	San Francisco 49ers (Milw) . W	14	7	48,184	CoS	B.Starr	60
0 5	@ Minnesota Vikings L	7	19	60,740	Met	B.Starr	58
0 12	@ Detroit LionsW	28	17	58,384	TgS	B.Starr	54
0 19	@ Los Angeles Rams L	21	34	78,947	LAC	B.Starr	70
0 26	Atlanta Falcons (GB) W	28	10	50,861	LF	B.Starr	43
N 2	@ Pittsburgh Steelers W	38	34	46,403	PS	D.Horn	58
N 9	@ Baltimore Colts L	6	14	60,238	BMS	B.Starr	54
N 16	Minnesota Vikings (Milw) L	7	9	48,321	CoS	B.Starr	41
N 23	Detroit Lions (GB)L	10	16	50,861	LF	B.Starr	35
N 30	New York Giants (Milw) W	20	10	48,156	CoS	D.Horn	49
D 7	@ Cleveland Browns L	7	20	82,137	CMS	D.Horn	35
D 14	@ Chicago BearsW	21	3	45,216	WF	D.Horn	36
D 21	St. Louis Cardinals (GB) W	45	28	50,861	LF	D.Horn	22
		269	221	780,170			
Home	. 5-2 (3/8 105) Away: 3-4 (/3	22 06	35)				

Home: 5-2 (348,105) Away: 3-4 (432,065)

GB Total First Downs 242	<u>Opp</u> 224
Rushing95	103
Passing122	107
Penalty25	14
Total Net Yards 4068	3827
Avg. Per Game 290.6	273.4
Total Plays785	881
Avg. Per Play 5.2	4.3
Net Yards Rushing 1692	1982
Avg. Per Game 120.9	141.6
Total Rushes 432	485
Net Yards Passing2376	1845
Avg. Per Game 169.7	131.8
Sacked/Yards Lost 34/302	36/288
Gross Yards2678	2133
Att./Completions 319/182	360/177
Completion Pct 57.1	49.2
Had Intercepted 17	19
Punts/Average 59/40.1	72/39.7
Net Punting Avg 59/38.3	72/33.7
Penalties/Yards 63/602	65/733
Fumbles/Ball Lost 31/21	23/7
Touchdowns36	23
Rushing	7
Passing 20	13
Returns 5	3

Pri	mary Starte	rs	
WR	B.Dowler	LE	W.Davis
LT	F.Peay	LT	*R.Moore
LG	B.Lueck	RT	H.Jordan
C	K.Bowman		B.Brown
RG	G.Gillingham	RE	L.Aldridge
RT	F.Gregg	LLB	D.Robinson
TE	M.Fleming	MLB	R.Nitschke
QB	B.Starr	RLB	L.Caffey
	D.Horn	LCB	H.Adderley
WR	C.Dale	RCB	B.Jeter
HB	D.Anderson	SS	D.Hart
	J.Grabowski	FS	W.Wood
НВ	T.Williams		
			/

 Q1
 Q2
 Q3
 Q4
 OT
 Pts

 48
 72
 59
 90
 0
 269

 53
 87
 55
 26
 0
 221

Rushing	No	Yds	Avg	Long	TD
T.Williams	. 129	536	4.2	39t	4
*Hampton	80	365	4.6	53	4
Anderson	87	288	3.3	16t	1
Grabowski	73	261	3.6	22	1
Pitts	35	134	3.8	13	0
Starr	7	60	8.6	18	0
*P.Williams	18	55	3.1	13	0
Horn	3	-7	-2.3	2t	1
Packers	. 432	1692	3.9	53	11
Opponents	. 485	1982	4.1	52	7

MFL Central Minnesota Detroit Green Bay Chicago	.12 .9 . 8	2 4 6	0 1 0	.857 .692 .571	379 259 269	133 188 221
Receiving	N		Vde	Ανα	Lon	a TD
Dale						
Dowler						
T.Williams	. 2	7	275	10.2	60t	3

Opponents177	2133	12.1	80t	13
Packers 182	2678	14.7	60t	20
*P.Williams4	63	15.8	24	0
*Spilis7		12.7	16	0
Pitts 9	47	5.2	21t	1
Grabowski12	98	8.2	25	1
Anderson 14	308	22.0	51	1
*Hampton15	216	14.4	50	2
Fleming 18	226	12.6	23	2
T.Williams27	275	10.2	60t	3

* – rookie

Scoring	TD	Ru	Pa	Rt	PAT	FG	s	PTS
T.Williams	9	4	3	2			0	54
*Hampton	7	4	2	1			0	42
Mercer	0	0	0	0	23/23	5/17	0	38
Dale	6	0	6	0			0	36
Dowler	4	0	4	0			0	24
Lusteg	0	0	0	0	12/12	1/5	0	15
Anderson	2	1	1	0			0	12
Fleming	2	0	2	0			0	12
Grabowski	2	1	1	0			0	12
Adderley	1	0	0	1			0	6
Hart	1	0	0	1			0	6
Horn	1	1	0	0			0	6
Pitts	1	0	1	0			0	6
Packers	36	11	20	5	35/35	6/22	0	269
Opponents	23	7	13	3	23/23	20/34	0	221

Field Goals	1-19	20-29	30-39	40-49	50+	
Mercer	2/2	1/3	1/7	1/5	0/0	
Lusteg	0/0	1/1	0/1	0/2	0/1	
Packers	.2/2	2/4	1/8	1/7	0/1	
Opponents.	.4/4	8/10	6/9	2/10	0/1	
Mercer: (40	N,341	N,32G)	(27N)(4	2N)(36	N,35	B)
()(32B)(15G)		35B,14	G,48G)	(22N,4	2B)	
(31N,27G)()(()()					

Lusteg: ()()()()()()()()()()()(47N)(34N,42N, 51B)(28G)

515)(266)

Opponents: (50N)(42N,46N,33N,34N)(46N, 33G,27G,41G,32G)(24G)(47N,24G,21G)
(30N,42N,34G)(26N,49B,19G,32G)(41N)
(10G,12G,20G)(43N,23G,21G,31G)(14G)
(20G,45G)(28N,34G)()

Interceptions No	Yds	Avg	Long	TD
Adderley 5	169	33.8	80t	1
Hart3	156	52.0	85t	1
Wood3	40	13.3	21	0
Jeter 3	30	10.0	30	0
Nitschke 2	32	16.0	20	0
Caffey 2	1	0.5	1	0
Davis1	0	0.0	0	0
Packers 19	428	22.5	85t	2
Opponents17	256	15.1	44	1

Punting	No	Yds	Avg	TB	In Lg	В
Anderson	58	2329	40.2	2	- 58	0
Dowler	. 1	34	34.0	0	- 34	0
Packers	59	2363	40.1	2	- 58	0
Opponents .	72	2855	39.7	7	- 66	0

Punt Returns Ret	FC	Yds	Avg	Long	TD
Pitts 16	8	60	3.8	10	0
T.Williams 8	3	189	23.6	83t	1
Wood 8	6	38	4.8	13	0
Packers 32	17	287	9.0	83t	1
Opponents18	25	62	3.4	15	0

Kickoff Returns No	Yds	Avg	Long	TD
*Hampton 22	582	26.5	87t	- 1
T.Williams 21	517	24.6	96t	1
Robinson3	31	10.3	15	0
Gillingham1	13	13.0	13	0
Hyland1	0	0.0	0	0
Pitts 1	22	22.0	22	0
*P.Williams1	0	0.0	0	0
Packers 50	1165	23.3	96t	2
Opponents51	1078	21.1	100t	1

Passing	Att Cmp	Yds	Cmp%	Yds/Att	TD	TD%	Int	Int%	LG	Sck/Yds	Rtng
Horn 1	68 89	1505	53.0	8.96	11	6.5	11	6.5	60t	10/85	78.1
Starr 1	48 92	1161	62.2	7.84	9	6.1	6	4.1	51	24/217	89.9
Stevens	. 3 1	12	33.3	4.00	0	0.0	0	0.0	12	0/0	46.5
Packers 3	19 182	2678	57.1	8.39	20	6.3	17	5.3	60t	34/302	83.3
Opponents . 3	60 177	2133	49.2	5.93	13	3.6	19	5.3	80t	36/288	57.8

6-8-0, .429, THIRD, NFC CENTRAL 1970

Head	Coach: Phil Bengtson	GB	Орр	Attend	Site	Starting QB	Temp
S 20	Detroit Lions (GB)L	0	40	56,263	LF	B.Starr	79
S 27	Atlanta Falcons (GB) W	27	24	56,263	LF	B.Starr	55
0 4	Minnesota Vikings (Milw) W	13	10	47,967	CoS	B.Starr	59
0 12	@ San Diego Chargers W	22	20	53,064	SDS	B.Starr	68
0 18	Los Angeles Rams (GB) L	21	31	56,263	LF	B.Starr	59
0 25	Philadelphia Eagles (Milw) W	30	17	48,022	CoS	B.Starr	60
N 1	@ San Francisco 49ers L	10	26	59,335	KS	B.Starr	68
N 9	Baltimore Colts (Milw) L	10	13	48,063	CoS	D.Horn	52
N 15	Chicago Bears (GB)W	20	19	56,263	LF	B.Starr	30
N 22	@ Minnesota Vikings L	3	10	47,900	Met	B.Starr	16
N 26	@ Dallas Cowboys L	3	16	67,182	CB	B.Starr	77
D 6	@ Pittsburgh Steelers W	20	12	46,418	TRS	B.Starr	20
D 13	@ Chicago BearsL	17	35	44,957	WF	B.Starr	32
D 20	@ Detroit Lions L	0	20	57,387	TgS	B.Starr	27
		196	293	745,347			
Home	: 4-3 (369.104) Away: 2-5 (37	76.24	13)				

GB	Орр
Total First Downs 194	202
Rushing69	88
Passing	102
Penalty15	12
Third Downs 65/206	59/193
Efficiency 31.6	30.6
Fourth Downs 0/2	2/4
Efficiency 0.0	50.0
Total Net Yards 3409	4055
Avg. Per Game 243.5	289.6
Total Plays847	854
Avg. Per Play 4.0	4.7
Net Yards Rushing 1595	1829
Avg. Per Game 113.9	130.6
Total Rushes 453	453
Net Yards Passing1814	2226
Avg. Per Game 129.6	159.0
Sacked/Yards Lost 43/382	32/270
Gross Yards2196	2496
Att./Completions 351/177	
Completion Pct 50.4	48.0
Had Intercepted 24	20
Punts/Average 87/40.2	71/40.1
Net Punting Avg 87/35.0	71/35.9
Penalties/Yards 76/691	63/686
Fumbles/Ball Lost 34/17	29/17
Touchdowns	30
Rushing	14
Passing	13
Returns	3

Q1 Q2 Q3 Q4 OT Pts 51 47 29 69 0 196 By Quarter Opponents 47 49 73 124 0 293

Pri	mary Starte	rs	
WR	C.Dale	LE	B.Brown
LT	F.Peay		C.Williams
LG	B.Lueck	LT	B.Brown
863	M.Walker		R.Moore
C	K.Bowman	RT	*M.P.McCoy
RG	G.Gillingham	RE	L.Aldridge
RT	D.Himes	LLB	*J.Carter
TE	J.Hilton		D.Robinson
WR	J.Clancy	MLB	R.Nitschke
	T.Williams	RLB	F.Carr
QB	B.Starr	LCB	*K.Ellis
RB	D.Anderson	RCB	B.Jeter
HB	J.Grabowski	SS	D.Hart
17		FS	W.Wood

Rushing Anderson T. Williams Grabowski Hampton Starr P. Williams *Krause Dale *Patrick Horn		Yds 853 276 210 115 62 44 13 9 5	3.8 3.7 3.1 2.4 5.2 2.6 6.5 4.5 2.5 0.8	15 4 12 8 3 4	5 1 1 0 1 0 0 0 0
		-			
*McGeorge Livingston Packers Opponents	1 . 453	3 1 1595 1829	3.0 1.0 3.5 4.0	3 1 54 76	0 0 8 14

	Detroit Green Bay Chicago	10 6	4 0 B 0	.714 .429	347 196	202 293
	Receiving					
I	Dale	. 49	814	16.6	89t	
ı	Anderson	. 36				
i	Hilton	. 25	350	14.0	65t	4
Ų						

 NFC Central
 W
 L
 T
 Pct
 Pts
 OP

 Minnesota....12
 2
 0
 .857
 335
 143

Clancy 16 244 15.3 33t 2 T.Williams....12 127 10.6 55t Hampton.....7 23 3.3 12 0 Spilis.....6 76 12.7 18 n P.Williams.....3 11 3.7 6 0 *McGeorge 2 32 16.0 16t 2 *Krause.....2 22 11.0 11 Packers.....177 2196 12.4 89t 0 11

Opponents...177 2496 14.1 87t

* - rookie

Scoring	TD	Ru	Pa	Rt	PAT	FG	s	PTS
Livingston	0	0	0	0	19/21	15/28	0	64
Anderson	5	5	0	0			0	30
Hilton	4	0	4	0			0	24
Clancy	2	0	2	0			0	12
Dale	2	0	2	0			0	12
*McGeorge	2	0	2	0			0	12
T.Williams	2	1	1	0			0	12
Grabowski	1	1	0	0			0	6
Hampton	1	0	0	1			0	6
Hart	1	0	0	1			0	6
*Krause	1	0	0	1			0	6
Starr	1	1	0	0			0	6
Packers	22	8	11	3	19/21	15/28	0	196
Opponents	30	14	13	3	29/29	28/42	0	293

Field Goals 1-19 20-29 30-39 40-49 50+ Livingston . . . 5/6 6/11 3/7 1/4 0/0 Packers 5/6 6/11 3/7 1/4 0/0 Opponents 10/11 7/9 5/6 5/14 1/2 Livingston: ()(44B)(28G,33G)(29N,49N, 16G,27G,14G)(28N)(44B,22G,32G,25G) (29B,9G)(39N,31B,20G)(17G,49G) (25N,12N,31N,26G)(19G)(36N) (32G)(25B) Opponents: (47N,22G,14G,43G,47G)(47N,

46N,49B,19G)(49N,24G)(47N,16G,39G) (29N,36G)(19B,15G)(12G,24G,41G,36G) (30N,42G,29G)(43N,23G,38G,13G,31G) (29N,25G)(21G,12G,15G)(15G,45G)(44N) (43N,51B,50G,16G)

Interceptions No	Yds	Avg	Long	TD
Wood7	110	15.7	24	0
Hart3	114	38.0	76t	1
*Ellis3	69	23.0	60	0
Jeter 3	27	9.0	18	0
Carr2	45	22.5	28	0
Robinson2	33	16.5	20	0
Packers 20	398	19.9	76t	1
Opponents 24	421	17.5	70	3

	Yds			<u>In</u>	Lg	В
Anderson 81	3302	40.8	6	-	62	0
Livingston 6	199	33.2	0	-	52	0
Packers 87	3501	40.2	6	-	62	0
Opponents . 71	2845	40.1	10	-	65	0

Punt Returns R	et	FC	Yds	Avg	Long	TD
Wood 1	11	18	58	5.3	12	0
*Ellis	.7	0	27	3.9	8	0
T.Williams	.4	2	20	5.0	11	0
Harden	.2	0	-7	-3.5	0	0
S.Williams	.1	0	0	0.0	0	0
Packers 2	25	20	98	3.9	12	0
Opponents4	10	11	338	8.5	65	0

Kickoff Returns No * Ellis 22 * Krause 18 T. Williams 6 * M.P.McCoy 3 Gregg 2 Himes 2 P.Williams 1 Packers 63	451 513 203 188 22 21 4 20 1422	20.5 28.5 20.3 31.3 7.3 10.5 4.0 20.0 22.6	100t 28 101t 10 16 4 20	TD 0 1 0 1 0 0 0 0 2
Opponents36		22.6 24.7	101t 82	0

Passing Att	Cmp	Yds	Cmp%	Yds/Att	TD	TD%	Int	Int%	LG	Sck/Yds Rtng
Starr 255	140	1645	54.9	6.45	8	3.1	13	5.1	65t	29/252 63.9
Horn 76	28	428	36.8	5.63	2	2.6	10	13.2	89t	6/59 25.4
*Patrick 14	6	59	42.9	4.21	0	0.0	1	7.1	16	6/55 25.6
Norton 5	3	64	60.0	12.80	1	20.0	0	0.0	29t	2/16 143.8
Anderson 1	0	0	0.0	0.00	0	0.0	0	0.0	0	0/0 39.6
Packers 351	177	2196	50.4	6.26	11	3.1	24	6.8	89t	43/382 52.1
Opponents . 369	177	2496	48.0	6.76	13	3.5	20	5.4	87t	32/270 59.4

1971 4-8-2, .333, FOURTH, NFC CENTRAL

Head	Coach: Dan Devine	GB	Орр	Attend	Site	Starting QB	Temp
S 19	New York Giants (GB)L		42	56.263	LF	Z.Bratkowski	
S 26	Denver Broncos (Milw)W		13	47,957	CoS	S.Hunter	59
0 3	Cincinnati Bengals (GB) W	20	17	56,263	LF	S.Hunter	68
0 10	@ Detroit LionsL	28	31	54,418	TqS	S.Hunter	56
0 17	Minnesota Vikings (GB) L	13	24	56,263	LĚ	S.Hunter	67
0 24	@ Los Angeles Rams L	13	30	75,351	LAC	S.Hunter	61
N 1	Detroit Lions (Milw) T	14	14	47,961	CoS	S.Hunter	49
N 7	@ Chicago BearsW	17	14	55,049	SF	S.Hunter	31
N 14	@ Minnesota Vikings L	0	3	49,784	Met	S.Hunter	49
N 22	@ Atlanta Falcons L	21	28	58,850	FCS	S.Hunter	39
N 28	New Orleans Saints (Milw) L	21	29	48,035	CoS	B.Starr	32
D 5	@ St. Louis Cardinals T	16	16	50,443	BuS	B.Starr	44
D 12	Chicago Bears (GB)W	31	10	56,263	LF	S.Hunter	23
D 19	@ Miami Dolphins L	6	27	76,812	OB	B.Starr	75
		274	298	789.712			
Home	: 3-3-1 (369,005) Away: 1-5-1			,			

Michaels	0	0	0	0	19/20	8/14	0	43
Anderson	6	5	1	0			0	36
*Brockington	5	4	1	0			0	30
Hampton	5	3	1	1			0	30
Webster	0	0	0	0	8/8	6/11	0	26
Dale	4	0	4	0			0	24
*Hunter	4	4	0	0			0	24
McGeorge	4	0	4	0			0	24
Hart	1	0	0	1			1	8
Bratkowski	1	1	0	0			0	6
Ellis	1	0	0	1			0	6
Spilis	1	0	1	0			0	6
Starr	1	1	0	0			0	6
Conway	0	0	0	0	5/5	0/1	0	5
Packers	33	18	12	3	32/33	14/26	1	274
Opponents	34	7	21	6	32/33	20/37	1	298
Field Goals	1.	-19	20	-29	30-3	9 40-4	19	<u>50+</u>

Michaels . . . 3/3 2/5 2/4 1/2 0/0

0/0

Michaels: (28G)(36G,44G)(26N,15G,14G)()() (39N,11G,32G)(39N,44N)(23N,22G)(23B)

0/1

0/0

2/5 1/5 0/1

0/2 0/1

0/1 0/0

1/7 3/12 0/0

Webster . . . 2/2 4/5

Packers 5/5 6/10

Opponents. .7/8 9/10

Conway 0/0

Ellis.....6

 $Robinson\ \dots\dots 3$

Hart.....2

Randolph 1

Matthews 1

00000

TD Ru Pa Rt PAT FG S PTS

Rushing	104
Passing	110
Penalty	16
Third Downs 66/178	
Efficiency 37.1	40.1
Fourth Downs0/0	1/1
Efficiency 0.0	100.0
Total Net Yards 3914	
Avg. Per Game 279.6	
Total Plays	861
Avg. Per Play 5.1	4.7
Net Yards Rushing 2229	1707
Avg. Per Game 159.2	121.9
Total Rushes 500	489
Net Yards Passing1685	2301
Avg. Per Game 120.4	164.4
Sacked/Yards Lost 18/157	
Gross Yards1842	2469
Att./Completions 254/121	353/186
Completion Pct 47.6	

Total First Downs 208

GB

Opp

230

16

33/16

0 298

Rushing	No	Yds	Avg	Long	TD
*Brockington	. 216	1105	5.1	52t	4
Anderson	. 186	757	4.1	31	5
Hampton	67	307	4.6	41	3
*Hunter	21	50	2.4	16	4
Starr	3	11	3.7	9	1
P.Williams	3	4	1.3	3	0
Bratkowski	1	1	1.0	1t	1
Krause	3	-6	-2.0	2	0
Packers	. 500	2229	4.5	52t	18
Opponents	. 489	1707	3.5	42	7

 NFC Central
 W
 L
 T
 Pct
 Pts
 OP

 Minnesota.
 .11
 3
 0
 .786
 245
 139

 Detroit
 ...
 .7
 6
 1
 .538
 341
 286

 Chicago
 ...
 .6
 8
 0
 .429
 185
 276

Green Bay.. 4 8 2 .333 274 298

Webster: ()()()()()()()()()()()(42N,25N,28G,
12G,27G)(35B,40N,27G)(54B,14G,24G)
Conway: (47N)()()()()()()()()()()()()()()
Opponents: (38N,45N,48N)(43B,44N,28G,
41G)(26G)(12G)(27N,22G)(17G,46G,27G)
(32B,39N)(46N)(43N,25G)(37B)(34N,12G,
12G,35G,26G,11G)(45N,49N,42G,21G,12G)
(19N,39N,12G)(40N,26G,27G)

Interceptions No Yds Avg Long TD

10 1.7

44 14.7

73 36.5

34 34.0

20 20.0

5 0

69 0

34 0

Rushing				18	7
Passing				12	21
Returns				.3	6
By Quarter	Q1	Q2	Q3	Q4	OT Pts
Packers	41	85	64	84	0 274

57 72 78 91

Had Intercepted 24

Fumbles/Ball Lost... 29/20 Touchdowns......33

Opponents

 Punts/Average
56/40.0
 61/40.1

 Net Punting Avg
56/34.4
 61/35.6

 Penalties/Yards
61/568
 60/514

Receiving No	Yds	Avg	Long	TD
Dale31	598	19.3	77t	4
McGeorge 27	463	17.1	50	4
Anderson26	306	11.8	39	1
Spilis14	281	20.1	39	1
*Brockington 14	98	7.0	29	1
*Davis6	59	9.8	20	0
Hampton3	37	12.3	19t	1
Packers 121	1842	15.2	77t	12
Opponents 186	2469	13.3	81t	21
Kickoff Returns No	Yds	Avq	Long	TD
Hampton46	1314	28.6	90t	1
Krause5	101	20.2	29	0
Pitts 2	41	20.5	22	0

P.Williams.....2

Carter 1

*Davis.....1

Ellis.....1

Carter		1	16	16.0	16	0
Wood		1	8	8.0	8	0
Nitschke .		1	0	0.0	0	0
Packers .	1	6	205	12.8	69	0
Opponent	ts2	4	449	18.7	65t	2
Punting	No. '	2hV	Δνα	TR	In Lg	R
Anderson					- 58	
Duncan					- 47	-
Packers .					- 58	-
Opponent					- 63	0
Opponent	5.01 2	440	40.1	5	- 03	U
Punt Retur	ns Ret	FC	Yds	Avg	Long	TD
Ellis	22	- 1	107	4.9	30	0
*Davis	6	0	36	6.0	19	0
Pitts	5	2	13	2.6	5	0
Wood	4	2	21	5.3	9	0
Randolph	1	0	0	0.0	0	0
Packers .	38	5	177	4.7	30	0
Opponent	ts23	12	169	7.3	38	0

Primary	Starte	rs	
WR	C.Dale	LE	C.Will

-	illary Starte	.13	
WR	C.Dale	LE	C.Williams
LT	F.Peay	LT	M.P.McCoy
LG	B.Lueck	RT	B.Brown
C	K.Bowman	RE	L.Aldridge
RG	G.Gillingham	LLB	D.Robinson
RT	D.Himes	MLB	J.Carter
TE	R.McGeorge	RLB	F.Carr
WR	J.Spilis	LCB	K.Ellis
QB	*S.Hunter	RCB	A.Matthews
HB	*J.Brockington	SS	D.Hart
HB	D.Anderson		A.Randolph
		FS	W.Wood

*	_	rookie
---	---	--------

21

5 0

0

0

0

41 20.5

5 5.0

22 22.0

22 22.0

Packers 58 1546 26.7 90t Opponents 56 1248 22.3 82

Passing At	Cmp	Yds	Cmp%	Yds/Att	TD	TD%	Int	Int%	LG	Sck/Yds	Rtng
*Hunter 163	75	1210	46.0	7.42	7	4.3	17	10.4	77t	11/81	46.1
Starr 45	24	286	53.3	6.36	0	0.0	3	6.7	31	6/64	45.2
Bratkowski 37	19	298	51.4	8.05	4	10.8	3	8.1	50	1/12	80.7
Patrick	1	39	20.0	7.80	0	0.0	1	20.0	39	0/0	20.0
Anderson 4	2	9	50.0	2.25	1	25.0	0	0.0	5	0/0	95.8
Packers 254	121	1842	47.6	7.25	12	4.7	24	9.4	77t	18/157	48.4
Opponents . 353	186	2469	52.7	6.99	21	5.9	16	4.5	81t	19/168	76.1

0 89 0 0 **0**

9 9.0

10-4-0, .714, FIRST, NFC CENTRAL 1972

Head	Coach: Dan Devine	GB	Opp	Attend	Site	Starting QB	Temp
S 17	@ Cleveland Browns	26	10	75,771	CMS	S.Hunter	81
S 24	Oakland Raiders (GB) L	14	20	56,263	LF	S.Hunter	69
0 1	Dallas Cowboys (Milw) W	16	13	47,103	CoS	S.Hunter	60
0 8	Chicago Bears (GB)W	20	17	56,263	LF	S.Hunter	55
0 16	@ Detroit Lions	24	23	54,418	TgS	S.Hunter	55
0 22	Atlanta Falcons (Milw) L	9	10	47,967	CoS	S.Hunter	50
0 29	Minnesota Vikings (GB) L	13	27	56,263	LF	S.Hunter	39
N 5	San Francisco 49ers (Milw) . W	34	24	47,897	CoS	S.Hunter	50
N 12	@ Chicago Bears	23	17	55,701	SF	S.Hunter	45
N 19	@ Houston Oilers W	23	10	41,752	AD	S.Hunter	dome
N 26	@ Washington RedskinsL	16	21	53,039	RFK	S.Hunter	56
D 3	Detroit Lions (GB)W	33	7	56,263	LF	S.Hunter	10
D 10	@ Minnesota Vikings W	23	7	49,784	Met	S.Hunter	0
D 17	@ New Orleans Saints W	30	20	65,881	TuS	S.Hunter	39
		304	226	764,365			
Home	e: 4-3 (368,019) Away: 6-1 (3	96,34	16)				
	Divisional Playoff		,				
D 24	@ Washington RedskinsL	3	16	53,140	RFK	S.Hunter	56
	GB Op	n	Rush	nina	No	Yds Avq Lo	ona TD
Total	First Downs 195 20			kington	274 1		ROT R

GB	Орр
Total First Downs 195	209
Rushing	85
Passing	109
Penalty14	15
Third Downs 67/199	71/180
Efficiency 33.7	39.4
Fourth Downs 5/5	1/3
Efficiency 100.0	33.3
Total Net Yards 3539	3474
Avg. Per Game 252.8	248.1
Total Plays798	812
Avg. Per Play 4.4	4.3
Net Yards Rushing2127	1517
Avg. Per Game 151.9	108.4
Total Rushes 544	443
Net Yards Passing1412	1957
Avg. Per Game 100.9	139.8
Sacked/Yards Lost 17/124	29/252
Gross Yards1536	2209
Att./Completions 237/101	340/174
Completion Pct 42.6	51.2
Had Intercepted 9	17
Punts/Average 65/41.8	66/41.4
Net Punting Avg 65/35.5	66/34.4
Penalties/Yards 63/610	50/446
Fumbles/Ball Lost 22/10	35/19
Touchdowns29	26
Rushing17	14
Passing7	7
Returns 5	5

By Quarter	Q1	Q2	Q3	Q4	ОТ	Pts
Packers	80	95	63	66	0	304
Opponents	37	68	49	72	0	226

.109	85	
72	109	
14	15	
/199	71/180	
33.7	39.4	
. 5/5	1/3	
0.00	33.3	
3539	3474	
52.8	248.1	
.798	812	
. 4.4	4.3	
2127	1517	
51.9	108.4	
.544	443	
1412	1957	
00.9	139.8	
/124	29/252	
1536	2209	
/101	340/174	
42.6	51.2	
9 41.8	17	
41 8	66/41 4	

By Quarter	Q1	Q2	Q3	Q4	ОТ	Pts
Packers	80	95	63	66	0	304
Opponents	37	68	49	72	0	226

Pri	mary Starte	rs	
WR	*L.Glass	LE	C.Williams
LT	B.Hayhoe	LT	M.P.McCoy
LG	B.Lueck	RT	B.Brown
C	K.Bowman	RE	A.Roche
RG	M.Snider	LLB	D.Robinson
RT	D.Himes	MLB	J.Carter
TE	L.Garrett	RLB	F.Carr
WR	C.Dale	LCB	*W.Buchanon
QB	S.Hunter	RCB	K.Ellis
НВ	J.Brockington	SS	A.Matthews
HB	M.Lane	FS	J.Hill

Rushing No	Yds	Avg	Long	TD
Brockington 274	1027	3.7	30t	8
Lane 177	821	4.6	41	3
P.Williams33	139	4.2	14	0
*Hudson 15	62	4.1	17	0
Kopay 10	39	3.9	20	0
Hunter22	37	1.7	15	5
*Glass2	13	6.5	13	0
Davis2	0	0.0	7	0
*Tagge 8	-3	-0.4	2	1
Staggers 1	-8	-8.0	-8	0
Packers 544	2127	3.9	41	17
Opponents 443	1517	3.4	26	14

NFC Central W Green Bay. 10					
Detroit8	5	1	.607	339	290
Minnesota7	7	0	.500	301	252
Chicago4	9	1	.321	225	275

Receiving	No	Yds	Avg	Long	TD
Lane	26	285	11.0	49	0
Brockington	19	243	12.8	48t	1
Dale	16	317	19.8	48	1
*Glass	15	261	17.4	31	1
Staggers	. 8	123	15.4	48t	1
Davis	. 4	119	29.8	68t	1
Garrett	. 4	66	16.5	21	(
McGeorge	. 4	50	12.5	23t	2
Kopay	. 3	19	6.3	9	(
Nitschke	. 1	34	34.0	34	(
Lammons	. 1	19	19.0	19	(
Packers 1	101	1536	15.2	68t	7
Opponents1	174	2209	12.7	62t	7

* — rookie

Scoring	TD	Ru	Pa	Rt	PAT	FG S	PTS
*Marcol	0	0	0	0	29/293	33/48 0	128
Brockington		8	1	0		C	54
Hunter	5	5	0	0		C	
Lane	3		0	0		C	
Ellis	2	-	0	2		C	
McGeorge	2	0	2	0		C	
Staggers	2	0	1	-		C	
*Buchanon	1	0	0	1		C	-
Dale	1	0	1	0		0	-
Davis	1	0	1	0		C	-
*Glass	1	0	1	0		0	-
*Tagge	1	1	0	0		0	-
C.Williams	1	0	0	1		0	-
Brown	0	0	0	0	00/00	1	_
Packers	29	17	7	5		33/48 1	
Opponents	26	14	7	5	25/25	15/27 0	226
Opponents Field Goals			-	-			
	1-	19	20	-	30-39	40-49	50+
Field Goals	• <u>1-</u>	19 /4	20	-29	30-39 13/17	40-49 8/16	50+ 2/3
Field Goals *Marcol Packers Opponents	. 3 3	/4 /4 /4 /5	20 7 7	/8 /8 /8 /3	9 30-39 13/17 13/17 2/4	8/16 8/16 3/11	2/3 2/3 2/4
Field Goals *Marcol Packers Opponents Marcol: (4	. 3 3 5	/4 /4 /4 /5	20 7 7 3 N,4	/8 /8 /8 /3	9 30-39 13/17 13/17 2/4 ,19G,49	8/16 8/16 8/16 3/11 9G,17G	2/3 2/3 2/4)()
Field Goals *Marcol Packers Opponents Marcol: (4 (16N,27B,4	. 3 3 5 2B,	/ 19 / 4 / 4 / 5 511	20 7 7 3 N,4	/8 /8 /8 /3 1G	9 30-39 13/17 13/17 2/4 ,19G,49 22G)(26	8/16 8/16 8/16 3/11 9G,17G	2/3 2/3 2/4)() ,37G)
Field Goals *Marcol Packers Opponents Marcol: (4 (16N,27B,4* (36N,34G)(4	. 3 3 5 2B, 1N,4	/4 /4 /5 511 140	20 7 7 3 N,4 6,26	/8 /8 /3 1G GG	9 30-39 13/17 13/17 2/4 ,19G,49 22G)(26 G,39N)(8/16 8/16 8/16 3/11 9G,17G	2/3 2/3 2/4)() ,37G)
Field Goals *Marcol Packers Opponents Marcol: (4 (16N,27B,4* (36N,34G)(4 34G)(35G,4	5 1- 33 55 2B, 1N,4 44G	/4 /4 /5 511 140 i,32	20 7 3 N,4 6,26 1G,3	//8 //8 //3 1G (G,;	9 30-39 13/17 13/17 2/4 ,19G,49 22G)(26 G,39N)(8/16 8/16 8/16 3/11 9G,17G	2/3 2/3 2/4)() ,37G)
Field Goals *Marcol Packers Opponents Marcol: (4 (16N,27B,4' (36N,34G)(4 34G)(35G,4) ()(33B,51G,4)	3 1- 3 5 2B, 1N,4 44G 0G)	.19 /4 /4 /5 511 146 6,32 (51	20 7 7 3 3,26 3,26 1G,3	1-2! 7/8 1/3 16 66,3 350 210	9 30-39 13/17 13/17 2/4 ,19G,49 22G)(26 G,39N)(-	8/16 8/16 8/16 3/11 9G,17G	2/3 2/3 2/4)() ,37G)
Field Goals *Marcol Packers Opponents Marcol: (4 (16N,278,4* (36N,346)(4 34G)(35G,4 ()(33B,51G,4 (41B,42N,2*	3 1- . 3 5 2B, 1N,4 44G 37(4G,	/4 /4 /5 511 446 6,32 (51 6,32 420	20 7 7 3 3,26 3,26 1G,3 9G)	//8 //8 //3 1G 6G,: 350 210	9 30-39 13/17 13/17 2/4 ,19G,49 22G)(26 3,39N)(3,21G)	9 40-49 8/16 8/16 3/11 9G,17G 6G,34N,41	250+ 2/3 2/4 0() 37G) G,
*Marcol Packers Opponents Marcol: (4 (16N,27B,4' (36N,34G)(4 34G)(356,4' ()(33B,51G, (41B,42N,2' (45N,36G,4')	3 1- 3	/19 /4 /5 511 146 6,32 (51 6,32 106	20 7 7 3 3 N,4 6,26 (G,3 1G,3 1G,3 9G) 86,20	1-2! 7/8 7/8 1/3 1 1 1 1 1 1 1 1 1 1	9 30-39 13/17 13/17 2/4 ,19G,49 22G)(26 G,39N)(G,21G) 36G) 36G)	9 40-49 8/16 8/16 3/11 9G,17G 6G,34N,41	2/3 2/3 2/4)(() 337G) G,
*Marcol Packers Opponents Marcol: (4 (16N,27B,4** (36N,34G))(35G,4 ())(33B,51G,4 ()41B,42N,2* (45N,36G,4** Opponents	3 1- 3	/19 /4 /4 /5 511 146 6,32 (51 6,32 (21	20 7 7 3 3 N,4 6,26 (G,3 1G,5 (G,3 (G)(4 G)(4	//8 //8 //3 1G 6G,; 35(21(8B (43	9 30-39 13/17 13/17 2/4 ,19G,49 22G)(26 3,39N)(3,21G) 36G) ,40B,34 N,43G,	9 40-49 8/16 8/16 3/11 9G,17G, 6G,34N, 43N,41	2/3 2/3 2/4)(() 337G) G,
Field Goals *Marcol. Packers Opponents Marcol: (4 (16N,278,4* (36N,346)(4 34G)(35G,4 ()(33B,51G,4 ()(41B,42N,2)(45N,36G,4* Opponent (12G,51N,4*	3 1- 33 2B, .5 1N,4 4G, 37(4G, ss:	/19 /4 /5 511 146 6,32 (51 6,32 (21 (21 (46	20 7 7 3 3 3,26 3,26 3,26 3,26 3)(4 6)(4 6)(5)(7	//8 //8 //3 1G 6G,: 350 210 6G: 8B (43	30-39 13/17 13/17 2/4 ,19G,49 22G)(26 3,39N)(3,21G) 3,40B,34 N,43G, 3,45G,5	9 40-49 8/16 8/16 3/11 9G,17G, 6G,34N, 43N,41 43N,41	2/3 2/3 2/4)(() 337G) G,
*Marcol Packers Opponents Marcol: (4 (16N,27B,4** (36N,34G))(35G,4 ())(33B,51G,4 ()41B,42N,2* (45N,36G,4** Opponents	3	19/4 /4 /5 511 146 3,32 (51 6,32 (21 (21 (46 (22	20 7 7 3 N,4 3,26 3,26 G)(4 G)(4 G)(5N,	7/8 7/8 1/3 1/3 350 210 66, 88 88 (43 120	30-39 13/17 13/17 2/4 ,19G,49 22G)(26 3,39N)(6 G,21G) 36G) 4,40B,34 N,43G, 6,45G,5 G)(40N,	9 40-49 8/16 8/16 3/11 9G,17G 6G,34N,41 43N,41 4G,35G, 14G)(4' 1G) 50G)	2 50+ 2/3 2/3 2/4)() 37G) G, 34G) 6G,9G)

(4314,300)(3014,130)(3114)()(4014)(430)					
Interceptions No	Yds	Avg	Long	TD	
Ellis4	106	26.5	40	1	
*Buchanon 4	62	15.5	26	0	
Hill 4	37	9.3	21	0	
Robinson 2	10	5.0	7	0	
Matthews 2	8	4.0	8	0	
Carter 1	0	0.0	0	0	
Packers 17	223	13.1	40	1	
Opponents9	69	7.7	32t	2	

Punting No Yd Widby 65 271 Packers 65 271 Opponents 66 273	4 41.8 4 41. 8	9 3 9	<u>In</u> <u>Lg</u> - 64 - 64 - 61	2
Punt Returns Ret FO	Yds	Avg	Long	TD
Ellis14	1 215	15.4	80t	1
Staggers 9 20	148	16.4	85t	1
*Glass1) 1	1.0	1	0
*Hudson 1	2 0	0.0	0	0
Packers 25 23	364	14.6	85t	2
Opponents32	225	7.0	33	0
Opponents32 <u>Kickoff Returns</u> <u>No</u>			33 Long	-
	Yds			-
Kickoff Returns No	<u>Yds</u> 572	Avg	Long 89	TD
Kickoff Returns No Thomas 21	<u>Yds</u> 572 247	<u>Avg</u> 27.2	Long 89 55	TD 0
Kickoff Returns No Thomas 21 *Hudson	<u>Yds</u> 572 247	Avg 27.2 22.5 23.6	Long 89 55 39	TD 0 0
Kickoff Returns No Thomas	<u>Yds</u> 572 247 260	Avg 27.2 22.5 23.6	Long 89 55 39	TD 0 0 0
Kickoff Returns No Thomas 21 *Hudson 11 Staggers 11 Ellis 1	Yds 572 247 260 10	Avg 27.2 22.5 23.6 10.0	Long 89 55 39 10	TD 0 0 0 0
Kickoff Returns No Thomas 21 *Hudson 11 Staggers 11 Ellis 1 Garrett 1	Yds 572 247 260 10 0	Avg 27.2 22.5 23.6 10.0 0.0	Long 89 55 39 10 0	TD 0 0 0 0 0 0 0

Passing /	Att	Cmp	Yds	Cmp%	Yds/Att	TD	TD%	Int	Int%	LG	Sck/Yds	Rtng
Hunter 19	99	86	1252	43.2	6.29	6	3.0	9	4.5	49	13/86	55.5
*Tagge :	29	10	154	34.5	5.31	0	0.0	0	0.0	31	3/27	52.9
Patrick	. 4	1	9	25.0	2.25	0	0.0	0	0.0	9	1/11	39.6
Lane	. 2	2	19	100.0	9.50	0	0.0	0	0.0	10	0/0	106.3
Widby	. 2	2	102	100.0	51.00	1	50.0	0	0.0	68t	0/0	158.3
Staggers	. 1	0	0	0.0	0.00	0	0.0	0	0.0	0	0/0	39.6
Packers 23	37	101	1536	42.6	6.48	7	3.0	9	3.8	68t	17/124	58.6
Opponents . 34	40	174	2209	51.2	6.50	7	2.1	17	5.0	62t	29/252	57.8

Kroll 1 $Robinson\ \dots\dots 1$ $P.Williams.\dots\dots 1$

*Wortman.....1 0 0.0 Packers.....49 1141 23.3

Opponents....46 932 20.3

1973 5-7-2, .429, THIRD, NFC CENTRAL

Head	Coach: Dan Devine	GB	Орр	Attend	Site	Starting QB	Temp
S 17	New York Jets (Milw) W	23	7	47,124	CoS	S.Hunter	51
S 23	Detroit Lions (GB)T	13	13	55,495	LF	S.Hunter	55
S 30	@ Minnesota Vikings L	3	11	48,176	Met	J.Del Gaizo	59
0 7	@ New York Giants						
	(New Haven, Conn.) W	16	14	70,050	YB	J.Del Gaizo	62
0 14	Kansas City Chiefs (Milw)T	10	10	46,583	CoS	S.Hunter	69
0 21	@ Los Angeles Rams L	7	24	80,558	LAC	S.Hunter	86
0 28	@ Detroit LionsL	0	34	43,616	TgS	J.Del Gaizo	52
N 4	Chicago Bears (GB)L	17	31	56,267	LF	S.Hunter	37
N 11	St. Louis Cardinals (GB) W	25	21	52,922	LF	S.Hunter	39
N 18	@ New England Patriots L	24	33	60,525	ScS	J.Tagge	48
N 26	@ San Francisco 49ers L	6	20	49,244	CP	J.Tagge	51
D 2	New Orleans Saints (Milw) W	30	10	46,092	CoS	J.Tagge	50
D 8	Minnesota Vikings (GB) L	7	31	53,830	LF	J.Tagge	31
D 16	@ Chicago BearsW	21	0	29,157	SF	J.Tagge	26
		202	259	739.639			
Home	: 3-2-2 (358,313) Away: 2-5 (700,000			

	GB	Орр
Total First Downs .	187	230
Rushing	98	114
Passing	72	101
Penalty	17	15
Third Downs	. 60/192	69/189
Efficiency	31.3	36.5
Fourth Downs	0/2	2/3
Efficiency	0.0	66.7
Total Net Yards	3256	3821
Avg. Per Game	232.6	272.9
Total Plays	809	858
Avg. Per Play	4.0	4.5
Net Yards Rushing	1973	1999
Avg. Per Game	140.9	142.8
Total Rushes	527	506
Net Yards Passing	1283	1822
Avg. Per Game	91.6	130.1
Sacked/Yards Lost	. 27/220	25/228
Gross Yards		2050
Att./Completions	255/119	327/180
Completion Pct	46.7	55.0
Had Intercepted	17	15
Punts/Average	.68/41.0	67/38.9
Net Punting Avg	.68/35.4	67/35.3
Penalties/Yards	. 68/655	54/483
Fumbles/Ball Lost.	23/12	34/18
Touchdowns	20	28
Rushing	10	13

By Quarter	Q1	Q2	Q3	Q4	ОТ	Pts
Packers	51	78	30	43	0	202
Opponents	52	64	40	103	0	259

14

Primary Starters									
WR	J.Staggers	LE	C.Williams						
LT	M.Snider	LT	M.P.McCoy						
	B.Hayhoe	RT	B.Brown						
LG	B.Lueck	RE	A.Roche						
C	K.Bowman	LLB	*T.MacLeod						
RG	G.Gillingham		*T.Toner						
RT	D.Himes	MLB	J.Carter						
TE	R.McGeorge	RLB	F.Carr						
WR	*B.Smith	LCB	P.Smith						
	L.Glass		W.Buchanon						
QB	S.Hunter	RCB	K.Ellis						
	J.Tagge	SS	A.Matthews						
HB	J.Brockington	FS	J.Hill						
НВ	M.Lane								

Rushing No Yds Avg Long	
	ΙD
rockington 265 1144 4.3 53	3
ane 170 528 3.1 20	- 1
oodman 18 88 4.9 19	1
.Williams32 87 2.7 9	1
agge 15 62 4.1 41t	2
taggers 4 33 8.3 20t	1
taroba	0
rause1 8 8.0 8	0
lighsmith 7 7 1.0 4	0
B.Smith 5 5.0 5	0
lunter	1
lel Gaizo4 1 0.3 3	0
iordon 1 -4 -4.0 -4	0
Packers 527 1973 3.7 53	10
Opponents. 506 1999 4.0 50t	13

NFC Central	W	L	Ι	Pct	Pts	OP
Minnesota	.12	2	0	.857	296	168
Detroit	6	7	1	.464	271	247
Green Bay.	. 5	7	2	.429	202	259
Chicago	3	11	0	.214	195	334

Receiving	No	Yds	Avg	Long	TE
Lane	27	255	9.4	30	1
Staggers	25	412	16.5	50	3
McGeorge	16	260	16.3	44	1
Brockington .	16	128	8.0	37	(
*B.Smith	15	233	15.5	24	2
Glass	11	119	10.8	23	(
P.Williams	5	44	8.8	14	(
Goodman	2	19	9.5	12	(
Staroba	1	23	23.0	23	(
Donohoe	1	10	10.0	10	(
Packers	119	1503	12.6	50	7
Opponents.	180	2050	11.4	63t	14

* — rookie

Scoring	TD	Ru	Pa	Rt	PAT	FG	s	PTS
Marcol	0	0	0	0	19/20	21/35	0	82
Staggers	4	1	3	0			0	24
Brockingtor	13	3	0	0			0	18
Lane	2	1	1	0			0	12
*B.Smith	2	0	2	0			0	12
Tagge	2	2	0	0			0	12
Carter	1	0	0	1			0	6
Ellis	1	0	0	1			0	6
Goodman	1	1	0	0			0	6
Hunter	1	1	0	0			0	6
Matthews	1	0	0	1			0	6
McGeorge	1	0	1	0			0	6
P.Williams	1	1	0	0			0	6
Packers	20	10	7	3	19/20	21/35	0	202
Opponents	28	13	14	1	28/28	19/27	3	259

Field Goals 1-19 20-29 30-39 40-49 50+ Marcol. 7/7 4/6 8/12 2/7 0/3 8/12 2/7 0/3 Packers 7/7 4/6 Opponents. .7/7 6/8 4/4 2/7 0/1 Marcol: (9G,37G,10G)(46N,32N,30G,24G) (34N,37N,42G)(56N,53N,20G,11G,32G) (24B,44B,46G)()(45N)(25G) (12G,32G,24G,9G)(20N,33G)(35G,15G) (46N,14G,39G,33G)(42B,55N)(32N) **Opponents:** (41N)(42N,15G,38G) (22G,13G,14G)()(36G)(49N,44G,40G) (29N,32G,30G)(45N,10G)() (19G,21G,26G,18G)(25G,22G) (25B,22G)(45N,15G)(54N)

Interceptions No	Yds	Avg	Long	TD
Ellis3	53	17.7	47t	1
Hill3	53	17.7	20	0
Carter 3	44	14.7	42t	1
Matthews 2	58	29.0	58t	1
*MacLeod 2	8	4.0	8	0
Hefner 1	3	3.0	3	0
*Toner 1	1	1.0	1	0
Packers 15	220	14.7	58t	3
Opponents 17	256	15.1	46t	1

Punting No	Yds	Avg	TB	In Lg	В
Widby 56	2414	43.1	2	- 60	0
Staroba 12	373	31.1	2	- 49	0
Packers 68	2787	41.0	4	- 60	0
Opponents. 67	2605	38.9	5	- 58	1

Punt Returns	Ret	FC	Yds	Avg	Long	TD
Staggers	.19	12	90	4.7	26	0
Ellis	.11	7	47	4.3	23	0
Packers	30	19	137	4.6	26	0
Opponents .	41	13	300	7.3	72	0

Kickoff Returns No	Yds	Avg	Long	TD
Thomas23	527	22.9	34	0
Ellis12	319	26.6	84	0
Krause11	244	22.2	30	0
A.Brown 3	26	8.7	12	0
Lane 2	31	15.5	29	0
Highsmith 1	18	18.0	18	0
P.Williams1	24	24.0	24	0
Packers 53	1189	22.4	84	0
Opponents 40	817	20.4	45	0

Passing A	tt Cmp	Yds	Cmp%	Yds/Att	TD	TD%	Int	Int%	LG	Sck/Yds Rtng
Tagge 10	6 56	720	52.8	6.79	2	1.9	7	6.6	50	9/54 53.2
Hunter 8	4 35	442	41.7	5.26	2	2.4	4	4.8	30	10/89 46.8
Del Gaizo 6	2 27	318	43.5	5.13	2	3.2	6	9.7	28	8/77 30.9
Lane	2 1	23	50.0	11.50	1	50.0	0	0.0	23t	0/0 131.3
Brockington	1 0	0	0.0	0.00	0	0.0	0	0.0	0	0/0 39.6
Packers 25	5 119	1503	46.7	5.89	7	2.7	17	6.7	50	27/220 46.9
Opponents . 32	7 180	2050	55.0	6.27	14	4.3	15	4.6	63t	25/228 69.2

6-8-0, .429, THIRD, NFC CENTRAL 19

Hoad	Coach: Dan Devine	GB	Opp	Attend	Site	Starting QB	Temp
S 15	Minnesota Vikings (GB) L		32	56,267	LF	J.Tagge	62
S 22	@ Baltimore Colts W	20	13	41,252	BMS	J.Tagge	68
S 29	Detroit Lions (Milw) W	21	19	47,292	CoS	J.Tagge	53
0 6	Buffalo Bills (GB) L	7	27	56,267	LF	J.Tagge	47
0 13	Los Angeles Rams (Milw)W	17	6	47,499	CoS	J.Tagge	51
0 21	@ Chicago BearsL	9	10	50,623	SF	J.Tagge	50
0 27	@ Detroit LionsL	17	19	51,775	TgS	J.Concannor	1 63
N 3	Washington Redskins (GB)L	6	17	56,267	LF	J.Concannor	1 42
N 10	Chicago Bears (Milw) W	20	3	46,567	CoS	J.Hadl	49
N 17	@ Minnesota Vikings W	19	7	47,924	Met	J.Hadl	49
N 24	San Diego Chargers (GB) W	34	0	56,267	LF	J.Hadl	36
D 1	@ Philadelphia Eagles L	14	36	42,030	VS	J.Hadl	41
D 8	@ San Francisco 49ers L	6	7	47,475	CP	J.Hadl	54
D 15	@ Atlanta Falcons L	3	10	10,020	FCS	J.Hadl	40
		210	206	657,525			
Home	· 4-3 (366 426) Away · 2-5 (29	1 00	aa)				

Home: 4-3 (366,426) Away: 2-5 (291,099)

	GB	Opp
Total First Downs .	214	218
Rushing	87	93
Passing	108	106
Penalty	19	19
Third Downs	. 48/160	58/163
Efficiency	30.0	35.6
Fourth Downs	0/0	0/0
Efficiency	0.0	0.0
Total Net Yards	3607	3641
Avg. Per Game	257.6	260.1
Total Plays	884	876
Avg. Per Play	4.1	4.2
Net Yards Rushing	1571	1641
Avg. Per Game	112.2	117.2
Total Rushes	482	465
Net Yards Passing	2036	2000
Avg. Per Game		142.9
Sacked/Yards Lost	. 17/126	28/254
Gross Yards	2162	2254
Att./Completions	385/187	383/188
Completion Pct	48.6	49.1
Had Intercepted	21	23
Punts/Average	.69/38.4	84/36.6
Net Punting Avg	.69/31.5	84/30.0
Penalties/Yards	. 55/536	88/715
Fumbles/Ball Lost.	25/16	19/12
Touchdowns	19	23
Rushing	10	10
Passing		10
Returns	4	3

Rushing Brockington Lane Goodman 'Odom 'Torkelson Tagge 'Bart.Smith Walker Concannon Leigh Hadl Packers Opponents.	. 137 20 6 13 18 9 1 3 1	883 362 101 66 60 58 19 18 7 0 -3	3.3 2.6 5.1 11.0 4.6 3.2 2.1 18.0 2.3 0.0 -0.4 3.3	Long 33 20 47 28 21 12 4 18 6 0 6 47 27	TD 5 3 0 1 0 0 0 0 0 1 0 0 1 0 1 0 0 1
NFC Central Minnesota Detroit Green Bay. Chicago	7	4 0 7 0 8 0	Pct .714 .500 .429	256 2 210 2	<u>OP</u> 195 270 206 279

Receiving	No	Yds	Avg	Long	TD
Brockington	43	314	7.3	29	0
Lane	34	315	9.3	68 t	3
Staggers	32	450	14.1	63	0
McGeorge	30	440	14.7	51	0
Barr.Smith	20	294	14.7	27 t	1
*0dom	15	249	16.6	57	1
*Payne	5	63	12.6	18	0
Goodman	5	19	3.8	12	0
*Torkelson	2	10	5.0	8	0
Donohoe	1	8	8.0	8	0
Packers	187	2162	11.6	68t	5
Opponents.	188	2254	12.0	57t	10

* - rookie

Marcol	0	0	0	0	19/19	25/39	0	94
Lane	6	3	3	0			0	36
Brockington	5	5	0	0			0	30
*Odom	3	1	1	1			0	18
Concannon	1	1	0	0			0	6
Ellis	1	0	0	1			0	6
Barr.Smith	1	0	1	0			0	6
Staggers	1	0	0	1			0	6
*Torkelson	1	0	0	1			0	6
Hendricks	0	0	0	0			1	2
Packers	19	10	5	4	19/19	25/39	1	210
Opponents	23	10	10	3	17/23	17/26	0	206
Field Goals	: 1	-19	20	-29	30-3	9 40-4	19	50+

TD Ru Pa Rt PAT

FG S PTS

Scoring

Marcol.... 3/3 7/7 8/12 6/12 1/5 Packers 3/3 7/7 8/12 6/12 1/5 Opponents. .0/0 6/10 4/5 5/11 0/0 Marcol: (19G,50N)(52G,39G)

(51N,35G,36G,41G,45N,22G)(49N)(32G) (34G,33G,36G)(39N,49G)(29G,34N,46G) (45G,24G)(43N,28G,42N,31G,19G,18G) (22G,27G,47N)(52B)(43G,29G,46N) (37B,51B,37N,43G)

Opponents: (20G,21G)(37G,23G,47N) (37G,26G,41G,28G,47N)(48N)(28G,28G) (23G)(34G,27B,41G)(40G)(44G,20N,36N) (46N)()(39G)(44N,42B)(47G)

Interceptions No	Yds	Avg	Long	TD
Hendricks 5	74	14.8	44	0
Buchanon 4	10	2.5	8	0
Ellis3	56	18.7	38t	1
Matthews3	41	13.7	32	0
Hill2	47	23.5	24	0
Hall 2	22	11.0	19	0
Williams 1	23	23.0	23	0
McCoy1	5	5.0	5	0
Carr1	0	0.0	0	0
Carter 1	0	0.0	0	0
Packers 23	278	12.1	44	1
Opponents 21	289	13.8	45	1

Punting	ON	Yds	Avg	IR	In	Lg	В
*Walker	69	2648	38.4	6	-	58	0
Packers	69	2648	38.4	6	-	58	0
Opponents .	84	3074	36.6	7	-	53	2
Punt Returns	Re	t FC	Yds	Ava	Lo	na	TD

Punt Returns	Ret	FC	Yds	Avg	Long	TD
Staggers	.22	6	222	10.1	68t	1
*0dom	.15	2	191	12.7	95t	1
Ellis	3	0	3	1.0	9	0
Hefner	1	0	0	0.0	0	0
*Torkelson	1	0	0	0.0	0	0
Packers	42	8	416	9.9	95t	2
Opponents.	48	2	356	7.4	26	0

Kickoff Returns No.	Yds	Avg	Long	Iυ
*0dom 31	713	23.0	52	0
Leigh9	201	22.3	30	0
Goodman4	49	12.3	20	0
Okoniewski 2	11	5.5	11	0
Krause1	6	6.0	6	0
*Torkelson 1	20	20.0	20	0
Van Valkenberg1	22	22.0	22	0
Packers 49	1022	20.9	52	0
Opponents 55	1156	21.0	43	0

Pri	mary Starte	rs	
WR	J.Staggers	LE	C.Williams
LT	K.Schuh	LT	M.P.McCoy
	K.Wortman	RT	S.Okoniewski
LG	B.Lueck		D.Pureifory
C	L.McCarren	RE	A.Roche
RG	G.Gillingham	LLB	T.Hendricks
RT	D.Himes	MLB	J.Carter
TE	R.McGeorge	RLB	F.Carr
WR	Barr.Smith	LCB	W.Buchanon
QB	J.Tagge	RCB	K.Ellis
	J.Hadl	SS	A.Matthews
HB	J.Brockington	FS	J.Hill
HB	M.Lane		

Q1 Q2 Q3 Q4 OT Pts

48 61 40 57

0 206

By Quarter

Opponents

Packers

12 78 59 61 0 210

Passing Att	Cmp	Yds	Cmp%	Yds/Att	TD	TD%	Int	Int% LG	Sck/Yds	Rtng
Hadl 184	89	1072	48.4	5.83	3	1.6	8	4.3 68t	9/70	54.0
Tagge 146	70	709	47.9	4.86	1	0.7	10	6.8 30	5/35	36.0
Concannon 54	28	381	51.9	7.06	1	1.9	3	5.6 56t	3/21	57.7
Lane 1	0	0	0.0	0.00	0	0.0	0	0.0 0	0/0	39.6
Packers 385	187	2162	48.6	5.62	5	1.3	21	5.5 68t	17/126	47.6
Opponents . 383	188	2254	49.1	5.89	10	2.6	23	6.0 57t	28/254	51.2

1975 4-10-0, .286, THIRD (TIE), NFC CENTRAL

Head	Coach: Bart Starr	GB	Орр	Attend	Site	Starting QB	Temp
S 21	Detroit Lions (Milw) L		30	52,613	CoS	J.Hadl	51
S 29	@ Denver Broncos L		23	52,621	MHS	J.Hadl	64
0 5	Miami Dolphins (GB) L	7	31	56,267	LF	J.Hadl	65
0 12	@ New Orleans Saints L	19	20	51,371	LSD	J.Hadl	dome
0 19	@ Dallas Cowboys W	19	17	64,189	TxS	J.Hadl	71
0 26	Pittsburgh Steelers (Milw) L	13	16	52,815	CoS	J.Hadl	57
N 2	Minnesota Vikings (GB) L	17	28	56,267	LF	J.Hadl	52
N 9	@ Chicago BearsL	14	27	48,738	SF	D.Milan	62
N 16	@ Detroit LionsL	10	13	76,946	PSD	J.Hadl	dome
N 23	New York Giants (Milw) W	40	14	50,150	CoS	J.Hadl	35
N 30	Chicago Bears (GB)W	28	7	56,267	LF	J.Hadl	29
D 7	@ Minnesota Vikings L	3	24	46,147	Met	J.Hadl	32
D 14	@ Los Angeles Rams L	5	22	66,496	LAC	J.Hadl	61
D 21	Atlanta Falcons (GB) W	22	13	56,267	LF	J.Hadl	12
		226	285	787,154			
Home	· 3-4 (381 646) Away · 1-6 (406	508	3)				

Home: 3-4 (381,646) Away: 1-6 (406,508)

<u>GB</u>	Opp
Total First Downs 211	260
Rushing	132
Passing	112
Penalty15	16
Third Downs 58/202	86/219
Efficiency 28.7	39.3
Fourth Downs 1/1	3/6
Efficiency 100.0	50.0
Total Net Yards 3619	4511
Avg. Per Game 258.5	322.2
Total Plays	981
Avg. Per Play 4.2	4.6
Net Yards Rushing 1547	2339
Avg. Per Game 110.5	167.1
Total Rushes 431	580
Net Yards Passing2072	2172
Avg. Per Game 148.0	155.1
Sacked/Yards Lost 42/328	32/302
Gross Yards2400	2474
Att./Completions 394/212	369/192
Completion Pct 53.8	52.0
Had Intercepted	14
Punts/Average 95/35.8	70/39.7
Net Punting Avg 95/32.2	70/32.9
Penalties/Yards 72/606	72/544
Fumbles/Ball Lost 31/16	44/27
Touchdowns27	32
Rushing 14	14
Passing	13
Returns	5

By Quarter	Q1	Q2	Q3	Q4	OT Pts	
Packers	53	64	40	69	0 226	
Opponents	64	77	79	65	0 285	

Pri	mary Starte	rs	
WR	S.Odom	LE	C.Williams
	K.Payne	LT	M.P.McCoy
LT	E.McMillan	RT	D.Pureifory
LG	B.VanDyke	RE	A.Roche
C	L.McCarren	LLB	T.Toner
RG	P.Matson		G.Weaver
	K.Wortman	MLB	J.Carter
RT	D.Himes	RLB	F.Carr
TE	R.McGeorge	LCB	P.Smith
WR	B.Smith	RCB	K.Ellis
QB	J.Hadl	SS	A.Matthews
НВ	J.Brockington	FS	*J.Gray
HB	*W.Harrell		
			/

Rushing No	Yds	Avg	Long	TD
Brockington 144	434	3.0	19	7
*Harrell 121	359	3.0	26t	- 1
Bart.Smith60	243	4.1	17	4
Torkelson 42	226	5.4	29	2
Wells33	139	4.2	25	0
Odom5	55	11.0	27	0
Hadl20	47	2.4	9	0
Milan4	41	10.3	15	0
Tinker 1	5	5.0	5	0
Payne 1	-2	-2.0	-2	0
Packers 431	1547	3.6	29	14
Opponents580	2339	4.0	34	14

NFC Central						
Minnesota	. 12	2	0	.857	377	180
Detroit	7	7	0	.500	245	262
Chicago	4	10	0	.286	191	379
Green Bay.	. 4	10	0	.286	226	285

Receiving	No	Yds	Avg	Long	TD
Payne	. 58	766	13.2	54	0
*Harrell	. 34	261	7.7	36t	2
Brockington	. 33	242	7.3	21	1
McGeorge	. 32	458	14.3	43	1
Bart.Smith	. 16	140	8.8	33	1
Odom	. 15	299	19.9	56	4
Barr.Smith	6	77	12.8	20	1
Torkelson	6	37	6.2	12	0
Wells	6	11	1.8	4	0
Tinker	4	84	21.0	35t	1
Askson	2	25	12.5	18	0
Packers	212	2400	11.3	56	11
Opponents	192	2474	12.9	58t	13

* – rookie

		_	_				_	
Scoring	TD	Кu	Ľа	<u>Kt</u>	PAT	FG	<u>s</u>	PTS
*Danelo	0	0	0	0	20/23	11/16	0	53
Brockingtor	18	7	1	0			0	48
Odom	5	0	4	1			0	30
Bart.Smith	5	4	1	0			0	30
*Harrell	3	1	2	0			0	18
Torkelson	2	2	0	0			0	12
McCoy	1	0	0	1			0	6
McGeorge	1	0	1	0			0	6
Barr.Smith	1	0	1	0			0	6
Tinker	1	0	1	0			0	6
Pureifory	0	0	0	0	2/4	0/0	1	4
Marcol	0	0	0	0	0/0	1/1	0	3
Toner	0	0	0	0			1	2
Packers	27	14	11	2	22/27	12/17	3	226
Opponents	32	14	13	5	30/32	21/31	0	285

Field Goals 1-19 20-29 30-39 40-49 50+ *Danelo.... 1/1 6/7 2/3 2/5 0/0 0/0 0/0 0/0 Marcol.... 0/0 1/1 Packers 1/1 Opponents. . 3/3 7/8 2/3 2/5 0/0 6/7 9/13 3/6 0/2 **Danelo:** ()()(42N)(45G)(24G,29G)()(23G)() (28G,35N)(28G,42N)()(22G)(48G,44N)

(286,35N)(286,42N)()(226)(486,44N) (346,306,196,24N) Marcol: (216)()()()()()()()()()()()() Opponents: (286,186,476)(356,396,326) (316)(46N,44N,366,206)(50N,246) (196,196,50N,296)(47N)(346,25N,486) (30N,286,236)()()(376)(406,35N,396, 386)(37N,35N)

Interceptions No	Yds	Avg	Long	TD
P.Smith 6	97	16.2	61	0
Carr3	28	9.3	21	0
Matthews 2	42	21.0	40	0
*Gray 1	7	7.0	7	0
Ellis1	0	0.0	0	0
Toner 1	0	0.0	0	0
Packers 14	174	12.4	61	0
Opponents22	388	17.6	76t	2

Punting No	Yds	Avg	TB	In Lg	В
Beverly 66	2482	37.6	4	- 55	0
*Broussard . 29	922	31.8	2	- 51	3
Packers 95	3404	35.8	6	- 55	3
Opponents . 70	2776	39.7	14	- 67	1

Punt Returns Ret	FC	Yds	Avg	Long	TD
*Harrell 21	5	136	6.5	25	0
Ellis6	2	27	4.5	12	0
*Gray 1	0	27	27.0	27	0
Hall 1	0	0	0.0	0	0
Odom 1	0	0	0.0	0	0
Packers 30	7	190	6.3	27	0
Opponents45	14	221	4.9	31	0

Kickoff Returns No	Yds	Avg	Long	TD
Odom42	1034	24.6	93t	1
*Luke 6	91	15.2	21	0
Torkelson 5	89	17.8	22	0
Bart.Smith4	53	13.3	18	0
*Harrell 3	78	26.0	39	0
Bain1	10	10.0	10	0
McGeorge 1	17	17.0	17	0
Wells1	26	26.0	26	0
Packers 63	1398	22.2	93t	1
Opponents49	1020	20.8	94t	1

Passing A	t Cmp	Yds	Cmp%	Yds/Att	TD	TD%	Int	Int%	LG	Sck/Yds Rtng
Hadl 35	3 191	2095	54.1	5.93	6	1.7	21	5.9	54	35/284 52.8
Milan 3	2 15	181	46.9	5.66	1	3.1	1	3.1	56	7/44 62.1
*Harrell	5 3	61	60.0	12.20	3	60.0	0	0.0	24t	0/0 142.5
*Brown	4 3	63	75.0	15.75	1	25.0	0	0.0	27	0/0 156.3
Packers 39	1 212	2400	53.8	6.09	11	2.8	22	5.6	56	42/328 58.3
Opponents . 36	9 192	2474	52.0	6.70	13	3.5	14	3.8	58t	32/302 69.3

5-9-0, .357, FOURTH, NFC CENTRAL 1976

Head	Coach: Bart Starr	GB	Орр	Attend	Site	Starting QB	Temp	
S 12	San Francisco 49ers (GB) L	14	26	54,628	LF	L.Dickey	83	
S 19	@ St. Louis Cardinals L	0	29	48,842	BuS	L.Dickey	85	
S 26	@ Cincinnati Bengals L	7	28	44,103	RvS	L.Dickey	65	
0 3	Detroit Lions (GB)W	24	14	55,041	LF	L.Dickey	72	
0 10	Seattle Seahawks (Milw)W	27	20	54,983	CoS	L.Dickey	55	
0 17	Philadelphia Eagles (GB)W	28	13	55,398	LF	L.Dickey	42	
0 24	@ Oakland Raiders L	14	18	52,232	OC	L.Dickey	62	
0 31	@ Detroit LionsL	6	27	74,992	PSD	L.Dickey	dome	
N 7	New Orleans Saints (Milw) W	32	27	52,936	CoS	L.Dickey	31	
N 14	@ Chicago BearsL	13	24	52,907	SF	L.Dickey	34	
N 21	Minnesota Vikings (Milw) L	10	17	53,104	CoS	C.Brown	33	
N 28	Chicago Bears (GB)L	10	16	56,267	LF	C.Brown	6	
D 5	@ Minnesota Vikings L	9	20	43,700	Met	C.Brown	20	
D 12	@ Atlanta Falcons W	24	20	23,436	FCS	R.Johnson	55	
		218	299	722,569				
Home: 4-3 (382,357) Away: 1-6 (340,212)								

Scoring	TD	Ru	Pa	Rt	PAT	FG	S	PTS
Marcol	0	0	0	0	24/27	10/19	0	54
B.Smith	5	5	0	0			0	30
Harrell	4	3	1	0			0	24
Payne	4	0	4	0			0	24
Brockingtor	1 2	2	0	0			0	12
Odom	2	0	2	0			0	12
Torkelson	2	2	0	0			0	12
Askson	1	0	1	0			0	6
Carr	1	0	0	1			0	6
Dickey	1	1	0	0			0	6
Gray	1	0	0	1			0	6
Johnson	1	1	0	0			0	6
McGeorge	1	0	1	0			0	6
0.Smith	1	0	1	0			0	6
Taylor	1	1	0	0			0	6
Packers	27	15	10	2	24/27	10/19	1	218
Opponents	34	17	13	4	29/33	22/33	0	299

Field Goals 1-19 20-29 30-39 40-49 50+

Opponents. .1/1 6/7 8/11 7/13 0/1 Marcol: (30N)()()(35G,40N)()()(53B)(39G, 37G)(38G,32N)(37N,19G,27G)(23G) (45G,40N,31N)(50N,24G)(48N,40G) Opponents: (35N)(28G,41G,32G,30G,47N, 26G)(40N,45B,50N,38B)(22B)(48G,44G, 46B)(26G,26G)()(34G,43N,39G)(30G,32G) (46G)(41G,49B,33B)(40G,22G,25G)(34G,

4/8

2/5 0/2

2/5 0/2

Marcol. 1/1 3/3 4/8

Packers 1/1 3/3

30G)(19G,44G)

OP Pts 305 176

	GB	Opp
Total First Downs	210	262
Rushing	99	132
Passing	94	107
Penalty	17	23
Third Downs	79/223	77/212
Efficiency	35.4	36.3
Fourth Downs	1/2	1/1
Efficiency		100.0
Total Net Yards	3452	4123
Avg. Per Game	. 246.6	294.5
Total Plays	883	943
Avg. Per Play	3.9	4.4
Net Yards Rushing .	1722	2288
Avg. Per Game		163.4
Total Rushes	485	546
Net Yards Passing .	1730	1835
Avg. Per Game		131.1
Sacked/Yards Lost		43/357
Gross Yards		2192
Att./Completions 3		
Completion Pct	45.9	55.4
Had Intercepted		11
Punts/Average		77/38.5
Net Punting Avg	84/32.2	77/31.5
Penalties/Yards	87/811	104/914
Fumbles/Ball Lost	. 37/23	27/15
Touchdowns		34
Rushing		17
Passing		13
Returns	2	4

GB

Opp

Rushing No	Yds	Avg	Long	TD
Harrell 130	435	3.3	56	3
Brockington117	406	3.5	29	2
B.Smith97	355	3.7	16	5
Torkelson 88	289	3.3	15	2
Odom 4	78	19.5	28	0
Brown 12	49	4.1	21	0
Taylor 14	47	3.4	17	1
Johnson 5	25	5.0	11	1
Dickey 11	19	1.7	12	1
Osborn 6	16	2.7	6	0
Zimmerman1	3	3.0	3	0
Packers 485	1722	3.6	56	15
Opponents546	2288	4.2	59t	17

 NFC Central
 W
 L
 T
 Pct

 Minnesota....11
 2
 1
 .821

Chicago7 7 0 .500 253 216 Detroit 6 8 0 .429 262 220 Green Bay.. 5 9 0 .357 218 299

Interceptions No	Yds	Avg	Long	TD
Gray 4	101	25.3	67	1
Luke 2	30	15.0	15	0
Buchanon 2	28	14.0	22t	0
Toner 1	28	28.0	28	0
Carr1	10	10.0	10t	1
P.Smith 1	0	0.0	0	0
Packers 11	197	17.9	67	2
Opponents 22	362	16.5	67	2

Rushing	17
Passing	13
Returns 2	4

By Quarter

Packers Opponents
 Q1
 Q2
 Q3
 Q4
 OT
 Pts

 60
 50
 34
 74
 0
 218

0 299

46 128 60 65

Receiving	No	Yds	Avg	Long	TD
Payne	. 33	467	14.2	57t	4
McGeorge	. 24	278	11.6	28	1
Odom	. 23	456	19.8	66t	2
0.Smith	. 20	364	18.2	47	1
Torkelson	. 19	140	7.4	31	0
Harrell	. 17	201	11.8	69t	1
B.Smith	. 11	88	8.0	35	0
Brockington	. 11	49	4.5	20	0
Taylor	2	21	10.5	18	0
Hall	1	18	18.0	18	0
Zimmerman	1	13	13.0	13	0
*Jackson	1	8	8.0	8	0
Askson	1	2	2.0	2t	1
Packers	164	2105	12.8	69t	10
Opponents	196	2192	11.2	88t	13
			* -	– rook	rie

Punting No Yds Beverly 83 3074 Packers 84 3074 Opponents 77 2966	37.0 36. 6	5 5 5	17 60 17 60	1
Punt Returns Ret FO Gray	307	8.3	27	TD 0 0
Packers 40 8 Opponents 48 10	300	7.5	27	0
••		0.0		٠
Kickoff Returns No	Yds	Avg	Long	TD
	<u>Yds</u> 610 457	<u>Avg</u> 21.0 25.4	Long 88 65	-
Kickoff Returns No Odom 29 *M.C.McCoy 18 Torkelson	<u>Yds</u> 610 457 123	Avg 21.0 25.4 20.5	Long 88 65 29	TD 0 0 0
Kickoff Returns No Odom 29 *M.C.McCoy 18 Torkelson 6 Hyland 3	Yds 610 457 123 31	Avg 21.0 25.4 20.5 10.3	Long 88 65 29 11	TD 0 0 0 0
Kickoff Returns No Odom 29 *M.C.McCoy 18 Torkelson	<u>Yds</u> 610 457 123	Avg 21.0 25.4 20.5 10.3	Long 88 65 29 11	TD 0 0 0

23 23.0 23 0

12 12.0 12 0 0

27 27.0 27

> 88 0

> > 0

Primary Starters							
S.Odom	LE	C.Williams					
*M.Koncar	LT	M.P.McCoy					
B.Van Dyke	RT	D.Pureifory					
L.McCarren		D.Roller					
G.Gillingham	RE	A.Roche					
D.Himes	LLB	G.Weaver					
R.McGeorge	MLB	D.Hansen					
K.Payne	RLB	F.Carr					
L.Dickey	LCB	W.Buchanon					
J.Brockington	RCB	P.Smith					
E.Torkelson	SS	S.Luke					
	FS	J.Gray					
	S.Odom *M.Koncar B.Van Dyke L.McCarren G.Gillingham D.Himes R.McGeorge K.Payne L.Dickey J.Brockington	S.Odom LE *M.Koncar LT B.Van Dyke RT L.McCarren G.Gillingham RE D.Himes LIB R.McGeorge MLB K.Payne RLB L.Dickey LCB J.Brockington RCB E.Torkelson SC					

Passing	Att	Cmp	Yds	Cmp%	Yds/Att	TD	TD%	Int	Int%	LG	Sck/Yds Rti	ng
Dickey 2	43	115	1465	47.3	6.03	7	2.9	14	5.8	69t	28/279 52	.2
Brown	74	26	333	35.1	4.50	2	2.7	6	8.1	47	10/66 25	.3
Johnson	35	21	249	60.0	7.11	0	0.0	1	2.9	45	2/23 69	.8
Harrell	. 4	1	40	25.0	10.00	1	25.0	1	25.0	40t	1/7 68	.8
Beverly	. 1	1	18	100.0	18.00	0	0.0	0	0.0	18	0/0 118	.8
Packers 3	57	164	2105	45.9	5.90	10	2.8	22	6.2	69t	41/375 48	.6
Opponents . 3	54	196	2192	55.4	6.19	13	3.7	11	3.1	88t	43/357 73	.3

Gray 1

0.Smith.....1

*Wagner 1

Packers 65 1361 20.9

Opponents....44 784 17.8

1977 4-10-0, .286, FOURTH, NFC CENTRAL

Head	Coach: Bart Starr	<u>GB</u>	Opp	Attend	Site	Starting QB	Temp
S 18	@ New Orleans Saints W	24	20	56,250	LSD	L.Dickey	dome
S 25	Houston Oilers (GB) L	10	16	55,071	LF	L.Dickey	71
0 2	@ Minnesota Vikings L	7	19	47,143	Met	L.Dickey	57
0 9	Cincinnati Bengals (Milw) L	7	17	53,653	CoS	L.Dickey	49
0 16	@ Detroit LionsL	6	10	78,452	PSD	L.Dickey	dome
0 23	@ Tampa Bay Buccaneers W	13	0	47,635	TaS	L.Dickey	80
0 30	Chicago Bears (GB) L	0	26	56,002	LF	L.Dickey	52
N 6	@ Kansas City Chiefs L	10	20	62,687	ArS	L.Dickey	58
N 13	Los Angeles Rams (Milw) L	6	24	52,948	CoS	L.Dickey	40
N 21	@ Washington RedskinsL	9	10	51,498	RFK	D.Whitehurst	56
N 27	Minnesota Vikings (GB) L	6	13	56,267	LF	D.Whitehurst	26
D 4	Detroit Lions (GB)W	10	9	56,267	LF	D.Whitehurst	10
D 11	@ Chicago BearsL	10	21	33,557	SF	D.Whitehurst	10
D 18	San Francisco 49ers (Milw) W	16	14	44,902	CoS	D.Whitehurst	40
		134	219	752,332			

Home: 2-5 (375,110) Away: 2-5 (377,222)

<u>GB</u>	Opp
Total First Downs 195	261
Rushing	140
Passing 91	105
Penalty23	16
Third Downs 66/209	89/211
Efficiency 31.6	42.2
Fourth Downs 0/0	0/0
Efficiency 0.0	0.0
Total Net Yards 3212	4033
Avg. Per Game 229.4	288.1
Total Plays828	938
Avg. Per Play 3.9	4.3
Net Yards Rushing 1464	2314
Avg. Per Game 104.6	165.3
Total Rushes	582
Net Yards Passing1748	1719
Avg. Per Game 124.9	122.8
Sacked/Yards Lost 32/265	37/323
Gross Yards2013	2042
Att./Completions 327/164	
Completion Pct 50.2	58.3
Had Intercepted 21	13
Punts/Average 86/39.4	76/36.5
Net Punting Avg 86/33.7	76/31.0
Penalties/Yards 82/690	
Fumbles/Ball Lost 24/9	27/11
Touchdowns14	27
Rushing 5	16
Passing 6	10
Returns	1

By Quarter	Q1	Q2	Q3	Q4	ОТ	Pts
Packers	53	49	22	10	0	134
Opponents	44	76	21	78	0	219

Primary Starters									
WR	S.Odom	LE	*M.Butler						
LT	M.Koncar	LT	D.Roller						
LG	S.Knutson	RT	D.Pureifory						
	D.Havig	RE	R.Barber						
C	L.McCarren	LLB	T.Toner						
RG	M.Jackson		G.Weaver						
RT	D.Himes	MLB	J.Carter						
TE	R.McGeorge	RLB	F.Carr						
WR	O.Smith	LCB	W.Buchanon						
QB	L.Dickey	RCB	M.C.McCoy						
	*D.Whitehurst	SS	S.Luke						
RB	E.Torkelson	FS	J.Gray						
FB	Ba.Smith		100						

Rushing No	Yds	Avg	Long	TD
Ba.Smith 166	554	3.3	11	2
Torkelson 103	309	3.0	29	1
*Simpson 60	204	3.4	40	0
Harrell 60	140	2.3	9	- 1
*Middleton 35	97	2.8	16	0
*Whitehurst14	55	3.9	19	1
*Culbreath 12	53	4.4	18	0
Brockington11	25	2.3	8	0
Dickey 5	24	4.8	10	0
Odom 1	6	6.0	6	0
Beverly 2	-3	-1.5	0	0
Packers 469	1464	3.1	40	5
Opponents582	2314	4.0	58	16

NFC Central	W	L		PCt	Pts	OP
Minnesota	.9	5	0	.643	231	227
Chicago	. 9	5	0	.643	255	253
Detroit	.6	8	0	.429	183	252
Green Bay	. 4	10	0	.286	134	219
Tampa Bay	.2	12	0	.143	103	223

* – rookie

Odom	3	Λ	3	Λ			Λ	18
	_	U	•	U			٠	
Ba.Smith	3	2	1	0			0	18
Harrell	2	1	0	1			0	12
Buchanon	1	0	0	1			0	6
McGeorge	1	0	1	0			0	6
*Middleton	1	0	0	1			0	6
Payne	1	0	1	0			0	6
Torkelson	1	1	0	0			0	6
*Whitehurs	t 1	1	0	0			0	6
Packers	14	5	6	3	11/14	13/21	0	134
Opponents	27	16	10	1	22/26	11/23	1	219
Field Goals	s 1.	.19	20	-20	30-3	9 40-4	19	50+
							_	
Marcol		-		2/3	4/8	-	_	0/2
Packers	2	/2	2	2/3	4/8	3 5/	6	0/2
Onnonents		ı/n	5	/8	5/7	7 1/	7	0/1

TD Ru Pa Rt PAT

0 0 0 0 11/14 13/21 0 50

Marcol

FG S PTS

Opponents: ()(42N,32G)()(36N,32G)(23G, 44B,29N,35N,29N)(51N)(47G,20G)(23G, 22G)(48N,32G,41N)(35G,47B)(21G,31G)() (44N)(29N)

Interceptions No	Yds	Avg		
Luke 4	9	2.3	7	0
McCoy4	2	0.5	2	0
Buchanon 2	41	20.5	29t	1
Carr1	15	15.0	15	0
Gray 1	12	12.0	12	0
Toner 1	10	10.0	10	0
Packers 13	89	6.8	29t	1
Opponents 21	349	16.6	95t	1

 Punting
 No
 Yds
 Avg
 TB
 In
 Lg
 B

 Beverly
 ...
 85
 3391
 39.9
 9
 16
 59
 1

 Packers
 ...
 86
 3391
 39.4
 9
 16
 59
 1

 Opponents
 .76
 36.5
 5
 17
 57
 2

Punt Returns	Ret	FC	Yds	Avg	Long	TD
Harrell	.28	10	253	9.0	75t	1
Gray	.10	3	68	6.8	24	0
Packers	.38	13	321	8.4	75t	1
Opponents	.53	4	311	5.9	18	0

Kickoff Returns No	Yds	Avg	Long	TD
Odom 23	468	20.3	37	0
Wagner 6	62	10.3	20	0
*Culbreath 5	82	16.4	30	0
*Middleton 4	141	35.3	85t	1
Thompson4	82	20.5	30	0
Harrell3	48	16.0	24	0
Torkelson 2	36	18.0	25	0
*Gofourth 1	13	13.0	13	0
Gueno 1	0	0.0	0	0
*Moresco 1	15	15.0	15	0
*Simpson 1	0	0.0	0	0
Packers 51	947	18.6	85t	1
Opponents39	786	20.2	68	0

Passing	Att	Cmp	Yds	Cmp%	Yds/Att	TD	TD%	Int	Int%	LG	Sck/Yds	Rtng
Dickey	. 220	113	1346	51.4	6.12	5	2.3	14	6.4	95t	21/187	51.4
*Whitehurst .	.105	50	634	47.6	6.04	1	1.0	7	6.7	48	10/68	42.3
Dowling	1	0	0	0.0	0.00	0	0.0	0	0.0	0	0/0	39.6
Harrell	1	1	33	100.0	33.00	0	0.0	0	0.0	33	1/10	118.8
Packers	. 327	164	2013	50.2	6.16	6	1.8	21	6.4	95t	32/265	48.9
Opponents	. 319	186	2042	58.3	6.40	10	3.1	13	4.1	59t	37/323	70.8

8-7-1, .531, SECOND, NFC CENTRAL 1978

Head	Coach: Bart Starr	GB	Орр	Attend	Site	Starting QB	Temp
S 3	@ Detroit LionsW	13	7	51,187	PSD	D.Whitehurst	dome
S 10	New Orleans Saints (Milw) W	28	17	54,336	CoS	D.Whitehurst	85
S 17	Oakland Raiders (GB) L		28	55,903	LF	D.Whitehurst	65
S 24	@ San Diego Chargers W	24	3	42,755	SDS	D.Whitehurst	102
0 1	Detroit Lions (Milw) W	35	14	54,601	CoS	D.Whitehurst	62
0 8	Chicago Bears (GB)W	24	14	56,267	LF	D.Whitehurst	48
0 15	Seattle Seahawks (Milw)W	45	28	52,712	CoS	D.Whitehurst	42
0 22	@ Minnesota Vikings L	7	21	47,411	Met	D.Whitehurst	46
0 29	Tampa Bay Buccaneers (GB) W	9	7	55,108	LF	D.Whitehurst	50
N 5	@ Philadelphia EaglesL	3	10	64,214	VS	D.Whitehurst	64
N 12	Dallas Cowboys (Milw) L	14	42	55,256	CoS	D.Whitehurst	42
N 19	@ Denver Broncos L	3	16	74,965	MHS	D.Whitehurst	35
N 26	Minnesota Vikings (GB) +T	10	10	51,737	LF	D.Whitehurst	30
D 3	@ Tampa Bay Buccaneers W	17	7	67,754	TaS	D.Whitehurst	83
D 10	@ Chicago BearsL	0	14	34,306	SF	D.Whitehurst	15
D 17	@ Los Angeles Rams L	14	31	42,500	LAC	D.Whitehurst	58
		249		861,012			
Home	: 5-2-1 (435.920) Away: 3-5 (425	.092)			+ — OV	ertime

Home: 5-2-1 (435,920) Away: 3-5 (425,092)

+ — overtime

GB	Орр
Total First Downs 226	302
Rushing	137
Passing	143
Penalty20	22
Third Downs 66/226	102/269
Efficiency 29.2	37.9
Fourth Downs 0/0	0/0
Efficiency 0.0	0.0
Possession Avg 28:02	31:58
Total Net Yards 4107	4963
Avg. Per Game 256.7	310.2
Total Plays	1131
Avg. Per Play 4.4	4.4
Net Yards Rushing 2023	2439
Avg. Per Game 126.4	152.4
Total Rushes 550	620
Net Yards Passing2084	2524
Avg. Per Game 130.3	157.8
Sacked/Yards Lost 37/274	48/386
Gross Yards2358	2910
Att./Completions 357/180	
Completion Pct 50.4	54.9
Had Intercepted 18	27
Punts/Average 106/35.5	90/37.9
Net Punting Avg 106/31.1	
Penalties/Yards 99/776	116/949
Fumbles/Ball Lost 35/24	40/20
Touchdowns31	36
Rushing16	19
Passing	16
Returns 4	1

 By Quarter
 Q1
 Q2
 Q3
 Q4
 OT
 Pts

 Packers
 77
 58
 66
 48
 0
 249

 Opponents
 20
 84
 83
 82
 0
 269

WR	*J.Lofton	LE	M.Butl
LT	T.Stokes	LT	D.Roll
LG	D.Gofourth	RT	C.Barzilauska
C	L.McCarren	RE	E.Johnso
RG	M.Jackson	LLB	G.Weav
RT	G Koch	MIR	*M Hui

RLB

*J.Anderson

Primary Starters

R.McGeorge

WR	A.Thompson	LCB	W.Buchanon
QB	D.Whitehurst	RCB	M.C.McCoy
RB	T.Middleton	SS	S.Luke
FB	B.Smith	FS	J.Gray

Rushing	No	Yds	Avg	Long	TD
Middleton	284	1116	3.9	76t	11
Smith	154	567	3.7	33	4
Culbreath	. 30	92	3.1	15	0
Whitehurst	. 28	67	2.4	18	1
Simpson	. 27	58	2.1	11	0
*Landers	7	40	5.7	10	0
B.Douglass	4	27	6.8	17	0
Thompson	4	25	6.3	13	0
Torkelson	6	18	3.0	6	0
*Lofton	3	13	4.3	15	0
Beverly	1	0	0.0	0	0
*Sproul	2	0	0.0	0	0
Packers	550	2023	3.7	76t	16
Opponents	620	2439	3.9	33t	19

NFC Central W	L	T	Pct	Pts	OP
Minnesota8	7	1	.531	294	306
Green Bay 8	7	1	.531	249	269
Detroit7	9	0	.438	290	300
Chicago7	9	0	.438	253	274
Tampa Bay 5	11	0	.313	241	259

Receiving	No	Yds	Avg	Long	TE
*Lofton	. 46	818	17.8	58t	6
Smith	. 37	256	6.9	24	(
Middleton	. 34	332	9.8	50	-
Thompson	. 26	527	20.3	57	2
McGeorge	. 23	247	10.7	25	•
Culbreath	7	78	11.1	19	(
Odom	4	60	15.0	18t	-
Torkelson	2	36	18.0	31	(
Simpson	1	4	4.0	4	(
Packers	180	2358	13.1	58t	11
Opponents	254	2910	11.5	53	16

* – rookie

Scoring	TD	Ru	Pa	Rt	PAT	FG	s	PTS
Middleton	12	11	1	0			0	72
Marcol	0	0	0	0	30/30	11/19	0	63
*Lofton	6	0	6	0			0	36
Smith	4	4	0	0			0	24
Odom	2	0	1	1			0	12
Thompson	2	0	2	0			0	12
Buchanon	1	0	0	1			0	6
*Landers	1	0	0	1			0	6
Luke	1	0	0	1			0	6
McGeorge	1	0	1	0			0	6
Whitehurst	1	1	0	0			0	6
Packers	31	16	11	4	30/30	11/19	0	249
Opponents	36	19	16	1	36/36	5/18	1	269

Field Goals 1-19 20-29 30-39 40-49 50+ 4/6 0/1 2/5 Marcol. . . . 2/2 3/5 4/6 0/1 Packers 2/2 3/5 2/5 1/7 0/0 Opponents. .1/1 2/4 1/6 Marcol: (41G,23G)(51N)(34G)(28N,37G) (41N)(41G)(22G)()(38N,48G)(42G,32N)() (19G,35N,27N)(19G,40N)(27G)()() Opponents: ()(37G,42N)(26N)(43G)() (44N)(45N)(35N)(47N,35N)(27G,38N) (33N)()(19G,32N,21N)(40N)(41N)(24G)

Interceptions N	o	Yds	Avg	Long	TD
Buchanon	9	93	10.3	77t	1
*Anderson	5	27	5.4	12	0
Gray	3	66	22.0	66	0
McCoy	3	34	11.3	23	0
*Hood	3	18	6.0	18	0
Luke	2	91	45.5	63t	1
*Hunt	1	10	10.0	10	0
Barzilauskas	1	5	5.0	5	0
Packers 2	27	344	12.7	77t	2
Opponents 1	8	262	14.6	44t	1
					_

Punting	No	Yds	Avg	TB	In	Lg	В
Beverly	106	3759	35.5	9	20	57	0
Packers 1	106	3759	35.5	9	20	57	0
Opponents .	90	3411	37.9	7	23	61	1

Punt Returns	Ret	FC	Yds	Avg	Long	TD
Odom	.33	7	298	9.0	48	0
Gray	.11	6	95	8.6	22	0
*Sampson	1	0	0	0.0	0	0
Tullis	1	0	0	0.0	0	0
Packers	.46	13	393	8.5	48	0
Opponents	.51	22	286	5.6	16	0

Kickoff Returns No Yds Avg Long TD

Odom 25	677	27.1	95t	- 1
Thompson6	124	20.7	31	0
Wagner 6	84	14.0	17	0
Culbreath4	58	14.5	20	0
*Hood3	74	24.7	26	0
Gueno 1	9	9.0	9	0
E.Johnson 1	14	14.0	14	0
*Landers1	0	0.0	0	0
*Lofton 1	0	0.0	0	0
McGeorge 1	0	0.0	0	0
Middleton 1	22	22.0	22	0
*Sampson1	23	23.0	23	0
Smith 1	0	0.0	0	0
Packers 52	1085	20.9	95t	1
Opponents 52	1015	19.5	32	0

Passing Att	Cmp	Yds	Cmp%	Yds/Att	TD	TD%	Int	Int%	LG	Sck/Yds	Rtng
Whitehurst328	168	2093	51.2	6.38	10	3.0	17	5.2	58t	35/258	59.9
*Sproul 13	5	87	38.5	6.69	0	0.0	0	0.0	25	1/7	62.0
B.Douglass 12	5	90	41.7	7.50	1	8.3	1	8.3	30	1/9	61.1
Beverly 2	2	88	100.0	44.00	0	0.0	0	0.0	57	0/0	118.8
Lofton 2	0	0	0.0	0.00	0	0.0	0	0.0	0	0/0	39.6
Packers 357	180	2358	50.4	6.61	11	3.1	18	5.0	58t	37/274	60.9
Opponents . 463	254	2910	54.9	6.29	16	3.5	27	5.8	53	48/386	61.2

G.Koch P.Coffman

MLB RLB LCB

RCB FS SS

A.Thompson D.Whitehurst T.Middleton

E.Torkelson

B.Smith

TE

WR

QB RB

FB

G.Weaver

*R.Wingo M.Douglass E.Hood

M.C.McCoy J.Gray

S.Luke

1079 5-11-0, .313, FOURTH, NFC CENTRAL

9/	5-11-0, .313, FOURTH, NFC CENTRAL
S 2 @ Chicago Bears. L 3 S 9 New Orleans Saints (Milw). W 28 S 16 Tampa Bay Buccaneers (GB). L 10 S 23 @ Minnesota Vikings .+L 21 O 1 New England Patriots (GB). W 27 O 7 @ Atlanta Falcons. .L 7 O 14 Detroit Lions (Milw). W 24 0 21 @ Tampa Bay Buccaneers. L 3 0 28 @ Miami Dolphins. .L 7 N 4 New York Jets (GB) .L 22 N 11 Minnesota Vikings (Milw). W 19 N 18 @ Buffalo Bills. .L 12 N 25 Philadelphia Eagles (GB) .L 10 D 2 @ Washington Redskins. .L 21 D 9 Chicago Bears (GB) .L 14 D 15 @ Detroit Lions. W 18	Attend Site Starting QB Temp 6 56,515 SF D.Whitehurst 77 19 53,184 Cos D.Whitehurst 77 79 0 28 27 46,524 Met D.Whitehurst 72 74 75 75 75 75 75 75 75
Home: 4-4 (426,591) Away: 1-7 (422,88	
GB Opp Total First Downs 279 327 Rushing 121 162 Passing 133 146 Penalty 25 19 Third Downs 85/224 114/248 Efficiency 37.9 46.0 Fourth Downs 0/0 0/0 Efficiency 0.0 0.0 Possession Avg 27:50 32:10 Total Net Yards 4542 5647 Avg. Per Game 283.9 352.9 Total Plays .974 1114 Avg. Per Play 4.7 5.1 Net Yards Rushing .1861 2885	Marcol
Avg. Per Game 116.3 180.3	Packers 483 1861 3.9 60 14 Interceptions No Yds Avg Long TD
Total Rushes .483 639 Net Yards Passing .2681 2762 Avg. Per Game .167.6 172.6 Sacked/Yards Lost .47/376 35/279 Gross Yards .3057 3041 Att./Completions .444/240 440/249 Completion Pct .54.1 56.6 Had Intercepted .22 18 Punts/Average .69/40.4 64/39.3 Net Punting Avg .69/34.8 64/34.3 Penalties/Yards .93/681 106/912	Opponents. 639 2885 4.5 80 14 Douglass. Gray. 5 66 13.2 35 0 Douglass. 3 73 24.3 46 0 Douglass. 3 70 24.3 46 0 Douglass. 3 73 24.3 46 0 Douglass. 2 8 4.0 6 0 Douglass. 2 8 4.0 6 0 Douglass. 2 8 4.0 6 0 Hunt. 1 13 13.0 13 0 Luke 1 10 10 10 10 <t< td=""></t<>
Fumbles/Ball Lost	Receiving No Yds Avg Long TD Beverly 69 2785 40.4 4 11 65 0 Coffman .56 711 12.7 78t 4 Packers .69 2785 40.4 4 11 65 0 Lofton .54 968 17.9 52 4 Opponents .6 2516 39.3 9 21 68 1
Returns 2 2 By Quarter Q1 Q2 Q3 Q4 OT Pts Packers 35 99 64 48 0 246 Opponents 61 90 68 91 6 316	AThompson . 25
Primary Starters	Patton
WR	Landers

Passing At	t Cmp	Yds	Cmp%	Yds/Att	TD	TD%	Int	Int%	LG	Sck/Yds	Rtng
Whitehurst325	179	2247	55.6	6.98	10	3.1	18	5.6	78t	32/256	64.5
Dickey 119	60	787	50.4	6.61	5	4.2	4	3.4	52t	15/120	71.7
Beverly	2 1	23	50.0	11.50	0	0.0	0	0.0	23	0/0	91.7
Lofton	0	0	0.0	0.00	0	0.0	0	0.0	0	0/0	39.6
Packers 44	1 240	3057	54.1	6.89	15	3.4	22	5.0	78t	47/376	66.4
Opponents . 44	249	3041	56.6	6.91	21	4.8	18	4.1	50t	35/279	76.9

Packers 61 1295 21.2 100t Opponents 50 999 20.0 69

0

5-10-1, .344, FIFTH, NFC CENTRAL 1980

Head	Coach: Bart Starr	GB	Орр	Attend	Site	Starting QB	Temp
S 7	Chicago Bears (GB)+W	12	6	54,381	LF	L.Dickey	70
S 14	Detroit Lions (Milw) L	7	29	53,099	CoS	L.Dickey	59
S 21	@ Los Angeles Rams L	21	51	63,850	AnS	L.Dickey	78
S 28	Dallas Cowboys (Milw) L	7	28	54,776	CoS	L.Dickey	57
0 5	Cincinnati Bengals (GB) W	14	9	55,006	LF	L.Dickey	48
0 12	@ Tampa Bay Buccaneers+T	14	14	64,854	TaS	L.Dickey	81
0 19	@ Cleveland Browns L	21	26	75,548	CMS	L.Dickey	51
0 26	Minnesota Vikings (GB) W	16	3	56,191	LF	L.Dickey	36
N 2	@ Pittsburgh Steelers L	20	22	52,165	TRS	L.Dickey	44
N 9	San Francisco 49ers (Milw) W	23	16	54,475	CoS	L.Dickey	52
N 16	@ New York GiantsL	21	27	76,609	GS	L.Dickey	43
N 23	@ Minnesota Vikings W		13	47,234	Met	L.Dickey	35
N 30	Tampa Bay Buccaneers (Milw) L	17	20	54,225	CoS	L.Dickey	42
D 7	@ Chicago BearsL		61	57,176	SF	L.Dickey	57
D 14	Houston Oilers (GB) L	3	22	53,201	LF	L.Dickey	20
D 21	@ Detroit LionsL	3	24	75,111	PSD	L.Dickey	dome
		231	371	947,901			
Home	e: 4-4 (435,354) Away: 1-6-1 (512	,547)			+ 0	vertime

GB	Opp
Total First Downs 307	316
Rushing	136
Passing	166
Penalty24	14
Third Downs 91/235	102/237
Efficiency 38.7	43.0
Fourth Downs 0/0	0/0
Efficiency 0.0	0.0
Possession Avg 30:17	
Total Net Yards 5097	5782
Avg. Per Game 318.6	361.4
Total Plays1047	1059
Avg. Per Play 4.9	5.5
Net Yards Rushing 1806	2399
Avg. Per Game 112.9	149.9
Total Rushes 493	565
Net Yards Passing3291	3383
Avg. Per Game 205.7	211.4
Sacked/Yards Lost 43/360	34/234
Gross Yards3651	3617
Att./Completions 511/289	460/259
Completion Pct 56.6	56.3
Had Intercepted 29	13
Punts/Average 87/38.2	83/39.1
Net Punting Avg 87/32.7	83/32.9
Penalties/Yards 84/697	109/872
Fumbles/Ball Lost 36/12	27/14
Touchdowns29	43
Rushing	19
Passing	19
Returns	5

By Quarter	Q1	Q2	Q3	Q4	OT Pts
Packers	21	91	33	80	6 231
Opponents	64	135	65	107	0 371

Pri	mary Starte	rs	
WR	J.Lofton	LE	M.Butler
LT	T.Stokes	NT	C.Johnson
LG	D.Gofourth	RE	E.Johnson
C	L.McCarren	LOLB	J.Anderson
RG	L.Harris		J.Gueno
RT	G.Koch	LILB	E.O'Neil
TE	P.Coffman		K.Allerman
WR	A.Thompson	RILB	E.O'Neil (4)
QB	L.Dickey	K	.Allerman (3)
RB	E.Ivery		M.Hunt (3)
FB	*G.Ellis	ROLB	M.Douglass
		LCB	E.Hood
Tier		RCB	M.C.McCoy
140		SS	S.Luke
1		FS	J.Gray
F 194		FS	J.Gray

Rushing No	Yds	Avg	Long	TD
Ivery 202	831	4.1	38t	3
*Ellis126	545	4.3	22	5
Atkins 67	216	3.2	16	1
Middleton 56	155	2.8	15	2
Beverly 6	21	3.5	11	0
Huckleby 6	11	1.8	9	1
Dickey 19	11	0.6	7t	1
V.Anderson 4	5	1.3	4	0
A.Thompson 5	5	1.0	16	0
Coffman1	3	3.0	3	0
Smith 1	3	3.0	3	0
Packers 493	1806	3.7	38t	13
Opponents565	2399	4.2	48	19

NFC Central	W	L	Τ	Pct	Pts	OP
Minnesota	. 9	7	0	.563	317	308
Detroit	. 9	7	0	.563	334	272
Chicago	. 7	9	0	.438	304	264
Tampa Bay	.5	10	1	.344	271	341
Green Bay.	. 5	10	1	.344	231	371

Receiving	No	Yds	Avg	Long	TD
Lofton	. 71	1226	17.3	47	4
Ivery	. 50	481	9.6	46t	1
*Ellis	. 48	496	10.3	69t	3
Coffman	. 42	496	11.8	25	3
A.Thompson	. 40	609	15.2	55	2
Middleton	. 13	59	4.5	17	0
Atkins	7	47	6.7	16	1
Cassidy	5	109	21.8	43	0
*Nixon	4	78	19.5	32	0
Larson	4	37	9.3	21	1
Huckleby	3	11	3.7	8	0
V.Anderson	2	2	1.0	2	0
Packers	289	3651	12.6	69t	15
Opponents	259	3617	14.0	87t	19

* - rookie

Scoring	TD	Ru	Pa	Rt	PAT	FG S	PTS
*Ellis	8	5	3	0		0	48
Birney	0	0	0	0	14/18	6/12 0	32
Ivery	4	3	1	0		0	24
Lofton	4	0	4	0		0	24
Marcol	1	0	0	1	7/7	2/3 0	19
Coffman	3	0	3	0		0	18
Atkins	2	1	1	0		0	12
Middleton	2	2	0	0		0	12
Stenerud	0	0	0	0	3/3	3/5 0	12
A.Thompso	n 2	0	2	0		0	12
Dickey	1	1	0	0		0	6
Huckleby	1	1	0	0		0	6
Larson	1	0	1	0		0	6
Packers	29	13	15	1	24/28	11/20 0	231
Opponents	43	19	19	5	36/42	25/27 1	371

Field Goals	1-19	20-29	30-39	40-49 5	0 +
Birney	0/0	1/2	4/6	0/2 1	/2
Stenerud	0/0	1/1	1/1	1/3 0	/0
Marcol	0/0	0/0	0/1	2/2 0	/0
Packers	.0/0	2/3	5/8	3/7 1	/2
Opponents.	.1/1	10/10	7/7	7/9 0	/0
Birney: ()()	()()()	(47N,24	1N,36N)()(36G)()
(50G,39G,32	G)(53	N,42N	(24G,3	ON,33G)	()
()()()					

Marcol: (41G,46G,35B)()()()()

Marcol: (416,466,358)()()()()
Stenerus: ()()()()()()()()()()()(406,45N)
(47B)(28G)(33G)

Opponents: (426,34G)(326,396,436,426,
23G)(29G)()(20G,34G,31G)()(40G,42G)
(44N,47G)(27G,18G)(24G)(24G,32G)
(22G,23G)(39G,44N,20G)()(27G)(41G)

Interceptions No	Yds	Avg	Long	TD
Gray5	54	10.8	21	0
Turner 2	13	6.5	13	0
*Jolly 2	2	1.0	2	0
Rudzinski 1	14	14.0	14	0
Luke 1	9	9.0	9	0
Hood 1	0	0.0	0	0
McCoy1	0	0.0	0	0
Packers 13	92	7.1	21	0
Opponente 20	102	167	00+	- 1

Punting No	Yds	Avg	TB	ln	Lg	В
Beverly 86	3294	38.3	6	18	55	0
Marcol1	33	33.0	1	0	33	0
Packers 87	3327	38.2	7	18	55	0
Opponents . 83	3247	39.1	11	23	61	1

Punt Returns Ret	FC	Yds	Avg	Long	TD
Cassidy 17	5	139	8.2	20	0
*Nixon	2	85	7.7	16	0
*Lee 5	0	32	6.4	17	0
Gray 4	2	41	10.3	16	0
Packers 37	9	297	8.0	20	0
Opponents50	12	342	6.8	21	0

Kickoff Returns No	Yds	Avg	Long	TD
*Lee 30	589	19.6	35	0
A.Thompson 15	283	18.9	57	0
McCoy14	261	18.6	32	0
*Nixon 6	160	26.7	54	0
Gray5	63	12.6	18	0
Huckleby 3	59	19.7	21	0
Packers 73	1415	19.4	57	0
Opponents52	902	17.3	59	0

Passing Att	Cmp	Yds	Cmp%	Yds/Att	TD	TD%	Int	Int%	LG	Sck/Yds	Rtng	
Dickey 478	278	3529	58.2	7.38	15	3.1	25	5.2	69t	37/314	70.0	
Whitehurst 15	5	55	33.3	3.67	0	0.0	1	6.7	24	3/19	17.4	
Troup 12	4	48	33.3	4.00	0	0.0	3	25.0	24	2/20	6.9	
Pisarkiewicz 5	2	19	40.0	3.80	0	0.0	0	0.0	16	1/7	51.3	
Beverly 1	0	0	0.0	0.00	0	0.0	0	0.0	0	0/0	39.6	
Packers 511	289	3651	56.6	7.14	15	2.9	29	5.7	69t	43/360	65.1	
Opponents, 460	259	3617	56.3	7.86	19	4.1	13	2.8	87t	34/234	83.8	

1981 8-8-0, .500, THIRD, NFC CENTRAL

			_	No. of Contract			,
Head	Coach: Bart Starr	GB	Орр	Attend	Site	Starting QB	Temp
S 6	@ Chicago Bears	16	9	62,411	SF	L.Dickey	70
S 13	Atlanta Falcons (GB) L	17	31	55,382	LF	L.Dickey	74
S 20	@ Los Angeles Rams L	23	35	61,286	AnS	L.Dickey	89
S 27	Minnesota Vikings (Milw) L	13	30	55,012	CoS	L.Dickey	60
0 4	@ New York Giants	27	14	73,684	GS	L.Dickey	55
0 11	Tampa Bay Buccaneers (GB)L	10	21	55,264	LF	L.Dickey	56
0 18	San Francisco 49ers (Milw)L	3	13	50,171	CoS	L.Dickey	40
0 25	@ Detroit LionsL	27	31	76,063	PSD	L.Dickey	dome
N 1	Seattle Seahawks (GB) W	34	24	49,467	LF	D.Whitehurs	t 56
N 8	New York Giants (Milw) W	26	24	54,138	CoS	L.Dickey	53
N 15	Chicago Bears (GB)W	21	17	55,338	LF	D.Whitehurs	t 53
N 22	@ Tampa Bay Buccaneers L	3	37	63,251	TaS	D.Whitehurs	t 63
N 29	@ Minnesota Vikings W	35	23	46,025	Met	L.Dickey	33
D 6	Detroit Lions (GB)W	31	17	54,481	LF	L.Dickey	40
D 13	@ New Orleans Saints W	35	7	45,518	LSD	L.Dickey	dome
D 20	@ New York Jets L	3	28	56,340	ShS	L.Dickey	26
		324	361	913.831			
Home	e: 4-4 (429,253) Away: 4-4 (48			5.5,001			
	(120,200) Away. 4 4 (40	,,,,,,,	0)				
	GB Op	D	Rus	hing	No	Yds Avg Lo	ona TC
			=			200 113	

Ellis......196 860 4.4 29 Huckleby 139 381 2.7 22 3.4 34 Middleton 53 181 Jensen27 2.9 15 Ivery 14 72 5.1 28 Whitehurst 15 51 3.4 15 Jefferson.....2 Atkins11 22 11.0 15 12 15 1.1 Dickey 19 0.3 13 0 Torkelson 1 4 4.0 4 0 Au.Thompson . . . 1 2 2.0 2 0 Packers 478 1670 Opponents . . . 546 2098 3.5 11 3.8 35t

NFC Central	W	L	Ι	Pct	Pts	OP
Tampa Bay	. 9	7	0	.563	315	268
Detroit	. 8	8	0	.500	397	322
Green Bay	8	8	0	.500	324	361
Minnesota	.7	9	0	.438	325	369
Chicago	.6	10	0	.375	253	324

Receiving	No	Yds	Avg	Long	TD
Lofton	71	1294	18.2	75t	8
Ellis	65	499	7.7	46t	3
Coffman	55	687	12.5	29	4
Jefferson	39	632	16.2	41	4
Huckleby	27	221	8.2	39t	3
Middleton	12	86	7.2	27	1
Jensen	. 5	49	9.8	16	0
*G.Lewis	. 3	31	10.3	15	0
Au.Thompson	. 2	30	15.0	25	0
Nixon	. 2	27	13.5	19	0
Ivery	. 2	10	5.0	8	0
Cassidy	. 1	6	6.0	6	0
Atkins	. 1	2	2.0	2	0
Swanke	. 1	2	2.0	2t	1
Packers 2	86	3576	12.5	75t	24
Opponents2	84	3353	11.8	50t	18

* —	rookie
-----	--------

Scoring	TD	Ru	Pa	Rt	PAT	FG	s	PTS
Stenerud	0	0	0	0	35/36	22/24	0	101
Huckleby	8	5	3	0			0	48
Lofton	8	0	8	0			0	48
Ellis	7	4	3	0			0	42
Coffman	4	0	4	0			0	24
Jefferson	4	0	4	0			0	24
Hood	1	0	0	1			0	6
Ivery	1	1	0	0			0	6
Lee	1	0	0	1			0	6
Middleton	1	0	1	0			0	6
Swanke	1	0	1	0			0	6
Whitehurst	1	1	0	0			0	6
Wingo	0	0	0	0	1/1		0	1
Packers	37	11	24	2	36/37	22/24	0	324
Opponents	45	21	18	6	43/45	16/24	0	361
Field Goals	s 1	-19	20)-29	30-3	9 40-4	19	<u>50+</u>
Stenerud	. 2	2/2	7	7/8	9/9	9 2	/3	2/2

Opponents: (25G)(32G,42N)()(34G,30G, 25G,34N)()(41N)(26G,32G)(37G,50N,49N) (54G)(33G)(36G)(47G,33G,51G)(22G) (38G,31N)()(33N,40N)

Interceptions N	o	Yds	Avg	Long	TD
Harvey	6	217	36.2	53	0
Lee	6	50	8.3	25	0
Hood	3	59	19.7	41t	1
Murphy	3	57	19.0	50	0
Cumby	3	22	7.3	17	0
Douglass	3	20	6.7	13	0
Anderson	3	12	4.0	8	0
McCoy	2	20	10.0	16	0
Wingo	1	38	38.0	38	0
Packers3	80	495	16.5	53	1
Opponents2	24	475	19.8	81t	3

 Punting
 No
 Yds
 Avg TB
 In Lg
 B

 *Stachowicz 82
 3330 40.6
 9
 16 72
 2

 Packers . . . 84
 3330 39.6
 9
 16 72
 2

 Opponents . 69
 2738 39.7
 5
 14 58
 0

Punt Returns	Ret	FC	Yds	Avg	Long	TD
Lee	.20	1	187	9.4	94t	1
Nixon	.15	4	118	7.9	17	0
Cassidy	2	4	0	0.0	0	0
*Whitaker	2	0	1	0.5	1	0
Gray	1	1	0	0.0	0	0
Packers	.40	10	306	7.7	94t	1
Opponents	.50	4	511	10.2	56	0

Kickoff Returns No	Yds	Avq	Long	TD
Lee 14	270	19.3	31	0
Nixon 12	222	18.5	25	(
McCoy11	221	20.1	36	(
Huckleby 7	134	19.1	27	(
Middleton 6	100	16.7	30	(
Coffman3	77	25.7	52	(
Gray2	24	12.0	19	(
*Braggs 1	0	0.0	0	(
Jefferson1	3	3.0	3	(
Jensen 1	15	15.0	15	(
Packers 58	1066	18.4	52	(
Opponents70	1183	16.9	42	0

Passing A	tt Cm	p Yds	Cmp%	Yds/Att	TD	TD%	Int	Int%	LG	Sck/Yds	Rtng
Dickey 35	4 20	4 2593	57.6	7.32	17	4.8	15	4.2	75t	40/298	79.0
Whitehurst 12	8 6	6 792	51.6	6.19	7	5.5	5	3.9	46t	10/78	72.8
*Campbell3	0 1	5 168	50.0	5.60	0	0.0	4	13.3	27	2/11	27.5
Ellis	2	1 23	50.0	11.50	0	0.0	0	0.0	23	0/0	91.7
Packers 51	4 28	6 3576	55.6	6.96	24	4.7	24	4.7	75t	52/387	73.5
Opponents 50	5 28	4 3353	56.2	6.64	18	3.6	30	5.9	50t	36/266	63.7

way.	4-4 (40
<u>GB</u>	<u>Орр</u> 326
	140
	168
	18
	103/230
	44.8
	2/2
	100.0
	30:37
	5185
	324.1
	1087
	4.8
	2098
	131.1
	546
	3087
	192.9
2/387	36/266
3576	3353
1/286	505/284
55.6	56.2
24	30
/39.6	69/39.7
/31.4	69/33.8
1/687	108/907
31/17	42/24
37	45
11	21
24	18
2	6
	GB 308 308 104 174 30 104 174 174 175 175 175 175 175 175 175 175 175 175

 By Quarter
 Q1
 Q2
 Q3
 Q4
 OT
 Pts

 Packers
 89
 108
 64
 63
 0
 324

 Opponents
 51
 127
 81
 102
 0
 361

Primary Starters

WR	J.Lofton	LE	M.Butler
LT	M.Koncar	NT	T.Jones
LG	D.Gofourth	RE	C.Merrill
C	L.McCarren	LOLB	J.Anderson
RG	L.Harris	LILB	R.Wingo
RT	G.Koch	RILB	G.Cumby
TE	P.Coffman	ROLB	M.Douglass
WR	J.Jefferson	LCB	M.Lee
QB	L.Dickey	RCB	M.C.McCoy
RB	H.Huckleby	SS	J.Gray
ED	C FIII:-		A A A A

M.Harvey

5-3-1, .611, THIRD, NFC 1982

Head	Coach: Bart Starr	GB	Opp	Attend	Site	Starting QB	Temp
S 12	Los Angeles Rams (Milw)W	35	23	53,694	CoS	L.Dickey	75
S 20	@ New York Giants	27	19	68,405	GS	L.Dickey	57
N 21	Minnesota Vikings (Milw) W	26	7	44,681	CoS	L.Dickey	45
N 28	@ New York Jets L	13	15	53,872	ShS	L.Dickey	
D 5	Buffalo Bills (Milw) W	33	21	46,655	CoS	L.Dickey	43
D 12	Detroit Lions (GB)L	10	30	51,875	LF	L.Dickey	10
D 19	@ Baltimore Colts +T	20	20	25,920	BMS	L.Dickey	37
D 26	@ Atlanta Falcons W	38	7	50,245	FCS	L.Dickey	67
J 2	@ Detroit LionsL	24	27	64,377	PSD	L.Dickey	dome
		226	169	459,724			
Home	: 3-1 (196,905) Away: 2-2-1	(262	,819)			+ 0	vertime
Game	s Lost to Strike: S 26 Miami I	Dolph	nins (G	B), 0 3 Phi	ladelp	hia Eagles (N	lilw),
0 10 @	Chicago Bears, 0 17 Tampa Bay	y Bu	ccanee	rs (GB), 0 :	24 @ I	Minnesota Vil	kings,
0 31 0	Chicago Bears (GB), N 7 @ Tampa	a Bay	/ Bucca	aneers			
NFC F	irst-Round Playoff						
J 8	St. Louis Cardinals (GB) W	41	16	54,282	LF	L.Dickey	20
NFC S	Second-Round Playoff						
J 16	@ Dallas Cowboys L	26	37	63,972	TxS	L.Dickey	54
	GB Op	n	Ruel	ning	No	Yds Avg L	ong TD
Total	<u>ав ор</u> First Downs 175 16						32 9
ıotai	FII 31 DOWIIS 1/3 10	7	1 4 61 9		141	100 0.0	02 0

GB	Орр
Total First Downs 175	164
Rushing59	58
Passing	96
Penalty19	10
Third Downs 50/121	53/138
Efficiency 41.3	38.4
Fourth Downs 1/3	3/12
Efficiency 33.3	25.0
Possession Avg 29:41	30:19
Total Net Yards 2910	2707
Avg. Per Game 323.3	300.8
Total Plays582	622
Avg. Per Play 5.0	4.4
Net Yards Rushing 1081	932
Avg. Per Game 120.1	103.6
Total Rushes 283	275
Net Yards Passing 1829	1775
Avg. Per Game 203.2	197.2
Sacked/Yards Lost 32/239	20/175
Gross Yards2068	1950
Att./Completions 267/143	
Completion Pct 53.6	54.1
Had Intercepted 15	12
Punts/Average 42/40.2	
Net Punting Avg 42/32.4	46/35.8
Penalties/Yards 42/343	72/629
Fumbles/Ball Lost 20/11	26/11
Touchdowns27	19
Rushing	9
Passing	9
Returns	1

By Quarter	Q1	Q2	Q3	Q4	OT Pts
Packers	26	65	64	71	0 226
Opponents	59	46	29	35	0 169

Prin	nary Starte	rs	
WR	J.Lofton	LE	M.Butler
LT	K.Swanke	NT	T.Jones
LG	D.Gofourth	RE	E.Johnson
C	L.McCarren	LOLB	J.Anderson
RG	L.Harris	LILB	R.Scott
RT	G.Koch		R.Wingo
TE	P.Coffman	RILB	G.Cumby
WR	J.Jefferson	ROLB	M.Douglass
QB	L.Dickey	LCB	E.Hood
RB	E.Ivery	RCB	M.C.McCoy
FB	G.Ellis	SS	J.Gray
		FS	M.Harvey

1VEIY 12	1	400	3.0	32	
Ellis 6	2	228	3.7	29	1
*Rodgers 40	6	175	3.8	13	1
Lofton	4	101	25.3	83t	1
*Meade 14	4	42	3.0	19	(
Jensen	9	28	3.1	10	(
Huckleby 4	4	19	4.8	7	(
Dickey 13	3	19	1.5	11	(
Jefferson	2	16	8.0	11	(
Stachowicz	2	0	0.0	0	(
Packers 28	3 1	1081	3.8	83t	12
Opponents27	5	932	3.4	36	ć
National Conf. W	L	Т	Det	Die	00
National Conf. W Washington 8	1	0	Pct .889	Pts 190	<u>OP</u>
Dallas 6	3	0	.667	226	145
Green Bay 5	3	-	.611	226	169
Minnesota5	4	0	.556	187	198
Atlanta 5	4	0	.556	183	199
St. Louis5	4	0	.556	135	170
	4	-			178
Tamna Bay 5					
Tampa Bay 5 Detroit 4		0	.556	158	
Detroit 4	5	0	.444	181	176
Detroit 4 New Orleans 4	5	0	.444 .444	181 129	176 160
Detroit 4 New Orleans 4 N.Y. Giants 4	5 5 5	0 0	.444 .444 .444	181 129 164	176 160 160
Detroit 4 New Orleans 4 N.Y. Giants 4 San Francisco 3	5 5 5 6	0 0 0	.444 .444 .444	181 129 164 209	176 160 160 206
Detroit 4 New Orleans 4 N.Y. Giants 4	5 5 5	0 0	.444 .444 .444	181 129 164	176 160 160 206 174 195

L.A. Rams 2			.222	200	250
Receiving N	10			Long	TD
Lofton 3	35	696	19.9	80t	4
Jefferson2	27	452	16.7	50	0
Coffman2	23	287	12.5	42	2
Ellis1	18	140	7.8	20	0
Ivery 1	16	186	11.6	62	1
*Epps 1	0	226	22.6	50	2
*Rodgers	3	23	7.7	16	0
G.Lewis	3	21	7.0	12	0
Jensen	3	18	6.0	11	1
*Meade	3	-5	-1.7	-1	0
Thompson	2	24	12.0	23t	2
Packers 14	13	2068	14.5	80t	12

Opponents.				
Passing				Cmp%
Dickey	218	124	1790	56.9
Whitehurst .	. 47	18	235	38.3

Opponents . 327				
Packers 267	1/12	2060	E2 6	
Lofton 1	1	43	100.0	4
Ivery 1	0	0	0.0	
Whitehurst 47	18	235	38.3	
Dickey 218	124	1790	56.9	

	_	_	_			_	
<u>TD</u>	Ru	<u>Pa</u>					PTS
0	0	0	0	25/27	13/18	0	64
10	9	1	0			0	60
5	1	4	0			0	30
3	1	0	2			0	18
2	0	2	0			0	12
2	0	2	0			0	12
2	0	2	0			0	12
1	1	0	0			0	6
1	0	0	1			0	6
1	0	1	0			0	6
27	12	12	3	25/27	13/18	0	226
19	9	9	1	17/19	12/18	1	169
	0 10 5 3 2 2 2 1 1 1 2 27	0 0 10 9 5 1 3 1 2 0 2 0 2 0 1 1 1 0 1 0 27 12	0 0 0 0 10 9 1 5 1 4 3 1 0 2 0 2 2 0 2 2 0 2 1 1 0 0 1 27 12 12	0 0 0 0 0 0 10 9 1 0 0 5 1 4 0 0 2 0 2 0 2 0 2 0 2 0 1 1 0 0 1 1 0 0 1 1 0 1 0	0 0 0 0 25/27 10 9 1 0 3 1 0 2 2 0 2 0 2 0 2 0 2 0 2 0 1 1 0 0 1 0 0 1 1 0 1 0 27 12 12 3 25/27	0 0 0 0 0 25/27 13/18 10 9 1 0 5 1 4 0 3 1 0 2 2 0 2 0 2 0 2 0 2 0 2 0 1 1 0 0 1 0 0 1 1 0 1 0 27 12 12 3 25/27 13/18	0 0 0 0 0 25/27 13/18 0 10 9 1 0 0 5 1 4 0 0 0 2 2 0 2 0 0 2 0 2 0 2 0 2 0 2 0

Field Goals 1-19	20-29	30-39	40-49 50+
Stenerud 1/1	4/5	5/5	3/6 0/1
Packers 1/1	4/5	5/5	3/6 0/1
Opponents0/0	8/9	2/3	2/5 0/1
Stenerud: ()(488			
(50N)(33G,25G,22	N,31G,	42G)(4	3N,31G)
(40G,25G,47N)(22	G)(480	a)	

Opponents: (32G,29G,28G,51N)(37G)() (42B,25G)(26B,32N)(27G,27G,25G,44B) (23G,40G,44B)()(49G,28G)

Interceptions No	Yds	Avg	Long	TD
Anderson3	22	7.3	9	0
Douglass2	55	27.5	30	0
Harvey2	32	16.0	17	0
Lee 1	40	40.0	40	0
Gray 1	21	21.0	21	0
Cumby 1	4	4.0	4	0
Hood 1	0	0.0	0	0
Wingo 1	0	0.0	0	0
Packers 12	174	14.5	40	0
Opponents15	146	9.7	36	0

Punting No	Yds	Avg	TB	In	Lg	В
Stachowicz . 42	1687	40.2	2	7	53	0
Packers 42	1687	40.2	2	7	53	0
Opponents . 46	1925	41.8	4	11	55	0

Punt Returns Ret	FC	Yds	Avg	Long	TD
*Epps 20	5	150	7.5	35	0
Gray 6	- 1	48	8.0	15	0
Packers 26	6	198	7.6	35	0
Opponents27	3	286	10.6	58	0

TD	Kickoff Returns No	νdς	Ava	Long	TD
4	*Rodgers 20		21.8	76	0
0	Huckleby 5	89	17.8	26	0
2	Clark 4	75	18.8	30	0
0	Gray2	29	14.5	25	0
1	*Meade 2	31	15.5	17	0
2	C.Lewis 1	4	4.0	4	0
0	Packers 34	664	19.5	76	0
0	Opponents 45	875	19.4	96t	1
1					
0	Sacks: Johnson	5.5,	C.Me	errill	4.0,
2	Douglass 3.0, Jones	3.0, B	utler 2	2.0, Ha	rvey
12	1.0, Wingo 1.0, Ai	nderso	n 0.5	, Pac	kers

Sacks:	Johnso	on 5.5,	C.Mer	rill 4.0,
Douglass	3.0, Jon	nes 3.0, B	utler 2.0), Harvey
1.0, Win	go 1.0,	Anderso	n 0.5,	Packers
20.0, Opp	onents 3	32.0		

assing	Att	Cmp	Yds	Cmp%	Yds/Att	TD	TD%	Int	Int%	LG	Sck/Yds F	≀tng
ickey 2	218	124	1790	56.9	8.21	12	5.5	14	6.4	80t	25/196	75.3
/hitehurst	47	18	235	38.3	5.00	0	0.0	1	2.1	22	7/43	16.0
ery	. 1	0	0	0.0	0.00	0	0.0	0	0.0	0	0/0 3	39.6
ofton	. 1	1	43	100.0	43.00	0	0.0	0	0.0	43	0/0 1	8.8
ackers 2	267	143	2068	53.6	7.75	12	4.5	15	5.6	80t	32/239	70.6
pponents . 3	327	177	1950	54.1	5.96	9	2.8	12	3.7	44	20/175 6	35.9

^{* -} rookie

WR

QB

RB

G.Ellis RCB

LCB

J.Jefferson

L.Dickey

E.Ivery

G.Ellis FS

M.Meade

M.C.McCoy

M.Murphy M.Harvey

*T.Lewis

J.Gray

M.Lee

<u>Passing</u>

Whitehurst . . 35

Ellis......5

Ivery 2 Packers . . . 526 311 4688

ROLB M.Douglass

1983 8-8-0, .500, SECOND, NFC CENTRAL

170	3 8-8-0, .500, SECOND, NF	CCENTRAL
	Opp Attend Site Starting QB Temp	Scoring TD Ru Pa Rt PAT FG S PTS
S 4 @ Houston Oilers +W 41	38 44,073 AD L.Dickey dome	Stenerud 0 0 0 0 52/52 21/26 0 115
S 11 Pittsburgh Steelers (GB)L 21	25 55,154 LF L.Dickey 68	Coffman 11 011 0 0 66
S 18 Los Angeles Rams (Milw)W 27	24 54,037 CoS L.Dickey 78	Lofton 8 0 8 0 0 48
S 26 @ New York Giants	27 75,308 GS L.Dickey 62	Jefferson 7 0 7 0 0 42
O 2 Tampa Bay Buccaneers (GB)W 55	14 54,272 LF L.Dickey 71	Ellis 6 4 2 0 0 36
0 9 @ Detroit LionsL 14	38 67,738 PSD L.Dickey dome	Huckleby 4 4 0 0 0 24
0 17 Washington Redskins (GB) W 48	47 55,255 LF L.Dickey 42	Dickey 3 3 0 0 0 18
0 23 Minnesota Vikings (GB) +L 17	20 55,236 LF L.Dickey 47	lvery 3 2 1 0 0 18
0 30 @ Cincinnati Bengals L 14	34 53,349 RvS L.Dickey 56	Meade 3 1 2 0 0 18 Douglass 2 0 0 2 0 12
N 6 Cleveland Browns (Milw) W 35 N 13 @ Minnesota Vikings W 29	21 54,089 CoS L.Dickey 43 21 60,113 MD L.Dickey dome	Douglass 2 0 0 2 0 12 G.Lewis 2 1 1 0 0 12
N 20 Detroit Lions (Milw) +L 20	23 50,050 CoS L.Dickey 46	Anderson 1 0 0 1 0 6
N 27 @ Atlanta Falcons +L 41	47 35,688 FCS L.Dickey 55	*Clark 1 0 1 0 0 6
D 4 Chicago Bears (GB)W 31	28 51,147 LF L.Dickey 28	Epps 1 0 0 1 0 6
D 12 @ Tampa Bay Buccaneers+W 12	9 50,763 TaS L.Dickey 57	Boyd 0 0 0 0 1 2
D 18 @ Chicago BearsL 21	23 35,807 SF L.Dickey 3	Packers 52 15 33 4 52/52 21/26 1 429
429		Opponents 55 28 20 7 50/53 19/29 1 439
Home: 5-3 (429,240) Away: 3-5 (422,8)		
, , , , , , , , , , , , , , , , , , ,		Field Goals 1-19 20-29 30-39 40-49 50+
GB Opp	Rushing No Yds Avg Long TD	Stenerud 2/2 6/6 7/9 6/9 0/0
Total First Downs 340 366	Ellis141 696 4.9 71 4	Packers 2/2 6/6 7/9 6/9 0/0
Rushing	Ivery 86 340 4.0 21 2	Opponents0/0 6/7 8/15 4/5 1/2 Stangard: (46G 42G)()(38G 36G)(20G 37N)
Passing	*Clark	Stenerud: (46G,42G)()(38G,36G)(20G,37N) (19G,27G)()(47G,20G)(47B,48G)()()
Penalty27 8	Meade55 201 3.7 15 1	(46G,40G)(36G,34G,40N)(23G,33G)
Third Downs 72/189 111/239	Huckleby50 182 3.6 20 4	(37N,45N,19G)(35G,32G,23G,23G)()
Efficiency	Lofton	Opponents: (49G,59N)(31B,30G,44B)
Fourth Downs 2/8 5/10	G.Lewis4 16 4.0 11 1	(31G,26B)(56G,32G)()(29G)
Efficiency	Dickey 21 12 0.6 4 3 Whitehurst 2 -4 -2.0 0 0	(42G,28G,31G,28G,39N)(44G,37N,32G)()()
Possession Avg 27:01 32:59		(31N)(31G,30G,33N,37G)(44G,22G)()(22G,35N)
Total Net Yards 6172 6403 Avg. Per Game 385.8 400.2	Packers 439 1807 4.1 71 15 Opponents 597 2641 4.4 43 28	(38N,22G)
Total Plays1007 1156	Opponents397 2041 4.4 43 20	
Avg. Per Play 6.1 5.5		Interceptions No Yds Avg Long TD
Net Yards Rushing 1807 2641	NFC Central W L T Pct Pts OP	*T.Lewis 5 111 22.2 46 0
Avg. Per Game 112.9 165.1	Detroit 9 7 0 .563 347 286	Anderson 5 54 10.8 27t 1
Total Rushes	Green Bay 8 8 0 .500 429 439	Lee
Net Yards Passing 4365 3762	Chicago 8 8 0 .500 311 301 Minnesota 8 8 0 .500 316 348	Gray
Avg. Per Game 272.8 235.1	Minnesota 8 8 0 500 316 348 Tampa Bay 2 14 0 125 241 380	Scott
Sacked/Yards Lost 42/323 41/271	Таптра Вау 2 14 0 . 125 241 380	Jolly
Gross Yards4688 4033		Packers 19 227 11.9 46 1
Att./Completions 526/311 518/300		Opponents32 337 10.5 56 4
Completion Pct 59.1 57.9	Receiving No Yds Avg Long TD	.,,,,,,,,,,,,,,,,,,,,,,,,,,,,,,,,,,,,,,
Had Intercepted 32 19	Lofton58 1300 22.4 74t 8	Punting No Yds Avg TB In Lg B
Punts/Average 70/41.0 78/39.1	Jefferson57 830 14.6 36 7	*Scribner 69 2869 41.6 7 11 70 1
Net Punting Avg 70/33.5 78/32.9	Coffman 54 814 15.1 74 11	Packers 70 2869 41.0 7 11 70 1
Penalties/Yards 80/648 110/965	Ellis52 603 11.6 56 2	Opponents . 78 3052 39.1 8 19 59 0
Fumbles/Ball Lost 37/18 32/12	Epps 18 313 17.4 45 0	
Touchdowns	*Clark 18 279 15.5 75t 1	Punt Returns Ret FC Yds Avg Long TD
Rushing	lvery	Epps
Passing	Meade16 110 6.9 31t 2	Gray 2 0 9 4.5 5 0
Returns 4 7	G.Lewis11 204 18.5 49 1	Hood1 0 0 0.0 0 0
	Huckleby 10 87 8.7 14 0 Kitson 1 9 9.0 9 0	Lee
By Quarter Q1 Q2 Q3 Q4 OT Pts		C.Lewis 1 0 0 0.0 0 0
Packers 120 147 44 112 6 429	Packers 311 4688 15.1 75t 33 Opponents 300 4033 13.4 87t 20	Packers 41 13 329 8.0 90t 1
Opponents 74 105 109 139 12 439	орронена эоо 40ээ 1э.4 о/1 20	Opponents43 8 384 8.9 59t 1
	Sacks: E.Johnson 14.5, Braggs 5.5,	Kickoff Returns No Yds Avg Long TD
Drimary Starters	Douglass 5.5, Anderson 4.5, C.Johnson	Huckleby 41 757 18.5 57 0
Primary Starters	3.5, Boyd 2.0, Cumby 2.0, C.Lewis 2.0,	*T.Lewis 20 358 17.9 30 0
WR J.Lofton LE B.Braggs	Turner 1.0, Spears 0.5, Packers 41.0,	Gray
LT K.Swanke NT C.Johnson	Opponents 42.0	*Winters 3 28 9.3 12 0 *Drechsler 1 1 1.0 1 0
LG *D.Drechsler R.Turner	••	
C L.McCarren RE E.Johnson		Ivery
RG T.Huffman LOLB J.Anderson	* — rookie	Lee
S. Kitson LILB R.Wingo RT G.Koch R.Scott	— IOONIE	Packers 79 1339 16.9 57 0
RT G.Koch R.Scott TE P.Coffman RILB G.Cumby		Opponents78 1429 18.3 41 0
WP Liefferson POLP M Douglass		-pp-110110111110 1720 1010 71 0

Att Cmp Yds

> 18 149

2 31

2 50 100.0

Dickey 484 289 4458

Opponents . 518 300 4033

Cmp% Yds/Att TD

9.21 32

8.91 33

7.79 20

4.26 0 0.0 2 5.7 19

6.20

25.00 0 0.0

59.7

51.4

40.0

59.1

57.9

TD%

6.6 29

1 20.0

Int Int% LG Sck/Yds Rtng

1 20.0 20

6.3 32 6.1 75t 42/323 84.1

3.9 19 3.7 87t 41/271 80.4

0 0.0 35

6.0 75t 40/307 87.3

2/16 38.9

0/0 61.3

0/0 118.8

8-8-0, .500, SECOND, NFC CENTRAL 1984

Head	Coach: Forrest Gregg	GB	Opp	Attend	Site	Starting QB	Temp
S 2	St. Louis Cardinals (GB) W	24	23	53,738	LF	L.Dickey	65
S 9	@ Los Angeles RaidersL		28	46,269	LAC	L.Dickey	85
S 16	Chicago Bears (GB)L	7	9	55,942	LF	L.Dickey	61
S 23	@ Dallas Cowboys L	6	20	64,222	TxS	L.Dickey	87
S 30	@ Tampa Bay Buccaneers+L	27	30	47,487	TaS	L.Dickey	79
0 7	San Diego Chargers (GB) L	28	34	54,045	LF	L.Dickey	64
0 15	@ Denver Broncos L	14	17	62,546	MHS	L.Dickey	29
0 21	Seattle Seahawks (Milw)L	24	30	52,286	CoS	L.Dickey	46
0 28	Detroit Lions (GB)W	41	9	54,289	LF	L.Dickey	41
N 4	@ New Orleans Saints W	23	13	57,426	LSD	L.Dickey	dome
N 11	Minnesota Vikings (Milw) W	45	17	52,931	CoS	L.Dickey	33
N 18	Los Angeles Rams (Milw)W	31	6	52,031	CoS	L.Dickey	31
N 22	@ Detroit LionsL	28	31	63,698	PSD	L.Dickey	dome
D 2	Tampa Bay Buccaneers (GB) W	27	14	46,800	LF	L.Dickey	33
D 9	@ Chicago Bears	20	14	59,374	SF	R.Wright	38
D 16	@ Minnesota Vikings W	38	14	51,197	MD	L.Dickey	dome
		390	309	874.281			
Home	: 5-3 (422,062) Away: 3-5 (4			0,201		+ 0'	vertime
GB Opp Rushing						Yds Ava La	ong TD

GB	Opp
Total First Downs 315	323
Rushing	136
Passing	166
Penalty27	21
Third Downs 75/205	89/243
Efficiency 36.6	36.6
Fourth Downs 4/13	12/19
Efficiency 30.8	63.2
Possession Avg 26:49	33:11
Total Net Yards 5449	5291
Avg. Per Game 340.6	330.7
Total Plays1009	1140
Avg. Per Play 5.4	4.6
Net Yards Rushing 2019	2145
Avg. Per Game 126.2	134.1
Total Rushes 461	545
Net Yards Passing3430	3146
Avg. Per Game 214.4	196.6
Sacked/Yards Lost 42/310	44/324
Gross Yards3740	3470
Att./Completions 506/281	551/315
Completion Pct 55.5	57.2
Had Intercepted 30	27
Punts/Average 85/42.3	89/40.9
Net Punting Avg 85/35.2	89/36.1
Penalties/Yards 110/915	145/1129
Fumbles/Ball Lost 17/7	33/15
Touchdowns51	34
Rushing18	14

By Quarter	Q1	Q2	Q3	Q4	OT Pts
Packers	79	121	108	82	0 390
Opponents	72	88	65	81	3 309

16

Returns3

Prin	nary Starte	rs	
WR	J.Lofton	LE	*A.Carreker
LT	K.Swanke	NT	T.Jones
LG	T.Huffman	RE *	D.Humphrey
C	L.McCarren	LOLB	J.Anderson
RG	R.Hallstrom	LILB	R.Scott
RT	G.Koch	RILB	G.Cumby
TE	P.Coffman	ROLB	M.Douglass
WR	J.Jefferson	LCB	M.Lee
QB	L.Dickey	RCB	T.Lewis
RB	E.Ivery	SS	M. Murphy
	G.Ellis	FS	*T.Flynn
FB	J.Clark		
	G.Ellis		
1			/

Rushing	No)	/ds	Avg	Long	TD
Ellis	123	ţ	581	4.7	50	4
Ivery	. 99	ļ	552	5.6	49	6
Clark	. 87	3	375	4.3	43t	4
Crouse	. 53	-	169	3.2	14	0
Huckleby	. 35	-	145	4.1	23	0
Rodgers	. 25		94	3.8	15	0
Lofton	. 10		82	8.2	26	0
*Wright	8		11	1.4	5	0
Dickey			6	0.3	9	3
*West	1		2	2.0	2t	1
Campbell	2		2	1.0	5	0
Packers	461	20	019	4.4	50	18
Opponents	545	21	145	3.9	39	14
NFC Central	W	L	Τ	Pct	Pts	OP
Chicago	10	6	0	.625	325	248
O D	•	•	•		000	000

Green Bay.. 8 8 0 .500 390 309 Tampa Bay 6 10 0 . 375

335 380

Minnesota 3 1		.281 .188		408 484
Receiving No	Yds	Avg	Long	TD
Lofton 62	1361	22.0	79t	7
Coffman43	562	13.1	44t	9
Ellis36	312	8.7	22	2
Clark 29	234	8.1	20	2
Epps 26	435	16.7	56	3
Jefferson26	339	13.0	33	0
Ivery 19	141	7.4	18	1
Crouse 9	93	10.3	25	1
Huckleby 8	65	8.1	13	0
*West 6	54	9.0	29t	4
Rodgers5	56	11.2	22	0
Childs 4	32	8.0	17	0
G.Lewis4	29	7.3	15	0
Cassidy 2	16	8.0	10	0
*Taylor 1	8	8.0	8	0
Moore 1	3	3.0	3t	1
Packers 281	3740	13.3	79t	30
Opponents 315	3470	11.0	50	16

Sacks: Douglass 9.0, Johnson 7.0, Brown									
5.0, T.Jones 4.0, Anderson 3.5, *Carreker									
3.0, Martin 3.0, Scott 3.0, Cumby 2.5,									
Murphy 2.0, *Humphrey 1.0, Neill 1.0,									
Packers 44.0, Opponents 42.0									

* - rookie

Passing At	Cmp	Yds	Cmp%	Yds/Att	TD	TD%	Int	Int%	LG	Sck/Yds	Rtng
Dickey 401	237	3195	59.1	7.97	25	6.2	19	4.7	79t	32/244	85.6
*Wright62	27	310	43.5	5.00	2	3.2	6	9.7	56	4/17	30.4
Campbell38	16	218	42.1	5.74	3	7.9	5	13.2	43t	5/46	47.8
Ellis 4	1	17	25.0	4.25	0	0.0	0	0.0	17	1/3	44.8
Scribner 1	0	0	0.0	0.00	0	0.0	0	0.0	0	0/0	39.6
Packers 506	281	3740	55.5	7.39	30	5.9	30	5.9	79t	42/310	74.2
Opponents 551	315	3470	57.2	6.30	16	2.9	27	4.9	50	44/324	65.2

Scoring	TD	Ru	Pa	Rt	PAT	FG	s	PTS
*Del Greco	0	0	0	0	34/34	9/12	0	61
Coffman	9	0	9	0			0	54
Ivery	7	6	1	0			0	42
Lofton	7	0	7	0			0	42
Clark	6	4	2	0			0	36
Ellis	6	4	2	0			0	36
*West	5	1	4	0			0	30
Garcia	0	0	0	0	14/15	3/9	0	23
Dickey	3	3	0	0			0	18
Epps	3	0	3	0			0	18
Brown	1	0	0	1			0	6
Crouse	1	0	1	0			0	6
T.Lewis	1	0	0	1			0	6
Moore	1	0	1	0			0	6
Rodgers	1	0	0	1			0	6
Packers	51	18	30	3	48/49	12/21	0	390
Opponents	34	14	16	4	33/34	24/31	0	309
Field Goal								
*Dal Graco		1/0		2/2	2/			0/1

*Del Greco . 0/0 2/2 3/4 4/5 0/1 Garcia 0/0 0/2 1/3 1/3 1/1 Packers 0/0 2/4 4/7 5/8 1/2 3/4 Opponents. .1/1 9/10 10/12 1/4 **Del Greco:** ()()()()()()()(42G)(45G,34G) (41G,34G,41G)(24G)(21G,54N,36N)()() (46N)(30G)

Garcia: (29B,38G)()(47N)(37N)(41G,51G, 49N)()(29N,30N)()()()()()()()()() Opponents: (48G,45N)()(18G,49G,28G) (32G,42G)(46G,49G,50N,48G)(58N,25N, 31G,39G)(30G)(29G,39G,45G)(46G,37G, 41G)(35G,46G)(39G,46N)(21G,50G)(54N,

32G)(31N)()()

Interceptions No	Yds	Avg	Long	TD
*Flynn9	106	11.8	31	0
T.Lewis 7	151	21.6	99t	1
Lee 3	33	11.0	14	0
Anderson3	24	8.0	22	0
Hood1	8	8.0	8	0
Cumby 1	7	7.0	7	0
Brown 1	5	5.0	5t	1
Murphy 1	4	4.0	8	0
McLeod1	0	0.0	0	0
Packers 27	338	12.5	99t	2
Opponents30	317	10.6	53t	2

 Punting
 No
 Yds
 Avg TB
 In
 Lg
 B

 Scribner
 85
 3596
 42.3
 12
 18
 61
 0
 Packers . . . 85 3596 42.3 12 18 61 0 Opponents . 89 3643 40.9 4 13 63

Punt Returns Re					
Epps 25	9 10	199	6.9	39	0
*Flynn 1	5 4	128	8.5	20	0
Hayes	4 0	24	6.0	10	0
Murphy	0 2	0	0.0	0	0
Packers 4	B 16	351	7.3	39	0
Opponents4	6 5	368	8.0	22	0

Kickoff Returns No	Yds	Avg	Long	TD
Rodgers 39	843	21.6	97t	1
Huckleby 14	261	18.6	54	0
Epps 12	232	19.3	47	0
*D.Jones1	19	19.0	19	0
Prather 1	7	7.0	7	0
Packers 67	1362	20.3	97t	1
Opponents73	1171	16.0	51	0

Opponents . 509 295 3509

430

58.0

6.89 22 4.3 15

2.9 61t 48/383 81.2

COMMUNITY

ADMIN. & COACHES

DRAFT & FREE AGENTS

2012 REVIEW

985

4-12-0, .250, FOURTH, NFC CENTRAL 1986

Head (Coach: Forrest Gregg GB	Орр	Attend	Site	Starting QB	Temp
S 7	Houston Oilers (GB) L 3	31	54,065	LF	R.Wright	58
S 14	@ New Orleans Saints L 10	24	46,383	LSD	R.Wright	dome
S 22	Chicago Bears (GB)L 12	25	55,527	LF	R.Wright	65
S 28	@ Minnesota Vikings L 7	42	60,478	MD	R.Wright	dome
0 5	Cincinnati Bengals (Milw) L 28	34	51,230	CoS	R.Wright	60
0 12	Detroit Lions (GB)L 14	21	52,290	LF	R.Wright	45
0 19	@ Cleveland Browns W 17	14	76,438	CMS	R.Wright	53
0 26	San Francisco 49ers (Milw)L 17	31	50,557	CoS	R.Wright	53
N 2	@ Pittsburgh Steelers L 3	27	52,831	TRS	R.Wright	48
N 9	Washington Redskins (GB)L 7	16	47,728	LF	R.Wright	27
N 16	Tampa Bay Buccaneers (Milw) W 31	7	48,271	CoS	R.Wright	41
N 23	@ Chicago BearsL 10	12	59,291	SF	R.Wright	44
N 27	@ Detroit Lions	40	61,199	PSD	R.Wright	dome
D 7	Minnesota Vikings (GB) L 6	32	47,637	LF	R.Wright	32
D 14	@ Tampa Bay Buccaneers W 21	7	30,099	TaS	R.Wright	74
D 20	@ New York Giants 24	55	71,351	GS	R.Wright	40
	254	418	865,375			
Home:	: 1-7 (407,305) Away: 3-5 (458,0	70)				

Rushing

GB	Opp
Total First Downs 286	313
Rushing 96	135
Passing	151
Penalty18	27
Third Downs 79/222	94/217
Efficiency 35.6	43.3
Fourth Downs 13/25	7/14
Efficiency 52.0	50.0
Possession Avg 28:54	31:06
Total Net Yards 5061	5015
Avg. Per Game 316.3	313.4
Total Plays1026	1041
Avg. Per Play 4.9	4.8
Net Yards Rushing 1614	2095
Avg. Per Game 100.9	130.9
Total Rushes 424	565
Net Yards Passing3447	2920
Avg. Per Game 215.4	182.5
Sacked/Yards Lost 37/261	28/222
Gross Yards3708	3142
Att./Completions 565/305	
Completion Pct 54.0	59.6
Had Intercepted 27	20
Punts/Average 75/37.7	
Net Punting Avg 75/32.2	70/31.3
Penalties/Yards 128/949	79/657

 By Quarter
 Q1
 Q2
 Q3
 Q4
 OT
 Pts

 Packers
 57
 80
 65
 52
 0
 254
 124 106 78 110 Opponents 0 418

32/12

52

16 31

Fumbles/Ball Lost... 35/18

Touchdowns.....29

Pri	mary Starte	rs	
WR	J.Lofton	LE	A.Carreker
LT	K.Ruettgers	NT	C.Martin
LG	*T.Neville		D.Humphrey
C	K.Swanke	RE	R.Brown
	M.Cannon	LOLB	*T.Harris
RG	R.Hallstrom		J.Anderson
RT	A.Veingrad	LILB	R.Scott
TE	D.Ross	RILB	J.Dorsey
	E.West		B.Noble
WR	P.Epps	ROLB	B.Noble
QB	R.Wright		B.Leopold
RB	G.Ellerson (6)	LCB	M.Lee
	*K.Davis (6)	RCB	M.Cade
- 23	G.Ellis (4)	SS	T.Greene
FB	P.Carruth	FS	K.Stills
3 194			T.Flynn

*Davis	. 114	519	4.6	50	0
Ellis	84	345	4.1	24	2
Carruth	81	308	3.8	42	2
Ellerson	90	287	3.2	18	3
Clark	18	41	2.3	9	0
Wright	18	41	2.3	18	1
Ivery	4	25	6.3	15	0
Stanley	1	19	19.0	19	0
Epps	4	18	4.5	20	0
Fusina	7	11	1.6	6	0
Ferragamo	1	0	0.0	0	0
Renner	1	0	0.0	0	0
Swanke		0	0.0	0	0
Packers	424	1614	3.8	50	8
			0.0	-	•
Opponents					16
Opponents	. 565	2095	3.7	41t	16
Opponents	. 565 <u>W</u>	2095 <u>L</u> <u>T</u>	3.7 Pct	41t Pts	16 <u>OP</u>
Opponents NFC Central Chicago	. 565 . <u>W</u> . 14	2095 L T 2 0	3.7	41t Pts	16 <u>OP</u>
NFC Central Chicago Minnesota	. 565 <u>W</u> . 14 9	2095 L <u>T</u> 2 0 7 0	3.7 Pct .875 .563	41t Pts 352 398	16 <u>OP</u> 187 273
NFC Central Chicago Minnesota Detroit	. 565 . 14 9 5 1	2095 L T 2 0 7 0 1 0	9.7 Pct .875 .563 .313	41t Pts 352 398	16 <u>OP</u> 187 273 326
NFC Central Chicago Minnesota	. 565 <u>W</u> . 14 9 5 1	2095 L T 2 0 7 0 1 0 2 0	9.7 Pct .875 .563 .313	41t Pts 352 398 277	16 <u>OP</u> 187 273 326
NFC Central Chicago Minnesota Detroit Green Bay . Tampa Bay .	. 565 <u>W</u> . 14 9 5 1 41	2095 L T 2 0 7 0 1 0 2 0 4 0	9.7 Pct .875 .563 .313 .250 .125	41t Pts 352 398 277 254 239	16 OP 187 273 326 418 473
NFC Central Chicago Minnesota Detroit Green Bay . Tampa Bay Receiving	. 565 <u>W</u> . 14 9 5 1 . 41 2 1	2095 L T 2 0 7 0 1 0 2 0 4 0 Yds	9.7 Pct .875 .563 .313 .250 .125	Pts 352 398 277 254 239 Long	0P 187 273 326 418 473
NFC Central Chicago Minnesota Detroit Green Bay. Tampa Bay . Receiving Lofton	. 565 <u>W</u> . 14 9 5 1 . 4 1 2 1 <u>No</u>	2095 L T 2 0 7 0 1 0 2 0 4 0 Yds 840	3.7 Pct .875 .563 .313 .250 .125 Avg 13.1	Pts 352 398 277 254 239 Long 36	16 <u>OP</u> 187 273 326 418 473 1 <u>TD</u> 4
NFC Central Chicago Minnesota Detroit Green Bay. Tampa Bay . Receiving Lofton Epps	. 565 <u>W</u> . 14 9 5 1 2 1 <u>No</u> 64 49	2095 L T 2 0 7 0 1 0 2 0 4 0 Yds 840 612	3.7 Pct .875 .563 .313 .250 .125 Avg 13.1 12.5	Pts 352 398 277 254 239 Long 36 53t	16 <u>OP</u> 187 273 326 418 473 1 <u>TD</u> 4 4
NFC Central Chicago Minnesota Detroit Green Bay. Tampa Bay . Receiving Lofton	. 565 <u>W</u> . 14 9 5 1 . 41 2 1 <u>No</u> 49 35	2095 L T 2 0 7 0 1 0 2 0 4 0 Yds 840 612 723	3.7 Pct .875 .563 .313 .250 .125 Avg 13.1	Pts 352 398 277 254 239 Long 36 53t 62	16 <u>OP</u> 187 273 326 418 473 1 <u>TD</u> 4 4

No Yds Avg Long TD

	Receiving No	Yds Yds	Avg	Long	TD
	Lofton 64	840	13.1	36	4
	Epps 49	612	12.5	53t	4
	Stanley 35	723	20.7	62	2
	Ivery 31	385	12.4	42	1
	Ellis 24	258	10.8	29	0
	Carruth 24	134	5.6	19	2
	*Davis21	142	6.8	18	1
	Ross 17	143	8.4	16	1
	West 15	199	13.3	46t	1
	Ellerson12	130	10.8	32	0
	Clark 6	41	6.8	12	0
	*Moffitt 4	87	21.8	34	0
	M.Lewis 2	2 7	3.5	4t	2
ì	Franz1	7	7.0	7	0
	Packers 305	3708	12.2	62	18
	Opponents267	3142	11.8	84	31

Sacks: *Harris 8.0, Greenwood 3.0, Johnson 3.0, Carreker 2.5, Brown 2.0, Noble 2.0, Leopold 1.5, Cade 1.0, Greene 1.0, Martin 1.0, Scott 1.0, Thomas 1.0, *Watts 1.0, Packers 28.0, Opponents 37.0

* - rookie

ı	Scoring	TD	Ru	Pa	Rt	PAT	FG	S	PTS
	Del Greco	0	0	0	0	29/29	17/27	0	80
	Carruth	4	2	2	0			0	24
	Epps	4	0	4	0			0	24
	Lofton	4	0	4	0			0	24
	Ellerson	3	3	0	0			0	18
	Stanley	3	0	2	1			0	18
	Ellis	2	2	0	0			0	12
	M.Lewis	2	0	2	0			0	12
	*Davis	1	0	1	0			0	6
	Ivery	1	0	1	0			0	6
	Ross	1	0	1	0			0	6
	Simmons	1	0	0	1			0	6
	Stills	1	0	0	1			0	6
	West	1	0	1	0			0	6
	Wright	1	1	0	0			0	6
	Packers	29	8	18	3	29/29	17/27	0	254
	Opponents	52	16	31	5	48/52	18/25	2	418
п									

Field Goals 1-19 20-29 30-39 40-49 50+ Del Greco . . 0/0 8/8 4/6 3/9 2/4 Packers0/0 8/8 4/6 3/9 2/4 Opponents. .1/1 7/8 6/8 3/5 1/3 Del Greco: (26G,40N)(50G)(22G,46G, 45G,50G,52N)()()()(24G)(57N,42N,22G) (34G,43N)(37N,40N)(27G,49B)(33N,22G) (34G,48G,24G,46N)(39G,20G)()(34G) **Opponents:** (20G)(20G)(34G,52G,27G) (25B)(48N)(30N)()(35N,27G)(25G,40G, 56N)(30G)(50B)(46N,32G)(44G,30G,32G, 19G)(28G,31G)()(46G,26G)

Interceptions No	Yds	Avg	Long	TD
Lee 9	33	3.7	11	0
Cade 4	26	6.5	18	0
Greene2	0	0.0	0	0
Stills 1	58	58.0	58t	1
Leopold1	21	21.0	21	0
*Watts 1	6	6.0	6	0
Anderson 1	3	3.0	3	0
Flynn 1	0	0.0	0	0
Packers 20	147	7.4	58t	1
Opponents 27	357	13.2	88t	3

Punting	No	Yds	Avg	ТВ	ln	Lg	В
Bracken	55	2203	40.1	5	6	63	2
Renner	15	622	41.5	1	2	50	3
Packers	75	2825	37.7	6	8	63	5
Opponents .	70	2769	39.6	13	16	61	2

Punt Returns	Ret	FC	Yds	Avg	Long	TD
Stanley	.33	7	316	9.6	83t	1
Packers	.33	7	316	9.6	83t	1
Opponents	.44	5	287	6.5	17	0

KICKOTT HETURNS NO	Yas	AVg	Long	Iυ
Stanley 28	559	20.0	55	0
*Davis12	231	19.3	35	0
*Watts12	239	19.9	40	0
Stills 10	209	20.9	38	0
Ellerson7	154	22.0	57	0
Carruth 4	40	10.0	20	0
*Berry 1	16	16.0	16	0
Epps 1	21	21.0	21	0
Noble 1	1	1.0	1	0
Packers 76	1470	19.3	57	0
Opponents62	1181	19.0	64	0

Passing Att	Cmp	Yds	Cmp%	Yds/Att	TD	TD%	Int	Int%	LG	Sck/Yds	Rtng
Wright 492	263	3247	53.5	6.60	17	3.5	23	4.7	62	33/243	66.2
Ferragamo40	23	283	57.5	7.08	1	2.5	3	7.5	50	3/15	56.6
Fusina 32	19	178	59.4	5.56	0	0.0	1	3.1	42	1/3	61.7
Lofton 1	0	0	0.0	0.00	0	0.0	0	0.0	0	0/0	39.6
Packers 565	305	3708	54.0	6.56	18	3.2	27	4.8	62	37/261	65.1
Opponents . 448	267	3142	59.6	7.01	31	6.9	20	4.5	84	28/222	85.4

987 5-9-1, .367, THIRD, NFC CENTRAL

Yds Avg Long TD

3.8 57

9.5 24

4.0 9

3.8

1.0

3.9

15.2

15.7 47t

7.8 19

9.9 16

11.9 17

26.0 30t

3.7 57t

40

27

413 3.8 39t

274 3.3 18

251 4.7 61

211

192 3.0 23

127 8.5 33

70

64 5.8 15

38 3.5

33 4.1 17

26 2.6

20

18 23 10

3 1.5 2 0

2 2.0

n 0.0 n

0 0.0 0 0

Receiving No Yds Avg Long TD

672 17.7 70t

420 11.7 38 3

516

119 5.4 19

261 13.7 40

259 16.2 46t

110 7.9 35

83

37 6.2 12

22 7.3

29 14.5

11 5.5 12 0

18 18.0 18 0

Packers 234 2977 12.7 70t Opponents...279 3200 11.5 63t

Punt Returns Ret FC Yds Avg Long Stanley 28 4 173 6.2

*Scott 6 2 71 11.8

Packers 35 6 245 7.0 Opponents. . 54 8 422 7.8

17 17.0

1.0 1 0

He	ad (Coach: Forrest Gregg	GB	Opp	Attend	Site	Starting QB Temp
S	13	Los Angeles Raiders (GB)L	0	20	54,983	LF	R.Wright 65
S	20	Denver Broncos (Milw) +T	17	17	50,624	CoS	D.Majkowski 58
0	4	@ Minnesota Vikings *W	23	16	13,911	MD	A.Risher dome
0	11	Detroit Lions (GB)*+L	16	19	35,779	LF	A.Risher 45
0	18	Philadelphia Eagles (GB) *+W		10	35,842	LF	A.Risher 52
0	25	@ Detroit LionsW		33	27,278	PSD	D.Majkowski dome
N	1	Tampa Bay Buccaneers (Milw)L	17	23	50,308	CoS	D.Majkowski 52
N	8	Chicago Bears (GB)L	24	26	53,320	LF	R.Wright 41
N	15	@ Seattle Seahawks L	13	24	60,963	KD	R.Wright dome
N	22	@ Kansas City Chiefs W	23	3	34,611	ArS	D.Majkowski 56
N	29	@ Chicago BearsL	10	23	61,638	SF	R.Wright 42
D	6	San Francisco 49ers (GB)L	12	23	51,118	LF	R.Wright 33
D	13	Minnesota Vikings (Milw) W	16	10	47,059	CoS	R.Wright 33
D	19	@ New York GiantsL	10	20	51,013	GS	R.Wright 34
D	27	@ New Orleans Saints L	24	33	68,364	LSD	D.Majkowski dome
			255	300	696,811		•
Нο	me.	2-5-1 (379 033) Away: 3-4 (317	778	۱* — r	enlacement	name:	

Home: 2-5-1 (379,033) Away: 3-4 (317,778)* — replacement game; + — overtime Game Lost to Strike: S 27 @ Tampa Bay Buccaneers

Rushing

Davis.......... 109

*Fullwood 84

Willhite 53

Clark 56

Carruth 64

*Majkowski..... 15

Wright........... 13

Risher 11

Stanley 4 Hargrove 11

Parker 8

Weigel.......... 10

*Sterling 5

Thomas....... 5

*La.Morris 8

Cook 2

*Le.Morris 2

*Scott 1

Epps 1

Hunter. 1

Stanley 38

Epps 34

Clark 22

West 19

*Le.Morris 16

Carruth 10

*Scott 8

Summers 7

Willhite 6 Parker 3

Thomas..... 2

*Harden 2

*Fullwood 2

Weigel..... 1

Hargrove.....1

*Le.Morris 1 0

Packers 464 1801

Opponents...521 1920

Game Lost to Strike: 5 27 @ 1	апра Бау
GB	Орр
Total First Downs 248	296
Rushing97	118
Passing	152
Penalty	26
Third Downs 68/217	86/220
Efficiency	39.1
Fourth Downs 2/8	10/14
Efficiency	71.4
Possession Avg 29:02	30:58
Total Net Yards 4482	4923
Avg. Per Game298.8	328.2
Total Plays 964	1024
Avg. Per Play4.6	4.8
Net Yards Rushing 1801	1920
Avg. Per Game120.1	128.0
Total Rushes 464	521
Net Yards Passing 2681	3003
Avg. Per Game178.7	200.2
Sacked/Yards Lost 45/296	34/197
Gross Yards 2977	3200
Att./Completions 455/234	469/279
Completion Pct51.4	59.5
Had Intercepted17	18
Punts/Average 93/39.3	77/40.1
Net Punting Avg 93/33.5	77/34.0
Penalties/Yards 135/1103	104/852
Fumbles/Ball Lost 35/18	42/24
Touchdowns28	31
Rushing13	15
Passing	14
Returns 0	2
By Quarter Q1 Q2 Q3 Q4	OT Pts

Packers	80	75	5	42	52	. 6	255
Opponents	40	98	3	71	88	3	300
NFC Central	W	L	Τ	Р	ct	Pts	OP
Chicago	11	4	0	.73	33	356	282
Minnesota	8	7	0	.53	33	336	335
Green Bay.	5	9	1	.36	7	255	300
Tampa Bay	4	11	0	.26	37	286	360
Detroit	4	11	0	.26	67	269	384
Primary	Sta	rte	rs				
WR	P.Epp	os	L	E		A.Ca	rrekei
LT K.Ru	ettge	rs	N	Т		J.Bo	yarsk
IG D	Mor	n				D Cal	dwol

Pri	mary Starte	ers	
WR	P.Epps	LE	A.Carreker
LT	K.Ruettgers	NT	J.Boyarski
LG	R.Moran		D.Caldwell
C	M.Cannon	RE	R.Brown
RG	R.Hallstrom	LOLB	J.Anderson
RT	K.Uecker	LILB	B.Noble
	S.Collier	RILB	*J.Holland
TE	E.West	ROLB	T.Harris
WR	W.Stanley	LCB	M.Lee
QB	R.Wright	RCB	D.Brown
	*D.Majkowski	SS	M.Murphy
RB	K.Davis	FS	K.Stills
	K.Willhite		
FB	J.Clark		-

Sacks: Harris 7.0, J.Anderson 4.0, Carreker (A.0, R.Brown 3.0, Boyarsky 2.0, "Drost 2.0. Beach 2.0, Murphy 2.0, Browner 1.0, "Nea" (Holland 1.0, K.Johnson 1.0, "Jordan 1.0, Martin Pacl 1.0, "Ladlwell 0.5, Opp. "Sullivan 0.5, Packers 34.0, Opponents 45.0"

Scoring	TD	Ru	Pa	Rt	PAT	FG	s	PTS
Zendejas	0	0	0	0	13/15	16/19	0	61
*Fullwood	5	5	0	0			0	30
Del Greco	0	0	0	0	11/11	5/10	0	26
Carruth	4	3	1	0			0	24
Davis	3	3	0	0			0	18
*Neal	3	0	3	0			0	18
Stanley	3	0	3	0			0	18
Epps	2	0	2	0			0	12
Clark	1	0	1	0			0	6
Hargrove	1	1	0	0			0	6
*Le.Morris	1	0	1	0			0	6
*Paskett	1	0	1	0			0	6
Risher	1	1	0	0			0	6
Summers	1	0	1	0			0	6
Thomas	1	0	1	0			0	6
West	1	0	1	0			0	6
Packers	28	13	15	0	24/26	21/29	0	255
Opponents	31	15	14	2	29/30	27/36	2	300

Zendejas 0/0 3/3 Del Greco . . . 0/0 1/2 6/7 7/8 0/1 2/4 2/4 0/0 Packers ... 0/0 4/5 8/11 9/12 0/1 Opponents. 0/0 11/11 8/9 5/13 3/3 Zendejas: ()()(35G,43G,34G)(39G,28G,45G) (42G)()()()(31G,48G)(40G)(42N,32G,50B,37B) (30G,45G)(47G)(26G)(24G) Del Greco: ()(32G,47N)()()()(22G,37N,45G) (47N,36G)(39B,26N,47G)()()()()()()() Opponents: (47N,40G,27G)(38G,40N)(41N) (23G,32G,42N,27G,31G)(44G)(23G,45N) (48G,36G,46G)(47N,48N,27G,29G,24G,52G)(24G) (34G,49N)(21G,27G,52G)(25G)(35N,34G)() (31G,52G,48G,32G)

Field Goals 1-19 20-29 30-39 40-49 50+

Interceptions No	Yds	Avg	Long	TD
J.Morris 3	135	45.0	73	0
D.Brown 3	16	5.3	11	0
J.Anderson 2	22	11.0	13	0
*Holland 2	4	2.0	4	0
Mansfield 1	14	14.0	14	0
Greene 1	11	11.0	11	0
Noble 1	10	10.0	10	0
Carreker 1	6	6.0	6	0
K.Johnson 1	2	2.0	2	0
*Harrison 1	0	0.0	0	0
Lee 1	0	0.0	0	0
Melka 1	0	0.0	0	0
Packers 18	220	12.2	73	0
Opponents17	115	6.8	35	1

 Punting
 No
 Yds
 Avg
 TB

 Bracken.....72
 72
 2947
 40.9
 5
 13 65 Renner 20 712 35.6 1 4 49 0 Packers . . . 93 3659 39.3 6 17 65 Opponents 77 3084 40.1 11 22

Opponents.77	300	77 70.1	• • •	22 / 1	U
Kickoff Returns		Yds	Avg		<u>TD</u>
*Fullwood	. 24	510	21.3	46	0
Cook	. 10	147	14.7	38	0
*Le.Morris	6	104	17.3	28	0
*Harden	4	72	18.0	20	0
*Neal	4	44	11.0	18	0
Stanley	3	47	15.7	29	0
*Jefferson	2	30	15.0	18	0
*Scott	2	32	16.0	23	0
Carruth	1	8	8.0	8	0
Cherry	1	0	0.0	0	0
*Sterling	1	0	0.0	0	0
Weishuhn	1	1	1.0	1	0
Willhite	0	37		37	0
Packers	.59	1032	17.5	46	0
Opponents	.61	1140	18.7	74	0
			* —	rookie	

Passing At	t Cmp	Yds	Cmp%	Yds/Att	TD	TD%	Int	Int%	LG	Sck/Yds	Rtng
Wright 24	7 132	1507	53.4	6.10	6	2.4	11	4.5	66	20/128	61.6
*Majkowski 12	7 55	875	43.3	6.89	5	3.9	3	2.4	70t	10/77	70.2
Risher 7-	4 44	564	59.5	7.62	3	4.1	3	4.1	46t	12/77	80.0
*Gillus	5 2	28	40.0	5.60	0	0.0	0	0.0	15	3/14	58.8
Carruth	1 1	3	100.0	3.00	- 1	100.0	0	0.0	3t	0/0	118.8
*Neal	1 0	0	0.0	0.00	0	0.0	0	0.0	0	0/0	39.6
Packers 45	234	2977	51.4	6.54	15	3.3	17	3.7	70t	45/296	67.6
Opponents . 469	279	3200	59.5	6.82	14	3.0	18	3.8	63t	34/197	74.0

14

48 0

36 0

37 n

4-12-0, .250, FIFTH, NFC CENTRAL Head Coach: Lindy Infante Attend Site Scoring TD Ru Pa Rt PAT FG S PTS Starting QB Temp S 4 Los Angeles Rams (GB) L 34 53,769 LF R.Wright Fullwood 8 7 1 0 48 70 n S 11 Tampa Bay Buccaneers (GB) .L 10 52.584 ΙF R.Wright 75 Zendejas 0 0 0 0 17/19 9/16 0 44 13 @ Miami Dolphins. 17 54,409 JRS R.Wright 87 *Woodside 5 3 2 0 n 30 S 18 S 25 Chicago Bears (GB).....L 6 56.492 1 F R.Wriaht 70 West 3 0 3 0 n 18 @ Tampa Bay Buccaneers. . . . L 24 40,003 TaS R.Wright 85 Matthews 2 0 2 0 0 12 D.Majkowski 56 New England Patriots (Milw). . W 45 3 51,932 CoS Wright 2 2 0 0 n 12 0 0 0 0 D.Maikowski dome 1/2 3/5 0 10 0.16 @ Minnesota Vikings W 34 14 59 053 MD Dawson 0.23 Washington Redskins (Milw) . . L 17 51,767 CoS D.Majkowski 46 Harris 1 0 0 1 2 10 20 @ Buffalo Bills.....L D.Majkowski 40 Davis 1 0 0 0 28 79,176 RiS 6 N 6 @ Atlanta Falcons L 0 20 29,952 FCS D.Majkowski 54 Didier 1 0 1 0 0 6 N 13 Indianapolis Colts (GB).....L 13 D.Dorsey 53,492 D.Maikowski 39 3/4 0 0 0 0 1/3 0 20 1 F 6 N 20 Detroit Lions (Milw) L 9 44.327 CoS D.Maikowski 38 Hackett 1 0 1 0 n 6 @ Chicago Bears.....L Maikowski 1 0 0 N 27 62,026 SF D.Majkowski 39 1 0 16 4 @ Detroit Lions......L 14 28 124 PSD R.Wright dome Mason 1 0 1 0 n 6 30 1 0 0 1 D 11 Minnesota Vikings (GB) W 18 6 48.892 LF R.Wright 14 Pitts Λ 6 D 18 @ Phoenix Cardinals...... W 26 17 44,586 SDv D.Majkowski 62 Scott 1 0 1 0 *Sharpe 1 0 1 0 240 315 810.584 2/4 0/1 0 Burrow 0 0 0 0 Home: 2-6 (413,255) Away: 2-6 (397,329) Packers 29 14 13 2 23/29 13/25 2 240 GB Opponents 34 17 12 5 34/34 25/35 1 315 Opp Rushing No Yds Avg Long TD Total First Downs 280 281 Fullwood 101 483 4.8 33t Field Goals 1-19 20-29 30-39 40-49 50+ 130 Majkowski....47 225 4.8 24 Zendejas . . . 0/0 2/3 4/5 2/6 1/2 136 Woodside 83 Passing 175 195 23 10 3 D.Dorsey . . . 0/0 1/1 Ω/Ω 0/2 0/0 15 Mason......48 194 4.0 17 0 Dawson.... 0/0 2/2 1/2 0/1 0/0 Third Downs 77/215 76/215 Davis......39 121 3.1 27 0/1 0/0 Burrow 0/0 0/0 Ω/Ω Efficiency 35.8 35.3 Carruth 49 114 2.3 14 0 Packers 0/0 5/6 5/7 2/10 1/2 Fourth Downs......7/14 8/16 Wright.....8 2 43 5.4 19 Opponents. .1/2 12/13 6/7 4/7 2/6 Efficiency 50.0 50.0 $Matthews \ \dots \dots \ 3$ 3 1.0 4 n Zendejas: ()(50G,48B,52N)(36G)()(44G, *Collins.....2 Stanley1 Possession Avg. 29:16 30:44 1.0 2 0 32N,43N)(25G,43N)(37G,22G,36G,45G) Total Net Yards 4664 4843 0 1.0 1 1 (34G,46N,24N)()()()()()()()()() Avg. Per Game. 291.5 302.7 *Sharpe 4 -2 -0.5 5 Λ **D.Dorsey:** ()()()()()()()()()()()()(48N,43N) Total Plays.....1018 1018 Packers 385 1379 33t 3.6 14 ()(20G)()Avg. Per Play 4.6 4.8 Opponents...514 2110 4.1 80t 17 Dawson: ()()()()()()()()()(45N)(22G,20G) Net Yards Rushing ... 1379 2110 (36N,32G)()()()() NFC Central W OP Avg. Per Game. 86.2 131.9 Burrow: ()()()()()()()()()()()()()()()(49B) 4 312 215 Chicago12 0 .750 Total Rushes 385 514 Opponents: (52N,33G,29G)(53G,58N,28G) Minnesota....11 5 0 .688 406 233 Net Yards Passing ...3285 2733 (29G)(35G)(45G,54N,44G)(43G,42N)(49N) Tampa Bay 5 11 0 . 313 261 350 Avg. Per Game. 205.3 170.8 (33G,46N,20G)()(54N,52G,39N,43G)(20G,25G) Sacked/Yards Lost. . . 51/324 30/216 Detroit 4 12 0 .250 220 313 (22G.37G,19G,26G)()(26G,23G,23G) Green Bay.. 412 0 .250 240 315 Gross Yards..........3609 2949 (18N,38G,37G)(20G,20N) Att./Completions . . . 582/319 474/256 Completion Pct..... 54.8 54.0 Receiving No Yds Avg Long TD Punting No Yds Avg TB In Lg B Had Intercepted 24 20 *Sharpe55 791 144 51 Bracken.... 85 3287 38.7 12 20 62 Punts/Average 86/38.2 76/37.6 Kemp48 620 12.9 36 Packers . . . 86 3287 38.2 12 20 62 Net Punting Avg. 86/31.8 76/33.6 *Woodside 39 352 9.0 49t 2 Opponents . 76 2859 37.6 5 22 69 Penalties/Yards 94/785 112/903 West 30 276 92 35 3 Interceptions No Yds Avg Long TD Fumbles/Ball Lost . . . 44/26 33/21 Stanley 28 436 15.6 56 0 Murphy 5 19 3.8 Carruth 24 Touchdowns.....29 34 211 8.8 31 0 *Cecil 4 56 14.0 33 n 17 Scott 20 41 275 138 1 Fullwood 20 37 12 3 27 Λ 12 30t 128 6.4 Stills 3 29 9.7 0 5 Matthews 15 167 11.1 25 2 27 By Quarter Q1 Q2 Q3 Q4 OT Pts D.Brown 3 9 0 15 Epps 11 9.0 56 28.0 0 Pitts2 31 Davis........11 81 0 58 58 47 77 0 240 7.4 Packers 20 224 11.2 33 n 78 131 38 68 Mason.....8 84 10 5 30 0 315 Opponents....24 386 16.1 90t 4 Didier 5 *Bolton 2 7.4 15 37 Sacks: Harris 13.5, Winter 5.0, *Patterson 33 16.5 18 n Kickoff Returns No Yds 4.0. R.Brown 1.5. Anderson 1.0. Dent Ava Long 9 *Collins.....2 17 8.5 0 Fullwood 21 *Woodside 19 421 20.0 31 0 1.0, Greene 1.0, Stephen 1.0, Stills 1.0, Hackett 1 2 2.0 2t 1 343 18.1 29 n Boyarsky 0.5, Noble 0.5, Packers 30.0, Packers 319 3609 11.3 56 Scott 12 207 27 173 N Opponents 51.0 Opponents...256 2949 11.5 46t 12 Jefferson.....4 116 29.0 46 n **Primary Starters** Stanley2 39 19.5 Punt Returns Ret FC Yds Avg Long TD *S.Sharpe LE A.Carreker Hackett 1 9 9.0 9 0 Stanley 12 3 52 4.3 15 0 P.Kemp **B.Winter** *Hill 1 1 1.0 Λ Pitts9 93 10.3 63t **K.Ruettgers B.Nelson** Pitts 1 17 17.0 *Sharpe 9 48 5.3 14 Λ R.Moran R.Brown *Sharpe 1 17 17.0 17 Jefferson.....5 2 9 15 3.0 n LOLB M.Cannon J.Anderson Stills 1 4 4.0 4 n Packers 35 18 208 5.9 63t 1 RC R.Hallstrom LILB **B.Noble** Winter 1 7.0 0 Opponents...39 14 314 8.1 46 J.Holland K.Uecker Packers 64 1181 18.5 46 0 E.West RII B J.Holland * - rookie Opponents....49 966 19.7 37 0 *S.Sharpe **J.Dorsev** W.Stanley ROLB Passing Int Int% LG Sck/Yds Rtng Att Cmp Yds Yds/Att TD TD% T.Harris Cmp% OB D.Maikowski LCB M.Lee Majkowski. . 336 178 2119 53.0 6.31 9 2.7 11 3.3 56 31/176 67.8 R.Wright **RCB** D.Brown Wright..... 244 141 1490 57.8 6.11 4 1.6 13 5.3 51 20/148 58.9 RB *K.Woodside SS M.Murphy Carruth 2 n n 0.0 0.00 0 0.0 0 0.0 0 n/n 396 K.Davis FS K.Stills Packers ... 582 319 3609 54.8 6.20 13 2.2 24 4.1 56 51/324 63.9 **B.Fullwood** Opponents . 474 256 2949 54.0 6.22 12 2.5 20 4.2 46t 30/216 63.9 P.Carruth

686

1989 10-6-0, .625, SECOND, NFC CENTRAL

Head	Coach: Lindy Infante	GB	Орр	Attend	Site	Starting QB Temp
S 10	Tampa Bay Buccaneers (GB)L	21	23	55,650	LF	D.Majkowski 66
S 17	New Orleans Saints (GB) W	35	34	55.809	LF	D.Majkowski 71
S 24	@ Los Angeles Rams L		41	57.701	AnS	D.Majkowski 86
0 1	Atlanta Falcons (Milw) W	23	21	54.647	CoS	D.Majkowski 70
0 8	Dallas Cowboys (GB) W		13	56.656	LF	D.Majkowski 47
				,		.,
0 15	@ Minnesota Vikings L		26	62,075	MD	D.Majkowski dome
0 22	@ Miami Dolphins L	20	23	56,624	JRS	D.Majkowski 78
0 29	Detroit Lions (Milw) +W	23	20	53,731	CoS	D.Majkowski 67
N 5	Chicago Bears (GB)W	14	13	56,556	LF	D.Majkowski 53
N 12	@ Detroit LionsL	22	31	44,324	PSD	D.Majkowski dome
N 19	@ San Francisco 49ers W	21	17	62,219	CP	D.Majkowski 78
N 26	Minnesota Vikings (Milw) W	20	19	55,592	CoS	D.Majkowski 41
D 3	@ Tampa Bay Buccaneers W	17	16	58,120	TaS	D.Majkowski 60
D 10	Kansas City Chiefs (GB) L	3	21	56,694	LF	D.Majkowski 23
D 17	@ Chicago BearsW	40	28	44,781	SF	D.Majkowski 10
D 24	@ Dallas Cowboys W	20	10	41,265	TxS	D.Majkowski 35
		362	356	872.444		
Home	: 6-2 (445,335) Away: 4-4 (42			3.2,111		+ — overtime

GB	Орр
Total First Downs 342	307
Rushing	116
Passing	179
Penalty21	12
Third Downs 93/204	86/191
Efficiency 45.6	45.0
Fourth Downs 8/12	5/6
Efficiency 66.7	83.3
Possession Avg 30:21	29:39
Total Net Yards 5780	5347
Avg. Per Game 361.3	334.2
Total Plays1045	970
Avg. Per Play 5.5	5.5
Net Yards Rushing 1732	2008
Avg. Per Game 108.3	125.5
Total Rushes 397	460
Net Yards Passing4048	3339
Avg. Per Game 253.0	208.7
Sacked/Yards Lost 48/277	34/214
Gross Yards4325	3553
Att./Completions 600/354	
Completion Pct 59.0	63.4
Had Intercepted 20	25
Punts/Average 66/40.6	65/40.7
Net Punting Avg 66/31.0	65/35.9
Penalties/Yards 81/666	105/851
Fumbles/Ball Lost 35/13	28/15
Touchdowns42	41
Rushing	15
Passing27	22
Returns	4

By Quarter	Q1	Q2	Q3	Q4	OT	Pts
Packers	71	74	89	125	3	362
Opponents	77	157	70	52	0	356

Pri	mary Starte	ers	
WR	P.Kemp	LE	B.Winter
LT	K.Ruettgers		R.Brown
LG	R.Moran	NT	B.Nelson
C	B.Bush	RE	R.Brown
RG	R.Hallstrom		S.Patterson
RT	A.Veingrad	LOLB	J.Anderson
TE	E.West	LILB	B.Noble
WR	S.Sharpe	RILB	J.Holland
QB	D.Majkowski	ROLB	T.Harris
RB	K.Woodside	LCB	M.Lee
FB	B.Fullwood		V.Jakes
		RCB	D.Brown
		SS	M.Murphy
100		FS	K.Stills

,				
Rushing No	Yds	Avg	Long	TD
Fullwood 204	821	4.0	38	5
Majkowski75	358	4.8	20	5
Woodside 46	273	5.9	68t	1
Haddix44	135	3.1	10	0
Fontenot 17	69	4.1	19	1
Kemp5	43	8.6	14	0
Sharpe2	25	12.5	26	0
*Workman4	8	2.0	3	1
Packers 397	1732	4.4	68t	13
Opponents460	2008	4.4	73	15

NFC Central Minnesota						
Green Bay.						
Detroit	7	9	0	.438	312	364
Chicago	6	10	0	.375	358	377
Tampa Bay	5	11	0	.313	320	419

No Yds Avg Long TD

Sharpe90	1423	15.8	79t	12
Woodside 59	527	8.9	33	0
Kemp48	611	12.7	39	2
Fontenot 40	372	9.3	38t	3
*Query 23	350	15.2	45	2
West 22	269	12.2	31	5
Fullwood 19	214	11.3	67	0
Matthews 18	200	11.1	25	0
Haddix 15	111	7.4	23	1
Bland 11	164	14.9	46t	1
Didier 7	71	10.1	24t	1
Spagnola2	13	6.5	14	0
Packers 354	4325	12.2	79t	27
Opponents302	3553	11.8	61	22

Receiving

Sacks: Harris 19.5, R.Brown 3.0, Greene 2.0, Noble 2.0, Winter 2.0, Hall 1.0, Murphy 1.0, Nelson 1.0, Stephen 1.0, Weddington 1.0, Patterson 0.5, Packers 34.0, Opponents 48.0

* - rookie

ı	Scoring	TD	Ru	Pa	Rt	PAT	FG	s	PTS
	*Jacke	0	0	0	0	42/42	22/28	0	108
	Sharpe	13	0	12	1			0	78
	Fullwood	5	5	0	0			0	30
	Majkowski	5	5	0	0			0	30
	West	5	0	5	0			0	30
	Fontenot	4	1	3	0			0	24
	Bland	2	0	1	1			0	12
	Kemp	2	0	2	0			0	12
	*Query	2	0	2	0			0	12
	Didier	1	0	1	0			0	6
	Haddix	1	0	1	0			0	6
	Woodside	1	1	0	0			0	6
	*Workman	1	1	0	0			0	6
	Packers	42	13	27	2	42/42	22/28	1	362
	Opponents	41	15	22	4	39/41	23/30	1	356
	Field Goal	e 1	-10	20	1_2	30-3	0 40-/	ıα	<u>د</u> 0 .

Field Goals 1-19 20-29 30-39 40-49 50+ *Jacke..... 1/1 9/9 4/6 7/9 1/3 Packers 1/1 9/9 4/6 7/9 1/3 Opponents. .2/2 4/4 8/10 8/12 1/2 Jacke: ()()(43G)(35G,52G,22G)(26G,46N, 37B)()(44G,21G)(49G,21G,50N,38G)() (34G,52N,40G)(38N)(36G,40N,42G)(47G) (25G)(19G,44G,23G,21G)(28G,24G) **Opponents:** (52G)(38G,32G)(39G,45G)() (46N)(51N,28G,47B)(36G,21G,33G)(42G,

34N,46G)(25G,37G)(45G)(45N,44G)(19G, 34G,27G,19G)(49G,49N,40G,36G)(34N)() (41G)

Interceptions	No	Yds	Avg	Long	TD
D.Brown	6	12	2.0	12	0
Murphy	3	31	10.3	20	0
Stills	3	20	6.7	12	0
Stephen	2	16	8.0	8	0
Lee	2	10	5.0	10	0
Noble	2	10	5.0	10	0
Dent	1	53	53.0	53	0
Pitts	1	37	37.0	37	0
Holland	1	26	26.0	26	0
Cecil	1	16	16.0	16	0
Anderson	1	1	1.0	1	0
Greene	1	0	0.0	0	0
Jakes	1	0	0.0	0	0
Packers	. 25	232	9.3	53	0
Opponents	. 20	321	16.1	81t	2

Punting No Yds Avg TB In Lg B Bracken....66 2682 40.6 11 17 63 0 Packers . . . 66 2682 40.6 11 17 63 0 Opponents . 65 2644 40.7 1 17 55 0

Punt Returns Ret	t FC	Yds	Avg	Long	TD
*Query 30	7	247	8.2	15	0
Sutton5	5 1	42	8.4	17	0
Pitts) 1	0	0.0	0	0
Packers 35	5 9	289	8.3	17	0
Opponents30	11	416	13.9	74	0
William Dataman		V-I-	A		TD

Kickoff Returns No	Yds	Avg	Long	TD
*Workman33	547	16.6	46	0
Bland13	256	19.7	37	0
Fullwood 11	243	22.1	35	0
*Query6	125	20.8	28	0
Fontenot 2	30	15.0	20	0
Woodside \dots 2	38	19.0	23	0
Didier 1	0	0.0	0	0
*Mandarich1	0	0.0	0	0
Packers 69	1239	18.0	46	0
Opponents 63	1389	22.0	90	0

Passing Att	Cmp	Yds	Cmp%	Yds/Att	TD	TD%	Int	Int%	LG	Sck/Yds	Rtng
Majkowski 599	353	4318	58.9	7.21	27	4.5	20	3.3	79t	47/268	82.3
*Dilweg1	1	7	100.0	7.00	0	0.0	0	0.0	7	0/0	95.8
Fontenot 0	0	0	0.0	0.00	0	0.0	0	0.0	0	1/9	0.0
Packers 600	354	4325	59.0	7.21	27	4.5	20	3.3	79t	48/277	82.4
Opponents 476	302	3553	63.4	7.46	22	4.6	25	5.3	61	34/214	79.6

6-10-0, .375, FOURTH, NFC CENTRAL **1990**

Head	Coach: Lindy Infante	GB	Opp	Attend	Site	Starting QB Temp		
S 9	Los Angeles Rams (GB) W	36	24	57,685	LF	A.Dilweg 79		
S 16	Chicago Bears (GB)L	13	31	58,938	LF	A.Dilweg 57		
S 23	Kansas City Chiefs (GB) L	3	17	58,817	LF	D.Majkowski 52		
S 30	@ Detroit LionsW	24	21	64,509	PSD	D.Majkowski dome		
0 7	@ Chicago BearsL	13	27	59,929	SF	D.Majkowski 55		
0 14	@ Tampa Bay Buccaneers L	14	26	67,472	TaS	D.Majkowski 88		
0 28	Minnesota Vikings (Milw) W	24	10	55,125	CoS	D.Majkowski 46		
N 4	San Francisco 49ers (GB)L	20	24	58,835	LF	D.Majkowski 42		
N 11	@ Los Angeles RaidersW	29	16	50,855	LAC	D.Majkowski 87		
N 18	@ Phoenix CardinalsW	24	21	46,878	SDv	D.Majkowski 82		
N 25	Tampa Bay Buccaneers (Milw)W	20	10	53,677	CoS	A.Dilweg 40		
D 2	@ Minnesota Vikings L	7	23	62,058	MD	A.Dilweg dome		
D 9	Seattle Seahawks (Milw)L	14	20	52,015	CoS	A.Dilweg 45		
D 16	@ Philadelphia Eagles L	0	31	65,627	VS	A.Dilweg 49		
D 22	Detroit Lions (GB)L	17	24	46,700	LF	B.Kiel 2		
D 30	@ Denver Broncos L	13	22	46,943	MHS	A.Dilweg 38		
		271	347	906,063				
Home	Home: 3-5 (441,792) Away: 3-5 (464,271)							

	<u> </u>	Opp
Total First Downs	276	286
Rushing	72	113
Passing	183	160
Penalty	21	13
Third Downs 7	6/196	85/210
Efficiency	. 38.8	40.5
Fourth Downs	. 5/12	3/9
Efficiency	41.7	33.3
Possession Avg	29:34	30:26
Total Net Yards	4675	5442
Avg. Per Game	292.2	340.1
Total Plays	953	981
Avg. Per Play	4.9	5.5
Net Yards Rushing	.1369	2059
Avg. Per Game	85.6	128.7
Total Rushes		475
Net Yards Passing	.3306	3383
Avg. Per Game	206.6	211.4
Sacked/Yards Lost6	2/390	27/172
Gross Yards	3696	3555
Att./Completions 54	1/302	479/256
Completion Pct	. 55.8	53.4
Had Intercepted	21	16
Punts/Average 65	5/37.4	69/39.1
Net Punting Avg 65	5/32.7	69/31.7
Penalties/Yards 8		109/854
Fumbles/Ball Lost	37/22	26/14

GB

Opp

40

16

20

By Quarter	Q1	Q2	Q3	Q4	OT Pts
Packers	36	76	57	102	0 271
Opponents	64	103	88	92	0 347

Touchdowns.....29

Passing 20

Returns 4

Primary Starters

WR	P.Kemp	LE	M.Brock
LT	K.Ruettgers	NT	B.Nelson
LG	B.Ard	RE	R.Brown
C	J.Campen	LOLB	S.Stephen
RG	K.Uecker	LILB	B.Noble
RT	T.Mandarich	RILB	J.Holland
TE	E.West	ROLB	T.Harris
WR	S.Sharpe	LCB	M.Lee
QB	D.Majkowski	RCB	J.Holmes
	A.Dilweg	SS	M.Murphy
RB	K.Woodside	FS	C.Cecil
FB	M.Haddix		T.Greene

Rushing	No	<u>.</u> '	Yds	Avg	Long	TD
Haddix	98	3	311	3.2	13	0
*Thompson	76	j	264	3.5	37	1
Majkowski	. 29	j	186	6.4	24	- 1
Woodside			182	4.0	21	1
Fullwood	. 44	i	124	2.8	16	1
Dilweg	21		114	5.4	22	0
Fontenot	. 17	1	76	4.5	18	0
Workman	8	}	51	6.4	31	0
Query	3	ś	39	13.0	18	0
Sharpe			14	7.0	10	0
Kiel			9	1.8	4	1
Kemp	1		-1	-1.0	-1	0
Packers3	350	1	369	3.9	37	5
Opponents4	175	2	059	4.3	52	16
	W	L	T	Pct	Pts	OP
Chicago1	11	5	0	.688	348 2	280
Tampa Day	6 .	10	Λ	275	264 5	267

Tallipa Day 0		.070	204	307
Detroit6		.375	373	413
Green Bay 61	10 0	.375	271	347
Minnesota 6	10 0	.375	351	326
Receiving No	Yds	Avg	Lone	TD
Sharpe 67		16.5	76t	6
Kemp44	527	12.0	29	2
Query 34	458	13.5	47t	2
Weathers33	390	11.8	29	1
Fontenot 31	293	9.5	59	1
West 27	356	13.2	50	5
Woodside 24	184	7.7	25	0
Haddix13	94	7.2	28	2
*J.Harris 12	157	13.1	26	0
*Wilson7	84	12.0	18	0
Workman 4	30	7.5	9	1
Fullwood 3	17	5.7	10	0
*Thompson3	1	0.3	1	0

Tampa Bay 6 10 0 .375 264 367

Sacks: T.Harris 7.0, Brock 4.0, Patterson 4.0, *Bennett 3.0, Brown 3.0, Dent 1.0, Holmes 1.0, Murphy 1.0, Nelson 1.0, Noble 1.0, Stephen 1.0, Packers 27.0, Opponents 62.0

Packers 302 3696 12.2 76t 20 Opponents . . . 256 3555 13.9 74 20

* - rookie

ı	Scoring	TD	Ru	Pa	Rt	PAT	FG	S	PTS
	Jacke	0	0	0	0	28/29	23/30	0	97
	Sharpe	6	0	6	0			0	36
	West	5	0	5	0			0	30
	Query	3	0	2	1			0	18
	Haddix	2	0	2	0			0	12
	Kemp	2	0	2	0			0	12
	*Thompsor	12	1	0	1			0	12
	Fontenot	1	0	1	0			0	6
	Fullwood	1	1	0	0			0	6
	Greene	1	0	0	1			0	6
	Kiel	1	1	0	0			0	6
	Majkowski	1	1	0	0			0	6
	Patterson	1	0	0	1			0	6
	Weathers	1	0	1	0			0	6
	Woodside	1	1	0	0			0	6
	Workman	1	0	1	0			0	6
	Packers	29	5	20	4	28/29	23/30	0	271
	Opponents	40	16	20	4	39/40	22/34	1	347
ı									

Field Goals 1-19 20-29 30-39 40-49 50+ 2/4 2/4 Jacke..... 0/0 9/9 10/13 Packers 0/0 9/9 10/13 2/4 2/4 Opponents. .0/0 9/10 8/12 3/7 2/5 Jacke: (26G,53G,40G)(37G,37G)(46G) (49N,34G)(38G,27G)(51N)(35G)(30G,37G) (39G,51G,32G,23G,20G)(21G)(53N,25G, 25G)()(37N)(47N)(33N,32N,25G)(37G,24G) Opponents: (41N,41G)(41G)(20G)(34N, 50N,51N,44N)(50G,32N,51G) (24G,32G,39G,32G)(20G,42N)(30N,22G) (24G)(58N)(33G)(29G,32G,41G)(37G,22G) (34G,22N)(41N,22G)(22G,31G)

Interceptions No	Yds	Avg	Long	TD
*Butler 3	42	14.0	28	0
Holmes 3	39	13.0	24	0
Murphy 3	6	2.0	4	0
Stephen2	26	13.0	26	0
Holland 1	32	32.0	32	0
Patterson 1	9	9.0	9t	- 1
Cecil 1	0	0.0	0	0
Lee 1	0	0.0	0	0
Pitts 1	0	0.0	0	0
Packers 16	154	9.6	32	1
Opponents 21	293	14.0	47	2

Punting	No	Yds	Avg	IR	In	Lg	В
Bracken	64	2431	38.0	2	17	59	1
Packers	65	2431	37.4	2	17	59	1
Opponents .	69	2698	39.1	10	16	61	2

Punt Returns	Ret	FC	Yds	Avg	Long	TD
Query	.32	7	308	9.6	25	0
Pitts	0	2	0	0.0	0	0
Packers	.32	9	308	9.6	25	0
Opponents	.34	13	266	7.8	30	0

Kickoff Returns No	Yds	Avg	Long	TD
*Wilson35	798	22.8	36	0
Workman14	210	15.0	26	0
Bland7	104	14.9	24	0
Fontenot 3	88	29.3	50	0
*Thompson3	103	34.3	76t	1
West 1	0	0.0	0	0
Packers 63	1303	20.7	76t	1
Opponents56	1125	20.1	87	0

Passing A	t Cmp	Yds	Cmp%	Yds/Att	TD	TD%	Int	Int%	LG	Sck/Yds	Rtng
Majkowski 26	150	1925	56.8	7.29	10	3.8	12	4.5	76t	32/178	73.5
Dilweg 19	2 101	1267	52.6	6.60	8	4.2	7	3.6	59	22/150	72.1
Kiel 8	5 51	504	60.0	5.93	2	2.4	2	2.4	22	8/62	74.8
Packers 54	1 302	3696	55.8	6.83	20	3.7	21	3.9	76t	62/390	73.2
Opponents . 47	256	3555	53.4	7.42	20	4.2	16	3.3	74	27/172	77.5

Total First Downs259

Penalty......21

Efficiency 37.2

Third Downs 77/207

Fourth Downs..... 8/14

Total Net Yards 4332 Avg. Per Game. 270.8

Total Plays.....940

Avg. Per Play 4.6

Avg. Per Game. 86.8

Avg. Per Game. 183.9

Sacked/Yards Lost. . . 45/270 Gross Yards......3213 3573 Att./Completions...514/272 531/305 Completion Pct...... 52.9

Had Intercepted 19

Touchdowns......31

Primary Starters P.Kemp LE

L.Cheek

R.Moran

J.Campen

R.Hallstrom

T.Mandarich

D.Majkowski

M.Tomczak K.Woodside D.Thompson

E.West

J.Harris

S.Sharpe

K.Ruettgers

Punts/Average 86/40.4 76/42.1

Net Punting Avg. 86/34.4 76/34.5 Penalties/Yards 98/834 106/777 Fumbles/Ball Lost... 41/17

By Quarter Q1 Q2 Q3 Q4 OT Pts 68 78 55 72

47 102 49 112

NT

RE

LOLB

LILB

RILB

ROLB

LCB

RCB

SS

Net Yards Passing ...2943

Net Yards Rushing . . . 1389

Efficiency 57.1 Possession Avg. 28:15

Packers

WR

RG

WR

OB

Opponents

2012 REVIEW

991 4-12-0, .250, FOURTH, NFC CENTRAL

Head	Coach: Lindy Infante	GB	Орр	Attend	Site	Starting QB Temp			
S 1	Philadelphia Eagles (GB)L	3	20	58,991	LF	D.Majkowski 71			
S 8	@ Detroit LionsL	14	23	43,132	PSD	D.Majkowski dome			
S 15	Tampa Bay Buccaneers (GB) W	15	13	58,114	LF	D.Majkowski 77			
S 22	@ Miami Dolphins L	13	16	56,583	JRS	D.Majkowski 86			
S 29	@ Los Angeles Rams L	21	23	54,736	AnS	D.Majkowski 81			
0 6	Dallas Cowboys (Milw) L	17	20	53,695	CoS	B.Kiel 47			
0 17	Chicago Bears (GB)L	0	10	58,435	LF	D.Majkowski 65			
0 27	@ Tampa Bay Buccaneers W	27	0	40,275	TaS	D.Majkowski 88			
N 3	@ New York Jets +L	16	19	67,435	GS	D.Majkowski 54			
N 10	Buffalo Bills (Milw) L	24	34	52,175	CoS	D.Majkowski 40			
N 17	Minnesota Vikings (GB) L	21	35	57,614	LF	M.Tomczak 46			
N 24	Indianapolis Colts (Milw) W	14	10	42,132	CoS	M.Tomczak 29			
D 1	@ Atlanta Falcons L	31	35	43,270	FCS	M.Tomczak 64			
D 8	@ Chicago BearsL	13	27	62,353	SF	M.Tomczak 57			
D 15	Detroit Lions (GB)L	17	21	43,881	LF	M.Tomczak 10			
D 21	@ Minnesota Vikings W	27	7	52,860	MD	M.Tomczak dome			
		273	313	845.681					
Home	: 2-6 (425,037) Away: 2-6 (42			,		+ — overtime			
	GB Opp Rushing No Yds Avg Long TD								

298

99

177

22

85/220

38.6 10/19

52.6

31:45

4812 300.8

1033

4.7

1546

96.6

457

3266

204.1 45/307

57.4

31/14

35

10

20

0 273

3 313

M.Brock

*E.Tuaolo R.Brown

S.Stephen

B.Noble

J.Holland

T.Bennett

J.Holmes

M.Murphy

L.Butler

C.Cecil

15

No	Yds	Avg	Long	TD
. 141	471	3.3	40t	1
84	326	3.9	29	1
71	237	3.3	30t	7
. 25	108	4.3	15	2
. 30	100	3.3	21	0
. 17	93	5.5	48	1
4	46	11.5	26	0
4	4	1.0	12	0
3	3	1.0	5	0
1	1	1.0	1	0
1	0	0.0	0	0
381	1389	3.6	48	12
457	1546	3.4	27	10
	. 141 84 71 25 30 17 4 4 3 1 1	.141 471 84 326 71 237 25 108 30 100 17 93 4 46 4 4 3 3 1 1	141 471 3.3 .84 326 3.9 .71 237 3.3 .25 108 4.3 .30 100 3.3 .17 93 5.5 .4 46 11.5 .4 4 1.0 .3 3 1.0 .1 1 1 0 0.0 .381 1389 3.6	141 471 3.3 40t .84 326 3.9 29 .71 237 3.3 30t .25 108 4.3 15 .30 100 3.3 21 .17 93 5.5 48 .4 46 11.5 26 .4 4 1.0 12 .3 3 1.0 5 .1 1 1.0 1 .1 0 0.0 0 381 1389 3.6 48

. ,					
	_				
Receiving No	3	Yds	Avg	Long	TD
Sharpe 69	Э	961	13.9	58t	4
Workman46	3	371	8.1	25	4
Kemp42	2	583	13.9	39	2
Harris 24	4	264	11.0	35	3
Woodside 22	2	185	8.4	28	(
Wilson 19	9	305	16.1	75t	1
West 15	5	151	10.1	21	3
Weathers12	2	150	12.5	22	(
Query	7	94	13.4	26	(
Thompson	7	71	10.1	18	(
Affholter	7	68	9.7	20	(
Rice	2	10	5.0	7	0
Packers 272	2	3213	11.8	75t	17
	Sharpe	Receiving	Sharpe 69 961 Workman 46 371 Kemp 42 583 Harris 24 264 Woodside 22 185 Wilson 19 305 West 15 151 Weathers 12 150 Query 7 94 Thompson 7 71 Affholter 7 68	Sharpe 69 961 13.9 Workman 46 37.1 8.1 Kemp 42 583 13.9 Harris 24 264 11.0 Woodside 22 185 8.4 Wilson 19 305 16.1 West 15 151 10.1 Weathers 12 150 12.5 Query 7 94 13.4 Thompson 7 7 10.1 Affholter 7 68 9.7 Rice 2 10 5.0	Sharpe 69 961 13.9 58t Workman 46 371 8.1 25 Kemp 42 583 13.9 39 Harris 24 264 11.0 35 Woodside 22 185 8.4 28 Wilson 19 305 161. 75t West 15 151 10.1 21 Weathers 12 150 12.5 22 Query 7 94 13.4 26 Thompson 7 71 10.1 18 Affholter 7 68 9.7 20 Rice .2 10 5.0 7

Sacks:	Bennett	13	.0,	Paup	7.5,
Archambe	au 4.5, E	rown	4.0,	*Tuaolo	3.5,
Brock 2.5,	Noble 2	2.5, De	ent 1.	5, Patter	rson
1.5, Steph	en 1.5, N	1itchel	I 1.0,	Murphy	1.0,
Packers 45	5.0, Oppo	nents	45.0		

Passing	Att	Cmp	Yds	Cmp%	Yds/Att	TD	TD%	Int	Int%	LG	Sck/Yds	Rtng
Tomczak	238	128	1490	53.8	6.26	11	4.6	9	3.8	75t	13/105	72.6
Majkowski	226	115	1362	50.9	6.03	3	1.3	8	3.5	39	30/152	59.3
Kiel	. 50	29	361	58.0	7.22	3	6.0	2	4.0	35	2/13	83.8
Packers	514	272	3213	52.9	6.25	17	3.3	19	3.7	75t	45/270	67.9
Opponents .	531	305	3573	57.4	6.73	20	3.8	15	2.8	87t	45/307	78.8

_	-,		•		
	Rushing No	Yds	Avg	Long	TD
	Thompson141	471	3.3	40t	1
	Woodside 84	326	3.9	29	1
	Workman71	237	3.3	30t	7
	Majkowski25	108	4.3	15	2
	Rice30	100	3.3	21	0
	Tomczak 17	93	5.5	48	1
	Kiel 4	46	11.5	26	0
	Sharpe 4	4	1.0	12	0
	Wilson3	3	1.0	5	0
	Harris 1	1	1.0	1	0
	McJulien 1	0	0.0	0	0
	Packers 381	1389	3.6	48	12
	Opponents457	1546	3.4	27	10

NFC Central	W	L	T	Pct	Pts	OP
Detroit	.12	4	0	.750	339	295
Chicago	.11	5	0	.688	299	269
Minnesota	8	8	0	.500	301	306
Green Bay.	. 4	12	0	.250	273	313
Tampa Bay	3	13	0	.188	199	365

Receiving N	l٥	Yds	Avg	Long	TD
Sharpe	69	961	13.9	58t	4
Workman	46	371	8.1	25	4
Kemp	42	583	13.9	39	2
Harris	24	264	11.0	35	3
Woodside	22	185	8.4	28	0
Wilson	19	305	16.1	75t	1
West	15	151	10.1	21	3
Weathers	12	150	12.5	22	0
Query	. 7	94	13.4	26	0
Thompson	. 7	71	10.1	18	0
Affholter	. 7	68	9.7	20	0
Rice	. 2	10	5.0	7	0
Packers 2	72	3213	11.8	75t	17
Opponents30	05	3573	11.7	87t	20

Sacks:	Bennett	13.0,	Paup	7.5,
Archambea	u 4.5, Bro	wn 4.0,	*Tuaolo	3.5,
Brock 2.5,	Noble 2.5	, Dent 1	.5, Patte	rson
1.5, Stephe	n 1.5, Mit	chell 1.0	, Murphy	1.0,
Packers 45	.0, Oppone	ents 45.0		

Starting QB Temp D.Majkowski 71	Scoring TORUP RT PAT FG S PTS
+ — overtime	Field Goals 1-19 20-29 30-39 40-49 50+ Jacke 0/0 9/9 4/5 4/9 1/1 Packers0/0 9/9 4/5 4/9 1/1
Yds Avg Long TD 471 3.3 40t 1 326 3.9 29 1 237 3.3 30t 7 108 4.3 15 2 100 3.3 21 0 93 5.5 48 1 46 11.5 26 0 4 1.0 12 0 3 1.0 5 0 1 1.0 1 0	Opponents. 0/0 7/7 12/12 3/8 1/4 Jacke: (21G)(48N)(24G,31N,22G) (28G,34G)()(42G)()(34G,45G,42N) (53G,41G,34G,42N)(25G)()()(27G) (25G,25G,49N)(23G)(42G,47N,39G) Opponents: (37G,40G)(50N,41G,27G,36G) (31G,22G)(43G,52G,31G)(30G,32G,28G) (40N,23G,39G)(22G,46N)()(30G,33G,47N,22G,37G)(38G,21G)(50N)(35G,40N)()()() (49N,50N)
0 0.0 0 0 1389 3.6 48 12 1546 3.4 27 10 The property of the	No
Yds Avg Long TD 961 13.9 58t 4 371 8.1 25 4 583 13.9 39 2	Punting No Yds Avg TB In Lg B McJulien 86 3473 40.4 7 22 62 0 Packers 86 3473 40.4 7 22 62 0 Opponents .76 3199 42.1 9 19 61 0
264 11.0 35 3 185 8.4 28 0 305 16.1 75t 1 151 10.1 21 3 150 12.5 22 0 94 13.4 26 0 71 10.1 18 0	Punt Returns Ret FC Vds Avg Long TD Sikahema .26 4 239 9.2 62 0 Query .14 3 157 11.2 28 0 Workman .1 0 0 0.0 0 0 0 Packers .41 7 396 9.7 62 0 Opponents .35 24 375 10.7 78t 1
68 9.7 20 0 10 5.0 7 0 3213 11.8 75t 17 3573 11.7 87t 20 13.0, Paup 7.5, own 4.0, "Tuaolo 3.5, 5, Dent 1.5, Patterson tchell 1.0, Murphy 1.0, ents 45.0	Kickoff Returns No Yds Avg Long TD Wilson 2.3 522 22.7 82t 1 Sikahema 1.5 325 21.7 35 0 Workman .8 13.9 17.4 26 0 Thompson .7 127 18.1 30 0 Rice .3 36 12.0 15 0 *Webb .2 40 20.0 23 0 *Davey .1 8 8.0 8 0 *Dean .1 0 0.0 0 0 *Packers .60 1197 20.0 82t 1
* — rookie	Opponents46 942 20.5 56 0

Scoring

TD Ru Pa Rt PAT

FG S PTS

9-7-0, .563, SECOND, NFC CENTRAL 1992

Head	Coach: Mike Holmgren	GB	Орр	Attend	Site	Starting QB	Temp
S 6	Minnesota Vikings (GB)+L		23	58,617	LF	D.Majkows	
S 13	@ Tampa Bay Buccaneers L	3	31	50,051	TaS	D.Majkows	ki 90
S 20	Cincinnati Bengals (GB) W	24	23	57,272	LF	D.Majkows	ki 70
S 27	Pittsburgh Steelers (GB) W	17	3	58,724	LF	B.Favre	64
0 4	@ Atlanta Falcons L	10	24	63,769	GD	B.Favre	dome
0 18	@ Cleveland Browns L	6	17	69,268	CMS	B.Favre	40
0 25	Chicago Bears (GB)L	10	30	59,435	LF	B.Favre	53
N 1	@ Detroit Lions	27	13	60,594	PSD	B.Favre	dome
N 8	@ New York GiantsL	7	27	72,038	GS	B.Favre	41
N 15	Philadelphia Eagles (Milw) W	27	24	52,689	CoS	B.Favre	28
N 22	@ Chicago Bears	17	3	56,170	SF	B.Favre	43
N 29	Tampa Bay Buccaneers (Milw) W	19	14	52,347	CoS	B.Favre	32
D 6	Detroit Lions (Milw) W	38	10	49,469	CoS	B.Favre	26
D 13	@ Houston Oilers W	16	14	57,285	AD	B.Favre	dome
D 20	Los Angeles Rams (GB) W	28	13	57,796	LF	B.Favre	8
D 27	@ Minnesota Vikings L	7	27	61,461	MD	B.Favre	dome
		276	296	936.985			
Home	: 6-2 (446,349) Away: 3-5 (49			,		+ 0	overtime
	GB Op	2	Rusl	hing	No	Yds Avg L	ong TD

G	ìΒ	Opp
Total First Downs 2	91	277
Rushing 1	01	89
Passing 1	71	170
Penalty	19	18
Third Downs 91/2	14	71/189
Efficiency 42	2.5	37.6
Fourth Downs 6/	11	7/16
Efficiency 54	1.5	43.8
Possession Avg 32:	30	27:30
Total Net Yards 47	85	5098
Avg. Per Game 299	9.1	318.6
Total Plays9	90	923
Avg. Per Play 4	1.8	5.5
Net Yards Rushing 15	55	1821
Avg. Per Game 97	7.2	113.8
Total Rushes 4	20	406
Net Yards Passing32	30	3277
Avg. Per Game 201	1.9	204.8
Sacked/Yards Lost 43/2	68	34/219
Gross Yards34		3496
Att./Completions 527/3	40 4	183/277
Completion Pct 64	1.5	57.3
Had Intercepted	15	15
Punts/Average 68/38	3.4	68/43.3
Net Punting Avg 68/32	2.3	68/33.9
Penalties/Yards 88/7	49	98/830
Fumbles/Ball Lost 41/	21	32/19
Touchdowns	30	32
Rushing	.7	12
Passing	20	16
Returns	.3	4

By Quarter	Q1	Q2	Q3	Q4	OT Pts
Packers	48	115	25	88	0 276
Opponents	73	73	71	76	3 296

Prir	Primary Starters										
WR	S.Beach	LE	M.Brock								
LT	K.Ruettgers	NT	J.Jurkovic								
LG	R.Moran	RE	R.Brown								
	F.Winters	LOLB	B.Paup								
C	J.Campen		G.Koonce								
RG	R.Hallstrom	LILB	B.Noble								
RT	T.Robbins	RILB	J.Holland								
TE	E.West	ROLB	T.Bennett								
	J.Harris	LCB	*T.Buckley								
WR	S.Sharpe		L.Billups								
QB	B.Favre	RCB	V.Clark								
RB	V.Workman		R.Mitchell								
	D.Thompson	SS	L.Butler								
FB	H.Sydney	FS	C.Cecil								

Hadining	140	_	<u>. uu</u>	Avg	LOTTE	
Workman	. 159	9	631	4.0	44	2
Thompson	76	6	254	3.3	33	2
*E.Bennett	6	1	214	3.5	18	0
Favre	47	7	198	4.2	19	- 1
Sydney	5	1	163	3.2	19	2
Majkowski	8	В	33	4.1	8	0
McGee	8	3	19	2.4	4	0
*Brooks	2	2	14	7.0	8	0
*McNabb	2	2	11	5.5	8	0
*C.Harris	2	2	10	5.0	7	0
Sharpe	4	4	8	2.0	14	0
Packers	. 420	0 1	555	3.7	44	7
Opponents	. 406	6 1	821	4.5	71	12
NFC Central	W	L	T	Pct	Pts	OP I
Minnesota	.11	5	0	.688	374	249
Green Bay.	. 9	7	0	.563	276	296
Tampa Bay	5	11	0	.313	267	365
Chicago			0	.313	295	361
Detroit			0	.313	273	332
December 1						

Receiving	No	Yds	Avg	Long	TD
Sharpe	108	1461	13.5	76t	13
J.Harris	. 55	595	10.8	40	2
Sydney	. 49	384	7.8	20	1
Workman	. 47	290	6.2	21	0
Beach	. 17	122	7.2	20	1
Lewis	. 13	152	11.7	27	0
Thompson	. 13	129	9.9	43	1
*E.Bennett	. 13	93	7.2	22	0
*Brooks	. 12	126	10.5	18	1
McGee	6	60	10.0	15	0
West	4	30	7.5	10	0
Taylor	2	63	31.5	35t	1
Favre	1	-7	-7.0	-7	0
Packers	340	3498	10.3	76t	20
Opponents	277	3496	12.6	75t	16

Sacks: T.Bennett 13.5, Paup 6.5, Brock
4.0, Jurkovic 2.0, Noble 2.0, Koonce 1.5,
Archambeau 1.0, Brown 1.0, Dent 1.0,
Tuaolo 1.0, Holland 0.5, Packers 34.0,
Opponents 43.0

* – rookie

Passing	<u>Att</u>	Cmp	Yds	Cmp%	Yds/Att	TD	TD%	Int	Int%	LG	Sck/Yds	Rtng
Favre4	171	302	3227	64.1	6.85	18	3.8	13	2.8	76t	34/208	85.3
Majkowski	55	38	271	69.1	4.93	2	3.6	2	3.6	32	9/60	77.2
McJulien	. 1	0	0	0.0	0.00	0	0.0	0	0.0	0	0/0	39.6
Packers 5	527	340	3498	64.5	6.64	20	3.8	15	2.8	76t	43/268	84.3
Opponents . 4	183	277	3496	57.3	7.24	16	3.3	15	3.1	75t	34/219	78.1

Scoring	TD	Ru	Pa	Rt	PAT	FG	s	PTS
Jacke	0	0	0	0	30/30	22/29	0	96
Sharpe	13	0	13	0			0	78
Sydney	3	2	1	0			0	18
Thompson	3	2	1	0			0	18
*Buckley	2	0	0	2			0	12
J.Harris	2	0	2	0			0	12
Workman	2	2	0	0			0	12
Beach	1	0	1	0			0	6
T.Bennett	1	0	0	1			0	6
*Brooks	- 1	0	1	0			0	6
Favre	1	1	0	0			0	6
Taylor	1	0	1	0			0	6
Packers	30	7	20	3	30/30	22/29	0	276
Opponents	32	12	16	4	32/32	24/27	0	296
Field Goal	s 1	-19	20)-29	30-3	9 40-4	19	50+
Jacke	(n/n	ı	5/7	9/1	0 6	/q	2/3

Jacke: ... 0/0 5/7 9/10 6/9 2/3
Opponents. 2/2 5/6 11/11 5/7 1/1
Jacke: (256,246)(336)(32N,376,47N)
(476,25N)(43N,416)(446,376)(516,28N)
(536,256)(49N)(316,416)(396)
(346,336,296,486,52N)(466)
(396,366,206)()()

Opponents: (50G,38G,25G)(22G)(20G, 34G,41G)(35G,20B)(49G)(26G)(18G,30G, 21G)(32G,34G)(47G,38G)(34G)(36G)(42N) (44G)()(19G,39G)(46G,32G,41N)

Interceptions	No	Yds	Avg	Long	TD
Cecil	4	52	13.0	29	0
*Buckley	3	33	11.0	33t	1
Holland	3	27	9.0	22	0
Clark	2	70	35.0	43	0
Mitchell	2	40	20.0	35	0
Butler	1	0	0.0	0	0
Packers	. 15	222	14.8	43	1
Opponents	. 15	198	13.2	69t	1
			TD		_
Punting No	Y Y C	SAV	<u> 118</u>	<u>In Lg</u>	В
McJulien 36					
	138	6 38.	5 4	8 67	2
McJulien 36	3 138 3 122	6 38.0 2 40.7	5 4 7 5	8 67 10 52	2
McJulien 36 Wagner 30	3 138 3 122 3 260	6 38.5 2 40.7 8 38. 4	5 4 7 5 1 9	8 67 10 52 18 67	2 0 2

Punt Returns Re	t FC	Yds	Avg	Long	TD
*Buckley 2	1 5	211	10.0	58t	1
*Brooks 1	1 1	102	9.3	22	0
Cecil	1 0	0	0.0	0	0
Clark	1 0	0	0.0	0	0
Hauck	1 0	2	2.0	2	0
Packers 3	5 6	315	9.0	58t	1
Opponents2	6 10	230	8.8	95t	1

Kickoff Returns No	Yds	Avg	Long	TD
*C.Harris23	485	21.1	50	0
*Brooks 18	338	18.8	30	0
*E.Bennett 5	104	20.8	33	0
Jurkovic 3	39	13.0	14	0
Davey 1	8	8.0	8	0
*McNabb1	15	15.0	15	0
Sims 1	11	11.0	11	0
West 1	0	0.0	0	0
Workman 1	17	17.0	17	0
Packers 54	1017	18.8	50	0
Opponents57	901	15.8	48	0

B.Favre D.Thompson J.Stephens E.Bennett

CATALOGRAPHICAL AND AND AND AND AND AND AND AND AND AND		WARRANT No. of No. of No. of No. of No. of No. of No. of No. of No. of No. of No. of No. of No. of No. of No.
199	3 9-7-0, .563, THIRD, NFC	CENTRAL
Head Coach: Mike Holmgren GB	Opp Attend Site Starting QB Temp 6 54,648 CoS B.Favre 68 20 59,061 LF B.Favre 72 15 61,746 MD B.Favre 0me 36 63,568 TxS B.Favre 72 27 58,943 LF B.Favre 43 14 47,354 TaS B.Favre 85 3 58,945 LF B.Favre 39 23 76,742 ArS B.Favre 46 17 69,043 LSD B.Favre dome	Scoring TD Ru Pa Rt PAT FG S PTS Jacke 0 0 0 0 0 35/35 31/37 0 128 Sharpe 11 0 11 0 0 0 66 E.Bennett 10 9 1 0 0 0 60 J.Harris 4 0 4 0 0 0 24 Clayton 3 0 3 0 0 0 18 Thompson 3 0 0 0 0 1 0 6 Brooks 1 0 0 1 0 1 0 6 Favre 1 1 0 0 1 0 1 0 6
N 21 Detroit Lions (Milw) W 26 N 28 Tampa Bay Buccaneers (GB) . W 13 D 5 @ Chicago Bears L 17 D 12 @ San Diego Chargers W 20 D 19 Minnesota Vikings (Milw) L 17 D 26 Los Angeles Raiders (GB) W 28 J 2 @ Detroit Lions L 20 340 Home: 6-2 (452,966) Away: 3-5 (516,12 NFC Wild Card Playoff	9)	Stephens 1 1 0 0 0 6 6 Packers 35 14 19 2 35/35 31/37 1 340 Opponents 27 6 16 5 27/27 31/40 0 282 Field Goals 1-19 20-29 30-39 40-49 50+ Jacke 1/1 12/12 6/10 6/7 6/7 Packers1/1 12/12 6/10 6/7 6/7 Opponents3/3 8/8 10/11 6/8 4/10 Jacke: (516,336)(236)(496,206)(42N) (286,326,216)(506,446,246)(406)(236,516,196)(386,216,446,386)(276,526,
J 8 @ Detroit Lions W 28 NFC Divisional Playoff J 16 @ Dallas Cowboys L 17 GB	Rushing No Yds Avg Long TD B.Bennett . 169 654 3.9 60t 3 B.Bennett . 159 550 3.5 19 9 Favre . 58 216 3.7 27 1 Stephens . 48 173 3.6 22 1 Deckles . 24 17 7.2 3 2	(23G,47B,34G,40G)(53N,27G)(52N,50G) (30G)(29G,24G,52M,29G) (47G,43G)(51N,54N)()(56N,37G,53G,48G)
Third Downs 81/218 70/217 Efficiency 37.2 32.3 Fourth Downs .9/16 3/19 Efficiency .56.3 15.8 Possession Avg .30:53 29:07 Total Net Yards .475 4482 Avg. Per Game .296.9 280.1 Total Plays .1006 999 Avg. Per Play 4.7 4.5 Net Yards Rushing .1619 1582 Avg. Per Game 101.2 98.9 Total Rushes .448 424 Net Yards Passing .3131 2900 Avg. Per Game .195.7 181.3	Brooks 3 17 5.7 21 0 Sharpe 4 8 2.0 5 0 Wilson 6 3 0.5 5 0 Detmer 1 -2 -2.0 -2 0 Packers .448 1619 3.6 60t 14 Opponents .424 1582 3.7 60 6 NFC Central W L T Pct Pts OP Detroit .10 6 0 625 298 292 Minnesota .9 7 0 .563 277 290 Green Bay .9 7 0 .563 340 282 Chicago .7 9 0 .438 234 230 Tampa Bay .5 11 0 .313 237 376	Butler
Sacked/Yards Lost .30/199 46/301 Gross Yards .3330 3201 Att./Completions .528/322 2529/290 Completion Pct .61.0 54.8 Had Intercepted .24 18 Punts/Average .74/42.9 79/40.2 Net Punting Avg .74/36.3 79/34.3 Penalties/Yards .85/734 85/712 Fumbles/Ball Lost .26/10 33/15 Touchdowns .35 27 Rushing .14 6 Passing .19 16 Returns .2 5	Receiving No Yds Avg Long TD Sharpe .112 1274 11.4 54 11 E.Bennett .59 457 7.7 39t 1 J.Harris .42 604 14.4 66t 4 Clayton .32 331 10.3 32 3 West .25 253 10.1 24 0 Brooks .20 180 9.0 25 0 Thompson .18 129 7.2 34 0 Stephens .5 .31 6.2 10 0 Lewis .2 21 10.5 17 0 Wilson .2 18 9.0 11 0 Chmura .2 13 6.5 7 0	Wagner .74 3174 42.9 7 19 60 0 Packers .74 3174 42.9 7 19 60 0 Opponents .79 3176 40.2 3 20 58 0 Punt Returns Ret FC Yds Avg Long TD Prior 17 3 194 11.4 24 0 Brooks 16 4 135 8.4 35 0 Buckley 11 5 76 6.9 39 0 "Teague 1 0 -1 -1.0 -1 0 Packers 45 12 404 9.0 39 0
By Quarter Q1 Q2 Q3 Q4 OT Pts	C.Harris	Kickoff Returns No Yds Avg Long TD Brooks 23 611 26.6 95t 1 C.Harris 16 482 30.1 65 0 Thompson .9 171 19.0 42 0 Wilson .9 197 21.9 37 0 Jurkovic .2 22 11.0 13 0 Chours 1 0 0 0 0
RT T.Robbins ROLB B.Paup J.Sims LCB T.Buckley TE J.Harris RCB R.Mitchell E.West SS L.Butler WR S.Sharpe FS *G.Teague QB B.Favre RB D.Thompson	Detmer 5 3 26 60.0 5 Sharpe 1 1 1 100.0 1 Packers 528 322 3330 61.0 6	s/Att TD ID% Int Int% LG Sck/Yds Rtng .33 19 3.6 24 4.6 66t 30/199 72.2 .20 0 0.0 0 0.2 25 0/0 73.8 .00 0 0.0 0 1 0/0 79.2 .31 19 3.6 24 4.5 66t 30/199 72.2 .05 16 3.0 18 3.4 67t 46/301 68.9

9-7-0, .563, SECOND, NFC CENTRAL 1994

Head	Coach: Mike Holmgren	GB	Opp	Attend	Site	Starting QB	Temp
S 4	Minnesota Vikings (GB) W	16	10	59,487	LF	B.Favre	65
S 11	Miami Dolphins (Milw) L	. 14	24	55,011	CoS	B.Favre	78
S 18	@ Philadelphia Eagles L	. 7	13	63,922	VS	B.Favre	70
S 25	Tampa Bay Buccaneers (GB) W	30	3	58,551	LF	B.Favre	66
0 2	@ New England Patriots L	16	17	57,522	FS	B.Favre	60
0 9	Los Angeles Rams (GB) W	24	17	58,911	LF	B.Favre	47
0 20	@ Minnesota Vikings +L	. 10	13	63,041	MD	B.Favre	dome
0 31	@ Chicago BearsW	33	6	47,381	SF	B.Favre	42
N 6	Detroit Lions (Milw) W	38	30	54,995	CoS	B.Favre	49
N 13	New York Jets (GB) W	17	10	58,307	LF	B.Favre	51
N 20	@ Buffalo Bills L	. 20	29	79,029	RiS	B.Favre	54
N 24	@ Dallas Cowboys L	. 31	42	64,597	TxS	B.Favre	65
D 4	@ Detroit LionsL	. 31	34	76,338	PSD	B.Favre	dome
D 11	Chicago Bears (GB)W	40	3	57,927	LF	B.Favre	33
D 18	Atlanta Falcons (Milw) W	21	17	54,885	CoS	B.Favre	33
D 24	@ Tampa Bay Buccaneers W	34	19	65,076	TaS	B.Favre	63
		382	287	974,980			
Home	: 7-1 (458,074) Away: 2-6 (5	16,90	06)			+ 0	overtime
NFC \	Vild Card Playoff						
D 31	Detroit Lions (GB) W	16	12	58,125	LF	B.Favre	33
NFC I	Divisional Playoff						
J 8		9	35	64,745	TxS	B.Favre	55
	GB Or	n	Rue	hing	No	Yds Avg L	ong TD
Total		81		nett			39t 5
		82		0		579 3.8	30 3

GB	Opp
Total First Downs 314	281
Rushing	82
Passing 205	182
Penalty21	17
Third Downs 97/225	79/222
Efficiency 43.1	35.6
Fourth Downs 6/14	9/18
Efficiency 42.9	50.0
Possession Avg 30:56	29:04
Total Net Yards 5316	4764
Avg. Per Game 332.3	297.8
Total Plays1059	1023
Avg. Per Play 5.0	4.7
Net Yards Rushing 1543	1363
Avg. Per Game 96.4	85.2
Total Rushes 417	381
Net Yards Passing3773	3401
Avg. Per Game 235.8	212.6
Sacked/Yards Lost 33/204	37/276
Gross Yards3977	3677
Att./Completions 609/375	
Completion Pct 61.6	55.7
Had Intercepted	21
Punts/Average 81/41.4	88/39.7
Net Punting Avg 81/35.5	88/33.8
Penalties/Yards 85/760	82/675
Fumbles/Ball Lost 25/8	32/12
Touchdowns47	32
Rushing	9
Passing	20
Returns	3

 By Quarter
 Q1
 Q2
 Q3
 Q4
 QT
 Pts

 Packers
 89
 129
 92
 72
 0
 382

 Opponents
 40
 96
 65
 83
 3
 287

Prin	nary Starte	rs	
WR	R.Brooks	LE	R.White
LT	K.Ruettgers	NT	J.Jurkovic
LG	G.McIntyre	DT	S.McMichael
	F.Winters	RE	S.Jones
C	F.Winters	LOLB	B.Paup
	J.Dukes	MLB	F.Strickland
RG	H.Galbreath	ROLB	G.Koonce
RT	J.Sims	LCB	T.Buckley
TE	E.West	RCB	D.Evans
	M.Chmura	SS	L.Butler
WR	S.Sharpe	FS	G.Teague
QB	B.Favre		
RB	R.Cobb		W. 38
FB	E.Bennett		- Table

Cobb Favre		579 202	3.8 4.8	30 36t	3
*L.Johnson		99			0
Sharpe		15			0
*Levens		15	3.0		0
Brunell		7	1.2	-	1
Jordan		5			0
Brooks		0	0.0	0	0
Thompson		-2	-1.0	2	0
Packers		_		43	-
Opponents				63	9
орронония.			0.0	•	•
NFC Central	W	L T	Pct	Pts	OP
Minnesota	. 10	6 0	.625	356	314
Green Bay.	. 9	70.	.563	382	287
Detroit	9	7 0	.563	357	342
Chicago	9		.563	271	307
Tampa Bay	6 1	0 0	.375	251	351
Tampa Bay	6 1	0 0	.375	251	351
. ,	6 1 <u>No</u>		Avg	251 Long	
Receiving Sharpe	<u>No</u> 94	<u>Yds</u>	<u>Avg</u> 11.9	Long 49	1 <u>TD</u>
Receiving Sharpe Bennett	<u>No</u> 94 78	<u>Yds</u> 1119 546	Avg 11.9 7.0	Long 49 40	1 <u>TD</u> 18 4
Receiving Sharpe Bennett	No 94 78	<u>Yds</u> 1119 546 648	Avg 11.9 7.0 11.2	49 40 35	1 <u>TD</u> 18 4 4
Receiving Sharpe Bennett Brooks Cobb	No 94 78 58 35	Yds 1119 546 648 299	Avg 11.9 7.0 11.2 8.5	49 40 35 37t	1 <u>TD</u> 18 4 4 1
Receiving Sharpe Bennett Brooks Cobb West	No 94 78 58 35	Yds 1119 546 648 299 377	Avg 11.9 7.0 11.2 8.5 12.2	Long 49 40 35 37t 26	1 <u>TD</u> 18 4 4 1 2
Receiving Sharpe Bennett Brooks Cobb West Morgan	No 94 78 58 35 31	Yds 1119 546 648 299 377 397	Avg 11.9 7.0 11.2 8.5 12.2 14.2	49 40 35 37t 26 47t	1 <u>TD</u> 18 4 4 1 2
Receiving Sharpe Bennett Brooks Cobb West Morgan Chmura	No 94 78 58 35 31 28 14	Yds 1119 546 648 299 377 397 165	Avg 11.9 7.0 11.2 8.5 12.2 14.2 11.8	49 40 35 37t 26 47t 27	1 <u>TD</u> 18 4 4 1 2 4 0
Receiving Sharpe Bennett Brooks Cobb West Morgan Chmura *L.Johnson	No 94 58 35 31 28 14	Yds 1119 546 648 299 377 397 165 168	Avg 11.9 7.0 11.2 8.5 12.2 14.2 11.8 12.9	49 40 35 37t 26 47t 27 33	1 TD 18 4 4 1 2 4 0
Receiving Sharpe Bennett Brooks Cobb West Morgan Chmura *L.Johnson. Lewis	No 94 78 35 31 28 14 13	Yds 1119 546 648 299 377 397 165 168 108	Avg 11.9 7.0 11.2 8.5 12.2 14.2 11.8 12.9 15.4	Long 49 40 35 37t 26 47t 27 33 38	1 <u>TD</u> 18 4 4 1 2 4 0 0 0 0
Receiving Sharpe Bennett Brooks Cobb West Morgan Chmura *L.Johnson Lewis R.Johnson	No 94 78 35 31 28 14 13 7	Yds 1119 546 648 299 377 397 165 168 108 79	Avg 11.9 7.0 11.2 8.5 12.2 14.2 11.8 12.9 15.4 11.3	Long 49 40 35 37t 26 47t 27 33 38 24	1 <u>TD</u> 18 4 4 1 2 4 0 0 0 0 0 0
Receiving Sharpe Bennett Brooks Cobb West Morgan Chmura *L.Johnson Lewis R.Johnson. *Wilner.	No 94 78 35 31 28 14 13 	Yds 1119 546 648 299 377 397 165 168 108 79 31	Avg 11.9 7.0 11.2 8.5 12.2 14.2 11.8 12.9 15.4 11.3 6.2	Long 49 40 35 37t 26 47t 27 33 38 24 9	1 <u>TD</u> 18 4 4 1 2 4 0 0 0 0 0 0 0
Receiving Sharpe Bennett Brooks Cobb West Morgan Chmura *L.Johnson Lewis R.Johnson	No 94 78 58 35 31 28 14 13 7 7	Yds 1119 546 648 299 377 397 165 168 108 79	Avg 11.9 7.0 11.2 8.5 12.2 14.2 11.8 12.9 15.4 11.3 6.2 7.8	49 40 35 37t 26 47t 27 33 38 24 9	1 <u>TD</u> 18 4 4 1 2 4 0 0 0 0 0 0 0 0

<u>Sacks</u>: Jones 10.5, White 8.0, Paup 7.5, Gi.Brown 3.0, McMichael 2.5, Davey 1.5, Butler 1.0, Evans 1.0, Koonce 1.0, *Wilkins 1.0, Packers 37.0, Opponents 33.0

9 9.0 9 0

*Levens 1

Packers 375 3977 10.6

Opponents...337 3677 10.9

* – rookie

49 33

68 20

Passing A	Att Cm	p Yds	Cmp%	Yds/Att	TD	TD%	Int	Int%	LG	Sck/Yds	Rtng
Favre 5	82 36	3 3882	62.4	6.67	33	5.7	14	2.4	49	31/188	90.7
Brunell	27 1	2 95	44.4	3.52	0	0.0	0	0.0	25	2/16	53.8
Packers 60	09 37	5 3977	61.6	6.53	33	5.4	14	2.3	49	33/204	89.1
Opponents . 6	05 33	7 3677	55.7	6.08	20	3.3	21	3.5	68	37/276	70.4

Scoring	TD	Ru	Pa	Rt	PAT	FG	s	PTS		
Sharpe	18	0	18	0			0	108		
Jacke	0	0	0	0	41/43	19/26	0	98		
Bennett	9	5	4	0			0	54		
Brooks	6	0	4	2			0	36		
Cobb	4	3	1	0			0	24		
Morgan	4	0	4	0			0	24		
West	2	0	2	0			0	14		
Favre	2	2	0	0			0	12		
Brunell	1	1	0	0			0	6		
Paup	1	0	0	1			0	6		
Packers	47	11	33	3	41/43	19/26	0	382		
Opponents	32	9	20	3	24/24	21/25	1	287		
2-Pt. Con	2-Pt. Conversions: West, Packers 1-4,									
Opponents	3-8									

Field Goals 1-19 20-29 30-39 40-49 50+
Jacke 1/1 11/11 4/6 2/5 1/3
Packers . . . 1/1 11/11 4/6 2/5 1/3
Opponents . 0/0 11/12 7/8 2/3 1/2
Jacke: (25G,39G,49G)(46N)()(21G,20G, 22G)(27G)(25G,49N)(50G)(30B)(30G)
(51N,46G)()(28G)(42N,24G)
(39G,24G,20G,29G)(51N,37N)(38G,18G)

Opponents: (28G)(48G)(26G,26G)(24G) (48N,32N,33G)(37G)(29G,27G)()(51N) (20G)(38G,51G,25N)(41G,37G,35G)(27G,34G)(25G)(20G)(38G,27G)

Interceptions	No	Yds	Avg	Long	TD
Buckley	5	38	7.6	26	0
Butler	3	68	22.7	51	0
Paup	3	47	15.7	30	1
Teague	3	33	11.0	16	0
Willis	2	20	10.0	17	0
*McGill	2	16	8.0	16	0
Strickland	1	7	7.0	7	0
K.Johnson	1	3	3.0	3	0
Evans	1	0	0.0	0	0
Packers	. 21	232	11.0	51	1
Opponents	. 14	193	13.8	36	0

 Punting
 No
 Yds
 Avg TB
 In
 Lg
 B

 Hentrich
 81
 3351
 41.4
 10
 24
 70
 0

 Packers
 . . . 81
 3351
 41.4
 10
 24
 70
 0

 Opponents
 . 88
 3491
 39.7
 5
 21
 60
 0

Punt Returns Ret	FC	Yds	Avg	Long	TD
Brooks 40	13	352	8.8	85t	- 1
Prior	4	62	7.8	16	0
Jordan1	- 1	0	0.0	0	0
Packers 49	18	414	8.4	85t	1
Opponents36	10	272	7.6	25	0

Kickoff Returns No	Yds	Avg	Long	TD
Harris 29	618	21.3	59	0
Brooks 9	260	28.9	96t	1
Jordan5	115	23.0	33	0
Jurkovic 4	57	14.3	16	0
Thompson4	67	16.8	19	0
*Levens2	31	15.5	16	0
M.Wilson2	14	7.0	14	0
Davey	6	6.0	6	0
Packers 56	1168	20.9	96t	1
Opponents75	1380	18.4	91t	1

1995

1995 11-5-0, .688, FIRST, NFC CENTRAL

		_		A			
Head	Coach: Mike Holmgren	GB	Opp	Attend	Site	Starting QB	Temp
S 3	St. Louis Rams L	14	17	60,104	LF	B.Favre	72
S 11	@ Chicago BearsW	27	24	64,855	SF	B.Favre	66
S 17	New York Giants W	14	6	60,117	LF	B.Favre	56
S 24	@ Jacksonville JaguarsW	24	14	66,744	AIS	B.Favre	64
0 8	@ Dallas Cowboys L	24	34	64,806	TxS	B.Favre	80
0 15	Detroit Lions W	30	21	60,302	LF	B.Favre	45
0 22	Minnesota VikingsW	38	21	60,332	LF	B.Favre	42
0 29	@ Detroit Lions L	16	24	73,462	PSD	B.Favre	dome
N 5	@ Minnesota Vikings L	24	27	62,839	MD	B.Favre	dome
N 12	Chicago BearsW	35	28	59,996	LF	B.Favre	22
N 19	@ Cleveland BrownsW	31	20	55,388	CMS	B.Favre	39
N 26	Tampa Bay BuccaneersW	35	13	59,218	LF	B.Favre	34
D 3	Cincinnati BengalsW	24	10	60,318	LF	B.Favre	32
D 10	@ Tampa Bay Buccaneers+L	10	13	67,557	TaS	B.Favre	51
D 16	@ New Orleans Saints W	34	23	50,132	LSD	B.Favre	dome
D 24	Pittsburgh Steelers W	24	19	60,649	LF	B.Favre	24
		404	314	986,819			
Home	: 7-1 (481,036) Away: 4-4 (50)5,78	33)			+ 0	vertime
NFC \	Vild Card Playoff						
D 31	Atlanta Falcons W	37	20	60,453	LF	B.Favre	30
NFC I	Divisional Playoff						
J 6	@ San Francisco 49ers W	27	17	69,311	CP	B.Favre	59
NFC (Championship						
J 14	@ Dallas Cowboys L	27	38	65,135	TxS	B.Favre	72
	GB Opp		Rush			Yds Avg Lo	
Total I	First Downs 339 303	3	Benn	ett	316 1	067 3.4	23 3

GB	Орр
Total First Downs 339	303
Rushing	99
Passing	188
Penalty20	16
Third Downs 108/220	75/214
Efficiency 49.1	35.0
Fourth Downs 5/8	12/26
Efficiency 62.5	46.2
Possession Avg 31:13	28:47
Total Net Yards 5750	5155
Avg. Per Game 359.4	322.2
Total Plays1036	1029
Avg. Per Play 5.6	5.0
Net Yards Rushing 1428	1515
Avg. Per Game 89.3	94.7
Total Rushes 410	374
Net Yards Passing4322	3640
Avg. Per Game 270.1	227.5
Sacked/Yards Lost 33/217	39/275
Gross Yards4539	3915
Att./Completions 593/372	
Completion Pct 62.7	57.0
Had Intercepted 15	13
Punts/Average 67/40.9	
Net Punting Avg 67/34.6	88/35.6
Penalties/Yards 85/604	98/738
Fumbles/Ball Lost 22/6	
Touchdowns49	37
Rushing9	12
Passing	25
Returns	0

By Quarter	Q1	Q2	Q3	Q4	OT	Pts
Packers	83	146	81	94	0	404
Opponents	41	106	72	92	3	314

Prin	nary Starte	rs	
WR	A.Morgan	LE	R.White
	M.Ingram	NT	J.Jurkovic
LT	K.Ruettgers	DT	Gi.Brown
LG	A.Taylor		G.Wilkins
C	F.Winters	RE	S.Jones
RG	H.Galbreath	LOLB	W.Simmons
RT	E.Dotson	MLB	F.Strickland
TE	M.Chmura	ROLB	G.Koonce
WR	R.Brooks	LCB	*C.Newsome
QB	B.Favre	RCB	D.Evans
RB	E.Bennett	SS	L.Butler
FB	D.Levens	FS	G.Teague

Rushing	No	Yds	Avg	Long	TD
Bennett	316	1067	3.4	23	3
Favre	. 39	181	4.6	40	3
Levens	. 36	120	3.3	22	3
*Henderson	7	35	5.0	17	0
R.Brooks	4	21	5.3	21	0
Rubley	2	6	3.0	6	0
Detmer	3	3	1.0	5	0
Johnson	2	-2	-1.0	0	0
Ingram	1	-3	-3.0	-3	0
Packers	410	1428	3.5	40	9
Opponents	374	1515	4.1	37	12
NFC Central	W	L T	Pct	Pts	OP
Green Bay	11	5 0	688	404 3	214

NFC Central	VV	느	1	PCI	Pts	UP
Green Bay.	11	5	0	.688	404	314
Detroit	.10	6	0	.625	436	336
Chicago	9	7	0	.563	392	360
Minnesota	8	8	0	.500	412	385
Tampa Bay	7	9	0	.438	238	335
Receiving	No		Yds	Ava	Lon	a TD

R.Brooks	102	1497	14.7	99t	13
Bennett	. 61	648	10.6	35	4
Chmura	. 54	679	12.6	33	7
Levens	. 48	434	9.0	27	4
Ingram	. 39	469	12.0	29	3
Morgan	. 31	344	11.1	29t	4
Jackson	. 13	142	10.9	22	1
*Freeman	8	106	13.3	28	1
Jordan	7	117	16.7	35	2
Mickens	3	50	16.7	24	0
Thomason	3	32	10.7	15	0
*Henderson	3	21	7.0	9	0
Packers	372	4539	12.2	99t	39
Opponents	351	3915	11.2	69t	25

<u>Sacks</u>: White 12.0, Jones 9.0, Simmons 4.0, LaBounty 3.0, Wilkins 3.0, Kuberski 2.0, *Holland 1.5, Prior 1.5, Butler 1.0, Evans 1.0, Koonce 1.0, Packers 39.0,

Opponents 33.0 * – rookie

Passing A	t Cmp	Yds	Cmp%	Yds/Att	TD	TD%	Int	Int%	LG	Sck/Yds	Rtng
Favre 57	359	4413	63.0	7.74	38	6.7	13	2.3	99t	33/217	99.5
Detmer 1	6 6	81	50.0	5.06	1	6.3	1	6.3	25	0/0	59.6
Rubley	6 4	39	66.7	6.50	0	0.0	1	16.7	17	0/0	45.1
McMahon	1 1	6	100.0	6.00	0	0.0	0	0.0	6	0/0	91.7
Packers 59	3 372	4539	62.7	7.65	39	6.6	15	2.5	99t	33/217	97.6
Opponents . 61	6 351	3915	57.0	6.36	25	4.1	13	2.1	69t	39/275	80.8

Scoring	TD	Ru	Pa	Rt	PAT	FG	s	PTS
Jacke	0	0	0	0	43/43	17/23	0	94
R.Brooks	13	0	13	0			0	78
Chmura	7	0	7	0			0	44
Bennett	7	3	4	0			0	42
Levens	7	3	4	0			0	42
Morgan	4	0	4	0			0	24
Favre	3	3	0	0			0	18
Ingram	3	0	3	0			0	18
Hentrich	0	0	0	0	5/5	3/5	0	14
Jordan	2	0	2	0			0	12
*Freeman	1	0	1	0			0	6
Jackson	1	0	1	0			0	6
Jones	1	0	0	1			0	6
Packers	49	9	39	1	48/48	20/28	0	404
Opponents	37	12	25	0	35/35	19/21	0	314
2-Pt. Con	ver	sic	ons	s: (Chmura	, Pack	er	s 1-1,
Opponents	0-2							

Field Goals	1-19	20-29	30-39	40-49	50+
Jacke	0/0	6/7	0/2	8/10	3/4
Hentrich	0/0	0/0	2/3	1/2	0/0
Packers	.0/0	6/7	2/5	9/12	3/4
Opponents.		5/5	8/8	4/6	
Jacke: ()()()()(42	2G)(420	G,43G,3	34N,20	G,
27N)(51N,37	N,260	G)(20G	,50G,28	3G)(42)	G,
50G,46G)()(2	28G)()(41G)(45N,51	G,45N)
(47G 20G)(4)	7G)				

Hentrich: ()(32G,38G)(38N)(47N,49G)()() 00000000000

Opponents: (19G)(20G)(37G,32G)()(24G, 35G)()()(38G)(36G,47N,39G)()(46G,28G) (19G,48G)(28G)(38G,47G)(44N,43G) (33G,25G)

Interceptions No	Yds	Avg	Long	TD
Butler 5	105	21.0	76	0
Teague2	100	50.0	74	0
Evans	24	12.0	24	0
Koonce 1	12	12.0	12	0
Prior 1	9	9.0	9	0
*Newsome 1	3	3.0	3	0
Kelly 1	0	0.0	0	0
Packers 13	253	19.5	76	0
Opponents 15	243	16.2	61	0

Punting No Yds				
Hentrich 65 2740	42.2	7	26 61	2
Packers 67 2740	40.9	7	26 61	2
Opponents . 88 3746	42.6	5	17 58	0
Punt Returns Ret FC				TD
*Freeman 37	3 292	7.9	26	0
Jordan21 2	213	10.1	18	0
Evans (0 (0.0	0	0
Ingram (0 (0.0	0	0
Prior	10	10.0	10	0
Packers 61 7	515	8.4	26	0
Opponents36 11	279	7.8	40	0
Kickoff Returns No	Yds	Avg	Long	TD
*Freeman 24	556	23.2	45	0
1	444	04.4	00	0

Opponents74	1581	21.4	46	0
Packers 61			45	0
Thomason1	16	16.0	16	0
Mickens1	0	0.0	0	0
Jurkovic 1	17	17.0	17	0
R.Brooks1	28	28.0	28	0
Arthur 1	10	10.0	10	0
Morgan 3	46	15.3	20	0
*Jervey 8	165	20.6	28	0
Jordan 21	444	21.1	33	0
rieeman24	550	23.2	40	U

FG S PTS

13-3-0, .813, FIRST, NFC CENTRAL

GB Opp Attend Site Starting QB Temp Scoring TD Ru Pa Rt PAT

Head Coach: Mike Holmgren

S 1 @ Tampa Bay BuccaneersW 34	3 54,102 HS	B.Favre 86	Jacke 0 0 0 0 51/53 21/27 0 114
S 1 @ Tampa Bay BuccaneersW 34 S 9 Philadelphia EaglesW 39		B.Favre 86 B.Favre 65	Jackson 10 010 0 0 60
S 15 San Diego Chargers W 42		B.Favre 65	Levens 10 5 5 0 0 60
S 22 @ Minnesota Vikings L 21		B.Favre dome	Freeman 9 0 9 0 0 54
S 29 @ Seattle Seahawks W 31		B.Favre dome	Beebe 6 0 4 2 0 36
0 6 @ Chicago Bears		B.Favre 68	R.Brooks 4 0 4 0 0 24
0 14 San Francisco 49ers +W 23		B.Favre 44	Bennett 3 2 1 0 0 22
O 27 Tampa Bay BuccaneersW 13 N 3 Detroit Lions		B.Favre 56 B.Favre 43	Howard 3 0 0 3 0 18 Favre 2 2 0 0 0 12
N 3 Detroit Lions		B.Favre 30	*Mayes 2 0 2 0 0 12
N 18 @ Dallas Cowboys L		B.Favre 55	Mickens 2 0 2 0 0 12
N 24 @ St. Louis Rams		D B.Favre dome	Butler 1 0 0 1 0 6
D 1 Chicago Bears W 28		B.Favre 29	Evans 1 0 0 1 0 6
D 8 Denver Broncos	6 60,712 LF	B.Favre 31	Henderson 1 0 1 0 0 6
D 15 @ Detroit Lions			Koonce 1 0 0 1 0 6
D 22 Minnesota Vikings	10 59,306 LF	B.Favre 31	Rison 1 0 1 0 0 6
	210 1,005,737	Photogram (Packers 56 9 39 8 51/53 21/27 1 456 Opponents 19 7 12 0 17/17 25/27 1 210
Home: 8-0 (482,988) Away: 5-3 (522,7	'49)	+ — overtime	2-Pt. Conversions: Bennett 2, Packers
NFC Divisional Playoff	44 00 707 15	D.F. 04	2-3, Opponents 1-2
J 4 San Francisco 49ers W 35	14 60,787 LF	B.Favre 34	
NFC Championship	10 60.016 15	D Fours 0	Field Goals 1-19 20-29 30-39 40-49 50+
J 12 Carolina Panthers W 30	13 60,216 LF	B.Favre 3	Jacke0/0 6/6 9/11 5/9 1/1 Packers0/0 6/6 9/11 5/9 1/1
Super Bowl XXXI J 26 New England Patriots (@ N.O.) W 35	21 72,301 LSD	B.Favre dome	Packers 0/0 6/6 9/11 5/9 1/1 Opponents 0/0 4/5 9/9 12/13 0/0
	ALTERNATION OF THE PARTY OF THE		Jacke: (23G,40G,46N)(29G,44G,38G)
GB Opp		Yds Avg Long TD 899 4.0 23 2	(48N)()(36G,38N)(32G)(30G,25G,35G,31G
Total First Downs 338 248 Rushing 118 74		566 4.7 24 5	53G)(40G,48G,46N)()(24G,49G)(32N)(37G)
Passing		136 2.8 23 2	(46N)(33G,22G)(20G)(35G)
Penalty23 23		130 3.3 14 0	Opponents: (48G)()(43G,46N)(34G,44G,
Third Downs 97/219 74/226		106 4.1 12 0	33G)(44G)(40G,41G)(48G,28G)(27N)(48G)
Efficiency 44.3 32.7	R.Brooks4	2 0.5 6 0	(26G,22G)(45G,37G,42G,45G,35G,39G,
Fourth Downs 5/11 14/22	McMahon 4	-1 -0.3 2 0	28G)()(34G)(40G,39G)(39G)(34G)
Efficiency 45.5 63.6	Packers 465 1		
Possession Avg 31:53 28:07	Opponents400 1	416 3.5 37t 7	Interceptions No Yds Avg Long TD
Total Net Yards5535 4156	NFC Central W L	T Pct Pts OP	E.Robinson 6 107 17.8 39 0 Butler 5 149 29.8 90t 1
Avg. Per Game 345.9 259.8 Total Plays	Green Bay. 13 3		Evans 5 102 20.4 63 1
Avg. Per Play 5.3 4.2	Minnesota9 7	0 .563 298 315	Koonce
Net Yards Rushing 1838 1416	Chicago7 9		Newsome 2 22 11.0 20 0
Avg. Per Game 114.9 88.5	Tampa Bay 6 10		White 1 46 46.0 46 0
Total Rushes 465 400	Detroit 5 11	0 .313 302 368	Prior
Net Yards Passing3697 2740	Receiving No	Yds Avg Long TD	Dowden1 5 5.0 5 0
Avg. Per Game 231.1 171.3			Hollinquest 1 2 2.0 2 0
	Freeman 56	933 16.7 51t 9	
Sacked/Yards Lost 40/241 37/202		933 16.7 51t 9 505 12.6 51t 10	Simmons 1
Sacked/Yards Lost 40/241 37/202 Gross Yards	Jackson 40 Beebe 39	505 12.6 51t 10 699 17.9 80t 4	Packers 26 524 20.2 90t 3
Sacked/Yards Lost 40/241 37/202 Gross Yards	Jackson.	505 12.6 51t 10 699 17.9 80t 4 226 7.3 49 5	
Sacked/Yards Lost . 40/241 37/202 Gross Yards . 3938 2942 Att./Completions . 548/328 544/283 Completion Pct . 59.9 52.0	Jackson. 40 Beebe 39 Levens 31 Bennett 31	505 12.6 51t 10 699 17.9 80t 4 226 7.3 49 5 176 5.7 25t 1	Packers 26 524 20.2 90t 3 Opponents 13 98 7.5 41 0 Punting No Yds Avg TB In Lg B
Sacked/Yards Lost 40/241 37/202 Gross Yards	Jackson. 40 Beebe 39 Levens 31 Bennett 31 Chmura 28	505 12.6 51t 10 699 17.9 80t 4 226 7.3 49 5 176 5.7 25t 1 370 13.2 29 0	Packers 26 524 20.2 90 3 Opponents 13 98 7.5 41 0 Punting No Yds Avg TB In Lg B Hentrich .68 2886 42.4 9 28 65 0
Sacked/Yards Lost. 40/241 37/202 Gross Yards. 3938 2942 Att./Completions. 548/328 544/283 Completion Pct. 59.9 52.0 Had Intercepted 13 26 Punts/Average .68/42.4 90/43.1 Net Punting Avg .68/36.3 90/32.5	Jackson. 40 Beebe 39 Levens 31 Bennett 31 Chmura 28 Henderson 27	505 12.6 51t 10 699 17.9 80t 4 226 7.3 49 5 176 5.7 25t 1 370 13.2 29 0 203 7.5 27 1	Packers 26 524 20.2 90t 3 Opponents 13 98 7.5 41 0 Punting No Yds Avg TB In Lg B Hentrich 68 2886 42.4 9 28 65 0 Packers 68 2886 42.4 9 28 65 0
Sacked/Yards Lost .40/241 37/202 Gross Yards .3938 2942 Att./Completions .548/328 544/283 Completion Pct .59.9 52.0 Had Intercepted .13 26 Punts/Average .68/42.4 90/43.1 Net Punting Avg .68/36.3 90/32.5 Penalties/Yards .92/714 107/797	Jackson. 40 Beebe 39 Levens 31 Bennett 31 Chmura 28 Henderson 27 R.Brooks 23	505 12.6 51t 10 699 17.9 80t 4 226 7.3 49 5 176 5.7 25t 1 370 13.2 29 0	Packers 26 524 20.2 90 3 Opponents 13 98 7.5 41 0 Punting No Yds Avg TB In Lg B Hentrich .68 2886 42.4 9 28 65 0
Sacked/Yards Lost .40/241 37/202 Gross Yards .3938 2942 Att./Completions .548/328 544/283 Completion Pct .59.9 52.0 Had Intercepted .13 26 Punts/Average .68/42.4 90/43.1 Net Punting Avg .68/36.3 90/32.5 Penalties/Yards .92/714 107/797 Fumbles/Ball Lost .33/11 25/13	Jackson. 40 Beebe 39 Levens. 31 Bennett. 31 Chmura. 28 Henderson 27 R.Brooks. 23 Mickens 18	505 12.6 51t 10 699 17.9 80t 4 226 7.3 49 5 176 5.7 25t 1 370 13.2 29 0 203 7.5 27 1 344 15.0 38 4	Packers 26 524 20.2 90t 3 Opponents 13 98 7.5 41 0 Punting No Yds Avg TB In Lg B Hentrich .68 2886 42.4 9 28 65 0 Packers .68 2886 42.4 9 28 65 0 Opponents .90 3876 43.1 4 15 63 1
Sacked/Yards Lost. 40/241 37/202 Gross Yards. 3938 2942 Att./Completions 548/328 544/283 Completion Pct. 59.9 52.0 Had Intercepted 13 26 Punts/Average 68/42.4 90/43.1 Net Punting Avg. 68/36.3 90/32.5 Penalties/Yards 92/714 107/797 Fumbles/Ball Lost. 33/11 25/13 Touchdowns 56 19	Jackson. 40 Beebe 39 Levens 31 Bennett 31 Chmura 28 Henderson 27 R.Brooks 23 Mickens 18 Rison 13 Howard 13	505 12.6 51t 10 699 17.9 80t 4 226 7.3 49 5 176 5.7 25t 1 370 13.2 29 0 203 7.5 27 1 344 15.0 38 4 161 8.9 19 2 135 10.4 22t 1 95 7.3 12 0	Packers 26 524 20.2 90t 3 Opponents 13 98 7.5 41 0 Punting No Yds Avg TB In Lg B Hentrich 68 2886 42.4 9 28 65 0 Packers 68 2886 42.4 9 28 65 0
Sacked/Yards Lost .40/241 37/202 Gross Yards .3938 2942 Att./Completions .54/328 544/283 Completion Pct .59.9 52.0 Had Intercepted .13 26 Punts/Average .68/42.4 90/43.1 Net Punting Avg .68/36.3 90/32.5 Penalties/Yards .92/714 107/797 Fumbles/Ball Lost .33/11 25/13 Touchdowns .56 19 Rushing .9 7	Jackson. 40 Beebe 39 Levens 31 Bennett 31 Chmura 28 Henderson 23 Mickens 18 Rison 13 Howard 13 *Mayes 6	505 12.6 51t 10 699 17.9 80t 4 226 7.3 49 5 176 5.7 25t 1 370 13.2 29 0 203 7.5 27 1 344 15.0 38 4 161 8.9 19 2 135 10.4 22t 1 95 7.3 12 0 46 7.7 12 2	Packers 26 524 20.2 90t 3 Opponents 13 98 7.5 41 0 Punting No Yds Avg TB In Lg B Hentrich 68 2886 42.4 9 28 65 0 Packers 68 2886 42.4 9 28 65 0 Opponents .9 3876 43.1 4 15 63 1 Punt Returns Ret FC Yds Avg Long TD
Sacked/Yards Lost .40/241 37/202 Gross Yards .3938 2942 Att./Completions .548/328 544/283 Completion Pct .59.9 52.0 Had Intercepted .13 26 Punts/Average .68/42.4 90/43.1 Net Punting Avg .68/36.3 90/32.5 Penalties/Yards .92/714 107/797 Fumbles/Ball Lost .33/11 25/13 Touchdowns .56 19 Rushing .9 7 Passing .39 12	Jackson. 40 Beebe 39 Levens 31 Bennett 31 Chmura 28 Henderson 27 R. Brooks 23 Mickens 18 Rison 13 Howard 13 *Mayes 6 Thomason 3	505 12.6 51t 10 699 17.9 80t 4 226 7.3 49 5 176 5.7 25t 1 370 13.2 29 0 203 7.5 27 1 344 15.0 38 4 161 8.9 19 2 135 10.4 22t 1 95 7.3 12 0 46 7.7 7 12 2 45 15.0 24 0	Packers 26 524 20.2 90 3 Opponents 13 98 7.5 41 0 Punting No Yds Avg TB In Lg B Hentrich 68 2886 42.4 9 28 65 0 Packers .68 2886 42.4 9 28 65 0 Opponents 90 3876 43.1 4 15 63 1 Punt Returns Ret FC Yds Avg Long TD Howard .58 16 875 15.1 92t 3 Prior .0 0 0 0 0 0 0 0 Packers .58 17 875 15.1 92t 3
Sacked/Yards Lost .40/241 37/202 Gross Yards .3938 2942 Att./Completions .548/328 544/283 Completion Pct .59.9 52.0 Had Intercepted .13 26 Punts/Average .68/42.4 90/43.1 Net Punting Avg .68/36.3 90/32.5 Penalties/Yards .92/714 107/797 Fumbles/Ball Lost .33/11 25/13 Touchdowns .56 19 Rushing .9 7 Passing .39 12 Returns .8 0	Jackson. 40 Beebe 39 Levens. 31 Bennett 31 Chmura. 28 Henderson 27 R.Brooks. 23 Mickens 18 Rison 13 Howard 13 *Mayes 6 Thomason 3 Packers 328 39	505 12.6 51t 10 699 17.9 80t 4 226 7.3 49 5 176 5.7 25t 1 370 13.2 29 0 203 7.5 27 1 344 15.0 38 4 161 8.9 19 2 135 10.4 22t 1 95 7.3 12 0 46 7.7 12 2 45 15.0 24 0 9938 12.0 80t 39	Packers 26 524 20.2 90t 3 Opponents 13 98 7.5 41 0 Punting No Yds Avg TB In Lg B Hentrich .68 2886 42.4 9 28 65 0 Packers .68 2886 42.4 9 28 65 0 Opponents 90 3876 43.1 4 15 63 1 Punt Returns Ret FC Yds Avg Long TD Howard .58 16 875 15.1 92t 3 Prior .0 0 0 0 0 0 0
Sacked/Yards Lost. 40/241 37/202 Gross Yards. 3938 2942 Att./Completions 548/328 544/283 Completion Pct. 59.9 52.0 Had Intercepted 13 26 Punts/Average 68/42.4 90/43.1 Net Punting Avg 68/36.3 90/32.5 Penalties/Yards 92/714 107/797 Fumbles/Ball Lost 33/11 25/13 Touchdowns 56 19 Rushing 9 7 Passing 39 12 Returns 8 0 By Quarter Q1 Q2 Q3 Q4 OT Pts	Jackson. 40 Beebe 39 Levens 31 Bennett 31 Chmura 28 Henderson 27 R. Brooks 23 Mickens 18 Rison 13 Howard 13 *Mayes 6 Thomason 3	505 12.6 51t 10 699 17.9 80t 4 226 7.3 49 5 176 5.7 25t 1 370 13.2 29 0 203 7.5 27 1 344 15.0 38 4 161 8.9 19 2 135 10.4 22t 1 95 7.3 12 0 46 7.7 12 2 45 15.0 24 0 1938 12.0 80t 39	Packers 26 524 20.2 90t 3 Opponents 13 98 7.5 41 0 Punting No Yds Avg IB In Lg B Hentrich .68 2886 42.4 9 28 65 0 Packers .68 2886 42.4 9 28 65 0 Opponents .90 3876 43.1 4 15 63 1 Punt Returns Ret FC Yds Avg Long TD Howard .58 16 875 15.1 92t 3 Prior .0 1 0 0.0 0 0 Packers .58 17 875 15.1 92t 3 Opponents .29 15 23 8.2 26 0
Sacked/Yards Lost. 40/241 37/202 Gross Yards. 3938 2942 Att./Completions 548/328 544/283 Completion Pct. 59.9 52.0 Had Intercepted 13 26 Punts/Average 68/42.4 90/43.1 Net Punting Avg 68/36.3 90/32.5 Penalties/Yards 92/714 107/797 Fumbles/Ball Lost 33/11 25/13 Touchdowns 56 19 Rushing 9 7 Passing 39 12 Returns 8 0 By Quarter Q1 Q2 Q3 Q4 OT Pts	Jackson. 40 Beebe 39 Levens 31 Bennett 31 Chmura 28 Henderson 27 R.Brooks 23 Mickens 18 Rison 13 Howard 13 *Mayes 6 Thomason 3 Packers 328 3 Opponents 283 2	505 12.6 51t 10 699 17.9 80t 4 226 7.3 49 5 176 5.7 25t 1 370 13.2 29 0 203 7.5 27 1 344 15.0 38 4 161 8.9 19 2 135 10.4 22t 1 95 7.3 12 0 46 7.7 12 2 45 15.0 24 0 19938 12.0 80t 39 1942 10.4 69 12	Packers 26 524 20.2 90t 3 Opponents 13 98 7.5 41 0 Punting No Yds Avg TB In Lg B Hentrich 68 2886 42.4 9 28 65 0 Packers 68 2886 42.4 9 28 65 0 Opponents 90 3876 43.1 4 15 63 1 Punt Returns Ret FC Vds Avg Long TD Howard 58 16 875 15.1 92t 3 Prior 0 1 0 0 0 0 0 Packers .58 17 875 15.1 92t 3 Opponents .29 15 237 8.2 26 0
Sacked/Yards Lost. 40/241 37/202 Gross Yards.	Jackson. 40 Beebe 39 Levens 31 Bennett 31 Chmura 28 Henderson 27 R.Brooks 23 Mickens 18 Rison 13 *Mayes 6 Thomason 3 Packers 328 3 Opponents 283 2	505 12.6 51t 10 699 17.9 80t 4 226 7.3 49 5 176 5.7 25t 1 370 13.2 29 0 203 7.5 27 1 344 15.0 38 4 161 8.9 19 2 135 10.4 22t 1 95 7.3 12 0 46 7.7 12 2 45 15.0 24 0 1938 12.0 80t 39 1942 10.4 69 12	Packers 26 524 20.2 90t 3 Opponents 13 98 7.5 41 0 Punting No Yds Avg TB In Lg B Hentrich 68 2886 42.4 9 28 65 0 Opponents 08 2886 42.4 9 28 65 0 Opponents 68 2886 42.4 9 28 65 0 Opponents 68 2886 42.4 9 28 65 0 Punt Returns Ret FC Yds Avg Long TD Howard .58 16 875 15.1 92t 3 Prior .0 0 0 0 0 0 0 Packers .58 17 875 15.1 92t 3 Opponents .29 15 38 2 26 0
Sacked/Yards Lost. 40/241 37/202 Gross Yards.	Jackson. 40 Beebe 39 Levens 31 Bennett 31 Chmura 28 Henderson 27 R.Brooks 23 Mickens 18 Rison 13 Howard 13 **Mayes 6 Thomason 3 Packers 328 3 Opponents 283 2 Sacks: White 8.5, 5.5, S.Jones 5.0, Eva	505 12.6 51t 10 699 17.9 80t 4 226 7.3 49 5 176 5.7 25t 1 370 13.2 29 0 203 7.5 27 1 344 15.0 38 4 161 8.9 19 2 135 10.4 22t 1 95 7.3 12 0 46 7.7 12 2 45 15.0 24 0 1938 12.0 80t 39 1942 10.4 69 12 Butter 6.5, S.Dotson ans 3.0, Wilkins 3.0,	Packers 26 524 20.2 90t 3 Opponents 13 98 7.5 41 0 Punting No Yes Avg TB In Lg B Hentrich .68 2886 42.4 9 28 65 0 Packers .68 2886 42.4 9 28 65 0 Opponents .90 3876 43.1 4 15 63 1 Punt Returns Ret FC Vds Avg Long TD Howard .58 16 875 15.1 92t 3 Prior .0 1 70 0.0 0 0 0 Packers .58 17 875 15.1 92t 3 Opponents .29 15 37 8.2 26 0 Wickoff Returns No 460 20.9 40 0 Beebe<
Sacked/Yards Lost. .40/241 37/202 Gross Yards. .3938 2942 Att./Completions .548/328 544/283 Completion Pct. .59.9 52.0 Had Intercepted .13 26 Punts/Average .68/42.4 90/43.1 Net Punting Avg. .68/36.3 90/32.5 Penalties/Yards .92/714 107/797 Fumbles/Ball Lost .33/11 25/13 Touchdowns .56 19 Rushing .9 7 Passing .39 12 Returns .8 0 By Quarter Q1 Q2 Q3 Q4 OT Pts Packers 76 125 136 116 3 456 Opponents 32 96 25 57 0 210 Primary Starters WR A.Freeman	Jackson. 40 Beebe 39 Levens 31 Bennett 31 Chmura 28 Henderson 27 R.Brooks 23 Mickens 18 Rison 13 Howard 13 *Mayes 6 Thomason 3 Opponents 28 Sacks: White 8.5, 5.5, S.Jones 5.0, Evs. Simmons 2.5, Gi.Bro	505 12.6 51t 10 699 17.9 80t 4 226 7.3 49 5 176 5.7 25t 1 370 13.2 29 0 203 7.5 27 1 344 15.0 38 4 161 8.9 19 2 135 10.4 22t 1 95 7.3 12 0 46 7.7 12 2 45 15.0 24 0 1938 12.0 80t 39 1942 10.4 69 12 Butler 6.5, S.Dotson ans 3.0, Wilkins 3.0, bwn 1.0, *McKenzie	Packers 26 524 20.2 90t 3 Opponents 13 98 7.5 41 0 Punting No Yds Avg IB In Lg B Hentrich .68 2886 42.4 9 28 65 0 Packers .68 2886 42.4 9 28 65 0 Opponents .90 3876 43.1 4 15 63 1 Punt Returns Ret FC Yds Avg Long TD Howard .58 16 875 15.1 92t 3 Prior .0 1 0 0.0 0 0 0 Packers .58 17 875 15.1 92t 3 Opponents .29 15 237 8.2 26 0 Kickoff Returns No Yds Avg Long TD
Sacked/Yards Lost .40/241 37/202 Gross Yards .3938 2942 Att./Completions .548/328 544/283 Completion Pct .59.9 52.0 Had Intercepted .13 26 Punts/Average .68/42.4 90/43.1 Net Punting Avg .68/36.3 90/32.5 Penalties/Yards .92/714 107/797 Fumbles/Ball Lost .33/11 25/13 Touchdowns .56 19 Rushing .9 7 Passing .39 12 Returns .8 0 By Quarter Q1 Q2 Q3 Q4 OT Pts Packers 76 125 136 116 3 456 Opponents 32 96 25 57 0 210 Primary Starters WR A.Freeman LE R.White	Jackson. 40 Beebe 39 Levens 31 Bennett 31 Chmura 28 Henderson 27 R.Brooks 23 Mickens 18 Rison 13 *Mayes 6 Thomason 37 Packers 328 3 Opponents 283 Sacks: White 8.5, 5.5, S.Jones 5.0, Evs Simmons 2.5, Gi.Brr 1.0, Clavelle 0.5, B.W	505 12.6 51t 10 699 17.9 80t 4 226 7.3 49 5 176 5.7 25t 1 370 13.2 29 0 203 7.5 27 1 344 15.0 38 4 161 8.9 19 2 135 10.4 22t 1 95 7.3 12 0 46 7.7 12 2 45 15.0 24 0 1938 12.0 80t 39 1942 10.4 69 12 Butler 6.5, S.Dotson ans 3.0, Wilkins 3.0, bwn 1.0, *McKenzie	Packers 26 524 20.2 90t 3 Opponents 13 98 7.5 41 0 Punting No Yds Avg TB In Lg B Hentrich 68 2886 42.4 9 28 65 0 Packers 82 86 42.4 9 28 65 0 Opponents 90 3876 43.1 4 15 63 1 Punt Returns Ret FC Yds Avg Long TD Howard 58 16 875 15.1 92t 3 Prior 0 17 8.7 15.1 92t 3 Opponents 29 15 87 15.1 92t 3 Kickoff Returns No Yds Avg Long Long 15 40 20 </td
Sacked/Yards Lost.	Jackson. 40 Beebe 39 Levens 31 Bennett 31 Chmura 28 Henderson 27 R.Brooks 23 Mickens 18 Rison 13 Howard 13 *Mayes 6 Thomason 3 Opponents 28 Sacks: White 8.5, 5.5, S.Jones 5.0, Evs. Simmons 2.5, Gi.Bro	505 12.6 51t 10 699 17.9 80t 4 226 7.3 49 5 176 5.7 25t 1 370 13.2 29 0 203 7.5 27 1 344 15.0 38 4 161 8.9 19 2 135 10.4 22t 1 95 7.3 12 0 46 7.7 12 2 45 15.0 24 0 1938 12.0 80t 39 1942 10.4 69 12 Butler 6.5, S.Dotson ans 3.0, Wilkins 3.0, bwn 1.0, *McKenzie	Packers 26 524 20.2 90t 3 Opponents 13 98 7.5 41 0 Punting No Yds Avg TB In Lg B Hentrich 68 2886 42.4 9 28 65 0 Packers 82 86 42.4 9 28 65 0 Opponents 90 3876 43.1 4 15 63 1 Punt Returns Ret FC Yds Avg Long TD Howard 58 16 875 15.1 92t 3 Prior 0 17 8.7 15.1 92t 3 Opponents 29 15 87 15.1 92t 3 Kickoff Returns No Yds Avg Long Long 15 40 20 </td
Sacked/Yards Lost. .40/241 37/202 Gross Yards. .3938 2942 Att./Completions .548/328 544/283 Completion Pct. .59.9 52.0 Had Intercepted .13 26 Punts/Average .68/42.4 90/43.1 Net Punting Avg .68/36.3 90/32.5 Penalties/Yards .92/714 107/797 Fumbles/Ball Lost .33/11 25/13 Touchdowns .56 19 Rushing .9 7 Passing .39 12 Returns .8 0 By Quarter Q1 Q2 Q3 Q4 OT Pts Packers 76 125 136 116 3 456 0pponents 32 96 25 57 0 210 Primary Starters WR A.Freeman LT *J.Michels LE R.White Ga.Brown NT Gi.Brown LG Gi.Brown LG A.Taylor DT S.Dotson	Jackson. 40 Beebe 39 Levens 31 Bennett 31 Chmura 28 Henderson 27 R.Brooks 23 Mickens 18 Rison 13 *Mayes 6 Thomason 37 Packers 328 3 Opponents 283 Sacks: White 8.5, 5.5, S.Jones 5.0, Evs Simmons 2.5, Gi.Brr 1.0, Clavelle 0.5, B.W	505 12.6 51t 10 699 17.9 80t 4 226 7.3 49 5 176 5.7 25t 1 370 13.2 29 0 203 7.5 27 1 344 15.0 38 4 161 8.9 19 2 135 10.4 22t 1 95 7.3 12 0 46 7.7 12 2 45 15.0 24 0 1938 12.0 80t 39 1942 10.4 69 12 Butter 6.5, S.Dotson ans 3.0, Wilkins 3.0, bwn 1.0, *McKenzie Villiams 0.5, Packers	Packers 26 524 20.2 90t 3 Opponents 13 98 7.5 41 0 Punting No Yes Avg IB In B B Hentrich .68 2886 42.4 9 28 65 0 Packers .68 2886 42.4 9 28 65 0 Opponents .90 3876 43.1 4 15 63 1 Punt Returns Ret FC Vds Avg Long TD Howard .58 16 875 15.1 92t 3 Prior .0 1 70 0.0 0 0 0 Packers .58 17 875 15.1 92t 3 Opponents .29 17 875 48 9 0 Question .58 17 875 15.1 92t <
Sacked/Yards Lost.	Jackson. 40 Beebe 39 Levens 31 Bennett 31 Chmura 28 Henderson 27 R.Brooks 23 Mickens 18 Rison 13 *Mayes 6 Thomason 37 Packers 328 3 Opponents 283 Sacks: White 8.5, 5.5, S.Jones 5.0, Evs Simmons 2.5, Gi.Brr 1.0, Clavelle 0.5, B.W	505 12.6 51t 10 699 17.9 80t 4 226 7.3 49 5 176 5.7 25t 1 370 13.2 29 0 203 7.5 27 1 344 15.0 38 4 161 8.9 19 2 135 10.4 22t 1 95 7.3 12 0 46 7.7 12 2 45 15.0 24 0 1938 12.0 80t 39 1942 10.4 69 12 Butler 6.5, S.Dotson ans 3.0, Wilkins 3.0, bwn 1.0, *McKenzie	Packers 26 524 20.2 90t 3 Opponents 13 98 7.5 41 0 Punting No Yds Avg IB In Lg B Hentrich 68 2886 42.4 9 28 65 0 Packers 68 2886 42.4 9 28 65 0 Opponents 90 3876 43.1 4 15 63 1 Pior .0 1 0 0.0 0 0 0 0 Packers .58 16 875 15.1 92t 3 Prior .0 1 0 0.0 0 0 0 Packers .58 16 875 15.1 92t 3 Opponents .29 15 37 8.2 26 0 Rackers .58 16 875 15.1 <t< td=""></t<>
Sacked/Yards Lost.	Jackson. 40 Beebe 39 Levens 31 Bennett 31 Chmura 28 Henderson 27 R.Brooks 23 Mickens 18 Rison 13 *Mayes 6 Thomason 37 Packers 328 3 Opponents 283 Sacks: White 8.5, 5.5, S.Jones 5.0, Evs Simmons 2.5, Gi.Brr 1.0, Clavelle 0.5, B.W	505 12.6 51t 10 699 17.9 80t 4 226 7.3 49 5 176 5.7 25t 1 370 13.2 29 0 203 7.5 27 1 344 15.0 38 4 161 8.9 19 2 135 10.4 22t 1 95 7.3 12 0 46 7.7 12 2 45 15.0 24 0 1938 12.0 80t 39 1942 10.4 69 12 Butter 6.5, S.Dotson ans 3.0, Wilkins 3.0, bwn 1.0, *McKenzie Villiams 0.5, Packers	Packers 26 524 20.2 90t 3 Opponents 13 98 7.5 41 0 Punting No Yds Avg IP In Lg B Hentrich 68 2886 42.4 9 28 65 0 Packers 68 286 42.4 9 28 65 0 Opponents 90 3876 43.1 4 15 63 1 Punt Returns Ret FC Vds Avg Long TD Howard 58 16 875 15.1 92t 3 Prior 0 1 0 0 0 0 0 Packers .58 17 875 15.1 92t 3 Opponents .29 15 237 8.2 26 0 Kickoff Returns No 448 2vg 400 0 <th< td=""></th<>
Sacked/Yards Lost.	Jackson. 40 Beebe 39 Levens 31 Bennett 31 Chmura 28 Henderson 27 R.Brooks 23 Mickens 18 Rison 13 *Mayes 6 Thomason 3 Packers 328 3 Opponents 283 Sacks: White 8.5, 1 5.5, S.Jones 5.0, Eve Simmons 2.5, Gi.Brr 1.0, Clavelle 0.5, B.W 37.0, Opponents 40.0	505 12.6 51t 10 699 17.9 80t 4 226 7.3 49 5 176 5.7 25t 1 370 13.2 29 0 203 7.5 27 1 344 15.0 38 4 161 8.9 19 2 135 10.4 22t 1 95 7.3 12 0 46 7.7 12 2 45 15.0 24 0 1938 12.0 80t 39 1942 10.4 69 12 Butter 6.5, S.Dotson ans 3.0, Wilkins 3.0, byn 1.0, *McKenzie Villiams 0.5, Packers	Packers 26 524 20.2 90t 3 Opponents 13 98 7.5 41 0 Punting No Yds Avg IB In Lg B Hentrich 68 2886 42.4 9 28 65 0 Packers 68 286 42.4 9 28 65 0 Opponents 90 3876 43.1 4 15 63 1 Punt Returns Ret FC Vds Avg Long TD Howard .58 16 875 15.1 92t 3 Prior .0 1 0 0.0 0 0 0 Packers .58 16 875 15.1 92t 3 0 Packers .58 17 875 15.1 92t 3 0 Packers .58 17 875 15.1<
Sacked/Yards Lost.	Jackson. 40 Beebe 39 Levens 31 Bennett 31 Chmura 28 Henderson 27 R.Brooks 23 Mickens 18 Rison 13 *Mayes 6 Thomason 3 Packers 328 3 Opponents 283 2 Sacks: White 8.5, 5.5, S.Jones 5.0, Evs Simmons 2.5, Gi.Bro 1.0, Clavelle 0.5, B.W 37.0, Opponents 40.0	505 12.6 51t 10 699 17.9 80t 4 226 7.3 49 5 176 5.7 25t 1 370 13.2 29 0 203 7.5 27 1 344 15.0 38 4 161 8.9 19 2 135 10.4 22t 1 95 7.3 12 0 46 7.7 12 2 45 15.0 24 0 1938 12.0 80t 39 1942 10.4 69 12 Butler 6.5, S.Dotson ans 3.0, Wilkins 3.0, own 1.0, *McKenzie Villiams 0.5, Packers * — rookie	Packers 26 524 20.2 90t 3 Opponents 13 98 7.5 41 0 Punting No Yds Avg TB In Lg B Hentrich 68 2886 42.4 9 28 65 0 Packers 68 2886 42.4 9 28 65 0 Opponents 90 3876 43.1 4 15 63 1 Punt Returns Ret FC Vds Avg Long TD Howard .58 16 875 15.1 92t 3 Prior .0 1 0 0.0 0 0 0 0 Packers .58 16 875 15.1 92t 3 Opponents .29 15 237 8.2 26 0 Kickoff Returns No Yds Avg Long TD
Sacked/Yards Lost. 40/241 37/202 Gross Yards.	Jackson. 40 Beebe 39 Levens 31 Bennett 31 Chmura 28 Henderson 27 R.Brooks 23 Mickens 18 Rison 13 Howard 13 *Mayes 6 Thomason 3 Opponents 28 Sacks: White 8.5, 15.5, S.Jones 5.0, Evs Simmons 2.5, Gi.Brd 1.0, Clavelle 0.5, B.V 37.0, Opponents 40.0 Passing Att Cmm Favre 543 32:	505 12.6 51t 10 699 17.9 80t 4 226 7.3 49 5 176 5.7 25t 1 370 13.2 29 0 203 7.5 27 1 344 15.0 38 4 161 8.9 19 2 135 10.4 22t 1 95 7.3 12 0 46 7.7 12 2 45 15.0 24 0 1938 12.0 80t 39 1942 10.4 69 12 Butler 6.5, S.Dotson ans 3.0, Wilkins 3.0, own 1.0, *McKenzie Villiams 0.5, Packers * — rookie p Yds Cmp% Yds/5 3899 59.9 7.1	Packers 26 524 20.2 90t 3 Opponents 13 98 7.5 41 0 Punting No Yds Avg In Lg B Hentrich .68 2886 42.4 9 28 65 0 Packers .68 2886 42.4 9 28 65 0 Opponents .90 3876 43.1 4 15 63 1 Pior .58 16 875 15.1 92t 3 3 7 70 0
Sacked/Yards Lost. .40/241 37/202 Gross Yards. .3938 2942 Att./Completions .548/328 544/283 Completion Pct. .59.9 52.0 Had Intercepted .13 26 Punts/Average .68/42.4 90/43.1 Net Punting Avg .68/36.3 90/32.5 Penalties/Yards .92/714 107/797 Fumbles/Ball Lost .33/11 25/13 Touchdowns .56 19 Rushing .9 7 Passing .39 12 Returns .8 0 By Quarter Q1 Q2 Q3 Q4 OT Pts Packers 76 125 136 116 3 456 Opponents 32 96 25 57 0 210 Primary Starters WR A.Freeman LT *G.Brown NT Gi.Brown LG F.Winters RE S.Jones LG F.Winters RE S.Jones <td< td=""><td>Jackson. 40 Beebe 39 Levens 31 Bennett 31 Chmura 28 Henderson 27 R.Brooks 23 Mickens 18 Rison 13 *Mayes 6 Thomason 3 Packers 328 3 Opponents 25, G.Brr 1.0, Clavelle 0.5, B.W 37.0, Opponents 40.0 Passing Att Cmp Favre. 543 328 McMahon 4 53 McMahon 4 53 McMahon 39 McMark 39 Mc</td><td>505 12.6 51t 10 699 17.9 80t 4 226 7.3 49 5 176 5.7 25t 1 370 13.2 29 0 203 7.5 27 1 344 15.0 38 4 161 8.9 19 2 135 10.4 22t 1 95 7.3 12 0 46 7.7 12 2 45 15.0 24 0 1938 12.0 80t 39 1942 10.4 69 12 Butter 6.5, S.Dotson ans 3.0, Wilkins 3.0, but 1.0, *McKenzie Villiams 0.5, Packers * — rookie p Yds Cmp% Yds 5 3899 59.9 7.1 3 39 75.0 9.7</td><td> Packers</td></td<>	Jackson. 40 Beebe 39 Levens 31 Bennett 31 Chmura 28 Henderson 27 R.Brooks 23 Mickens 18 Rison 13 *Mayes 6 Thomason 3 Packers 328 3 Opponents 25, G.Brr 1.0, Clavelle 0.5, B.W 37.0, Opponents 40.0 Passing Att Cmp Favre. 543 328 McMahon 4 53 McMahon 4 53 McMahon 39 McMark 39 Mc	505 12.6 51t 10 699 17.9 80t 4 226 7.3 49 5 176 5.7 25t 1 370 13.2 29 0 203 7.5 27 1 344 15.0 38 4 161 8.9 19 2 135 10.4 22t 1 95 7.3 12 0 46 7.7 12 2 45 15.0 24 0 1938 12.0 80t 39 1942 10.4 69 12 Butter 6.5, S.Dotson ans 3.0, Wilkins 3.0, but 1.0, *McKenzie Villiams 0.5, Packers * — rookie p Yds Cmp% Yds 5 3899 59.9 7.1 3 39 75.0 9.7	Packers
Sacked/Yards Lost. 40/241 37/202 Gross Yards.	Jackson. 40 Beebe 39 Levens 31 Bennett 31 Chmura 28 Henderson 27 R.Brooks 23 Mickens 18 Rison 13 *Mayes 6 Thomason 3 Packers 328 3 Opponents 25, G.Brr 1.0, Clavelle 0.5, B.W 37.0, Opponents 40.0 Passing Att Cmp Favre. 543 328 McMahon 4 53 McMahon 4 53 McMahon 39 McMark 39 Mc	505 12.6 51t 10 699 17.9 80t 4 226 7.3 49 5 176 5.7 25t 1 370 13.2 29 0 203 7.5 27 1 344 15.0 38 4 161 8.9 19 2 135 10.4 22t 1 95 7.3 12 0 46 7.7 12 2 45 15.0 24 0 1938 12.0 80t 39 1942 10.4 69 12 Butler 6.5, S.Dotson ans 3.0, Wilkins 3.0, wilkins 3.0, Wilkins 3.0, wilkins 3.0, Wilkins 3.0, wilkins 0.5, Packers * — rookie * — rookie * — rookie * — rookie * — rookie * — rookie * — rookie * — rookie * — rookie * — rookie	Packers 26 524 20.2 90t 3 Opponents 13 98 7.5 41 0 Punting No Yds Avg IP In Lg B Hentrich 68 2886 42.4 9 28 65 0 Packers 68 286 42.4 9 28 65 0 Opponents 90 3876 43.1 4 15 63 1 Punt Returns Ret FC Vds Avg Long TD Howard 58 16 875 15.1 92t 3 Prior 0 1 0 0 0 0 0 Packers 58 16 875 15.1 92t 3 Opponents 29 15 237 8.2 26 0 Kickoff Return No <th< td=""></th<>

59.9 52.0

7.19 39 7.1 13 2.4 80t 40/241 95.7 5.41 12 2.2 26 4.8 69 37/202 55.4

VETERANS

13-3-0, .813, FIRST, NFC CENTRAL

Attend Site 60,766 LF

66,803 VS

60,075 LF

60,115 LF

60,100 LF

59,972 FS

60,126 LF

60,093 LF

60,111 LF

60,928 RCA

62,212 SF

78,110 PSD

Starting QB Temp

73

78

70

59

dome

75

73

52

35

42

dome

22

B.Favre

B.Favre

B.Favre

B.Favre

B.Favre

B.Favre

B.Favre

B.Favre

B.Favre

B.Favre

B.Favre

B.Favre

Head Coach: Mike Holmgren GB	Орр
S 1 Chicago Bears	24
S 7 @ Philadelphia EaglesL 9	10
S 14 Miami Dolphins	18
S 21 Minnesota Vikings W 38	32
S 28 @ Detroit LionsL 15	26
0 5 Tampa Bay BuccaneersW 21	16
0 12 @ Chicago Bears	23
0 27 @ New England Patriots W 28	10
N 2 Detroit Lions W 20	10
N 9 St. Louis Rams W 17	7
N 16 @ Indianapolis Colts 38	41
N 23 Dallas Cowboys	17
D 1 @ Minnesota Vikings W 27	11
D 7 @ Tampa Bay BuccaneersW 17	6
D 14 @ Carolina Panthers W 31	10
D 20 Buffalo Bills	21
422	282
Home: 8-0 (481,494) Away: 5-3 (536,43	00)
NFC Divisional Playoff	_
J 4 Tampa Bay BuccaneersW 21	7
NFC Championship	
J 11 @ San Francisco 49ersW 23	10
Super Bowl XXXII	
J 25 Denver Broncos (@ San Diego)L 24	31
GB Opp	Rus
Total First Downs 325 288	Lev
Rushing	Fav
Passing	Hay
Penalty31 27	Her
Third Downs 80/202 77/232	R.B
Efficiency 39.6 33.2	Fre
Fourth Downs 5/5 12/24	
	Bor
Efficiency 100.0 50.0	
	Bor
Efficiency 100.0 50.0	Bor Ped
Efficiency	Bor Ped Pad
Efficiency 100.0 50.0 Possession Avg. 30:05 29:55 Total Net Yards .5614 4827 Avg. Per Game 350.9 301.7	Bor Ped Pad
Efficiency 100.0 50.0 Possession Avg. 30:05 29:55 Total Net Yards .5614 4827 Avg. Per Game 350.9 301.7 Total Plays .1008 1047	Pec Pac Op
Efficiency 100.0 50.0 Possession Avg. 30:05 29:55 Total Net Yards .5614 4827 Avg. Per Game .350.9 301.7 Total Plays .1008 1047 Avg. Per Play .5.6 4.6	Pec Pac Op
Efficiency 100.0 50.0 Possession Avg. 30:05 29:55 Total Net Yards 5614 4827 Avg. Per Game 350.9 301.7 Total Plays 1008 1047 Avg. Per Play 5.6 4.6 Net Yards Rushing 1909 1876	Ped Pad Op
Efficiency 100.0 50.0 Possession Avg. 30:05 29:55 Total Net Yards .5614 4827 Avg. Per Game 350.9 301.7 Total Plays .1008 1047 Avg. Per Play .56 4.6 Net Yards Rushing .1903 1876 Avg. Per Game .119.3 117.3	Pec Pac Op NF Gr
Efficiency 100.0 50.0 Possession Avg. 30:05 29:55 Total Net Yards .5614 4827 Avg. Per Game. 350.9 301.7 Total Plays. .1008 1047 Avg. Per Play .5.6 4.6 Net Yards Rushing .1999 1876 Avg. Per Game. .119.3 117.3 Total Rushes .459 443	Pec Pac Op NF Gr Tar De
Efficiency 100.0 50.0 Possession Avg. 30:05 29:55 Total Net Yards 5614 4827 Avg. Per Game 350.9 301.7 Total Plays 1008 1047 Avg. Per Play 5.6 4.6 Net Yards Rushing 1909 1876 Avg. Per Game 119.3 117.3 Total Rushes 459 443 Net Yards Passing 3705 2951	Pec Pac Op NF Gr Tar Def
Efficiency 100.0 50.0 Possession Avg 30:05 29:55 Total Net Yards .5614 4827 Avg. Per Game 350.9 301.7 Total Plays .1008 1047 Avg. Per Play .56 4.6 Net Yards Rushing .1909 1876 Avg. Per Game .119.3 117.3 Total Rushes .459 443 Net Yards Passing .3705 2951 Avg. Per Game .231.6 184.4	Pec Pac Op NF Gr Tar Def
Efficiency 100.0 50.0 Possession Avg. 30:05 29:55 Total Net Yards .5614 4827 Avg. Per Game 350.9 301.7 Total Plays .1008 1047 Avg. Per Play .56 4.6 Net Yards Rushing .1909 1876 Avg. Per Game .119.3 117.3 Total Rushes .459 443 Net Yards Passing .3705 2951 Avg. Per Game .231.6 184.4 Sacked/Yards Lost .26/191 41/274	Pec Pac Op NF Gr Tar Dei Mir Chi
Efficiency 100.0 50.0 Possession Avg. 30:05 29:55 Total Net Yards 5614 4827 Avg. Per Game 350.9 301.7 Total Plays 1008 1047 Avg. Per Play 5.6 4.6 Net Yards Rushing 1909 1876 Avg. Per Game 119.3 117.3 Total Rushes 459 443 Net Yards Passing 3705 2951 Avg. Per Game 231.6 184.4 Sacked/Yards Lost 26/191 41/274 Gross Yards 3896 3225	Pec Pac Op NF Gr Tar Dei Mii Chi
Efficiency 100.0 50.0 Possession Avg. 30:05 29:55 Total Net Yards 5614 4827 Avg. Per Game 350.9 301.7 Total Plays 1008 1047 Avg. Per Play 5.6 4.6 Net Yards Rushing 1909 1876 Avg. Per Game 119.3 117.3 Total Rushes .459 443 Net Yards Passing 3705 2951 Avg. Per Game 231.6 184.4 Sacked/Yards Lost 26/191 41/274 Gross Yards 3896 3225 Att./Completions 523/309 563/288	Pec Pac Op NF Gr Tar Dei Mir Chi
Efficiency 100.0 50.0 Possession Avg. 30:05 29:55 Total Net Yards .5614 4827 Avg. Per Game. 350.9 301.7 Total Plays. .1008 1047 Avg. Per Play .56 4.6 Net Yards Rushing .1909 1876 Avg. Per Game. .119.3 117.3 Total Rushes .459 443 Net Yards Passing .3705 2951 Avg. Per Game. .231.6 184.4 Sacked/Yards Lost .26/191 41/274 Gross Yards .3896 3225 Att./Completions 523/309 563/288 Completion Pct .59.1 51.2	Pec Pac Op NF Gr Tar Dei Mii Chi
Efficiency 100.0 50.0 Possession Avg. 30:05 29:55 Total Net Yards .5614 4827 Avg. Per Game .350.9 301.7 Total Plays .1008 1047 Avg. Per Play .5.6 4.6 Net Yards Rushing .1909 1876 Avg. Per Game .19.3 117.3 Total Rushes .459 443 Net Yards Passing .3705 2951 Avg. Per Game .231.6 184.4 Sacked/Yards Lost .26/191 41/274 Gross Yards .3896 3225 Att./Completions .523/309 563/288 Completion Pct .59.1 51.2 Had Intercepted .16 21	Reception Borner Per Per Per Per Per Per Per Per Per P
Efficiency 100.0 50.0 Possession Avg. 30:05 29:55 Total Net Yards 5614 4827 Avg. Per Game 350.9 301.7 Total Plays 1008 1047 Avg. Per Play 5.6 4.6 Net Yards Rushing 1909 1876 Avg. Per Game 119.3 117.3 Total Rushes 459 443 Net Yards Passing 3705 2951 Avg. Per Game 231.6 184.4 Sacked/Yards Lost 26/191 41/274 Gross Yards 3896 3225 Att./Completions 523/309 563/288 Completion Pct 59.1 51.2 Had Intercepted 16 21 Punts/Average 75/45.0 90/42.5	Peccond Peccod Peccond Peccond Peccond Peccond Peccond Peccond Peccond Peccond
Efficiency 100.0 50.0 Possession Avy 30:05 29:55 Total Net Yards 5614 4827 Avg. Per Game 350.9 301.7 Total Plays 1008 1047 Avg. Per Play .56 4.6 Net Yards Rushing .1909 1876 Avg. Per Game .119.3 117.3 Total Rushes .459 443 Net Yards Passing .3705 2951 Avg. Per Game .231.6 184.4 Sacked/Yards Lost .26/191 41/274 Gross Yards .3896 3225 Att./Completions .523/309 563/288 Completion Pct .59.1 51.2 Had Intercepted .16 21 Punts/Average .75/45.0 90/36.6	Born Pecc Pacc Opp NF Gr Tan Det Min Chi
Efficiency 100.0 50.0 Possession Avg. 30:05 29:55 Total Net Yards .5614 4827 Avg. Per Game 350.9 301.7 Total Plays .1008 1047 Avg. Per Play .56 4.6 Net Yards Rushing .1909 1876 Avg. Per Game .119.3 117.3 Total Rushes .459 443 Net Yards Passing .3705 2951 Avg. Per Game .231.6 184.4 Sacked/Yards Lost .26/191 41/274 Gross Yards .3896 3225 Att./Completions 523/309 563/288 Completion Pct .59.1 51.2 Had Intercepted .16 21 Punts/Average .75/45.0 90/42.5 Net Punting Avg .75/36.0 90/36.6 Penalties/Yards .93/718 114/945	Born Pecc Pacc Opp MF Gr Tan Det Min Chi Free R.B Lev Herr Max Tho
Efficiency 100.0 50.0 Possession Avg. 30:05 29:55 Total Net Yards 5614 4827 Avg. Per Game 350.9 301.7 Total Plays 1008 1047 Avg. Per Play 5.6 4.6 Net Yards Rushing 1909 1876 Avg. Per Game 119.3 117.3 Total Rushes 459 443 Net Yards Passing 3705 2951 Avg. Per Game 231.6 184.4 Sacked/Yards Lost 26/191 41/274 Gross Yards 3896 3225 Att./Completions 523/309 563/288 Completion Pct 59.1 51.2 Had Intercepted 16 21 Punts/Average .75/45.0 90/42.5 Net Punting Avg .75/36.0 90/36.6 Penalties/Yards .93/718 114/945 Fumbles/Ball Lost .24/16 25/11	Pec Pac Opp NF Gr Tar Dei Min Chi Res Res Chr Max Tho Bee
Efficiency 100.0 50.0 Possession Avy 30:05 29:55 Total Net Yards 5614 4827 Avg. Per Game 350.9 301.7 Total Plays 1008 1047 Avg. Per Play .56 4.6 Net Yards Rushing 1909 1876 Avg. Per Game 119.3 117.3 Total Rushes .459 443 Net Yards Passing .3705 2951 Avg. Per Game 231.6 184.4 Sacked/Yards Lost .26/191 41/274 Gross Yards .3896 3225 Att./Completions .523/309 563/288 Completion Pet .59.1 51.2 Had Intercepted .16 21 Punts/Average .75/36.0 90/36.6 Penalities/Yards .93/718 114/945 Fumbles/Ball Lost .24/16 25/11 Touchdowns .50 30	Born Pecc Pacc Opp Pacc Pacc Opp Pacc Pacc Pacc Pacc Pacc Pacc Pacc Pa
Efficiency 100.0 50.0 Possession Avy 30:05 29:55 Total Net Yards .5614 4827 Avg. Per Game .350.9 301.7 Total Plays .1008 1047 Avg. Per Play .56 4.6 Net Yards Rushing .1909 1876 Avg. Per Game .119.3 117.3 Total Rushes .459 443 Net Yards Passing .3705 2951 Avg. Per Game .231.6 184.4 Sacked/Yards .2879 147274 Gross Yards .3896 3225 Att./Completions .523/309 563/288 Completion Pct .59.1 51.2 Had Intercepted .16 21 Punts/Average .75/45.0 90/36.6 Penalties/Yards .93/718 114/945 Fumbles/Ball Lost .24/16 25/11 Touchdowns .50 30 Rushing .9 16	Borpec Pac Opp NF Gr Tar Det Mini Chi Erec Chr May Thouse Bee T.D Sch
Efficiency 100.0 50.0 Possession Avg. 30:05 29:55 Total Net Yards 5614 4827 Avg. Per Game 350.9 301.7 Total Plays 1008 1047 Avg. Per Play 5.6 4.6 Net Yards Rushing 1909 1876 Avg. Per Game 119.3 117.3 Total Rushes 459 443 Net Yards Passing 3705 2951 Avg. Per Game 231.6 184.4 Sacked/Yards Lost 26/191 41/274 Gross Yards 3896 3225 Att/Completions 523/309 563/288 Completion Pct 59.1 51.2 Had Intercepted 16 21 Punts/Average 75/45.0 90/42.5 Net Punting Avg 75/36.0 90/36.6 Penalties/Yards 39/718 114/945 Fumbles/Ball Lost 24/16 25/11 Touchdowns 50 30 Rushi	Born Pecc Pacc Pacc Pacc Pacc Pacc Pacc Pacc
Efficiency 100.0 50.0 Possession Avy 30:05 29:55 Total Net Yards .5614 4827 Avg. Per Game .350.9 301.7 Total Plays .1008 1047 Avg. Per Play .56 4.6 Net Yards Rushing .1909 1876 Avg. Per Game .119.3 117.3 Total Rushes .459 443 Net Yards Passing .3705 2951 Avg. Per Game .231.6 184.4 Sacked/Yards .2879 147274 Gross Yards .3896 3225 Att./Completions .523/309 563/288 Completion Pct .59.1 51.2 Had Intercepted .16 21 Punts/Average .75/45.0 90/36.6 Penalties/Yards .93/718 114/945 Fumbles/Ball Lost .24/16 25/11 Touchdowns .50 30 Rushing .9 16	Born Pecc Pacc Pacc Pacc Pacc Pacc Pacc Pacc
Efficiency 100.0 50.0 Possession Avg. 30:05 29:55 Total Net Yards 5614 4827 Avg. Per Game 350.9 301.7 Total Plays 1008 1047 Avg. Per Play 5.6 4.6 Net Yards Rushing 1909 1876 Avg. Per Game 119.3 117.3 Total Rushes 459 443 Net Yards Passing 3705 2951 Avg. Per Game 231.6 184.4 Sacked/Yards Lost 26/191 41/274 Gross Yards 3896 3225 Att/Completions 523/309 563/288 Completion Pct 59.1 51.2 Had Intercepted 16 21 Punts/Average 75/45.0 90/42.5 Net Punting Avg 75/36.0 90/36.6 Penalties/Yards 39/718 114/945 Fumbles/Ball Lost 24/16 25/11 Touchdowns 50 30 Rushi	Born Pecc Pacc Opple NF Gr Tar Del Mill Chir Chir May Thou Beec T. D. Sch Hay Mid Pacc Pacc Pacc Pacc Pacc Pacc Pacc Pac
Efficiency 100.0 50.0 Possession Avg. 30:05 29:55 Total Net Yards 5614 4827 Avg. Per Game 350.9 301.7 Total Plays 1008 1047 Avg. Per Play 5.6 4.6 Net Yards Rushing 1909 1876 Avg. Per Game 119.3 117.3 Total Rushes 459 443 Net Yards Passing 3705 2951 Avg. Per Game 231.6 184.4 Sacked/Yards Lost 26/191 41/274 Gross Yards 3896 3225 Att./Completions 523/309 563/288 Completion Pct 59.1 51.2 Had Intercepted 16 21 Punts/Average 75/36.0 90/36.6 Penalties/Yards 93/718 114/945 Fumbles/Ball Lost 24/16 25/11 Touchdowns 50 30 Rushing 9 16 Passing 35 10 Returns 6 4 <t< td=""><td>Born Pecc Pacc Pacc Pacc Pacc Pacc Pacc Pacc</td></t<>	Born Pecc Pacc Pacc Pacc Pacc Pacc Pacc Pacc
Efficiency 100.0 50.0 Possession Avg. 30:05 29:55 Total Net Yards 5614 4827 Avg. Per Game 350.9 301.7 Total Plays 1008 1047 Avg. Per Play 5.6 4.6 Net Yards Rushing 1909 1876 Avg. Per Game 119.3 117.3 Total Rushes 459 443 Net Yards Passing 3705 2951 Avg. Per Game 231.6 184.4 Sacked/Yards Lost 26/191 41/274 Gross Yards 3896 3225 Att/Completions 523/309 563/288 Completion Pct 59.1 51.2 Had Intercepted 16 21 Punts/Average 75/45.0 90/42.5 Net Punting Avg 75/36.0 90/36.6 Penalties/Yards 39/718 114/945 Fumbles/Ball Lost 24/16 25/11 Touchdowns 50 30 Rushi	Born Pecc Pacc Opple NF Gr Tar Del Mill Chir Chir May Thou Beec T. D. Sch Hay Mic Pacc Pacc Pacc Pacc Pacc Pacc Pacc Pa

By Quarter	Q1	Q2	Q3	Q4	OT	Pts
Packers	82	151	87	102	0	422
Opponents	48	78	56	100	0	282

Pri	mary Starte	ers	
WR	A.Freeman	LE	R.White
LT	*R.Verba	NT	G.Brown
LG	A.Taylor	DT	S.Dotson
C	F.Winters	RE	G.Wilkins
RG	A.Timmerman	LOLB	S.Joyner
RT	E.Dotson	MLB	B.Harris
TE	M.Chmura	ROLB	B.Williams
WR	R.Brooks	LCB	T.Williams
QB	B.Favre	RCB	D.Evans
RB	D.Levens	SS	L.Butler
FB	W.Henderson	FS	E.Robinson

7 7 1 1 2 43	11 6 10 21 282 6)	64,001 73,523 70,887 60,108 1,017,930	B.F B.F	avre avre avre avre	5	me 66 90 11	
1	7	60,327	LF	B.F	avre	2	!8
3	10	68,987	СР	B.F	avre	5	6
4	31	68,912	QS	B.F	avre	6	7
	Favro Hayo Heno R.Br Free! Bono Pede Pacl Opp	den	.58 .32 .31 2 1 3 .459 443 <u>W</u> 13	187 148 113 19 14 -3 -4 1909 1876	4.4 3.2 4.6 3.6 9.5 14.0 -1.0 -1.3 4.2 4.2	16 21 15 15 14 -1 -1 52t 68t	7 1 1 0 0 0 0 9 16 OP 282 263 306
	Min	oit nesota ago	.9	7 0	.563 .563 .250	354 263	359 421
	Free	eiving man ooks		<u>Yds</u> 1243 1010	15.3	Long 58t 48	12 7

Sacks: White 11.0, S.Dotson 5.5, Wilk 5.5, Brown 3.0, Butler 3.0, Joyner 3 Robinson 2.5, McKenzie 1.5, Evans 1 Harris 1.0, "Smith 1.0, Bx.Williams 1 Packers 41.0, Opponents 26.0	3.0, 1.0,
Packers 41.0, Opponents 26.0	

*	_	rookie

7.0 56

9.0 25

27

8 7

2t 1 74 35

62 10

0

0

370

367

417 11.0 32t 6

290 16.1

115 12.8

28 14.0 23 0

28 14.0 26 1

15 7.5

11 5.5

Levens 53 Henderson 41

Chmura.....38 Mayes.....18

Thomason.....9

Beebe 2

T.Davis 2

Schroeder 2

Hayden 2

Mickens 1 2 2.0 Packers 309 3896 12.6

Opponents...288 3225 11.2

Scoring	TD		_					PTS
*Longwell	0	0	0		48/48	24/30		
Levens	12	7	5	0			0	74
Freeman	12	0	12	0			0	72
R.Brooks	7	0	7	0			0	42
Chmura	6	0	6	0			0	36
*Sharper	3	0	0	3			0	18
T.Davis	2	0	1	1			0	12
Wilkins	2	0	0	2			0	12
Favre	1	1	0	0			0	6
Hayden	1	1	0	0			0	6
Henderson	1	0	1	0			0	6
Mickens	1	0	1	0			0	6
Schroeder	1	0	1	0			0	6
Thomason	1	0	1	0			0	6
Packers	50	9	35	6	48/48	24/30	0	422
Opponents	30	16	10	4	18/18	24/30	0	282
2-Pt. Con	ver	sic	ons	s: L	evens	. Packe	ers	1-2
Opponents						,		

Field Goals 1-19 20-29 30-39 40-49 50+ *Longwell . . 4/4 7/8 10/13 2/4 1/1 Packers 4/4 7/8 10/13 2/4 1/1 Opponents . . 0/0 7/8 8/10 8/11 1/1 Longwell: (38G,36G,29G)(22G,18G,27G, 28N)(26G,24G,39G)(34G)(36G,19G,50G) (47B)(37G)()(23G,44G)(44G)(18G) (34N,32G)(30G,35N,19G)(31B,27G)(31G) (45N,35G)

Opponents: (42G)(48N,32G)(24G,31G, 22G,34G)(22N,31G)(53G,44G,22G,39G) (23G)(41G)(38G)(34G)(37B,36N)(42G, 42N,41G,35G,20G)(29G)(42G,44N)(24G, 48G)(43G)()

,(,(,						
Interceptions	N	0 '	/ds	Avg	Long	TD
Butler		5	4	0.8	2	0
Prior		4	72	18.0	49	0
Evans		3	33	11.0	27	0
*Sharper		2	70	35.0	50t	2
B.Williams		2	30	15.0	25	0
Wilkins		1	77	77.0	77t	1
Robinson		1	26	26.0	26	0
Mullen		1	17	17.0	17	0
Harris		1	0	0.0	0	0
T.Williams		1	0	0.0	0	0
Packers	. 2	1	329	15.7	77t	3
Opponents	. 1	6	305	19.1	52t	3
Punting No	١ (/ds	Ava	тв	In La	В
Hentrich 75						
Packers 75	3	378	45.0	21	26 65	0
Opponents . 90	3	828	42.5	1	29 59	1
Punt Returns F	Ret	FC	Yds	Ava	Long	TD
Schroeder	33	8	342	10.4	46	0
Mayes	14	3	141	10.1	26	0
*Sharper		3	32	4.6	23	0
Preston		0	0	0.0	0	0
Prior	.1	3	0	0.0	0	0
Packers	56	17	515	9.2	46	0
Opponents	32	15	255	8.0	38	0

Kickoff Returns No	Yds	Avg	Long	TD
Schroeder 24	562	23.4	40	0
Preston 7	211	30.1	43	0
Beebe 6	134	22.3	39	0
Hayden 6	141	23.5	35	0
Darkins 4	68	17.0	20	0
Mickens1	0	0.0	0	0
*Sharper1	3	3.0	3	0
Packers 49	1119	22.8	43	0
Opponents78	1599	20.5	49	0

Passing Att	Cmp	Yds	Cmp%	Yds/Att	TD	TD%	Int	Int%	LG	Sck/Yds	Rtng
Favre 513	304	3867	59.3	7.54	35	6.8	16	3.1	74	25/176	92.6
Bono 10	5	29	50.0	2.90	0	0.0	0	0.0	14	1/15	56.3
Packers 523	309	3896	59.1	7.45	35	6.7	16	3.1	74	26/191	91.9
Opponents . 563	288	3225	51.2	5.73	10	1.8	21	3.7	62	41/274	59.0

11-	5-0,	.68	88,	SECON	D, I	NFC	CEN	TR/	AL
Head Coach: Mike Holmgren		GR	Орр	Attend	Site	Start	ing QB	Tem	n III
S 6 Detroit Lions	W		19	60.102	LF	B.Fa		81	
S 13 Tampa Bay Buccaneers			15	60,124	LF	B.Fa		75	
S 20 @ Cincinnati Bengals		13	6	56,346	CF	B.Fa	ıvre	81	
S 27 @ Carolina Panthers		37	30	69.723	ES	B.Fa	ıvre	83	3
0 5 Minnesota Vikings	L	24	37	59,849	LF	B.Fa	ıvre	58	3
0 15 @ Detroit Lions	L	20	27	77,932	PSD	B.Fa	ıvre	don	ne
0 25 Baltimore Ravens	W	28	10	59,860	LF	B.Fa	ıvre	56	6
N 1 San Francisco 49ers	W	36	22	59,794	LF	B.Fa	ıvre	50)
N 9 @ Pittsburgh Steelers	L	20	27	60,507	TRS	B.Fa	ıvre	50)
N 15 @ New York Giants	W	37	3	76,272	GS	B.Fa	ıvre	59)
N 22 @ Minnesota Vikings	L	14	28	64,471	MD	B.Fa	ıvre	don	ne
N 29 Philadelphia Eagles	W	24	16	59,862	LF	B.Fa	ıvre	60)
D 7 @ Tampa Bay Buccaneers.	L	22	24	65,497	RJS	B.Fa	ıvre	72	2
D 13 Chicago Bears	13 Chicago BearsW			59,813	LF	B.Fa	ıvre	42	2
D 20 Tennessee Oilers			22	59,888	LF	B.Fa	ıvre	29)
D 27 @ Chicago Bears	W	16	13	58,393	SF	B.Fa	ıvre	39)
		408	319	1.008.433					
Home: 7-1 (479,292) Away: 4				.,,					
NFC Wild Card Playoff	(-	- ,	,						
J 3 @ San Francisco 49ers	L	27	30	66,506	3CP	B.Fa	ıvre	61	
GB	Op	р		shing	No	Yds	Avg	Long	TD
Total First Downs 329	24	6		mes		386	4.2	13	1
Rushing	_	7		ens		378	3.3	50	1
Passing	16	-	Jer	vey	. 83	325	3.9	16	1
Penalty26		3		larris		228	2.9	14	1
Third Downs 99/218	92/23			re		133	3.3	35	1
Efficiency 45.4	39	-		nderson		70	3.0	9	2
		7		eman		5	1.7	10	0
Efficiency 38.5	29			ir		3	1.5	2	0
Possession Avg 31:37 28:2				oks		2	2.0	2	0
Total Net Yards 5636 45				lerson		-4	-0.5	1	0
Avg. Per Game 352.3	281.			kers			3.4	50	7
Total Plays1061	98	-	Op	ponents	390	1442	3.7	73t	7

46

1442

90.1

390 3065

191.6

3401

13

94/828

20/10

36

7

0 319

R.White

G.Brown

S.Dotson *V.Holliday

G.Koonce

B.Williams

T.Williams

D.Sharper

L.Butler

C.Newsome

50/336

Avg. Per Play 5.3

Avg. Per Game. 95.4

Total Rushes 447

Sacked/Yards Lost. . . 39/230

Gross Yards......4340

Fumbles/Ball Lost . . . 27/11

Touchdowns......46

Returns 6 By Quarter Q1 Q2 Q3 Q4 OT Pts

R.Verba NT

M.Rivera DT

F.Winters

E.Dotson

R.Brooks

B.Favre

M.Chmura

T.Jervey (5)

D.Levens (4)

D.Holmes (4) R.Harris (3) W.Henderson

RG A.Timmerman

Opponents

WR

QB

Primary Starters A.Freeman LE

107 89 73 139

70 100 57 92

RE

LOLB

MLB

ROLB

LCB

RCB

SS

Att./Completions . . . 575/361 540/296 Completion Pct..... 62.8 Had Intercepted 23

Punts/Average 65/42.9 90/43.6 Net Punting Avg. 65/37.1 90/37.2 Penalties/Yards 88/681

Net Yards Passing ...4110 Avg. Per Game. 256.9

Net Yards Rushing . . . 1526

Rushing No	Yds	Avg	Long	TD
Holmes 93	386	4.2	13	1
Levens 115	378	3.3	50	1
Jervey 83	325	3.9	16	1
R.Harris 79	228	2.9	14	1
Favre 40	133	3.3	35	1
Henderson 23	3 70	3.0	9	2
Freeman 3	3 5	1.7	10	0
Blair	2 3	1.5	2	0
Brooks	1 2	2.0	2	0
Pederson 8	3 -4	-0.5	1	0
Packers 447	7 1526	3.4	50	7
Opponents390	1442	3.7	73t	7

NFC Central	W	ᆫ	1	PCt	Pts	OP
Minnesota	. 15	1	0	.938	556	296
Green Bay.	11	5	0	.688	408	319
Tampa Bay	8	8	0	.500	314	295
Detroit	5	11	0	.313	306	378
Chicago	4	12	0	.250	276	368
Receiving	N	0	Yd	s Ave	Lor	ig TD
Freeman	8	4	142	4 17.0	84	t 14
Chmura	4	7	55	4 11 8	8 25	t 4

Chmura47	554	11.8	25t	4
Henderson 37	241	6.5	15	1
Schroeder 31	452	14.6	46	1
Brooks 31	420	13.5	30t	3
Mayes 30	394	13.1	33t	3
Levens 27	162	6.0	17	0
Holmes 19	179	9.4	24	0
T.Davis 18	250	13.9	60t	7
R.Harris 10	68	6.8	12	0
Thomason9	89	9.9	22	0
Jervey 9	33	3.7	11	0
*Bradford 3	27	9.0	18	0
Preston 2	23	11.5	13	0
Blair 2	13	6.5	10	0
Copeland2	11	5.5	12	0
Packers 361	4340	12.0	84t	33
Opponents296	3401	11.5	68t	23

Sacks:	White	16.	.0, *1	Hollid	ay	8.0,
McKenzie	8.0, E	Butler	4.0,	Book	ær	3.0,
S.Dotson 3	3.0, B.H	larris	2.0, B	.Willia	ams	2.0,
Koonce 1.	0, Lyon	1.0,	Terrell	1.0,	*Wa	addy
1.0, Packe	rs 50.0,	Oppo	onents	39.0		
				*	rool	rio

Passing Att	Cmp	Yds	Cmp%	Yds/Att	TD	TD%	Int	Int%	LG	Sck/Yds	Rtng
Favre 551	347	4212	63.0	7.64	31	5.6	23	4.2	84t	38/223	87.8
Pederson24	14	128	58.3	5.33	2	8.3	0	0.0	29	1/7	100.7
Packers 575	361	4340	62.8	7.55	33	5.7	23	4.0	84t	39/230	88.3
Opponents . 540	296	3401	54.8	6.30	23	4.3	13	2.4	68t	50/336	78.2

Field Goals 1-19 20-29 30-39 40-49 50+ Longwell . . . 1/1 6/6 13/15 9/10 0/1 Packers 1/1 6/6 13/15 9/10 0/1 Opponents. .2/2 8/8 6/7 6/9 1/1 Longwell: (32G)(38G,27G,20G)(30G,35G) (41G)(40G)(28G,40G)()(26G,45G)(51N, 42G,37G)(39N,39G,24G,31G,48N)()(33G) (33G,36G,35G)(35G,43G,40G,24G)(38G, 40G,40G)(39N,18G) Opponents: (47G,43G)()(37G,19G)(42G,

TD Ru Pa Rt PAT

14 014 0

7 0 7 0

4 0 4 0

3 0 3 0

3 0 3 0

3 0 0 3

2 0 0 2

1 0 0 1

1 1 0 0

1 1 0 0

1 1 0 0

1 1 0 0

1 1 0 0

Packers 46 7 33 6 41/43 29/33 1 408 Opponents 36 7 23 6 28/30 23/27 0 319 2-Pt. Conversions: Freeman, Packers 1-3,

Henderson 3 2 1 0

Schroeder 1 0 1 0

0 0 0 0 41/43 29/33 0 128

Scoring Longwell

Freeman

T.Davis

Chmura

Brooks

Mayes

Preston

Butler

Favre

R.Harris

Holmes

Jervey

Levens

Opponents 3-6

McKenzie

FG S PTS

0 24

0 86

0 42

0 18

0 18

0 18

0 18

0 12

6

6 0

0 6

0 6

Λ 6

n 6

0 6

42G,56G)(33G,25G,19G)(25G,36G)(38G, 45N)(20G,47N)(45G,21G)(24G)(35G,29G) (34G)(38N,46G)()()(29G,48N,21G)

Interceptions No	Yds	Avg	Long	TD
T.Williams5	40	8.0	15	0
Butler 3	3	1.0	3	0
McKenzie1	33	33.0	33t	1
Newsome 1	26	26.0	26	0
Terrell 1	9	9.0	9	0
Prior 1	0	0.0	0	0
R.Smith 1	0	0.0	0	0
Packers 13	111	8.5	33t	1
Opponents23	312	13.6	58t	3

Punting N	0	Yds	Avg	TB	<u>In</u>	Lg	В
Landeta6	5	2788	42.9	7	30	72	0
Packers 6	5	2788	42.9	7	30	72	0
Opponents . 9	0	3920	43.6	8	17	62	0

Punt Returns Ret	FC	Yds	Avg	Long	TD
Preston44	17	398	9.0	71t	1
Schroeder 2	0	5	2.5	3	0
Mayes 1	0	9	9.0	9	0
Prior 1	4	0	0.0	0	0
Packers 48	21	412	8.6	71t	1
Opponents27	14	237	8.8	95t	1

Kickoff Returns No	Yds	Avg	Long	TD
Preston 57	1497	26.3	101t	2
*Bradford 2	33	16.5	24	0
McKenzie1	17	17.0	17	0
Packers 60	1547	25.8	101t	2
Opponents74	1807	24.4	101t	2

1999 8-8-0, .500, FOURTH, NFC CENTRAL

Head	Coach: Ray Rhodes	GB	Орр	Attend	Site	Starting QB	Temp
S 12	Oakland Raiders W	28	24	59,872	LF	B.Favre	67
S 19	@ Detroit LionsL	15	23	76,202	PSD	B.Favre	dome
S 26	Minnesota VikingsW	23	20	59,868	LF	B.Favre	82
0 10	Tampa Bay BuccaneersW	26	23	59,868	LF	B.Favre	58
0 17	@ Denver Broncos L	10	31	73,352	MHS	B.Favre	45
0 24	@ San Diego Chargers W	31	3	68,274	QS	B.Favre	78
N 1	Seattle Seahawks L	7	27	59,869	LF	B.Favre	47
N 7	Chicago BearsL	13	14	59,867	LF	B.Favre	51
N 14	@ Dallas Cowboys L	13	27	64,634	TxS	B.Favre	86
N 21	Detroit Lions W	26	17	59,869	LF	B.Favre	46
N 29	@ San Francisco 49ers W	20	3	68,304	3CP	B.Favre	58
D 5	@ Chicago BearsW	35	19	66,944	SF	B.Favre	42
D 12	Carolina Panthers L	31	33	59,869	LF	B.Favre	35
D 20	@ Minnesota Vikings L	20	24	64,203	MD	B.Favre	dome
D 26	@ Tampa Bay Buccaneers L	10	29	65,273	RJS	B.Favre	58
J 2	Arizona Cardinals W	49	24	59,818	LF	B.Favre	32
		357	341	1,026,086			

Home: 5-3 (478,900) Away: 3-5 (547,186)

	GB	Opp
Total First Downs .	314	304
Rushing	87	103
Passing	196	177
Penalty	31	24
Third Downs	. 77/209	87/223
Efficiency	36.8	39.0
Fourth Downs	2/9	8/20
Efficiency	22.2	40.0
Possession Avg	29:13	30:47
Total Net Yards	5419	5309
Avg. Per Game	338.7	331.8
Total Plays	1027	1040
Avg. Per Play	5.3	5.1
Net Yards Rushing	1519	1804
Avg. Per Game	94.9	112.8
Total Rushes	386	472
Net Yards Passing	3900	3505
Avg. Per Game		219.1
Sacked/Yards Lost	. 36/232	30/185
Gross Yards		3690
Att./Completions	605/344	538/304
Completion Pct	56.9	56.5
Had Intercepted	23	26
Punts/Average	.80/39.1	69/42.8
Net Punting Avg		69/36.8
Penalties/Yards		99/993
Fumbles/Ball Lost.	28/13	36/15
Touchdowns	40	39
Rushing	13	16
Passing	23	20

By Quarter	Q1	Q2	Q3	Q4	ОТ	Pts
Packers	44	123	73	117	0	357
Opponents	54	95	93	99	0	341

RE

MLB

LOLB

E.Dotson LCB *M.McKenzie

SS

G.Brown

S.Dotson

V.Holliday

G.Koonce

B.Williams

T.Williams

D.Sharper

L.Butler

B.Harris

J.Waddy

Primary Starters

B.Schroeder NT

R.Verba DT

M.Wahle

M.Wahle

M.Rivera

T.Davis RCB

B.Favre

D.Levens

W.Henderson V.Booker

A.Freeman

F.Winters ROLB

R.McKenzie

WR

RG

RT

OB

RB

Rushing No	0	Yds	Avg	Long	TD
Levens 27	9 .	1034	3.7	36	9
*Parker 3	6	184	5.1	26	2
Favre 2	8	142	5.1	20	0
*Mitchell 2	9	117	4.0	15	0
Henderson	7	29	4.1	10	2
Hasselbeck	6	15	2.5	13	0
Freeman	1	-2	-2.0	-2	0
Packers 38	6	1519	3.9	36	13
Opponents47	2 .	1804	3.8	51	16

W	L	Т	Pct	Pts	OP
11	5	0	.688	270	235
10	6	0	.625	399	335
. 8	8	0	.500	322	323
8	8	0	.500	357	341
. 6	10	0	.375	272	341
	11 10 .8	11 5 10 6 .8 8 8 8	11 5 0 10 6 0 .8 8 0 8 8 0	11 5 0 .688 10 6 0 .625 .8 8 0 .500 8 8 0 .500	W L T Pct Pts 11 5 0 .688 270 10 6 0 .625 399 .8 8 0 .500 322 8 8 0 .500 357 .6 10 0 .375 272

Receiving No	Yds	Avg	Long	TD
Freeman74	1074	14.5	51	6
Schroeder 74	1051	14.2	51	5
Levens 71	573	8.1	53	1
Bradford 37	637	17.2	74t	5
Henderson 30	203	6.8	22	1
T.Davis 20	204	10.2	33	2
Thomason14	140	10.0	22	2
*Mitchell 6	48	8.0	20	0
Chmura5	55	11.0	16	0
*Parker 4	15	3.8	7	0
Hall 3	33	11.0	13	0
*Driver 3	31	10.3	12	1
Jordan2	54	27.0	43	0
Crawford1	14	14.0	14	0
Packers 344	4132	12.0	74t	23
Opponents304	3690	12.1	88	20

Sacks: K.McKenzie 8.0, Holliday 6.0, Booker 3.5, S.Dotson 2.5, Lyon 2.0, B.Williams 2.0, Butler 1.0, Sharper 1.0, "Vinson 1.0, Waddy 1.0, "Hunt 0.5, Smith 0.5, Packers 30.0, Opponents 36.0

* - rookie

Scoring	TD	Ru	Pa	Rt	PAT	FG S	PTS
Longwell	0	0	0	0	38/38	25/30 0	113
Levens	10	9	1	0		C	60
Freeman	6	0	6	0		C	36
Bradford	5	0	5	0		C	32
Schroeder	5	0	5	0		C	30
Henderson	3	2	1	0		C	18
T.Davis	2	0	2	0		C	12
K.McKenzie	2	0	0	2		C	12
*Parker	2	2	0	0		C	12
Thomason	2	0	2	0		C	12
*Driver	1	0	1	0		C	6
*Edwards	1	0	0	1		C	6
*Mitchell	1	0	0	1		C	6
Packers	40	13	23	4	38/38	25/30 1	357
Opponents	39	16	20	3	35/35	24/31 0	341
2-Pt. Con	ver	sic	ons	s: E	Bradfor	d, Pack	ers 1-2,
Opponents	0-4						

Opponents: (47N,41G,48N)(48G)(34G, 22G)(41G,36G,36G)(20G,53N)(28G)(19G, 29G)(34N)(22N,44G,47G)(46G) (35G)(24G,23G,51N)(20G,37G)(42G) (49G,28G,33G)(23G,47N)

Interceptions No	Yds	Avg	Long	TD
*M.McKenzie6	4	0.7	4	0
*Edwards 4	26	6.5	26t	1
T.Williams 4	12	3.0	12	0
Sharper3	12	4.0	9	0
B.Williams2	60	30.0	60	0
*Vinson2	21	10.5	21	0
Butler 2	0	0.0	0	0
Smith 1	2	2.0	2	0
Lyon 1	0	0.0	0	0
Nelson1	0	0.0	0	0
Packers 26	137	5.3	60	1
Opponents23	338	14.7	95t	2

Punting No	Yds	Avg	TB	In	Lg	В
Aguiar 75	2954	39.4	4	20	64	0
*Hanson 4	157	39.3	0	0	44	0
Longwell 1	19	19.0	0	1	19	0
Packers 80	3130	39.1	4	21	64	0
Opponents . 69	2954	42.8	10	26	65	0

Punt Returns Ret	FC	Yds	Avg	Long	TD
Howard 12	7	93	7.8	20	0
*Edwards 10	4	90	9.0	45	0
Jordan5	2	29	5.8	13	0
*Mitchell 2	0	0	0.0	0	0
Packers 29	13	212	7.3	45	0
Opponents39	24	333	8.5	41	0

Kickoff Returns No	Yds	Avg	Long	TD
*Mitchell 21	464	22.1	88t	1
Howard 19	364	19.2	31	0
*Parker 15	268	17.9	40	0
Jordan6	95	15.8	22	0
Henderson2	23	11.5	16	0
R.McKenzie1	13	13.0	13	0
Schroeder 1	10	10.0	10	0
Sharper1	4	4.0	4	0
Packers 66	1241	18.8	88t	1
Opponents72	1565	21.7	91	0

Passing Att	Cmp	Yds	Cmp%	Yds/Att	TD	TD%	Int	Int%	LG	Sck/Yds	Rtng
Favre 595	341	4091	57.3	6.88	22	3.7	23	3.9	74t	35/223	74.7
Hasselbeck 10	3	41	30.0	4.10	1	10.0	0	0.0	19	1/9	77.5
Packers 605	344	4132	56.9	6.83	23	3.8	23	3.8	74t	36/232	74.8
Opponents . 538	304	3690	56.5	6.86	20	3.7	26	4.8	88	30/185	70.0

444

9-7-0, .5	63, THIRD, NFC	CENTRAL 2	2000
Head Coach: Mike Sherman GB	Opp Attend Site St 20 59,870 LF B 27 72,722 RWS B 3 59,869 LF B 3 69,568 SDV B 27 59,869 LF B 31 77,549 PSD B 28 59,870 LF B 28 73,740 PPS B	tarting QB Temp B. Favre 77 B. Favre 81 B. Favre 67 B. Favre 87 B. Favre 72 B. Favre 54 B. Favre 81	Scoring
N 6 Minnesota Vikings	20 65,621 RJS B 24 59,869 LF B 31 73,295 ES B 6 66,944 SF B 28 64,183 MD B 14 59,692 LF B 323 1,042,369	50 50 50 50 50 50 50 50	Henderson
Home: 6-2 (478,747) Away: 3-5 (563,6)	Rushing No Yd		Longwell 0/0 Packers 0/0 Opponents 1/1
Total First Downs .315 284 Rushing .88 84 Passing .197 186 Penalty .30 14 Third Downs .85/218 82/224 Efficiency .39.0 36.6 Fourth Downs .7/12 7/11 Efficiency .58.3 63.6 Possession Avg .30/46 29:14 Total Net Yards .5321 5069 Avg. Per Game .332.6 316.8 Total Plays .51 5.0 Net Yards Rushing .1643 1618 Avg. Per Game .102.7 101.1 Total Rushes .404 417 Net Yards Passing .3678 3451 Avg. Per Game .229.9 215.7 Sacked/Yards Lost .34/238 38/244 Gross Yards .3916 3695 Att./Comp .600/348 557/307 Completion Pct .58.0 55.1	Green 263 117 Levens 77 22 Favre 27 10 Parker 18 8 Henderson 2 1 Rossum 1 1 Schroeder 2 1 Mitchell 2 Freeman 2 Driver 1 2 *Goodman 3 Hasselbeck 4 1 Packers 404 164 Opponents 417 161 NFC Central W L T Minnesota 11 5 0 Green Bay 9 7 0 Detroit 9 7 0	75 4.5 391 10 44 2.9 17 3 85 4.0 18 0 15 4.7 24 0 16 8.0 12 0 16 8.0 12 0 11 5.5 12 0 18 4.0 4 0 15 2.5 3 0 10 4 4.0 4 0 12 -1.0 -1 0 12 -7.7 3 0 13 4.1 391 13 18 3.9 52 7 1 Pct Pts OP 1 688 397 371 1 0 625 388 269 1 .6563 353 323	Components
Had Intercepted 16 21	Green	99 15.4 55t 4 12 14.7 67t 9 84 6.7 25 1 63 10.7 27t 1 92 15.3 49 1 77 9.3 41 2	Funt Returns Ret Finds Finds Returns
By Quarter Q1 Q2 Q3 Q4 OT Pts Packers 59 101 83 101 9 353 Opponents 51 91 82 99 0 323	*Lee	34 13.4 38 0 50 5.6 10 0 20 6.7 9 0 0 0.0 0 0	Packers35 2 Opponents27 2 Kickoff Returns No

Returns				2		2
By Quarter Packers Opponents	59	Q2 101 91	83	101	9	353

Drimary Starte

-	ilal y Starte	13		5.0, Hunt
NR	B.Schroeder	LE	V.Holliday	Harris 2.0,
T	*C.Clifton		C.Hunt	Lyon 1.0,
	M.Wahle	NT	R.Maryland	B.Williams
_G	R.Verba	DT	S.Dotson	38.0, Oppor
2	F.Winters		C.Hunt	
RG	M.Rivera	RE	J.Thierry	
RT	*M.Tauscher	SLB	*N.Diggs	Passing
ΓE	*B.Franks	MLB	B.Harris	Favre

N.Wayne T.Davis **WLB** WR A.Freeman LCB M.McKenzie B.Favre OB T.McBride RB A.Green RCB T.Williams **D.Levens** SS L.Butler W.Henderson FS D.Sharper Sacks: Thierry 6.5, S.Dotson 6.0, Holliday 5.0, Bowens 3.5, Butler 2.0, Wayne 2.0, *Gbaja-Biamila 1.5, Sharper 1.0, McGarrahan 0.5, 0.5, K.Williams 0.5, Packers nents 34.0

Packers 348 3916 11.3 67t

Opponents...307 3695 12.0 78t

* - rookie

20-29 30-39 40-49 50+ 7/8 10/10 13/15 3/5 7/8 10/10 13/15 3/5 4/4 8/8 6/9 2/3 ,42G)(24G)(40N,37G 37G,22G)(42G)(44G, G,53N,48G)(24G,31G) (42G,28B)()()(22G, 34G,35G,43G,36G)

,23G,48N,39G)(45G,20G) N,47G)(30G)()()(30G, G)(26G)(32G,46G) 3G,40N)

Interceptions No	Yds	Avg	Long	TD
Sharper9	109	12.1	47	0
T.Williams 4	105	26.3	46	1
McBride2	43	21.5	43	0
Butler 2	25	12.5	22	0
Edwards 2	4	2.0	4	0
M.McKenzie 1	26	26.0	26	0
Holliday1	3	3.0	3	0
Packers 21	315	15.0	47	1
Opponents 16	201	12.6	42t	1

ds Avg TB In Lg B 30 30.0 1 0 30 0 33 38.4 6 22 53 0 88 41.4 17 25 60 0

FC Yds Avg Long TD 24 248 8.6 43 0 2 52 10.4 0 16 0 0 0.0 0 0 26 300 8.6 43 0 27 205 7.6 81t

Kickoff Returns No	Yds	Avg	Long	TD
Rossum50	1288	25.8	92t	1
Henderson5	80	16.0	22	0
*Goodman 4	129	32.3	54	0
*Berry 1	22	22.0	22	0
Bowens 1	12	12.0	12	0
Mitchell 1	26	26.0	26	0
Morton 1	13	13.0	13	0
Wetnight 1	0	0.0	0	0
Packers 64	1570	24.5	92t	1
Opponents76	1639	21.6	40	0

Att Cmp Yds Cmp% Yds/Att TD TD% Int Int% LG Sck/Yds Rtng 3.4 2.8 67t 33/236 78.0 . 580 338 3812 58.3 6.57 20 16 0.0 27t Hasselbeck . . 19 52.6 5 47 5.3 n 1/2 86.3 10 104 1 Green 1 0 0 0.0 0.00 0 0.0 0 0.0 0 0/0 39.6 Packers . . . 600 348 3916 58.0 6.53 21 3.5 16 2.7 67t 34/238 78.2 Opponents . 557 307 3695 55.1 6.63 28 5.0 21 3.8 78t 38/244 76.7

21

200	12-4-0, .750, SECOND, NFC CENTRAL
S 9 Detroit Lions W 28 S 24 Washington Redskins W 37 S 30 @ Carolina Panthers W 28 O 7 @ Tampa Bay Buccaneers L 10 O 14 Baltimore Ravens W 31 O 21 @ Minnesota Vikings L 13 N 4 Tampa Bay Buccaneers W 21 N 11 @ Chicago Bears W 20 N 12 @ Detroit Lions W 29 D 3 @ Jacksonville Jaguars W 28 D 9 Chicago Bears W 17 D 16 @ Tennessee Titans L 20 D 23 Cleveland Browns W 30 D 30 Minnesota Vikings W 24 J 6 @ New York Giants W 34	Second State Starting QB Temp Second TDRu Pa Rt PAT FG S PTS
NFC Wild Card Playoff J 13 San Francisco 49ers W 25	2-Pt. Conversions: Freeman, Packers 1-2, Opponents 5-8
NFC Divisional Playoff J 20 @ St. Louis RamsL 17	45 66,338 DAC B.Favre dome Field Goals 1-19 20-29 30-39 40-49 50+ Longwell 0/0 3/4 9/10 7/14 1/3 Packers 0/0 3/4 9/10 7/14 1/3
GB Opp Total First Downs .282 278 Rushing .72 83 Passing .187 176 Penalty .23 19 Third Downs .72/197 93/238 Efficiency .36.5 39.1 Fourth Downs .3/6 9/22 Efficiency .50.0 40.9	Rushing No Yds Avg Long TD Opponents: .000 4/5 10/11 7/9 1/3 Green .304 1387 4.6 83t 9 Longwell: (48N)(28G,32G,30G)(42G,46G, 3G,47N)(51N,42N)(41N) 27 37 38 56 1.5 14 1 (40G,31G)(39G,47N)(51N,42N)(41N) 47 4
Possession Avg 29:32 30:28 Total Net Yards 5463 4937	Pederson 1 -1 -1.0 -1 0 (23N)(44N,24G)()(39N,44G,42G)(27G,55N) Freeman 1 -5 -5.0 -5 0
Avg. Per Game. 341.4 308.6 Total Plays. 942 1041 Avg. Per Play 5.8 4.7 Net Yards Rushing 1693 1769 Avg. Per Game. 105.8 110.6 Total Rushes 410 406 Net Yards Passing 3770 3168 Avg. Per Game. 235.6 198.0 Sacked/Yards Lost. 22/151 52/337 Gross Yards. 3921 3505	Packers 410 1693 4.1 83t 11 Interceptions No Vds Avg Long TD
Att./Completions . 510/314 583/341 Completion Pct	Purting No Yds Avg Long Fig. Purting No Yds Avg TB In Lg B
Penalties/Yards	Franks. 36 322 8.9 31 9 Punt Returns Ret FC Yds Avg Long TD Bradford. 31 526 17.0 56 2 Freeman 17 7 114 6.7 29 0 Levens 24 159 6.6 19 1 Rossum .11 8 109 9.9 55 1 1 Henderson 21 193 9.2 26 0 Lee .3 0 6 2.0 6 0 Driver 13 167 12.8 37 1 *Ferguson .1 2 4 4.0 4 0 *Martin 13 144 11.3 31 Sharper .3 20 251 7.6 551 1 **Davis .3 14 4.7 7 0 Opponents .34 19 288 8.5 37 0
Primary Starters	Packers 314 3921 12.5 67t 32 Rossum 23 431 18.7 27 0
WR B.Schroeder LE V.Holliday LT C.Clifton NT G.Brown LG M.Wahle C M.Flanagan DT S.Dotson RG M.Rivera RE J.Thierry RT M.Tauscher SLB N.Diggs TE B.Franks MLB B.Harris WR A.Freeman WLB N.Wayne QB B.Favre LCB M.McKenzie	Levens
RB A.Green RCB T.Williams FB W.Henderson SS L.Butler *B.Jue FS D.Sharper	Passing Att Cmp Yds Cmp% Yds/Att TD TD% Int Int LG Sck/Yds Rtng Favre. 510 314 3921 61.6 7.69 32 6.3 15 2.9 67t 22/151 94.1 Packers 510 314 3921 61.6 7.69 32 6.3 15 2.9 67t 22/151 94.1 Opponents .583 341 3505 58.5 6.01 14 2.4 20 3.4 47t 52/337 69.6

41 20.5 21 0

20.4 55 0

A COMMENT NAMED AND ASSESSED.	A REAL PROPERTY AND PROPERTY.						
12-4-0, .750, FIRST, NFC NORTH 2002							
Head Coach: Mike Sherman GB		Scoring TDRu Pa Rt PAT FG S PTS					
S 8 Atlanta Falcons +W 37	34 63,127 LF B.Favre 83	Longwell 0 0 0 0 44/44 28/34 0 128					
S 15 @ New Orleans Saints L 20	35 67,958 LSD B.Favre dome	Driver 9 0 9 0 0 54					
S 22 @ Detroit Lions	31 61,505 FdF B.Favre dome	Green 9 7 2 0 0 54					
S 29 Carolina Panthers W 17	14 63,329 LF B.Favre 65	Franks 7 0 7 0 0 42					
0 7 @ Chicago Bears (Champaign)W 34	21 63,226 MS B.Favre 46	Henderson 4 1 3 0 0 24					
0 13 @ New England Patriots W 28	10 68,436 GIS B.Favre 61	Ferguson 3 0 3 0 0 18					
0 20 Washington Redskins W 30	9 63,363 LF B.Favre 44	*Anderson 2 0 0 2 0 12					
N 4 Miami Dolphins	10 63,284 LF B.Favre 30	*Fisher 2 2 0 0 0 12					
N 10 Detroit Lions W 40	14 63,313 LF B.Favre 50	Glenn 2 0 2 0 0 12 *Davenport 1 1 0 0 0 6					
N 17 @ Minnesota Vikings L 21	31 64,153 MD B.Favre dome	Davonport 1 1 0 0					
N 24 @ Tampa Bay BuccaneersL 7 D 1 Chicago Bears	21 65,672 RJS B.Favre 70	T.Davis 1 0 1 0 0 6 Gbaja-Biamila 1 0 0 1 0 6					
	20 64,196 LF B.Favre 23 22 64,070 LF B.Favre 11	Martin 1 0 1 0 0 6					
D 8 Minnesota Vikings	14 67,947 3CP B.Favre 58	Mealey 1 1 0 0 0 6					
D 22 Buffalo Bills	0 64,106 LF B.Favre 27	Sharper 1 0 0 1 0 6					
D 29 @ New York Jets L 17	42 78,733 GS B.Favre 40	*J.Walker 1 0 1 0 0 6					
398		Packers 45 12 29 4 44/44 28/34 0 398					
Home: 8-0 (508,788) Away: 4-4 (537,63		Opponents 40 14 24 2 36/37 16/22 0 328					
NFC Wild Card Playoff	+ — overtime	2-Point Conversions: Packers 0-1, Opp. 2-3					
J 4 Atlanta Falcons	27 65,358 LF B.Favre 31	Field Goals 1-19 20-29 30-39 40-49 50+					
0 4 Atlanta Falcons	21 00,000 El B.I avie 31	Longwell 1/1 8/9 12/13 7/10 0/1					
GB Opp	Rushing No Yds Avg Long TD	Packers 1/1 8/9 12/13 7/10 0/1					
Total First Downs 318 294	Green 286 1240 4.3 43 7	Opponents0/0 4/5 6/9 3/3 3/5					
Rushing94 122	*Fisher 70 283 4.0 28 2	Longwell: (28G,42N,42G,34G)(27G,36G)					
Passing 197 143	*Davenport 39 184 4.7 43 1	(46G,34G,47G)(30G)(49G,28B,36N,35G,					
Penalty27 29	Favre 25 73 2.9 17 0	50N)(42N)(36G,41G,28G)(27G)(30G,40G,					
Third Downs	Driver 8 70 8.8 17 0	36G,33G)()()(21G,31G,27G)(33G,19G) (48G,42N,28G)(33G)(23G)					
Efficiency	Mealey 11 36 3.3 18 1	Opponents: (21G,52G)(39N)(33G)(24N)()					
Fourth Downs	Henderson 7 27 3.9 10 1	(32G)(25G,53G,30N,31G)(46G)(50N)(32G)					
Efficiency	*J.Walker 1 11 11.0 11 0 Metcalf 2 7 3.5 5 0	(38G,51G)(52N)(23G,22G,37G)(47G,42G)					
Possession Avg 31:50 28:10 Total Net Yards 5560 4985		(33N)()					
Avg. Per Game 347.5 311.6		Interceptions No Yds Avg Long TD					
Total Plays	Pederson1 -1 -1.0 -1 0 Packers451 1933 4.3 43 12	Sharper 7 233 33.3 89t 1					
Avg. Per Play 5.3 5.1	Opponents 413 1998 4.8 62 14	*Anderson 4 114 28.5 78t 2					
Net Yards Rushing 1933 1998	opponenter: 110 1000 110 02 11	Wayne					
Avg. Per Game 120.8 124.9	NEC North W. L. T. Bot Dto OD	Diggs 2 62 31.0 33 0					
Total Rushes 451 413	NFC North W L T Pct Pts OP Green Bay12 4 0 .750 398 328	M.McKenzie 2					
Net Yards Passing 3627 2987	Minnesota6 10 0 .375 390 442	Gbaja-Biamila 1 72 72.0 72t 1 Hollidav 1 3 3.0 3 0					
Avg. Per Game 226.7 186.7	Chicago 4 12 0 .250 281 379	Holliday1 3 3.0 3 0 Bowen1 0 0.0 0 0					
Sacked/Yards Lost 27/196 43/241	Detroit 3 13 0 .188 306 451	McBride 1 0 0.0 0 0					
Gross Yards		Westbrook 1 0 0.0 0 0					
Att./Completions 580/361 531/287 Completion Pct	Receiving No Yds Avg Long TD	Williams 1 0 0.0 0 0					
Had Intercepted 16 24	Driver 70 1064 15.2 85t 9	Packers 24 516 21.5 89t 4					
Punts/Average 79/41.7 76/41.3	Green 57 393 6.9 23t 2	Opponents16 327 20.4 65 0					
Net Punting Avg 79/35.7 76/38.2	Glenn 56 817 14.6 49 2	Punting No Yds Avg TB In Lg B					
Penalties/Yards 108/913 98/945	Franks 54 442 8.2 20t 7	Bidwell 79 3296 41.7 6 26 57 0					
Fumbles/Ball Lost 28/12 39/21	Henderson 26 168 6.5 17 3	Packers 79 3296 41.7 6 26 57 0					
Touchdowns45 40	*J.Walker 23 319 13.9 30 1	Opponents . 76 3135 41.3 2 27 84 0					
Rushing12 14	Ferguson 22 293 13.3 40t 3	Punt Returns Ret FC Yds Avg Long TD					
Passing	*Fisher 18 70 3.9 11 0	Gordon 35 9 180 5.1 27 0					
Returns 4 2	T.Davis 9 107 11.9 24 1 Martin 8 33 4.1 7 1	Moses5 0 12 2.4 8 0					
By Quarter Q1 Q2 Q3 Q4 OT Pts	Martin 8 33 4.1 7 1 Mealey 7 45 6.4 11 0	Metcalf 3					
Packers 50 141 107 97 3 398	*Davenport5 33 6.6 13 0	Edwards 1 0 0 0.0 0 0					
Opponents 69 91 62 106 0 328	Bailey	Sharper1 2 0 0.0 0 0					
	Graham	Packers 46 11 191 4.2 27 0					
Primary Starters	Wahle	Opponents41 22 357 8.7 72t 1					
WR D.Driver LE V.Holliday	Packers 361 3823 10.6 85t 29	Kickoff Returns No Yds Avg Long TD					
LT C.Clifton *A.Kampman	Opponents 287 3228 11.2 64t 24	*J.Walker 35 769 22.0 55 0					
M.Flanagan NT G.Brown		*Davenport 6 130 21.7 27 0					
LG M.Wahle R.Walker	Sacks: Gbaja-Biamila 12.0, Holliday 6.0,	Ferguson 6 113 18.8 25 0					
C F.Winters DT C.Hunt	Hunt 5.5, Diggs 3.0, Wayne 2.5, Johnson	Gordon 4 53 13.3 19 0					
M.Flanagan RE K.Gbaja-Biamila	2.0, Lyon 2.0, Nickerson 1.5, Edwards 1.0,	Moses 4 69 17.3 27 0 Carter 2 42 21.0 25 0					
7.301115011	M.McKenzie 1.0, Reynolds 1.0, Warren 1.0,						
RT E.Dotson SLB N.Diggs	Williams 1.0, *Kampman 0.5, Packers 43.0,	*Fisher 2					

B.Franks

T.Glenn

B.Favre

A.Green

W.Henderson

TE

WR

QB

RB FB

MLB

WLB

LCB

RCB

SS

FS

Opponents 27.0

H.Nickerson

M.McKenzie

*M.Anderson

N.Wayne

T.Williams

M.Bowen

D.Sharper

Yds/Att TD TD% Int Int% LG Sck/Yds Rtng Passing Att Cmp Yds Cmp% Favre 551 341 3658 61.9 6.64 27 4.9 16 2.9 85t 26/188 85.6 Pederson.... 28 67.9 4.79 3.6 0 0.0 20t 1/8 90.5 19 134 1 Franks.....1 0 1 31 100.0 31.00 1 100.0 0.0 31t 0/0 158.3 Packers . . . 580 361 3823 62.2 6.59 29 5.0 16 2.8 85t 27/196 86.6 Opponents . 531 287 3228 54.0 6.08 24 4.5 24 4.5 64t 43/241 68.7 447

* – rookie

K.McKenzie 2

Metcalf 2

Packers 63 1284

Opponents.... 83 1800 21.7

2003

Packers

Opponents

10-6-0, .625, FIRST, NFC NORTH

	Coach: Mike Sherman	GB	Opp	Attend	Site	Starting QB	Temp	
S 7	Minnesota Vikings L	25	30	70,505	LF	B.Favre	71	
S 14	Detroit Lions W	31	6	70,244	LF	B.Favre	63	
S 21	@ Arizona Cardinals L	13	20	58,784	SDv	B.Favre	102	
S 29	@ Chicago BearsW	38	23	61,500	SF	B.Favre	58	
0 5	Seattle Seahawks W	35	13	70,365	LF	B.Favre	48	
0 12	Kansas City Chiefs +L	34	40	70,407	LF	B.Favre	60	
0 19	@ St. Louis Rams L	24	34	66,201	EJD	B.Favre	dome	
N 2	@ Minnesota Vikings W	30	27	64,482	MD	B.Favre	dome	
N 10	Philadelphia Eagles L	14	17	70,291	LF	B.Favre	39	
N 16	@ Tampa Bay Buccaneers W	20	13	65,614	RJS	B.Favre	80	
N 23	San Francisco 49ers W	20	10	70,250	LF	B.Favre	38	
N 27	@ Detroit LionsL	14	22	62,123	FdF	B.Favre	dome	
D 7	Chicago BearsW	34	21	70,458	LF	B.Favre	35	
D 14	@ San Diego Chargers W	38	21	64,978	QS	B.Favre	61	
D 22	@ Oakland Raiders W	41	7	62,298	NAC	B.Favre	54	
D 28	Denver Broncos W	31	3	70,299	LF	B.Favre	45	
		442	307	1,068,799				
Home	e: 5-3 (562,819) Away: 5-3 (50	5,98	30)			+ - 0	vertime	
NFC \	Wild Card Playoff							
J 4	Seattle Seahawks +W	33	27	71,457	LF	B.Favre	20	
NFC I	Divisional Playoff							
J 11	@ Philadelphia Eagles+L	17	20	67,707	LFF	B.Favre	25	
	GB Opp Rushing No Yds Avg Long TD							

	GB	Орр
Total First Downs	.315	288
Rushing	.127	91
Passing	.166	172
Penalty	22	25
Third Downs 85	/207	85/228
Efficiency	41.1	37.3
Fourth Downs	. 4/7	4/17
Efficiency	57.1	23.5
Possession Avg 3	0:52	29:08
Total Net Yards	5798	5101
Avg. Per Game 3	62.4	318.8
Total Plays	.999	1036
Avg. Per Play	. 5.8	4.9
Net Yards Rushing	2558	1701
Avg. Per Game 1	59.9	106.3
Total Rushes		413
Net Yards Passing	3240	3400
Avg. Per Game 2		212.5
Sacked/Yards Lost 19		34/200
Gross Yards	3377	3600
Att./Completions 473		589/326
Completion Pct		55.3
Had Intercepted		21
Punts/Average 71/		83/41.0
Net Punting Avg 71/	34.6	83/35.0
Penalties/Yards 88		97/767
Fumbles/Ball Lost 1		21/11
Touchdowns		31
Rushing		10
Passing		18
Returns	3	3

Primary Starters							
WR	R.Ferguson	LE	A.Kampman				
LT	C.Clifton		J.Johnson				
LG	M.Wahle	NT	G.Brown				
C	M.Flanagan	DT	C.Hunt				
RG	M.Rivera	RE K.	Gbaja-Biamila				
RT	M.Tauscher	SLB	H.Navies				
TE	B.Franks	MLB	*N.Barnett				
WR	D.Driver	WLB	N.Diggs				
QB	B.Favre	LCB	M.McKenzie				
RB	A.Green	RCB	A.Harris				
FB	W.Henderson	SS	A.Edwards				
			M.Anderson				

By Quarter Q1 Q2 Q3 Q4 OT Pts

103 138 69 132

86 64 49 102

0 442

D.Sharper

6 307

Rushing No	Yds	Avg	Long	TD
Green 355	1883	5.3	98t	15
Davenport 77	420	5.5	76t	2
Fisher 40	200	5.0	19	1
Driver 5	51	10.2	45	0
Favre 18	15	0.8	7	0
Luchey 1	3	3.0	3	0
J.Walker 2	1	0.5	1	0
Nall 2	-2	-1.0	-1	0
Pederson6	-5	-0.8	0	0
Ferguson1	-8	-8.0	-8	0
Packers 507	2558	5.0	98t	18
Opponents413	1701	4.1	67t	10

					OP
10	6	0	.625	442	307
. 9	7	0	.562	416	353
.7	9	0	.438	283	346
. 5	11	0	.312	270	379
	.9 .7	10 6 .9 7 .7 9	10 6 0 .9 7 0 .7 9 0	10 6 0 .625 .9 7 0 .562 .7 9 0 .438	10 6 0 .625 442 .9 7 0 .562 416 .7 9 0 .438 283 .5 11 0 .312 270

Receiving	NO	Yds	Avg	Long	IL
Driver	52	621	11.9	41	2
Green	50	367	7.3	27	5
J.Walker	41	716	17.5	66t	9
Ferguson	38	520	13.7	47	4
Franks	30	241	8.0	24	4
Henderson	24	214	8.9	22	3
Fisher	21	206	9.8	32	2
Walls	20	222	11.1	36	1
Freeman	14	141	10.1	15	0
Martin	13	79	6.1	14	2
Davenport	. 6	38	6.3	12	0
Luchey	. 1	12	12.0	12	0
Packers 3	10	3377	10.9	66t	32
Opponents3	26	3600	11.0	68t	18

Sacks: Gbaja-Biamila 10.0, Hunt 4.0, G.Jackson 2.5, Nwokorie 2.5, *Barnett 2.0, Kampman 2.0, Sharper 2.0, Jue 1.5, Smith 1.5, Diggs 1.0, Edwards 1.0, Hawthorne 1.0, Marshall 1.0, Navies 1.0, Packers 34.0, Opponents 19.0

* - rookie

Att Cmp Cmp% Yds/Att TD TD% Int Int% LG Sck/Yds Rtng Passing Yds Favre..... 471 308 3361 7.14 6.8 21 4.5 66t 19/137 90.4 65.4 32 $Pederson. \dots 2$ 2 16 100.0 8.00 0 0.0 0 0.0 14 0/0 100.0 Packers . . . 473 310 3377 7.14 32 6.8 21 4.4 66t 19/137 90.5 65.5 Opponents . 589 326 3600 55.3 6.11 18 3.1 21 3.6 68t 34/200 69.0

Scoring	TD	Ru	Pa	Rt	PAT	FG	s	PTS
Green	20	15	5	0			0	120
Longwell	0	0	0	0	51/51	23/26	0	120
J.Walker	9	0	9	0			0	54
Franks	4	0	4	0			0	28
Ferguson	4	0	4	0			0	24
Fisher	3	1	2	0			0	18
Henderson	3	0	3	0			0	18
Davenport	2	2	0	0			0	12
Driver	2	0	2	0			0	12
Martin	2	0	2	0			0	12
Harris	1	0	0	1			0	6
McKenzie	1	0	0	1			0	6
Walls	1	0	1	0			0	6
Wilkins	1	0	0	1			0	6
Packers	53	18	32	3	51/51	23/26	0	442
Opponents	31	10	18	3	29/29	30/33	0	307
2-Point C	on	ver	sic	ons	s: Fran	ks 2. F	a	ckers

Field Goals 1-19 20-29 30-39 40-49 50+ Longwell . . . 0/0 5/5 11/11 6/9 1/1 Packers 0/0 5/5 11/11 6/9 1/1 Opponents. .0/0 10/11 10/10 8/10 2/2 Longwell: (27G)(46G)(40G,40G)(34G)() (50G,41G)(33G)(21G,43G,27G)(45N)(31G, 33G)(38G,49N,37G)()(24G,38G,35G,45G) (32G)(31G,27G)(33G,40N)

2-2, Opponents 1-1

Opponents: (22G,46G,34G)(22G,52G) (21G,37G)(31G,38G,41G)(27G,58G) (34G,31G,48B)(39G,43G)(47G,37G) (47N,21G)(24G,47G)(28N,24G) (42G,28G,49G,46G,32G)()(20G,26G)()(31G)

Interceptions No	Yds	Avg	Long	TD
Sharper5	78	15.6	50	0
McKenzie4	98	24.5	90t	1
Harris 3	89	29.7	56t	1
*Barnett 3	21	7.0	14	0
Diggs 2	13	6.5	13	0
Hawthorne2	8	4.0	8	0
Edwards 1	5	5.0	5	0
Anderson1	3	3.0	3	0
Packers 21	315	15.0	90t	2
Opponents21	429	20.4	79t	2

No Yds Avg TB In Lg B Punting Bidwell 69 2875 41.7 7 16 60 Longwell 2 58 29.0 1 1 30 0 Packers . . . 71 2933 41.3 8 17 60 0 Opponents . 83 3399 41.0 11 23 62 1

Punt Returns Ret	FC	Yds	Avg	Long	TD
Chatman33	18	277	8.4	33	0
Harris1	0	0	0.0	0	0
Wilkins 1	0	0	0.0	0	0
Packers 35	18	277	7.9	33	0
Opponents32	15	316	9.9	32	0

Kickoff Returns No Yds Avg Long TD

804 22 3

505 31.6

148 21.1

33 11.0

21 10.5

n

0

0

0

0 12

60 0

 $Chatman \dots \dots 36$

Davenport 16

Ferguson.....7

Henderson3

Luchey $\dots\dots 2$

Packers 64 1511 23.6

Opponents....82 1707 20.8

He	ad	Coach: Mike Sherman	GB	Орр	Attend	Site	Starting QB	Temp
S		@ Carolina Panthers W		14	73,656	BAS	B.Favre	74
S	19	Chicago Bears L	10	21	70,688	LF	B.Favre	74
S	26	@ Indianapolis ColtsL	31	45	57,280	RCA	B.Favre	dome
0	3	New York Giants L	7	14	70,623	LF	B.Favre	61
0	11	Tennessee Titans L	27	48	70,420	LF	B.Favre	50
0	17	@ Detroit LionsW	38	10	62,938	FdF	B.Favre	dome
0		Dallas Cowboys W	41	20	70,679	LF	B.Favre	55
0		@ Washington RedskinsW	28	14	89,295	FxF	B.Favre	78
N		Minnesota Vikings W	34	31	70,671	LF	B.Favre	46
N:		@ Houston Texans W	16	13	70,769	RtS	B.Favre	dome
N:		St. Louis Rams W	45	17	70,385	LF	B.Favre	28
D	5	@ Philadelphia EaglesL	17	47	67,723	LFF	B.Favre	55
_	12	Detroit Lions W	16	13	70,497	LF	B.Favre	33
	19	Jacksonville JaguarsL	25	28	70,437	LF	B.Favre	12
	24	@ Minnesota Vikings W		31	64,311	MD	B.Favre	dome
J	2	@ Chicago BearsW	31	14	62,197	SF	B.Favre	44
			424	380	1,112,569			
Но	me	e: 4-4 (564,400) Away: 6-2 (54	8,16	69)				
NF	С١	Wild Card Playoff						
J	9	Minnesota Vikings L	17	31	71,075	LF	B.Favre	26

Total First Downs Rushing	98	<u>Opp</u> 307 92
Passing		181
Penalty		34
Third Downs		69/197
Efficiency		35.0
Fourth Downs	8/14	5/9
Efficiency		55.6
Possession Avg		29:32
Total Net Yards	6357	5541
Avg. Per Game	397.3	346.3
Total Plays	1053	967
Avg. Per Play	6.0	5.7
Net Yards Rushing .	1908	1878
Avg. Per Game	119.3	117.4
Total Rushes	441	409
Net Yards Passing .	4449	3663
Avg. Per Game	278.1	228.9
Sacked/Yards Lost	.14/101	40/280
Gross Yards	4550	3943
Att./Completions	598/382	518/314
Completion Pct	63.9	60.6
Had Intercepted	19	8
Punts/Average	66/40.1	81/39.2
Net Punting Avg	66/33.4	81/34.6
Penalties/Yards	116/950	112/942
Fumbles/Ball Lost	22/10	17/7
Touchdowns	50	47
Rushing	9	12
Passing	36	33
Returns		2
By Quarter Q1 Q2 Packers 57 146 Opponents 82 147	Q3 Q 4 107 114 58 93	

Pri	mary Starte	ers	
WR	D.Driver	LE	A.Kampman
	R.Ferguson	NT	G.Jackson
LT	C.Clifton	DT	C.Hunt
LG	M.Wahle		C.Jenkins
C	G.Ruegamer	RE K	.Gbaja-Biamila
RG	M.Rivera	SLB	H.Navies
RT	M.Tauscher	MLB	N.Barnett
TE	B.Franks	WLB	N.Diggs
WR	J.Walker	LCB	*A.Carroll
QB	B.Favre		M.Hawthorne
RB	A.Green	RCB	A.Harris
FB	W.Henderson	SS	M.Roman
		FS	D.Sharper

31	71,075	LF	B.F	avre	26	6
Daven Fisher W.Will Chatm Favre Luche Peden Nall Driver O'Sull Packe	port liams liams y y yson ivan ers	. 71 . 65 6 4 . 16 . 10 2 3 3 2	Yds 1163 359 224 42 36 36 24 15 7 4 -2 1908 1878	Avg 4.5 5.1 3.4 7.0 9.0 2.3 2.4 7.5 2.3 1.3 -1.0 4.3 4.6	Long 90t 40t 24 28 18 17 4 9 9 14 -1 90t 54	TD 7 2 0 0 0 0 0 0 0 0 0 9 12
Minne Detro Chica Recei Walke Driver Green Fisher Franks Hende Fergus Chatm Martin Steele Daven Luche *Thur	esota it go	No 8 6 1 5 1 1 1 1 1 1 1 1 1	8 0	.500 .375 .312	424 3 405 3 296 3	P 880 395 395 350 122 9 1 2 7 3 1 1 0 0 0 0 0 36 33

Sacks: Gbaja-Biamila 13.5, Jenkins 4.5,
Kampman 4.5, Roman 3.5, Barnett 3.0,
Truluck 2.5, *Carroll 2.0, Hunt 2.0, Diggs
1.0, G.Jackson 1.0, Lee 1.0, *C.Williams
1.0, Navies 0.5, Packers 40.0, Opponents
14.0

Passing Att	Cmp	Yds	Cmp%	Yds/Att	TD	TD%	Int	Int%	LG	Sck/Yds Rtng
Favre 540	346	4088	64.1	7.57	30	5.6	17	3.1	79t	12/93 92.4
Nall 33	23	314	69.7	9.52	4	12.1	0	0.0	43	2/8 139.4
Pederson 23	11	120	47.8	5.22	0	0.0	2	8.7	24	0/0 27.4
Fisher 1	1	8	100.0	8.00	- 1	100.0	0	0.0	8t	0/0 139.6
Green 1	1	20	100.0	20.00	- 1	100.0	0	0.0	20t	0/0 158.3
Packers 598	382	4550	63.9	7.61	36	6.0	19	3.2	79t	14/101 93.8
Onnonente 518	31/1	30/13	60.6	7 61	33	6.4	Ω	15	681	40/280 QQ 1

Scoring	TD	Ru	Pa	Rt	PAT	FG	s	PTS
Longwell	0	0	0	0	48/48	24/28	0	120
Walker	12	0	12	0			0	72
Driver	9	0	9	0			0	56
Green	8	7	1	0			0	48
Franks	7	0	7	0			0	42
Henderson	3	0	3	0			0	18
Sharper	3	0	0	3			0	18
Davenport	2	2	0	0			0	12
Fisher	2	0	2	0			0	12
Ferguson	1	0	1	0			0	8
*Carroll	1	0	0	1			0	6
Chatman	1	0	1	0			0	6
Hawthorne	1	0	0	1			0	6
Packers	50	9	36	5	48/48	24/28	0	424
Opponents	47	12	33	2	47/47	17/25	0	380
2-Point C	Con	ve	rsi	on	s: Dri	ver, F	er	gusor
Packers 2-2	2, Or	ро	ner	nts	0-0			

Longwell 0/0	8/8	8/9	6/8	2/3
Packers 0/0	8/8	8/9	6/8	2/3
Opponents 0/0	5/5	5/8	7/12	0/0
Longwell: (41G)(
(39G,53G)(50G)(26	6G,40G)(37G,3)	9G)(4	3G,
33G)(49N,23G,39G	i,46G)(27G)(40	G)(36	G,
28G,23G)(35G,31N	I)(42G,	29G)(20	IG)	
Opponents: ()(4	5N)(45	G)(49N,	30N,3	3N)
(000 000 400) (40)	01/400	0.401/0	EBI) (O.	

Field Goals 1-19 20-29 30-39 40-49 50+

Opponents: ()(45N)(45G)(49N,30N,33N)
(36G,38G,42B)(48G)(46G,24G)(35N)(21G)
(40N,46G,40G)(42N,32G)(22G,45G,47G,
22G)(31G,36G)()(29G)()

Interceptions No	Yds	Avg	Long	TD
Sharper 4	97	24.3	43t	2
Harris 1	29	29.0	29	0
Jue 1	23	23.0	23	0
Barnett 1	16	16.0	16	0
*Carroll 1	0	0.0	0	0
Packers 8	165	20.6	43t	2
Opponents 19	166	8.7	31	1

Punting	No	Yds	Avg	TB	In	Lg	В
Barker	66	2644	40.1	7	16	64	0
Packers	66	2644	40.1	7	16	64	0
Onnononte	01	2176	20.2	6	21	50	Λ

Punt Returns Ret				Long 28	TD
Sharper 1					0
Packers 33	27	254	7.7	28	0
Opponents34	10	301	8.9	40	0

Kickoff Returns No	Yds	Avg	Long	TD
Chatman 25	565	22.6	59	0
Ferguson21	526	25.0	71	0
Davenport 14	286	20.4	27	0
*Thurman 3	59	19.7	28	0
*Carroll 2	31	15.5	16	0
Henderson 2	16	8.0	10	0
Whitley 2	33	16.5	20	0
Peterson 1	6	6.0	6	0
Packers 70	1522	21.7	71	0
Opponents79	1594	20.2	58	0

4-12-0, .250, FOURTH, NFC NORTH

ADMIN. & COACHES

DRAFT & FREE AGENTS

2012 REVIEW

2005

1 4 100.0

Packers . . . 626 383 3964

4 00 n 0.0 0 0.0 4

6.33 20

6.69 22 5.1 10

3.2 30

61.2

58.6

0/0 83.3

4.8 59 27/198 70.1

2.3 80t 35/196 86.2

Head	Coach: Mike McCarthy	GB	Орр	Attend	Site	Starting QB	Temp
S 10	Chicago BearsL		26	70.918	LF	B.Favre	62
S 17	New Orleans SaintsL		34	70,602	LF	B.Favre	78
S 24	@ Detroit LionsW	31	24	61,095	FdF	B.Favre	dome
0 2	@ Philadelphia Eagles L	9	31	69,222	LFF	B.Favre	59
0 8	St. Louis Rams L	20	23	70,804	LF	B.Favre	69
0 22	@ Miami Dolphins W	34	24	73,548	DS	B.Favre	86
0 29	Arizona Cardinals W	31	14	70,809	LF	B.Favre	45
N 5	@ Buffalo Bills L	10	24	72,205	RWS	B.Favre	47
N 12	@ Minnesota Vikings W	23	17	63,924	MD	B.Favre	dome
N 19	New England Patriots L	0	35	70,753	LF	B.Favre	41
N 27	@ Seattle Seahawks L	24	34	68,256	QF	B.Favre	34
D 3	New York JetsL	10	38	70,527	LF	B.Favre	19
D 10	@ San Francisco 49ers W	30	19	68,539	MP	B.Favre	62
D 17	Detroit Lions W	17	9	70,472	LF	B.Favre	41
D 21	Minnesota VikingsW	9	7	70,864	LF	B.Favre	36
D 31	@ Chicago BearsW	26	7	62,287	SF	B.Favre	50
		301	366	1.104.825			
Home	e: 3-5 (565,749) Away: 5-3 (53			.,,,,,,,			

	_0.
Rushing93	95
Passing 185	169
Penalty	27
Third Downs	70/215
Efficiency	32.6
Fourth Downs	13/21
Efficiency 41.2	61.9
Possession Avg 30:45	29:15
Total Net Yards 5458	5134
Avg. Per Game 341.1	320.9
Total Plays1085	1002
Avg. Per Play 5.0	5.1
Net Yards Rushing 1663	1825
Avg. Per Game 103.9	114.1
Total Rushes 431	441
Net Yards Passing 3795	3309
Avg. Per Game 237.2	206.8
Sacked/Yards Lost 24/152	46/337
Gross Yards	3646
Att./Completions 630/350	515/286
Completion Pct55.6	55.5
Had Intercepted 18	23
Punts/Average 84/44.5	83/44.6
Net Punting Avg 84/35.7	83/37.9
Demaldia - Manda 00/000	07/710

Total First Downs 301

GB

Opp

291

97/710

12

25 4

By Quarter	Q1	Q2	Q3	Q4	ОТ	Pts	
Packers	87	79	62	73	0	301	
Opponents	64	115	84	103	0	366	

Penalties/Yards 90/689

Fumbles/Ball Lost . . . 25/15

Touchdowns 32 Rushing......9

Primary Starters *G.Jennings C Clifton

LG	*D.Colledge	LT	C.Williams
C	S.Wells	RT	R.Pickett
RG	*J.Spitz	RE K.C	Sbaja-Biamila
	*T.Moll	SLB	B.Poppinga
RT	M.Tauscher	MLB	N.Barnett
	*T.Moll	WLB	*A.Hawk
TE	B.Franks	LCB	C.Woodson
WR	D.Driver	RCB	A.Harris
QB	B.Favre	SS	M.Manuel
RB	A.Green	FS	N.Collins
FB	W.Henderson		

Rushing	No	Yds	Avg	Long	TD
Green	266	1059	4.0	70t	5
Morency	. 91	421	4.6	39	2
Herron	. 37	150	4.1	19	- 1
Favre	. 23	29	1.3	14	- 1
Driver	7	16	2.3	16	0
Rodgers	2	11	5.5	6	0
*I.Martin	2	-5	-2.5	-2	0
Gado	2	-7	-3.5	-3	0
Ryan	1	-11	-11.0	-11	0
Packers	431	1663	3.9	70t	9
Opponents	441	1825	4.1	72	12

NFC North	W	L	Τ	Pct	Pts	OP
Chicago	13	3	0	.812	427	255
Green Bay	.8	8	0	.500	301	366
Minnesota	. 6	10	0	.375	282	327
Detroit	. 3	13	0	.188	305	398

Doggiving

Receiving N	0	Yas	Avg	Long	Iυ
Driver 9	2	1295	14.1	82t	8
Green 4	6	373	8.1	20	1
*Jennings 4	5	632	14.0	75t	3
Herron2	9	211	7.3	16	2
Franks 2	5	232	9.3	19	0
R.Martin 2	1	358	17.0	36t	1
D.Martin 2	1	198	9.4	23	2
Morency 1	6	112	7.0	29	0
Henderson 1	2	62	5.2	13	0
Lee 1	0	150	15.0	32	0
Holiday	9	126	14.0	35	0
Miree	9	57	6.3	20	0
Robinson	7	89	12.7	24	0
Ferguson	5	31	6.2	10	- 1
*Francies	2	16	8.0	12	0
Gado	1	5	5.0	5	0
Packers 35	0	3947	11.3	82t	18
Opponents 28	6	3646	12.7	75t	25

Sacks: Kampman 15.5, Williams 7, Jenkins 6.5, Gbaja-Biamila 6, *Hawk 3.5, Barnett 2, Montgomery 1.5, Carroll 1, Cole 1, Poppinga 1, Woodson 1, Packers 46.0, Opponents

* – rookie

Scoring	TD	Ru	Pa	Rt	PAT	FG	S	PTS
Rayner	0	0	0	0	31/32	26/35	0	109
Driver	8	0	8	0			0	48
Green	6	5	1	0			0	36
Herron	3	1	2	0			0	18
*Jennings	3	0	3	0			0	18
D.Martin	2	0	2	0			0	12
Morency	2	2	0	0			0	12
Collins	1	0	0	1			0	6
Dendy	1	0	0	1			0	6
Favre	- 1	1	0	0			0	6
Ferguson	1	0	1	0			0	6
*Hodge	1	0	0	1			0	6
Manuel	1	0	0	1			0	6
R.Martin	1	0	1	0			0	6
Woodson	1	0	0	1			0	6
Packers	32	9	18	5	31/32	26/35	0	301
Opponents	41	12	25	4	38/38	26/27	0	366
2-Point Conversions: Packers 0-0, Opponents 2-3								

Field Goals 1-19 20-29 30-39 40-49 50+ Rayner 0/0 11/12 6/9 8/11 1/3 Packers 0/0 11/12 6/9 8/11 1/3 8/8 Opponents. .0/0 7/7 11/11 0/1 Rayner: (53N)(24G,36G)(24G)(23G,54G, 46G,54N)(27G,45N,32G)(42G,34G)(42G) (49G)(20G,24G,29G)(44N)(28B,34G)(40N, 34G)(23G,44G,21G)(24G)(38G,38B,34N,

340,(250,1440,(210,1240)(304,306),306,307, 446,446)(32N,256,466) **Opponents:** (406,396,286,306)(456,476) (406)(406)(316,266,206)(326,406,456, 52N)()(28G)(34G)()(45G,41G,37G,28G) (24G)(24G,36G)(42G,42G,23G)()()

Interceptions No	Yds	Avg	Long	TD
Woodson8	61	7.6	23t	2
Collins3	68	22.7	55t	1
Harris 3	39	13.0	34	0
Dendy 3	37	12.3	30t	1
*Hawk2	31	15.5	25	0
Barnett2	3	1.5	3	0
Manuel 1	29	29.0	29	0
Poppinga1	21	21.0	21	0
Packers 23	289	12.6	55t	4
Opponents18	201	11.2	76	2

 Punting
 No
 Yds
 Avg TB
 In
 Lg
 B

 Ryan
 ...
 84
 3739
 44.5
 12
 17
 66
 0
 Packers . . . 84 3739 44.5 12 17 66 Opponents . 83 3704 44.6 7 22 65 0

Punt Returns	Ret	FC	Yds	Avg	Long	TD
Woodson	. 41	2	363	8.9	40	0
*Bodiford	6	1	25	4.2	16	0
*Jennings	5	0	29	5.8	10	0
R.Martin	1	0	-2	-2.0	-2	0
Packers	. 53	3	415	7.8	40	0
Opponents	. 55	4	503	9.1	84t	1

Kickoff Returns No	Yds	Avq	Long	TD
Morency 31		21.6	35	0
Robinson 12	253	21.1	31	0
Herron 8	143	17.9	23	0
*Bodiford 5	81	16.2	22	0
Ferguson5	110	22.0	26	0
Henderson 4	41	10.3	16	0
Gado 3	57	19.0	23	0
Montgomery 1	14	14.0	14	0
Woodson 1	10	10.0	10	0
Packers 70	1370	10.7	35	Λ

Opponents.... 60 1348 22.5 61

Passing Att	Cmp	Yds	Cmp%	Yds/Att	TD	TD%	Int	Int%	LG	Sck/Yds Rtnq
Favre 613	343	3885	56.0	6.34	18	2.9	18	2.9	82t	21/134 72.7
Rodgers 15	6	46	40.0	3.07	0	0.0	0	0.0	16	3/18 48.2
Holiday 1	0	0	0.0	0.00	0	0.0	0	0.0	0	0/0 39.6
Ryan 1	1	16	100.0	16.00	0	0.0	0	0.0	16	0/0 118.8
Packers 630	350	3947	55.6	6.27	18	2.9	18	2.9	82t	24/152 72.1
Opponents, 515	286	3646	55.5	7.08	25	4.9	23	4.5	75t	46/337 75.4

2012 REVIEW

FB

*K.Hall

13-3-0, .813, FIRST, NFC NORTH Head Coach: Mike McCarthy GB Opp Attend Site Starting QB Temp TD Ru Pa Rt PAT 9 Philadelphia Eagles W 16 70,598 LF B.Favre *Crosby 0 0 0 0 48/48 31/39 0 141 13 62 78.701 GS R Favre 64 12 012 0 0 72 13 Jenninas S 23 San Diego Chargers W 31 24 70,733 LF B.Favre 73 Grant 8 8 0 0 0 48 0 6 0 0 36 @ Minnesota Vikings W 23 16 63,779 MD B.Favre dome Lee 6 Chicago Bears.....L 20 70 904 IF B Favre 79 Martin 4 0 4 0 0 24 7 27 Washington Redskins W 17 70,761 *Wynn 4 4 0 0 24 0 14 14 LF B.Favre 46 0 0 29 @ Denver Broncos +W 19 13 77,160 IF B.Favre 67 Franks 3 0 3 0 n 18 @ Kansas City Chiefs W 33 78,988 ArS B.Favre 61 Blackmon 2 0 0 2 0 12 LF N 11 0 70.945 B.Favre 49 Driver 2 0 2 0 n 12 2 0 2 0 N 18 Carolina Panthers W 31 17 70,805 ΙF **B** Favre 42 *Jones 0 12 63,257 FdF B.Favre dome Woodson 2 0 0 2 12 N 29 @ Dallas Cowboys L 27 64.167 TxS B.Favre 56 *Jackson 1 1 0 0 n 37 6 9 Oakland Raiders W 38 7 70,828 1 F B.Favre Robinson 1 0 1 0 Λ 18 6 66,008 EJD B.Favre White 1 0 0 1 Λ 6 dome 35 62,272 SF B.Favre 16 T.Williams 1 0 0 1 6 20 LF Packers 49 13 30 6 48/48 31/39 0 435 13 70,869 B.Favre Opponents 31 6 23 2 29/29 24/27 0 291 435 291 1,121,075 2-Point Conversions: Packers 0-0. Home: 7-1 (566,743) Away: 6-2 (554,332) + - overtime Opponents 2-2 NFC Divisional Playoff Field Goals 1-19 20-29 30-39 40-49 50+ J 12 Seattle Seahawks W 42 20 72,168 LF B.Favre 31 *Crosby 1/1 8/8 10/11 9/14 3/5 Packers 1/1 8/8 10/11 9/14 3/5 NFC Championship J 20 New York Giants +L 20 23 72.740 LF **B** Favre -1 Opponents. .0/0 4/4 8/9 10/12 2/2 GB *Crosby: (53G,37G,42G)(42N)(28G) Opp Rushing No Yds Avg Long TD Total First Downs 307 (28G,44G,33G)(37G,37G)(46N,37G,38N) 297 Grant.......188 956 5.1 66t Rushing 69 77 *Jackson. 75 267 (19G,26G)(48G,36G,52N,32G,45G) 36 46 (39G,24G)(49B,49N,47G)(20G,20G,26G) Passing 210 176 *Wynn50 203 44 4.1 (47G,52G)(43N,44G,52N)(44G,50G,25G,46G) Penalty......28 44 Morency 29 108 37 15 n Third Downs 86/202 69/209 ()(33G,35G) Rodgers7 29 4.1 13 Efficiency 42.6 Opponents: (33G,47G)(34N,48G,32G) 33.0 Favre 29 12 0.4 21 0 (44G)(44G,35G,48G)(44G,36G)()(45G,21G) Fourth Downs. 5/11 9/24 Ryan 2 7 3.5 7 Λ ()()(26G)(47G,41G,45G,52G)(26G,51G,25G) Efficiency 45.5 37.5 1.2 8 Nall 5 Possession Avg. 30:19 29.41 Robinson1 5 5.0 5 n (44N)(48N)(31G,35G)(35G,38G) Total Net Yards5931 Driver 2 5013 4 2.0 5 0 Interceptions No Yds Avg Long TD Avg. Per Game. 370.7 3133 Packers 388 1597 4.1 66t 13 Bigby...........5 50 10.0 22 0 Total Plays.....985 994 Opponents. . . 424 1647 3.9 55 6 48 12 0 Woodson4 46t 1 Avg. Per Play 6.0 5.0 Barnett 2 40 20.0 38 0 W L Net Yards Rushing . . . 1597 1647 NFC North Pct Pts OP *Rouse 2 37 18.5 34 0 Green Bay. 13 3 0 .813 435 291 Avg. Per Game. 99.8 102.9 Harris 2 17 8.5 17 0 Minnesota. 8 8 0 . 500 365 311 Total Rushes 388 121 T.Williams.....1 22 22.0 Detroit 7 9 0 . 438 346 444 22 0 Net Yards Passing ...4334 3366 Hawk.....1 10 10.0 10 n Chicago 7 9 0 . 438 334 348 Avg. Per Game. 270.9 210.4 C.Williams. 1 9 9.0 Sacked/Yards Lost. . . 19/127 36/218 Poppinga. 1 0.0 n 0 Gross Yards.........4461 3584 Receiving No Yds Avg Long TD Packers 19 233 12.3 46t 1 Att./Completions . . . 578/383 534/295 Driver 82 1048 12.8 Opponents....15 166 11.1 Completion Pct..... 66.3 55.2 Jennings 53 920 17.4 82t 12 Punting No Yds Avg TB In Lg 575 12 0 Had Intercepted 15 19 Lee 48 60 6 Ryan 60 2664 44.4 11 18 72 Punts/Average 62/43.0 80/42.5 *Jones 47 676 14.4 79t 2 2 Net Punting Avg. 62/37.6 80/33.8 Morency 30 Grant. 30 199 6.6 18 0 Packers . . . 62 2664 43.0 11 18 72 Penalties/Yards . . 113/1006 118/908 145 4.8 21 n Opponents . 80 3397 42.5 10 22 61 Fumbles/Ball Lost . . . 25/9 Robinson 21 241 11.5 43 Punt Returns Ret FC Yds Avg Long TD Touchdowns.....49 31 Franks......18 132 7.3 24 3 Woodson 33 5 268 8.1 242 15.1 34 0 Martin 16 36 6 57t Blackmon 8 0 106 13 3 1 Jackson. 16 130 8 1 16 n T.Williams.....6 0 118 19.7 94t Returns 6 *Wynn9 73 8.1 18 n Bush 1 0 0 0 0 n 0 *Hall 8 Krause. 2 49 6.1 Packers 48 5 492 10.3 6 n 2 11 5.5 By Quarter Q1 Q2 Q3 Q4 OT Pts Packers 86 128 112 103 6 435 Opponents...19 14 113 5.9 0 Kuhn 2 7 35 5 Λ Bodiford 1 13 13.0 0 Kickoff Returns No Yds Avg Long 13 56 102 57 76 0 291 Opponents Packers 383 4461 11.6 82t 30 T.Williams....30 684 22.8 65 0 Opponents...295 3584 12.1 50 23 Robinson25 596 23.8 67 0 **Primary Starters** Bodiford2 41 20.5 22 0 Blackmon 1 3 3.0 3 0 Sacks: Kampman 12.0, Gbaja-Biamila 9.5, G.Jennings LE A.Kampman Driver 1 4 0 n C.Williams 7.0, Barnett 3.5, Hawk 1.0, 4 C.Clifton LT R.Pickett Martin 1 6 6.0 6 0 LG D.Colledge C.Williams Jenkins 1.0, Jolly 1.0, Pickett 1.0, Packers RT 36.0, Opponents 19.0 Montgomery 1 0 0.0 0 0 S.Wells Lolly *Wynn 1 15 15.0 RG J.Spitz **C.Jenkins** 15 n * - rookie Packers 62 1349 21.8 J.Coston SLB **B.Poppinga** 67 n Opponents. . 77 1610 20.9 74 0 M.Tauscher MLB N.Barnett TE D.Lee WLB A.Hawk Att Cmp Yds/Att TD TD% Int% LG Sck/Yds Rtng D.Driver Passing Yds Cmp% Int WR LCB C.Woodson Favre 535 356 4155 66.5 7.77 28 5.2 15 2.8 82t 15/93 95.7 **B.Favre** QB **RCB** A.Harris 218 71.4 7.79 3.6 0 0.0 43 3/24 106.0 Rodgers 28 20 1 RB R.Grant SS A.Bigby

7 88 46.7

5.87 1 6.7 0 0.0 32t

6.71 23 4.3 19 3.6

66.3

55.2

7.72 30

5.2 15

1/10 87.6

2.6 82t 19/127 95.9

50 36/218 75.6

Nall 15

Packers . . . 578 383 4461

Opponents . 534 295 3584

N.Collins

6-10-0, .375, THIRD, NFC NORTH **2008**

Head	Head Coach: Mike McCarthy GB Opp Attend Site Starting QB Temp										
S 8	Minnesota Vikings W		19	71,004	LF	A.Rodgers	58				
S 14	@ Detroit LionsW	48	25	60,285	FdF	A.Rodgers	dome				
S 21	Dallas Cowboys L	16	27	71,113	LF	A.Rodgers	64				
S 28	@ Tampa Bay Buccaneers L	21	30	64,122	RJS	A.Rodgers	81				
0 5	Atlanta Falcons L	24	27	70,610	LF	A.Rodgers	60				
0 12	@ Seattle Seahawks W	27	17	68,302	QF	A.Rodgers	56				
0 19	Indianapolis Colts W	34	14	71,010	LF	A.Rodgers	60				
N 2	@ Tennessee Titans +L	16	19	69,143	LPF	A.Rodgers	69				
N 9	@ Minnesota Vikings L	27	28	63,845	MD	A.Rodgers	dome				
N 16	Chicago BearsW	37	3	71,040	LF	A.Rodgers	33				
N 24	@ New Orleans Saints L	29	51	70,668	LSD	A.Rodgers	dome				
N 30	Carolina Panthers L	31	35	70,297	LF	A.Rodgers	37				
D 7	Houston Texans L	21	24	70,245	LF	A.Rodgers	3				
D 14	@ Jacksonville JaguarsL	16	20	65,457	JM	A.Rodgers	67				
D 22	@ Chicago Bears+L	17	20	62,151	SF	A.Rodgers	2				
D 28	Detroit Lions W	31	21	70,141	LF	A.Rodgers	22				
		419	380	1,089,433							
Home	Home: 4-4 (565,460) Away: 2-6 (523,973) + — overtime										

Home: 4-4 (565,460) Away: 2-6 (523,973)

GB	Орр
Total First Downs 299	295
Rushing 99	121
Passing 182	141
Penalty 18	33
Third Downs	80/210
Efficiency	38.1
Fourth Downs 8/18	17/23
Efficiency	73.9
Possession Avg 31:20	28:40
Total Net Yards 5618	5349
Avg. Per Game 351.1	334.3
Total Plays1012	1003
Avg. Per Play5.6	5.3
Net Yards Rushing 1805	2105
Avg. Per Game112.8	131.6
Total Rushes 437	458
Net Yards Passing 3813	3244
Avg. Per Game 238.3	202.8
Sacked/Yards Lost 34/231	27/140
Gross Yards 4044	3384
Att./Completions541/343	518/287
Completion Pct63.4	55.4
Had Intercepted 13	22
Punts/Average 65/41.4	76/44.3
Net Punting Avg 65/35.7	76/37.4
Penalties/Yards 110/984	89/721
Fumbles/Ball Lost 25/8	20/6
Touchdowns48	43
Rushing 11	20
Passing 28	22
Returns 9	1

By Quarter **Q1 Q2 Q3 Q4 OT Pts** 61 133 75 150 0 419 Packers 65 103 71 135 6 380 Opponents

RT

MLB

WLB

LCB

RCB

SS

A.Kampman

B.Poppinga

N.Barnett

C.Woodson

A.Hawk

A.Harris

A.Bigby

A.Rouse

N.Collins

Passing

RE M.Montgomery

R.Pickett

J.Jolly

Primary Starters

LG

RT

TE

WR

QB

RB

FB

G.Jennings LE

C.Clifton TIT

S.Wells

J.Spitz SLB

D.Lee

D.Driver

R.Grant

K.Hall

A.Rodgers

D.Colledge

M.Tauscher

Rushing	No	Υ	ds	Avg	Long	TD
Grant	312	12	203	3.9	57	4
Jackson	. 45	2	248	5.5	32	1
Rodgers	. 56	2	207	3.7	21	4
Wynn	8	1	10	13.8	73t	1
*Lumpkin	1		19	19.0	19	0
Kuhn	8		10	1.3	3	1
Driver	2		4	2.0	6	0
*Flynn	4		4	1.0	6	0
Frost	1		0	0.0	0	0
Packers	437	18	305	4.1	73t	11
Opponents	458	21	05	4.6	60t	20
NFC North	W	L	Ι	Pct	Pts	OP I
Minnesota	10	6	0	.625	379	333
Chicago	. 9	7	0	.563	375	350
			_			1

Green Bay...610 0 .375 419 380

Detroit 0 16 0 .000 268 517

Receiving	No	Yds	Avg	Long	TD
Jennings	80	1292	16.2	63	9
Driver	74	1012	13.7	71t	5
D.Lee	39	303	7.8	26	5
*Nelson	33	366	11.1	29t	2
Jackson	30	185	6.2	18	0
Jones	20	274	13.7	46	1
Grant	18	116	6.4	17t	1
Martin	15	149	9.9	17	1
Humphrey	11	162	14.7	37	0
Hall	. 7	38	5.4	11	1
*Finley	. 6	74	12.3	35	1
Kuhn	. 4	21	5.3	13	2
Wynn	. 3	30	10.0	16	0
*Lumpkin	. 3	22	7.3	12	0
Packers 3	43	4044	11.8	71t	28
Opponents 2	87	3384	11.8	70t	22
	Jennings	Neceiving No Jennings 80	Jennings 80 1292 Driver 74 1012 D.Lee 39 303 Nelson 33 366 Jackson 30 185 Jones 20 274 Grant 18 116 Martin 15 149 Humphrey 11 162 Hall 7 38 *Finley 6 74 Kuhn 4 21 Wynn 3 30 *Lumpkin 3 22 Packers 343 4044	Jennings 80 1292 16.2 Driver 74 1012 13.7 D.Lee 39 303 7.8 *Nelson 33 366 11.1 Jackson 30 185 62 Jones 20 274 13.7 Grant 18 116 6.4 Martin 15 149 9.9 Humphrey 11 162 14.7 *Finley 6 74 12.3 Kuhn 4 21 5.3 Wynn 3 30 10.2 *Lumpkin 3 22 7.3 *Packers 343 4044 11.8	Jennings 80 1292 16.2 63 Driver 74 1012 13.7 71 D.Lee 39 303 7.8 26 Nelson 33 366 11.1 29 Jackson 30 185 6.2 18 Jones 20 274 13.7 46 Grant 18 116 6.4 17 Martin 15 149 9.9 17 Humphrey 11 162 14.7 37 Hall 7 38 5.4 11 *Finley 6 74 12.3 35 Kuhn 4 21 5.3 13 Wynn 3 30 10.0 16 *Lumpkin 3 22 7.3 12 Packers 343 4044 11.8 71t

Sacks: Kampman 9.5, Hawk 3.0, Woodson 3.0, Jenkins 2.5, Montgomery 2.5, Hunter 2.0, Pickett 1.5, Bishop 1.0, Chillar 1.0, Cole 0.5, Gbaja-Biamila 0.5, Packers 27.0, Opponents 34.0

ie

* —	rooki

Yds

Rodgers 536 341 4038 *Flynn......5 2 6 Packers . . . 541 343 4044 Opponents. 518 287 3384

Att Cmp

Cmp% Yds/Att TD TD% Int Int% LG Sck/Yds Rtng 63.6 7.53 28 5.2 13 2.4 71t 34/231 93.8 40.0 1.20 0 0.0 0 0.0 7.48 28 2.4 71t 34/231 93.3 5.2 13 63.4 55.4 6.53 22 4.2 22 4.2 70t 27/140 71.9

Scoring	TD	Ru	Pa	Rt	PAT	FG	s	PTS
Crosby	0	0	0	0		27/34		
Jennings	9	0	9	0			0	56
Driver	5	0	5	0			0	30
Grant	5	4	1	0			0	30
D.Lee	5	0	5	0			0	30
Rodgers	4	4	0	0			0	24
Collins	3	0	0	3			0	18
Kuhn	3	1	2	0			0	18
Blackmon	2	0	0	2			0	12
*Nelson	2	0	2	0			0	12
Woodson	2	0	0	2			0	12
Martin	1	0	1	0			0	8
*Finley	1	0	1	0			0	6
Hall	1	0	1	0			0	6
Hunter	1	0	0	1			0	6
Jackson	1	1	0	0			0	6
Jones	1	0	1	0			0	6
Rouse	- 1	0	0	1			0	6
Wynn	1	1	0	0			0	6
Packers	48	11	28	9	46/46	27/34	0	419

Opponents 43 20 22 1 39/39 25/30 3 380 2-Point Conversions: Jennings, Martin, Packers 2-2, Opponents 1-4

Field Goals 1-19 20-29 30-39 40-49 50+ Crosby 1/1 8/8 10/13 5/6 3/6 Packers 1/1 8/8 10/13 5/6 3/6 Opponents. .0/0 6/6 10/10 6/10 3/4

Crosby: (42G,33B)(25G,39G)(36G,38G,33G) ()(53N,50G)(29G,51G)(31G,36N,29G) (23G,25G,38G)(47G,40G,52N)(53G,33G,45G) ()(32G,44G,19G)()(22G,23G,38G) (46N,28G,38B)(69N,36G)

Opponents: (37G,27G)(38G,49G,53G) (25G,39G)(23G,36G,24G)(42G,41G)(50G) (45B)(31G,25G,22G,47N,41G)(54G,47N) (35G)(30G)()(30G,41N,41G,40G)(51N) (31G,38G)()

Interceptions No	Yds	Avg	Long	TD
Collins7	295	42.1	62t	3
Woodson7	169	24.1	62t	2
Williams 5	78	15.6	39	0
Rouse 2	136	68.0	99t	1
Bigby 1	7	7.0	7	0
Packers 22	685	31.1	99t	6
Opponents13	70	5.4	42	0

Punting No Yds Avg TB In Lg B Frost 48 2021 42.1 5 Kapinos.... 17 667 39.2 1 7 55 0 Packers . . . 65 2688 41.4 6 15 65 0 Opponents. 76 3364 44.3 6 25 65

Punt Returns Ret FC Yds Avg Long TD Blackmon 36 11 398 11.1 76t $Bush \dots \dots 1 \quad 0 \quad 0 \quad 0.0$ 0 0 76t Packers 37 11 398 10.8 2 Opponents...33 9 249 7.5 24 0

208 18.9

7

-2 -2.0 -2 n

17 17 0

3

7.0

Long TD

45 0

17 n

> 7 Λ

0/0 47.9

0

0

0

Kickoff Returns No Yds Avg

Blackmon 55 1157 21.0

Packers 69 1387 20.1

Opponents....72 1687 23.4

*Nelson. 11

Barbre 1

Hunter..... 1

 $Woodson\ \dots\dots\ 1$

Packers

Opponents

11-5-0, .688, SECOND, NFC NORTH **2009**

Head (See h. Miles McCorthy	CD	0	Attand	Cita	Ctarting OD	Tamm	
	Coach: Mike McCarthy	<u>GB</u>	Opp	Attend	Site	Starting QB		
S 13	Chicago BearsW		15	70,920	LF	A.Rodgers	76	
S 20	Cincinnati BengalsL	24	31	70,678	LF	A.Rodgers	68	
S 27	@ St. Louis Rams W	36	17	60,234	EJD	A.Rodgers	dome	
0 5	@ Minnesota Vikings L	23	30	63,846	MD	A.Rodgers	dome	
0 18	Detroit Lions W	26	0	70,801	LF	A.Rodgers	46	
0 25	@ Cleveland Browns W	31	3	69,797	CBS	A.Rodgers	50	
N 1	Minnesota Vikings L	26	38	71,213	LF	A.Rodgers	48	
N 8	@ Tampa Bay Buccaneers L	28	38	62,994	RJS	A.Rodgers	82	
N 15	Dallas CowboysW	17	7	70,894	LF	A.Rodgers	47	
N 22	San Francisco 49ers W	30	24	70,445	LF	A.Rodgers	53	
N 26	@ Detroit LionsW	34	12	57,383	FdF	A.Rodgers	dome	
D 7	Baltimore Ravens W	27	14	70,286	LF	A.Rodgers	21	
D 13	@ Chicago BearsW	21	14	62,214	SF	A.Rodgers	38	
D 20	@ Pittsburgh Steelers L	36	37	57,452	HF	A.Rodgers	30	
D 27	Seattle Seahawks W	48	10	70,429	LF	A.Rodgers	18	
J 3	@ Arizona Cardinals W	33	7	67,597	UPS	A.Rodgers	dome	
		461	297	1,067,183				
Home:	Home: 6-2 (565,666) Away: 5-3 (501,517) + — overtime							
	/ild Card Playoff	, •	,					
	Arizona Cardinals +L	45	51	61.926	UPS	A.Rodgers	dome	

GB	Орр
Total First Downs 335	272
Rushing 102	68
Passing 201	168
Penalty	36
Third Downs 103/219	76/211
Efficiency	36.0
Fourth Downs 3/9	10/25
Efficiency	40.0
Possession Avg 33:03	26:57
Total Net Yards 6065	4551
Avg. Per Game 379.1	284.4
Total Plays1042	948
Avg. Per Play5.8	4.8
Net Yards Rushing 1885	1333
Avg. Per Game 117.8	83.3
Total Rushes 438	371
Net Yards Passing 4180	3218
Avg. Per Game 261.3	201.1
Sacked/Yards Lost51/312	37/232
Gross Yards 4492	3450
Att./Completions553/357	540/294
Completion Pct 64.6	54.4
Had Intercepted 8	30
Punts/Average 67/43.1	74/45.0
Net Punting Avg 67/34.1	74/40.2
Penalties/Yards118/1057	107/914
Fumbles/Ball Lost20/8	24/10
Touchdowns54	36
Rushing20	5
Passing	29
Returns 4	2

Prin	Primary Starters										
WR	D.Driver	LDE	J.Jolly								
LT	C.Clifton	NT	R.Pickett								
LG	D.Colledge	RDE	C.Jenkins								
C	S.Wells	LOLB	A.Kampman								
RG	J.Sitton		*B.Jones								
RT	M.Tauscher	BLB	A.Hawk								
	A.Barbre	MLB	N.Barnett								
TE	D.Lee	ROLB	*C.Matthews								
	J.Finley	LCB	C.Woodson								
WR	GJennings	RCB	A.Harris								
QB	A.Rodgers		T.Williams								
RB	R.Grant	SS	A.Bigby								
FB	J.Kuhn	FS	N.Collins								

By Quarter Q1 Q2 Q3 Q4 OT Pts

115 154 58 134

52 84 65 96

0 461

0 297

Rushing No	Yds	Avq	Long	TD
Grant 282	1253	4.4	62t	11
Rodgers 58	316	5.4	35	5
Green 41	160	3.9	26	1
Jackson 37	111	3.0	9	2
Wynn 6	19	3.2	6	0
Kuhn 8	18	2.3	5	1
Driver 1	13	13.0	13	0
Flynn	-5	-1.0	-1	0
Packers 438	1885	4.3	62t	20
Opponents 371	1333	3.6	42	5

NFC North W L T Pct Pts OP Minnesota....12 4 0 .750 470 312

Green Bay. .11 5 0 .688 461 297

Chicago 7 9 0 .438 327 375

Pct Pts OP

Detroit	2 1	4 0	.125	262	494
Receiving	No	Vds	Δνα	Long	TD
Driver		1061	15.2	71t	6
					-
Jennings	68	1113	16.4	83t	4
Finley	55	676	12.3	62t	5
D.Lee	37	260	7.0	19	1
J.Jones	32	440	13.8	74t	5
Grant	25	197	7.9	27	0
Nelson	22	320	14.5	51	2
Jackson	21	187	8.9	17	- 1
Havner	7	112	16.0	45t	4
Kuhn	7	47	6.7	14	2
Hall	5	41	8.2	13	0
Green	3	18	6.0	12	Λ

Sacks: *Matthews 10, Jenkins 4.5, Barnett 4, *B.Jones 4, Kampman 3.5, Chillar 2, Woodson 2, Collins 1, Harris 1, Hawk 1, Jolly 1, Poppinga 1, *Raji 1, Williams 1, Packers 37.0, Opponents 51.0

Packers 357 4492 12.6 83t

Opponents... 294 3450 11.7

19 9.5 11 0

4

2 0

-3 -3.0

4 n

-3 0

30

*Johnson 2

Tauscher 1

* - rookie

Passing Att Cmp Yds Cmp% Yds/Att TD TD% Int Int% LG Sck/Yds Rtng Rodgers ... 541 350 4434 64.7 8.20 30 5.5 1.3 83t 50/306 103.2 Flynn 12 58 58.3 4.83 0 0.0 1 8.3 17 1/6 36.1 Packers ... 553 357 4492 5.4 1.4 83t 51/312 101.8 64.6 8.12 30 8 Opponents . 540 294 3450 6.39 29 54.4 5.4 30 5.6 68 37/232 68.8

Scoring	TD	Ru	Pa	Rt	PAT	FG	s	PTS
Crosby	0	0	0	0	48/49	27/36	0	129
Grant	11	11	0	0			0	66
Driver	6	0	6	0			0	36
Finley	5	0	5	0			0	30
J.Jones	5	0	5	0			0	30
Rodgers	5	5	0	0			0	30
Jennings	4	0	4	0			0	28
Havner	4	0	4	0			0	24
Jackson	3	2	1	0			0	20
Kuhn	3	1	2	0			0	18
Woodson	3	0	0	3			0	18
Nelson	2	0	2	0			0	12
Green	1	1	0	0			0	6
D.Lee	1	0	1	0			0	6
*Matthews	1	0	0	1			0	6
Packers	54	20	30	4	48/49	27/36	1	461
Opponents	36	5	29	2	34/34	13/17	3	297
2-Point Conversions: Jennings 2, Jackson Packers 3-5, Opponents 1-2								

Field Goals 1-19 20-29 30-39 40-49 50+ 4/7 2/6 Crosby 1/1 13/13 7/9 Packers 1/1 13/13 7/9 4/7 2/6 Opponents. . 0/0 4/4 3/4 5/7 1/2 Crosby: (49N,52G,39G)(55N,45G) (48G,38G,25G)(31G)(46G,28G,31G,26G) (55N,18G)(37G,26G,51N)()(52N,48G) (23G,27G,27G)(43N,20G,25G)(28G,38N,32G) (33G,26G,42N)(34N)(29G,52G)(26G) Opponents: (47G,21G)(40G)(48B,53G)() ()(22G)(41G)(45N,38G)(38N)(46G)(54N,22G) ()()(37G,34G,43G)(28G)()

Interceptions	No	Yds	Avg	Long	TD
Woodson	9	179	19.9	45t	3
Collins	6	110	18.3	31	0
Williams	4	94	23.5	67	0
Bigby	4	14	3.5	14	0
Hawk	2	42	21.0	29	0
Harris	2	29	14.5	29	0
Jenkins	1	4	4.0	4	0
Bush	1	3	3.0	3	0
Jolly	1	2	2.0	2	0
Packers	. 30	477	15.9	67	3
Opponents	8	171	21.4	80	1

Punting No	Yds	Avg	TB	ln	Lg	В
Kapinos 66	2891	43.8	10	15	58	1
Packers 67	2891	43.1	10	15	58	1
Opponents . 74	3329	45.0	6	31	64	0
оррононие : .	00=0		•	٠.	٠.	•

Punt Returns Ret	FC	Yds	Avg	Long	TD
Nelson 17	6	90	5.3	14	0
Williams 13	5	135	10.4	45	0
Blackmon 3	1	11	3.7	6	0
Woodson1	0	0	0.0	0	0
Packers 34	12	236	6.9	45	0
Opponents40	7	403	10.1	60	0

Kickoff Returns No Yds Avg Long TD

Nelson 25	635	25.4	54	(
Blackmon 10	233	23.3	28	(
Green 9	196	21.8	37	(
Havner 2	26	13.0	16	(
Jackson2	36	18.0	23	(
Williams 2	26	13.0	24	(
$Woodson\ \dots\dots\ 2$	30	15.0	18	(
Bishop 1	6	6.0	6	(
*Dietrich-Smith 1	5	5.0	5	(
Packers 54	1193	22.1	54	(
Opponents80	1824	22.8	83	(

TD Ru Pa Rt PAT

12 0 12 0

6 4 2 0

4 0 4 0

4 3 1 0

2 0 2 0

1 0 0 1

1 0 0 1

1 0 0 1

1 0 1 0

1 0 0 1

Field Goals 1-19 20-29 30-39 40-49 50+

7/8 4/5

8/8 **Crosby:** (49G,56G)(44G,24G)(38G,37B) ()(52G,36G,48N,53N)(46G,26G)() (20G,45N,41G,40G)(54B,26G)(42G)(22G) (29N,43G,24G)(42G)(31G,19G)(31G)(23G) Opponents: (45G,24G)()(49N,25G,19G) (55N,39G,52G,49G,24G)(26G,51N,45G,33G)

(53G,41G,44G)(28)(37N)()(24G)(38G,47G) (44G,26G,23G)(48N)(38G)(38G)(30)

5 0 5 0

4 4 0 0

3 0 3 0

1 0 1 0

0 0 0 0 46/46 22/28 0 112

46 11 31 4 46/46 22/28 0 388 Opponents 24 6 16 2 24/24 24/29 0 240 2-Point Conversions: Packers 0-0,

6/7

Scoring

Crosby

Jones

Driver

Jackson

Rodgers

D.Lee

Nelson

Bishop

Collins

Finley

Matthews

*Quarless

Woodson

Packers

Opponents 0-0

Packers 1/1

Opponents. .1/1

Crosby 1/1 7/8

Jennings Kuhn

FG S PTS

0 30

0 24

Ω 24

0 24

0 18

0

Ω 6

Ω 6

0 6

0 6

4/5 8/10 2/4

8/10 2/4

7/9 2/4

12

6 U

0 72

0 36

10-6-0,	.6	25,	SECON	D, N	IFC NOR	TH
Head Coach: Mike McCarthy	GB	Орр	Attend	Site	Starting QB	Temp
S 12 @ Philadelphia EaglesW	27	20	69,144	LFF	A.Rodgers	69
S 19 Buffalo BillsW	34	7	70,741	LF	A.Rodgers	58
S 27 @ Chicago BearsL		20	62,179	SF	A.Rodgers	56
0 3 Detroit Lions W		26	70,729	LF	A.Rodgers	52
0 10 @ Washington Redskins+L		16	87,760	FxF	A.Rodgers	72
O 17 Miami Dolphins+L		23	70,815	LF	A.Rodgers	57
O 24 Minnesota VikingsW	28	24	71,107	LF	A.Rodgers	58
0 31 @ New York JetsW	9	0	78,484	NMS		57
N 7 Dallas CowboysW		7	70,913	LF	A.Rodgers	43
N 21 @ Minnesota Vikings W		3	64,120	MD	A.Rodgers	dome
N 28 @ Atlanta Falcons L		20	68,204	GD	A.Rodgers	dome
D 5 San Francisco 49ers W		16	70,575	LF	A.Rodgers	26
D 12 @ Detroit LionsL		7	57,659	FdF	A.Rodgers	dome
D 19 @ New England Patriots L		31	68,756	GIS	M.Flynn	32
D 26 New York GiantsW		17	70,649	LF	A.Rodgers	25
J 2 Chicago BearsW	10	3	70,833	LF	A.Rodgers	19
	388	240	1,122,668			53.3
Home: 7-1 (566,362) Away: 3-5 (55	6,30	06)			+ - 0	vertime
NFC Wild Card Playoff		- 1				
J 9 @ Philadelphia EaglesW	21	16	69,144	LFF	A.Rodgers	30
NFC Divisional Playoff			The same		3	5-3
J 15 @ Atlanta Falcons W	48	21	69,210	GD	A.Rodgers	dome
NFC Championship			00,210		7 m to ago to	domo
J 23 @ Chicago BearsW	21	14	62,377	SF	A.Rodgers	20
Super Bowl XLV	-		02,011	01	7t.rtouguro	20
F 6 Pittsburgh Steelers (@ No. Tex) . W	31	25	91,060	CS	A.Rodgers	dome
GB Opp		Rush			ds Avg Lo	
Total First Downs 312 270			on 1			'1 3
Rushing			ers			7 4
Passing 204 163						8 4
Penalty			ks			6 0
Third Downs			ce			1 0
Efficiency						8 0
Fourth Downs						2 0
Efficiency		Jenni	ngs	. 1	-1 -1.0 -	-1 0

	GB	Opp
Total First Downs .	312	270
Rushing		82
Passing	204	163
Penalty	20	25
Third Downs	85/205	77/213
Efficiency	41.5	36.2
Fourth Downs	5/13	6/20
Efficiency	38.5	30.0
Possession Avg	31:36	28:24
Total Net Yards	5730	4945
Avg. Per Game	358.1	309.1
Total Plays	1000	969
Avg. Per Play	5.7	5.1
Net Yards Rushing	1606	1838
Avg. Per Game	100.4	114.9
Total Rushes		395
Net Yards Passing	4124	3107
Avg. Per Game	257.8	194.2
Sacked/Yards Lost		47/333
Gross Yards	4355	3440
Att./Completions		527/296
Completion Pct	65.1	56.2
Had Intercepted		24
Punts/Average		78/44.8
Net Punting Avg		78/39.1
Penalties/Yards		98/758
Fumbles/Ball Lost.		22/8
Touchdowns		24
Rushing		6
Passing		16
Returns	4	2

Prin	Primary Starters							
WR	D.Driver	LDE	R.Pickett					
LT	C.Clifton	NT	B.Raji					
LG	D.Colledge	RDE	C.Jenkins					
C	S.Wells	LOLB	C.Matthews					
RG	J.Sitton	BLB	A.Hawk					
RT	*B.Bulaga	MLB	D.Bishop					
	M.Tauscher		N.Barnett					
TE	D.Lee	ROLB	*F.Zombo					
	J.Finley		B.Jones					
WR	G.Jennings	LCB	C.Woodson					
QB	A.Rodgers	RCB	T.Williams					
RB	B.Jackson	SS	C.Peprah					
FB	K.Hall		*M.Burnett					

Q.Johnson FS

74 120 110

33 92 36 73

 $\underline{\mathsf{Q1}} \quad \underline{\mathsf{Q2}} \quad \underline{\mathsf{Q3}} \quad \underline{\mathsf{Q4}} \quad \underline{\mathsf{OT}} \quad \underline{\mathsf{Pts}}$

84 0 388

6 240

N.Collins

Flynn 66

By Quarter

Packers

Opponents

Kuhn *Starks *Nance Grant Flynn Jennings Packers Opponents.	29 36 8 9 1 .421 .395	1838 T	3.5 2.6 5.6 2.9 -1.0 3.8 4.7	16 11 18 12 -1 71 40 Pts	0 0 11 6
Chicago			.688	334	286
Green Bay. Detroit			. 625 .375	388 362	240 369
Minnesota			.375	281	348
Willingsola	0 11	J 0	.313	201	340
Description	MI-	V-I-			
Receiving	No. 76		Avg		
Jennings	76	1265	16.6	86t	12
Jennings Driver	76 51	1265 565	16.6 11.1	86t 61t	12 4
Jennings Driver Jones	76 51 50	1265	16.6 11.1 13.6	86t 61t 66t	12 4 5
Jennings Driver	76 51 50 45	1265 565 679	16.6 11.1 13.6 12.9	86t 61t 66t	12 4
Jennings Driver Jones Nelson	76 51 50 45 43	1265 565 679 582	16.6 11.1 13.6 12.9 8.0	86t 61t 66t 80t 37	12 4 5 2
Jennings Driver Jones Nelson Jackson	76 51 50 45 43	1265 565 679 582 342	16.6 11.1 13.6 12.9 8.0 14.3 11.3	86t 61t 66t 80t 37 34 23	12 4 5 2 1 1
Jennings Driver	76 51 50 45 43 21	1265 565 679 582 342 301	16.6 11.1 13.6 12.9 8.0 14.3 11.3	86t 61t 66t 80t 37 34 23	12 4 5 2 1 1 1 2
Jennings Driver Jones Jackson	76 51 50 45 21 21 15	1265 565 679 582 342 301 238 97 73	16.6 11.1 13.6 12.9 8.0 14.3 11.3 6.5 6.6	86t 61t 66t 80t 37 34 23 12	12 4 5 2 1 1 1 2 3
Jennings Driver Jones Nelson Jackson * Quarless Kuhn D.Lee Swain	76 51 50 45 43 21 21 15	1265 565 679 582 342 301 238 97 73 72	16.6 11.1 13.6 12.9 8.0 14.3 11.3 6.5 6.6 12.0	86t 61t 66t 80t 37 34 23 12 17 31	12 4 5 2 1 1 1 2 3 0
Jennings Driver Jones Nelson Jackson. Finley *Quarless Kuhn D.Lee Swain Crabtree	76 51 50 45 21 21 15 15	1265 565 679 582 342 301 238 97 73 72 61	16.6 11.1 13.6 12.9 8.0 14.3 11.3 6.5 6.6 12.0 15.3	86t 61t 66t 80t 37 34 23 12 17 31 33	12 4 5 2 1 1 1 2 3 0
Jennings Driver Jones Nelson Jackson * Quarless Kuhn D.Lee Swain	76 51 50 45 21 21 15 15 14	1265 565 679 582 342 301 238 97 73 72	16.6 11.1 13.6 12.9 8.0 14.3 11.3 6.5 6.6 12.0 15.3	86t 61t 66t 80t 37 34 23 12 17 31 33	12 4 5 2 1 1 1 2 3 0

*Starks 29 101 3.5 16 0	
*Nance 36 95 2.6 11 0	Interceptions No Yds Avg Long TD
Grant	Williams 6 87 14.5 64 0
Flynn	Collins4 34 8.5 24 0
Jennings 1 -1 -1.0 -1 0	Hawk
Packers 421 1606 3.8 71 11	Woodson 2 48 24.0 48t 1
Opponents395 1838 4.7 40 6	Peprah 2 0 0.0 0 0
NEON II W I T D I DI OD	*Shields 2
NFC North W L T Pct Pts OP	Matthews 1 62 62.0 62t 1
Chicago 11 5 0 .688 334 286	Bishop
Green Bay10 6 0 .625 388 240	Martin
Detroit 6 10 0 .375 362 369	Chillar
Minnesota 6 10 0 .375 281 348	*Burnett 1 0 0.0 0 0
	Packers 24 318 13.3 64 3
Receiving No Yds Avg Long TD	Opponents13 148 11.4 42 1
Jennings76 1265 16.6 86t 12	Opponents13 146 11.4 42 1
Driver 51 565 11.1 61t 4	Punting No Yds Avg TB In Lg B
Jones 50 679 13.6 66t 5	Masthay 71 3114 43.9 5 25 62 0
Nelson 45 582 12.9 80t 2	Packers 71 3114 43.9 5 25 62 0
Jackson 43 342 8.0 37 1	Opponents. 78 3496 44.8 6 24 65 0
Finley 21 301 14.3 34 1	
*Quarless 21 238 11.3 23 1	Punt Returns Ret FC Yds Avg Long TD
Kuhn	Williams 41 19 326 8.0 52 0
D.Lee	*Shields 0 0 -1 0.0 -1 0
Swain 6 72 12.0 31 0	Packers 41 19 325 7.9 52 0
Crabtree 4 61 15.3 33 0	Opponents31 18 341 11.0 62t 1
*Nance 3 30 10.0 14 0	
Johnson 3 26 8.7 11 0	Kickoff Returns No Yds Avg Long TD
*Starks 2 15 7.5 12 0	Nelson 22 496 22.5 51 0
Hall	*Shields 21 452 21.5 49 0
Packers 352 4355 12.4 86t 31	P.Lee 13 265 20.4 30 0
Opponents296 3440 11.6 85t 16	*Starks 2 25 12.5 17 0
Sacks: Matthews 13.5, Jenkins 7, Raji 6.5,	Kuhn
Zombo 4, Bishop 3, Walden 3, Woodson	Wilhelm 1 3 3.0 3 0
2. Wynn 1.5. Chillar 1. Neal 1. Pickett 1.	Driver 1 0 0.0 0 0
Poppinga 1, Williams 1, Wilson 1, Hawk 0.5,	Simpkins 1 0 0.0 0 0
Packers 47, Opponents 38	Packers 62 1249 20.1 51 0
	Opponents 76 1658 21.8 71 0
* — rookie	
Dessins Att Comp. Vdc C0/ Vd-	(Att TD TD9/ Int Int9/ I C Colc0/-1- Dt
Passing Att Cmp Yds Cmp% Yds	/Att TD TD% Int Int% LG Sck/Yds Rtng

40 433 65.7

60.6

65.1

56.2

8.26 28

8.05 31

6.53 16

6.56 3 4.5 2 3.0 66t

5.9 11

5.7 13

3.0

24

2.3 86t 31/193 101.2

2.4 86t 38/231 98.9

4.6 85t 47/333 67.2

7/38 82.4

Rodgers . . . 475 312 3922

Packers...541 352 4355

Opponents . 527 296 3440

2011

15-1-0, .938, FIRST, NFC NORTH **2011**

Head	Coach: Mike McCarthy	GB	Орр	Attend	Site	Starting QB	Temp
S 8	New Orleans Saints	42	34	70,555	LF	A.Rodgers	68
S 18	@ Carolina Panthers W	30	23	73,167	BAS	A.Rodgers	64
S 25	@ Chicago BearsW	27	17	62,339	SF	A.Rodgers	61
0 2	Denver Broncos W	49	23	70,529	LF	A.Rodgers	67
0 9	@ Atlanta Falcons W	25	14	69,576	GD	A.Rodgers	dome
0 16	St. Louis Rams W	24	3	70,604	LF	A.Rodgers	57
0 23	@ Minnesota Vikings W	33	27	63,946	MD	A.Rodgers	dome
N 6	@ San Diego Chargers W	45	38	68,908	QS	A.Rodgers	53
N 14	Minnesota VikingsW	45	7	70,519	LF	A.Rodgers	47
N 20	Tampa Bay BuccaneersW	35	26	70,498	LF	A.Rodgers	32
N 24	@ Detroit LionsW	27	15	66,263	FdF	A.Rodgers	dome
D 4	@ New York Giants	38	35	80,634	MLS	A.Rodgers	52
D 11	Oakland Raiders W	46	16	70,524	LF	A.Rodgers	43
D 18	@ Kansas City Chiefs L	14	19	74,093	ArS	A.Rodgers	50
D 25	Chicago BearsW	35	21	70,574	LF	A.Rodgers	37
J 1	Detroit Lions W	45	41	70,294	LF	M.Flynn	31
		560	359	1.123.023			
Home	: 8-0 (564,097) Away: 7-1 (55			, .,			
	Divisional Playoff	-,	/				
	lew York GiantsL	20	37	72,080	LF	A.Rodgers	31

	GB	Орр
Total First Downs	353	358
Rushing	89	96
Passing	230	246
Penalty	34	16
Third Downs	.91/189	83/195
Efficiency	48.1	42.6
Fourth Downs	4/8	4/16
Efficiency	50.0	25.0
Possession Avg	30:29	29:31
Total Net Yards	6482	6585
Avg. Per Game	405.1	411.6
Total Plays	988	1049
Avg. Per Play	6.6	6.3
Net Yards Rushing .	1558	1789
Avg. Per Game	97.4	111.8
Total Rushes		383
Net Yards Passing .	4924	4796
Avg. Per Game		299.8
Sacked/Yards Lost		29/192
Gross Yards		4988
Att./Completions		637/390
Completion Pct		61.2
Had Intercepted		31
Punts/Average		58/43.0
Net Punting Avg		58/37.2
Penalties/Yards		122/948
Fumbles/Ball Lost		19/7
Touchdowns		41
Rushing		10
Passing		29
Returns	7	2

By Quarter	Q1	Q2	Q3	Q4	OT	Pts
Packers	132	154	150	124	0	560
Opponents	66	97	66	130	0	359

Pri	mary Starte	rs	
WR	D.Driver	LDE	R.Pickett
LT	M.Newhouse	NT	B.Raji
	C.Clifton	RDE	H.Green
LG	T.Lang		J.Wynn
C	S.Wells	LOLB	C.Matthews
RG	J.Sitton	BLB	A.Hawk
RT	B.Bulaga	MLB	D.Bishop
TE	J.Finley	ROLB	E.Walden
WR	GJennings	LCB	C.Woodson
QB	A.Rodgers	RCB	T.Williams
RB	R.Grant	SS	C.Peprah
FB	J.Kuhn	FS	M.Burnett

Rushing	No	Yc	ls	Avg	Long	TD
Starks	133	57	8	4.3	40	- 1
Grant	134	- 55	9	4.2	47t	2
Rodgers	. 60	25	7	4.3	25	3
Kuhn	. 30	7	8	2.6	12	4
*Saine	. 18	6	69	3.8	10	0
*A.Green	3	- 1	1	3.7	8	0
Masthay	1		6	6.0	6	0
*Cobb			5	2.5	4	0
Raji	1		1	1.0	1t	- 1
Flynn			-6	-0.5	3t	1
Packers	395	155	8	3.9	47t	12
Opponents	383	178	39	4.7	54t	10
NFC North	W	<u>L</u>]		Pct	Pts	OP
Green Bay	.15	1 0) .	938	560	359

Green Bay15	10.	.938	560	359
Detroit 10	6 0	.625	474	387
Chicago 8	8 0	.500	353	341
Minnesota 3 13	3 0	.188	340	449
4				
Receiving No	Yds		Long	
Nelson 68	1263	18.6	93t	15
G.Jennings 67	949	14.2	79t	9
Finley 55	767	13.9	41	8
J.Jones 38	635	16.7	70t	7
Driver 37	445	12.0	35t	6
Starks 29	216	7.4	17	0
*Cobb 25	375	15.0	61	1
Grant19	268	14.1	80t	1
Kuhn 15	77	5.1	11	2
*Saine10	69	6.9	22	0
Crabtree 6	38	6.3	15	1
Quarless 3	36	12.0	21	0
*D.Williams 2	13	6.5	7	0
*A.Green 1	6	6.0	6	0
	•	0		

Opponents	390 4	988	12.8	72	29
Sacks: Matthe Walden 3, Wynn Hawk 1.5, Burne Zombo 1, Packer	3, W ett 1, I	loods B.Jon	on 2, es 1,	Bush So'ot	1.5

*	-	rookie

Passing At	Cmp	Yds	Cmp%	Yds/Att	TD	TD%	Int	Int%	LG	Sck/Yds Rtng
Rodgers 502	343	4643	68.3	9.25	45	9.0	6	1.2	93t	36/219 122.5
Flynn 49	33	518	67.3	10.57	6	12.2	2	4.1	80t	5/18 124.8
*Cobb	0	0	0.0	0.00	0	0.0	0	0.0		0/0 39.6
Packers 552	376	5161	68.1	9.35	51	9.2	8	1.4	93t	41/237 122.6
Opponents . 637	390	4988	61.2	7.83	29	4.6	31	4.9	72	29/192 80.6

1 **51**

		_	_	_			_	
Scoring	TD				PAT			PTS
Crosby	0	0	0	0	68/69	24/28		140
Nelson	15	0	15	0			0	90
G.Jennings	9	0	9	0			0	54
Finley	8	0	8	0			0	48
J.Jones	7	0	7	0			0	42
Driver	6	0	6	0			0	36
Kuhn	6	4	2	0			0	36
*Cobb	3	0	1	2			0	18
Grant	3	2	1	0			0	18
Rodgers	3	3	0	0			0	18
Crabtree	1	0	1	0			0	6
Flynn	1	1	0	0			0	6
Matthews	1	0	0	1			0	6
Peprah	1	0	0	1			0	6
Raji	1	1	0	0			0	6
Starks	1	1	0	0			0	6
*R.Taylor	1	0	1	0			0	6
Walden	1	0	0	1			0	6
T.Williams	1	0	0	1			0	6
Woodson	1	0	0	1			0	6
Packers	70	12	51	7	68/69	24/28	0	560
Opponents	41	10	29	2	35/35	22/27	2	359
2-Point	Со	nv	er	sio	ns:	Packe	rs	0-1
Opponents	4-6							

Field Goals 1-19	20-29	30-39	40-49	50+
Crosby 1/1	4/5	14/14	3/5	2/3
Packers 1/1	4/5	14/14	3/5	2/3
Opponents 1/1	6/6	10/11	2/5	3/4
Crosby: ()(37G,1				
(32G,35G,56G,30G				3,58G)
(47G)(25G)(29N)(3	35G,32	G)(43N	,31G)	
(34G,38G,49G,33G	i)(54N)	()(22G	47N)	
Opponents: (30	G,38G)	(20G,3	3G,21G	i)
(25G)(27G)()(47N,	36G)(5	2G,460	(52G)
(52N)(23G,32G)(4	7N)(38	G,50G)	()	
(19G,32G,46G,20G	a)(49N,	35G,30	G)(300	3,39N)

Interceptions No	Yds	Avg	Long	TD
Woodson 7	63	9.0	30t	1
Peprah 5	147	29.4	76	1
T.Williams 4	92	23.0	43t	1
Shields 4	68	17.0	60	0
Matthews 3	47	15.7	38t	1
Burnett 3	0	0.0	0	0
Bush 2	39	19.5	35	0
Francois 2	1	0.5	1	0
*Smith 1	11	11.0	11	0
Packers 31	468	15.1	76	4
Opponents 8	63	7.9	30	0

Punting	No	Yds	Avg	TB	In	Lg	В
Masthay	. 55	2506	45.6	4	23	71	0
Packers	. 55	2506	45.6	4	23	71	0
Opponents	. 58	2492	43.0	2	18	71	0

Punt Returns Ret	FC	Yds	Avg	Long	TD
*Cobb26	18	295	11.3	80t	1
Bush 1	0	0	0.0	0	0
Nelson0	1	0			0
Packers 27	19	295	10.9	80t	1
Opponents24	10	305	12.7	72t	1

Kickoff Returns No	Yds	Avg	Long	TD
*Cobb 34	941	27.7	108t	1
Driver 2	5	2.5	5	0
*Saine	40	20.0	20	0
Crabtree 1	11	11.0	11	0
Lee 1	-1	-1.0	-1	0
Woodson 1	9	9.0	9	0
Packers 41	1005	24.5	108t	1
Opponents 59	1378	23.4	57	0

			_		0	0: :: 00	-
	Coach: Mike McCarthy	<u>GB</u>	Opp	Attend	Site	Starting QB	Temp
S 9	San Francisco 49ers L		30	70,523	LF	A.Rodgers	72
S 13	Chicago BearsW		10	70,543	LF	A.Rodgers	60
S 24	@ Seattle Seahawks L	12	14	68,218	CIF	A.Rodgers	67
S 30	New Orleans SaintsW	28	27	70,571	LF	A.Rodgers	64
0 7	@ Indianapolis Colts L	27	30	67,020	LOS	A.Rodgers	dome
0 14	@ Houston Texans W	42	24	71,702	RtS	A.Rodgers	dome
0 21	@ St. Louis RamsW	30	20	64,359	EJD	A.Rodgers	dome
0 28	Jacksonville JaguarsW	24	15	70,464	LF	A.Rodgers	44
N 4	Arizona Cardinals W	31	17	70,504	LF	A.Rodgers	39
N 18	@ Detroit LionsW	24	20	63,716	FdF	A.Rodgers	dome
N 25	@ New York GiantsL	10	38	80,365	MIS	A.Rodgers	34
D 2	Minnesota Vikings W	23	14	70,567	LF	A.Rodgers	45
D 9	Detroit Lions W	27	20	70,382	LF	A.Rodgers	33
D 16	@ Chicago BearsW	21	13	62,534	SF	A.Rodgers	44
D 23	Tennessee Titans W	55	7	70,508	LF	A.Rodgers	24
D 30	@ Minnesota Vikings L	34	37	64,134	MD	A.Rodgers	dome
		433	336	1,112,270			
Home	: 7-1 (564,062) Away: 4-4 (54	8,20	(8)				
NFC V	Wild Card Playoff		,				
J 5	Minnesota VikingsW	24	10	71,548	LF	A.Rodgers	29
NFC D	Divisional Playoff			,			
J 12	,	31	45	69,732	CP	A.Rodgers	48

<u>G</u>	B Opp	
Total First Downs 34	41 308	
Rushing	85 83	
Passing 21		
Penalty4	43 34	
Third Downs 90/21	13 83/218	
Efficiency		
Fourth Downs7/1		
Efficiency	39.1	
Possession Avg 30:2	26 29:34	
Total Net Yards 575	51 5388	
Avg. Per Game 359.	9.4 336.8	
Total Plays 104	42 1033	
Avg. Per Play 5.	5.5 5.2	
Net Yards Rushing 170	02 1896	
Avg. Per Game 106.	5.4 118.5	
Total Rushes 43	33 418	
Net Yards Passing 404		
Avg. Per Game 253.	3.1 218.3	
Sacked/Yards Lost51/29		
Gross Yards 434	42 3801	
Att./Completions 558/37		
Completion Pct67.		
Had Intercepted		
Punts/Average 71/42.	2.9 75/44.7	
Net Punting Avg 71/38.		
Penalties/Yards 103/92		
Fumbles/Ball Lost 16/		
Touchdowns5		
Rushing		
Passing 4		
Returns	. 4 1	

By Quarter	Q1	Q2	Q3	Q4	OT Pts	
Packers	83	126	89	135	0 433	
Opponents	53	118	80	85	0 336	

Pri	mary Starte	rs	
WR	G.Jennings	LDE	R.Pickett
= 1	J.Jones	NT	B.Raji
LT	M.Newhouse	RDE	C.Wilson
LG	T.Lang	LOLB	*N.Perry
C	J.Saturday		E.Walden
RG	J.Sitton	BLB	A.Hawk
RT	B.Bulaga	MLB	D.Smith
	*D.Barclay		B.Jones
TE	J.Finley	ROLB	C.Matthews
WR	J.Nelson	LCB	T.Williams
257	R.Cobb	RCB	S.Shields
QB	A.Rodgers		*C.Hayward
RB	C.Benson	SS	C.Woodson
500	A.Green	FS	M.Burnett
FB	J.Kuhn		M.Jennings

Rushing	No	Yds	Avg	Long	TD
Green	135	464	3.4	41	0
Rodgers	. 54	259	4.8	27t	2
Starks	. 71	255	3.6	22t	- 1
Benson	. 71	248	3.5	11	- 1
Harris	. 34	157	4.6	21	2
Cobb	. 10	132	13.2	28	0
Grant	. 31	127	4.1	18	2
Kuhn	. 23	63	2.7	9	- 1
Harrell	4	-3	8	0	0
Packers	433	1702	3.9	41	9
Opponents	418	1896	4.5	82t	12

NFC North Green Bay. Minnesota Chicago Detroit	.11 .10 .10	5 6	0 0	.625 .625	433 379 375	336 348 277
Receiving Cobb J.Jones Finley	64) 4	954 784	Avg 11.9 12.3 10.9	39t 49	8 14

0	pponents.	.313	3801	12.1	80t	24
	ackers				73	40
	odgers		-1	-1.0	-1	0
	ylor		11	11.0	11	0
Gr	ant	1	34	34.0	34	0
Ha	ırris	2	17	8.5	11	0
	arks		31	7.8	9	0
* E	Boykin	5	27	5.4	9	0
D.	Williams	7	57	8.1	12	0
Dr	iver	8	77	9.6	26t	2
Cr	abtree	8	203	25.4	72t	3
Be	nson	14	97	6.9	18	0
Κι	ıhn	15	148	9.9	32	0
	een		125	6.9	19	0
G.	Jennings	36	366	10.2	45	4
Ne	lson	49	745	15.2	73	7
Fir	nley	61	667	10.9	40	2
J.,	Jones	64	784	12.3	49	14

Sacks: Matthews 13.0, Neal 4.5, *Moses
4.0, Hawk 3.0, Walden 3.0, Wilson 2.5,
*Worthy 2.5, Burnett 2.0, *Daniels 2.0,
B.Jones 2.0, *Perry 2.0, Smith 2.0,
Woodson 1.5, House 1.0, Shields 1.0,
Packers 47.0, Opponents 51.0

Att	Cmp	Yds	Cmp%	Yds/Att	TD	TD%	Int	Int%	LG	Sck/Yds	Rtng
552	371	4295	67.2	7.78	39	7.1	8	1.4	73	51/293	108.0
4	2	20	50.0	5.00	0	0.0	0	0.0	11	0/0	64.6
2	- 1	27	50.0	13.50	- 1	50.0	0	0.0	27t	0/0	135.4
558	374	4342	67.0	7.78	40	7.2	8	1.4	73	51/293	108.3
568	313	3801	55.1	6.69	24	4.2	18	3.2	80t	47/309	76.8
	552 4 2 558	4 2 2 1 558 374	. 552 371 4295 4 2 20 2 1 27 . 558 374 4342	.552 371 4295 67.2 4 2 20 50.0 2 1 27 50.0 558 374 4342 67.0	.552 371 4295 67.2 7.78 4 2 20 50.0 5.00 2 1 27 50.0 13.50 .558 374 4342 67.0 7.78	.552 371 4295 67.2 7.78 39 4 2 20 50.0 50.0 0 2 1 27 50.0 13.50 1 .558 374 4342 67.0 7.78 40	552 371 4295 67.2 7.78 39 7.1 4 2 20 50.0 5.00 0 0.0 2 1 27 50.0 13.50 1 50.0 558 374 4342 67.0 7.78 40 7.2	$\begin{array}{cccccccccccccccccccccccccccccccccccc$.552 371 4295 67.2 7.78 39 7.1 8 1.4 4 2 20 50.0 5.00 0 0.0 0 0.0 2 1 27 50.0 13.50 1 50.0 0 0.0 .558 374 4342 67.0 7.78 40 7.2 8 1.4	.552 371 4295 67.2 7.78 39 7.1 8 1.4 73 4 2 20 50.0 5.00 0 0.0 0 0.0 11 2 1 27 50.0 13.50 1 50.0 0 0.27t 558 374 4342 67.0 7.78 40 7.2 8 1.4 73	Att Cmp Yds Cmp% Yds/Att TD Int Int LG ScV/Yds .552 371 4295 67.2 7.78 39 7.1 8 1.4 73 51/293 4 2 20 50.0 5.00 0 0.0 0 0.0 11 0/0 2 1 27 50.0 13.50 1 50.0 0 0.0 0.0 27 10 0 558 374 3422 67.0 7.78 40 7.2 8 1.4 73 51/293 568 313 3801 55.1 6.69 24 4.2 18 3.2 801 47/309

Scoring	TD	Ru	Pa	Rt	PAT	FG	s	PTS
Crosby	0	0	0	0	50/50	21/33	0	113
J.Jones	14	0	14	0			0	84
Cobb	9	0	8	1			0	54
Nelson	7	0	7	0			0	44
G.Jennings	4	0	4	0			0	24
Crabtree	3	0	3	0			0	18
Driver	2	0	2	0			0	12
Finley	2	0	2	0			0	12
Grant	2	2	0	0			0	12
Harris	2	2	0	0			0	12
Rodgers	2	2	0	0			0	12
Benson	1	1	0	0			0	6
*Daniels	1	0	0	1			0	6
M.Jennings	1	0	0	1			0	6
Kuhn	1	1	0	0			0	6
*Moses	1	0	0	1			0	6
Starks	1	1	0	0			0	6
Packers	53	9	40	4	50/50	21/33	0	433
Opponents	37	12	24	1	34/34	26/30	0	336
Field Goals		- 19)-2 9	30-39 5/7			<u>50+</u> 2/9
D1		10		- /-	- /-			0/0

Packers	.0/0	5/5	5/7	9/12	2/9
Opponents.		8/8	7/7	6/8	5/7
Crosby: ()(4					
(52N,51N)()(-	47G,5	8N,230	3,48G)(3	32N,25	iG)
(44N,33G)(50	N,381	N,39G)	(55N,28	G)	
(30G,53N,47)	G,31G)(49G,	51N,410	a)(43N	,42N)
(26G,48G)(51	IG,400	G)			

Opponents: (40G,43G,63G)(45G)() (20G,27G,48N)(24G,53N,50G,28G)(51G) (50G,43G)(38G,22G,32G)(20G)(30G,27G) (43G)(42N)(46G,51N,34G)(34G,34G)() (54G,37G,29G)

Interceptions No	Yds	Avg	Long	TD
*Hayward 6	81	13.5	24	0
Shields 3	32	10.7	32	0
T.Williams2	38	19.0	38	0
Walden 2	22	11.0	20	0
Burnett 2	1	0.5	1	0
M.Jennings 1	72	72.0	72t	1
*McMillian 1	0	0.0	0	0
Woodson1	0	0.0	0	0
Packers 18	246	13.7	72t	1
Opponents8	47	5.9	20	0

Punting No	Yds	Avg	TB	In	Lg	В
Masthay 70	3043	43.5	5	30	65	1
Packers 71	3043	42.9	5	30	65	1
Opponents. 75	3350	44.7	2	22	73	1

FC	Yds	Avg	Long	TD
21	292	9.4	75t	1
1	103	25.8	58	0
0	0	0.0	0	0
22	395	11.0	75t	1
26	179	7.5	25	0
	21 1 0 22	21 292 1 103 0 0 22 395	21 292 9.4 1 103 25.8 0 0 0.0 22 395 11.0	1 103 25.8 58 0 0 0.0 0 22 395 11.0 75t

Kickoff Returns No	Yds	Avg	Long	TD
Cobb 38	964	25.4	46	0
Ross 3	86	28.7	44	0
D.Williams2	24	12.0	12	0
Packers 43	1074	25.0	46	0
Opponents 51	1193	23.4	41	0

^{* –} rookie

	OVI	ERAL	L			НС	M	E	G	REE	N	BA	Υ	MI	LW	Άι	JK	EE	ä	A۱	NA	Υ	
Year	W	<u>L</u> I		<u>ct</u>	<u>Year</u>	W		T Pct	Year	W	Ļ	Ī	Pct	Year	W	L	I	Pct	Year	W			Pct
1921 1922	3 4	2 1			1921 1922	3	1	0 .750 1 .750	1921 1922	3	1	0 1	.750 .750	1921 1922	-	-	-		1921 1922	0 *1	1 2		.000 .333
1923	7	2 1	.77	78	1923	4	2	1 .667	1923	4	2	1	.667	1923	-	-	-	-	1923	3	0		.000
1924 1925	7 8	4 0			1924 1925	5 6	0	0 1.000	1924 1925	5 6	0		1.000	1924 1925					1924 1925	2	4 5		.333 .286
1926	7	3 3			1926	4	1	2 .800	1926	4	1	2	.800	1926	-	-	-	-	1926	3	2	1	.600
1927 1928	7 6	2 1			1927 1928	6 3	1	0 .857 2 .600	1927 1928	6 3	1	0	.857 .600	1927 1928	-	-	-		1927 1928	1	1		.500 .600
1929	12		1.00	00	1929	5	0	0 1.000	1929	5	0		1.000	1929	-	-	-	-	1929	7	0	11	.000
1930 1931	10 12	3 1	.76		1930 1931	6 8	0	0 1.000 0 1.000	1930 1931	6 8	0		1.000	1930 1931	-	-	-	-	1930 1931	4	3		.571 .667
1932	10	3 1	.76	69	1932	5	0	1 1.000	1932	5	0	1	1.000	1932	-	-	-	-	1932	5	3	0	.625
1933 1934	5 7	7 1 6 0			1933 1934	3 4	2	1 .600 0 .571	1933 1934	3	1	1	.750 .600	1933 1934	0 1	1	0	.000	1933 1934	2	5 3		.286 .500
1935	8	4 0			1935	5	2	0 .714	1935	4	1	0	.800	1935	1	1	0	.500	1935	3	2		.600
1936 1937	10 7	1 1	.90 .63.		1936 1937	5 4	1	0 .833 0 .667	1936 1937	3	1	0	.750 .500	1936 1937	2	0		000.	1936 1937	5 3	0 2		.000 .600
1938	8	3 0			1938	4	2	0 .667	1938	2	2	0	.500	1938	2	0		.000	1938	*4	1		.800
1939 1940	9	2 0	.8. 1 16.		1939 1940	5 4	1	0 .833	1939 1940	3	1	0	.750 .500	1939 1940	2	0		.000	1939 1940	4	1		.800 .500
1941	10	1 0	.90	09	1941	5	1	0 .833	1941	2	1	0	.667	1941	3	0	0 1	.000	1941	5	0	0 1	.000
1942 1943	8 7	2 1			1942 1943	4	1	0 .800 1 .667	1942 1943	2	1	0	.667 1.000	1942 1943	2	0 1	0 1	.000	1942 1943	4 5	1		.800 .833
1944	8	2 0	.80	00	1944	5	0	0 1.000	1944	3	0		000.1	1944	2	0		.000	1944	3	2	0	.600
1945 1946	6	4 0			1945 1946	4	1	0 .800	1945 1946	2	1	0	.667	1945 1946	2	0	0 1	.500	1945 1946	2	2		.400 .667
1947	6	5 1			1947	4	2	0 .667	1947	2	1	0	.667	1947	2	1	0	.667	1947	2	3		.400
1948 1949	3	9 0			1948 1949	2	4 5	0 .333 0 .167	1948 1949	2	1	0	.667	1948 1949	0 1	3	0	.000	1948 1949	1	5 5		.167 .167
1950	3	9 0			1950	3	3	0 .500	1950	2	2	0	.500	1950	1	1	0	.500	1950	0	6		.000
1951 1952	3 6	9 0			1951 1952	2	4	0 .333 0 .500	1951 1952	1	3 2	0	.250	1951 1952	1	1	0	.500 .667	1951 1952	1	5 3		.167 .500
1953	2	9 1			1953	1	5	0 .167	1953	1	2	0	.333	1953	0	3	0	.000	1953	1	4		.200
1954 1955	4 6	8 0			1954 1955	2 5	4	0 .333 0 .833	1954 1955	0 3	3 0	0.	.000.	1954 1955	2	1	0	.667 .667	1954 1955	2 1	4 5		.333 .167
1956	4	8 0			1956	2	4	0 .333	1956	0	3	0	.000	1956	2	1	0	.667	1956	2	4		.333
1957 1958	3 1	9 0	.09		1957 1958	1	5 4	0 .167 1 .200	1957 1958	1	2	1	.333	1957 1958	0	3 2	0	.000	1957 1958	0	6		.333
1959	7 8	5 0			1959	4	2	0 .667 0 .667	1959	4	0		1.000 .750	1959	0	2	0	.000	1959	3	3	0	.500
1960 1961	11	3 0			1960 1961	6	1	0 .857	1960 1961	4	0	0.	1.000	1960 1961	2	1	0	.667	1960 1961	5	2		.667 .714
1962 1963	13 11	1 0			1962 1963	7 6	0	0 1.000 0 .857	1962 1963	4	0	0.	1.000 .750	1962 1963	3	0		000.	1962 1963	6 5	1		.857 .833
1964	8	5 1			1964	4	3	0 .571	1964	2	2	0	.500	1964	2	1		.667	1964	4	2		.667
1965 1966	10 12	3 1			1965 1966	6	1	0 .857 0 .857	1965 1966	3	1	0	.750 .750	1965 1966	3	0		.000	1965 1966	4	2		.667 .857
1967	9	4 1			1967	4	2	1 .667	1967	2	i	1	.667	1967	2	1	0	.667	1967	5	2		.714
1968 1969	6 8	7 1 6 0		62 71	1968 1969	2 5	5 2	0 .286 0 .714	1968 1969	1	3	0	.250 .750	1968 1969	1	2	0	.333	1968 1969	4	2		.667 .429
1970	6	8 0	.42	29	1970	4	3	0 .571	1970	2	2	0	.500	1970	2	1	0	.667	1970	2	5		.286
1971 1972	4 10	8 2			1971 1972	3 4	3	1 .500 0 .571	1971 1972	2	2	0	.500 .500	1971 1972	1	1	1	.500 .667	1971 1972	1 6	5 1		.167 .857
1973	5	7 2	.42	29	1973	3	2	2 .571	1973	1	2	1	.375	1973	2	0	1	.833	1973	2	5	0	.286
1974 1975	6 4	8 0			1974 1975	4	3 4	0 .571 0 .429	1974 1975	1	3	0	.250	1974 1975	3	0	0 1	.000	1974 1975	2	5 6		.286 .143
1976	5	9 0	.35	57	1976	4	3	0 .571	1976	2	2	0	.500	1976	2	1	0	.667	1976	1	6	0	.143
1977 1978	8	10 0 7 1			1977 1978	2 5	5 2	0 .286 1 .688	1977 1978	1 2	3 1	0	.250 .625	1977 1978	1	2	0	.333 .750	1977 1978	2	5 5		.286 .375
1979	5	11 0	.3	13	1979	4	4	0 .500	1979	1	4	0	.200	1979	3	0	0 1	.000	1979	1	7	0	.125
1980 1981	5 8	10 1			1980 1981	4	4	0 .500 0 .500	1980 1981	3	1	0	.750 .600	1980 1981	1	2		.250	1980 1981	1	6 4		.188
1982	5	3 1	.6	11	1982	3	1	0 .750	1982	0	1	0	.000	1982	3	0	0 1	.000	1982	2	2	1	.500
1983 1984	8	8 0			1983 1984	5 5	3	0 .625 0 .625	1983 1984	3	2	0	.600 .600	1983 1984	2	1	0	.667 .667	1983 1984	3	5 5		.375 .375
1985	8	8 0	.50	00	1985	5	3	0 .625	1985	3	2	0	.600	1985	2	1	0	.667	1985	3	5	0	.375
1986 1987	4 5	12 0 9 1			1986 1987	1	7 5	0 .125 1 .313	1986 1987	0 1	5 4	0	.000	1986 1987	1	2 1	0	.333	1986 1987	3	5 4		.375 .429
1988	4	12 0	.25	50	1988	2	6	0 .250	1988	1	4	0	.200	1988	1	2	0	.333	1988	2	6	0	.250
1989 1990	10 6	6 0			1989 1990	6 3	2 5	0 .750 0 .375	1989 1990	3 1	2 4	0	.600	1989 1990	3 2	0 1	0	.000 .667	1989 1990	4	4 5		.500 .375
1991	4	12 0	.2	50	1991	2	6	0 .250	1991	1	4	0	.200	1991	1	2	0	.333	1991	2	6	0	.250
1992 1993	9	7 0 7 0			1992 1993	6 6	2	0 .750 0 .750	1992 1993	3 4	2 1		.600 .800	1992 1993	3 2	0 1		.000 .667	1992 1993	3	5 5		.375 .375
1994 1995	9 11	7 0 5 0			1994 1995	7 7	1	0 .875 0 .875	1994 1995	5 7	0		1.000	1994 1995	2	1		.667	1994 1995	2	6 4	0	.250 .500
1 223	11	J (.00	00	1990	-		0 .073	1333	1	1	U	.875	1990					1990	4	4	U	.500

	OVERALL					НС	MC	E	G	REE	N	ва	Υ	М	ILW	ΑU	KE	E		ΑV	VA	Υ	
Year	W	L	Τ	Pct	Year	W	L	T Pct	Year	W	L	Τ	Pct	Year	W	L	Τ	Pct	Year	W	L	Τ	Pct
1996	13	3	0	.813	1996	8	0	0 1.000	1996	8	0	0 1	.000	1996	-	-	-	-	1996	5	3	0	.625
1997	13	3	0	.813	1997	8	0	0 1.000	1997	8	0	0 1	.000	1997	-	-	-	-	1997	5	3	0	.625
1998	11	5	0	.688	1998	7	1	0 .875	1998	7	1	0	.875	1998	-	-	-	-	1998	4	4	0	.500
1999	8	8	0	.500	1999	5	3	0 .625	1999	5	3	0	.625	1999	-	-	-	-	1999	3	5	0	.375
2000	9	7	0	.563	2000	6	2	0 .750	2000	6	2	0	.750	2000	-	-	-	-	2000	3	5	0	.375
2001	12	4	0	.750	2001	7	1	0 .875	2001	7	1	0	.875	2001	-	-	-	-	2001	5	3	0	.625
2002	12	4	0	.750	2002	8	0	0 1.000	2002	8	0	0 1	.000	2002	-	-	-	-	2002	4	4	0	.500
2003	10	6	0	.625	2003	5	3	0 .625	2003	5	3	0	.625	2003	-	-	-	-	2003	5	3	0	.625
2004	10	6	0	.625	2004	4	4	0 .500	2004	4	4	0	.500	2004	-	-	-	-	2004	6	2	0	.750
2005	4	12	0	.250	2005	3	5	0 .375	2005	3	5	0	.375	2005	-	-	-	-	2005	1	7	0	.125
2006	8	8	0	.500	2006	3	5	0 .375	2006	3	5	0	.375	2006	-	-	-	-	2006	5	3	0	.625
2007	13	3	0	.813	2007	7	1	0 .875	2007	7	1	0	.875	2007	-	-	-	-	2007	6	2	0	.750
2008	6	10	0	.375	2008	4	4	0 .500	2008	4	4	0	.500	2008	-	-	-	-	2008	2	6	0	.250
2009	11	5	0	.688	2009	6	2	0 .750	2009	6	2	0	.750	2009	-	-	-	-	2009	5	3	0	.625
2010	10	6	0	.625	2010	7	1	0 .875	2010	7	1	0	.875	2010	-	-	-	-	2010	3	5	0	.375
2011	15	1	0	.938	2011	8	0	0 1.000	2011	8	0	0 1	.000	2011	-	-	-	-	2011	7	1	0	.875
2012	11	5	0	.688	2012	7	1	0 .875	2012	7	1	0	.875	2012	-	-	-	-	2012	4	4	0	.500
	690 530 36 .565 402 214 16 .652					16 .652		297 1	153	13	.659		105	61	3	.631	#	288 3	316	20	.477		
* includes and marked site violation.																							

^{*} includes one neutral-site victory

includes two neutral-site victories

ALL-TIME VS. NFC CENTRAL

Year W-L-T	Home	Road	Chi	Det	Min	TB
1970 2-4-0	2-1-0	0-3-0	1-1-0	0-2-0	1-1-0	
1971 2-3-1	1-1-1	1-2-0	2-0-0	0-1-1	0-2-0	
1972 5-1-0	2-1-0	3-0-0	2-0-0	2-0-0	1-1-0	
1973 1-4-1	0-2-1	1-2-0	1-1-0	0-1-1	0-2-0	
1974 3-3-0	2-1-0	1-2-0	1-1-0	1-1-0	1-1-0	
1975 1-5-0	1-2-0	0-3-0	1-1-0	0-2-0	0-2-0	
1976 1-5-0	1-2-0	0-3-0	0-2-0	1-1-0	0-2-0	
1977 2-5-0	1-2-0	1-3-0	0-2-0	1-1-0	0-2-0	1-0-0
1978 5-2-1	3-0-1	2-2-0	1-1-0	2-0-0	0-1-1	2-0-0
1979 3-5-0	2-2-0	1-3-0	0-2-0	2-0-0	1-1-0	0-2-0
1980 3-4-1	2-2-0	1-2-1	1-1-0	0-2-0	2-0-0	0-1-1
1981 4-4-0	2-2-0	2-2-0	2-0-0	1-1-0	1-1-0	0-2-0
1982 1-2-0	1-1-0	0-1-0	0-0-0	0-2-0	1-0-0	0-0-0
1983 4-4-0	2-2-0	2-2-0	1-1-0	0-2-0	1-1-0	2-0-0
1984 5-3-0	3-1-0	2-2-0	1-1-0	1-1-0	2-0-0	1-1-0
1985 6-2-0	3-1-0	3-1-0	0-2-0	2-0-0	2-0-0	2-0-0
1986 3-5-0	1-3-0	2-2-0	0-2-0	1-1-0	0-2-0	2-0-0
1987 3-4-0	1-3-0	2-1-0	0-2-0	1-1-0	2-0-0	0-1-0
1988 2-6-0	1-3-0	1-3-0	0-2-0	0-2-0	2-0-0	0-2-0
1989 5-3-0	3-1-0	2-2-0	2-0-0	1-1-0	1-1-0	1-1-0
1990 3-5-0	2-2-0	1-3-0	0-2-0	1-1-0	1-1-0	1-1-0
1991 3-5-0	1-3-0	2-2-0	0-2-0	0-2-0	1-1-0	2-0-0
1992 4-4-0	2-2-0	2-2-0	1-1-0	2-0-0	0-2-0	1-1-0
1993 4-4-0	3-1-0	1-3-0	1-1-0	1-1-0	0-2-0	2-0-0
1994 6-2-0	4-0-0	2-2-0	2-0-0	1-1-0	1-1-0	2-0-0
1995 5-3-0	4-0-0	1-3-0	2-0-0	1-1-0	1-1-0	1-1-0
1996 7-1-0	4-0-0	3-1-0	2-0-0	2-0-0	1-1-0	2-0-0
1997 7-1-0	4-0-0	3-1-0	2-0-0	1-1-0	2-0-0	2-0-0
1998 4-4-0	3-1-0	1-3-0	2-0-0	1-1-0	0-2-0	1-1-0
1999 4-4-0	3-1-0	1-3-0	1-1-0	1-1-0	1-1-0	1-1-0
2000 5-3-0	3-1-0	2-2-0	1-1-0	1-1-0	2-0-0	1-1-0
2001 6-2-0	4-0-0	2-2-0	2-0-0	2-0-0	1-1-0	1-1-0
119-112-4	71-44-3	48-68-1	32-30-0	30-32-2	29-33-1	28-17-1

first-place finishes in bold

FOR THE RECORD

Founded as a town team in 1919, with Woodrow Wilson in the White House, the Green Bay Packers own a 690-530-36 regularseason record in their 92 NFL seasons (1921-2012) - a .565 winning percentage. They played independently from 1919-1920.

The Packers are 297-153-13 (.659) in Green Bay and were 105-61-3 (.631) in Milwaukee for an overall home mark of 402-214-16 (.652). The team played league games in Milwaukee annually from 1933-94

On the road, Green Bay stands 288-316-20 (.477), a mark that includes two neutral-site contests.

Over their 94 years of existence, the Packers have played 1,702 games. The total includes the regular-season record and the league's second-best playoff mark, 30-18 (.625). The overall breakdown:

All-Time W	L	т	Pct
Regular Season, NFL 690	530		.565
Playoffs30	18	0	.625
Preseason	145	9	.585
Other Non-League Games 12	2 3	2	.800
Independent, 1919-1920 19) 2	1	.905
Totals 956	698	48	.578

BY DECADE, REGULAR SEASON

	Overall	Pct	Home	Pct	Away	Pct
1921-29	61-25-13	.709	39-8-6	.830	22-17-7	.564
1930-39	86-35-4	.711	49-13-2	.790	37-22-2	.627
1940-49	62-44-4	.585	33-20-1	.623	29-24-3	.547
1950-59	39-79-2	.331	24-35-1	.407	15-44-1	.254
1960-69	96-37-5	.722	50-18-1	.735	46-19-4	.708
1970-79	57-82-5	.412	36-32-4	.528	21-50-1	.296
1980-89	65-84-3	.438	37-38-1	.493	28-46-2	.382
1990-99	93-67-0	.581	59-21-0	.738	34-46-0	.425
2000-09	95-65-0	.594	53-27-0	.663	42-38-0	.525
2010-pres.	36-12-0	.750	22-2-0	.917	14-10-0	.583
Matar From 1	1001 71 tio	~~~~	ware not includ	lad in u	innina navaanta	~~

LARGEST MARGINS

... of Victory

- 1. 53 points (56-3) Oct. 23, 1966, vs. Atlanta at Milw.
- 2. 49 points (49-0) Sept. 30, 1962, vs. Chicago Bears 49 points (49-0) Nov. 11, 1962, at Philadelphia
- 49 points (52-3) Oct. 9, 2005, vs. New Orleans 48 points (55-7) Nov. 12, 1967, vs. Cleveland Browns at Milw.
- 48 points (55-7) Dec. 23, 2012, vs. Tennessee
- 6. 47 points (47-0) Oct. 15, 1933, vs. Pittsburgh 47 points (54-7) Nov. 23, 1941, at Pittsburgh
- 8. 43 points (50-7) Nov. 24, 1940, at Detroit
- 9. 42 points (45-3) Oct. 9, 1988, vs. New England at Milw.
- 10. 41 points (41-0) Oct. 14, 1934, vs. Cincinnati 41 points (55-14) Oct. 2, 1983, vs. Tampa Bay
- 38 points (45-7) Oct. 8, 1961, vs. Baltimore Colts 38 points (48-10) Dec. 27, 2009, vs. Seattle 38 points (45-7) Nov. 7, 2010, vs. Dallas Cowboys 38 points (45-7) Nov. 14, 2011, vs. Minnesota
- 16. 37 points (43-6) Nov. 6, 1921, vs. Evansville *37 points (37-0) Dec. 31, 1961, vs. N.Y. Giants 37 points (40-3) Dec. 11, 1994, vs. Chicago Bears 37 points (37-0) Sept. 24, 2001 vs. Washington

... of Defeat

- 1. 56 points (56-0) Nov. 2, 1958, at Baltimore Colts
- 54 points (61-7) Dec. 7, 1980, at Chicago Bears
- 46 points (49-3) Nov. 21, 1948, vs. N.Y. Giants at Milw.
- 45 points (48-3) Dec. 19, 2005, at Baltimore Ravens
- 41 points (48-7) Oct. 2, 1949, vs. L.A. Rams
- 6. 40 points (40-0) Sept. 20, 1970, vs. Detroit
- 39 points (45-6) Oct. 18, 1959, vs. L.A. Rams at Milw.
- 38 points (45-7) Sept. 26, 1948, vs. Chicago Bears 38 points (45-7) Sept. 17, 1950, vs. Detroit
- 37 points (51-14) Dec. 3, 1950, at L.A. Rams
- 35 points (42-7) Dec. 5, 1948, at Chicago Cardinals 35 points (52-17) Oct. 26, 1952, vs. Detroit 35 points (35-0) Dec. 5, 1954, at San Francisco 35 points (42-7) Sept. 28, 1986, at Minnesota 35 points (35-0) Nov. 19, 2006, vs. New England
- 16. 34 points (48-14) Dec. 6, 1953, at San Francisco 34 points (34-0) Oct. 28, 1973, at Detroit 34 points (37-3) Nov. 22, 1981, at Tampa Bay

*playoff game

THIRTEEN TIMES WORLD CHAMPIONS

The Green Bay Packers have won more championships – 13 – than any other team in National Football League history.

- They won their first three by league standing (1929, 1930 and 1931), and 10 since the NFL's playoff system was established in 1933 (1936, 1939, 1944, 1961, 1962, 1965, 1966, 1967, 1996 and 2010).
- Green Bay also is the only NFL team to win three straight titles, having done it twice (1929-30-31 and 1965-66-67).
- In addition, the Packers won the first two Super Bowls (over Kansas City in 1966, 35-10, and over Oakland in 1967, 33-14), as well as Super Bowls in 1996 over New England (35-21) and in 2010 over Pittsburgh (31-25).
- Since the league implemented a playoff system in 1933, the Packers have played in the NFL's deciding game 13 times (10 NFL title appearances from 1936-67, three Super Bowls after the 1970 merger). Only the Giants (19) have played for more titles.



GREEN BAY'S 13 NFL CHAMPIONSHIP SEASONS

Most World Championships

- 13 Green Bay Packers
- 9 Chicago Bears
- 8 New York Giants
- 6 Pittsburgh Steelers
- 5 Dallas Cowboys San Francisco 49ers Washington Redskins
- 4 Cleveland Browns
 Detroit Lions
 Indianapolis/Baltimore Colts
- Head Coach Year Record Pct 1929 Curly Lambeau 1 000 12-0-1 1930 Curly Lambeau 10-3-1 .769 12-2-0 1931 Curly Lambeau .857 1936 Curly Lambeau 10-1-1 .909 1939 Curly Lambeau 9-2-0 .818 1944 Curly Lambeau 8-2-0 .800 1961 Vince Lombardi 11-3-0 .786 1962 Vince Lombardi 13-1-0 .929 1965 Vince Lombardi 10-3-1 .769 1966 Vince Lombardi 12-2-0 857 1967 Vince Lombardi 9-4-1 692 1996 Mike Holmgren 13-3-0 .813 2010 Mike McCarthy 10-6-0 .625 -Super Bowl I 2-Super Bowl II

Regular Season

—Title Opponent (League (League (League	Standing	g)
Boston Redskins	21-6	New York
New York Giants	27-0	Milwaukee
New York Giants	14-7	New York
New York Giants	37-0	Green Bay
New York Giants	16-7	New York
Cleveland Browns	23-12	Green Bay
Dallas Cowboys	34-27	Dallas
Kansas City Chiefs ¹	35-10	Los Angeles
Dallas Cowboys	21-17	Green Bay
Oakland Raiders ²	33-14	Miami
New England Patriot	s3 35-21	New Orleans
Pittsburgh Steelers ⁴	31-25	Arlington, TX
3—Super Bowl XXXI	-Supe	er Bowl XLV

Attend

61,946 75,546

72,301 68,912

91,060

GREEN BAY'S FIVE SUPER BOWLS

Game	Date	AFL/AFC Champion	Result	MVP	Site
Super Bowl I	Jan. 15, 1967	Kansas City Chiefs	W, 35-10	Bart Starr	Los Angeles Memorial Coliseum
Super Bowl II	Jan. 14, 1968	Oakland Raiders	W, 33-14	Bart Starr	Miami Örange Bowl
Super Bowl XXXI	Jan. 26, 1997	New England Patriots	W, 35-21	Desmond Howard	Louisiana Superdome, New Orleans
Super Bowl XXXII	Jan. 25, 1998	Denver Broncos	L, 31-24	Terrell Davis	Qualcomm Stadium, San Diego
Super Bowl XLV	Feb. 6, 2011	Pittsburgh Steelers	W, 31-25	Aaron Rodgers	Cowboys Stadium, Arlington
See Green Bay	Packers Suner	Rowl ring history on r	nage 469		









SUPER BOWL I

GREEN BAY 35, KANSAS CITY 10

Los Angeles Memorial Coliseum, Sunday, Jan. 15, 1967; Attendance: 61,946; Time: 2:37; Weather: 72° F; sunny, hazy The Packers launched the Super Bowl series by whipping Kansas City's AFL champions, 35-10, behind Bart Starr.

Max McGee and a key interception by All-Pro safety Willie Wood. Vince Lombardi's repeating NFL champions broke open the game with three second-half touchdowns. Wood set

up the first, returning an interception 50 yards to the Chiefs' 5, with the Packers up only 14-10. Len Dawson's pass was intended for Kansas City tight end Fred Arbanas.

McGee, replacing Boyd Dowler (injured on the Packers' first series), after having caught only four passes all season, snared seven from Starr for 138 yards and two touchdowns. Elijah Pitts ran for two other scores, one on a 5-yard run in the third quarter, the other on a 1-yard bolt in the final period.

The Chiefs' lone touchdown came on a 7-yard pass from Dawson to Curtis McClinton.

Starr, the game's first MVP, completed 16 of 23 passes for 250 yards and two TDs. The aging McGee caught both scores, 37 yards in the first quarter and a 13-yard catch in the decisive third period.

The Packers collected \$15,000 per man and the Chiefs \$7,500 apiece - the largest single-game shares in the history of team sports at the time. The game was not a sellout; more than 30,000 seats remained empty.

		Kansa	s City	Ch		Green Bay Packers						
		Offense			Defense			Offense			Defense	
LE	88	C.Burford	LE	75	J.Mays	LE	84	C.Dale	LE	87	W.Davis	
LT	77	J.Tyrer	LT	58	A.Rice	LT	76	B.Skoronski	LT	77	R.Kostelnik	
LG	71	E.Budde	RT	86	B.Buchanan	LG	63	F.Thurston	RT	74	H.Jordan	
С	66	W.Frazier	RE	85	C.Hurston	С	50	B.Curry	RE	82	L.Aldridge	
RG	64	C.Merz	LLB	78	B.Bell	RG	64	J.Kramer	LLB	89	D.Robinson	
RT	73	D.Hill	MLB	69	S.Headrick	RT	75	F.Gregg	MLB	66	R.Nitschke	
RE	84	F.Arbanas	RLB	55	E.Holub	RE	81	M.Fleming	RLB	60	L.Caffey	
QB	16	L.Dawson	LC	24	F.Williamson	QB	15	B.Starr	LC	26	H.Adderley	
HB	21	M.Garrett	RC	22	W.Mitchell	HB	22	E.Pitts	RC	21	B.Jeter	
FB	32	C.McClinton	LS	20	B.Hunt	FB	31	J.Taylor	LS	40	T.Brown	
FL	89	O.Taylor	RS	42	J.Robinson	SE	86	B.Dowler	RS	24	W.Wood	
					Referee: Norm S	Schacht	er (f	NFL)				



Max McGee

			1	2	3	4]	<u> Total</u>		FIEL	D GOALS (made () & missed)
Kansas Ci	ity.		0	10	0	0	_	10	M.Mercer (3	31) 40	,
Green Bay	y		7	7	14	7	_	35	,	,	Sacks: Chiefs: B.Buchanan 1, E.Ho
Team C	Qtr	Time	Play	Descript	tion (Ex	ra Poin	t) (Drive	Info)	KC	GB	B.Bell 0.5. J.Mavs 0.5. Packers: W.D.
Packers	1	6:04	M.Mo	Gee 37 yd	l. pass fro	m B.Star	r (D.Char	ndler kick	(6-80, 3:06) 0	7	2, H.Jordan 1.5, B.Brown 1, R.Nitsci
Chiefs	2	10:40	C.Mc	Clinton 7 ye	d. pass fro	m L.Daw	son (M.N	lercer kick	() (6-66, 3:44) 7	7	R.Kostelnik 0.5.
Packers	2	4:37	J.Tay	lor 14 yd	l. run (D.	Chandle	r kick) (13-73, 6	:03) 7	' 14	
Chiefs	2	0:54	M.M	ercer 31 y	/d. Field	Goal (8-	50, 3:43)	10	14	Packers Tackle Leaders: L.Caff
Packers	3	12:33	E.Pit	ts 5 yd. rı	un (D.Ch	andler k	ick) (1-5	, 0:09).	10	21	(5-2), R.Nitschke 6 (5-1), L.Aldridge
Packers	3	0:51	M.Mo	Gee 13 yd.	pass from	n B.Starr	(D.Chand	ller kick) (10-56, 5:25) 10	28	H.Jordan 6 (4-2), B.Jeter 4 (3-1), D.
Packers	4	6:35	E.Pit	ts 1 yd. rı	un (D.Ch	andler k	ick) (8-8	0, 4:13)		35	3 (3-0), R.Kostelnik 3 (2-1), W.Woo
.,			.		•	_	DI				

Sacks: Chiefs: B.Buchanan 1, E.Holub 1, B.Bell 0.5, J.Mays 0.5, Packers; W.Dayis 2, H.Jordan 1.5, B.Brown 1, R.Nitschke 1, R.Kostelnik 0.5.

Packers Tackle Leaders: L.Caffey 7 (5-2), R.Nitschke 6 (5-1), L.Aldridge 6 (4-2), H.Jordan 6 (4-2), B.Jeter 4 (3-1), D.Robinson 3 (3-0), R.Kostelnik 3 (2-1), W.Wood 3 (2-1).

Packers 4 6:35 E.Pitts 1 yd. r	un (D.Chandler Kick) (8-80, 4:13).						
Kansas City Chiefs	Green Bay Packers						
Rushing Att Yd Avg Lg TD L.Dawson 3 24 8.0 15 0 M.Garrett 6 17 2.8 9 0 C.McClinton 6 16 2.7 6 0 P.Beathard 1 14 14.0 14 0 B.Coan 3 1 0.3 3 0	Rushing Att Yd Avg Lg TD J.Taylor 16 53 3.3 14t 1 E.Pitts 11 45 4.1 12 2 D.Anderson 4 30 7.5 13 0 J.Grabowski 2 2 1.0 2 0						
Total 19 72 3.8 15 0	Total 33 130 3.9 14t 3						
Passing Att Cm Yds TD Lg In L.Dawson 27 16 211 1 31 1 P.Beathard 5 1 17 0 17 0 17 0 Total 32 17 228 1 31 1	Passing Att Cm Yds TD Lg In B.Starr 23 16 250 2 37t 1 Z.Brtkwski 1 0 0 0 0 0 Total 24 16 250 2 37t 1						
Receiving No Yd Avg Lg TD C.Burford 4 67 16.8 27 0 O.Taylor 4 67 16.8 27 0 M.Garrett 3 28 9.3 17 0 C.McClinton 2 34 17.0 27 1 F.Arbanas 2 30 15.0 18 0 R.Carolan 1 7 7.0 0 B.Coan 11 5 5 5 5 0 Total 17 228 13.4 31 1 1	Receiving No Yd Avg Lg TD M.M.GGee 7 138 19.7 37t 2 2 C.Dale 25 91 4.8 25 0 22 0 22 0 22 0.2 0 22 0 22 0.2 0 M.Fleming 2 2 21 11.0 11 0 J.Taylor 1 -1 -1.0 -1.0 -1 0 0 0 Total 37 2 2 2 2 2 2 2 2 2 2 2 2 2 2 2 2 2 2 2						
Intercept. No Yd Avg Lg TD W.Mitchell 1 0 0.0 0 0 Total 1 0 0.0 0 0	Intercept. No Yd Avg Lg TD W.Wood 1 50 50.0 50 0 Total 1 50 50.0 50 0						
P.Returns No Yd Avg FC Lg TD M.Garrett 2 17 8.5 0 9 0 E.Thomas 1 2 1.0 0 2 0 Returns 3 19 6.3 0 9 0	P.Returns No Yd Avg FC Lg TD D.Anderson 3 25 8.3 0 15 0 W.Wood 1 -2 -2.0 1 -2 0 Returns 4 23 5.8 1 15 0						
K.Returns No Yd Avg Lg TD B.Coan 4 87 21.8 31 0 M.Garrett 2 43 21.5 23 0 Returns 6130 21.7 31 0	K.Returns No Yd Avg Lg TD H.Adderley 2 40 20.0 20 0 D.Anderson 1 25 25.0 25 0 Returns 3 65 21.7 25 0						

	Chiefs	<u>Packers</u>
TOTAL FIRST DOWNS	17	21
By Rushing	4	10
By Passing	12	11
By Penalty		0
THIRD-DOWN EFFICIENCY	3-14-21%	11-15-73%
FOURTH-DOWN EFFICIENCY		0-0-0%
TOTAL NET YARDS	239	358
Total Offensive Plays		64
Average gain per offensive play	3.7	5.6
NET YARDS RUSHING	72	130
Total Rushing Plays	19	33
Average gain per rushing play		3.9
NET YARDS PASSING		228
Times thrown-yards lost att. to pass	6-61	3-22
Gross yards passing		250
PASS ATT-COMP-INT	. 32-17-1	24-16-1
Average gain per pass play		8.4
PUNTS Number and Average		4-43.3
TOTAL RETURN YARDS (not inc. kickof		73
No. and Yards Punt Returns		4-23
No. and Yards Kickoff Returns	6-130	3-65
No. and Yards Interception Returns		1-50
PENALTIES Number and Yards		4-40
FUMBLES Number and Lost		1-0
EXTRA POINTS Made-Attempts		5-5
FIELD GOALS Made-Attempts		0-0
RED-ZONE EFFICIENCY		4-4-100%
GOAL-TO-GO EFFICIENCY		2-2-100%
SAFETIES		0
FINAL SCORE	10	35

SUPER BOWL II

GREEN BAY 33, OAKLAND 14

Miami Orange Bowl, Sunday, Jan. 14, 1968; Attendance: 75,546; Time: 2:34; Weather: 68° F; PC, 52% humidity, wind W 14 mph

Acquiring a third straight NFL championship two weeks earlier, the Packers embellished that record-tying parlay by winning a second Acquiring a third straight NFL championship two weeks earlier, the reading and the straight of the AFL champion Raiders, 33-14, in a game that drew the first AFLVS NFL \$3 million gate in football history.

Bart Starr again was the game's most valuable player as he completed 13 of 24 passes for 202 yards and one touchdown and directed a Packers attack that was in control all the way after building a 16-7 halftime lead.

Don Chandler kicked four field goals (39, 20, 43 and 31 yards), and All-Pro cornerback Herb Adderley returned a

Daryle Lamonica interception 60 yards for a touchdown. Leading 3-0 at the quarter, the Packers got three Chandler field goals and a 62-yard scoring pass from Starr to split end Boyd Dowler before half. They then left the Raiders behind with a 10-point third period, Donny Anderson

scoring on a 2-yard run and Chandler with his final field goal. The game ended Vince Lombardi's nine-year reign as Packers coach. He won six Western Conference championships, five NFL titles and two Super Bowls, a record unprecedented in pro football history.



Se.	No.
N STATE OF THE STA	0

M	1000		
	Bart	Starr	

3 13

Green Bay . .

Nakland

		Green	Bay P	ack	ers		Oakland Raiders					
		Offense			Defense			Offense			Defense	
LE	86	B.Dowler	LE	87	W.Davis	LE	89	B.Miller	LE	77	I.Lassiter	
LT	76	B.Skoronski	LT	77	R.Kostelnik	LT	76	B.Svihus	LT	53	D.Birdwell	
LG	68	G.Gillingham	RT	74	H.Jordan	LG	63	G.Upshaw	RT	74	T.Keating	
C	57	K.Bowman	RE	82	L.Aldridge	C	00	J.Otto	RE	83	B.Davidson	
RG	64	J.Kramer	LLB	89	D.Robinson	RG	65	W.Hawkins	LLB	42	B.Laskey	
RT	75	F.Gregg	MLB	66	R.Nitschke	RT	79	H.Schuh	MLB	55	D.Conners	
RE	81	M.Fleming	RLB	60	L.Caffey	RE	33	B.Cannon	RLB	34	G.Otto	
QB	15	B.Starr	LC	26	H.Adderley	QB	3	D.Lamonica	LC	77	K.McCloughan	
HB	44	D.Anderson	RC	21	B.Jeter	HB	40	P.Banaszak	RC	24	W.Brown	
FB	36	B.Wilson	LS	40	T.Brown	FB	35	H.Dixon	LS	20	W.Powers	
SE	84	C.Dale	RS	24	W.Wood	FL	25	F.Biletnikoff	RS	29	H.Williams	

Referee: Jack Vest

4	<u>Total</u>	
7	— 33	

FIELD	GOALS	(made (. (missed)
ler (39) (20	(43) (31)	G Bla	nda	47

D.Chandler (39) (20) (43) (31)	G.Blanda	47
-------------------	---------------	----------	----

Oananu			.0 1 0 1	
Team	Qtr	Time	Play Description (Extra Point) (Drive Info) GB O	ak Sacks:
Packers	1	9:53	D.Chandler 39 yd. Field Goal (10-34, 4:01)	0 T.Keating
Packers	2	11:52	D.Chandler 20 yd. Field Goal (17-84, 8:40) 6	0
Packers	2	10:50	B.Dowler 62 yd. pass from B.Starr (D.Chandler kick) (1-62, 0:11) 13	0 Packer
Raiders	2	6:15	B.Miller 23 yd. pass from D.Lamonica (G.Blanda kick) (9-78, 4:20) 13	7 9 (5-4),
Packers	2	0:01	D.Chandler 43 yd. Field Goal (4-9, 0:19)	7 (5-2), D.
Packers	3	5:54	D.Anderson 2 yd. run (D.Chandler kick) (11-82, 4:41) 23	7 (4-2), L.
Packers	3	0:02	D.Chandler 31 yd. Field Goal (9-37, 4:47)	7 (4-1), B.
Packers	4	11:03	H.Adderley 60 yd. interception return (D.Chandler kick) 33	7 H.Jordan
Raiders	4	9:13	B.Miller 23 yd. pass from D.Lamonica (G.Blanda kick) (4-74, 1:35) 33	14
	_		Deckers Beiders Groon P.	av Baakara

10

Λ

Sacks: Packers: W.Davis 3. Raiders: T.Keating 2, D.Birdwell 1, B.Davidson 1.

Packers Tackle Leaders: R.Nitschke 9 (5-4), W.Davis 7 (7-0), W.Wood 7 (5-2), D.Robinson 7 (2-5), T.Brown 6 (4-2), L.Caffey 6 (4-2), H.Adderley 5 (4-1), B.Jeter 4 (2-2), T.Crutcher 3 (2-1), H.Jordan 3 (2-1).

Raiders 4 9:13 B.Miller 23 yd. pass from D.Lamonica	(G.Blanda kick)
<u>Packers</u>	Raiders
TOTAL FIRST DOWNS19	16
By Rushing	5
By Passing7	10
By Penalty	1
THIRD-DOWN EFFICIENCY5-16-31%	3-11-27%
FOURTH-DOWN EFFICIENCY 1-1-100%	0-0-0%
TOTAL NET YARDS325	291
Total Offensive Plays69	57
Average gain per offensive play 4.7	5.1
NET YARDS RUSHING163	105
Total Rushing Plays41	20
Average gain per rushing play4.0	5.2
NET YARDS PASSING	186
Times thrown-yards lost att. to pass 4-40	3-22
Gross yards passing	208
PASS ATT-COMP-INT	34-15-1
Average gain per pass play 5.8	5.6
PUNTS Number and Average6-39.0	6-44.0
TOTAL RETURN YARDS (not inc. kickoffs) 95	12
No. and Yards Punt Returns 3-35	2-12
No. and Yards Kickoff Returns 3-49	7-127
No. and Yards Interception Returns 1-60	0-0
PENALTIES Number and Yards 1-12	4-31
FUMBLES Number and Lost 0-0	3-2
EXTRA POINTS Made-Attempts 3-3	2-2
FIELD GOALS Made-Attempts 4-4	0-1
RED-ZONE EFFICIENCY	0-0-0%
GOAL-TO-GO EFFICIENCY1-1-100%	0-0-0%
SAFETIES	0

Green Bay Packers								
Rushing Att Yd Avg Lg TD								
B.Wilson 17 65 3.8 13 0								
D.Anderson 14 48 3.4 8 1								
T.Williams 8 36 4.5 18 0								
B.Starr 1 14 14.0 14 0 C.Mercein 1 0 0.0 0 0								
C.Mercein 1 0 0.0 0 0								
Total 41163 4.0 18 1								
Passing Att Cm Yds TD Lg In								
B.Starr 24 13 202 1 62 0								
Total 24 13 202 1 62 0								
Receiving No Yd Avg Lg TD								
C.Dale 4 43 10.8 17 0								
M.Fleming 4 35 8.8 11 0 B.Dowler 2 71 35.5 62t 1								
D.Anderson 2 18 9.0 12 0								
M.McGee 1 35 35.0 35 0								
Total 13 202 15.5 62t 1								
Intercept. No Yd Avg Lg TD								
H.Adderley 1 60 60.0 60t 1								
Total 1 60 60.0 60t 1								
P.Returns No Yd Avg FC Lg TD								
W.Wood 3 35 11.7 0 31 0								
Returns 3 35 11.7 0 31 0								
K.Returns No Yd Avg Lg TD								
11 4 11 1 4 04 04 0 04 0								

H.Adderley 1 24 24.0 24 0

T.Williams 1 18 18.0 18 0

1 7 7.0 7 0

3 49 16.3 24 0 Returns

Rushing H.Dixon L.Todd P.Banasza	12	2 5	2 7	4. 18.	.3	14 32	0
Total	20	010	5	5.	2	32	0
Passing D.Lamonica Total	34	15	2	08	2	41	1
Receiving B.Miller P.Banasza B.Cannon F.Biletniko W.Wells H.Dixon Total	5 k 4 2 off 2 1 1	8 6 2 1 1	4 9 5 0 7 3 8	16. 17. 12. 5. 17. 3.	.8 2 .5 .0 .0	23t 41 15 6 17 3 41	2 0 0 0 0 0 2
P.Returns	No	Yd	A	vg	FC	Lg	TD
R.Bird W.Wells	1						
Returns	2	12	6	0.6	1	12	0

K.Returns No Yd Avg Lg TD

D.Grayson 3 61 20.3 25 0

W.Hawkins 1 3 3.0 3 0

3 63 21.0 23 0

7 127 18.1 25 0

L.Todd

Oakland Raiders

T.Crutcher

Returns

14

SUPER BOWL XXXI

GREEN BAY 35, NEW ENGLAND 21

Louisiana Superdome, New Orleans, La., Sunday, Jan. 26, 1997; Attendance: 72,301; Time: 3:21; Weather: (indoors)



Using several momentum-turning big plays, the Packers held off resilient New England to capture their first world championship in 29 years. For Green Bay, the victory also marked its league-high 12th NFL championship as well as its third Super Bowl triumph

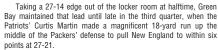
The Packers jumped to an early 10-0 lead. Brett Favre, sensing a Patriots blitz, audibled on Green Bay's second play from scrimmage, hitting late-season pickup

Andre Rison on a wide-open post pattern for a 54-yard touchdown pass. On the ensuing New England possession, Doug Evans intercepted Drew Bledsoe at the Patriots' 28, which led to a 37-vard field goal by Chris Jacke.

New England then was able to turn the tide in its favor, however, as Bledsoe took his club on two long drives for touchdowns. The first, which covered 79 yards and culminated in a short pass to Keith Byars, was aided by two long throws to Pats running backs and a 26-yard pass interference penalty. The second, starting at the New England 43, was spurred by a leaping, 44-yard reception by rookie Terry Glenn. When Ben Coates caught a 4-yard TD pass from Bledsoe, the Patriots momentarily had their only lead of the game and had completed the highest-scoring first quarter in Super Bowl history

Green Bay rebounded to retake the lead when Favre, seeing Patriots' strong safety Lawyer Milloy at the line of scrimmage in

tight coverage on Antonio Freeman, watched Freeman elude Milloy's "bump" and lofted a perfect aerial to Freeman along the right sideline. Freeman, able to outrun New England's late-arriving free safety, covered 81 yards for the longest reception in Super Bowl history at that time. After another Jacke field goal, Favre took advantage of a Mike Prior interception and escorted his troops on a nine-play, 74-yard march just before halftime which ended when, on a bootleg left, he lunged the ball over the goal line as he was rolling out of bounds.



That margin was short-lived, though, as Desmond Howard returned the ensuing kickoff 99 yards for a back-breaking touchdown (the longest kick return in Super Bowl history at the time), bursting through the center of the Packers' well-blocked wedge, then juking kicker Adam Vinatieri to bolt free. Howard, who had 244 total return yards in the game including key punt runbacks of 32 and 34 yards, was voted the game's most valuable player, becoming the first special teams player to be



so honored. A subsequent, successful two-point conversion, where Favre found Mark Chmura along the back of the end zone, gave the Green and Gold an insurmountable two-touchdown lead.

The top-ranked Green Bay defense, which had four interceptions of Bledsoe, was led by Reggie White, who sacked the New England quarterback a Super Bowl-record three times, including twice in a row on the possession immediately following Howard's scoring

Green Bay Packers

Favre playing less than an hour from his hometown of Kiln, Miss., completed 14 of 27 passes for 246 vards and two touchdowns without an interception, while his counterpart, Bledsoe, threw for 253 yards and two scores on 25-of-48 passing.

(37) (31) 47WR





New England Patriots

		<u>Offense</u>			<u>Defense</u>			<u>Offense</u>			<u>Defense</u>
WR	84	S.Jefferson	LE	92	F.Collons	WR	86	A.Freeman	LE	92	R.White
LT	78	B.Armstrong	LT	97	M.Wheeler	LT	64	B.Wilkerson	DT	71	S.Dotson
LG	76	W.Roberts	RT	75	P.Sagapolutele	LG	73	A.Taylor	NT	93	Gi.Brown
C	64	D.Wohlabaugh	RE	55	W.McGinest	С	52	F.Winters	RE	96	S.Jones
RG	71	T.Rucci	LLB	53	C.Slade	RG	63	A.Timmerman	LLB	59	W.Simmons
RT	68	M.Lane	MLB	52	T.Johnson	RT	72	E.Dotson	MLB	54	R.Cox
TE	87	B.Coates	RLB	59	T.Collins	TE	89	M.Chmura	RLB	51	B.Williams
WR	88	T.Glenn	LCB	24	T.Law	WR	84	A.Rison	LCB	21	C.Newsome
QB	11	D.Bledsoe	RCB	45	0.Smith	QB	4	B.Favre	RCB	33	D.Evans
RB	28	C.Martin	SS	36	L.Milloy	RB	34	E.Bennett	SS	36	L.Butler
FB	41	K.Byars	FS	32	W.Clay	FB	30	W.Henderson	FS	41	E.Robinson

Referee: Gerald Austin (34)

<u>1</u>	2	3	4		<u> Fotal</u>
New England14	0	7	0	_	21
Green Bay 10	17	8	0	_	35

Green Ba	,		10 17	8	0	_	35		
Team	Qtr	Time	Play Descript	on (Extra	Point) (Di	rive Info)	NE	GB
Packers	1	11:28	A.Rison 54 yo	l. pass fro	m B.Favr	e (C.Jac	ke kick) (2-55, 0:51) 0	7
Packers	1	8:42	C.Jacke 37 yo	d. Field Go	al (4-9,	1:58)		0	10
Patriots	1	6:35	K.Byars 1 yd.	bass from	D.Bledsoe	(A.Vina	tieri kick)	(6-79, 2:07) 7	10
Patriots	1	2:33	B.Coates 4 yd.	pass from	D.Bledso	e (A.Vina	atieri kick)(4-57, 2:11) 14	10
Packers	2	14:04	A.Freeman 81	yd. pass fr	om B.Favi	re (C.Jac	cke kick) (1-81, 0:10) 14	17
Packers	2	8:15	C.Jacke 31 ye	d. Field Go	al (8-33,	2:58).		14	20
Packers	2	1:11	B.Favre 2 yd.	run (C.Ja	cke kick)	(9-74,	5:59)	14	27
Patriots	3	3:27	C.Martin 18 y	d. run (A.	Vinatieri	kick) (7	'-53, 3:25)21	27
Packers	3	3:10	D.Howard 99	yd. kickot	ff return	(M.Chm	nura-B.Fav	re pass) 21	35

continued on next page



SUPERDOME

FIELD GOALS (made () & missed)

C.Jacke

manage to the same	ESSAULT NO MEMBERS
New England Patriotal Rushing Att Yd Avg Lg TD C.Martin 11 42 3.8 18 1 D.Bledsoe 1 1 1.0 1 0 D.Meggett 1 0 0.0 0 0 Total 13 43 3.3 18 1	Green Bay Packers Rushing
Passing Att Cm Yds TD Lg In D.Bledsoe 48 25 253 2 44 4 Total 48 25 253 2 44 4	Passing Att Cm Yds TD Lg In B.Favre 27 14 246 2 81t 0 Total 27 14 246 2 81t 0
Receiving No Yd Avg Lg TD B.Coates 6 67 11.2 19 1 T.Glenn 4 62 15.5 44 2 K.Byars 4 42 10.5 32 1 S.Jefferson 3 34 11.3 14 0 C.Martin 3 28 9.3 20 0 D.Meggett 3 8 2.7 5 5 V.Brisby 2 12 6.0 7 0 Total 25 253 10.1 44 2	Receiving No Yd Avg Lg TD
Intercept. No Yd Avg Lg TD	Intercept. No Yd Avg Lg TD
P.Returns No Yd Avg FC Lg TD D.Meggett 4 30 7.5 2 20 0 (downed) 1 0 0.0 0 0 0 Returns 4 30 7.5 2 20 0	P.Returns No Yd AvgFC LgTD D.Howard 6 90 15.0 1 34 0 (out/bnds) 1 0 0.0 0 0 0 Returns 6 90 15.0 1 34 0
K.Returns No Yd Avg Lg TD D.Meggett 5 117 23.4 26 0 H.Graham 1 18 18.0 18 0 (t'back) 1 0 0.0 0 0	K.Returns No Yd Avg Lg TD D.Howard 4 154 38.5 99t 1
Returns 6 135 22.5 26 0	Returns 4 154 38.5 99t 1

<u>Patriots</u>	Packers
TOTAL FIRST DOWNS	16
By Rushing	8
By Passing12	6
By Penalty	2
THIRD-DOWN EFFICIENCY 4-14-29%	3-15-20%
FOURTH-DOWN EFFICIENCY 0-2-0%	0-1-0%
TOTAL NET YARDS	323
Total Offensive Plays	68
Average gain per offensive play 3.9	4.8
NET YARDS RUSHING43	115
Total Rushing Plays	36
Average gain per rushing play	3.2 208
NET YARDS PASSING	208 5-38
Gross vards passing	246
PASS ATT-COMP-INT	27-14-0
Average gain per pass play 4.0	6.5
PUNTS Number and Average8-45.1	7-42.7
TOTAL RETURN YARDS (not inc. kickoffs)30	114
No. and Yards Punt Returns	6-90
No. and Yards Kickoff Returns 6-135	4-154
No. and Yards Interception Returns 0-0	4-24
PENALTIES Number and Yards 2-22	3-41
FUMBLES Number and Lost 0-0	0-0
EXTRA POINTS Made-Attempts 3-3	4-4
Kicking Made-Attempts	3-3
Passing Made-Attempts 0-0	1-1
FIELD GOALS Made-Attempts 0-0	2-3
RED-ZONE EFFICIENCY	1-3-33%
GOAL-TO-GO EFFICIENCY2-2-100%	1-1-100%
SAFETIES	0
FINAL SCORE21	35



<u>Sacks:</u> Patriots: T.Bruschi 2, F.Collons 1, W.McGinest 1, O.Smith 1. Packers: R.White 3, L.Butler 1, S.Dotson 1.

Packers Tackle Leaders: E.Robinson 9 (6-3), L.Butler 7 (7-0), C.Newsome 6 (3-3), B.Williams 5 (4-1), G.Brown 5 (3-2), S.Dotson 4 (3-1), W.Simmons 4 (3-1), D.Evans 4 (2-2), R.Cox 4 (1-3), S.Jones 3 (3-0), R.White 3 (3-0), G.Wilkins 1 (1-0), T.Williams 1 (0-1), M.Prior 1 (0-1).

"This trophy ... this is it. It was named after Vince Lombardi. You play in Green Bay. As important as it is to any other team and any other player, it means more to us.

"Back in July, we set our goals. And I'm so proud of you. You made every single goal. You earned it, you worked for it.

"And before we came out for the second half, what did you do? You locked arms. Do it right now, men. Do it right now.

"To the coaches, players, organization, trainers, equipment people, everybody, this trophy is for you, men. Everybody. Everyone had a say in it, everyone got it done. I'm proud of you."

— Head Coach Mike Holmgren, Packers postgame locker room, Jan. 26, 1997

SUPER BOWL XXXII

DENVER 31, GREEN BAY 24

Qualcomm Stadium, San Diego, Calif., Sunday, Jan. 25, 1998; Attendance: 68,912; Time: 3:25; Weather: 67° F sunny



Behind a dominating rushing performance by San Diego native Terrell Davis, four-time Super Bowl loser Denver garnered its first-ever victory in the NFL's title game to dethrone the reigning champion Packers in what some called "the best Super Bowl ever." In the process, the Broncos also ended a 13-game Super Bowl winning streak by the National Football Conference representative and sent Green Bay to its initial Super Bowl

defeat after three triumphs.

Davis, named as the game's most valuable player, averaged 5.2 yards per carry as he rushed for 157 yards and three touchdowns, including the final, decisive score with less than two minutes remaining.

After the opening possession - a 76-yard scoring sequence by Green Bay - it appeared (falsely) that the game might turn into just another rout by the NFC against an overmatched AFC opponent. The Packers easily traversed the field, capping the drive with an arching, 22-yard touchdown pass from Brett Favre to Antonio Freeman at the back of the end zone, Freeman tap-dancing to get his feet down, and Green Bay had a 7-0 lead less than five minutes

Gree

Den

that they had the ball to commandeer a 17-7 advantage. After Davis went over from a yard out for Denver's initial points, the Broncos forced a pair of turnovers in Green Bay territory. First, Favre was intercepted when he prematurely unloaded a pass for Robert Brooks while under a heavy blitz, a miscue which resulted in a 1-yard touchdown run by Broncos quarterback John Elway on a bootleg to the right. Then, after Favre fumbled when hit by Denver safety Steve Atwater on another blitz, the Broncos tacked on a long field goal by Jason Elam.

Green Bay mounted an impressive, 95-yard touchdown drive to consume the latter half of the second quarter and pull to within 17-14. Favre lofted a perfect aerial to tight end Mark Chmura in the back right corner of the end zone just 12 seconds before halftime. a pass which narrowly skirted the fingertips of a leaping defender.

Davis, who had missed the entire second quarter after experiencing migraine-headache symptoms, fumbled on the first play from scrimmage of the second half, an error which turned into a game-tying Ryan Longwell field goal only minutes later.

The Broncos went ahead again late in the third period, when Davis scored his second touchdown of the game to culminate a 92-yard, seven-plus minute drive. And when, on the ensuing kickoff, Freeman fumbled at his own 22, things looked dire for Green Bay as it stared at a potential two-touchdown deficit heading into the final quarter. But when the Broncos went for the jugular on their first play, free safety Eugene Robinson intercepted Elway in the end zone.

Favre completed three passes to Freeman on the ensuing Green

Bay possession, including a 13-yard crossing route for the receiver's second touchdown, which knotted the score at 24 with 131/2 minutes remaining. Freeman made nine receptions (for 126 vards) on the day to equal the club's all-time playoff record.

After the Packers failed to take advantage of one fourth-quarter drive which neared midfield, Denver ran the ball down their throat for the game's winning touchdown, a drive which covered 49 vards in only five plays four on the ground. Davis strolled into the end zone untouched up the middle

for a 31-24 lead with just 105 ticks of the clock left.

Still facing the relentless blitzing which had characterized the play of the Denver defense throughout the game, from his own 30-yard line Favre moved the Packers 39 yards down the field on four straight passes to Dorsey Levens to reach the Broncos' 31 with 42 seconds remaining.

But when his next three throws fell incomplete, including a fourth-down pass intended for Chmura which was knocked down by linebacker John Mobley, the game was Denver's, giving Elway a long-awaited Super Bowl victory after he personally had endured three losses. In the process, the Broncos became just the second wild-card team to capture a Super Bowl.

continued on next page

Defense

K.Traylor

98 M.Tanuvasa

A.Williams

J.Moblev

27 S.Atwater

A.Aldridge

B.Romanowski

(51)

90 N.Smith

94

91

57

53

39 R.Crockett

23 D.Gordon

34 T Braxton



Green Bay Packers Denver Broncos Offense Defense Offense WR 86 A.Freeman LE R.White WR 80 R.Smith LE R.Verba G.Zimmerman LT LT 78 DΤ 71 S.Dotson LT 65 LG 73 A.Taylor NT 93 G.Brown LG 69 M.Schlereth RT F.Winters RE 98 G.Wilkins 66 T.Nalen RE 52 RG 63 A.Timmerman LLB 54 S.Jovner RG 75 B.Habib WIR 51 MLB MIR R Harrie RT 72 F Dotson 55 RT 77 T.Jones ΤE 89 M.Chmura LLB 51 **B.Williams** ΤE 84 S.Sharpe SLB WR E.McCaffrey R.Brooks I CR 37 T Williams WR 87 I CR QB RCB QB RCB B.Favre 33 D.Evans J.Elway 4 RR 25 D Levens SS 36 1 Butler RR 30 T Davis SS W.Henderson FS E.Robinson 29 H.Griffith FS FR FB Referee: Ed Hochuli (85)

en Bay		2 7 10	3 7	<u>4</u> 7 7		otal 24 31	R.Longwell		(27)	S (made () & missed) J.Elam
Packers 1 Broncos 1 Broncos 2 Broncos 2 Packers 2 Packers 3	10:58 5:39 14:55 12:21 0:12 11:59	A.Freema T.Davis J.Elway J.Elam & M.Chmu R.Long	1 yd. run 1 yd. run 51 yd. Fie 7a 6 yd. pa vell 27 yc	oass fron (J.Elam (J.Elan Id Goal ss from I	n B.Favre n kick) (1 n kick) (8 (4-0, 1:0 3.Favre (R Goal (7-1	(R.Long 0-58, 5 3-45, 4: (2) .Longwe 7, 2:42	jwell kick)(8-76, 4 ::19) :54) :	7 7 7 26)14 17	0 7 14 17 17	S U P E R
Packers 4	13:32	A.Freema	ın 13 yd. p	ass from	B.Favre (R.Longw	2)	9)24	24	V



Favre, while not turning in his usual MVP-like performance, completed 25 of 42 passes for 256 yards and three touchdowns with one interception. Elway, who did not complete a pass to one his wide receivers until late in the third quarter, threw for 123 yards on 12-of-22 passing while being intercepted once.



	_
Packers Packers	
TOTAL FIRST DOWNS21	21 14
By Rushing	14
By Passing	-
By Penalty	2
THIRD-DOWN EFFICIENCY5-14-36%	5-10-50%
FOURTH-DOWN EFFICIENCY 0-1-0%	0-0-0%
TOTAL NET YARDS	302 61
Total Offensive Plays	5 O
Average gain per offensive play 5.6	0.0
NET YARDS RUSHING95	179
Total Rushing Plays	39 4.6
Average gain per rushing play 4.8 NET YARDS PASSING	123
1 1 1 1 1 1 1 1 1 1 1 1 1 1 1 1 1 1 1 1	0-0
Times thrown-yards lost att. to pass 1-1	0 0
Gross yards passing	123 22-12-1
PASS ATT-COMP-INT	22-12-1 5.6
Average gain per pass play	4-36.5
PUNTS Number and Average 4-35.5	
TOTAL RETURN YARDS (not inc. kickoffs)17 No. and Yards Punt Returns0-0	0-0
No. and Yards Punt Returns 6-104	5-95
	ე-ყე 1-0
No. and Yards Interception Returns 1-17 PENALTIES Number and Yards 9-59	7-65
FUMBLES Number and Lost2-2	7-00 1-1
EXTRA POINTS Made-Attempts	4-4
	1-1
FIELD GOALS Made-Attempts 1-1 RED-ZONE EFFICIENCY	4-4-100%
GOAL-TO-GO EFFICIENCY1-1-100%	4-4-100%
SAFETIES	4-4-100% 0
FINAL SCORE	31
FINAL GOORE24	31

Green Bay Packers	Denver Broncos
Rushing Att Yd Avg Lg TD	Rushing Att Yd Avg Lg TD
D.Levens 19 90 4.7 16 0	T.Davis 30 157 5.2 27 3
R.Brooks 1 5 5.0 5 0	J.Elway 5 17 3.4 10 1
	V.Hebron 3 3 1.0 2 0
	H.Griffith 1 2 2.0 2 0
Total 20 95 4.8 16 0	Total 39 179 4.6 27 4
Passing Att Cm Yds TD Lg In	Passing Att Cm Yds TD Lg In
B.Favre 42 25 256 3 27 1	J.Elway 22 12 123 0 36 1
Total 42 25 256 3 27 1	Total 22 12 123 0 36 1
Receiving No Yd Avg Lg TD	Receiving No Yd Avg Lg TD
A.Freeman 9 126 14.0 27 2	S.Sharpe 5 38 7.6 12 0
D.Levens 6 56 9.3 22 0	E.McCaffrey 2 45 22.5 36 0
M.Chmura 4 43 10.8 21 1	T.Davis 2 8 4.0 4 0
R.Brooks 3 16 5.3 10 0	H.Griffith 1 23 23.0 23 0
W.Henderson 2 9 4.5 7 0	V.Hebron 1 5 5.0 5 0
T.Mickens 1 6 6.0 6 0	D.Carswell 1 4 4.0 4 0
Total 25 256 10.2 27 3	Total 12 123 10.3 36 0
Intercept. No Yd Avg Lg TD	Intercept. No Yd Avg Lg TD
E.Robinson 1 17 17.0 17 0	T.Braxton 1 0 0.0 0 0
Total 1 17 17.0 17 0	Total 1 0 0.0 0 0
P.Returns No Yd Avg FC Lg TD	P.Returns No Yd Avg FC Lg TD
R.Brooks 0 0 0.0 1 0 0	D.Gordon 0 0 0.0 2 0 0
(downed) 3 0 0.0 0 0 0	R.Smith 0 0 0.0 1 0 0
,	(downed) 1 0 0.0 0 0 0
Returns 0 0 0.0 1 0 0	Returns 0 0 0.0 3 0 0
K.Returns No Yd Avg Lg TD	K.Returns No Yd Avg Lg TD
A.Freeman 6 104 17.3 22 0	V.Hebron 4 79 19.8 32 0
	K.Burns 1 16 16.0 16 0
Returns 6 104 17.3 22 0	Returns 5 95 19.0 32 0



Sacks: Packers: none. Broncos: Atwater 1.

Packers Tackle Leaders: L.Butler 9 (7-2), E.Robinson 8 (6-2), B.Harris 7 (6-1), S.Dotson 6 (6-0), T.Williams 6 (6-0), B.Williams 5 (5-0), G.Brown 4 (3-1), S.Joyner 3 (3-0), D.Evans 3 (2-1), R.White 1 (1-0).

PLAVERS WHO HAVE	PLAYED IN TWO SUPER	ROWI S FOR PACKERS	
PLATERS WITO TIAVE	FLATED IN TWO SOFER	BOWLS FOR FACKERS	
H.Adderley I, II	E.Dotson XXXI, XXXII	T.Jervey XXXI, XXXII	B.Skoronski
L.Aldridge	S.Dotson XXXI, XXXII	B.Jeter	B.StarrI, II
D.Anderson I, II	B.Dowler I, II	H.Jordan , II	A.Taylor XXXI, XXXII
K.Bowman I, II	D.Evans XXXI, XXXII	R.Kostelnik I, II	J.Thomason XXXI, XXXII
Z.Bratkowski	B.FavreXXXI, XXXII	J.Kramer	F.Thurston
B.Brown	M.Flemingl, II	D.Levens XXXI, XXXII	A.Timmerman XXXI, XXXII
Gi.Brown XXXI, XXXII	A.Freeman XXXI, XXXII	B.Long , I, II	J.Weatherwax I, II
T.Brown	G.Gillingham I, II	M.McGee, I, II	R.WhiteXXXI, XXXII
L.Butler XXXI, XXXII	F.Gregg , Il	K.McKenzieXXXI, XXXII	B.Wilkerson XXXI, XXXII
L.Caffey , II	B.HarrisXXXI, XXXII	T.Mickens XXXI, XXXII	G.Wilkins XXXI, XXXII
D.Chandler	D.Hart	R.MullenXXXI, XXXII	B.Williams XXXI, XXXII
M.ChmuraXXXI, XXXII	W.Henderson XXXI, XXXII	R.NitschkeI, II	Ty.Williams XXXI, XXXII
T.Crutcher	C.HentrichXXXI, XXXII	M.Prior XXXI, XXXII	F.WintersXXXI, XXXII
C.Dale	D.Holland XXXI, XXXII	D.Robinson	W.Wood
W.Davis	L.HollinquestXXXI, XXXII	E.Robinson XXXI, XXXII	

SUPER BOWL XLV

GREEN BAY 31, PITTSBURGH 25

Cowboys Stadium, Arlington, Texas, Sunday, Feb. 6, 2011; Attendance: 91,060; Time: 3:32; Weather: (indoors)



On the strength of a masterful passing display by quarterback Aaron Rodgers and a series of timely turnovers courtesy of an opportunistic defense, the resilient Packers laid claim to the franchise's fourth Super Bowl title in front of 91,060 fans at majestic Cowboys Stadium in Arlington, Texas. Green Bay became just the second No. 6 seed to win the Super Bowl since the league adopted a 12-team format in 1990, and capped off their string of six consecutive elimination games by again overcoming the

loss of key players to injuries, just as they had throughout the 2010 season.

Offensively, the Packers opened the game in a four-wide-receiver set intent on spreading out Pittsburgh's attacking 3-4 defense and keeping their vaunted front seven off balance. After the teams traded punts early on,

Rodgers led the Packers on an 80-yard scoring drive on the unit's second possession. The quarterback completed 5 of 6 attempts for 63 yards on the series, perfectly placing a 29-yard touchdown in the hands of receiver Jordy Nelson along the right sideline for the game's opening score.

And it wouldn't be long before the Packers built on their early lead.

On the first play of the Steelers' ensuing possession, defensive lineman Howard Green bull-rushed his way into the Pittsburgh pocket, batting the arm of quarterback Ben Roethlisberger, whose

deep pass down the left sideline fell well short and into the arms of converging Packers safety Nick Collins at the Pittsburgh 37. After securing the interception, Collins weaved his way through would-be tacklers and went airborne at the 3, diving into the end zone to give Green Bay a commanding 14-0 lead with 3:20 remaining in the opening quarter.

After surrendering a 33-yard field goal that made the score 14-3, the Packers defense was the beneficiary of a Roethlisberger mistake on Pittsburgh's next possession when cornerback Jarrett Bush jumped in front of a crossing route intended for receiver Mike Wallace and came down with the interception at the Green Bay 47.

Despite receiving news that veteran stalwart receiver Donald Driver would not return to the game due to an ankle injury, Rodgers and the offense wasted little time taking advantage of the extra possession and the lield position that accompanied it. They needed only four plays to cross the goal line, doing so when Rodgers made another of his pinpoint throws,

a 21-yard dart to wide receiver Greg Jennings over the deep middle. The quarterback's pass eluded safety Ryan Clark, who had closed tightly on the route, and made the score 21-3.

While the Driver injury was an unquestioned blow to the offense, the defense also suffered a seemingly devastating loss when cornerback Charles Woodson, a playoff captain and the team's leader throughout the postseason, sustained a broken collarbone on the second play of Pittsburgh's final drive of the first half

Pittsburgh scored its first touchdown of the game five plays after the Woodson injury when Roethlisberger found Hines Ward in the back corner of the end zone from 8 yards out.

The Packers entered the locker room ahead 21-10, but were forced to regroup in the face of the injuries. Having gone through the painful process of placing 15 players on injured reserve during the regular season, overcoming injuries was a familiar practice for these Packers.

That said, the Steelers built off of the momentum they carried into halftime and came out with a vengeance in the second half. Their first drive ended with an 8-yard touchdown run by Rashard Mendenhall that tightened the score to 21-17.

The Packers, meanwhile, sputtered offensively in the third quarter as Rodgers fell victim to drops and other miscues that inhibited his usual rhythm in the passing game.

With the Steelers driving deeper into Packers territory for the go-ahead score at the start of the fourth quarter, linebacker Clay Matthews made the kind of game-

changing play that has defined his young career in Green Bay. On a seconddown run to his side, he shot inside of a block by a tight end, and, in concert with defensive end Ryan Pickett, met Mendenhall in the backfield, jarring the ball loose. The fumble was recovered by linebacker Desmond Bishop, and momentum was shifted almost entirely back in the Packers' favor.

Eight plays later, Rodgers found Jennings for an 8-yard touchdown that again made it a two-score game, at 28-17.

Refusing to go quietly, Roethlisberger and the veteran Steelers responded immediately, putting together a seven-play drive of their own that culminated with a 25-yard touchdown pass to Wallace and a successful two-point conversion on an option pitch to wide receiver Antwaan Randle El.

Leading by a narrow 28-25 margin, Rodgers and the offense took over with 7:29 remaining, looking to wind the clock down and put the game out of reach. On third-and-10 from their own 25, Rodgers made one of the most

continued on next page





		Pittsbu	irgh S		Green	вау Р	ack	ers			
		Offense			<u>Defense</u>			Offense			Defense
WR	86	H.Ward	NT	98	C.Hampton	WR	85	G.Jennings	LDE	79	R.Pickett
LT	72	J.Scott	RDE	99	B.Keisel	LT	76	C.Clifton	NT	90	B.Raji
LG	68	C.Kemoeatu	LOLB	56	L.Woodley	LG	73	D.Colledge	RDE	95	H.Green
С	64	D.Legursky	LILB	51	J.Farrior	C	63	S.Wells	DE	98	C.Wilson
RG	73	R.Foster	RILB	94	L.Timmons	RG	71	J.Sitton	LOLB	52	C.Matthews
RT	71	F.Adams	ROLB	92	J.Harrison	RT	75	B.Bulaga	BLB	50	A.Hawk
TE	83	H.Miller	LCB	20	B.McFadden	RB	44	J.Starks	MLB	55	D.Bishop
RB	34	R.Mendenhall	FS	25	R.Clark	WR	89	J.Jones	ROLB	58	F.Zombo
FB	85	D.Johnson	SS	43	T.Polamalu	QB	12	A.Rodgers	LCB	21	C.Woodson
QB	7	B.Roethlisberger	RCB	24	I.Taylor	WR	80	D.Driver	FS	36	N.Collins
TE	89	M.Spaeth	CB	22	W.Gay	WR	87	J.Nelson	RCB	38	T.Williams
	Referee: Walt Anderson (66)										

<u>1</u>	2	3	4	<u>Total</u>	FI	ELD GOALS (made () & missed)	
Pittsburgh 0	10	7	8	- 25	S.Suisham	(33) 52WL	M.Crosby	(23)
Green Bay 14	7	0	10	- 31				
T 01- Ti	Di D		/F D-	last) (Dalan lasta)		D'		

Team	Qtr	Time	Play Description (Extra Point) (Drive Info)	GB
Packers	1	3:44	J.Nelson 29 yd. pass from A.Rodgers (M.Crosby kick) (9-80, 4:33) 0	7
Packers	1	3:20	N.Collins 37 yd. interception return (M.Crosby kick) 0	14
Steelers	2	11:08	S.Suisham 33 yd. Field Goal (13-49, 7:12)	14
Packers	2	2:24	G.Jennings 21 yd. pass from A.Rodgers (M.Crosby kick) (4-53, 2:04) 3	21
Steelers	2	0:39	H.Ward 8 yd. pass from B.Roethlisberger (S.Suisham kick) (7-77, 1:45) 10	21
Steelers	3	10:19	R.Mendenhall 8 yd. run (S.Suisham kick) (5-50, 2:20)	21
Packers	4	11:57	G.Jennings 8 yd. pass from A.Rodgers (M.Crosby kick) (8-55, 2:53) 17	28
			M.Wallace 25 yd. pass from B.Roethlisberger (A.Randle El run) (7-66, 4:23) . 25	
Packers	4	2:07	M.Crosby 23 yd. Field Goal (10-70, 5:27)	31



/ETERANS

SUPER BOWLS

memorable throws in the history of the Super Bowl. The Steelers rushed only three, but even having eight players in coverage wasn't enough to keep Rodgers from connecting with Jennings down the seam for 31 yards, just beyond the fingertips of cornerback lke Taylor, who had excellent coverage on the play.

The drive resulted in a 23-yard Mason Crosby field goal that extended the lead to 31-25, but also gave Pittsburgh and the dangerous Roethlisberger a chance to drive for the winning score with just under two minutes remaining.

The Packers' defense stood up to the challenge, though, and Roethlisberger's fourth-down pass to Wallace was broken up by cornerback Tramon Williams.

After two kneel-downs by Rodgers, confetti showered the field and the Packers were champions of pro football for a record 13th time. League commissioner Roger Goodell and guest presenter Roger Staubach handed the Vince Lombardi Trophy to Packers President/CEO Mark Murphy, General Manager Ted Thompson and Head Coach Mike McCarthy on a celebratory platform at midfield.

Rodgers was awarded game most valuable player honors after completing 24 of 39 attempts for 304 yards and three touchdowns. He became just the fourth quarterback ever to throw for 300 yards and three TDs with no INTs in a Super Bowl.

	Steelers	Packers
TOTAL FIRST DOWNS	19	15
By Rushing	8	4
By Passing		11
By Penalty		0
THIRD-DOWN EFFICIENCY		6-13-46%
FOURTH-DOWN EFFICIENCY	0-1-0%	0-0-0%
TOTAL NET YARDS	387	338
Total Offensive Plays	64	55
Average gain per offensive play		6.1
NET YARDS RUSHING		50
Total Rushing Plays	23	13
Average gain per rushing play		3.8
NET YARDS PASSING	261	288
Times thrown-yards lost att. to pass		3-16
Gross yards passing		304
PASS ATT-COMP-INT	40-25-2	39-24-0
Average gain per pass play		6.9
PUNTS Number and Average		6-40.5
TOTAL RETURN YARDS (not inc. kick		38
No. and Yards Punt Returns		1-0
No. and Yards Kickoff Returns		3-63
No. and Yards Interception Returns		2-38
PENALTIES Number and Yards		7-67
FUMBLES Number and Lost		1-0
EXTRA POINTS Made-Attempts		4-4
Kicking Made-Attempts		4-4
Rushing Made-Attempts		0-0
FIELD GOALS Made-Attempts		1-1
RED-ZONE EFFICIENCY		1-2-50%
GOAL-TO-GO EFFICIENCY		1-2-50%
SAFETIES		0
FINAL SCORE	25	31

P.Returns A.Brown A.Randle El (t'back) Returns	No '4 0 1 4	Yd 5 0 0 5	1.3 0.0 0.0 1.3	0 1 0 1	2	0 0 0 0 0
K.Returns A.Brown I.Redman M.Moore Returns	4 1 1	8 1 1	8 22 2 12	.0 .0 .0	L g 1 38 12 11 38	0 0 0 0

D	Greer Rushing					rn
1000		11	52	4.7	14	0
1	Total	13	50	3.8	14	0
n 2 2	Passing A A.Rodgers Total	39	24 3		38	0
2	Receiving J.Nelson J.Jones G.Jennings D.Driver B.Jackson A.Quarless K.Hall T.Crabtree Total	9 5 4 2 1 1 1	140 50 64 28 14 5 2	15.6 10.0 16.0 14.0	38 21 31 24 14 5 2	1 0 2 0 0 0 0
)	Intercept. N.Collins J.Bush Total	1 1 2	37 1 38	37.0 1.0 19.0	37t 1 37t	1
)	P.Returns N T.Williams (downed) (t'back) Returns	1 1 1	0 0 0 0 0 0	1.0 0 1.0 0	0 0	0
	K.Returns P.Lee J.Nelson (t'back) Returns		44 19	Avg 22.0 19.0 0.0 21.0	28 19 0	



Sacks: Steelers: J.Harrison 1, E.Hood 1, L.Woodley 1. Packers:

Packers Tackle Leaders: C.Peprah 10 (9-1), D.Bishop 8 (6-2), T.Williams 6 (3-3), F.Zombo 5 (5-0), A.Hawk 5 (2-3), N.Collins 4 (4-0), C.Matthews 3 (3-0), J.Bush 3 (2-1), C.Woodson 3 (2-1), S.Shields 2 (2-0), R.Pickett 2 (2-0), P.Lee 1 (1-0).

INTERCEPTION RETURNS A WINNING FORMULA IN THE SUPER BOWL

After Packers safety Nick Collins intercepted Steelers QB Ben Roethlisberger at Pittsburgh's 37-yard line in front of the Steelers' bench late in the first quarter of Super Bowl XLV, he embarked on a return that would significantly turn the tide of momentum in Green Bay's favor. Collins weaved his way through a host of Steelers on his way to the end zone, going aerial at the 3-yard line and across the goal line to put the Packers ahead by a commanding 14-0 margin early in the game.

Green Bay went on to defeat Pittsbugh, 31-25, for what was the fourth Super Bowl title in the illustrious history of the franchise. Collins became the second Packer and 12th overall player in league history to return an interception for a touchdown in the Super Bowl, and, not surprisingly, teams who are the beneficiary of such critical plays are a perfect 11-0 in the big game.

Interestingly, in what is a testament to the evolution of the passing game, there were only four interception touchdowns in the first 20 Super Bowls, and after a 15-year drought, there have been nine in the last 11 world championship contests. A closer look at the 13 interception returns for touchdowns and the results of those games:

<u>Player</u>	Team	Орр	SB	Ret. Yds	Result	<u>Player</u>	Team	Орр	SB	Ret. Yd	s Result
Herb Adderley	GB	OAK	H II	60	W, 33-14	Derrick Brooks	TB	OAK	XXXVII	44	W, 48-21
Willie Brown	OAK	MIN	XI	75	W, 32-14	Dwight Smith	TB	OAK	XXXVII	50	W, 48-21
Jack Squirek	LARd	WAS	XVIII	5	W, 38-9	Kelvin Hayden	IND	CHI	XLI	56	W, 29-17
Reggie Phillips	CHI	NE	XX	28	W, 46-10	James Harrison	PIT	ARI	XLII	100	W, 27-23
Duane Starks	BalR	NYG	XXXV	49	W, 34-7	Tracy Porter	NO	IND	XLIV	74	W, 31-17
Ty Law	NE	StLR	XXXVI	47	W, 20-17	Nick Collins	GB	PIT	XLV	37	W, 31-25
Description Constalls	TD	OAK	VAVA III	4.4	14/ 40 21						

GREEN BAY PACKERS SUPER BOWL RINGS

First played January 15, 1967, at the Los Angeles Coliseum, the Super Bowl was initiated to match the champions of the then-rival American Football League and National Football League. With a dominating defeat of their counterpart, the AFL's Kansas City Chiefs, by a score of 35-10 in Super Bowl I, the Packers laid the foundation for what would become a tradition of Super Bowl success. Just a year later in Super Bowl II, the Packers emerged with an equally impressive 33-14 conquest of the AFL's Oakland Raiders. Twenty-nine years later, Green Bay made its longawaited return, appearing in Super Bowl XXXI and beating the New England Patriots 35-21, making the franchise a perfect three-for-three in the renowned title game. Similar to their first tour in the late 1960's, the Packers returned to the championship game the following year, but suffered defeat at the hands of the Denver Broncos in Super Bowl XXXII.

Ending a hiatus that lasted 13 years, the 2010 Packers fought their way to North Texas for a Super Bowl XLV showdown with the Pittsburgh Steelers. The Packers prevailed 31-25 in that contest, returning the famed Vince Lombardi Trophy to its rightful home in Green Bay.

In commemoration of those triumphs, each time the Packers went through the process of developing and purchasing a unique, customized ring honoring those within the organization who had contributed to the team's ultimate success



SUPER BOWL I CHAMPIONSHIP RING


Designers: Vince Lombardi, the team's head coach; Bob Skoronski, the team's starting left tackle and at the time a part-time Jostens sales representative during the off-season; and Ken Westland, a representative of the Jostens Corporation.

Features: On one side is the NFL logo and shield; above the shield is a ribbon with the scores from the Packers' NFL Championship and Super Bowl victories, the first one reading "Green Bay 34, Dallas 27" in the upper left and the second one, "Green Bay 35, Kansas City 10" in the upper right; below the shield is a crown with the three-word inscription, "Harmony, Courage, Valor"; on the other side is a ribbon for the person's name, a Green Bay Packers helmet and a football. The top of the ring has "WORLD CHAMPIONS" spanning the upper and "GREEN BAY PACKERS" spanning the lower with the words broken up by a "19" on the left and "66" on the right. Within the white gold insert in the center on the top is a 1.00 point full-cut brilliant diamond. As an interesting anecdote, it is said that the specific nature of the diamond being exactly 1.00 pt. stems from the extremely precise, detail-oriented head coach, Vince Lombardi. Full-cut brilliant diamonds can range in size from .93-1.07 points, but according to those involved with the design, Lombardi demanded that the diamonds all be exactly 1.00 pt. The Packers produced approximately 45 of these rings for players, coaches and select staff members.

SUPER BOWL II CHAMPIONSHIP RING

Designers: Lombardi, Skoronski and Westland.

Features: On one side of the ring is a shield that holds within it a Green Bay Packers helmet and two crowns, one





honoring the 1966 championship and then another for the 1967 championship. Above the shield are banners commemorating all of the titles that had been won under then-head coach Lombardi: 1961, 1962, 1965, 1966 and 1967. Above those banners is a ribbon similar to the one from the previous year, featuring the scores of the Packers' two victorious championship games that closed out the season. The first is "Green Bay 21, Dallas 17," in remembrance of the historic NFL Championship known forever as "The Ice Bowl," and the second reading "Green Bay 33, Oakland 14," from Super Bowl II. Below the shield reads "Challenge." the word, The other side of the ring features a ribbon with the person's name, and a large crown that has "NFL" inscribed on one side and "AFL" on the other with the crown sitting on top

of the globe to signify the world championships. Below the globe is the inscription, "Run To Win." The Packers produced approximately 45 of these rings for players, coaches and select staff members.

SUPER BOWL XXXI CHAMPIONSHIP RING

Designers: Bob Harlan, the Packers' President and CEO, General Manager Ron Wolf, and Head Coach Mike Holmgren teamed with the organization's seven-member executive committee and worked in concert with Jostens representatives Gary Rotherham, John Scarpellini, and Charlie Anderson, a championship ring artist, to develop the idea.

Features: The center-top of the ring boasts a raised "G" on a background of diamonds with the words "World Champions" surrounding the logo. One shank (side) features the word "Packers" over the year "1996" above the word "Tradition," while the other shank includes the recipient's name, the Packers' logo on a helmet, the team's 1996-97 record (16-3) and the recipient's number or position with the team. The ring contains 115 diamonds totaling 235 points, or 2.35 karats. In a true testament to the expansion of not only the league's roster limits, but also the front office and board of directors, the team produced 165 of the actual championship rings.

In addition to the rings themselves, Jostens designed several different sketches for the Packers, including a



women's ring for female staff and coaches' and players' wives. Each married player and coach received a women's ring for his spouse and any single players or coaches received a yellow "G" pendant with 87.5 points of diamonds in it.

SUPER BOWL XLV CHAMPIONSHIP RING

Designers: An organization-led committee featuring Packers' President and CEO Mark Murphy, Executive Vice President and General Manager Ted Thompson, and Head Coach Mike McCarthy, along with Vice President of Football Administration Russ Ball and Vice President of Sales and Marketing Tim Connolly. The committee sought input from veteran players and then initiated the process once again with Jostens, producers of all four of the Packers' Super Bowl rings.



Features: As part of a recurring motif evident in several facets of the modern-day **Packers** franchise, the Super Bowl XLV championship ring matches first-rate quality with a thoughtful tribute to the organization's rich history and tradition. Presented to players, coaches and members of the

organization at a ceremony inside the Lambeau Field Atrium in June 2011, the diamond-studded platinum ring celebrates both the memorable journey and victory in the franchise's fifth Super Bowl appearance, and also some of the historical elements that make the Packers one of the NFL's oldest and most storied teams.

Similar to the XXXI ring, the crest features a raised "G" logo, this time cast in 18-karat yellow gold and set atop a green stone tablet. The theme of paying homage to history is seen front and center as the "G" features 13 diamonds commemorating the team's record 13 world championships. Additionally, the crest is cornered on each end by four marguis-cut diamonds in the shape of footballs, representative of the four Super Bowl wins. Comprising the remaining face of the crest are 92 diamonds, recognizing the 92-year history of the organization.

On one shoulder, the player's last name is emblazoned above a replica engraving of Lambeau Field, beneath which is their iersey number with a circle around it. The encircled number is a tribute to the front of the uniform worn by the 1929 team, winners of the first world championship in franchise history.



The opposite shoulder is topped by the spelled out "PACKERS" logo above the Vince Lombardi Trophy. named, of course, in honor of the organization's legendary head coach. The coach's name is featured much like it is on the actual trophy, above the NFL shield, along with the letters "XLV."

The inside of the band features two separate inscriptions that make the piece particularly unique.

The first is a listing of scores from the four playoff wins with accompanying logos of the defeated opponents. The first three wins came on the road, as the Packers became just the third team in league history to accomplish the feat and just the second No. 6 seed to win the Super Bowl.



The other inscription commemorates the speech given to the team by veteran cornerback Charles Woodson in the locker room following the NFC Championship victory over the Chicago Bears at Soldier Field. In the speech. Woodson. with one finger raised. encouraged his teammates to wholly unify for the coming two weeks that would lead

them into Super Bowl XLV. His speech, and the major themes referenced within it, have been immortalized inside the ring with a large number "1" and the words, "Mind, Goal, Purpose and Heart" listed vertically next to the number.

The rings were weighed at a reported 116 grams and feature diamonds totaling 3.35 carats.

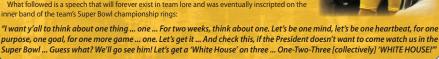
WOODSON GIVES "ONE" SPEECH FOR ALL TIME

The 2010 Packers became just the third team in NFL history to win three consecutive road playoff games, earning entry into Super Bowl XLV. A team that placed 15 players on injured reserve during the regular season, they continued to defy the odds throughout the playoffs, en route to becoming just the second No. 6 seed to ever win the Super Bowl.

Late in the season and during the playoffs, cornerback Charles Woodson became the team's emotional leader by virtue of his customary excellent performance on the field and his steady guidance off of it. Following the Packers' 21-14 triumph over the Chicago Bears in the NFC Championship game at Soldier Field, Woodson took to a celebratory platform in the locker room after the team's postgame prayer.

A 13-year veteran who had suffered defeat in Super Bowl XXXVII as a member of the Oakland Raiders, Woodson seized the opportunity to set the agenda for the two weeks that would precede Green Bay's matchup with the Pittsburgh Steelers at Cowboys Stadium in North Texas.

Additionally, Woodson learned before the game that President Barack Obama had said publicly that he would attend the Super Bowl if the Bears were to advance. Knowing that the Super Bowl victor typi cally travels to the White House following the season, he was able to integrate that theme as well.





GREEN BAY'S 48 POSTSEASON GAMES

Overall: 30-18	Home: 16-4	(Green Bay:	14-4; Milwaukee: 2-0)	Away: 9-13		Neutr	al: 5-1
<u>Date</u>	Playoff		Opponent		Res	Score	Attend
Dec. 13, 1936	1936 NFL Championship)	Boston Redskins (@ New	York)	W	21-6	29,545
Dec. 11, 1938	1938 NFL Championship)	at New York Giants		L	17-23	48,120
Dec. 10, 1939	1939 NFL Championship)	New York Giants (@ Milwa	aukee)	W	27-0	32,279
Dec. 14, 1941	1941 Western Division F	Playoff	at Chicago Bears		L	14-33	43,425
Dec. 17, 1944	1944 NFL Championship)	at New York Giants		W	14-7	46,016
Dec. 26, 1960	1960 NFL Championship)	at Philadelphia Eagles		L	13-17	67,325
Dec. 31, 1961	1961 NFL Championship)	New York Giants		W	37-0	39,029
Dec. 30, 1962	1962 NFL Championship)	at New York Giants		W	16-7	64,892
Dec. 26, 1965	1965 Western Conf. Cha	ımpionship	Baltimore Colts		W	13-10 (ot)	50,484
Jan. 2, 1966	1965 NFL Championship)	Cleveland Browns		W	23-12	50,777
Jan. 1, 1967	1966 NFL Championship)	at Dallas Cowboys		W	34-27	74,152
Jan. 15, 1967	Super Bowl I (AFL-NFL Wo	rld Champ.)	Kansas City Chiefs (@ Los	Angeles)	W	35-10	61,946
Dec. 23, 1967	1967 Western Conf. Cha	ımpionship	Los Angeles Rams (@ Mil	waukee)	W	28-7	49,861
Dec. 31, 1967	1967 NFL Championship)	Dallas Cowboys		W	21-17	50,861
Jan. 14, 1968	Super Bowl II (AFL-NFL Wo	orld Champ.)	Oakland Raiders (@ Miam	i)	W	33-14	75,546
Dec. 24, 1972	1972 NFC Divisional Pla	yoff	at Washington Redskins		L	3-16	53,140
Jan. 8, 1983	1982 NFC First-Round F	layoff	St. Louis Cardinals		W	41-16	54,282
Jan. 16, 1983	1982 NFC Second-Roun	d Playoff	at Dallas Cowboys		L	26-37	63,972
Jan. 8, 1994	1993 NFC Wild Card Pla	yoff	at Detroit Lions		W	28-24	68,479
Jan. 16, 1994	1993 NFC Divisional Pla	yoff	at Dallas Cowboys		L	17-27	64,790
Dec. 31, 1994	1994 NFC Wild Card Pla	yoff	Detroit Lions		W	16-12	58,125
Jan. 8, 1995	1994 NFC Divisional Pla	yoff	at Dallas Cowboys		L	9-35	64,745
Dec. 31, 1995	1995 NFC Wild Card Pla	yoff	Atlanta Falcons		W	37-20	60,453
Jan. 6, 1996	1995 NFC Divisional Pla	yoff	at San Francisco 49ers		W	27-17	69,311
Jan. 14, 1996	1995 NFC Championship)	at Dallas Cowboys		L	27-38	65,135
Jan. 4, 1997	1996 NFC Divisional Pla	yoff	San Francisco 49ers		W	35-14	60,787
Jan. 12, 1997	1996 NFC Championship)	Carolina Panthers		W	30-13	60,216
Jan. 26, 1997	Super Bowl XXXI ('96 se	eason)	New England Patriots (@ I	New Orleans)	W	35-21	72,031
Jan. 4, 1998	1997 NFC Divisional Pla	yoff	Tampa Bay Buccaneers		W	21-7	60,327
Jan. 11, 1998	1997 NFC Championship)	at San Francisco 49ers		W	23-10	68,987
Jan. 25, 1998	Super Bowl XXXII ('97 s	eason)	Denver Broncos (@ San D	iego)	L	24-31	68,912
Jan. 3, 1999	1998 NFC Wild Card Pla	yoff	at San Francisco 49ers		L	27-30	66,506
Jan. 13, 2002	2001 NFC Wild Card Pla	yoff	San Francisco 49ers		W	25-15	59,825
Jan. 20, 2002	2001 NFC Divisional Pla	yoff	at St. Louis Rams		L	17-45	66,338
Jan. 4, 2003	2002 NFC Wild Card Pla	yoff	Atlanta Falcons		L	7-27	65,358
Jan. 4, 2004	2003 NFC Wild Card Pla	yoff	Seattle Seahawks		W	33-27 (ot)	71,457
Jan. 11, 2004	2003 NFC Divisional Pla	yoff	at Philadelphia Eagles		L	17-20 (ot)	67,707
Jan. 9, 2005	2004 NFC Wild Card Pla	yoff	Minnesota Vikings		L	17-31	71,075
Jan. 12, 2008	2007 NFC Divisional Pla	yoff	Seattle Seahawks		W	42-20	72,168
Jan. 20, 2008	2007 NFC Championship)	New York Giants		L	20-23 (ot)	72,740
Jan. 10, 2010	2009 NFC Wild Card Pla	yoff	at Arizona Cardinals		L	45-51 (ot)	61,926
Jan. 9, 2011	2010 NFC Wild Card Pla	yoff	at Philadelphia Eagles		W	21-16	69,144
Jan. 15, 2011	2010 NFC Divisional Pla	yoff	at Atlanta Falcons		W	48-21	69,210
Jan. 23, 2011	2010 NFC Championship)	at Chicago Bears		W	21-14	62,377
Feb. 6, 2011	Super Bowl XLV ('10 se	ason)	Pittsburgh Steelers (@ No	rth Texas)	W	31-25	91,060
Jan. 15, 2012	2011 NFC Divisional Pla	yoff	New York Giants		L	20-37	72,080
Jan. 5, 2013	2012 NFC Wild Card Pla	yoff	Minnesota Vikings		W	24-10	71,548
Jan. 12, 2013	2012 NFC Divisional Pla	yoff	at San Francisco 49ers		L	31-45	69,732



1936 World Champions
Front (L-R): Tony Paulekas, Tiny Engebretsen, Lon Evans, Ade Schwammel, Champ Seibold, Frank Butler, George Sauer, Cal Clemens, Buckets Goldenberg. Middle Row: Head Coach Curly Lambeau, Bernie Scherer, Hank Bruder, Lou Gordon, George Svendsen, Walt Kiesling, Johnny Blood, Ernie Smith, Chester Johnston, Assistant Coach Red Smith, Back Row: Joe Laws, Arnie Herber, Herm Schneidman, Russ Letlow, Wayland Becker, Paul Miller, Clarke Hinkle, Don Hutson, Milt Gantenbein, Bobby Monnett.



Dec. 13 at Polo Grounds, New York

Although New York was not represented in the title playoff, the game was played at the Polo Grounds because George Preston Marshall, upset with Boston support, was shifting his Redskins franchise to Washington, D.C. In front of 29,545, Don Hutson caught a 48-yard touchdown pass from Arnie Herber in the first three minutes,

and the Packers never trailed. Green Bay's two second-half scores were set up, respectively, by a 52-yard pass from Herber to Johnny "Blood" McNally and when Lon Evans blocked a punt.

Packers 7 0 7 Boston 0 0 0 6

GB - Hutson 48 pass from Herber (Smith kick)

Bos — Rentner 2 run (kick failed) GB — Gantenbein 8 pass from Herber (Smith kick)

- Monnett 2 run (Engebretsen kick)

CHICAGO BEARS 33, PACKERS 14

1941 Western Division Playoff

Dec. 14 at Wrigley Field, Chicago

In a playoff contest necessitated when the two teams finished the year 10-1, each having given the other its lone loss, the Packers fell victim to Chicago's offensive trio of George McAfee, Norm Standlee and Hugh Gallarneau in the 16-degree cold at Wrigley Field.

After the Bears fumbled the opening kickoff, Green Bay grabbed an early 7-0 lead, on Clarke Hinkle's 1-yard plunge. But Gallarneau's touchdown on an 81-yard punt return narrowed the gap to 7-6, before Chicago exploded for 24 secondquarter points to essentially settle the issue. The Bears rushed for 277 yards, including McAfee's team-record 119. Standlee ran for 79 and added two touchdowns.

The Bears also held Green Bay's prolific end, Don Hutson, to only one catch for 19 yards.

Packers 7 0 14 Chicago 6 24 3 33 GB - Hinkle 1 run (Hutson kick)

Chi - Gallarneau 81 punt return (kick blocked)

Chi - FG Snyder 24

Chi - Standlee 3 run (Stydahar kick)

- Standlee 2 run (Stydahar kick) Chi

Chi - Swisher 9 run (Stydahar kick)

GB — Van Every 10 pass from Isbell (Hutson kick)

Chi - FG Snyder 26

N. Y. GIANTS

HOSTON REDSKINS

N.Y. GIANTS 23, PACKERS 17

1938 NFL Championship

Dec. 11 at Polo Grounds. New York

The Packers overcame an early 9-0 deficit, spawned by two blocked punts deep in their territory, but could not hold off the Giants in the second half. Early in the second quarter, Green Bay began to close in when Arnie Herber capitalized on a Paul (Tiny) Engebretsen interception by lofting a 40-yard touchdown strike to Carl

Mulleneaux, cutting the Giants' margin to 9-7.

But the Giants converted a midfield fumble by Packers fullback Eddie Jankowski into a 16-7 lead. Green Bay trimmed the margin to two points before the half, when Clarke Hinkle crashed over from the 6-inch line following a 66-yard Cecil Isbell pass to Wayland Becker.

During the opening minutes of the second half, the Packers took their only lead, when an Engebretsen field goal presented them with a 17-16 edge. The Giants, however, stormed back with a 61-yard scoring drive, capped by a 23-yard pass from Ed Danowski to Hank Soar, Soar fought his way over the goal line from the 2, with Hinkle clinging to one leg, for what proved to be the winning touchdown. A (then) playoff-record 48 120 sat in on the proceedings

(tiloti) playon record	70,12	o sat iii o	iii tiile pi	occcuii	igo.	
Packers	. 0	14	3	0	_	17
New York	. 9	7	7	0	_	23

NY - FG Cuff 14

NY - Leemans 6 run (kick failed)

- C.Mulleneaux 40 pass from Herber (Engebretsen kick)

NY - Barnard 21 pass from Danowski (Cuff kick)

GB — Hinkle 1 run (Engebretsen kick)

- FG Engebretsen 15

- Soar 23 pass from Danowski (Cuff kick)

PACKERS 27, N.Y. GIANTS 0

1939 NFL Championship

Dec. 10 at State Fair Park, Milwaukee

The Packers gained long-awaited national respect with the first shutout in an NFL title game, 27-0. Despite bitter 35-mph winds, both Arnie Herber and Cecil Isbell passed for touchdowns in securing the team's fifth world championship before 32,279 fans.

Green Bay mounted a 7-0 halftime lead, by dint of a Herber scoring strike to Milt

Gantenbein, as the Giants missed on three field goal attempts. The Packers pulled away in the third quarter on a 29-yard field goal by Paul (Tiny) Engebretsen, and a 31-yard TD pass from Isbell to Joe Laws, set up by Laws' 30-yard punt return. The Packers added 10 more points in the fourth quarter on a 42-yard field goal by Ernie Smith and a short scoring run by fullback Eddie Jankowski. Green Bay intercepted the Giants six times and held them to only 164 total yards.

New York	0	0	0	0	_	0
Packers	7	0	10	10	_	27

GB — Gantenbein 7 pass from Herber (Engebretsen kick)

GB - FG Engebretsen 29

Laws 31 pass from Isbell (Engebretsen kick)

GB — FG Smith 42

GB - Jankowski 1 run (E.Smith kick)



PACKERS 14, N.Y. GIANTS 7

1944 NFL Championship

Dec. 17 at Polo Grounds, New York

With peerless pass-catcher Don Hutson employed primarily as a decoy, fullback Ted Fritsch emerged as the offensive hero in the Packers' sixth world title victory.

Fritsch scored both Green Bay touchdowns, a 1-yard run on fourth-and-goal, and a 28-yard pass-and-run collaboration with Irv Comp in the second. Meanwhile,

Ward Cuff scored the Giants' touchdown with a 1-yard plunge on the initial play of the fourth quarter, a drive which saw New York advance past its own 35-yard line for the first time in the game. Joe Laws, the Packers' veteran, 34-year-old all-purpose halfback, set a (then) playoff record with three interceptions, and rushed for 74 yards on 13 carries.

Packers 0 N 14 n 0 7 GB - Fritsch 1 run (Hutson kick) - Fritsch 28 pass from Comp (Hutson kick)

NY Cuff 1 run (Strong kick)

Phi - Dean 5 run (Walston kick)

PHILADELPHIA 17, PACKERS 13

1960 NFL Championship

Dec. 26 at Franklin Field, Philadelphia

The Packers couldn't hold a 13-10 fourthquarter lead, yielding a late surge to the Eagles, who scored the deciding points on a 5-yard burst by Ted Dean.

Green Bay had stopped Philadelphia at its own 4 late in the third quarter, then recaptured the lead on a 7-yard TD pass from Bart

Starr to Max McGee. But on the ensuing kickoff, Dean's 58-yard return ignited the Eagles, and led to his game-winning touchdown with 5:21 remaining. Green Bay made a last-ditch effort, driving to the Eagles' 22, but on its final play, Philadelphia's Chuck Bednarik stopped Jim Taylor at the 8 as time expired.

The contest marked the Packers' first title game appearance in 16

year	S. IL	would also mark	VIIICE LOII	idarui s	only pie	ayon ios	s.
Pac	ker	s 3	3	0	7	_	13
Phi	lad	elphia 0	10	0	7	_	17
GB	_	FG Hornung 20					
GB	_	FG Hornung 23					
Phi	_	McDonald 35 pas	ss from Var	n Brockli	in (Wals	ton kick)	
Phi	_	FG Walston 15					
GB	_	McGee 7 pass fr	om Starr (I	Hornung	kick)		



PACKERS 37, N.Y. GIANTS 0

1961 NFL Championship

Dec. 31 at *City Stadium, Green Bay

Paul Hornung, on leave from the Army, tied a (then) playoff record with 19 points, keying the Packers' rout of the Giants in the first title game ever played in Green Bay.

A (then) team-record 39,029 watched the Green and Gold erupt for 24 points in the second quarter. In all, the Packers scored

seven times against the NFL's top defensive team, amassing four touchdowns and three field goals. The defense, meanwhile, proved a devastating complement, intercepting four passes and recovering one fumble, while limiting New York to six first downs and 130 total yards.

Two interceptions, by Ray Nitschke and Hank Gremminger, set up the team's second and third touchdowns, while the fumble recovery (by Forrest Gregg) led to Hornung's second field goal. Hornung's final FG came after Jesse Whittention's interception.

		ooptioiii		
	*—rena	med Lan	nbeau Field	d in 1965
0	0	0	_	0
24	10	3	_	37

Packers 0 24 10 GB — Hornung 6 run (Hornung kick)

GB — Dowler 13 pass from Starr (Hornung kick)

GB — R.Kramer 14 pass from Starr (Hornung kick)

GB — FG Hornung 17

GB — FG Hornung 22

GB - R.Kramer 13 pass from Starr (Hornung kick)

GB — FG Hornung 19



PACKERS 16, N.Y. GIANTS 7

1962 NFL Championship

Dec. 30 at Yankee Stadium, New York

In a raw, cyclonic setting (13-degree temperatures and 40-mile-per-hour winds), the Packers led the entire game, a primitive, hand-to-hand struggle. Ray Nitschke, the game's eventual MVP, proved the principal frustration to New York, seeking redemption for a shutout humiliation in the '61 title game. Early in the contest, Nitschke deflected a Giants pass, triggering an inter-

ception that blunted the drive at the Green Bay 10. The linebacker also recovered two fumbles, one that led to the Packers' only touch-down, and another that set up a 29-yard field goal by Jerry Kramer, whose trio of three-pointers provided the eventual marroin.

The Giants' only TD came after blocking a Max McGee punt in the Green Bay end zone, midway through the third quarter.

A battered Jim Taylor, engaged in a fierce battle with New York's Sam Huff, set a franchise playoff record with 31 rushing attempts, good for 85 yards.

 Packers
 3
 7
 3
 3
 —
 16

 New York
 0
 0
 7
 0
 —
 7

GB — FG J.Kramer 26

GB — Taylor 7 run (J.Kramer kick)

NY — Collier blocked punt recovery in end zone (Chandler kick)

GB - FG J.Kramer 29

GB — FG J.Kramer 30



PACKERS 13, BALTIMORE 10 (OT) 1965 Western Conference Championship

Dec. 26 at Lambeau Field, Green Bay

Don Chandler's game-winning field goal, at 13:39 of sudden death, ended the Packers' first-ever overtime game, and their only such playoff contest until 2003. His 25-yard kick sent Green Bay to the NFL championship, after both the Colts and Packers ended the regular season 10-3-1.

Chandler's first field goal, a game-tying 22-yarder with 1:58 left in regulation,

remains controversial. Baltimore loyalists, led by coach Don Shula, claimed it sailed wide right. The kick, which flew high above the upright, actually triggered the league to extend the goal posts' height for the following season.

The Colts, playing without starting quarterback Johnny Unitas (knee) and his backup Gary Cuozzo (dislocated shoulder), used halfback Tom Matte as a fill-in. Matte completed only five passes, but did gain 57 yards rushing.

Baltimore held a 10-0 halftime lead, scoring 21 seconds into the game when linebacker Don Shinnick returned a Bill Anderson fumble 25 yards for a touchdown. Bart Starr, in pursuit, injured his ribs on the play, Green Bay's first from scrimmage.

Zeke Bratkowski replaced Starr for the balance of the afternoon, completing 22 of 39 passes for 248 yards. The Packers moved to within 10-7 in the third quarter when Paul Hornung scored on a 1-yard run, setting the stage for Chandler's heroics.

 Baltimore
 7
 3
 0
 0
 0
 -10

 Packers
 0
 0
 7
 3
 3
 -13

Bal - Shinnick 25 fumble return (Michaels kick)

Bal — FG Michaels 15

BB — Hornung 1 run (Chandler kick)

GB — FG Chandler 22 GB — FG Chandler 25

B — 1'd Gliandiel 25



PACKERS 23, CLEVELAND 12

1965 NFL Championship

Jan. 2, 1966, at Lambeau Field, Green Bay

After four inches of snow softened the Lambeau surface, the Packers used their running game to rally past Cleveland, and a crowd of 50,777 celebrated the team's third

championship in five years.

Paul Hornung (18-105) and Jim Taylor (27-96) amassed 201 yards rushing, helping

the Packers overcome an early 9-7 deficit.

Packers defenders, meanwhile, allowed only 50 yards to Cleveland's Jim Brown, the league's leading rusher with 1,544 yards during the year.

In the third quarter, Bart Starr finally settled the see-saw battle, escorting the Packers on a 90-yard, 11-play drive, ending when Hornung scored on a 13-yard sweep around the Browns' right perimeter. Kickers Don Chandler and Lou Groza booted five total field goals.

Clev	eland	9	3	0	0	_	12
Pack	kers	7	6	7	3	_	23
GB ·	 Dale 47 pass t 	from	Starr (Ch	andler	kick)		
Cle	 Collins 17 pas 	s fro	m Ryan (kick fai	led)		

Cle — FG Groza 24

GB — FG Chandler 15

GB — FG Chandler 23

Cle — FG Groza 28

GB - Hornung 13 run (Chandler kick)

GB — FG Chandler 29



PACKERS 34, DALLAS 27

1966 NFL Championship

Jan. 1, 1967, at Cotton Bowl, Dallas

Bart Starr, in one of his finest hours, threw four touchdowns, and Tom Brown thwarted a last-minute Cowboys bid, leading Green Bay to its second straight title and fourth in six years.

With 28 seconds left, Brown stunned most of the 74,152 fans when he intercepted Don

Meredith's fourth-down pass in the end zone.

The Packers mounted a quick 14-0 lead, after Starr hit Elijah Pitts on a 21-yard touchdown, and rookie Jim Grabowski returned a tumble 18 yards for a score. But an explosive Dallas comeback cut the margin to 21-17 by halftime, and 21-20 after Danny Villanueva's third-quarter field goal. Starr then hit Boyd Dowler and Max McGee with 16- and 28-yard scoring passes, respectively, to provide a cushion against the Cowboys' late surge.

 Packers
 14
 7
 7
 6
 —
 34

 Dallas
 14
 3
 3
 7
 —
 27

GB — Pitts 17 pass from Starr (Chandler kick)

GB — Grabowski 18 fumble return (Chandler kick)

Dal — Reeves 3 run (Villanueva kick)
Dal — Perkins 23 run (Villanueva kick)

GB — Dale 51 pass from Starr (Chandler kick)

Dal — FG Villanueva 11

Dal — FG Villanueva 32

GB — Dowler 16 pass from Starr (Chandler kick)

GB — McGee 28 pass from Starr (kick blocked)
Dal — Clarke 68 pass from Meredith (Villanueva kick)

PACKERS 28, LOS ANGELES 7

1967 Western Conf. Championship

Dec. 23 at County Stadium, Milwaukee

Travis Williams scored two touchdowns, and the Packers weathered three early turnovers, downing the Rams in the first regularly scheduled conference playoff in NFL history.

After L.A. got on the board first with Roman Gabriel's 29-yard scoring pass to

Bernie Casey, the Packers responded with 28 unanswered points, in one of Milwaukee County Stadium's more memorable games.

Williams rushed for 88 yards on 18 carries, while Bart Starr threw for 222 yards with one touchdown and set a then-team record by completing 73.9 percent of his passes (17 of 23). End Carroll Dale caught Starr's scoring toss, one of six catches for 109 yards. The Packers also sacked Gabriel five times, including 31/2 by Henry

Green Bay's victory kicked off a trio of postseason wins that included the legendary Ice Bowl NFL championship eight days later, and a second straight Super Bowl victory.

Los Angeles 7 n 0 Packers 0 14 7

- Casev 29 pass from Gabriel (Gossett kick) ΙΑ GR

- Williams 46 run (Chandler kick) GB - Dale 17 pass from Starr (Chandler kick)

- Mercein 6 run (Chandler kick) - Williams 2 run (Chandler kick)

WASHINGTON 16, PACKERS 3 1972 NFC Divisional Playoff

Dec. 24 at RFK Stadium, Washington, D.C. Chester Marcol's 17-yard field goal early in the second quarter put the Packers out front, but late in the same period, Billy Kilmer's TD to Roy Jefferson gave the Redskins a lead they never yielded. Curt Knight kicked three field goals to provide the Redskins' other points before a crowd of 53,140 fans.

John Brockington, the Packers' 1,000-yard rusher, had to settle for 9 yards on 13 carries as the Redskins used a five-man defensive line to shut down the running game. Washington's Larry Brown rushed for 101 yards on 25 carries.

Packers 0 3 0 0 Washington..... 10 n 6 16 0

GB - FG Marcol 17

Was - Jefferson 32 pass from Kilmer (Knight kick)

Was - FG Knight 42

Was - FG Knight 35 Was - FG Knight 46



GAMEDAY PACKERS 41, ST. LOUIS 16

1982 NFC First-Round Playoff

Jan. 8, 1983, at Lambeau Field, Green Bay

The Packers halted a first-quarter Cardinals drive at the 1, then scored a (then) franchise-record 41 points to open the Super Bowl tournament, following the strike-shortened 1982 season.

Lynn Dickey culminated two long TD drives with passes to John Jefferson and James Lofton. The Packers then capitalized

on a pair of St. Louis turnovers, converting each into an Eddie Lee Ivery TD.

Green Bay led 28-9 at half, and 41-9 in the fourth. Dickey (17 of 23, 260 yards, no interceptions) tied a team playoff record with four TD passes. Jefferson (six catches) set a (then) club postseason mark with 148 receiving yards, including a 60-yard TD reception. And, Jan Stenerud kicked a 46-yard field goal, then the longest in team playoff history.

St. Louis	3	6	0	7	_	16
Packers	7	21	10	3	_	41

StL — FG O'Donoghue 18

GB — Jefferson 60 pass from Dickey (Stenerud kick)

GB — Lofton 20 pass from Dickey (Stenerud kick)

GB - Ivery 2 run (Stenerud kick)

GB — Ivery 4 pass from Dickey (Stenerud kick)

StL - Tilley 5 pass from Lomax (kick blocked)

- FG Stenerud 46 GR

GR Jefferson 7 pass from Dickey (Stenerud kick)

- FG Stenerud 34 GB

StL - Shumann 18 pass from Lomax (O'Donoghue kick)

THE ICE BOWL

PACKERS IL COMBOYS

PACKERS 21, DALLAS 17

1967 NFL Championship

Dec. 31 at Lambeau Field, Green Bay

Bart Starr's game-winning touchdown, a 1-yard dive behind Jerry Kramer and Ken Bowman with 13 seconds remaining, clinched a third straight Green Bay championship and ended the "Ice Bowl.

Starr's score, on third down with no timeouts left, climaxed a 68-yard, 12-play drive which began with 4:50 on

the clock. In all, 50,861 watched the coldest game in league annals. Kickoff temperature was 13 below zero and the wind chill was minus-46

Like the year before, the Packers grabbed an early 14-0 advantage. But this time the Cowboys came back, gaining a 17-14 edge on the first play of the fourth quarter, when Lance Rentzel caught a 50-yard touchdown from halfback Dan Reeves. The contest was later voted the greatest game in pro football history.

Dallas 0 17 10 21

- Dowler 8 pass from Starr (Chandler kick) - Dowler 43 pass from Starr (Chandler kick)

Dal — Andrie 7 fumble return (Villanueva kick)

Dal — FG Villanueva 21

- Rentzel 50 pass from Reeves (Villanueva kick)

GB - Starr 1 run (Chandler kick)

DID YOU KNOW?

- Starr's touchdown play, "31 Wedge," called for Chuck Mercein to get the ball. No one expected Starr to keep it.
- Officially, the field's \$80,000 heating system failed due to cold. Unofficially, some say, Vince Lombardi turned it off.
- The play before Starr's TD, Donny Anderson actually broke the plane, but Lee Roy Jordan knocked the ball from his hands, and Anderson had to retrieve it on the other side
- Officials could not use whistles to stop play. They froze.



- The team canceled marching-band performances after noticing blood on a few of the musicians' faces
- Packers fans several times during the contest leaned over the front row to unplug the Cowboys' heated benches
- After the game, several fans passed out soon after warming up. Their thawed systems finally registered the alcohol they'd consumed to keep warm during the game
- One fan, an elderly gentleman, died due to exposure.

VETERANS

GAMEDAY OU SUPER BOWL TOURNAMEN *NATIONAL*

DALLAS 37, PACKERS 26

1982 NFC Second-Round Playoff Jan. 16, 1983, at Texas Stadium, Irving

Dallas' late 74-yard touchdown drive ended all Green Bay comeback hopes, in front of 63,972 fans.

The Packers pulled to within four, 30-26. when Mark Lee returned a fourth-quarter interception 22 yards for a touchdown. Green Bay in the second half rolled up 363 yards total offense and outscored Dallas,

19-17. But despite a (then) team-record 466 overall yards, Green Bay couldn't overcome a slow start and a 20-7 halftime deficit.

Lynn Dickey threw for a (then) team playoff-record 332 yards (19 of 36). Split end James Lofton emerged with 109 yards on five receptions and spiced the Packers' second-half comeback by taking a reverse 71 yards for a TD, matching the NFL's longest postseason run from scrimmage (since broken).

The Cowboys' Dennis Thurman intercepted three passes, returning one 39 yards for a touchdown and another to end the Packers' last-gasp possession in the fourth quarter.

Pac	ker	s	0	7	6	13	_	
Dall	las		6	14	3	14	_	
Dal	_	FG Septien 50						
Dal	_	FG Septien 34						
GB	_	Lofton 6 pass	from D	ickey	(Steneru	d kick)		
Dal	_	Newsome 2 ru	n (Sep	tien ki	ck)			
Dal	_	Thurman 39 in	tercep	tion re	turn (Se	ptien k	ick)	
GB	_	FG Stenerud 3	0					
GB	_	FG Stenerud 3	3					
Dal	_	FG Septien 24						
GB	_	Lofton 71 run	(kick b	locked	l)			
Dal	_	Cosbie 7 pass	from [).White	e (Septie	n kick)		
GB	_	Lee 22 interce	ption re	eturn (Steneru	d kick)		
Dal	_	Newhouse 1 ri	ın (Ser	otien k	ick)	,		



PACKERS 28, DETROIT 24

1993 NFC Wild Card Playoff

Jan. 8, 1994, at Silverdome, Pontiac, Mich. Brett Favre's 40-yard touchdown pass to Sterling Sharpe in the final minute gave Green Bay one of the most electrifying victories in its rich postseason history.

Favre's pass, a scrambling, across-thebody throw from extreme left to extreme right, found Sharpe wide open in the end zone with 55 seconds remaining. It capped

a see-saw battle with the NFC Central Division champion Lions. Earlier, rookie safety George Teague returned an Erik Kramer interception 101 yards for a touchdown, longest in NFL playoff annals, giving Green Bay a 21-17 lead. Sharpe (five catches, 101 yards) also made the record book, tying an NFL playoff mark with three touchdown receptions.

The Lions' Barry Sanders, returning from a knee injury, ignited the Silverdome crowd of 68,479 with 169 yards rushing.

Packers	s	0	7	14	7	
Detroit		3	7	7	7	
Det —	FG Hanson 47					
GB —	Sharpe 12 pass	from F	avre (J	lacke ki	ck)	
Det —	Perriman 1 pas	s from I	Krame	r (Hans	on ki	ck)
Det —	Jenkins 15 inte	rception	returi	(Hans	on ki	ck)
GB —	Sharpe 28 pass	from F	avre (J	lacke ki	ck)	
GB —	Teague 101 inte	erceptio	n retur	n (Jack	e kic	k)
Det —	D.Moore 5 run	(Hansor	n kick)			
GB —	Sharpe 40 pass	from F	avre (J	lacke ki	ck)	



DALLAS 27, PACKERS 17

1993 NFC Divisional Playoff

Jan. 16, 1994, at Texas Stadium, Irving The Cowboys' 17-point second-quarter surge overcame an early Packers lead and gave the eventual Super Bowl champions

momentum they would not relinquish. But the Packers held that momentum in the first quarter. They stopped Bill Bates short on a fourth-down fake punt, and capitalized

on great field position to score the game's

first points, a Chris Jacke field goal. Brett Favre threw for 331 yards and Sterling Sharpe (six recep-

tions, 128 yards) turned in a second straight 100-yard effort. Dallas' Troy Aikman completed 28 of 37 passes for 302 yards and three touchdowns, while Michael Irvin added nine receptions for

120 yarus.					
Packers 3	0	7	7	_	17
Dallas 0	17	7	3	_	27
GB — FG Jacke 30					

- Harper 25 pass from Aikman (Murray kick)

Dal - FG Murray 41

Dal - Novacek 6 pass from Aikman (Murray kick) Dal - Irvin 19 pass from Aikman (Murray kick) GB - Brooks 13 pass from Favre (Jacke kick)

Dal - FG Murray 38

GB - Sharpe 29 pass from Favre (Jacke kick)



26 37

PACKERS 16, DETROIT 12

1994 NFC Wild Card Playoff

Dec. 31 at Lambeau Field, Green Bay

Spurred by a classic defensive performance, the Packers outlasted Detroit in Green Bay's first home playoff game since 1982. Coordinator Fritz Shurmur held the NFL's leading rusher, Barry Sanders, to a career-low minus-1 yard, on 13 attempts, and limited the Lions collectively on the ground to minus-4 yards (a record that still stands today) - erasing a 31-year-old

league playoff record.

Brett Favre directed several long drives, including a 76-vard excursion on the game's opening series, capped by a 3-yard touchdown run by Dorsey Levens. Green Bay, who controlled the ball for 37-plus minutes, played turnover-free throughout, entertaining the 58,125 fans. Chris Jacke added three field goals, including a Packers postseason-record 51-yarder.

The Lions pulled to within 13-10 in the fourth quarter, on Dave Krieg's 3-yard touchdown pass to Brett Perriman, and reached the Packers' 11-yard line on their final drive in the game's closing moments. But the Green Bay defense stiffened, recapturing the ball on downs, before Packers punter Craig Hentrich took an intentional

Salety to full out the day 5 ill	iai seve	III SECUII	ius.		
Detroit 0	0	3	9	_	12
Packers 7	3	3	3	_	16
GB - Levens 3 run (Jacke	kick)				

GB - FG Jacke 51

Det - FG Hanson 38 GB - FG Jacke 32

Det — Perriman 3 pass from Krieg (Hanson kick)

GB - FG Jacke 28

Det - Safety, Hentrich ran out of end zone



28

24

DALLAS 35, PACKERS 9

1994 NFC Divisional Playoff

Jan. 8, 1995, at Texas Stadium, Irving The Packers couldn't overcome a 28-9 halftime deficit, and despite 327 yards of total offense, fell to Dallas' arsenal of offen-

sive superstars in the NFC semifinals. Trailing only 7-3 in the first quarter, the Packers pinned Dallas deep in its own territory. But Troy Aikman then connected with Alvin Harper on a then-NFL playoff-

record 94-yard touchdown pass. Aikman threw for 337 yards, and three Dallas receivers - Michael Irvin (111), Harper (108) and Jay Novacek (104) - had 100-yard days. Dallas backup Blair Thomas rushed for 70 yards and two scores after replacing Emmitt Smith, who left in the first quarter after aggravating a hamstring injury.

Packers flanker Robert Brooks, moving into the spot usually occupied by an injured Sterling Sharpe, equaled his career best with

eignt receptions, for a	ı game	-nign 18	so yaras				
Packers	. 3	6	0	0	_	9	
Dallas	14	14	0	7	_	35	
Dal — E.Smith 5 run (Boniol kick)							
GB — FG Jacke 50							
Dal - Harper 94 pa	ss fro	m Aikma	ın (Boni	ol kick)			

Dal — B.Thomas 1 run (Boniol kick)

GB - Bennett 1 run (pass failed)

Dal - Galbraith 1 pass from Aikman (Boniol kick) Dal - B.Thomas 2 run (Boniol kick)



PACKERS 37, ATLANTA 20

1995 NFC Wild Card Playoff

Dec. 31 at Lambeau Field, Green Bay

Utilizing a balanced offensive attack, including Edgar Bennett's (then) franchise playoff-record 108 rushing yards, Green Bay toppled the Falcons on a foggy, 30-degree afternoon. The Packers had earned their first NFC Central crown in 23 years.

Jeff George's 65-yard touchdown pass to Eric Metcalf gave Atlanta a 7-0 edge three minutes into the game and stunned the

crowd of 60,453. But the Packers quickly regained control, scoring two first-quarter TDs.

Green Bay broke open the game midway through the second period, when rookie Antonio Freeman became the first Packers player to return a kick for a postseason touchdown, taking a punt back 76 yards. Then, with less than one minute left in the first half, Mark Chmura caught a 2-yard touchdown from Brett Favre, capping a 14-play, 85-yard drive, extending the lead to 27-10.

Favre's third TD toss - a perfect, lofting spiral to Dorsey Levens with just under eight minutes left - cemented the issue. Favre completed passes to nine receivers, while Bennett averaged 4.5 yards on the around with one TD on 24 attempts

and ground, man one 12, on 2 rationspie.									
Atlanta 7	3	0	10	_	20				
Packers 14	13	0	10	_	37				

Metcalf 65 pass from J.George (Andersen kick)

- Bennett 8 run (Jacke kick)

- R.Brooks 14 pass from Favre (Jacke kick)

ΔtI - FG Andersen 31

- Freeman 76 punt return (bad snap) GB

- Chmura 2 pass from Favre (Jacke kick) GB

Atl - Birden 27 pass from J.George (Andersen kick) GR - Levens 18 pass from Favre (Jacke kick)

- FG Andersen 22

- FG Jacke 25



PACKERS 27, SAN FRANCISCO 17

1995 NFC Divisional Playoff

Jan. 6, 1996, at 3Com Park, San Francisco

Physically menacing the 49ers offense, Green Bay shocked the defending Super Bowl champions and advanced to the NFC Championship for the first time.

The victory, especially sweet for San Francisco native Mike Holmgren, marked the coach's first game against the club that

launched his pro coaching career. After the Niners blocked a field goal to end Green Bay's opening drive, the Packers defense set the tone for the rest of the game. On San Francisco's first play, Wayne Simmons drilled fullback Adam Walker on a screen pass, forcing a fumble that rookie Craig Newsome returned 31 yards for the day's first points. The Packers then mounted 62- and 72-yard scoring drives on their next two possessions; Brett Favre's touchdown passes to Keith Jackson and Mark Chmura, respectively, gave Green Bay a 21-0 second-quarter

Favre, the NFL's MVP, completed 21 of 28 passes (75 percent), while Jackson, whose two long receptions over the middle set up Packers scores, caught four for 101 vards, Robert Brooks' four catches totaled 103 yards.

The Packers defense forced four turnovers and battered Steve Young all afternoon, with three sacks and countless knockdowns, forcing him to attempt an NFL playoff-record 65 passes in a futile comeback bid. Meanwhile, San Francisco's receiver nonpareil, Jerry Rice, made 11 receptions but had few yards after the catch.

Green Bay posted the only road victory by an NFC team in the

uivisionai piayons nom 1990-99.								
Packers	. 14	7	3	3	_	27		
San Francisco	0	3	7	7	_	17		

GB - Newsome 31 fumble return (Jacke kick)

GR - Jackson 3 pass from Favre (Jacke kick)

— Chmura 13 pass from Favre (Jacke kick) GB

SF - FG Wilkins 21

SF - Young 1 run (Wilkins kick) GR

- FG Jacke 27 GB - FG Jacke 26

- Loville 2 run (Wilkins kick)



DALLAS 38, PACKERS 27

1995 NFC Championship

Jan. 14, 1996, at Texas Stadium, Irving

Green Bay, one win from its first Super Bowl in 28 years, held a fourth-quarter lead before succumbing to the offensive firepower of the eventual league champions.

Emmitt Smith (35-150), behind his massive offensive line, rushed for three touchdowns, ending the Packers' season at Texas Stadium for the third straight year.

After the Packers converted a blocked

punt into a field goal, Troy Aikman threw two TD passes to Michael Irvin. Brett Favre answered with two scores of his own - at the time a team postseason-record 73-yard pass to Robert Brooks and a Keith Jackson connection - to vault Green Bay into the lead, 17-14. Dallas added 10 points before halftime, though, to go up 24-17.

Green Bay got the second half's first 10 points, including Favre's 1-yard touchdown pass to Brooks, and held a 27-24 lead at the end of three quarters.

But Smith's talents glistened in the fourth quarter. His two rushing TDs - sandwiched around Larry Brown's drive-killing interception in Dallas territory - gave the Cowboys their third Super Bowl appearance in four years.

Packers	10	7	10	0	_	27
Dallas	14	10	0	14	_	38
GB — FG Jacke 46						
Dal - Irvin 6 pass f	rom	Aikman (E	Boniol I	kick)		

Dal — Irvin 4 pass from Aikman (Boniol kick)

GR

- Brooks 73 pass from Favre (Jacke kick) GB - Jackson 24 pass from Favre (Jacke kick)

— FG Boniol 34

Dal - E.Smith 1 run (Boniol kick)

GR - FG Jacke 37

GB - Brooks 1 pass from Favre (Jacke kick)

- E.Smith 5 run (Boniol kick) Dal

- E.Smith 16 run (Boniol kick) Dal



PACKERS 35, SAN FRANCISCO 14

1996 NFC Divisional Playoff

Jan. 4, 1997, at Lambeau Field, Green Bay

Jump-started by their special teams, specifically two punt returns by Desmond Howard, the Packers took the first step toward an eventual berth in Super Bowl XXXI by eliminating the 49ers for a second straight year. With rain since early morning on a cold and dreary day, the field offered less-than-ideal footing, and deteriorated into

a quagmire by game's end. Despite the weather, 60,787 spectators (three no-shows) still showed up.

After the 49ers went three-and-out on their first drive, Howard weaved his way through several defenders for a 71-yard touchdown just 2:15 into the game. Then, midway through the first quarter, Howard broke free on a second punt return, traveling 46 yards before San Francisco tripped him up at its own 7. Moments later, Brett Favre hit Andre Rison on a 4-yard touchdown pass to give Green Bay a 14-0 advantage.

After an Edgar Bennett TD, the 49ers converted two Green Bay special-teams miscues into 14 points, bringing the game back within reach. First, a San Francisco punt bounced off Chris Haves' leg and the 49ers recovered at the Green Bay 26, setting up a Terry Kirby touchdown catch. Then, when the Packers failed to field a short kickoff to open the second half, San Francisco recovered at the Green Bay 4, and, on the next play, Elvis Grbac's naked bootleg trimmed the Packers' lead to 21-14.

To their credit, the Packers stormed back on their next possession, going 72 yards in 12 plays, a drive capped when Antonio Freeman recovered Bennett's fumble in the end zone

Neither team gained many yards in the sloppy conditions. Green Bay racked up only 210 yards, including a club postseason-low 71 passing. Bennett was the Packers' workhorse, running for 80 yards and two touchdowns on 17 carries. Steve Young's broken ribs, suffered one week earlier, forced him out after two series and San Francisco managed just 196 total yards.

COMMUNITY

34 mph winds, 21° wind chill

1996 NFC Divisional Playoff, continued

San Fr	ancisco .	0	7	7	0	_	14
Packer	s	14	7	7	7	_	35
0.0	11. 174		. / 1	1 - 12-15			

- Howard 71 punt return (Jacke kick)
- Rison 4 pass from Favre (Jacke kick)
- Bennett 2 run (Jacke kick) GR
- SF - Kirby 8 pass from Grbac (Wilkins kick)
- SF - Grbac 4 run (Wilkins kick)
- GB - Freeman fumble recovery in end zone (Jacke kick)
- Bennett 11 run (Jacke kick) GR



Dec. 10, 1939

New York Giants

PACKERS 30, CAROLINA 13

1996 NFC Championship

Jan. 12, 1997, at Lambeau Field, Green Bay The Packers overcame two early deficits to defeat upstart Carolina and earn a berth to their first Super Bowl in 29 years, largely on the strength of Dorsey Levens' 205 yards of offense. It was the first title game in Green Bay since the legendary 1967 "Ice Bowl."

Not quite 10 minutes into the game, linebacker Sam Mills intercepted Brett Favre

deep in Green Bay territory, setting up Kerry Collins' 3-yard TD toss to Howard Griffith.

On the first snap of the second quarter, Levens evened the score, out-jumping Carolina's Eric Davis at the right edge of the end zone on a 29-yard touchdown reception. The previous play, Levens had rushed for 35 yards on third-and-1.

Carolina converted a Favre fumble, near midfield, into a field goal, but the Packers stormed back with 10 points in the final minute of the first half. Favre connected with Antonio Freeman for a touchdown on a 6-yard fade with 48 seconds remaining, capping a 15-play, 71-yard drive. When the Panthers then attempted to move downfield, rookie Tyrone Williams made a diving interception at the Packers' 38, which Chris Jacke turned into a 31-yard field goal 10 seconds before halftime.

Late in the third quarter, Edgar Bennett strolled untouched through the middle on a 4-yard touchdown, giving Green Bay a 27-13 lead. Levens set up the score on the previous play, going 66 yards down the right sideline on a perfectly executed screen.

Green Bay put up 479 net yards, a then-team playoff record. It churned out 201 rushing yards (99 on Bennett's 25 carries, 88 on only 10 attempts by Levens). Levens also made five receptions for 117 yards, and Favre completed 19 of 29 for 292 yards.

While the weather certainly was cold - 3 degrees with a minus-17 wind chill - the storyline before the game was the field, ravaged against San Francisco the previous week, when rainy conditions turned it into a mud pit. The Packers installed an all-new surface days prior to the game, with sod trucked in from Maryland on more than two dozen semis.

The George S. Halas Trophy, symbolic of the National Football Conference Championship, was presented to President Bob Harlan, General Manager Ron Wolf and Head Coach Mike Holmgren in an on-field ceremony following the game.

Carolina /	′ 3	3	0	_	13
Packers) 17	10	3	_	30
Car - Griffith 3 pass fi	rom Collins	(Kasay	kick)		
GB - Levens 29 pass	from Favre	(Jacke	kick)		
Car — FG Kasay 22					
GB - Freeman 6 pass	from Favre	(Jacke	kick)		
GB - FG Jacke 31					
GB - FG Jacke 32					
0.					

Car — FG Kasav 23

GB - Bennett 4 run (Jacke kick)

- FG Jacke 28 GB



PACKERS 21, TAMPA BAY 7

1997 NFC Divisional Playoff Jan. 4, 1998, at Lambeau Field, Green Bay

In a hard-fought, defensive struggle much like their two earlier meetings during the regular season - the Packers' offensive superiority overwhelmed the Bucs on a gray day. Dorsey Levens' (then) team playoffrecord 112 rushing yards helped Green Bay maintain control.

The Packers foiled three first-half fieldgoal opportunties. On the first, Bob Kuberski surged up the middle to block Michael Husted's 43-yard attempt. On the second, Keith

McKenzie stuffed Tampa Bay's fake field goal for no gain. Then, on the third, Bucs long snapper Dave Moore sailed the ball over holder Steve Walsh's head.

After Kuberski's block, Brett Favre moved 67 yards for the team's first score, a touchdown pass to Mark Chmura. Rookie Ryan Longwell then hit two field goals, the second set up by a Tyrone Williams interception in Bucs territory.

Tampa Bay, making its first playoff appearance in 15 years, got its only points after intercepting Favre and driving 94 yards for a Mike Alstott touchdown. But the Packers kept the Bucs at arm's length, when Levens, who had 88 yards after halftime, punched in a short touchdown run early in the fourth quarter and Favre converted a two-point conversion on a quarterback draw.

Warren Sapp forced two fumbles and sacked Favre three times. The two combatants openly jawed throughout the contest in an intriguing sideshow.

Tampa Bay 0	0	7	0	_	7
Packers 7	6	0	8	_	21
GB — Chmura 3 pass from	Favre	(Lonaw	ell kick)		

GB - FG Longwell 21

GB - FG Longwell 32 Alstott 6 run (Husted kick) TB

GB - Levens 2 run (Favre run)

PACKERS HOME PLAYOFF WEATHER, BY TEMPERATURE								
Green Bay								
Date	Opponent	<u>Game</u>	Result	Kickoff	Conditions			
Dec. 31, 1967	Dallas Cowboys	NFL Championship Game	W, 21-17	-13°	-46° wind chill			
Jan. 20, 2008	New York Giants	NFC Championship Game	L, 20-23 (ot)	-1°	-23° wind chill			
Jan. 12, 1997	Carolina Panthers	NFC Championship Game	W, 30-13	3°	-17° wind chill			
Jan. 8, 1983	St. Louis Cardinals	Super Bowl Tourn., First Round	W, 41-16	20°				
Jan. 4, 2004	Seattle Seahawks	NFC Wild Card Playoff	W, 33-27 (ot)	20°	7° wind chill			
Dec. 31, 1961	New York Giants	NFL Championship Game	W, 37-0	21°	5° wind chill			
Jan. 9, 2005	Minnesota Vikings	NFC Wild Card Playoff	L, 17-31	26°				
Jan. 4, 1998	Tampa Bay Buccaneers	NFC Divisional Playoff	W, 21-7	28°	patchy, freezing drizzle			
Jan. 13, 2002	San Francisco 49ers	NFC Wild Card Playoff	W, 25-15	28°				
Jan. 5, 2013	Minnesota Vikings	NFC Wild Card Playoff	W, 24-10	29°				
Dec. 31, 1995	Atlanta Falcons	NFC Wild Card Playoff	W, 37-20	30°	light fog			
Jan. 4, 2003	Atlanta Falcons	NFC Wild Card Playoff	L, 7-27	31°	light snow throughout game			
Jan. 12, 2008	Seattle Seahawks	NFC Divisional Playoff	W, 42-20	31°	heavy snow throughout game			
Jan. 15, 2012	New York Giants	NFC Divisional Playoff	L, 20-37	31°				
Dec. 26, 1965	Baltimore Colts	NFL Western Conf. Playoff	W, 13-10 (ot)	32°				
Jan. 2, 1966	Cleveland Browns	NFL Championship Game	W, 23-12	33°	3.5 in. snow removed pregame			
Dec. 31, 1994	Detroit Lions	NFC Wild Card Playoff	W, 16-12	33°				
Jan. 4, 1997	San Francisco 49ers	NFC Divisional Playoff	W, 35-14	34°	rain throughout game			
Milwaukee								
Dec. 23, 1967	Los Angeles Rams	NFL Western Conf. Playoff	W, 28-7	20°	0° wind chill			

W, 27-0

NFL Championship Game

PLAYOFF HISTORY



PACKERS 23, SAN FRANCISCO 10

1997 NFC Championship

Jan. 11, 1998, at 3Com Park, San Francisco

Green Bay, in its third straight NFC Championship, never allowed the 49ers to get started and advanced to a second consecutive Super Bowl. In the process, the Packers purged San Francisco for a third straight year, the second time at 3Com.

From the outset, on a rain-swept afternoon, the Packers were able to pick on San

Francisco's cornerbacks, moving 76 yards on their first possession.

Early in the second quarter, Eugene Robinson stepped in front of a Steve Young pass and weaved across the field 58 yards to the 49ers' 28. Two plays later, Antonio Freeman caught a short slant from Brett Favre, cut back against the grain and broke several tackles for a 27-yard touchdown, and a 10-0 Green Bay lead.

Late in the opening half, the 49ers had to settle for a field goal after three straight incompletions from the Green Bay 10. Then, in the waning seconds, Favre connected with Freeman on a 40-yard bomb, to set up the half's final play, Ryan Longwell's 43-yard field goal, against a difficult wind.

Longwell, who attended nearby Cal one season earlier and had been released by the 49ers just before training camp, added his third field goal midway through the fourth guarter, giving Green Bay a more comfortable 13-point lead.

The Packers' defense, which held San Francisco to just 33 rushing yards on 18 overall carries, sacked Young in the fourth quarter four times, twice by Keith McKenzie. When Green Bay sacked Young on fourth down at his own 11 with just under four minutes remaining, the Packers quickly capitalized, scoring after two Dorsey

Levens broke his own, week-old (then) franchise playoff record with 114 rushing yards - the first 100-yard effort allowed by the 49ers during the '97 season - and again did much of his work in the second half. Freeman totaled 107 yards on four catches, and punter Craig Hentrich helped Green Bay to handily win the field-position battle, depositing all five of his punts inside the 49ers' 20.

Following Levens' score, the Niners' Chuck Levy returned the kickoff 95 yards for San Francisco's Ione touchdown, with 2:52 left in the game

On the field after the game, with a smattering of fans remaining, the George S. Halas Trophy, representative of the National Football Conference Championship, was handed over to the rain-soaked trio of President Bob Harlan, General Manager Ron Wolf and Head Coach Mike Holmgren

- .	40		40		00
Packers 3	10	U	10	_	23
San Francisco 0	3	0	7	_	10
GB — FG Longwell 19					

GB - Freeman 27 pass from Favre (Longwell kick)

SF - FG Anderson 28 GB - FG Longwell 43

GR - FG Longwell 25

- Levens 5 run (Longwell kick)

- Levy 95 kickoff return (Anderson kick)



SAN FRANCISCO 30, PACKERS 27

1998 NFC Wild Card Playoff

Jan. 3, 1999, at 3Com Park, San Francisco

Steve Young's touchdown pass to Terrell Owens, in between four defenders with three seconds remaining, ended the Packers' season. The 49ers ended their five-game Green Bay losing streak, a stretch that covered four years, including elimination from the 1995-97 playoffs. The Packers, in the postseason for a team-record sixth consecutive year.

went winless in the playoffs for the first time in the span.

After a critical interception, Brett Favre got the ball at his own 11, trailing 23-20 with 4:19 left. His 47-yard bomb up the left sideline to rookie Corey Bradford put the Packers in scoring range at the 31. Then, four plays later, Favre saw the 49ers stack eight men at the line, audibled and found Antonio Freeman on a sprint-and-go pattern for a 15-yard TD and a 27-23 lead with 1:56 left.

But Young drove 76 yards in the final two minutes, culminating in his game-winning, 25-yard bullet to Owens, who had dropped several passes. Earlier during the controversial drive, rookie Scott McGarrahan appeared to strip Jerry Rice at the Green Bay 41, and Bernardo Harris recovered, but officials ruled Rice down,

Strong running games bolstered both teams. Garrison Hearst ran for 128 of the 49ers' 178 rushing yards, while Dorsey Levens broke his own (then) team playoff rushing mark with 116 yards. Greg Clark's two TD catches each came after Green Bay turnovers. Favre threw for 292 yards and two touchdowns, both to Freeman.

Two Packers icons - all-time sacks leader and future Hall of Famer Reggie White, and head coach Mike Holmgren - saw their Green Bay careers end. Holmgren, 84-42 overall in seven Packers seasons, became the Seahawks' executive VP of football operations/general manager and head coach five days later.

Packers	3	14	0	10	_	27
San Francisco	7	3	10	10	_	30

GR - FG Longwell 23

- Clark 1 pass from Young (Richey kick) SF

GR - Freeman 2 pass from Favre (Longwell kick)

SF - FG Richey 34

GR - Levens 2 run (Longwell kick) SF

- Clark 8 pass from Young (Richey kick)

SF - FG Richey 48

GB - FG Longwell 37 SF - FG Richey 40

GB - Freeman 15 pass from Favre (Longwell kick)

Owens 25 pass from Young (Richey kick)



PACKERS 25, SAN FRANCISCO 15

2001 NFC Wild Card Playoff

Jan. 13, 2002, at Lambeau Field, Green Bay

Brett Favre orchestrated four second-half scoring drives, while Mike McKenzie and Tyrone Williams collaborated on a gameturning fourth-quarter interception as Green Bay ended the 49ers' season, 25-15. The win improved Green Bay's all-time record in home postseason contests to 13-0, including 11-0 at Lambeau Field.

PACKERS HISTORY IN PLAYOFF TIEBREAKERS

н	Year	Record	Tied with	At Stake	Winner	<u>Tiebreaker</u>
п	2010	10-6-0	NYG, TB	No. 6 seed (final v	wild card)GB	Strength of victory (GB .475, NYG .400, TB .344)
п	2009	11-5-0	Phi	No. 5 seed	GB	Common opponents (GB 4-1, Phi. 3-2)
п	2007	13-3-0	DalC	No. 1 seed	DalC	Head-Head (DalC reg. season win)
п	2006	8-8-0	NYG, Car.,	StLR No. 6 seed (final)	wild card)NYG	Strength of victory (NYG .422, GB .383)
п						Conf. record in tied group (NYG 7-5, GB 7-5, Car. 6-6, StLR 6-6)
п	2002	12-4-0	Phi	No. 1 seed	Phi	Conference record (Phi. 11-1, GB 9-3)
в			TB	No. 2 seed	TB	Head-Head (TB reg. season win)
в	2001	12-4-0	SF	No. 4 seed (top w	vild card) GB	Conference record (GB 9-3, SF 8-4)
п	1997	13-3-0	SF	No. 1 seed	SF	Conference record (SF 11-1, GB 10-2)
п	1995	11-5-0	SF	No. 2 seed	SF	Conference record (SF 8-4, GB 7-5)
н	1994	9-7-0	Det., Chi	3 No. 4 seed (top w	vild card) GB	Head-Head in tied group (GB 3-1, Det. 2-2, ChiB 1-3)
L			NYG			Conference record (GB 8-4, NYG 6-6)
н	1993	9-7-0	Min	No. 5 seed (No. 2	wild card) Min	Head-Head (Min. 2-0 sweep)
в	1992	9-7-0	Was	No. 6 seed (final v	wild card) Was	Conference record (Was. 7-5, GB 6-6)
п	1989	10-6-0	Min	NFC Central Divis	ion titleMin	Division record (Min. 6-2, GB 5-3)
в	1978	8-7-1	Min	NFC Central Divis	ion titleMin	Head-Head (Min. 1-0-1)
Н	Before	the 1970	merger exp	anded the playoff system	m, NFL teams tied atop	their division were pitted in single games for rights to attend
l	the le	ague char	mpionship.	The Packers played two :	such games, losing to t	he Bears in 1941 and defeating the Colts in 1965.

Favre lobbied with coaches at halftime to open up the passing game, then threw for 226 of his 269 yards in the final two quarters, steering Green Bay back from a 7-6 deficit. Led by Favre, Green Bay in the second half produced points on four of its first five possessions. The quarterback engineered marches of 72, 81, 49 and 93 yards, fighting off a 49ers rally that had tied the contest, 15-15, with 12 minutes left in regulation.

McKenzie halted an ominous Niners drive halfway through the fourth quarter. The cornerback batted an underthrown pass, like a volleyball, into the hands of a nearby Williams at the Packers' 7. McKenzie had broken up another potential Terrell Owens score earlier in the fourth. After the pick, the Packers drove 93 yards to extend their lead, on Ahman Green's 9-yard TD run.

Inspired by the return of injured starters Nate Wayne and Gilbert Brown, the Packers also held the league's No. 2 rushing offense to only 71 yards on the ground. Brown recorded his first sack since 1997 on the game's first play from scrimmage. Cletidus Hunt kept the Niners off the scoreboard early when he blocked a Jose Cortez field goal attempt in the second quarter.

San Francisco	0	7	0	8	_	15
Packers	6	0	9	10	_	25
CD Frooman 5 pag	o from	Enviro	(kink bl	ookod)		

B — Freeman 5 pass from Favre (kick blocked)

SF — Hearst 2 run (Cortez kick)

GB — FG Longwell 26

GB — Franks 19 pass from Favre (pass failed)

SF — Streets 14 pass from Garcia (Streets-Garcia pass)

GB — FG Longwell 45

GB — Green 9 run (Longwell kick)



ST. LOUIS 45, PACKERS 17 2001 NFC Divisional Playoff

Jan. 20, 2002, at Dome at America's Center, St. Louis

St. Louis parlayed eight Green Bay turnovers into 35 points, and ended an outstanding Packers season, 45-17. The Packers suffered the largest margin of defeat in team postseason history.

Brett Favre, in his 16th career postseason game, matched an NFL playoff record with

six interceptions. St. Louis returned three INTs for touchdowns, and four of the six picks were tipped either at the line of scrimmage or by the intended receiver. The timing of the first three interceptions combined to but the game out of reach.

Favre's initial interception, early in the first quarter, was a read miscommunication with Bill Schroeder, and Aeneas Williams raced 29 yards for the day's first points. Favre answered by marching 65 yards in five plays, getting a great effort from Antonio Freeman on a 22-yard TD pass, to tie the game, 7-7.

But with St. Louis up 14-7 in the second period, Kim Herring picked off Favre and returned it 45 yards to the Green Bay 4. Two plays later, Kurt Warner hit James Hodgins on a 4-yard pass to extend the Rams' lead.

The third interception, in the third quarter, all but sealed the win. Tommy Polley grabbed a pass deflected by Grant Wistrom and sprinted 34 yards for a TD, creating a 31-10 St. Louis advantage.

Lost in the eight turnovers, which doubled the Packers' previous 2001 season high, was a strong effort by the Green Bay defense, which limited the league's best offense to its lowest yardage in 21 games. The Packers gave up only two big plays — a 38-yard run

by Marshall Faulk late in the first quarter and a 50-yard pass from Warner to Torry Holt. Green Bay also held St. Louis to 13 first downs, its lowest total since the Rams began their offensive explosion in 1000

The Packers saw a penalty nullify a 95-yard kickoff return, which would have cut the Rams' lead to 21-14 in the second quarter.

 Packers
 ...
 7
 3
 0
 7
 —
 17

 St. Louis
 ...
 7
 17
 14
 7
 —
 45

StL — Williams 29 interception return (Wilkins kick) GB — Freeman 22 pass from Favre (Longwell kick)

StL — Holt 4 pass from Warner (Wilkins kick)

StL — Hodgins 4 pass from Warner (Wilkins kick)

GB — FG Longwell 28 StL — FG Wilkins 7

StL — Faulk 7 run (Wilkins kick)

StL — Polley 34 interception return (Wilkins kick)

StL — Williams 32 interception return (Wilkins kick)

GB — Freeman 8 pass from Favre (Longwell kick)



ATLANTA 27, PACKERS 7

2002 NFC Wild Card Playoff

Jan. 4, 2003, at Lambeau Field, Green Bay
Undaunted by the storied stadium where
his own coach, Dan Reeves, lost in the "Ice
Bowl" 35 years before, Michael Vick led
Atlanta to a shocking upset before 65,358.

The Packers, the NFL's only 8-0 home team in 2002, had never lost a home playoff (13-0). Brett Favre was without Pro Bowl back

Ahman Green (knee) and top receivers Donald Driver (shoulder) and Terry Glenn (concussion) in a futile second-half comeback attempt.

The NFC North champion Packers, who tied for the league's best record and just one week prior had a shot at the NFC home-field advantage, began their offseason much sooner than expected.

Green Bay, without top defender and Pro Bowl safety Darren Sharper (knee), even got a snowstorm but still couldn't corral any momentum. After a Vick touchdown pass gave the Falcons a quick 7-0 lead, Mark Simoneau beat the Packers' protection and blocked Josh Bidwell's punt near Green Bay's end zone. Artie Ulmer smothered the ball for another Atlanta touchdown. Then, Kevin McCadam pushed Tyrone Williams into Green Bay returner Eric Metcalf, and George Layne recovered the muffed punt. Four plays later, T.J. Duckett's TD made it 21-0. The fervent Falcons also stopped the Packers with a goal-line stand.

Favre, who had two interceptions and a fumble, hit Driver with a 14-yard touchdown on the first drive after halftime, but Driver reinjured his dislocated shoulder on the play. It was the 13th straight playoff game in which Favre threw a touchdown pass, tying Dan Marino's NFL record.

 Atlanta
 14
 10
 3
 0
 —
 27

 Packers
 0
 0
 7
 0
 —
 7

Atl — Jefferson 10 pass from Vick (Feely kick)
Atl — Ulmer 1 return of blocked punt (Feely kick)

Atl — Duckett 6 run (Feely kick)

Atl — FG Feely 22

GB — Driver 14 pass from Favre (Longwell kick)

Atl — FG Feely 23

Ari/Pho/StL/Chi Cardinals4	0	1.000	Minnesota Vikings	.650
Houston Texans2	0	1.000	Indianapolis/Baltimore Colts 10 6	.625
Det. Lions/Portsmouth Spartans 5	1	.833	Cincinnati Bengals 3	.62
Green Bay Packers16	4	.800	New Orleans Saints5 3	.62
Oakland/L.A. Raiders 19	5	.792	St. Louis/L.A. Rams	.61
New England Patriots 14	4	.778	Cleveland Browns9 6	.60
Seattle Seahawks7	2	.778	Baltimore Ravens	.60
Buffalo Bills	3	.769	Chicago Bears/Staleys 12 8	.60
Denver Broncos	4	.765	Atlanta Falcons4 3	.57
Washington Redskins 13	4	.765	New York Giants 12 9	.57
Dallas Cowboys 19	8	.704	New York Jets4 3	.57
Pittsburgh Steelers 20	9	.690	Tampa Bay Buccaneers	.57
San Francisco 49ers 20	9	.690	Tennessee Titans/Houston Oilers6 5	.54
Philadelphia Eagles 13	6	.684	San Diego Chargers	.42
Miami Dolphins		.681	Kansas City Chiefs/Dallas Texans 2 5	.28
Carolina Panthers2	1	.667	Totals300 146	.67
Jacksonville Jaguars2	1	.667	Does not include neutral site games: through 2	



PACKERS 33, SEATTLE 27 (OT)

2003 NFC Wild Card Playoff

Jan. 4, 2004, at Lambeau Field, Green Bay

Al Harris returned an interception 52 yards for an overtime touchdown to lift the Packers past the Seattle Seahawks, 33-27.

Harris scored the first defensive touch-down to win an overtime playoff in NFL history. Once he got to the end zone, his teammates tackled him, setting off a wild celebration. Harris answered with a lap around the stadium.

Seattle had tied it with 51 seconds remaining on Shaun Alexander's third 1-yard touchdown run. Then, Packers kicker Ryan Longwell was short on a 47-yard field goal attempt as regulation time expired. Seattle won the coin toss, and quarterback Matt Hasselbeck told the official, "We want the ball, and we're going to score." The Seahawks got the ball, but punted. After Seattle got the

ball back, it was Harris who scored on the game's only turnover. Favre, as usual, thrived in the cold. He set an NFL record by throwing for a touchdown in a 14th straight playoff game and rallied the Packers to a 27-20 lead.

Early on, the Seahawks – who lost 35-13 in Green Bay the prior October – shut down Ahman Green, who rushed for 1,883 yards in the regular season. But he came on late, particularly on short-yardage plays. After falling behind 20-13, Green Bay covered 60 yards in 12 plays. Green converted a fourth-and-1 from the 3 before surging into the end zone to tie it with 10:01 left.

Early in overtime, replay helped the Seahawks when Alex Bannister was ruled to have fumbled. But a video review overturned the call, to cascading boos. The game was even on key calls – and in just about every other way. In the first half, Hasselbeck tried to stop his passing motion and lost the ball at the Green Bay 17. Nick Barnett retrieved it and ran for a touchdown, but Seattle head coach Mike Holmgren challenged the call and won.

Javon Walker's 44-yard reception led to Favre's playoff TD record. Favre's 23-yard laser found Bubba Franks at the goal line as defender Damien Robinson fell down. Favre, who threw for 319 yards, was tied with former Dolphins star Dan Marino for the record of 13 straight games.

Longwell's 27-yarder made it 13-6 at halftime, but Seattle tied it with a 75-yard drive to open the second half. Alexander ran in from the 1 on fourth down after left guard Steve Hutchinson caught a deflected pass on the previous play.

Favre moved into provide place in career playoff completions (364)

and touchdown passes	(01),	ancau	UI JUIIII	Livvay.			
Seattle	3	3	14	7	0	_	27
Packers	0	13	0	14	6	_	33

Sea — FG J.Brown 30 GB — FG Longwell 31

Sea — FG J.Brown 35

GB — Franks 23 pass from Favre (Longwell kick)

GB — FG Longwell 27

Sea — Alexander 1 run (J.Brown kick)

Sea — Alexander 1 run (J.Brown kick)

GB — Green 1 run (Longwell kick)

GB — Green 1 run (Longwell kick)

Sea - Alexander 1 run (J.Brown kick)

GB — Harris 52 interception return



PHILADELPHIA 20, PACKERS 17 (OT)

2003 NFC Divisional Playoff

Jan. 11, 2004, at Lincoln Financial Field, Phi.
Brian Dawkins' overtime interception set
up David Akers' winning field goal, but the
Eagles really advanced to the NFC title game
thanks to Donovan McNabb.

With the Eagles trailing 17-14 and 1:12 left in regulation, he breathed life into his team with a 28-yard completion to Freddie

Mitchell on a fourth-and-26. That, in turn, led to a 37-yard field goal by Akers that sent the game into overtime. McNabb threw for 248 yards and two TDs, and rushed for 107 yards.

Duce Staley had two big runs — one for 22 on the Eagles' first play of their final regulation drive and another of 11 yards in overtime to help set up the winning field goal. Staley's contribution was especially needed with the Eagles missing all-purpose running back Brian Westbrook, who scored 13 touchdowns in the regular season but sat out with a forn tricens muscle.

The Packers (11-7) had won seven of their last eight, including

three straight since Brett Favre's father died just before Christmas. Green Bay became the second NFL team to play consecutive overtime playoff games, joining the 1987 Browns.

The Packers led 14-7 at halftime, but the Eagles had the momentum after stopping Ahman Green on fourth down from the 1-yard line late in the second quarter.

Green Bay scored twice in the first quarter on passes of 40 and 17 yards from Favre to Robert Ferguson, the first set up by a McNabb fumble. The Eagles countered midway through the second quarter on McNabb's 7-yard TD pass to Staley. It came one play after a 45-yard completion from McNabb to Todd Pinkston. Philadelphia tied it early in the fourth quarter when McNabb scrambled out of trouble and found Pinkston just inside the right pylon from 12 yards out.

Favre's 44-yard pass to Javon Walker set up Ryan Longwell's 21-yard field goal that gave the Packers a 17-14 lead with 10:21 left in the fourth. Favre's 180 yards passing moved him ahead of Dan Marino into third place on the career playoff yardage list.

Green Bay posted eight sacks, a franchise postseason record.

GB — Ferguson 17 pass from Favre (Longwell kick)

Phi — Staley 7 pass from McNabb (Akers kick)

Phi — Pinkston 12 pass from McNabb (Akers kick) GB — FG Longwell 21

Phi — FG Akers 37

Phi — FG Akers 31



MINNESOTA 31, PACKERS 17

2004 NFC Wild Card Playoff

Jan. 9, 2005, at Lambeau Field, Green Bay

Randy Moss caught two touchdown passes and the Vikings rolled to a 31-17 upset victory against the stunned Packers. Green Bay had swept the season series, including a last-second victory at the Metrodome two weeks prior to clinch the NFC North crown and the home field for this

showdown at Lambeau Field.

Daunte Culpepper threw four touchdown passes and the Vikings picked off four Brett Favre passes.

Minnesota scored on its first three possessions, jumping out to a 17-0 lead in avenging two 34-31 losses to the Packers, who entered the playoffs as the NFC's hottest team.

The Packers lost Pro Bowl receiver Javon Walker and left tackle Chad Clifton to injuries, but pulled to 24-17 on Najeh Davenport's 1-yard plunge with 13:37 left. Then, two costly defensive penalties set up Culpepper's 34-yard touchdown toss to Moss, giving the Vikings a 14-point cushion with 10:18 remaining.

On the first series, Culpepper lofted the ball over Nick Barnett and Moe Williams broke a tackle, scampering 68 yards for a touchdown 1:40 into the game. After the Packers went three-and-out, the Vikings made it 14-0 on Moss's 20-yard TD catch. Antoine Winfield's interception on the next possession set up Morten Andersen's 35-yard field goal that made it 17-0.

The Packers pulled to 17-10 on Ryan Longwell's 43-yard field goal and Bubba Franks' 4-yard TD catch, and they caught a huge break when Andersen slipped on a 29-yard field goal attempt.

But Walker, who bruised his shin earlier in the second quarter and didn't play after halftime, changed his deep route and Brian Russell intercepted the pass, leading to a Nate Burleson score.

The Packers drove to the Vikings' 8, but Favre was whistled for an illegal forward pass when he scrambled and flung the ball to Walker in the end zone. Then, Longwell missed a 28-yarder.

Favre surpassed No. 2 Dan Marino and No. 3 John Elway on the all-time postseason completions and pass attempts lists, respectively. He also extended his NFL record with a TD pass in a 16th consecutive playoff game.

 Minnesota
 17
 7
 0
 7
 —
 31

 Packers
 3
 7
 0
 7
 —
 17

Min — M.Williams 68 pass from Culpepper (Andersen kick)

Min — Moss 20 pass from Culpepper (Andersen kick)

Min — FG Andersen 35

GB — FG Longwell 43

GB — Franks 4 pass from Favre (Longwell kick)

Min — Burleson 19 pass from Culpepper (Andersen kick)

GB — Davenport 1 run (Longwell kick)

Min — Moss 34 pass from Culpepper (Andersen kick)

COMMUNITY



PACKERS 42. SEATTLE 20

2007 NFC Divisional Playoff

Jan. 12, 2008, at Lambeau Field, Green Bay

In near whiteout conditions that turned Lambeau into a "Winter Wonderland," the Packers overcame an early 14-0 deficit by scoring touchdowns on six consecutive possessions and easily advanced to their first NFC Championship since 1997.

Running back Ryan Grant fumbled

twice in the game's first 69 seconds, setting up both of the Seahawks' early scores. But Grant bounced back to rush for 201 yards and three touchdowns, both franchise playoff records, while Brett Favre was an efficient 18 of 23 for 173 yards and three TDs. Favre's 78.26 completion percentage broke his own single-game Green Bay playoff record.

The Packers had erased the early 14-point deficit by the end of the first quarter with scoring drives of 64 and 69 yards and then took the lead for good early in the second guarter. On the period's opening play, Atari Bigby's big hit on Seattle tight end Marcus Pollard after a short reception jarred the ball loose, and Aaron Kampman recovered at the Seahawks' 18-yard line. Three plays later, Favre found Greg Jennings on a short 2-yard lob pass for the receiver's second TD of the game to make it 21-14.

The defense limited the Seahawks to just two field goals the rest of the way, and by game's end the Packers had amassed huge advantages in total yards (408-200) and time of possession (34:00 to 26:00)

Grant compiled his 201 yards in less than 31/2 quarters, coming out of the game for good with 10 minutes left in the contest. He broke off four runs of 24 yards or longer on the day, including a memorable 43-vard scamper down the left sideline when the snowstorm was at its heaviest late in the third quarter

SHOWSTOITH Was at its	Houvios	t late III	tile tilli	a qua	LUI.	
Seattle	14	3	3	0	_	20
Packers	14	14	7	7	_	42

Sea - Alexander 1 run (Brown kick)

Sea — Engram 11 pass from Hasselbeck (Brown kick)

GB - Jennings 15 pass from Favre (Crosby kick)

- Grant 1 run (Crosby kick)

GB — Jennings 2 pass from Favre (Crosby kick)

Sea - FG Brown 29

GB — Grant 3 run (Crosby kick)

GB - Jackson 13 pass from Favre (Crosby kick)

Sea — FG Brown 27

- Grant 1 run (Crosby kick)



N.Y. GIANTS 23, PACKERS 20 (OT)

2007 NFC Championship

Jan. 20, 2008, at Lambeau Field, Green Bay On a frigid Sunday evening that featured a game-time temperature of minus-1 and wind-chill of minus-23, Lawrence Tynes sent the Giants to the Super Bowl with a 47-yard field goal 2 minutes, 35 seconds into overtime.

The third-coldest contest in NFL championship game history was close through-

out, with the Packers overcoming an early 6-0 deficit on a 90-yard touchdown pass from Brett Favre to Donald Driver in the second quarter. It marked the longest play from scrimmage in Green Bay postseason annals.

A 20-yard reception by Driver, whose 141 receiving yards rank as the third most in franchise playoff history, set up a Mason Crosby field goal to give the Packers a 10-6 halftime advantage.

The two teams traded touchdowns on three consecutive possessions in the third quarter, with Ahmad Bradshaw's 4-yard scoring run putting the Giants on top 20-17. Two plays into the fourth quarter, Favre's pass was intercepted by R.W. McQuarters near the goal line, but on the return Ryan Grant stripped the ball from McQuarters right into the hands of Mark Tauscher at the New York 19-yard line. The Packers capitalized with a game-tying field goal with 11:46 left.

The Giants had two chances to win the game in regulation, but Tynes missed field goal tries of 43 and 36 yards, the latter coming as time expired.

The Packers won the toss for overtime, but on the second play of the fifth period Favre's pass for Driver was intercepted by Corey Webster and returned to the Green Bay 34. Four plays later Tynes not a third shot at a name-winner and delivered

gor a ama onor ar a gamo		and don			
N.Y. Giants 3	3	14	0	3 —	23
Packers 0	10	7	3	0 —	20

NY - FG Tynes 29

NY - FG Tynes 37

GB - Driver 90 pass from Favre (Crosby kick) GB — FG Crosby 36

NY — Jacobs 1 run (Tynes kick)

GB - Lee 12 pass from Favre (Crosby kick)

NY — Bradshaw 4 run (Tynes kick)

GB - FG Crosby 37

NY - FG Tynes 47

ARIZONA 51, PACKERS 45 (OT)

2009 Wild Card Playoff

Jan. 10, 2010, at Univ. of Phoenix Stadium, Glendale In the highest-scoring postseason game in NFL history, the Packers fell to the Cardinals when quarterback Aaron Rodgers was sacked by Michael Adams and fumbled the ball into the arms of Karlos Dansby, who returned it 17 yards for the gamewinning score just 1 minute, 18 seconds

into overtime

The shootout featured Green Bay playoff records of 493 total yards, 423 yards passing from Rodgers and 159 yards receiving from tight end Jermichael Finley. Rodgers also tied team postseason marks with four TD passes and 28 completions. Arizona's Kurt Warner was even better, though, going 29 of 33 for 379 vards and five TDs.

The Packers turned the ball over on two of their first three plays from scrimmage, and the Cardinals capitalized with two touchdowns. That lead was extended to 31-10 early in the third quarter before Green Bay rallied.

The Packers scored touchdowns on five consecutive secondhalf possessions to tie the game at 45, and the contest went to overtime when Arizona kicker Neil Rackers pulled a 34-yard field goal attempt wide left with nine seconds left in regulation.

Green Bay won the coin toss and got the ball to start the extra session, but on third-and-6 from their own 24, the Packers turned the ball over for a third and fatal time.

Packers 0 0 - 45 10 14

Ariz - Hightower 1 run (Rackers kick)

Doucet 15 pass from Warner (Rackers kick)

Ariz — FG Rackers 23

Rodgers 1 run (Crosby kick)

Ariz — Doucet 15 pass from Warner (Rackers kick)

FG Crosby 20

Ariz — Fitzgerald 33 pass from Warner (Rackers kick)

GR — Jennings 6 pass from Rodgers (Crosby kick)

Nelson 11 pass from Rodgers (Crosby kick)

Ariz — Fitzgerald 11 pass from Warner (Rackers kick)

J. Jones 30 pass from Rodgers (Crosby kick) GB -

GR -Kuhn 1 run (Crosby kick)

Breaston 17 pass from Warner (Rackers kick)

GB — Havner 11 pass from Rodgers (Crosby kick)

Ariz — Dansby 17 fumble return



PACKERS 21, PHILADELPHIA 16

2010 Wild Card Playoff

Jan. 9, 2011, at Lincoln Financial Field, Phi.

Trailing by five and looking at a firstand-10 from the Green Bay 27-yard line with 44 seconds remaining in the game, Eagles quarterback Michael Vick went for it all.

Fortunately for the Packers, Tramon Williams was ready.

Locked in coverage against wide receiver Riley Cooper, the cornerback turned and snatched the ball out of the air in the end zone, sealing the victory for Green Bay, and handing Aaron Rodgers the first postseason win of his career.

The Packers' quarterback connected on 18 of 27 passes for 180 yards and three touchdowns, and was aided by a newfound balance forged by the breakout performance of rookie running

PLAYOFF HISTORY

back James Starks.

Starks, a sixth-round pick who was beset by injuries and appeared in just three games during the regular season, set a franchise rookie postseason record with 123 yards on 23 carries, repeatedly gashing the Philadelphia defense.

The Packers' defense, led by Clay Matthews, Charles Woodson and a host of others, executed an aggressive gameplan designed to contain the explosive Vick. They held him to just 33 yards rushing, and Philadelphia's 16 points were the fewest surrendered by Green Bay in a road playoff game since the 1997 NFC Championship Game, the last time the franchise won on the road in the postseason.

Packers 7 Philadelphia 0 3 7 6 GB — Crabtree 7 pass from Rodgers (Crosby kick)

GB — J.Jones 9 pass from Rodgers (Crosby kick)

Phi — FG Akers 29

Phi - Avant 24 pass from Vick (Akers kick)

GB — Jackson 16 pass from Rodgers (Crosby kick)

Phi - Vick 1 run (pass failed)



PACKERS 48, ATLANTA 21

2010 Divisional Playoff

Jan. 15, 2011, at Georgia Dome, Atlanta

The Atlanta Falcons entered their divisional round matchup against the Packers with the No. 1 seed in the NFC, home-field advantage throughout the playoffs, and a well-rested, veteran team set to take the field in front of more than 69,000 fans inside the Georgia Dome.

Green Bay entered with Aaron Rodgers, Tramon Williams and the momentum of having won three consecutive elimination games, and that was all the Packers would need to keep their playoff journey alive.

Just six days after clinching the Wild Card win at Philadelphia with a leaping interception in the end zone late in the fourth quarter, Williams outdid himself in Atlanta. He intercepted Pro Bowl quarterback Matt Ryan twice, the second of which was a virtual backbreaker he returned 70 yards for a touchdown as time expired in the first half. The momentum-changing play extended Green Bay's lead to 28-14 and sucked the life out of what had been a charged home crowd.

While Williams stole the show on defense, Rodgers put on one the greatest individual performances in NFL postseason history. In a display of passing precision seldom seen on such a big stage, he completed 31 of 36 passes for 366 yards and three touchdowns through the air, also adding one on the ground. His ability to escape pressure, extend plays and deliver accurate throws downfield had the offense in rhythm from the opening gun, and had the Falcons defense searching for answers.

Throughout the game, the Packers compromised the identity Atlanta had established during their 13-3 regular season. The Falcons ranked No. 3 in the NFL in both time of possession and turnover margin during the regular season, but possessed the ball for only 21:41 and committed a total of four turnovers. They also boasted the NFC's leading rusher in standout back Michael Turner, but on this night, he was limited to just 39 yards, matching a season low.

Packers 0 7 — 21 Atlanta

Atl - Turner 12 run (Bryant kick)

GB — Nelson 6 pass from Rodgers (Crosby kick) Atl - Weems 102 kickoff return (Bryant kick)

GB — Kuhn 1 run (Crosby kick)

GB — Jones 20 pass from Rodgers (Crosby kick) GB — Williams 70 interception return (Crosby kick)

GB — Rodgers 7 run (Crosby kick)

GB — Kuhn 7 pass from Rodgers (Crosby kick)

Atl — White 6 pass from Ryan (Bryant kick)

GB - FG Crosby 43

GB - FG Crosby 32



PACKERS 21, CHICAGO 14

2010 NFC Championship

Jan. 23, 2011, at Soldier Field, Chicago

A touchdown-saving tackle by a quarterback, a pair of interceptions by an undrafted rookie, and an interception return for a touchdown by a nose tackle. An improbable script to be sure, but one that played out in the NFC Championship Game at Soldier Field.

In what appeared to be an illustration of him picking up where he had left off the previous week at Atlanta, Aaron Rodgers led a pair of early scoring drives that staked Green Bay to a 14-0 halftime lead.

On the offense's first possession of the second half, Rodgers again led the unit inside the Chicago 10-yard line en route to what would seemingly be an insurmountable three-possession advantage. On third-and-goal, however, the guarterback was uncharacteristically intercepted at the 6 by veteran linebacker Brian Urlacher, who immediately embarked on a long return with most of the offensive players in his wake. Rodgers, the last man to beat, held his angle and dove at Urlacher's legs, tripping him up at the Chicago 45. The tackle ultimately kept the Bears off the scoreboard, as Chicago was forced to punt on the ensuing possession.

The Green Bay defense was once again outstanding in the early going, forcing five punts and an interception on Chicago's six first-half possessions. Rookie cornerback Sam Shields led the way by becoming the first rookie in NFL history to record a sack and an interception in a playoff game, accomplishing the feat on respective Bears possessions to close the first half.

Bears quarterback Jay Cutler was unable to move the ball with any regularity and also suffered a knee injury just before halftime. Following the first drive of the second half, he was replaced because of the injury by backup Todd Collins. The Packers' defense quickly rendered Collins ineffective, and he was benched after two possessions in favor of seldom-used third-stringer Caleb Hanie.

To the surprise of many, Hanie led the Bears on a 67-yard scoring drive at the start of the fourth quarter, tightening Green Bay's lead to 14-7. Two possessions later, Chicago took over at its own 10 and on third-and-5, Hanie was intercepted by nose tackle B.J. Raji, who then lumbered 18 yards for an unlikely albeit memorable touchdown that pushed the score to 21-7.

Refusing to quit, Hanie and the Bears' offense responded quickly, driving 60 yards on four plays, and finishing with a 35-yard touchdown on a catch-and-run by wide receiver Earl Bennett.

After a quick three-and-out by Green Bay, the Bears used 12 plays to get the ball to the Packers' 29-yard line. On a fateful fourth-and-5, Hanie looked deep over the middle but was intercepted by Shields, his second of the game. Green Bay kneeled down to run out the clock and the celebration ensued.

The Packers were presented the Halas Trophy inside the visitors' locker room and were set to begin preparations for the franchise's first Super Bowl appearance in 13 years, Super Bowl XLV at Cowboys Stadium in Arlington, Texas.

Packers 7 Λ Chicago 0 n n 14

GB — Rodgers 1 run (Crosby kick)

GB - Starks 4 run (Crosby kick)

Chi — Taylor 1 run (Gould kick)

GB - Raji 18 interception return (Crosby kick)

Chi - Bennett 35 pass from Hanie (Gould kick)



N.Y. GIANTS 37, PACKERS 20

2011 Divisional Playoff

Jan. 15, 2012, at Lambeau Field, Green Bay The Packers had almost forgotten the

feeling. After winning six consecutive elimination games to close out the 2010 season as world champions and then storming through the 2011 regular season with a franchise-best 15-1 record, the concept of defeat had become somewhat unfamiliar.

Unfortunately, these Packers picked the wrong day to play their sloppiest game of what had to that point been a fantastic season. Green Bay fell victim to a series of uncharacteristic, costly turnovers and a leaky pass defense that allowed Giants quarterback Eli Manning to throw for 330 yards and three TDs, leading to the elmination of the No. 1-seeded home team in front of a capacity crowd at Lambeau Field.

The two sides traded field goals on their opening possessions, but Manning found wide receiver Hakeem Nicks for a 66-yard touchdown later in the first quarter to put New York on top 10-3. It wasn't the last time Nicks would haunt the Packers.

The second of the receiver's first-half touchdowns was a far more crushing blow, one that came on the final play of the second quarter when he hauled in a 37-yard Hail Mary throw from Manning amidst multiple Green Bay defenders in the end zone, giving the Giants a 20-10 halftime lead.

The turnover epidemic that had begun to befall the Packers' offense late in the second quarter continued when quarterback Aaron Rodgers was stripped in the pocket on the opening drive of the second half, his first lost fumble of the season. The Green Bay defense stood tall in the third frame however, keeping the Giants off the board and allowing a Mason Crosby field goal to pull the Packers to within a touchdown at 20-13 to start the fourth.

But for a team that set a franchise record with just 14 giveaways in the regular season, it was the turnovers that were the ultimate difference in the game. Running back Ryan Grant fumbled following a reception with the Packers driving near midfield, trailing just 23-13 midway through the final quarter.

The Giants would score a touchdown on the very next play, and then again four minutes later, while also recovering an onside kick attempt, thus silencing any chance of a late Green Bay comeback

N.Y. Giants 10	10	0	17	_	37
Packers 3	7	3	7	_	20
MV EC Typoc 21					

FG Tynes 3⁻

GB - FG Crosby 47

NY — Nicks 66 pass from Manning (Tynes kick)

GB - Kuhn 8 pass from Rodgers (Crosby kick)

NY - FG Tynes 23

NY — Nicks 37 pass from Manning (Tynes kick)

GB — FG Crosby 35 NY - FG Tynes 35

NY — Manningham 4 pass from Manning (Tynes kick)

GB — Driver 16 pass from Rodgers (Crosby kick)

NY - Jacobs 14 run (Tynes kick)



PACKERS 24. MINNESOTA 10

2012 Wild Card Playoff

Jan. 5, 2013, at Lambeau Field, Green Bay

Having split their two-game divisional series during the regular season, the border rivals squared off in a Wild Card game just six days after they'd met in a Week 17 finale at Minnesota.

It was in that game that a last-second field goal gave the Vikings the victory, earning

them a playoff berth as the NFC's No. 6 seed and a trip to Lambeau Field to face the NFC North champion

Packers in the opening round of the single-elimination tournament. Members of a unit that had surrendered a total of 409 yards to All-Pro running back Adrian Peterson in the teams' two December meetings, Packers defenders vowed during the practice week that the explosive ball-carrier would not torment them again.

And they held true to that promise.

Aided by an inactive list that featured Vikings' starting quarterback Christian Ponder (who was sidelined by an elbow injury), the defense kept Peterson in check throughout the game, limiting him to just 99 yards on 22 carries (4.5 avg.), his second-lowest rushing total since Week 7 of the regular season.

Offensively for the Packers, Aaron Rodgers led a balanced attack that scored 24 unanswered points after the Vikings opened the game with a field goal on their opening drive.

Fullback John Kuhn scored both rushing and receiving touchdowns to cap drives going into and coming out of halftime, extending the Green Bay lead to 24-3 with 9:25 remaining in the third quarter and making an already uphill climb for the beleaguered Minnesota offense even steeper.

Backup quarterback Joe Webb hadn't attempted a pass during the regular season and was repeatedly pressured by the Packers' attacking front. Linebacker Clay Matthews led the way with two sacks, also forcing and recovering a fumble by Webb late in the third quarter.

Matthews' fumble recovery was part of a three-turnover effort by the Packers, one that also featured an interception by cornerback Sam Shields and the recovery of a muffed punt by linebacker Dezman Moses on special teams.

Webb connected with wide receiver Michael Jenkins for a touchdown with 3:39 remaining in the fourth guarter, but finished the game 11 of 30 passing for 180 yards.

Unfortunately for the Vikings, that wasn't enough to dethrone the division champions on their home field.

Minnesota 3 n 10 24 Packers .

Min - FG Walsh 33

GB — Harris 9 run (Crosby kick)

GB - FG Crosby 23

GB - Kuhn 3 run (Crosby kick)

GB - Kuhn 9 pass from Rodgers (Crosby kick)

Min - Jenkins 50 pass from Webb (Crosby kick)



SAN FRANCISCO 45, GREEN BAY 31

2012 Divisional Playoff

Jan. 12, 2013, at Candlestick Park, San Francisco Cornerback Sam Shields raced down the sideline for a 52-yard interception return for a touchdown on the game's opening drive, and it appeared the Packers might be recapturing their Divisional playoff magic. It was just two years earlier, in the 2010 postseason, that the Packers marched into Atlanta against the higher seeded Falcons and dismantled them on

their home field, furthering their momentum en route to the Super Bowl. But this wasn't 2010, and these were not the Atlanta Falcons.

San Francisco quarterback Colin Kaepernick lifted himself off the turf after missing a tackle on Shields, took a deep breath, and went on to deliver a statistically dominating dual-threat performance

The second-year passer recovered from his early turnover to repeatedly gash the Packers' defense with both his arm and legs during the game. He was particularly deadly carrying the ball, both on scrambles to escape pressure and on read-option plays the 49ers designed to take advantage of his speed and athletic ability.

By game's end, Kaepernick had carried 16 times for 181 yards (11.3 avg.), an NFL record for a quarterback in both the regular and postseasons. Following the early INT, he sharpened his precision throwing the ball and finished the game having completed 17 of 31 attempts for 263 yards and two TDs. Several of his throws went in the direction of wide receiver Michael Crabtree, who finished with nine catches for 119 yards (13.2 avg.) and a pair of second-quarter TDs that capitalized on Green Bay turnovers to help San Francisco recover from the initial deficit.

Despite the miscues, the Packers hung tough throughout the first half, answering the 49ers' offense with two 80-yard touchdown drives of their own. They pulled to within three points entering halftime, and a 31-yard field goal by kicker Mason Crosby tied the game at 24-24 with 8:25 remaining in the third guarter.

But it was at that point that the San Francisco offense went into overdrive. On the third play of the ensuing possession, Kaepernick faked a handoff to the inside and bolted off of the right edge, going untouched down the sideline for a 56-yard score.

The 49ers regained possession just two minutes later and traveled 93 yards for another touchdown, this time cashing in on a 2-yard run by Frank Gore on the opening play of the fourth quarter to extend the lead to 38-24.

All told, the 49ers' offense amassed 579 yards and the Packers were unable to ultimately overcome costly turnovers in the divisional round for the second consecutive year, leading to an early postseason exit for a team that appeared to be getting healthy and peaking at just the right time.

Packers 14 San Francisco 7 17 45

GB - Shields 52 interception return (Crosby kick)

SF - Kaepernick 20 run (Akers kick)

GB — Harris 18 run (Crosby kick)

- Crabtree 12 pass from Kaepernick (Akers kick)

SF — Crabtree 20 pass from Kaepernick (Akers kick)

GB — J.Jones 20 pass from Rodgers (Crosby kick)

SF — FG Akers 26

GB - FG Crosby 31

SF Kaepernick 56 run (Akers kick)

SF — Gore 2 run (Akers kick)

SF - Dixon 2 run (Akers kick)

GB — G.Jennings 3 pass from Rodgers (Crosby kick)

RUSHING

Most Attempts, Career

- Edgar Bennett (10 games) 163
- 146 Jim Taylor (7 games)
- Dorsey Levens (14 games) 144

Most Attempts, Game

- 31 Jim Taylor, at NYG, Dec. 30, 1962
- Ryan Grant, vs. Sea., Jan. 12, 2008 Jim Taylor, vs. CleB, Jan. 2, 1966 Dorsey Levens, at SF, Jan. 11, 1998 Dorsey Levens, at SF, Jan. 3, 1999

Most Yards Rushing, Career

- Dorsey Levens (14 games)
- Edgar Bennett (10 games)
- Ahman Green (7 games) 521

Most Yards Rushing, Game

- Ryan Grant, vs. Sea., Jan. 12, 2008 (27 att.)
- Ahman Green, at Phi., Jan. 11, 2004 (25 att.)
- James Starks, at Phi., Jan. 9, 2011 (23 att.) 123
- 116 Dorsey Levens, at SF, Jan. 3, 1999 (27 att.)
- 114 Dorsey Levens, at SF, Jan. 11, 1998 (27 att.)

Longest Run from Scrimmage

- James Lofton, at DalC, Jan. 16, 1983 (TD)
- Ahman Green, at StLR, Jan. 20, 2002 Travis Williams, vs. LARm, Dec. 23, 1967 (TD)

Most Games, 100 or More Yards Rushing, Career

- Dorsey Levens (14 games)
- Paul Hornung (5 games) James Starks (5 games)
 - Ryan Grant (6 games) Edgar Bennett (7 games) Ahman Green (7 games)
- Jim Taylor (7 games)

Most Consec. Games, 100 or More Yards Rushing

Dorsey Levens (1997) Seven times

Most Rushing Touchdowns, Career

- Edgar Bennett (10 games)
- Dorsey Levens (14 games) Paul Hornung (5 games)
- Ryan Grant (6 games) Ahman Green (7 games) Aaron Rodgers (9 games) John Kuhn (10 games)
- DuJuan Harris (2 games) Travis Williams (3 games) Clarke Hinkle (4 games) Elijah Pitts (6 games)



Levens

Jim Taylor (7 games) Most Rushing Touchdowns, Game

- Ryan Grant, vs. Sea., Jan 12, 2008
- Elijah Pitts, vs. KC, Jan. 15, 1967 Travis Williams, vs. LARm, Dec. 23, 1967 Edgar Bennett, vs. SF, Jan. 4, 1997 Ahman Green, vs. Sea., Jan. 4, 2004

Most Consecutive Games, Rushing for Touchdowns

Paul Hornung (1965) Edgar Bennett (1994-95) Edgar Bennett (1996) Dorsey Levens (1997) DuJuan Harris (2012)

PASSING

Most Passes Completed, Career

- Brett Favre (22 games)
- 193 Aaron Rodgers (9 games)
- Bart Starr (10 games) 130

Most Passes Completed, Game

- Aaron Rodgers, at Atl., Jan. 15, 2011 (36 att.)
- Brett Favre, at DalC, Jan. 16, 1994 (45 att.)
- Aaron Rodgers, at Ari., Jan. 10, 2010 (42 att.) Brett Favre, at StLR, Jan. 20, 2002 (44 att.)
 - Brett Favre, vs. Sea., Jan. 4, 2004 (38 att.) Aaron Rodgers, vs. NYG, Jan. 15, 2012 (46 att.) Aaron Rodgers, at SF, Jan. 12, 2013 (39 att.)

Most Passes Attempted, Career

- Brett Favre (22 games)
- Aaron Rodgers (9 games)
- Bart Starr (10 games) 213

Most Passes Attempted, Game

- Aaron Rodgers, vs. NYG, Jan. 15, 2012 (26 comp.)
- Brett Favre, at DalC, Jan. 16, 1994 (28 comp.) 45
- Brett Favre, at StLR, Jan. 20, 2002 (26 comp.)
- 42 Brett Favre, vs. Den., Jan. 25, 1998 (25 comp.) Brett Favre, vs. Atl., Jan. 4, 2003 (20 comp.)

Aaron Rodgers, at Ari., Jan. 10, 2010 (28 comp.) Most Yards Passing, Career

Brett Favre (22 games)

- 2 312
- Aaron Rodgers (9 games)
- 1,753 Bart Starr (10 games)

Most Yards Passing, Game

- Aaron Rodgers, at Ari., Jan. 10, 2010
- Aaron Rodgers, at Atl., Jan. 15, 2011
- Lynn Dickey, at DalC, Jan. 16, 1983

Most Games, 300 or More Yards Passing, Career

- Aaron Rodgers (9 games)
 - Brett Favre (22 games)
- Lynn Dickey (2 games) Bart Starr (10 games)

Most Consecutive Games, 300 or More Yards Passing Eight times

Most Touchdown Passes, Career

- Brett Favre (22 games)
- 18 Aaron Rodgers (9 games)
- 15 Bart Starr (10 games)

Most Touchdown Passes, Game

- Bart Starr, at DalC, Jan. 1, 1967 Lynn Dickey, vs. StLC, Jan. 8, 1983 Aaron Rodgers, at Ari., Jan. 10, 2010
- 9 times (last: Aaron Rodgers, vs. Pit., Feb. 6, 2011)

- Most Consecutive Games, Touchdown Pass
 *18 Brett Favre (1995-98, 2001-04, 2007) (*NFL record now 20)
 - Bart Starr (1965-67)
 - Aaron Rodgers (2010-12)

Most Passes Had Intercepted, Career

- Brett Favre (22 games) (*NFL record now 30)
- Aaron Rodgers (9 games) Arnie Herber (3 games)
- Irv Comp (1 game) 3
- Lynn Dickey (2 games) Bart Starr (10 games)

Most Passes Had Intercepted, Game

- Brett Favre, at StLR, Jan. 20, 2002 (44 att.) **6
- Brett Favre, vs. Min., Jan. 9, 2005 (33 att.)
- Arnie Herber, vs. NYG, Dec. 10, 1939 (8 att.) Irv Comp, at NYG, Dec. 17, 1944 (10 att.) Lynn Dickey, at DalC, Jan. 8, 1983 (36 att.)

Longest Pass Completion

- Brett Favre to Donald Driver,
- vs. NYG, Jan. 20, 2008 (TD) 81 Brett Favre to Antonio Freeman,
- vs. NE, Jan. 26, 1997 (TD)
- Brett Favre to Robert Brooks, 73
- at DalC, Jan. 14, 1996 (TD) 66 Cecil Isbell to Wayland Becker,
- at NYG, Dec. 11, 1938
 - Brett Favre to Dorsey Levens,
 - vs. Car., Jan. 12, 1997
- 62 Bart Starr to Boyd Dowler, vs. Oak., Jan. 14, 1968 (TD)
- 60 Lynn Dickey to John Jefferson, vs. StLC,

Jan. 8, 1983 (TD)

Highest Completion Percentage, Career (min. 50 att.)

66

- 66.10% Aaron Rodgers (193-292) 61.03% Bart Starr (130-213)
- 61.02% Lynn Dickey (36-59)

Highest Completion Percentage, Game (min. 20 att.)

- 86.11% Aaron Rodgers, at Atl, Jan. 15, 2011 (31-36)
- Brett Favre, vs. Sea., Jan. 12, 2008 (18-23) 78.26%
- 75.86% Brett Favre, vs. SF, Jan. 13, 2002 (22-29)
- 75.00% Brett Favre, at SF, Jan. 6, 1996 (21-28)
- 73.91% Bart Starr, vs. LARm, Dec. 23, 1967 (17-23) Lynn Dickey, vs. StLC, Jan. 8, 1983 (17-23)

RECEIVING

Most Receptions, Career

- Greg Jennings (10 games)
- Donald Driver (15 games)
- 47 Antonio Freeman (14 games)
- 45 Robert Brooks (11 games)
- 41 Dorsey Levens (14 games)

Most Receptions, Game

- Edgar Bennett, at DalC, Jan. 16, 1994 (53 yds.) Antonio Freeman, vs. Den., Jan. 25, 1998 (126 yds.) Jordy Nelson, vs. Pit., Feb. 6, 2011 (140 yds.)
- (Seven times, last: Greg Jennings, at ChiB, Jan. 23, 2011, 130 vds.)
- (Five times, last: Donald Driver, vs. Min., Jan. 9, 2005, 78 yds.)

Most Consecutive Games, Reception

- Dorsey Levens (1994-98, 2001)
- Antonio Freeman (1995-98, 2001) Donald Driver (2002-04, 2007, 2009-11)
- Robert Brooks (1993-95, 1997-98)
- 10 Greg Jennings (2007, 2009-12)
- Carroll Dale (1965-72) 8

Bubba Franks (2001-04, 2007

- Most Yards Receiving, Career Antonio Freeman (14 games)
 - Donald Driver (15 games)
- Greg Jennings (10 games)

Most Yards Receiving, Game

- 159 Jermichael Finley, at Ari., Jan. 10, 2010 (6 rec.)
- John Jefferson, vs. StLC, Jan. 8, 1983 (6 rec.)
- 141 Donald Driver, vs. NYG, Jan. 20, 2008 (5 rec.)
- Jordy Nelson, vs. Pit., Feb. 6, 2011 (9 rec.)
- Max McGee, vs. KC, Jan. 15, 1967 (7 rec.) 138 Robert Brooks, at DalC, Jan. 8, 1995 (8 rec.)

Most Games, 100 or More Yards Receiving, Career

- Greg Jennings (10 games) Robert Brooks (11 games)
- Antonio Freeman (14 games) Sterling Sharpe (2 games) Javon Walker (4 games)

Carroll Dale (8 games) Most Consec. Games, 100 or More Yards Receiving

2 Sterling Sharpe (1993) Robert Brooks (1995) Antonio Freeman (1997) Javon Walker (2002-03) Greg Jennings (2010)

Most Touchdown Receptions, Career

- Antonio Freeman (14 games)
 - Greg Jennings (10 games)
 - Boyd Dowler (10 games)
 - Sterling Sharpe (2 games) Max McGee (7 games) James Jones (10 games) Robert Brooks (11 games) Mark Chmura (14 games)



Most Touchdown Receptions, Game

- Sterling Sharpe, at Det., Jan. 8, 1994
 - Ron Kramer, at Phi., Dec. 26, 1960 Max McGee, vs. KC, Jan. 15, 1967 Boyd Dowler, vs. DalC, Dec. 31, 1967

John Jefferson, vs. StLC, Jan. 8, 1983 Robert Brooks, at DalC, Jan. 14, 1996

Antonio Freeman, vs. Den., Jan. 25, 1998 Antonio Freeman, at SF, Jan. 3, 1999

Antonio Freeman, at StLR, Jan. 20, 2002 Robert Ferguson, at Phi., Jan. 11, 2004 Greg Jennings, vs. Sea., Jan. 12, 2008

Greg Jennings, vs. Pit., Feb. 6, 2011 Most Consecutive Games, Touchdown Reception

- Antonio Freeman (1997-98, 2001)
- James Jones (2009-10)
- Carroll Dale (1965-66)

Max McGee (1966) Boyd Dowler (1967)

James Lofton (1982)

Sterling Sharpe (1993) Mark Chmura (1995)

Keith Jackson (1995)

Antonio Freeman (1996) John Kuhn (2011-12)

INTERCEPTIONS BY

Most Interceptions By, Career

- Joe Laws (4 games) Eugene Robinson (6 games)
 - Craig Newsome (7 games) Sam Shields (7 games) Herb Adderley (9 games)
- Tramon Williams (10 games) Tyrone Williams (10 games) Mike Prior (14 games)

Most Interceptions By, Game

- Joe Laws, at NYG, Dec. 17, 1944
- Charley Brock, vs. NYG, Dec. 10, 1939 Eugene Robinson, vs. SF, Jan. 4, 1997 Tramon Williams, at Atl., Jan. 15, 2011 Sam Shields, at ChiB, Jan. 23, 2011

Most Consecutive Games, Interception

- Craig Newsome (1996)
- Herb Adderley (1967) Terrell Buckley (1993) Eugene Robinson (1997) Tramon Williams (2010)

Sam Shields (2012) Longest Interception Return

- George Teague, at Det., Jan. 8, 1994 (TD) 101
- Tramon Williams, at Atl, Jan. 15, 2011 (TD)
- Herb Adderley, vs. Oak., Jan. 14, 1968 (TD) Eugene Robinson, at SF, Jan. 11, 1998 60
- 58
- Al Harris, vs. Sea., Jan. 4, 2004 (TD)
- Sam Shields, at SF, Jan. 12, 2013 (TD)

SCORING

Most Points, Career

- Chris Jacke (15 FG, 28 PAT) (10 games)
- Antonio Freeman (12 TD) (14 games)
- Mason Crosby (10 FG, 39 PAT) (10 games)

Most Points, Game

- Paul Hornung, vs. NYG, Dec. 31, 1961 (1 TD, 3 FG, 4 PAT)
- Sterling Sharpe, at Det., Jan. 8, 1994 (3 TD) Ryan Grant, vs. Sea., Jan. 12, 2008 (3 TD)
- Don Chandler, vs. Oak., Jan. 14, 1968 (4 FG, 3 PAT)
- * NFL Record
- ** Shares NFL Record
- # Super Bowl Record
- ## Shares Super Bowl Record

Most Consecutive Games Scoring

Chris Jacke (1993-96) Ryan Longwell (1997-98, 2001-04) Mason Crosby (2007-12)

Don Chandler (1965-67)

Most Touchdowns, Career

Antonio Freeman (14 games) 12 6

Edgar Bennett (10 games) Boyd Dowler (10 games) Greg Jennings (10 games) John Kuhn (10 games) Dorsey Levens (14 games)

Most Touchdowns, Game

Sterling Sharpe, at Det., Jan. 8, 1994 Ryan Grant, vs. Sea., Jan. 12, 2008

Most Consecutive Games Scoring Touchdown

- Antonio Freeman (1997-98, 2001)
- Antonio Freeman (1996)
- 15 times

Most Field Goals Attempted, Career

- Chris Jacke (10 games) 22
- Ryan Longwell (10 games)
- Don Chandler (7 games) Mason Crosby (10 games)

Most Field Goals Attempted, Game

- Jerry Kramer, at NYG, Dec. 30, 1962
- Don Chandler, vs. Oak., Jan. 14, 1968 Chris Jacke, vs. Det., Dec. 31, 1994 Chris Jacke, vs. Car., Jan. 12, 1997 Ryan Longwell, at SF, Jan. 11, 1998
- Nine times

Most Field Goals, Career

- Chris Jacke (10 games) Ryan Longwell (10 games)
- Mason Crosby (10 games)
- Don Chandler (7 games) Most Field Goals, Game

##4

- Don Chandler, vs. Oak., Jan. 14, 1968 Paul Hornung, vs. NYG, Dec. 31, 1961 3
- Jerry Kramer, at NYG, Dec. 30, 1962 Don Chandler, vs. CleB, Jan. 2, 1966 Chris Jacke, vs. Det., Dec. 31, 1994 Chris Jacke, vs. Car., Jan. 12, 1997
 Ryan Longwell, at SF, Jan. 11, 1998
 Most Consecutive Field Goals

- - Mason Crosby (2010-12) 5 Don Chandler (1965)
 - Chris Jacke (1996)
 - Don Chandler (1967) Jan Stenerud (1982) Chris Jacke (1994)
 - Chris Jacke (1995) Ryan Longwell (1997-98)
 - Ryan Longwell (1998-2001) Paul Hornung (1960) Ryan Longwell (1997)

Longest Field Goal

- Chris Jacke, vs. Det., Dec. 31, 1994 Chris Jacke, at DalC, Jan. 8, 1995 Mason Crosby, vs. NYG, Jan. 15, 2012 51
 - 50
 - 47
 - 46 Jan Stenerud, vs. StLC, Jan. 8, 1983 Chris Jacke, at DalC, Jan. 14, 1996

Most (One-Point) Points After Touchdown, Career

- Mason Crosby (10 games)
- Chris Jacke (10 games)
- Don Chandler (7 games)

Most (One-Point) Points After Touchdown, Game

- Mason Crosby, vs. Sea., Jan. 12, 2008 Mason Crosby, at Ari., Jan. 10, 2010
 - Mason Crosby, at Atl., Jan. 15, 2011 Don Chandler, vs. KC, Jan. 15, 1967 Jan Stenerud, vs. StLC, Jan. 8, 1983
- Chris Jacke, vs. SF, Jan. 4, 1997 Paul Hornung, vs. NYG, Dec. 31, 1961 Don Chandler, at DalC, Jan. 1, 1967 Don Chandler, vs. LARm, Dec. 23, 1967 Chris Jacke, at Det., Jan. 8, 1994 Chris Jacke, vs. Atl., Dec. 31, 1995 Mason Crosby, vs. Pit., Feb. 6, 2011 Mason Crosby, at SF, Jan. 12, 2013

Safeties

None

KICKOFF RETURNS

Most Kickoff Returns, Career

- Antonio Freeman (14 games)
- Corey Harris (4 games)
- 10 Najeh Davenport (3 games)

Most Kickoff Returns, Game

- Del Rodgers, at DalC, Jan. 16, 1983 (148 yds.) Antonio Freeman, at DalC, Jan. 14, 1996 (148 yds.) Roell Preston, at SF, Jan. 3, 1999 (194 yds.)
- 6 Antonio Freeman, vs. Den., Jan. 25, 1998 (104 yds.) 5
- Corey Harris, at DalC, Jan. 8, 1995 (132 yds.) Tramon Williams, vs. Sea., Jan. 12, 2008 (111 yds.)

Most Kickoff Return Yards, Career

- Antonio Freeman (14 games) 413
- 277 Desmond Howard (3 games)
- 253 Corey Harris (4 games)

Most Kickoff Return Yards, Game

- Roell Preston, at SF, Jan. 3, 1999 (7 ret.)
- Desmond Howard, vs. NE, Jan. 26, 1997 (4 ret.) 154
- Antonio Freeman, at DalC, Jan. 14, 1996 (7 ret.)

Highest Average, Career (10 returns)

- Corey Harris (11-253) (4 games) 23.0
- Najeh Davenport (10-208) (3 games)
- Antonio Freeman (20-413) (14 games

Highest Average, Game (3 returns)

- Desmond Howard, vs. NE, Jan. 26, 1997 (4-154) 38.5
- 29.7 Corey Harris, at Det., Jan. 8, 1994 (3-89)
- 27.7 Roell Preston, at SF, Jan. 3, 1999 (7-194)

Longest Kickoff Return

- Desmond Howard, vs. NE, Jan. 26, 1997 (TD)
- Corey Harris, at DalC, Jan. 8, 1995 Desmond Howard, vs. Car., Jan. 12, 1997
- Tramon Williams, vs. NYG, Jan. 20, 2008

PUNTING

Most Punts, Game

- Donny Anderson, at DalC, Dec. 31, 1967 Ron Widby, at Was., Dec. 24, 1972 Tim Masthay, at ChiB, Jan. 23, 2011 Tim Masthay, vs. Min., Jan. 5, 2013
- Craig Hentrich, vs. NE, Jan. 26, 1997 Josh Bidwell, at Phi., Jan. 11, 2004
- Max McGee, at NYG, Dec. 30, 1962 Donny Anderson, vs. Oak., Jan. 14, 1968 Craig Hentrich, vs. SF, Jan. 4, 1997 Jon Ryan, vs. NYG, Jan. 20, 2008

Highest Gross Punting Average, Game (4 punts)

- Tim Masthay, at SF, Jan. 12, 2013 (4-188)
- Max McGee, at Phi., Dec. 26, 1960 (5-226) 45 2
- Craig Hentrich, at DalC, Jan. 8, 1995 (4-176) 44.0

Longest Punt

Lonawell

- 64 Boyd Dowler, vs. NYG, Dec. 31, 1961
- Craig Hentrich, vs. SF, Jan. 4, 1997 63
- Craig Hentrich, at DalC, Jan. 8, 1995

PUNT RETURNS

Most Punt Returns, Career

- 19 Willie Wood (10 games) (##6 in two Super Bowls)
- Robert Brooks (11 games)
- Antonio Chatman (3 games) Antonio Freeman (14 games)
- Desmond Howard (3 games) (##6 in one Super Bowl) Tramon Williams (10 games)

Most Punt Returns, Game

- Desmond Howard, vs. NE, Jan. 26, 1997 (90 yds.) ##6 Antonio Chatman, at Phi., Jan. 11, 2004 (27 yds.)
 - Willie Wood, vs. Oak., Jan. 14, 1968 (35 yds.)
 - Irv Comp, at NYG, Dec. 17, 1944 (55 yds.) Willie Wood, vs. DalC, Dec. 31, 1967 (21 yds.) Antonio Freeman, at DalC, Jan. 14, 1996 (54 yds.) Randall Cobb, vs. Min., Jan. 5, 2013 (17 yds.)
- * NFL Record # Super Bowl Record
- ** Shares NFL Record
- ## Shares Super Bowl Record

Most Punt Return Yards, Career

- Robert Brooks (11 games)
- Desmond Howard (3 games) 210 Antonio Freeman (14 games)

Most Punt Return Yards, Game

- Desmond Howard, vs. SF, Jan. 4, 1997 (2 ret.)
- Desmond Howard, vs. NE, Jan. 26, 1997 (6 ret.) Antonio Freeman, vs. Atl., Dec. 31, 1995 (3 ret.)
- 72

Highest Punt Return Average, Career (9 returns)

- Desmond Howard (9-210) (3 games) Robert Brooks (14-214) (11 games)
- Antonio Freeman (10-143) (14 games)

Highest Punt Return Average, Game (3 returns)

- Antonio Freeman, vs. Atl., Dec. 31, 1995 (3-72) 24 0
- Robert Brooks, vs. TB, Jan. 4, 1998 (3-47) 15.7 15.0 Desmond Howard, vs. NE, Jan. 26, 1997 (6-90)

Longest Punt Return

- Antonio Freeman, vs. Atl., Dec. 31, 1995 (TD)
- Desmond Howard, vs. SF, Jan. 4, 1997 (TD)
- Desmond Howard, vs. SF, Jan. 4, 1997

MISCELLANEOUS

Most Sacks, Career (since 1982)

- 8 Reggie White (14 games)
- 7.5 Clay Matthews (8 games)
- Keith McKenzie (7 games) 4 Sean Jones (8 games)
- Tony Bennett (2 games) Bryce Paup (4 games) Aaron Kampman (6 games)

LeRoy Butler (14 games) Most Sacks, Game (since 1982)

- Reggie White, vs. NE, Jan. 26, 1997
 - Reggie White, at Det., Jan. 8, 1994 Bryce Paup, vs. Det., Dec. 31, 1994 Sean Jones, vs. Atl., Dec. 31, 1995 Keith McKenzie, at SF, Jan. 11, 1998 Aaron Kampman, at Phi., Jan. 11, 2004 Clay Matthews, at Atl., Jan. 15, 2011 Clay Matthews, vs. Min., Jan. 5, 2013

Blocked Kicks

- Lon Evans, vs. BosR, Dec. 13, 1936 (FG, punt) Gary Lewis, vs. StLC, Jan. 8, 1983 (PAT, FG)
- Ernie Smith, vs. BosR, Dec. 13, 1936 (punt) Lee McLaughlin, at ChiB, Dec. 14, 1941 (PAT) Henry Jordan, vs. CleB, Jan. 2, 1966 (FG) Dave Robinson, vs. LARm, Dec. 23, 1967 (FG) Bernardo Harris, at DalC, Jan. 14, 1996 (punt) Bob Kuberski, vs. TB, Jan. 4, 1998 (FG) Cletidus Hunt, vs. SF, Jan. 13, 2002 (FG) Brad Jones, vs. NYG, Jan. 15, 2012 (FG)

GAMES

- 22 Brett Favre (1993-98, 2001-04, 2007)
- William Henderson (1995-98, 2001-04) 16
- 15 Gilbert Brown (1993, 1995-98, 2001-03) Earl Dotson (1993, 1995-98, 2001-02) Donald Driver (2001-04, 2007, 2009-12)
- Frank Winters (1993-97, 2002) LeRoy Butler (1993-98) Mark Chmura (1993-98) Mike Prior (1993-98) Reggie White (1993-98) Dorsey Levens (1994-98, 2001) Antonio Freeman (1995-98, 2001, 2003)

TEAM RECORDS

all single-game records

NET YARDS GAINED

Most Yards Gained, Game

- at Arizona, Jan. 10, 2010 (89 ru., 404 pa.)
 - vs. Carolina, Jan. 12, 1997 (201 ru., 278 pa.) 479
 - at Dallas Cowboys, Jan. 16, 1983 (158 ru., 308 pa.) 466
 - 442 at Atlanta, Jan. 15, 2011 (96 ru., 346 pa.)
- 408 vs. Seattle, Jan. 12, 2008 (235 ru., 173 pa.)

Fewest Yards Gained, Game

- vs. Dallas Cowboys, Dec. 31, 1967 (80 ru., 115 pa.) 195
- 210 vs. San Francisco, Jan. 4, 1997 (139 ru., 71 pa.)
- at Washington, Dec. 24, 1972 (78 ru., 133 pa.) 211



Butler

FIRST DOWNS

Most First Downs, Game

- at Arizona, Jan. 10, 2010
- at Atlanta, Jan. 15, 2011
 - vs. Seattle, Jan. 12, 2008
 - vs. New York Giants, Jan. 15, 2012
- at San Francisco, Jan. 3, 1999 vs. Minnesota, Jan. 9, 2005

Fewest First Downs, Game

- vs. Boston Redskins at New York, Dec. 13, 1936
- vs. New York Giants, Dec. 10, 1939 at Washington, Dec. 24, 1972
- at New York Giants, Dec. 17, 1944

RUSHING

Most Yards Gained Rushing, Game

- vs. Seattle, Jan. 12, 2008 (35 att.)
- 223 at Philadelphia, Dec. 26, 1960 (42 att.)
- at Philadelphia, Jan. 11, 2004 (37 att.) 210
- 204 vs. Cleveland Browns, Jan. 2, 1966 (47 att.)
- 201 vs. Carolina, Jan. 12, 1997 (45 att.)

Fewest Yards Gained Rushing, Game

- vs. New York Giants, Jan. 20, 2008 (14 att.) 28
- 31 at Dallas Cowboys, Jan. 16, 1994 (13 att.)
- at Chicago Bears, Dec. 14, 1941 (33 att.)
- at Dallas Cowboys, Jan. 14, 1996 (12 att.)

MOST POSTSEASON MEETINGS, OVERALL

No. Teams Seasons

- 1933-34, 1941, NY Giants vs Chi Bears 1946, 1956, 1963, 1985, 1990
- San Fran. vs. N.Y. Giants 1981, 1984-86, 1990, 1993, 2002, 2011 San Fran. vs. Dal. Cowboys 1970-72, 1981, 1992-94
- 1937, 1940, Chi. Bears vs. Wash./Bos. Redskins
- 1942-43, 1984, 1986-87 Dal. Cowboys vs. L.A. Rams 1973, 1975-76, 1978-80, 1983
- 1971, 1973, 1975, Dal. Cowboys vs. Minnesota 1977, 1996, 1999, 2009

No. Teams

- Green Bay vs. N.Y. Giants 1938-1939, 1944, 1961-62, 2007, 2011
- Denver vs. Pittsburgh 1977-78, 1984, 1989, 1997, 2005, 2011
- Green Bay vs. Dal. Cowboys 1966-67, 1982, 1993-95
- Green Bay vs. San Francisco 1995-98, 2001, 2012
- Minnesota vs. L.A./StL Rams 1974, 1976-78, 1988, 1999
- San Francisco vs. Minnesota 1970, 1987-89, 1997
- Minnesota vs. Washington 1973, 1976, 1982, 1987, 1992 1975-76,1995-96, 2005 Bal./Ind. Colts vs. Pittsburgh

PLAYOFF RECORDS

Most Rushing Attempts, Game

- vs. New York Giants, Dec. 10, 1939 (131 yds.) 51
- at New York Giants, Dec. 17, 1944 (162 yds.)
- vs. Cleveland Browns, Jan. 2, 1966 (204 yds.)

Fewest Rushing Attempts, Game

- at Dallas Cowboys, Jan. 14, 1996 (48 vds.)
 - at Dallas Cowboys, Jan. 16, 1994 (31 yds.) vs. Pittsburgh Steelers, Feb. 6, 2011 (50 yds.)

PASSING

Most Passes Attempted, Game

- at Dallas Cowboys, Jan. 8, 1995 (21 comp.) vs. New York Giants, Jan. 15, 2012 (26 comp.)
- at Dallas Cowboys, Jan. 16, 1994 (28 comp.)

Fewest Passes Attempted, Game

- vs. New York Giants, Dec. 10, 1939
- at New York Giants, Dec. 17, 1944
- vs. San Francisco, Jan. 4, 1997

- Most Passes Completed, Game 31 at Atlanta, Jan. 15, 2011 (36 att.)
 - at Dallas Cowboys, Jan. 16, 1994 (45 att.) at Arizona, Jan. 10, 2010 (42 att.)
 - at St. Louis Rams, Jan. 20, 2002 (44 att.) vs. Seattle, Jan. 4, 2004 (38 att.) vs. New York Giants, Jan. 15, 2012 (46 att.) at San Francisco, Jan. 12, 2013 (39 att.)

Fewest Passes Completed, Game

- at New York Giants, Dec. 17, 1944
 - vs. New York Giants, Dec. 10, 1939
 - at New York Giants, Dec. 11, 1938

Most Net Yards Gained, Passing, Game

- at Arizona, Jan. 10, 2010 (42-28-1, 4 TD)
- at Atlanta, Jan. 15, 2011 (36-31-0, 3 TD)

at Dallas Cowboys, Jan. 16, 1994 (45-28-2, 2 TD)

Fewest Net Yards Gained, Passing, Game vs. San Francisco, Jan. 4, 1997

- at New York Giants, Dec. 17, 1944
- vs. New York Giants, Dec. 10, 1939 at New York Giants, Dec. 30, 1962

Most Touchdowns, Passing, Game

- at Dallas Cowboys, Jan. 1, 1967 vs. St. Louis Cardinals, Jan. 8, 1983 at Arizona, Jan. 10, 2010
- 9 times (last: vs. Pittsburgh Steelers, Feb. 6, 2011)

Most Passes Had Intercepted, Game

- at St. Louis Rams, Jan. 20, 2002 6
- vs. Minnesota, Jan. 9, 2005
- vs. New York Giants, Dec. 10, 1939 at New York Giants, Dec. 17, 1944 at Dallas Cowboys, Jan. 8, 1983

SCORING

Most Points, Game

- at Atlanta, Jan. 15, 2011 (48-21)
- at Arizona, Jan. 10, 2010 (45-51)
- 42 vs. Seattle, Jan. 12, 2008 (42-20)
- vs. St. Louis Cardinals, Jan. 8, 1983 (41-16)
- vs. New York Giants, Dec. 31, 1961 (37-0) vs. Atlanta, Dec. 31, 1995 (37-20)

Fewest Points, Game

- at Washington, Dec. 24, 1972 3
 - vs. Atlanta, Jan. 4, 2003
 - at Dallas Cowboys, Jan. 8, 1995

Green Bay over San Francisco

Largest Margin of Victory

- vs. New York Giants, Dec. 31, 1961 (37-0)
- vs. New York Giants, Dec. 10, 1939 (27-0) at Atlanta, Jan. 15, 2011 (48-21)
- vs. Kansas City, Jan. 15, 1967 (35-10)
- vs. St. Louis Cardinals, Jan. 8, 1983 (41-16)

Most Overall Touchdowns, Game

- vs. Seattle, Jan. 12, 2008
 - at Arizona, Jan. 10, 2010 at Atlanta, Jan. 15, 2011
- at Dallas Cowboys, Jan. 1, 1967
- vs. Kansas City, Jan. 15, 1967
- vs. St. Louis Cardinals, Jan. 8, 1983
 - vs. Atlanta, Dec. 31, 1995
- vs. San Francisco, Jan. 4, 1997
- 7 times (last: at San Francisco, Jan. 12, 2013)

Most Field Goals, Game

- vs. Oakland, Jan. 14, 1968
- 3 vs. New York Giants, Dec. 31, 1961
 - at New York Giants, Dec. 30, 1962 vs. Detroit, Dec. 31, 1994
 - vs. Carolina, Jan. 12, 1997
 - at San Francisco, Jan. 11, 1998

Most (One-Point) Points After Touchdown

- vs. Seattle, Jan. 12, 2008 at Arizona, Jan. 10, 2010
 - at Atlanta, Jan. 15, 2011
 - vs. Kansas City, Jan. 15, 1967
 - vs. St. Louis Cardinals, Jan. 8, 1983
 - vs. San Francisco, Jan. 4, 1997
 - vs. New York Giants, Dec. 31, 1961
 - at Dallas Cowboys, Jan. 1, 1967 vs. Los Angeles Rams, Dec. 23, 1967
 - at Detroit, Jan. 8, 1994
 - vs. Atlanta, Dec. 31, 1995
 - at San Francisco, Jan. 12, 2013

Most Safeties

No individual safeties (one team safety, 1994)

PUNTING

Most Punts. Game

- at New York Giants, Dec. 17, 1944 vs. Boston Redskins at New York, Dec. 13, 1936
 - vs. Dallas Cowboys, Dec. 31, 1967
 - at Washington, Dec. 24, 1972
 - at Chicago Bears, Jan. 23, 2011
 - vs. Minnesota, Jan. 5, 2013

Fewest Punts, Game

- **0 at Atlanta, Jan. 15, 2011
- vs. St. Louis Cardinals, Jan. 8, 1983 vs. Atlanta, Jan. 4, 2003
 - at Arizona, Jan. 10, 2010
- vs. Carolina, Jan. 12, 1997 at San Francisco, Jan. 3, 1999
- vs. New York Giants, Jan. 15, 2012

Highest Gross Average, Game (4 punts)

- at San Francisco, Jan. 12, 2013 (4-188) 45 20 at Philadelphia, Dec. 26, 1960 (5-226)
- 44.00 at Dallas Cowboys, Jan. 8, 1995 (4-176)
- * NFL Record # Super Bowl Record
- ** Shares NFL Record
- ## Shares Super Bowl Record

CONSECUTIVE POSTSEASON WINS, VS. ONE TEAM

Wins	<u>Teams</u>	<u>Seasons</u>
5	*Pittsburgh over Bal./Ind. Colts	1975-76, 1995-96, 2005
4	*Dallas over Green Bay	1982, 1993-95
4	Green Bay over N.Y. Giants	1939, 1944, 1961-62
4	*Oakland over Hou. Oilers/Ten. Tita	ns 1967-68, 1980, 2002
3	Buffalo over Miami	1990, 1992, 1995
3	Dal Cowboys over San Francisco	0 1970-72

- 1975, 1977, 1996 Dal, Cowbovs over Minnesota 1992, 1995, 20093 *Dal. Cowboys over Philadelphia *Denver over Cle. Browns
 - 1986-87, 1989 1995-97

PUNT RETURNS

Most Punt Returns, Game

- *8 at New York Giants, Dec. 17, 1944
- 6 vs. Baltimore Colts, Dec. 26, 1965
- ##6 vs. New England, Jan. 26, 1997
 - at Philadelphia, Jan. 11, 2004
 - vs. Boston Redskins at New York, Dec. 13, 1936
 - at Chicago Bears, Dec. 14, 1941
 - at Philadelphia, Dec. 26, 1960
- vs. Dallas Cowboys, Dec. 31, 1967

Most Yards, Punt Returns, Game

- vs. San Francisco, Jan. 4, 1997 (3 returns)
 - at New York Giants, Dec. 17, 1944 (8 returns)
 - vs. New England, Jan. 26, 1997 (6 returns)

KICKOFF RETURNS

Most Kickoff Returns, Game

- at Dallas Cowboys, Jan. 16, 1983
 - at Dallas Cowboys, Jan. 14, 1996
 - at San Francisco, Jan. 3, 1999 at St. Louis Rams, Jan. 20, 2002
- at Dallas Cowboys, Jan. 1, 1967
 - at Dallas Cowboys, Jan. 16, 1994
 - at Dallas Cowboys, Jan. 8, 1995
 - vs. Denver, Jan. 25, 1998
 - vs. Seattle, Jan. 4, 2004
- at Arizona, Jan. 10, 2010

Most Yards, Kickoff Returns, Game

- at San Francisco, Jan. 3, 1999 (7 returns)
- 154 vs. New England, Jan. 26, 1997 (4 returns)
- at Dallas Cowboys, Jan. 16, 1983 (7 returns) at Dallas Cowboys, Jan. 14, 1996 (7 returns)

PENALTIES

Most Penalties, Game

- at Dallas Cowboys, Jan. 14, 1996
- at San Francisco, Jan. 11, 1998
- vs. Denver, Jan. 25, 1998
- at Dallas Cowboys, Jan. 8, 1995 vs. Minnesota, Jan. 9, 2005

at Arizona, Jan. 10, 2010 Fewest Penalties, Game

- vs. Oakland, Jan. 14, 1968
 - vs. San Francisco, Jan. 4, 1997
- at New York Giants, Dec. 11, 1938
 - vs. Cleveland Browns, Jan. 2, 1966
 - at Dallas Cowboys, Jan. 1, 1967
 - vs. Dallas Cowboys, Dec. 31, 1967
 - at Philadelphia, Jan. 9, 2011
 - vs. Minnesota, Jan. 5, 2013

DEFENSIVE RECORDS

TOTAL YARDS ALLOWED

Fewest Net Yards Allowed, Game

- 116 vs. Boston Redskins at New York, Dec. 13, 1936
- vs. New York Giants. Dec. 31, 1961
- vs. Cleveland Browns, Jan. 2, 1966 161

Most Net Yards Allowed, Game

- 579 at San Francisco, Jan. 12, 2013
- 531 at Arizona, Jan. 10, 2010
- vs. St. Louis Cardinals, Jan. 8, 1983

FIRST DOWNS

Fewest First Downs Allowed, Game

- *6 vs. New York Giants, Dec. 31, 1961
- 8 vs. Bos. Redskins at New York, Dec. 13, 1936
- vs. Cleveland Browns, Jan. 2, 1966
- vs. New York Giants. Dec. 10, 1939 vs. Baltimore Colts, Dec. 26, 1965 vs. Detroit, Dec. 31, 1994

Most First Downs Allowed, Game

- 30 at Arizona, Jan. 10, 2010
- at San Francisco, Jan. 12, 2013
 - vs. St. Louis Cardinals, Jan. 8, 1983

RUSHING

Fewest Yards Allowed, Rushing, Game

- -Λ vs. Detroit, Dec. 31, 1994 (15 att.)
- vs. Atlanta, Dec. 31, 1995 (10 att.)
- vs. Seattle, Jan. 12, 2008 (18 att.)
- 31 vs. New York Giants, Dec. 31, 1961 (14 att.)

Most Yards Allowed, Rushing, Game

- at San Francisco, Jan. 12, 2013 (43 att.)
- at Chicago Bears, Dec. 14, 1941 (48 att.)
- vs. Atlanta, Jan. 4, 2003 (44 att.)

PASSING

Fewest Opponent Passes Attempted, Game

- at Chicago Bears, Dec. 14, 1941 12
 - vs. Baltimore Colts, Dec. 26, 1965
 - at Washington, Dec. 24, 1972
- 15 at New York Giants, Dec. 11, 1938

Most Opponent Passes Attempted, Game

- at San Francisco, Jan. 6, 1996 (32 comp.)
- vs. Atlanta, Dec. 31, 1995 (30 comp.)
- 51 vs. St. Louis Cardinals, Jan. 8, 1983 (32 comp.)

Fewest Opponent Passes Completed, Game

- at Chicago Bears, Dec. 14, 1941
- vs. Baltimore Colts, Dec. 26, 1965
- vs. Boston Redskins at New York, Dec. 13, 1936 at Washington, Dec. 24, 1972
 - at New York Giants, Dec. 11, 1938
- at New York Giants, Dec. 17, 1944
- vs. Cleveland Browns, Jan. 2, 1966

Most Opponent Passes Completed, Game

- vs. St. Louis Cardinals, Jan. 8, 1983 (51 att.) at San Francisco, Jan. 6, 1996 (65 att.)
- vs. Atlanta, Dec. 31, 1995 (54 att.)
- at Arizona, Jan. 10, 2010 (33 att.)

Fewest Opponent Net Yards, Passing, Game

- vs. Baltimore Colts, Dec, 26, 1965
- at Chicago Bears, Dec. 14, 1941 48
- vs. Bos. Redskins at New York, Dec. 13, 1936 91

Most Opponent Net Yards, Passing, Game

- at Arizona, Jan. 10, 2010 375
- 347 vs. St. Louis Cardinals, Jan. 8, 1983
- vs. Atlanta, Dec. 31, 1995

Most Opponent Touchdown Passes, Game at Arizona, Jan. 10, 2010

- vs. Minnesota, Jan. 9, 2005
- at Dallas Cowboys, Jan. 16, 1994 at San Francisco, Jan. 3, 1999
- - vs. New York Giants, Jan. 15, 2012
- * NFI Record # Super Bowl Record

5

** Shares NEL Record ## Shares Super Bowl Record

BEST POSTSEASON RECORDS, VS. ONE TEAM (MINIMUM FOUR GAMES)

Team	Opponent	W	L	Pct	<u>Last Meeting</u>	Team	Opponent	W	L	Pct	<u>Last Meeting</u>
Pit.	BalC/Ind.	5	0	1.000	2005 AFC Divisional	Pit.	HouO/Ten.	3	1	.750	2002 AFC Divisional
Oak.	HouO/Ten.	4	0	1.000	2002 AFC Championship	SF	Was.	3	1	.750	1992 NFC Divisional
SF	Min.	4	1	.800	1997 NFC Divisional	DalC	SF	5	2	.714	1994 NFC Championship
DalC	Phi.	3	1	.750	2009 NFC Wild Card	DalC	GB	4	2	.667	1995 NFC Divisional
Det.	CleB	3	1	.750	1957 NFL Championship	DalC	Min.	4	2	.667	1999 NFC Wild Card
HouO/T	en. SD	3	1	.750	2007 AFC Wild Card	GB	SF	4	2	.667	2012 NFC Divisional
Oak.	Mia.	3	1	.750	2000 AFC Divisional	Min.	LA/StLR	4	2	.667	1999 NFC Divisional
NE	Jax	3	1	.750	2007 AFC Divisional	ChiB	NYG	5	3	.625	1990 NFC Divisional
NE	Pit.	3	1	.750	2004 AFC Championship						

Most Opponent Passes Intercepted

- vs. New York Giants. Dec. 10, 1939
- at New York Giants, Dec. 17, 1944
- vs. New York Giants, Dec. 31, 1961
- vs. New England, Jan. 26, 1997
- vs. San Francisco, Jan. 4, 1997

SCORING

Most Points Allowed, Game

- at Arizona, Jan. 10, 2010 (51-45) 51
- at St. Louis Rams, Jan. 20, 2002 (45-17) at San Francisco, Jan. 12, 2013 (45-31)
- at Dallas Cowboys, Jan. 14, 1996 (38-27)

Fewest Points Allowed, Game

- vs. New York Giants, Dec. 10, 1939 vs. New York Giants, Dec. 31, 1961
- vs. Boston Redskins at New York, Dec. 13, 1936
- at New York Giants, Dec. 17, 1944 at New York Giants, Dec. 30, 1962 vs. Los Angeles Rams, Dec. 23, 1967 vs. Tampa Bay, Jan. 4, 1998

Opponent Largest Margin of Victory

- at St. Louis Rams, Jan. 20, 2002 (45-17)
- at Dallas Cowboys, Jan. 8, 1995 (35-9)
- 20 vs. Atlanta, Jan. 4, 2003 (27-7)

Most Opponent Touchdowns Scored, Game

- at Arizona, Jan. 10, 2010
- 6 at St. Louis Rams, Jan. 20, 2002 at San Francisco, Jan. 12, 2013
- at Dallas Cowboys, Jan. 8, 1995
- at Dallas Cowboys, Jan. 14, 1996 at Chicago Bears, Dec. 14, 1941
- at Dallas Cowboys, Jan. 16, 1983 vs. Denver, Jan. 25, 1998
 - vs. Minnesota, Jan. 9, 2005

vs. New York Giants, Jan. 15, 2012 Most Opponent Field Goals Scored, Game

- at Washington, Dec. 24, 1972
 - at Dallas Cowboys, Jan. 16, 1983 at San Francisco, Jan. 3, 1999
 - vs. New York Giants, Jan. 20, 2008
- vs. New York Giants, Jan. 15, 2012
- 10 times

Most Opponent (One-Point) Points After TD, Game

- at St. Louis Rams, Jan. 20, 2002 6 at Arizona, Jan. 10, 2010
 - at San Francisco, Jan. 12, 2013
 - at Dallas Cowboys, Jan. 8, 1995
 - at Dallas Cowboys, Jan. 14, 1996
 - at Dallas Cowboys, Jan. 16, 1983 vs. Denver, Jan. 25, 1998
 - vs. Minnesota, Jan. 9, 2005 vs. New York Giants, Jan. 15, 2012

Most Safeties, Game

vs. Detroit, Dec. 31, 1994

PUNTING

Most Opponent Punts, Game

- vs. Boston Redskins at New York, Dec. 13, 1936
 - at New York Giants, Dec. 17, 1944
 - at New York Giants, Dec. 11, 1938
 - vs. Baltimore Colts, Dec. 26, 1965 vs. Dallas Cowboys, Dec. 31, 1967
 - vs. Detroit, Dec. 31, 1994
 - vs. New England, Jan. 26, 1997
- at New York Giants, Dec. 30, 1962 vs. Kansas City, Jan. 15, 1967 at Philadelphia, Jan. 11, 2004

- Fewest Opponent Punts, Game
 - * * n vs. St. Louis Cardinals, Jan. 8, 1983
 - at Arizona, Jan. 10, 2010
 - vs. New York Giants, Jan. 15, 2012
 - at Detroit, Jan. 8, 1994
 - at Dallas Cowboys, Jan. 16, 1994 at San Francisco, Jan. 3, 1999
 - vs. Pittsburgh, Feb. 6, 2011 at San Francisco, Jan. 12, 2013

Opponent Highest Gross Average (4 punts), Game

- 49 60 vs. Minnesota, Jan. 5, 2013
- 46.60 vs. Cleveland Browns, Jan. 2, 1966
- 46.50 at Washington, Dec. 24, 1972

PUNT RETURNS

Most Opponent Punt Returns, Game

- vs. Baltimore Colts, Dec. 26, 1965 5
- vs. Boston Redskins at New York, Dec. 13, 1936
- vs. New England, Jan. 26, 1997 at Philadelphia, Jan. 11, 2004
 - vs. New York Giants, Jan. 20, 2008

Most Yards, Opponent Punt Returns, Game

- at Chicago Bears, Dec. 14, 1941 (3 returns)
 - vs. Bos. Redskins at New York, Dec. 13, 1936 (4 returns)
- at Philadelphia, Jan. 9, 2011 (4 returns) 38

KICKOFF RETURNS

Most Opponent Kickoff Returns, Game

- 8 at Atlanta, Jan. 15, 2011 (232 yds.)
- vs. Oakland, Jan. 14, 1968 (127 yds.)
 - vs. St. Louis Cardinals, Jan. 8, 1983 (178 yds.)
 - vs. Carolina, Jan. 12, 1997 (86 yds.)
 - vs. Seattle, Jan. 4, 2004 (98 yds.)
 - vs. Seattle, Jan. 12, 2008 (105 yds.)
- vs. New York Giants, Dec. 31, 1961 (119 yds.)
 - at Dallas Cowboys, Jan. 1, 1967 (153 yds.) vs. Kansas City, Jan. 15, 1967 (130 vds.)
 - vs. Atlanta, Dec. 31, 1995 (107 yds.)
 - vs. New England, Jan. 26, 1997 (135 yds.)
 - at San Francisco, Jan. 3, 1999 (128 vds.)
 - vs. San Francisco, Jan. 13, 2002 (112 yds.)

Most Yards, Opponent Kickoff Returns, Game

- vs. Detroit, Dec. 31, 1994 (5 returns)
- vs. St. Louis Cardinals, Jan. 8, 1983 (7 returns)
- 173 at Dallas Cowboys, Jan. 16, 1983 (5 returns)

SACKS

Most Sacks, Game (Since 1963)

- 8 at Philadelphia, Jan. 11, 2004
- vs. Kansas City, Jan. 15, 1967
 - vs. Los Angeles Rams, Dec. 23, 1967 vs. St. Louis Cardinals, Jan. 8, 1983
 - vs. New England Patriots, Jan. 26, 1997
 - at Atlanta, Jan. 15, 2011

PENALTIES

Most Opponent Penalties, Game at Chicago Bears, Dec. 14, 1941

- at New York Giants, Dec. 17, 1944 11
- 8 at San Francisco, Jan. 6, 1996
- at San Francisco, Jan. 12, 2013

Fewest Opponent Penalties, Game

- at Philadelphia, Dec. 26, 1960 *0
- at New York Giants, Dec. 11, 1938 vs. New England, Jan. 26, 1997 vs. Seattle, Jan. 4, 2004
- Nine times
- * NEL Record
- ** Shares NFL Record
- # Super Bowl Record
- ## Shares Super Bowl Record

PACKERS IN THE PRO FOOTBALL HALL OF FAME

The Green Bay Packers have 22 individuals in the Pro Football Hall of Fame in Canton, Ohio, including Class of 2013 inductee Dave Robinson. The Packers' total is second only to that of the Chicago Bears, who have 27 enshrinees. The Pittsburgh Steelers (20) are next, followed by the Washington Redskins (19) and New York Giants (18).

In addition, five other players who played briefly for Green Bay – defensive end Len Ford, linebacker Ted Hendricks, guard/coach Walt Kiesling, kicker Jan Stenerud and safety Emlen Tunnell – have their busts displayed in the Hall of Fame. Biographies of the Packers' 22 HOF players follow:



1963 — EARL L. (CURLY) LAMBEAU

Founder, Player, Head Coach, Vice President (1919-49)

Founded Packers in 1919 and served as team's only head coach through 1949 season. Also played halfback from '19 through '29, a period during which he pioneered forward pass in professional footbal. Led Packers to six world championships and is one of only eight coaches to record more than 200 coaching victories in the NFL (others are Don Shula, George Halas, Tom Landry, Chuck Noll, Marty Schottenheimer, Dan Reeves and Bill Belichick). Had coaching record of 212-106-21 (.667) with Packers. Also coached Chicago Cardinals (1950-51) and Washington Redskins (1952-53). Born April 9, 1898, in Green Bay. Died June 1, 1965, at age of 67. Lambeau Field named in his honor, Sept. 11, 1965.



Tackle (1929-33, 1935)

Also played for New York Giants, Pittsburgh Pirates. A legendary athlete, he was one of pro football's first genuine giants — a massive 6-foot-5, 250-pounder who was a devastating blocker on offense and relentless pursuer on defense as a premier, two-way performer. Was an official NFL All-Pro choice in each of first three years (1931, '32, '33) such selections were made. Selected to NFL's All-50-Year Team in 1970 and to All-Time Two-Way Team in 1994. Played college football three years at Centenary College in Louisiana and one final season at Geneva in Pennsylvania. Born Oct. 31, 1900, in Keytesville, Mo. Died Oct. 17, 1977, at age of 76.



1963 — DON HUTSON

End/Defensive Back (1935-45)

Made eighth-most touchdown receptions (99) in pro football history, an all-time NFL record until broken by Steve Largent in 1989. Credited with inventing pass patterns, he led league in receiving eight years and in scoring five seasons, both also lifetime marks. Also played defensive back and placekicked. Named to NFL's All-50-Year Team in 1970, later was selected to league's 75th Anniversary and All-Time Two-Way teams in 1994. Also holds league record for most points scored in one quarter (29). Played collegiately at Alabama. Named to four Pro Bowls. Born Jan. 31, 1913, in Pine Bluff, Ark. Died June 26, 1997, at age of 84.

1963 — JOHNNY (BLOOD) McNALLY

Halfback (1929-33, 1935-36)

Also played for Milwaukee Badgers, Duluth Eskimos, Pottsville Maroons, Pittsburgh Pirates. An elusive runner and gifted pass receiver, he played a major role in Packers' drive to first three championships in 1929, '30 and '31. Also helped Packers win a fourth world title in '36. Going into 2013 season, still held 26th place in Packers lifetime scoring, over seven decades after departing Green Bay scene, with 230 points. Collegiate star at St. John's (Minn.). Born Nov. 27, 1903, in New Richmond, Wis. Died Nov. 28, 1985, at age of 82.





1964 — CLARKE HINKLE

Fullback (1932-41)

A member of the official NFL All-Pro team four times (1936, '37, '38, '41). Incredibly versatile, he was a tough, bruising runner, fine blocker, good receiver and excellent placekicker, as well as a shrewd, hard-hitting linebacker. Seventh-ranked rusher in Packers' history entering 2013 season with 3,860 yards on 1,171 carries. Was selected to NFL's All-Time Two-Way Team in 1994. Played college football at Bucknell. Named to three Pro Bowls. Born April 10, 1909, in Toronto, Ohio. Died Nov. 9, 1988, at age of 79.

PRIMARY HALL OF FAMERS, BY FRANCI	HISE		
Chicago Bears/Staleys.	27	Dallas Cowboys	14
Green Bay Packers	22	Detroit Lions/Portsmouth Spartans	14
Pittsburgh Steelers/Pirates	20	Oakland/Los Angeles Raiders	13
New York Giants	19	San Francisco 49ers	13
Washington/Boston Redskins/Boston Braves	19	Minnesota Vikings	12
Cleveland Browns	16	Arizona/Phoenix/St. Louis/Chicago Cardinals	11
St. Louis/Los Angeles/Cleveland Rams	15	Indianapolis/Baltimore Colts	11

PRO HALL OF FAME

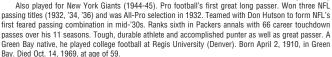
1964 — MIKE MICHALSKE Guard (1929-35, 1937)



Also played for New York football Yankees (1927-28) before joining Packers. Rated one of game's greatest guards during pro football's "two-way" era. Two-time official NFL All-Pro selection (1931 and 1935). A true 60-minute player, he was known as "Iron Mike" because of his great stamina and durabiv. Best asset was exceptional quickness, which made him equally effective on both offense and defense. Played college football at Penn State. Born April 24, 1903, in Cleveland. Died Oct. 26, 1983, at age of 80.

1966 — ARNIE HERBER

Quarterback (1930-40)





1971 — VINCE LOMBARDI

Head Coach and General Manager (1959-67), General Manager (1968)

Also assistant coach for New York Giants (1954-58) and head coach of Washington Redskins (1969). Directed Packers to five NFL championships in seven years (1961-62 and 1965-66-67), a few without parallel in pro football history. His 1966 and 1967 teams also made history by winning first two Super Bowls. Packers won nine of 10 playoff games, the last nine in consecutive fashion. Under his leadership, Green Bay compiled a 98-30-4 record, a glittering .766 winning percentage, as he never had a losing season. A guard, played his college football at Fordham, where he was one of the legendary "Seven Blocks of Granite." Born June 11, 1913, in Brooklyn, N.Y. Died Sept. 3, 1970, at age of 57.



Halfback (1941-44, 1946-52)

Became only the third 1,000-yard rusher in pro football history when he gained 1,052 yards in 1949. Still ranks as No. 4 ground gainer in Packers annals entering 2013 season with 4,197 yards on 1,025 attempts, a 4.1-yard average. A durable, all-purpose halfback, he was an accomplished blocker, capable passer and good receiver, in addition to being a highly effective kick returner. Also played defensive back during early years of his career. Played college football at Gonzaga, where he acquired nickname "Grey Ghost." Served Packers organization longer than any person in history, 59 years, including tenures on the executive committee and board of directors. Born May 5, 1919, in Chicago. Died Nov. 29, 2003, at age of 84.





1976 — JIM TAYLOR

Fullback (1958-66)

Also played for New Orleans Saints (1967). Rushed for more than 1,000 yards five straight seasons (1960-64). Had ranked among NFL's top 20 rushers, with 8,597 yards over his 10 seasons, until displaced in 2003. Is Packers' second all-time leading ground gainer with 8,207 yards to his credit during his nine seasons in Green Bay. Had 26 career 100-yard rushing games, all in a Packers uniform (second most in team history). Played his college football at LSU. Named to five Pro Bowls. Born Sept. 20, 1935, in Baton Rouge, La.

PACKERS HALL OF FAME, GREEN BAY

The Packers Hall of Fame, which now has a new and expanded home in the Lambeau Field Atrium, owns a unique place in the history of professional football. Now in its 37th year, it was the first permanent hall of fame devoted to one team.

Founded by William L. Brault, a local loyalist and restaurateur with a deep appreciation for Packers history and tradition, as well as the intriguing vision for a team museum. Although established in 1967, it was formally dedicated on April 3, 1976, by then-President Gerald R. Ford. On Sept. 4, 2003, Bart Starr and Ron Wolf rededicated the Packers Hall of Fame, which moved into the Lambeau Field Atrium complete with a new design complemented by a variety of additional, state-of-the-art exhibits.

To date, 148 individuals — players, coaches and contributors — have been enshrined, including Mike Holmgren, who was inducted during a ceremony in July 2012.

For the record, the Hall of Fame was informally launched by Brault in 1967 as a series of exhibits displayed in the concourse of the Brown County Veterans Memorial Arena — exhibits that had to be removed each autumn to make room for the Green Bay Bobcats hockey team and its schedule. The annual induction banquets were subsequently launched in 1970 but the "Hall" did not become a permanent, year-round entity until 1976.

The **Green Bay Packers Hall of Fame, Inc.**, is a corporation separate from the football team, organized and operated for purposes permitted for tax-exempt status under 501 (c)(3) of the Internal Revenue Code of 1986. All revenue is dedicated and invested only for such purposes. Donation of memorabilia is tax-deductible.



1977 — FORREST GREGG

Tackle (1956, 1958-70)

Also played for Dallas Cowboys (1971). Drafted in the second round (20th overall) in 1956. Was named All-Pro eight times (including All-Pro at both guard and tackle in 1965) and nine times to the Pro Bowl. Called by Vince Lombardi "the finest player I ever coached." Voted to NFL's 75th Anniversary Team in 1994. Held the Packers record for durability with 187 consecutive games played, until surpassed by Brett Favre in 2003. Head coach of Green Bay Packers, 1984-87. Also served as head coach of Cleveland Browns (1975-77) and Cincinnati Bengals (1980-83). Played college football at SMU. Born Oct. 18, 1933, in Birthright, Texas.

1977 — BART STARR

Quarterback (1956-71)

Drafted in 17th round in 1956. Became the winningest quarterback in football, directing the Packers to six Western Division titles and five world titles, including two Super Bowl victories, and earning MVP honors in Super Bowls I and II. Led the league in passing in 1962, 1964 and 1966, and was named to the Pro Bowl four times. Held Packers career record for most games played (196) until surpassed by Brett Favre in 2004. In 1972 he coached Packers' quarterbacks. Head coach of Green Bay Packers, 1975-83. He played college football at Alabama. Born Jan. 9, 1934, in Montgomery, Ala.



1978 — RAY NITSCHKE Linebacker (1958-72)

Drafted in third round in 1958 after playing fullback at Illinois. Most Valuable Player in 1962 NFL title game vs. N.Y. Giants. Named to the NFL's All-50-Year and 75th Anniversary teams. All-Pro in 1964, 1965 and 1966; Pro Bowl selection in 1964. Played in fourth-most games (190) in Packers history. Had 25 career interceptions. Born Dec. 29, 1936, in Elmwood Park, Ill. Died March 8, 1998, at age of 61.



Also played for Dallas Cowboys (1970-72). Packers' No. 1 draft choice (Michigan State) in 1961. Five-time All-Pro at cornerback. Played in five Pro Bowls, four of first six Super Bowls (two with Green Bay, two with Dallas). Had 48 career interceptions (39 with Packers); ran seven back for TDs (second in Green Bay history), including three in 1965. Born June 8, 1939, in Philadelphia.



1981 — WILLIE DAVIS

Defensive End (1960-69)

Also played for Cleveland (1958-59). A 15th-round draft choice, he came to Packers from Browns in 1960 trade. Became one of premier pass rushers in pro football history, earning All-Pro honors five times and selection to Pro Rowl five times. Holds all-time Packers record for career fumble recoveries (21). Helped Packers win five NFL titles during 1960s. Played college football at Grambling. Served on Packers' board of directors from 1994-2005. Born July 24, 1934, in Lisbon, La.



1981 — JIM RINGO

Center (1953-63)

Also played for Philadelphia (1964-67). Seventh-round draft choice out of Syracuse in 1953. Went on to earn All-Pro honors eight times, seven with the Packers, and played in 10 Pro Bowls, seven with the Packers. Highly durable performer, once held NFL record for most consecutive games played (183), including 126 with Green Bay. Helped Packers win back-to-back NFL titles in 1961-62. Traded to Eagles in 1964. Born Nov. 21, 1931, in Orange, N.J. Died Nov. 19, 2007, at age of 75.



1986 — PAUL HORNUNG Halfback (1957-62, 1964-66)



One of the most versatile players in pro football history, he won NFL scoring title three consecutive vears (1959-60-61), setting league record of 176 points in 1960 (which stood 46 years until broken by LaDainian Tomlinson in 2006). Also shares second-highest single-game NFL playoff scoring record, 19 points. All-Pro selection two times and named to Pro Bowl twice. Averaged 4.2 yards per rush, caught 130 passes and kicked 66 field goals during nine-year career. Fifth-ranked scorer in Packers history entering 2013 season with 760 points. Bonus choice (first player selected overall) in 1957 NFL Draft. Played college football at Notre Dame, winning Heisman Trophy in 1956 (only player ever to win Heisman on a team with a losing record). Born Dec. 23, 1935, in Louisville, Ky.

1989 — WILLIE WOOD

Safety (1960-71)

Sent postcards to several NFL teams asking for a tryout coming out of USC in 1960. Went on to become recognized as a premier free safety, winning All-Pro honors nine straight years beginning in 1962. A Pro Bowl selection eight times, he also played in six NFL championship games, helping Packers win five titles. Starting free safety for Green Bay in Super Bowls I and II, broke open a close contest in third quarter of Super Bowl I, intercepting a Len Dawson pass and returning it 50 yards to the Chiefs' 5. Had 48 career interceptions. Won NFL title in 1962 with nine thefts. Also captured league punt-return crown in 1961 with 16.1-yard average. One of only 15 non-drafted free agents to make Hall of Fame. Born Dec. 23, 1936, in Washington, D.C.





1995 — HENRY JORDAN

Defensive Tackle (1959-69)

Also played for Cleveland (1957-58). Originally a fifth-round draft choice of Browns, came to Green Bay in 1959 trade. Named All-Pro five straight seasons (1960-64), he also was selected to play in the Pro Bowl four times. One of team's more colorful personalities, missed only two games in his first 12 seasons. Played in seven NFL title games (including 1957 with Cleveland), plus first two Super Bowls. Had 3.5 sacks in 1967 Western Conference championship win over Rams. Played college football at Virginia. Born Jan. 26, 1935, in Emporia, Va. Died Feb. 21, 1977, at age of 42.

2003 — JAMES LOFTON

Wide Receiver (1978-86)
Also played for L.A. Raiders (1987-88), Buffalo (1989-92), L.A. Rams (1993) and Philadelphia (1993).
First Packers Hall of Famer without direct ties to either Curly Lambeau or Vince Lombardi. Made 530 catches in a Packers uniform (third in club annals), and ranks second in franchise history with 9,656 receiving yards. Selected by Green Bay in first round (sixth player overall) of 1978 NFL Draft. A deepthreat receiver, possessed both speed and great hands. Recorded more than 50 receptions in a season nine times. First NFL player to score a touchdown in 1970s, 1980s and 1990s. In 16 seasons, caught 764 passes for 14,004 yards – an NFL yardage record at the time of his retirement. Named All-Pro four





2006 - REGGIE WHITE

Defensive End (1993-98)

times (twice with Packers) and All-NFC three times (all with Packers). Selected to play in eight Pro Bowls,

including his first seven years with Green Bay. Born July 5, 1956, in Fort Ord, Calif.

Also played for Philadelphia Eagles (1985-92) and Carolina Panthers (2000). In 15 NFL seasons, played 232 games. Nicknamed "Minister of Defense" while playing at the University of Tennessee, where he was a consensus All-American. After two seasons with the Memphis Showboats (USFL), selected by Eagles in first round (fourth overall) of 1984 Supplemental Draft. During eight seasons with Philadelphia, recorded more sacks (124) than games played (121). A landmark free agent, signed with Green Bay in 1993 and went on to post a then-franchise-record 68.5 sacks. At the time of retirement, his 198 sacks were an NFL record, as were his 12 seasons with 10-plus sacks. Only player to record 10 sacks in nine consecutive seasons. Was important contributor to Packers' two Super Bowl berths, adding a Super Bowl-record three sacks in XXXI victory over New England. NFL Defensive Player of the Year in 1987 and 1998. Elected to 13 straight Pro Bowls. Named All-Pro 13 of 15 seasons, including 10 as first-team selection. Born Dec. 19, 1961, in Chattanooga, Tenn. Died Dec. 26, 2004, at age of 43.

2013 — DAVE ROBINSON

Linebacker (1963-72)

Also played for Washington (1973-74). Drafted in the first round (14th overall) in 1963. Named to the NFL's All-Decade team of the 1960s. All-Pro in 1967 and 1969; Pro Bowl selection in 1966-67 and 1969. Started on teams that won three consecutive NFL championships (1965-67) and two straight Super Bowls (I and II). Played in 127 regular-season games during his 10 seasons with Green Bay and registered 21 interceptions (tied for No. 3 in franchise history). His 12 interceptions from 1965-67 were the most in the league among linebackers. He played college football at Penn State University. Born May 3, 1941, in Mount Holly Township, N.J.



OTHERS IN PRO HALL OF FAME WHO PLAYED FOR GREEN BAY



Len Ford 1976



Ted Hendricks



Walt Kiesling 1966



Jan Stenerud



Emlen Tunnell

PACKERS HALL OF FAME

INDUCTED FALL 1970

Bernard "Boob" Darling, C, 1927-31 Curly Lambeau, B-Coach, 1919-49 Lavvie Dilweg, E, 1927-34 Verne Lewellen, B, 1924-32 Jug Earp, C, 1922-32 Johnny (Blood) McNally, B, 1929-33, 1935-36 Cal Hubbard, T, 1929-33, 1935 Mike Michalske, G, 1929-35, 1937

1971

(No inductions)

INDUCTED JANUARY 1972 Hank Bruder, G, 1931-39 Don Hutson, E-DB, 1935-45 Milt Gantenbein, E, 1931-40 Cecil Isbell, B, 1938-42 Chas. "Buckets" Goldenberg, G-B, 1933-45 Joe Laws, B, 1934-45 Arnie Herber, B, 1930-40 Russ Letlow, G, 1936-42, 1946 Clarke Hinkle, B, 1932-41 George Svendsen, C-LB, 1935-37, 1940-41

INDUCTED JANUARY 1973

Charley Brock, C-LB, 1939-47 Bob Monnett, B, 1933-38 Tony Canadeo, B, 1941-44, 1946-52 Buford "Baby" Ray, T, 1938-48 Larry Craig, B-E, 1939-49 Andy Uram, HB, 1938-43 Bob Forte, B, 1946-53 Dick Wildung, T, 1946-51, 1953 Ted Fritsch, B, 1942-50 H.L. "Whitey" Woodin, G, 1922-31

INDUCTED JANUARY 1974

Al Carmichael, RB-KR, 1953-58 Dave Hanner, DT, 1952-64 Fred Cone, FB-K, 1951-57 Billy Howton, E, 1952-58 Bobby Dillon, DB, 1952-59 John Martinkovic, E, 1951-56 Howie Ferguson, FB, 1953-58 Jim Ringo, C, 1953-63 Bill Forester, LB, 1953-63 Tobin Rote, QB, 1950-56

INDUCTED JANUARY 1975

Don Chandler, K, 1965-67 Ron Kramer, TE, 1957, 1959-64 Willie Davis, DE, 1960-69 Vince Lombardi, Coach-GM, 1959-68 Paul Hornung, HB-K, 1957-62, 1964-66 Max McGee, E, 1954, 1957-67 Henry Jordan, DT, 1959-69 Jim Taylor, FB, 1958-66 Jerry Kramer, G, 1958-68 Fred "Fuzzy" Thurston, G, 1959-67

INDUCTED JANUARY 1976 Joseph "Red" Dunn, B, 1927-31 Bob Skoronski, T, 1956, 1959-68 Hank Gremminger, DB, 1956-65 Jesse Whittenton, DB, 1958-64 Gary Knafelc, E, 1954-62

Carl "Bud" Jorgensen, Trainer, 1924-70 **INDUCTED JANUARY 1977**

Howard "Cub" Buck, T, 1921-25 Bart Starr, QB, 1956-71 Forrest Gregg, T, 1956, 1958-70 A.B. Turnbull, President, 1923-27 Charlie Mathys, B, 1922-26 Willie Wood, S, 1960-71

INDUCTED FEBRUARY 1978

Boyd Dowler, WR, 1959-69 Paul "Tiny" Engebretsen, G, 1934-41 Lon Evans, G, 1933-37 Ray Nitschke, LB, 1958-72 George Calhoun, Pub. Dir., 1919-46

INDUCTED FEBRUARY 1979 Nate Barragar, C, 1931-32, 1934-35 Carroll Dale, E, 1965-72 Elijah Pitts, RB, 1961-69, 1971 Pete Tinsley, G-LB, 1938-39, 1941-45 Dominic Olejniczak, President, 1958-82 (No inductions)

INDUCTED FEBRUARY 1981 Herb Adderley, CB, 1961-69 Ken Bowman, C, 1964-73 Chester "Swede" Johnston, 1931, 1934-38 Lee H. Joannes, President, 1930-47

INDUCTED FEBRUARY 1982 Lou Brock 1940-45

Gale Gillingham, G, 1966-74, 1976 Dave Robinson, LB, 1963-72 Jack Vainisi, Scout, 1950-60

INDUCTED FEBRUARY 1983 Donny Anderson, RB, 1966-71 Fred Carr, LB, 1968-77 Contributor, Fred Leicht

INDUCTED FEBRUARY 1984

John Brockington, RB, 1971-77 Dan Currie, LB, 1958-64 Ed Jankowski, B, 1937-41 Carl Mulleneaux, E, 1938-41, 1945-46 Contributor, F.N. Trowbridge Sr.

INDUCTED FEBRUARY 1985 Phil Bengtson, Coach-G.M., 1959-70 Bob Jeter, DB, 1963-70

Earl "Bud" Svendsen, C-LB, 1937, 1939 **INDUCTED FEBRUARY 1986** Lee Roy Caffey, LB, 1964-69 Irv Comp, B, 1943-49 Contributor, Wilner Burke, 1938-81

INDUCTED MARCH 1987 Chester Marcol, K, 1972-80 Deral Teteak, LB-G, 1952-56 Contributor, Dr. E.S. Brusky, 1962-90

INDUCTED FEBRUARY 1988 Lionel Aldridge, DE, 1963-71 Bob Mann, E, 1950-54

Contributor, Jerry Atkinson

INDUCTED FEBRUARY 1989 Zeke Bratkowski, QB, 1963-68, 1971 Ron Kostelnik, DT, 1961-68

1990

(No inductions)

INDUCTED FEBRUARY 1991 Harry Jacunski, E, 1939-44 Jan Stenerud, K, 1980-83 Contributor, Gerald L. Clifford

INDUCTED FEBRUARY 1992 Lynn Dickey, QB, 1976-77, 1979-85 Larry McCarren, C, 1973-84 Contributor, Al Schneider

INDUCTED MARCH 1993 Willie Buchanon, CB, 1972-78 Johnnie Gray, S, 1975-83 Contributor, Art Daley

INDUCTED MARCH 1994 Paul Coffman, TE, 1978-85 Gerry Ellis, FB, 1980-86 Contributor, Dr. W. Webber Kelly

INDUCTED MARCH 1995 HOF Founder, William Brault

INDUCTED MARCH 1996 John Anderson, LB, 1978-89 Contributor, Lee Remmel

INDUCTED MARCH 1997 John "Red" Cochran, Coach-Scout,

1959-66, 1971-2004 Ezra Johnson, DE, 1977-87 Travis Williams, RB-KR, 1967-70

INDUCTED MARCH 1998

Ken Ellis, CB, 1970-75 Mark Murphy, S, 1980-85, 1987-91 Hon. Robert J. Parins, President, 1982-89

INDUCTED MARCH 1999 James Lofton, WR, 1978-86 Contributor, Tom Miller

INDUCTED JULY 2000 Ron Wolf, Exec. V.P.-G.M., 1991-2001

INDUCTED JULY 2001 Johnny Holland, LB, 1987-93 Contributor, Ray Scott

INDUCTED JULY 2002 Sterling Sharpe, WR, 1988-94 Contributor, Vernon Biever

INDUCTED JULY 2003 Mike Douglass, LB, 1978-85 Contributor, Jim Irwin

INDUCTED JULY 2004 Bob Harlan, President & CEO, 1989-2007

INDUCTED JULY 2005 Edgar Bennett, RB, 1992-96 Don Majkowski, QB, 1987-92

INDUCTED JULY 2006 Reggie White, DE, 1993-98

INDUCTED JULY 2007 Robert Brooks, WR, 1992-98 LeRoy Butler, CB/S, 1990-2001

INDUCTED JULY 2008 Gilbert Brown, DT, 1993-99, 2001-03 Frank Winters, C/G, 1992-2002 Contributor, Al Treml

INDUCTED JULY 2009 Antonio Freeman, WR, 1995-2001, 2003 Dorsey Levens, RB, 1994-2001

INDUCTED JULY 2010 Mark Chmura, TE, 1992-99 Marv Fleming, TE, 1963-69 Greg Koch, T, 1977-85

INDUCTED JULY 2011 William Henderson, FB, 1995-2006 Marco Rivera, G. 1997-2004 Contributor, Frank Jonet

INDUCTED JULY 2012 Mike Holmgren, Coach, 1992-98

INDUCTED JULY 2013 Kabeer Gbaja-Biamila, DE, 2000-2008 Chris Jacke, K, 1989-1996 Contributor, Emil Fischer



President Gerald Ford (right) and Bart Starr dedicated the Packers Hall of Fame on April 3. 1976.

ALL-PRO SELECTIONS

ALL-TIME ALL-PRO* 1922 — B Curly Lambeau (Halas)

1923 — B Curly Lambeau (Gaz) 1924 — B Curly Lambeau (Gaz)

E Tillie Voss (Gaz)

1925 — G George Abramson (Gaz) B Verne Lewellen (Gaz) T Dick Stahlman (Gaz)

B Verne Lewellen (Gaz) B Cully Lidberg (Eye)

1927 — E Lavvie Dilweg (Gaz, Smi)

B Verne Lewellen (Gaz, Smi) 1928 — T Roger Ashmore (Smi) E Lavvie Dilweg (Gaz, Smi) B Eddie Kotal (Gaz, Smi) B Verne Lewellen (Gaz, Smi)

1929 — B Johnny (Blood) McNally (Gaz) E Lavvie Dilweg (Gaz, Eye, Smi) C Jug Earp (Gaz) T Cal Hubbard (Smi, Eye) T Bill Kern (Gaz) B Verne Lewellen (Gaz, Eye, Smi)

G Mike Michalske (Gaz, Eye, Smi) 1930 — B Johnny (Blood) McNally (Eye) E Lavvie Dilweg (Gaz, Eye)

B Red Dunn (Gaz, Eye) T Bill Kern (Gaz) G Mike Michalske (Gaz, Eye)

E Tom Nash (Gaz, Eye)

1931 — C Nate Barragar (Eye, UP) B Johnny (Blood) McNally (NFL, UP, Eye) E Lavvie Dilweg (NFL, UP, Eye) B Red Dunn (NFL, UP)

T Cal Hubbard (NFL, UP) G Mike Michalske (NFL, UP, Eye) B Bo Molenda (NFL)

E Tom Nash (Eye) T Dick Stahlman (Eye, NFL)

C Nate Barragar (NFL, UP, Eye) E Lavvie Dilweg (NFL, UP) B Arnie Herber (NFL, UP, Eye) B Clarke Hinkle (Eye, NFL, UP)

T Cal Hubbard (NFL, UP, Eye) E Tom Nash (UP, Eye) G Joe Zeller (UP)

1933 — E Lavvie Dilweg (UP) B Clarke Hinkle (UP, CN, Gaz) T Cal Hubbard

(NFL, UP, CN, Gaz, Eye)

1934 — C Nate Barragar (NFL) B Clarke Hinkle (UP, Gaz)

G Mike Michalske (Gaz, NFL, CN) 1935 — C Nate Barragar (Gaz) G Lon Evans (NFL)

B Arnie Herber (Eye, NFL, Gaz) B Clarke Hinkle (UP)

E Don Hutson (NFL, UP) G Mike Michalske

(NFL, Gaz, CN, UP) B George Sauer (Gaz)

T Ade Schwammel (UP) 1936 — G Lon Evans (NFL, UP, Eye, CN)

E Milt Gantenbein (UP, CN, NFL, Eye) B Arnie Herber (CN, NFL, Eye) FB Clarke Hinkle (NFL, UP) E Don Hutson (NFL, Eye, UP, CN) T Ade Schwammel (Eye)

T Ernie Smith (NFL, UP) 1937 — G Lon Evans (NFL, NY) E Milt Gantenbein (NFL)

FB Clarke Hinkle (NFL, UP, INS, NY, Eye) E Don Hutson (INS, NY, Eye, NFL, UP)

G Russ Letlow (Eye) T Ernie Smith (NFL, INS, NY)

*-First-Team Recognition in Bold



Hinkle

1938 - E Milt Gantenbein (NFL, UP) FB Clarke Hinkle

(NFL, UP, FW, INS, NY, Eye) E Don Hutson

(NFL, UP, FW, INS, NY) B Cecil Isbell

(NFL, UP, FW, INS, NY) G Russ Letlow

(NFL, FW, INS, Eye, UP, NY) 1939 — B Larry Craig (HA)

G Buckets Goldenberg (HA) B Clarke Hinkle (UP) F Don Hutson

> (NFL, UP, FW, INS, NY, Eye, HA) B Cecil Isbell (INS) G Russ Letlow (NY, Eye, HA)

T Baby Ray (Eye, UP, HA) 1940 — C Charley Brock (Eye) B Clarke Hinkle (INS, NFL, HA)

F Don Hutson (NFL, AP, UP, NY, Eye, HA, INS) B Cecil Isbell (NFL, UP, Eye)

G Russ Letlow (NY, Eye, HA) E Carl Mulleneaux (UP) FB Clarke Hinkle (NFL, AP, NY) 1941 -E Don Hutson

(NFL, AP, UP, NY, Eye, HA) B Cecil Isbell (NFL, AP, UP, NY, Eye, HA)

T Baby Ray (UP, Eye, NY) E Ray Riddick (NFL) C George Svendsen (NFL, UP, Eye)

G Pete Tinsley (AP, NY, HA) 1942 — E Don Hutson (NFL, AP, INS, NY) G Buckets Goldenberg (NFL, AP) B Cecil Isbell (NFL, NY, AP, INS)

1943 — T Chet Adams (HA, AP, NY) C Charley Brock (AP, PFI, HA) B Tony Canadeo (AP, NY, INS, UP, PFI, HA)

E Don Hutson (AP, UP, NY, PFI, INS, HA)

T Baby Ray (PFI, UP, INS, NY) 1944 — C Charley Brock (UP)

E Don Hutson (AP, UP, INS, NY, PFI) T Baby Ray (PFI, UP, INS, NY)

1945 - C Charley Brock (AP, UP, INS, NY, PFI, HA) B Ted Fritsch (UP, HA, INS, NY) E Don Hutson

(AP, UP, NY, PFI, INS, HA) 1946 — C Charley Brock (PFI, UP) FB Ted Fritsch

> (AP, HA, UP, NY, PFI) E Nolan Luhn (PFI)

1947 — DE Larry Craig (PFI, HA) HB Tony Canadeo (UP) FB Walt Schlinkman (HA, UP, PFI) G Dick Wildung (PFI, HA, UP) - HB Tony Canadeo (UP, PFI) T Dick Wildung (NY) 1949 – - HB Tony Canadeo (INS, UP, AP, NY) T Dick Wildung (NY, UP)

1950 - HB Billy Grimes (NY, AP) DT Ed Neal (NY)

C-LB Clay Tonnemaker (UP, NY, AP) 1951 - C Jay Rhodemyre (NY)

1952 — E Billy Howton (NY, AP, UP)

1953 - DB Bobby Dillon (NY) 1954 — DB Bobby Dillon (AP, NY) DE John Martinkovic (NY) LB Clay Tonnemaker (NY, AP, UP)

DB Val Joe Walker (AP) LB Roger Zatkoff (UP, AP)

1955 — DB Bobby Dillon

(AP, UP, NEA, TSN, NY) RB Howie Ferguson (NEA, TSN, AP, UP, NY)

E Billy Howton (NEA, NY) QB Tobin Rote (NEA, AP, NY) LB Roger Zatkoff

(AP, TSN, NEA, NY)
1956 — DB Bobby Dillon

(UP, NEA, NY, AP) E Billy Howton (AP, UP, NEA, NY) QB Tobin Rote (AP, UP, NEA, NY) LB Roger Zatkoff (NEA, NY)

1957 — DB Bobby Dillon (AP, UP, NEA, NY) E Billy Howton (AP, UP, NEA, NY) C Jim Ringo (AP, NEA, UP) 1958 -- DB Bobby Dillon

(AP, UP, NEA, NY) C Jim Ringo (NY, AP, UPI, NEA)

1959 — DB Bobby Dillon (NY) LB Bill Forester (NY) T Forrest Gregg (AP, UPI, NEA) RB Paul Hornung (AP, UPI) C Jim Ringo (AP, UPI, NEA, NY)

NFL ALL-PRO TEAM HISTORY

AP—Associated Press, 1940-present CPF—College & Pro Football Newsweekly, 1987-present

CN—Chicago Daily News, 1933-36 Eye-Collyer's Eye Magazine, 1923-26; Collyer's Eye and The Baseball World Magazine,

FD-Football Digest, 1980-2005 FN-Football News, All-NFC, 1985-2001 FW—Pro Football Writers Association, 1938-

40, 1966-present Gaz-Green Bay Press-Gazette, 1923-31, 1933-35

HA-Chicago Herald-American, 1939-41, 1943, 1945-48

Halas—George Halas, for several newspapers,

HOF-Pro Football Hall of Fame, 1969 INS—International News Service, 1937-40, 1942-45, 1949

NEA—Newspaper Enterprise Association, 1954-92

NFL—Official NFL Recognition, 1931-42 NY—New York Daily News, 1937-61, 1963-69 PFI—Pro Football Illustrated, 1943-48

PFW-Pro Football Weekly, 1968-84, 1986-91 (FW selections, 1992-present) SI-Sports Illustrated, 1981-present

Smi-Wilfrid Smith, for The Chicago Tribune, 1926-29

TSN—The Sporting News, 1948, 1954-81, 1983-present

UP-United Press, 1931-41, 1943-57 UPI-United Press Intern'l, 1958-96 USA-USA Today, 1990s-present

1960 — LB Bill Forester (AP, UPI, NEA, NY) T Forrest Gregg (AP, UPI, NEA, NY) RB Paul Hornung (AP, UPI, NEA, NY) DT Henry Jordan (AP, UPI, NY, NEA)

G Jerry Kramer (AP, UPI, NY) C Jim Ringo (AP, UPI, NEA, NY) RB Jim Taylor (AP, UPI, NEA, NY)

CB Jesse Whittenton (AP, UPI) 1961 — LB Dan Currie (UPI, NEA)

LB Bill Forester (AP, UPI, NY, NEA) T Forrest Gregg (UPI, NY) RB Paul Hornung

(AP. UPI. NY. NEA) DT Henry Jordan (AP, UPI, NEA, NY) G Jerry Kramer (NY) C Jim Ringo (AP, UPI, NEA, NY) QB Bart Starr (NEA, NY) RB Jim Taylor (NEA, UPI, NY) G Fuzzy Thurston (AP, UPI, NEA, NY) CB Jesse Whittenton

(AP, UPI, NEA) 1962 — CB Herb Adderley (AP, UPI, NEA) LB Dan Currie (AP, NEA, UPI) DE Willie Davis (AP, UPI) LB Bill Forester (AP, NEA, UPI) T Forrest Gregg (AP, NEA, UPI) DT Henry Jordan (AP, NEA, UPI) G Jerry Kramer (AP, NEA, UPI) TE Ron Kramer (AP, NEA, UPI) LB Ray Nitschke (AP, NEA) C Jim Ringo (AP, NEA, UPI) QB Bart Starr (AP, NEA, UPI) RB Jim Taylor (AP, NEA, UPI) G Fuzzy Thurston (UPI, AP, NEA)

S Willie Wood (AP, UPI, NEA) 1963 — CB Herb Adderley (AP, UPI, NY) LB Dan Currie (NEA, NY, AP) DE Willie Davis (UPI, NEA, NY) LB Bill Forester (UPI, NEA) T Forrest Gregg (AP, NEA, UPI, NY) DT Henry Jordan

(AP, NEA, UPI, NY) G Jerry Kramer (AP, NEA, UPI, NY) TE Ron Kramer (AP, UPI, NEA, NY) FB Tom Moore (AP) LB Ray Nitschke (NY) C Jim Ringo (AP, NEA, UPI, NY) RB Jim Taylor (AP, UPI, NEA, NY) G Fuzzy Thurston (UPI) S Willie Wood (NEA, UPI)

1964 — CB Herb Adderley (AP, UPI, NEA, NY) DE Willie Davis (AP, NEA, UPI, NY) T Forrest Gregg (AP, NEA, UPI, NY) DT Henry Jordan (AP, UPI, NY) LB Ray Nitschke (AP, UPI, NY) QB Bart Starr (AP) RB Jim Taylor (UPI, NEA, NY) G Fuzzy Thurston (NY) S Willie Wood (AP, NEA, UPI, NY)

1965 — CB Herb Adderley (AP, NEA, UPI, NY) DE Willie Davis (AP. NEA. UPI. NY) T Forrest Gregg (AP, UPI, NY) LB Ray Nitschke (UPI, AP, NY) S Willie Wood (AP, NEA, UPI, NY) 1966 — CB Herb Adderley

(AP, NEA, UPI, FW, NY) LB Lee Roy Caffey (AP, UPI, NY) DE Willie Davis (AP, NEA, UPI, FW, NY) T Forrest Gregg (AP, NEA, UPI, FW, NY)

DT Henry Jordan (AP, UPI, NY) G Jerry Kramer (AP, UPI, FW, NY) LB Ray Nitschke

(AP, NEA, UPI, FW, NY) QB Bart Starr (AP, NEA, UPI, FW, NY)

FIRST-TEAM ALL-NFC

1970 — G Gale Gillingham (AP, UPI, TSN, PFW) S Willie Wood (TSN) G Gale Gillingham (UPI, TSN, PFW)

1971 -

RB John Brockington (AP, UPI, TSN, PFW) RB John Brockington (AP, UPI, TSN)

CB Ken Ellis (AP, UPI) K Chester Marcol (AP, TSN, PFW)

1973 — G Gale Gillingham (PFW) **RB John Brockington** (AP, UPI, TSN, PFW)

CB Ken Ellis (AP, UPI, TSN, PFW) G Gale Gillingham (AP, UPI, TSN) LB Ted Hendricks

(AP, UPI, TSN, PFW) K Chester Marcol (UPI, TSN, PFW)

LB Fred Carr (TSN) RB Terdell Middleton (TSN) 1978

CB Willie Buchanon (AP, UPI, TSN, PFW) — WR James Lofton (UPI, PFW) 1980

1981 — WR James Lofton (UPI, PFW) C Larry McCarren (PFW) WR James Lofton (UPI)

C Larry McCarren (UPI) 1983 TE Paul Coffman (UPI, PFW) 1984 TE Paul Coffman (UPI, PFW)

P Bucky Scribner (UPI) LB Tim Harris (PFW)

WR Sterling Sharpe (UPI, PFW) 1989 LB Tim Harris (UPI, PFW)

WR Sterling Sharpe (UPI, PFW) 1992 S Chuck Cecil (PFW) — WR Sterling Sharpe (UPI, PFW)

DE Reggie White (UPI, PFW) S LeRoy Butler (UPI, PFW) 1994 — LB Bryce Paup (UPI, PFW)

1995 — TE Mark Chmura (PFW) QB Brett Favre (UPI, PFW) DE Reggie White (UPI, PFW)

QB Brett Favre (FW) 1996 -DE Reggie White (FW) S LeRoy Butler (FW) PR Desmond Howard (FW)

S LeRoy Butler (FN) QB Brett Favre (FN)

RB Dorsey Levens (FN) DE Reggie White (FN) S LeRoy Butler (FN) WR Antonio Freeman (FN) DE Reggie White (FN)

2000 K Ryan Longwell (FN) S Darren Sharper (FN) RB Ahman Green (PFW, FN) 2001

2002 QB Brett Favre (PFW) S Darren Sharper (PFW)

QB Brett Favre (PFW) RB Ahman Green (PFW) G Marco Rivera (PFW)

2004 — G Marco Rivera (PFW) - WR Donald Driver (PFW) 2006

DE Aaron Kampman (PFW) QB Brett Favre (PFW) DE Aaron Kampman (PFW)

CB Al Harris (PFW) 2008 S Nick Collins (PFW)

CB Charles Woodson (PFW) CB Charles Woodson (PFW) 2010 — S Nick Collins (PFW)

LB Clay Matthews (PFW) NT B.J. Raji (PFW) C Scott Wells (PFW)

CB Tramon Williams (PFW) LB Clay Matthews (PFW) QB Aaron Rodgers (PFW)

2012 — LB Clay Matthews (PFW) QB Aaron Rodgers (PFW)

FB Jim Taylor (UPI) G Fuzzy Thurston (NY)

S Willie Wood

(AP, NEA, UPI, FW, NY) CB Herb Adderley (AP, NEA, NY) DE Willie Davis (AP, NEA, UPI, NY) T Forrest Gregg (AP, UPI, NY, NEA) DB Bob Jeter (AP, NEA, UPI, NY) DT Henry Jordan (NY)

G Jerry Kramer (AP, UPI, NY, NEA) LB Ray Nitschke (AP, NY)

LB Dave Robinson (AP, NEA, UPI, NY)

S Willie Wood (AP, UPI, NY, NEA)

E Caroll Dale (NEA) G Gale Gillingham (UPI, NEA) CB Bob Jeter (NEA) G Jerry Kramer (AP) LB Dave Robinson (UPI, NEA, NY, FW) S Willie Wood

(UPI, NY, PFW, AP, NEA) 1969 -CB Herb Adderley
(AP. PFW. HOF, FW. NY)

G Gale Gillingham (AP, NEA, HOF, UPI) LB Ray Nitschke (FW, NEA)

LB Dave Robinson (AP, UPI, NEA, PFW, NY, HOF, FW) S Willie Wood (NEA)

1970 — G Gale Gillingham (AP, NEA) S Willie Wood (NEA)

1971 — RB John Brockington (AP, FW, NEA, PFW) G Gale Gillingham (NEA, FW)

1972 — CB Ken Ellis (AP, FW) K Chester Marcol (AP. FW. NEA. PFW) 1973 — RB John Brockington (NEA, AP, FW)

CB Ken Ellis (FW) G Gale Gillingham (FW) 1974 — G Gale Gillingham (NEA)

LB Ted Hendricks (AP, FW, NEA, PFW)

K Chester Marcol (AP, FW, PFW) 1975 — LB Fred Carr (NEA)

1978 — CB Willie Buchanon (AP, FW, PFW, NEA)

1980 — WR James Lofton (FW, NEA, TSN, PFW, AP)

1981 WR James Lofton (AP, FW, NEA, TSN, PFW)

1982 — WR James Lofton (AP, NEA) LB George Cumby (NEA)

LB Mike Douglass (PFW) 1983 — WR James Lofton (AP, FW) C Larry McCarren (NEA)

LB Mike Douglass (SI) TE Paul Coffman (NEA) 1984 WR James Lofton (NEA)

1985 WR James Lofton (NEA) 1988 — LB Tim Harris (NEA, AP, SI)

1989 — LB Tim Harris (AP, FW, NEA, TSN, PFW, SI)

QB Don Majkowski (AP) G Rich Moran (NEA) WR Sterling Sharpe

(AP, FW, NEA, TSN, PFW, SI) 1990 -C James Campen (USA)

WR Sterling Sharpe (NEA) 1992 — S Chuck Cecil (CPF) TE Jackie Harris (NEA) WR Sterling Sharpe (AP, FW, TSN, NEA, CPF, FD)

*-First-Team Recognition in Bold

K Chris Jacke (AP, CPF) WR Sterling Sharpe (AP, FW, TSN, SI, CPF, FD) DE Reggie White (TSN, AP, CPF, FD) — LB Bryce Paup (USA) DE Reggie White (AP. SI) – WR Robert Brooks (USA) TE Mark Chmura (CPF, FD) QB Brett Favre (AP, FW, TSN, SI, USA, FD) DE Reggie White (AP, FW, TSN, USA, CPF, FD) 1996 - S LeRoy Butler (AP, FW, TSN, SI, USA, FD) QB Brett Favre (AP, FW, TSN, SI, USA, CPF, FD) PR Desmond Howard (FW, TSN, USA, CPF, FD) S Eugene Robinson (SI) DE Reggie White (AP, CPF) 1997 — S LeRoy Butler (AP, FW, TSN, SI, USA, CPF) 2010 CB Doug Evans (FD) QB Brett Favre (AP, FW, TSN, USA, CPF, FD) P Craig Hentrich (CPF) ST Travis Jervey (FW) DE Reggie White (AP) LB Brian Williams (USA) 1998 — S LeRoy Butler (AP, FW, TSN, USA) WR Antonio Freeman (AP, FW, SI, TSN, CPF, FD)

ST Travis Jervey (FD)

1975 — Johnnie Gray, S

1976 - Mark Koncar, T

1977 — Mike Butler, DE

1985 — Brian Noble, LB 1987 — Frankie Neal, WR

1989 — Chris Jacke, K

1996

1978 — John Anderson, LB

Tom Flynn, S

1993 — Wayne Simmons, LB

— John Michels, G

George Teague, S

James Lofton, WR

- Alphonso Carreker, DE

KR Roell Preston (FW, FD) DE Reggie White

(AP, FW, TSN, CPF, FD)

1993 - S LeRoy Butler

(AP, FW, TSN, SI, FD)

1999 — C Frank Winters (USA) 2000 - S Darren Sharper (AP, FW, TSN, USA, CPF, SI)

2001 — QB Brett Favre (AP) RB Ahman Green (AP) S Darren Sharper (SI) 2002 - QB Brett Favre (AP, SI) S Darren Sharper (AP, TSN, FD)

2003 — RB Ahman Green (FD) K Ryan Longwell (FD) G Marco Rivera (AP, FD) G Mike Wahle (SI)

FB William Henderson (AP, CPF) K Ryan Longwell (FD) DE Aaron Kampman (AP) 2006

- QB Brett Favre (AP) DE Aaron Kampman (AP, SI) LB Nick Barnett (AP) CB Al Harris (AP)

- S Nick Collins (AP) CB Charles Woodson (AP) 2009 -- S Nick Collins (AP) CB Charles Woodson

2007

2008

(AP, PFW, TSN, SI) S Nick Collins (AP) LB Clay Matthews (**AP, PFW,** TSN. SI)

CB Charles Woodson (AP) 2011 -- FB John Kuhn (AP) QB Aaron Rodgers (AP. PFW. TSN, SI) C Scott Wells (SI) CB Charles Woodson (AP, TSN)

2012 — QB Aaron Rodgers (AP) LB Clay Matthews (AP)

*First-Team Recognition in Bold

Havward

J. Kramer

MVP/ PLAYER OF THE YEAR

1941 — Don Hutson, E (NFL) 1942 - Don Hutson, E (NFL) 1961 — Paul Hornung, HB

(AP, UPI, TSN, MC) Jim Taylor, FB (AP, NEA) 1962 -1966 — Bart Starr, QB

(AP. UPI. TSN. NEA) 1995 - Brett Favre, QB (AP, TSN, FW, MC) - Brett Favre, QB 1996 -

(AP, TSN, FW, MC) 1997 - Brett Favre, QB (AP)

2011 — Aaron Rodgers, QB (AP, PFW, SI, MC)

OFFENSIVE MVP/ PLAYER OF THE YEAR

1995 Brett Favre, QB (AP. PW. UPI-NFC) 1996 - Brett Favre, QB (UPI-NFC) 2011 — Aaron Rodgers, QB (TSN)

DEFENSIVE MVP/ PLAYER OF THE YEAR

- Tim Harris, LB (NEA) 1989 -- Reggie White, DE (UPI-NFC) 1995 1998 - Reggie White, DE (AP, PW) 2009 — Charles Woodson, CB (AP, PFW) 2010 - Clay Matthews, LB (PFW, TSN)

SUPER BOWL MVP

Bart Starr, QB Bart Starr, QB XXXI - Desmond Howard, KR XLV - Aaron Rodgers, QB

PRO BOWL MVP

1982 - John Jefferson (tie)

NFL ROOKIE OF THE YEAR

1959 - Boyd Dowler, E (UPI)

NFC ROOKIE OF THE YEAR

- John Brockington, RB (UPI, TSN, NEA)

1972 — Chester Marcol, K (UPI, TSN) 1972 — Willie Buchanon, CB (NEA)

NFL OFFENSIVE ROOKIE OF THE YEAR

John Brockington, RB (AP)

NFL DEFENSIVE ROOKIE OF THE YEAR

1972 — Willie Buchanon, CB (AP) 1984 — Tom Flynn, S (PW)

NFL COACH OF THE YEAR

1959 — Vince Lombardi (AP, UPI)

1961 - Vince Lombardi (TSN) 1989 - Lindy Infante (AP, TSN)

2011 — Mike McCarthy (MC)

NFC COACH OF THE YEAR

1972 — Dan Devine (UPI, FW)

1989 - Lindy Infante (UPI, FW)

NFL -- Official NFL award (Joe F. Carr Trophy); AP-Associated Press; UPI-United Press International; TSN—The Sporting News; FW-Pro Football Writers of America; PW-Pro Football Weekly; SI-Sports Illustrated; **NEA**—Newspaper Enterprise Association; MC-Maxwell Club of Philadelphia (Bert Bell Trophy)

CONSENSUS ALL-PROS

PFWA/PRO FOOTBALL WEEKLY ALL-ROOKIE TEAM, 1974-2012

1997 — Ross Verba, T

2000 — Na'il Diggs, LB

2005 - Nick Collins, S

2003 — Nick Barnett, LB

2006 — Daryn Colledge, G

2009 — Clay Matthews, LB

2010 — Bryan Bulaga, T

2011 — Randall Cobb, KR

2012 — Casey Hayward, CB

B.J. Raji, DL

A.J. Hawk, LB

Greg Jennings, WR

1998 — Vonnie Holliday, DE

Don Hutson (1939, 1941-44) Jim Ringo (1959-63) Forrest Gregg (1962-64, 1966)

Willie Davis (1964-67) LeRoy Butler (1993, 1996-98) Bobby Dillon (1955, 1957-58) Sterling Sharpe (1989, 1992-93)

Brett Favre (1995-97) Lavvie Dilweg (1929-30) Mike Michalske (1929-30) Cal Hubbard (1932-33) Clarke Hinkle (1937-38) Billy Howton (1956-57)

Henry Jordan (1961, 1963) Jerry Kramer (1962-63) Herb Adderley (1965-66) Willie Wood (1965-66) Reggie White (1995, 1998)

Lon Evans (1936) Cecil Isbell (1941) Ted Fritsch (1946) Paul Hornung (1960) Fuzzy Thurston (1961) Dan Currie (1962) Bill Forester (1962) Jim Taylor (1962) Ray Nitschke (1966) Bart Starr (1966) **Bob Jeter** (1967)

Dave Robinson (1967) John Brockington (1971) Chester Marcol (1972) Ted Hendricks (1974)

James Lofton (1981) Tim Harris (1989) **Antonio Freeman** (1998) Darren Sharper (2000)

Charles Woodson (2009) Clay Matthews (2010)

PRO BOWL SELECTIONS

- FB Clarke Hinkle, QB Cecil Isbell, 1938 G Russ Lettow
- 1939 B Frank Balasz, C Charley Brock, QB Hank Bruder, FB Larry Buhler, QB/E Larry Craig, G Paul Engebretsen, E Milt Gantenbein, G Charles Goldenberg, C Tom Greenfield. QB Arnie Herber, FB Clarke Hinkle E Don Hutson, QB Cecil Isbell. F Harry Jacunski HB Ed Jankowski T Paul Kell, HB Jim Lawrence, HB Joe Laws, T Bill Lee, G Russ Letlow, E Allen Moore, E Carl Mulleneaux, T Baby Ray, T Charles Schultz, T Ernie Smith, C Earl Svendsen, G Pete Tinsley, HB Andy Uram, QB Dick Weisgerber, G Gust
- C Charley Brock, FB Clarke Hinkle, 1940 -E Don Hutson, E Carl Mulleneaux
- QB/E Larry Craig, E Don Hutson, QB Cecil Ísbell
- 1942 C Charley Brock, QB/E Larry Craig, *E Don Hutson, *QB Cecil Isbell
- 1950 HB Billy Grimes, C Ed Neal
- 1951 HB Billy Grimes, T Dick Wildung
- 1952 E Billy Howton, G Deral Teteak, E Abner Wimberly
- DT Dave Hanner, E John Martinkovic, LB Clayton Tonnemaker
- DT Dave Hanner, E John Martinkovic, LB Roger Zatkoff
- 1955 -- DB Bobby Dillon, FB Howie Ferguson, E Billy Howton, E John Martinkovic, LB Roger Zatkoff
- 1956 DB Bobby Dillon, E Billy Howton, QB Tobin Rote, LB Roger Zatkoff
- 1957 DB Bobby Dillon, E Billy Howton, C Jim Ringo
- 1958 DB Bobby Dillon, C Jim Ringo
- 1959 LB Bill Forester, T Forrest Gregg, RB Paul Hornung, C Jim Ringo, S Emlen Tunnell
- 1960 LB Dan Currie, LB Bill Forester, T Forrest Gregg, RB Paul Hornung, DT Henry Jordan, C Jim Ringo, QB Bart Starr, FB Jim Taylor
- 1961 LB Bill Forester, T Forrest Gregg, DT Henry Jordan, E Max McGee, C Jim Ringo, QB Bart Starr, FB Jim Taylor, DB Jesse Whittenton
- 1962 LB Bill Forester, T Forrest Gregg, G Jerry Kramer, TE Ron Kramer, RB Tom Moore, C Jim Ringo, QB Bart Starr, *FB Jim Taylor, S Willie Wood

- CB Herb Adderley, DE Willie Davis, T Forrest Gregg, DT Henry Jordan, G Jerry Kramer, C Jim Ringo, FB Jim Taylor, DB Jesse Whittenton
- CB Herb Adderley, DE Willie Davis, T Forrest Gregg, LB Ray Nitschke, FB Jim Taylor, S Willie Wood
- CB Herb Adderley, LB Lee Roy Caffey, DE Willie Davis, WR Boyd Dowler, S Willie Wood
- CB Herb Adderley, DE Willie Davis, T Forrest Gregg, DT Henry Jordan, LB Dave Robinson, T Bob Skoronski, QB Bart Starr, S Willie Wood
- 1967 CB Herb Adderley, K Don Chandler, DE Willie Davis, WR Boyd Dowler, T Forrest Gregg, DB Bob Jeter, G Jerry Kramer, LB Dave Robinson, S Willie Wood
- 1968 -- RB Donny Anderson, WR Carroll Dale, T Forrest Gregg, S Willie Wood
- 1969 -WR Carroll Dale, G Gale Gillingham, DB Bob Jeter, LB Dave Robinson, S Willie Wood
- LB Fred Carr, WR Carroll Dale, G Gale Gillingham, S Willie Wood
- 1971 RB John Brockington, G Gale Gillingham
- 1972 RB John Brockington, DT Bob Brown, LB Fred Carr, K Chester Marcol
- 1973 RB John Brockington, *CB Willie Buchanon, LB Jim Carter, CB Ken Fllis *G Gale Gillingham
- 1974 CB Willie Buchanon, CB Ken Ellis, G Gale Gillingham, LB Ted Hendricks, K Chester Marcol
- 1975 LB Fred Carr, KR Steve Odom
- 1978 CB Willie Buchanon, DE Ezra Johnson, WR James Lofton, RB Terdell Middleton
- 1980 WR James Lofton
- 1981 WR James Lofton
- 1982 TE Paul Coffman, WR John Jefferson. WR James Lofton, C Larry McCarren
 - TE Paul Coffman, WR James Lofton, C Larry McCarren
- 1984 TE Paul Coffman, WR James Lofton
- 1985 WR James Lofton
- 1989 RB Brent Fullwood, LB Tim Harris, *QB Don Majkowski, WR Sterling Sharpe
- 1990 WR Sterling Sharpe

PRO BOWL VOTING

- The NFL is the only pro sports league that combines all-star voting by fans, players and coaches.
- NFL players and coaches cast their Pro Bowl ballots usually in Week 15.
- Mike McCarthy and the PR department conduct voting, asking that players (1) not vote for their own teammates, and (2) offensive players and coaches vote for defensive players, and vice versa.
- The consensus ballots of fans, players and coaches each count one-third toward determining the 43-man AFC &
- Fan voting is used to break any tie.
- The NFL became the first professional league to offer online voting, in 1995.
- According to the current Collective Bargaining Agreement, each Pro Bowl player on the winning team earns \$50,000; each Pro Bowl player on the losing team earns \$25,000.

- S Chuck Cecil, QB Brett Favre, 1992 -WR Sterling Sharpe
- 1993 S LeRoy Butler, QB Brett Favre, *WR Sterling Sharpe, **DE Reggie** White
- 1994 LB Bryce Paup, *WR Sterling Sharpe, *DE Reggie White
- 1995 TE Mark Chmura, QB Brett Favre, DE Reggie White
- 1996 S LeRoy Butler, QB Brett Favre, TE Keith Jackson, DE Reggie White, C Frank Winters
- S LeRoy Butler, TE Mark Chmura, *QB Brett Favre, ST Travis Jervey, RB Dorsey Levens, *DE Reggie White
- 1998 S LeRoy Butler, TE Mark Chmura, WR Antonio Freeman, KR Roell Preston, DE Reggie White
- 2000 S Darren Sharper
- 2001 *QB Brett Favre, RB Ahman Green, TE Bubba Franks
- WR Donald Driver, *QB Brett Favre, TE Bubba Franks, *RB Ahman Green, G Marco Rivera, S Darren Sharper
- 2003 *QB Brett Favre, C Mike Flanagan, TE Bubba Franks, DE Kabeer Gbaja-Biamila, RB Ahman Green, G Marco Rivera
- 2004 RB Ahman Green, FB William Henderson, G Marco Rivera, WR Javon Walker
- 2006 WR Donald Driver, DE Aaron Kampman
- 2007 T Chad Clifton, WR Donald Driver, *QB Brett Favre, CB Al Harris, DE Aaron Kampman
- S Nick Collins, CB Al Harris, *CB Charles Woodson
- S Nick Collins, LB Clay Matthews, QB Aaron Rodgers, *CB Charles Woodson
- 2010 *T Chad Clifton, *S Nick Collins, *WR Donald Driver, *LB A.J. Hawk, *WR Greg Jennings, *LB Clay Matthews, *CB Tramon Williams, *CB Charles Woodson
- 2011 WR Greg Jennings, *FB John Kuhn, LB Clay Matthews, NT B.J. Raji, QB Aaron Rodgers, C Scott Wells, **CB Charles Woodson**
- 2012 *LB Clay Matthews, *QB Aaron Rodgers, C Jeff Saturday, G Josh Sitton

*-selected, but did not play

SELECTED AS STARTERS IN BOLD

NOTE: Game not held from 1943-49



VETERANS

PRIME TIME

MONDAY NIGHT FOOTBALL

- On Monday Night Football for a 21st consecutive season, the Packers make one appearance in 2013.
- The Packers own the **NFC's longest** *MNF* appearance **streak** 21 seasons (1993-2013). In the NFL, only Denver (22, 1992-2013) now has a longer streak.
- Prior to the current 21-year string, Green Bay didn't appear for six straight years, 1987-92.
- Brett Favre and Robert Brooks own the MNF record for longest pass completion, a 99-yard touchdown strike at Chicago, Sept. 11, 1995 (Packers franchise record, tied NFL record).
- The Packers are 28-30-1 in the regular season on MNF.
- During a memorable Oct. 17, 1983, Redskins-Packers game, still the highest-scoring game in MNF history, Green Bay won a 48-47 track meet. Facing the defending Super Bowl champions, the Packers prevailed in a contest featuring 11 touchdowns, 11 extra points and six field goals. Jan Stenerud's 20-yard FG with 54 seconds left decided the issue. The contest also represented the $\,$ highest-scoring game in the Packers' history, surpassing Green Bay's 52-35 loss at Detroit in 1951.

MONDAY NIGHT FOOTBALL (28-30-1) ABC-TV 1970-2005; ESPN 2006-Present

Date		Result
10/12/70	W	Packers 22, @ San Diego 20
11/09/70	L	Baltimore Colts 13, Packers 10 (@ Milw.)
11/01/71	T	Packers 14, Detroit 14 (@ Milw.)
11/22/71	L	@ Atlanta 28, Packers 21
10/16/72	W	Packers 24, @ Detroit 23
09/17/73	W	Packers 23, N.Y. Jets 7 (@ Milw.)
11/26/73	L	@ San Francisco 20, Packers 6
10/21/74	L	@ Chicago Bears 10, Packers 9
09/29/75	L	@ Denver 23, Packers 13
11/21/77	L	@ Washington 10, Packers 9
10/01/79	W	@ Packers 27, New England 14
09/20/82	W	Packers 27, @ N.Y. Giants 19
09/26/83	L	@ N.Y. Giants 27, Packers 3
10/17/83	W	@ Packers 48, Washington 47
12/12/83	W	Packers 12, @ Tampa Bay 9 (ot)
10/15/84	L	@ Denver 17, Packers 14
10/21/85	L	@ Chicago Bears 23, Packers 7
09/22/86	L	Chicago Bears 25, @ Packers 12

11/08/93	L	@ Kansas City 23, Packers 16
10/31/94	W	Packers 33, @ Chicago Bears 6
11/11/95	W	Packers 27, @ Chicago Bears 24
09/09/96	W	@ Packers 39, Philadelphia 13
10/14/96	W	@ Packers 23, San Francisco 20 (ot)
11/18/96	L	@ Dallas Cowboys 21, Packers 6
09/01/97	W	@ Packers 38, Chicago Bears 24
10/27/97	W	Packers 28, @ New England 10
12/01/97	W	Packers 27, @ Minnesota 11
10/05/98	L	Minnesota 37, @ Packers 24
11/09/98	L	@ Pittsburgh 27, Packers 20
12/07/98	L	@ Tampa Bay 24, Packers 22
11/01/99	L	Seattle 27, @ Packers 7
11/29/99	W	Packers 20, @ San Francisco 3
12/20/99	L	@ Minnesota 24, Packers 20
11/06/00	W	@ Packers 26, Minnesota 20 (ot)
11/27/00	L	@ Carolina 31, Packers 14
09/24/01	W	@ Packers 37, Washington 0
12/03/01	W	Packers 28, @ Jacksonville 21
10/07/02	W	Packers 34 @ Chicago Bears 21 (Champaign)
11/04/02	W	@ Packers 24, Miami 10
09/29/03	W	Packers 38, @ Chicago Bears 23
11/10/03	L	Philadelphia 17, @ Packers 14
12/22/03	W	Packers 41, @ Oakland 7
09/13/04	W	Packers 24, @ Carolina 14
10/11/04	L	Tennessee 48, @ Packers 27
11/29/04	W	@ Packers 45, St. Louis Rams 17
10/03/05	L	@ Carolina 32, Packers 29
11/21/05	L	Minnesota 20, @ Packers 17
12/19/05	L	@ Baltimore Ravens 48, Packers 3
10/02/06	L	@ Philadelphia 31, Packers 9
11/27/06	L	@ Seattle 34, Packers 24
10/29/07	W	Packers 19, @ Denver 13 (ot)
09/08/08	W	@ Packers 24, Minnesota 19
11/24/08	L	@ New Orleans 51, Packers 29
12/22/08	L	@ Chicago Bears 20, Packers 17 (ot)
10/05/09	L	@ Minnesota 30, Packers 23
12/07/09	W	@ Packers 27, Baltimore Ravens 14
09/27/10	L	@ Chicago Bears 20, Packers 17
11/14/11	W	@ Packers 45, Minnesota 7
09/24/12	L	@ Seattle 14, Packers 12

OTHER PRIME-TIME GAMES

■ In Sunday night contests, Green Bay holds an 20-6 mark on the combined ESPN/TNT/NBC series.

SUNDAY NIGHT GAMES (20-6)

SUINDA	IVI IVI	GHT GAINES (20-0)
Date		Result
12/02/90	L	@ Minnesota 23, Packers 7 (ESPN)
12/13/92	W	Packers 16, @ Houston Oilers 14 (ESPN)
10/10/93	W	@ Packers 30, Denver 27 (TNT)
12/12/93	W	Packers 20, @ San Diego 13 (ESPN)
09/24/95	W	Packers 24, @ Jacksonville 14 (TNT)
12/10/95	L	@ Tampa Bay 13, Packers 10 (ot) (ESPN)
11/24/96	W	Packers 24, @ St. Louis Rams 9 (ESPN)
11/02/97	W	@ Packers 20, Detroit 10 (ESPN)
10/10/99	W	@ Packers 26, Tampa Bay 23 (ESPN)
12/03/00	W	Packers 28, @ Chicago Bears 6 (ESPN)
12/08/02	W	@ Packers 26, Minnesota 22 (ESPN)
11/02/03	W	Packers 30, @ Minnesota 27 (ESPN)
11/21/04	W	Packers 16, @ Houston Texans 13 (ESPN)
12/11/05	W	@ Packers 16, Detroit 13 (ot) (ESPN)
12/31/06	W	Packers 26, @ Chicago Bears 7 (NBC)
10/07/07	L	Chicago Bears 27, @ Packers 20 (NBC)
09/21/08	L	Dallas Cowboys 27, @ Packers 16 (NBC)
09/13/09	W	@ Packers 21, Chicago Bears 15 (NBC)
10/24/10	W	@ Packers 28, Minnesota 24 (NBC)
11/07/10	W	@ Packers 45, Dallas Cowboys 7 (NBC)
12/19/10	L	@ New England 31, Packers 27 (NBC)
10/09/11	W	Packers 25, @ Atlanta 14 (NBC)
12/25/11	W	@ Packers 35, Chicago Bears 21 (NBC)
10/14/12	W	Packers 42, @ Houston Texans 24 (NBC)
11/25/12	L	Packers 10, @ New York Giants 38 (NBC)
12/09/12	W	@ Packers 27, Detroit 20 (NBC)

In all, eight national TV networks have aired a Packers game:

- III uii, oigi	it ilutional i v	iotivorno navo anoa	a i aonoio gi
Network	First game	Opponent	Result
Dumont	10/24/53	at Pittsburgh	L, 14-31
CBS	09/30/56	vs. Detroit	L, 16-20
NBC	12/26/60	at Philadelphia	L, 13-17
ABC	10/12/70	at San Diego	W, 22-20
ESPN	12/02/90	at Minnesota	L, 7-23
TNT	10/17/91	vs. Chicago Bears	L, 0-10
FOX	09/04/94	vs. Minnesota	W. 16-10
NFL	12/21/06	vs. Minnesota	W, 9-7

THURS	DAY	NIGHT GAMES (3-4)
Date		Result
10/17/91	L	Chicago Bears 10, @ Packers 0 (TNT)
10/20/94	L	@ Minnesota 13, Packers 10 (ot) (TNT)
10/15/98	L	@ Detroit 27, Packers 20 (ESPN)
12/21/06	W	@ Packers 9, Minnesota 7 (NFLN)
11/29/07	L	@ Dallas Cowboys 37, Packers 27 (NFLN)
09/08/11	W	@ Packers 42, New Orleans 34 (NBC)
09/13/12	W	@ Packers 23, Chicago Bears 10 (NFLN)



THANKSGIVING DAY (14-18-2) Date Opponent 14 -0 (NL) N25, 1920 Stambaugh Miners W N22, 1956 @ Detroit Lions 24-20 **Duluth Kelleys** N30, 1922 W 10 -0 (NL) N28, 1957 @ Detroit Lions 18 -6 N29, 1923 Hammond Pros W 19 -0 N27, 1958 @ Detroit Lions 24-14 N27, 1924 @ Kansas City Blues W 17 -6 N26, 1959 @ Detroit Lions W 24-17 N26, 1925 @ Pottsville Maroons 31 -0 N24, 1960 @ Detroit Lions 23-10 N25, 1926 @ Frankford Yellow Jackets N23, 1961 @ Detroit Lions W 20-14 17 -9 26-14 N24, 1927 @ Frankford Yellow Jackets W 17 -9 N22, 1962 @ Detroit Lions @ Frankford Yellow Jackets N29, 1928 N28, 1963 @ Detroit Lions 13-13 N28, 1929 @ Frankford Yellow Jackets -0 N26, 1970 @ Dallas Cowbovs 16 -3 N27, 1930 @ Frankford Yellow Jackets W N22, 1984 @ Detroit Lions 31-28 @ Providence Steam Roller N26, 1931 38 N27, 1986 @ Detroit Lions N24, 1932 @ Brooklyn Dodgers -0 N24, 1994 @ Dallas Cowboys 42-31 N30, 1933 @ Staten Island Stapletons W 21 -0 (NL) N22, 2001 @ Detroit Lions W 29-27 N29, 1934 @ Chicago Cardinals 6 -0 N27, 2003 @ Detroit Lions 22-14 N28, 1935 @ Chicago Cardinals 9 N22, 2007 @ Detroit Lions W 37-26 N22, 1951 52-35 @ Detroit Lions N26, 2009 @ Detroit Lions W 34-12 N27, 1952 @ Detroit Lions 48-24 N24, 2011 @ Detroit Lions W 27-15 34-15 N26 1953 @ Detroit Lions N25 1954 @ Detroit Lions 28-24 NL—Non-league game, not reflected in Thanksgiving W-L record N24, 1955 @ Detroit Lions 24 - 10

GREEN BAY'S 35 OVERTIME GAMES

- Green Bay continues to own the NFL record for most overtime games played in one season - five in 1983
- Green Bay has played 35 OT games (11-15-4 regular season, 2-3 playoffs).
- The franchise's first overtime game came in the 1965 Western Conference playoff, a historic 13-10 victory over the Colts.
- The NFL adopted the overtime rule for league games after the '73 season.
- In addition to the regular season and postseason, the Packers have played six overtime games in the preseason (1-4-1).

REGULAR SEASON

- Nov. 26, 1978-Green Bay 10, Minnesota 10, at Green Bay. Packers win toss. Both teams have four possessions
- Sept. 23, 1979-Minnesota 27, Green Bay 21, at Minnesota. Vikings win toss. Kramer throws 50-yard touchdown pass to Rashad at 3:18.
- Sept. 7, 1980-Green Bay 12, Chicago 6, at Green Bay. Bears win toss. Parsons punts and Nixon returns 16 yards. Five plays later, Marcol returns own blocked field goal attempt 24 yards for touchdown
- Oct. 12, 1980-Green Bay 14, Tampa Bay 14, at Tampa Bay. Packers win toss. Teams trade punts twice. Lee returns second Tampa Bay punt to Green Bay 42. Dickey completes three passes to Buccaneers' 18, where Birney's 36-yard field goal attempt is wide right as time expires.
- Dec. 19, 1982-Baltimore Colts 20, Green Bay 20, at Baltimore. Packers win toss. K.Anderson intercepts Dickey's first-down pass attempt. Miller's 44-yard field goal attempt blocked by G.Lewis. Teams trade punts before Stenerud's 47-yard field goal attempt is wide right. Teams trade punts again before time expires.
- Sept. 4, 1983-Green Bay 41, Houston Oilers 38, at Houston. Packers win toss. Packers score on only OT possession, an 11-play, 59-yard march, Stenerud kicks 42-vard field goal at 5:55.

- Oct. 23, 1983-Minnesota 20, Green Oct. 18, 1987-Green Bay 16, Philadelphia Bay 17, at Green Bay. Packers win toss. Scribner's punt downed on Vikings' 42. Ricardo kicks 32-yard field goal eight plays later at 5:05
- Nov. 20, 1983-Detroit 23, Green Bay 20, at Milwaukee, Packers win toss, Scribner nunts and Jenkins returns 14 yards to Green Bay 45. Murray's 33-yard field goal attempt is wide left. Whitehurst's pass intercepted by Watkins and returned to Green Bay 27. Murray kicks 37-yard field goal four plays later at 8:30.
- Nov. 27, 1983-Atlanta 47, Green Bay 41, at Atlanta. Packers win toss. K.Johnson returns interception 31 yards for touchdown at 2:13.
- Dec. 12, 1983-Green Bay 12, Tampa Bay 9, at Tampa Bay. Packers win toss. Packers convert game's only OT series (11 plays, 65 yards) on Stenerud's 23-yard field goal at 4:07.
- Sept. 30, 1984-Tampa Bay 30, Green Bay 27, at Tampa Bay. Packers win toss. Scribner punts 44 yards to Tampa Bay 2. Epps returns Garcia's punt 3 yards to Green Bay 27. Scribner's punt downed on Buccaneers' 33. Ariri kicks 46-yard field goal 11 plays later at 10:32.
- Sept. 20, 1987-Green Bay 17, Denver 17, at Milwaukee. Packers win toss. Del Greco's 47-yard field goal attempt is short. Teams trade punts. Elway intercepted by Noble, who returns 10 yards to Green Bay 34. Davis fumbles on next play and Smith recovers. Two plays later, Karlis' 40-yard field goal attempt is wide left. Time expires two plays later.
- Oct. 11, 1987-Detroit 19, Green Bay 16 at Green Bay. Lions win toss. Prindle's 42-yard field goal attempt is wide left. Packers punt downed on Detroit 17. Prindle kicks 31-yard field goal 16 plays later at 12:26

- 10, at Green Bay. Packers win toss. Hargrove scores on 7-yard run, capping game's only OT possession (10 plays) at 5:04
- Oct. 29, 1989-Green Bay 23, Detroit 20, at Milwaukee. Lions win toss. On first play, Murphy intercepts Peete and returns it 3 yards to Lions' 26. Jacke's 38-yard field goal seals the win at 2:14.
- Nov. 3. 1991-New York Jets 19. Green Bay 16. at New York. Packers win toss. Green Bay drives to New York 24 where Jacke's 42-yard field goal attempt is wide right. Aguiar's punt is fumbled and recovered by New York at Packers' 23. Leahy kicks 37-yard field goal at 9:40.
- Sept. 6, 1992-Minnesota 23, Green Bay 20, at Green Bay. Vikings win toss. After Minnesota punt, Packers take over at Green Bay 33. Maikowski is intercepted by Glenn at Vikings' 48. Teams trade punts. Packers punt a second time in overtime session with Vikings taking over at their 42. On second play, Allen runs 45 yards up middle to Packers' 11. One play later, Reveiz kicks 26-yard field goal at 10:20.
- Oct. 20, 1994-Minnesota 13, Green Bay 10, at Minnesota. Vikings win toss. Minnesota drives 62 yards in eight plays; Reveiz kicks 27-yard field goal with 4:26 elansed
- Dec. 10, 1995-Tampa Bay 13, Green Bay 10, at Tampa Bay. Buccaneers win toss. Tampa Bay drives 48 yards in seven plays; Husted kicks 47-yard field goal 3:46 into extra period.
- Oct. 14, 1996-Green Bay 23, San Francisco 20, at Green Bay. 49ers win toss. After San Francisco fails to pick up first down, Packers take over at own 44. Green Bay covers only 21 yards in six plays to reach 49ers' 35. Jacke sends his 53-yard kick - the longest field goal to win an overtime game in NFL history - squarely down the middle at 3:41.

- Nov. 6, 2000—Green Bay 26, Minnesota 20, at Green Bay. Packers win toss. After Schroeder's 22-yard reception gets Green Bay across midfield, Freeman makes miraculous catch while flat on his back at Vikings' 15, gets up and runs past stunned Minnesota defenders for 43-yard score with 3:39 elapsed. culminating 82-yard. seven-play drive.
- Dec. 24, 2000—Green Bay 17, Tampa Bay 14, at Green Bay. Packers win toss. Rossum returns kickoff 29 yards to 38. Aided by Parker's 35 yards on five carries, Green Bay drives 58 yards to Buccaneers' 4. Longwell kicks 22-yard field goal with 6:31 elapsed.
- Sept. 8, 2002—Green Bay 37, Atlanta 34, at Green Bay. Packers win toss. Roughing the kicker penalty keeps Packers' first possession alive, but drive stalls at Atlanta 39. Green Bay holds Falcons to three-and-out, then marches 44 yards in seven plays (six carries and one 18-yard pass from Favre to Walker). Longwell kicks 34-yard field goal with 9:45 elapsed.
- Oct. 12, 2003—Kansas City 40, Green Bay 34, at Green Bay. Chiefs win toss. Kansas City drives 41 yards to Green Bay 30, where Hunt blocks Andersen's 48-yard field-goal attempt. On next play, Ahman Green blasts into Kansas City territory but furmbles, recovered by Kansas City at Chiefs' 49. Then, on ensuing play, Trent Green hits streaking Kennison for a 51-yard touchdown up right sideline with 8:50 left on the clock.
- Dec. 11, 2005—Green Bay 16, Detroit 13, at Green Bay. Packers win toss. Favre orchestrates 10-play, 56-yard drive, the only possession of the extra period. Packers enter Detroit territory after 15-yard unnecessary roughness call. Longwell nails 28-yard field goal with 9:47 left on the
- Oct. 29, 2007—Green Bay 19, Denver 13, at Denver. Packers win toss. On first snap, Favre heaves a pass off play-action deep down left sideline to Jennings, who has a step on Bly. Jennings catches pass in stride and strolls into end zone untouched for game-winning, 82-yard TD with just 16 seconds elabed in extra period.
- Nov. 2, 2008—Tennessee 19, Green Bay 16, at Tennessee. Titans win toss. On the only possession of overtime, Tennessee drives 55 yards on 10 plays to set up Bironas, who missed a 47-yard attempt at the end of regulation. This one, from 41 yards out, is good with 9:36 left on the clock.
- Dec. 22, 2008—Chicago 20, Green Bay 17, at Chicago. Bears win toss. In frigid conditions, Chicago scores on the only possession of the extra frame after a seven-play, 47-yard drive. Long completions to Olsen and Forté set up Gould's 38-yard field goal at 3:32.
- Oct. 10, 2010—Washington 16, Green Bay 13, at Washington. Packers win toss. Washington takes over at the Green Bay 39-yard line following an interception on the Packers' second possession of the extra period. Benefiting from two defensive penalties on a six-play drive, the Redskins make it to the Packers' 15, where Gano hits a 33-yard field goal for the win.
- Oct. 17, 2010—Miami 23, Green Bay 20, at Green Bay. Dolphins win toss. Packers force overtime in consecutive weeks for the first time since 1987 with a 1-yard Rodgers TD run with :16 remaining in regulation. Miami assumes possession with good field position at their own 48-yard line on their second series of OT. Five runs and one pass move the ball to the Green Bay 26 where Carpenter converts a 44-yard field goal.

POSTSEASON

- Dec. 26, 1965—Green Bay 13, Baltimore Colts 10, at Green Bay. Packers win toss. Moore returns kickoff to Packers' 22. Chandler punts and Haymond returns 9 yards to Colts' 41. Gilburg punts and Wood makes fair catch at Packers' 21. Chandler punts and Haymond returns 1 yard to Colts' 41. Michaels misses 47-yard field goal. Bratkowski, in relief of Starr (injured on game's first play from scrimmage), orchestrates 10-play, 62-yard drive, including 18-yard passes to Anderson and Dale, to penetrate Colts' 20. Chandler's towering kick is good from 25 yards at 13.39. Packers in following week win first of three straight NFL championships (1965-67). Chandler's controversial first field goal, sending contest into 01, sails high above right upright. NFL raises goalposts following season.
- Jan. 4, 2004—Green Bay 33, Seattle 27, at Green Bay. Seahawks win toss. Morris returns kickoff to 33. On third play, Hawthorne recovers Bannister fumble at Seattle 43, but Holmgren's replay challenge reverses call. Seahawks hold Packers to three-and-out, then drive to midfield. Then, with Green Bay on an all-out blitz, Harris steps in front of quick Hasselbeck pass to the left and returns interception 52 yards for touchdown. Packers win first NFL postseason overtime game decided by a defensive touchdown.
- Jan. 11, 2004—Philadelphia 20, Green Bay 17, at Philadelphia. Eagles win toss. Thrash returns kickoff to 28. Packers hold Eagles to three-and-out on first possession. On first Green Bay snap, in the face of a heavy Philadelphia blitz, Favre and intended receiver Walker miscommunicate on deep pass, and Dawkins returns interception 35 yards to Packers' 34. Six plays later, Akers kicks 31-yard field goal. Packers become second team in NFL history to play consecutive overtime playoff games (1986 Cleveland Browns).
- Jan. 20, 2008—New York Giants 23, Green Bay 20, at Green Bay. Packers win toss. Robinson returns kickoff to 26. On second-and-8, Favre's pass for Driver intercepted by Webster and returned 9 yards to Green Bay 34-yard line. After two Bradshaw carries gain 5 yards, Manning throws incomplete on third down. Tynes, who missed field goal tries of 43 and 36 yards late in the fourth quarter, hits 47-yard field goal with 2:35 elansed.
- Jan. 10, 2010—Arizona Cardinals 51, Green Bay 45, at Arizona. Packers win toss. On third-and-6 from Green Bay 24, Rodgers is sacked and stripped by Adams. Ball is knocked loose, deflecting off Rodgers' foot and into arms of Dansby, who returns fumble 17 yards for touchdown with 1:18 elapsed.

ALL-TIME PRESEASON/NON-LEAGUE RESULTS

	1921 (4-0-0)				
	1721 (4-0-0)	GB	Opp	Attend	
S 25	Chicago Boosters	13	0	3,500	
0 2	Rockford Maroons	49	0		
0 9	Chicago Cornell-Hamburgs	40	0		
0 16	Beloit Fairies	7	0	5,000	
	1922 (0-1-0)				
S 24	@ Duluth Kelleys	2	6		
	1923 (1-0-0)				
S 23	Hibbing Miners	10	0	2,670	
	1924 (2-0-0)				
S 14	Ironwood Legionnaires	15	0		
S 21	Chicago Bears	5	0	4,000	

	1925 (1-0-0)				
	1720 (100)	GB	Opp	Attend	
S 13	Iron Mountain All-Stars	48	6	4,000	
	1926 (1-0-0)			•	
S 12	Iron Mountain All-Stars	79	0	3,000	
	1927 (1-0-0)			-	
S 11	Milwaukee Eagles	34	0		
	1928 (1-0-0)				
S 16	Minneapolis Marines	19	0	5,000	
	1929 (1-0-0)				
S 15	Portsmouth Spartans	14	0	5,000	
	1930 (1-0-0)				
S 1/1	Ochkoch All-Stare	46	Λ		

PRESEASON ALL-TIME

ALL-TIME PRESEASON/NON-LEAGUE RESULTS

(Conti	nued from previous page)			
	1932 (1-0-0)	<u>GB</u>	Орр	Attend
S 11	Grand Rapids Maroons	45	0	3,000
S 9	Fort Atkinson Blackhawks (GB)	28	7	4,000
	1935 (4-0-0)		•	.,,
A 31	@ Merrill Fromm Foxes	33	0	1,500
S 2 S 4	Chippewa Falls Marines Stevens Point	22 40	0	6,000 1,500
S 8	La Crosse Old Style Lagers (GB)	49	Ö	2,500
S 5	1936 (1-0-0)	62	0	2 000
3 3	Wis. Cardinals of Madison (GB) 1937 (0-1-0)	02	- 0	2,000
<u>S 1</u>	College All-Stars (@ Chicago) 1938 (1-0-0)	0	6	84,560
S 5	Cedar Rapids (Iowa) Crush	75	0	F 000
	(@ Ironwood, Mich.)	75	0	5,000
A 25	Pittsburgh Pirates (GB) (Gm. 1)	7	7	9,416
A 25 S 4	Pittsburgh Pirates (GB) (Gm. 2) Southwest College All-Stars	17	0	9,416
J 4	(@ Dallas)	31	20	
A 29	1940 (2-0-0) College All-Stars (@ Chicago)	45	28	84,567
S 2	Washington (Milw)	28	20	14,798
	1941 (1-0-1)			
A 23 S 7	N.Y. Giants (GB) Philadelphia (Milw)	17 28	17 21	10,800 10,000
	1942 (2-1-0)			-,
A 30	@ Brooklyn Dodgers	21	16	9,874
S 7 S 13	Washington (@ Baltimore) Western Army All-Stars (Milw)	7 36	28 21	55,000 20,000
	1943 (2-0-0)			
S 5 S 11	Washington (@ Baltimore) Phil-Pitt Steagles (@ Pittsburgh)	23 28	21 10	45,000
0 11	1944 (1-1-0)	20	10	19,369
S 4	Washington (@ Baltimore)	7	20	40,000
S 10	Boston Yanks (@ Buffalo)	28	0	17,372
A 30	College All-Stars (@ Chicago)	19	7	92,753
S 13	@ Philadelphia	21	28	90,218
S 19 S 23	Pittsburgh (@ Hershey, Pa.) @ Washington	38 7	12 21	14,521 27,125
	1946 (0-3-0)			
S 6 S 10	Philadelphia (Milw) Washington (@ Denver)	6 31	7 35	25,000 21,000
S 20	@ N.Y. Giants	21	35	50,000
	1947 (3-1-0)			
A 23 A 29	N.Y. Giants (GB)@ Pittsburgh	17 17	14 24	15,000 31,507
S 14	Boston Yanks (Milw)	14	10	17,895
S 21	Washington (@ Baltimore)	31	21	18,186
A 29	N.Y. Giants (@ Minneapolis)	7	0	15,000
S 5	Pittsburgh (GB)	9	7	13,900
<u>S 11</u>	Wash. (@ Birmingham, Ala.) 1949 (2-3-0)	43	0	27,000
A 20	Philadelphia (GB)	0	35	18,785
A 24	N.Y. Giants (@ Syracuse, N.Y.)	14	7	20,000
A 28 S 11	@ Pittsburgh	3 7	9	13,578
S 18	Washington (Milw)	24	35	12,873
A 12	1950 (3-1-0)	7	20	10.000
A 12	Cleveland Browns (@ Toledo, Ohio) Chicago Cardinals (GB)	17	38 14	10,000 20,136
A 29 S 10	N.Y. Giants (@ Boston)	10	0 14	12,053
o 10	Baltimore Colts (Milw)	16	14	17,191

	1951 (2-3-0)	GB	Орр	Attend
A 25	Chicago Cardinals (GB)	17	14	16,168
S 9	Philadelphia (Milw)	10	14	19,282
S 12	San Francisco (@ Minneapolis)	0	20	19,021
S 16	Pittsburgh (@ Buffalo)	6	35	13,458
S 23	Washington (@ Alexandria, Va.) 1952 (2-4-0)	14	7	6,000
A 16	N.Y. Giants (Milw)	0	7	22,000
A 23	Cleveland Browns (GB)	14	21	22,215
A 29	Pittsburgh (@ Latrobe, Pa.)	6	7	10,000
S 7	@ Chicago Cardinals	7	38	15,497
S 14 S 17	Washington (@ Kansas City) Pittsburgh (@ Minneapolis)	13 23	7 10	6,500 21,000
0 17	1953 (1-4-0)	20	10	21,000
A 22	N.Y. Giants (@ Minneapolis)	31	7	20,560
A 29	Chi. Cardinals (@ Spokane, Wash.)	7	13	17,000
S 5	Washington (GB)	6	13	16,425
S 12 S 19	Pittsburgh (Milw) @ Cleveland	23 13	26 21	16,859 22,336
0.10	1954 (2-4-0)			22,000
A 14	Chicago Cardinals (@ Minneapolis)	10	27	21,000
A 21	Cleveland Browns (GB)	13	14	15,747
A 28	@ Pittsburgh	36	14 24	14,012
S 4 S 11	Philadelphia (@ Hershey, Pa.) Washington (@ Raleigh, N.C.)	13 31	3	6,134 16,000
S 18	N.Y. Giants (Milw)	27	38	17,000
	1955 (2-4-0)			
A 13	N.Y. Giants (@ Spokane, Wash.)	31	24	15,000
A 20	Cleveland (@ Akron, Ohio)	7	13	22,000
A 27 S 3	Pittsburgh (GB) Philadelphia (@ Charleston, W.V.)	14 10	16 24	16,912 12,500
S 10	Wash. (@ Winston-Salem, N.C.)	31	33	13,000
<u>S 17</u>	Chicago Cardinals (Milw)	37	28	18,000
	1956 (4-1-0)			
A 18	Philadelphia (Milw)	27	6	12,138
A 25 S 1	N.Y. Giants (GB) @ Cleveland Browns	17 21	13 20	16,448 15,456
S 8	Washington (@ Winston-Salem, N.C.)	10	17	13,500
S 15	Chicago Cardinals (@ St. Louis)	29	21	31,454
	1957 (5-0-1)			
A 16 A 24	Chicago Cardinals (@ Miami) Chicago Cardinals (@ Austin, Texas)	24 17	16 14	20,820 20,000
A 28	Philadelphia (Milw)	16	13	17,101
S 7	N.Y. Giants (@ Boston)	13	10	23,000
S 14	Washington (@ Winston-Salem, N.C.)	20	17	15,000
<u>S 21</u>	Pittsburgh (@ Minneapolis) 1958 (2-3-0)	10	10	17,226
A 20	Pittsburgh (Milw)	0	3	17,294
S 1	Philadelphia (GB)	20	17	17,254
S 6	N.Y. Giants (@ Boston)	41	20	27,013
S 13 S 20	Washington (@ Winston-Salem, N.C.) Chicago Cardinals (@ Minneapolis)	14 24	23 31	12,000 18,520
0 20	1959 (4-2-0)	47	01	10,520
A 15	Chicago Bears (Milw)	16	19	28,286
A 23	@ San Francisco	24	17	18,916
A 29	Philadelphia (@ Portland, Ore.)	45	28	25,456
S 5 S 12	N.Y. Giants (@ Bangor, Maine)	0 20	14 13	20,000
S 20	Washington (@ Winston-Salem, N.C.) Pittsburgh (@ Minneapolis)	13	10	15,000 18,081
0 20	1960 (6-0-0)			.0,001
A 13	Pittsburgh (@ New Orleans)	20	13	17,400
A 22	N.Y. Giants (@ Jersey City, N.J.)	16	7	26,500
A 27	Chicago Bears (Milw)	35	7	35,118
S 5 S 11	St. Louis Cardinals (GB)	35 28	14	20,668
S 17	Dallas Cowboys (@ Minneapolis) Washington (@ Winston-Salem, N.C.)	41	23 7	20,151 8,000
	1961 (5-0-0)		-	.,
A 11	@ Dallas Cowboys	30	7	30,000
A 18	@ St. Louis Cardinals	31	10	31,056
A 26	Chicago Bears (Milw)	24	14	42,560
S 4 S 9	N.Y. Giants (GB) Washington (@ Columbus, Ga.)	20 31	17 24	33,452 18,000
		01	4	10,000

COMMUNITY

A 3		1962 (6-0-0)				1973 (3-2-1)		
A 10 Bullies Convhoys 31 7 54,500 A 25 Chicago Barra (Milw) 32 1 44,326 A 25 Chicago Barra (Milw) 35 21 44,326 S 8 Washington (@ Columbus, @a.) 20 17 38,669 S 9 Washington (@ Columbus, @a.) 20 17 38,669 A 27 Chicago Barra (Milw) 26 17 45,521 A 27 Chicago Barra (Milw) 27 20 53,000 A 28 Chicago Barra (Milw) 26 17 44,522 A 28 Chicago Barra (Milw) 26 17 44,522 A 29 Chicago Barra (Milw) 26 17 44,522 A 29 Chicago Barra (Milw) 26 17 44,522 A 29 Chicago Barra (Milw) 27 40,520 A 29 Chicago Barra (Milw) 21 7 40,520 A 29 Chicago Barra (Milw) 21 7 40,520 A 29 Chicago Barra (Milw) 21 7 40,520 A 21 Chicago Barra (Milw) 21 7 40,520 A 29 Chicago Barra (Milw) 21 7 40,520 A 21 Chicago Barra (Milw) 21 7 40,520 A 21 Chicago Barra (Milw) 21 7 40,520 A 22 Chicago Barra (Milw) 21 7 40,520 A 23 Chicago Barra (Milw) 21 7 40,520 A 24 Chicago Barra (Milw) 21 7 40,520 A 25 Chicago Barra (Milw) 21 7 40,520 A 26 Chicago Barra (Milw) 21 7 40,520 A 27 Chicago Barra (Milw) 21 7 40,520 A 28 Dallas Convhoys 31 14 47,066 A 29 Dallas Convhoys 31 14 47,066 A 29 Dallas Convhoys 31 14 47,066 A 29 Dallas Convhoys 31 14 47,066 A 29 Dallas Convhoys 31 14 47,066 A 29 Dallas Convhoys 31 14 47,066 A 20 Dallas Convhoys 31 14 47,066 A 21 Chicago Barra (Milw) 10 17 47,054 A 21 Chicago Barra (Milw) 10 17 47,054 A 22 Chicago Barra (Milw) 10 17 47,054 A 23 Dallas (Rilw) 10 17 47,054 A 24 Chicago Barra (Milw) 10 17 47,054 A 25 Chicago Barra (Milw) 10 17 47,054 A 27 Pithburgh (GB) 17 6 50,861 A 28 Dallas Convhoys 31 14 4,066 A 29 Dallas Convhoys 31 14 4,066 A 29 Dallas Convhoys 31 14 4,066 A 29 Dallas Convhoys 31 14 4,066 A 20 Dallas Convhoys 31 14 4,066 A 20 Dallas Convhoys 31 14 4,066 A 21 Chicago Barra (Milw) 10 17 4,056 A 22 Chicago Barra (Milw) 11 14 15 50,881 A 29 Dallas Convhoys 31 14 5,0584 A 20 Dallas Convhoys 31 14 5,0584 A 20 Dallas Convhoys 31 14 5,0584 A 20 Dal						GE		
A 18 B. Llusis Cardinals (et Buckson-life). 41 14 18,250 A 28 C. Chicappa Baris (fillaw). 35 21 44,356 A 38 I. Vashinutro (Dolumbus, Sah.). 20 14 18,000 B Washinutro (Dolumbus, Sah.). 20 14 18,000 A 10 Pitsburgh (et Mains). 27 7 20,560 A 10 Pitsburgh (et Mains). 27 7 20,560 A 11 Pitsburgh (et Mains). 27 7 20,560 A 12 College All-Stars (et Chicapp). 28 17 13,590 B 7 Washinutro (Podar Rapids, Iowa). 28 17 13,590 A 28 College All-Stars (et Miny). 28 17 13,590 B 7 Washinutro (Podar Rapids, Iowa). 28 17 13,590 A 29 College All-Stars (et Miny). 28 17 13,590 A 29 College All-Stars (et Miny). 29 17 45,520 A 29 College All-Stars (et Miny). 21 7 4,590 A 29 College All-Stars (et Miny). 31 40 42,327 A 20 Chicappa Baris (fillaw). 31 4 47,066 A 20 College All-Stars (et Miny). 31 4 47,066 B 4 College All-Stars (et Miny). 31 10 53,756 B 4 Celegerate Rigerian. 31 13 53,756 B 4 Celegerate Rigerian. 31 13 53,756 B 4 Celegerate Rigerian. 31 13 53,756 B 4 Celegerate Rigerian. 31 13 53,756 B 4 Celegerate Rigerian. 31 13 53,756 B 4 Celegerate Rigerian. 31 13 53,756 B 4 Celegerate Rigerian. 31 13 53,756 B 4 Celegerate Rigerian. 31 13 53,756 B 5 Celegerate Rigerian. 31 13 53,756 B 4 Celegerate Rigerian. 31 13 53,756 B 5 Celegerate Rigerian. 31 13 53,756 B 4 Celegerate Rigerian. 31 13 53,756 B 5 Celegerate Rigerian. 31 13 53,756 B 5 Celegerate Rigerian. 31 13 53,756 B 6 Celegerate Rigerian. 31 13 53,756 B 7 Celegerate Rigerian. 31 13 53,756 B 7 Celegerate Rigerian. 31 13 53,756 B 7 Celegerate Rigerian. 31 13 53,756 B 7 Celegerate Rigerian. 31 13 53,756 B 7 Celegerate Rigerian. 31 13 53,756 B 7 Celegerate Rigerian. 31 13 53,756 B 7 Celegerate Rigerian. 31 13 53,756 B 7 Celegerate Rigerian. 31 13 53,756 B 7 Celegerate Rigerian. 31 13 53,756 B 7 Celegerate Rigerian. 31 13 53,756 B 7 Celegerate Rigerian. 31 13 53,756 B 7 Celegerate Rigerian. 31 13 53,756 B 7 Celegerate Rigerian. 31 13 53,756 B 7 Celegerate Rigerian. 31 13 53,756 B 7 Celegerate Rigerian. 31 13 53,756 B 7 Celegerate Rigerian. 31 13 53,756 B 7 Celegerate Rigerian. 31 13 53,756						,		
A 25 Chicago Bears (Milw)					. ,			,
S. 8. Wishingtonic (Columbus, Sal.) 20 14 16000 8. Wishingtonic (Columbus, Sal.) 20 14 16000 8. Wishingtonic (Columbus, Sal.) 20 14 16000 8. Wishingtonic (Columbus, Sal.) 20 14 16000 8. College All-Stars (G Chicago) 27 7 25,500 8. The Turburyin (Columbus, Sal.) 20 14 17 4,522 8. Wishingtonic (Columbus, Sal.) 21 17 13,500 8. Wishingtonic (Columbus, Sal.) 21 17 13,500 8. Wishingtonic (Columbus, Sal.) 21 17 13,500 9. Wishingtonic (Columbus, Sa								
1974 1975 1976 1977 1976 1976 1977 1976 1977 1976 1977 1977 1976 1977 1977 1976 1977 1977 1977 1976 1977		N.Y. Giants (GB)			38,669	S 1 Pittsburgh (GB) 22		56,267
A 2 College All-Stars (© Chicago)	S 8		20	14	16,000		13	55,863
A 10 Pulsburgh (@ Miami)		1963 (5-1-0)				, ,		
A 2 Chicago Bears (Milw)								
A 24 Deliver (B)								
5 2 N. V. Siantes (6B)								
1964 (3-2-0)			24			A 30 @ Miami 10		
A 9 Buffalo (GB) 23 6 56.267 A 15 N V. Giants (GB) 24 7 69.207 A 14 N V. Giants (GB) 47 7 50.837 A 17 Chicago Bears (Min) 31 14 47.066 A 28 @ Dallas Covoloys 5 5 3 60.057 A 29 (Chicago Bears (Min) 31 14 47.066 A 20 @ Dallas Covoloys 5 5 3 60.057 A 21 Chicago Bears (Min) 31 14 47.066 A 22 @ Dallas Covoloys 5 12 21 67.554 A 23 @ Dallas Covoloys 5 12 21 67.554 A 30 (Chicago Bears (Min) 10 13 47.034 A 5 College All-Stars (@ Chicago) 38 0 72.000 A 12 Chicago Bears (Min) 10 10 13 47.034 A 20 @ Dallas Covoloys 3 21 75.504 A 27 Pittsburgh (GB) 31 13 40.045 A 28 @ Dallas Covoloys 20 3 78.087 A 10 Chicago Bears (Min) 18 0 47.126 A 28 @ Dallas Covoloys 20 3 78.087 A 29 @ Dallas Covoloys 20 3 78.087 A 20 @ Dallas Covoloys 20 3 78.087 A 20 @ Dallas Covoloys 20 3 78.087 A 20 @ Dallas Covoloys 20 3 78.087 A 21 Chicago Bears (Min) 7 10 47.127 A 22 @ Dallas Covoloys 20 3 78.087 A 23 @ Dallas Covoloys 20 3 78.087 A 24 @ Dallas Covoloys 20 3 78.087 A 25 @ Clicerda Browns 30 21 44.236 A 30 @ Dallas Covoloys 20 3 78.087 A 31 N. Giants (GB) 31 14 50.861 A 32 @ Dallas Covoloys 20 3 78.087 A 33 N. Giants (GB) 31 14 50.861 A 34 @ Dallas Covoloys 20 3 78.087 A 35 Chicago Bears (Min) 7 10 47.127 A 36 @ Dallas Covoloys 20 3 78.087 A 37 Pittsburgh (Min) 21 17 47.265 A 38 @ Dallas Covoloys 20 3 78.087 A 39 N. V. Giants (GB) 31 19 50.861 A 30 @ Cleveland Browns 27 17 65.525 A 30 @ Cleveland Browns 27 17 65.525 A 30 @ Cleveland Browns 27 17 65.525 A 31 Degrated Browns 27 17 65.625 A 31 Degrated Browns 27 17 65.625 A 32 @ Dallas Covoloys 31 27 72.014 A 31 N. Giants (GB) 31 19 50.861 A 32 @ Dallas Covoloys 31 27 72.014 A 33 M. Giants (GB) 31 19 50.861 A 34 @ Dallas Covoloys 31 27 72.014 A 35 @ Chicago Bears (Min) 9 19 47.014 A 9 N. Y. Giants (GB) 31 19 50.861 A 19 Ghorous A 19 40.014 A 19 Grand Browns (GB) 31 19 50.861 A 19 Ghorous A 19 40.014 A 19 Stocked Browns 30 21 30 40.014 A 19 Stocked Browns 30 21 30 40.014 A 19 Stocked Browns 30 21 30 40.014 A 19 Stocked Browns 30 21 30 40.014 A 20 Granda Browns (GB) 31 19 50.861 A 19 Granda Browns (GB)	S 7		28	17	13,500	S 6 Cincinnati (Milw)26	24	46,605
A 15 N.Y. Giants (GB)		1964 (3-2-0)				1975 (2-4-0)		
A 29 © Ballas Cowboys								
A 29 Dalias Cowboys								
Section								., .
1965 (4-10)								
1976 (2-4-0)								
A 28 @ Dallas Cowboys 12 21 67 594 A 7 Tamas Bay (Milw) 10 6 53.421 A 7 Tamas Bay (Milw) 10 6 53.421 A 7 Tamas Bay (Milw) 10 6 53.421 A 7 Tamas Bay (Milw) 10 6 53.421 A 7 Tamas Bay (Milw) 10 6 53.421 A 7 Tamas Bay (Milw) 10 6 53.421 A 7 Tamas Bay (Milw) 10 6 53.421 A 7 Tamas Bay (Milw) 10 6 54.499 A 7 0 Batfalo 0 3 7 3.706 A 7 0 Batfalo 0 3 7 3.706 A 7 0 Batfalo 0 3 7 3.706 A 7 0 Batfalo 0 3 7 3.706 A 7 0 Batfalo 0 3 7 3.706 A 7 0 Batfalo 0 3 7 3.706 A 7 0 Batfalo 0 3 7 3.706 A 7 0 Batfalo 0 3 7 3.706 A 7 0 Batfalo 0 3 7 3.706 A 7 0 Batfalo 0 5 62.67 A	Δ 14	, ,	44	7	50 837	1976 (2-4-0)		
A 28 @ Dallas Cowboys 12						J 31 Cincinnati (GB)	23	50,245
St. Louis Cardinals (GB)								
1966 (3-2-0)								
A 5 College All-Stars (@ Chicago)	S 11		31	13	50,858			
A 12 Chicago Bears (Milw) 10 10 13 47,034 A 12 Chicago Bears (Milw) 10 10 13 47,034 A 12 O Dealiss Cowboys 3 2 175,504 A 20 Dealiss Cowboys 3 2 175,504 A 27 Pittsburgh (GB) 17 6 50,861 A 13 Ny, Giants (Milw) 37 10 47,102 A 4 College All-Stars (@ Chicago) 27 0 70,934 A 12 Pittsburgh (GB) 31 20 50,861 A 13 Chicago Bears (Milw) 18 0 47,126 A 28 @ Dalias Cowboys 20 3 78,087 A 28 @ Dalias Cowboys 20 3 78,087 A 29 N, Giants (GB) 31 14 50,861 A 18 Chicago Bears (Milw) 18 0 47,126 A 28 @ Caleudand Browns 30 21 84,236 S 9 N, Giants (GB) 31 14 50,861 A 19 Chicago Bears (Milw) 7 10 47,127 A 10 N, Giants (GB) 7 10 47,127 A 11 Ny, Giants (GB) 7 10 47,127 A 12 Chicago Bears (Milw) 7 10 47,127 A 13 Pittsburgh (Milw) 7 10 47,265 A 14 Chicago Bears (Milw) 9 19 47,014 A 15 Chicago Bears (Milw) 9 19 47,014 A 16 Chicago Bears (Milw) 9 19 47,014 A 17 Chicago Bears (Milw) 9 19 47,014 A 18 My, Giants (GB) 31 19 50,861 A 18 NY, Giants (GB) 31 19 50,861 A 19 NY, Giants		, ,						
A 20 @ Dallas Covrboys								01,000
A 2 College All-Stars (@ Chicago) 37 10 47.102 A 28 College All-Stars (@ Chicago) 27 0 70.934 A 12 Pittsburph (GB) 31 31 50.861 A 13 New England (Milw) 9 13 55.021 A 14 Pittsburph (GB) 31 20 50.861 A 17.126 A 18 Chicago Bears (Milw) 18 0 47.126 A 28 Washington (Milw) 9 13 55.021 A 18 Chicago Bears (Milw) 18 0 47.126 A 28 Washington (Milw) 9 13 55.021 A 18 Chicago Bears (Milw) 18 0 47.126 A 18 Chicago Bears (Milw) 18 0 47.126 A 19 Chicago Bears (Milw) 31 14 50.861 A 19 Chicago Bears (Milw) 7 7 0 47.127 A 11 A 10 Chicago Bears (Milw) 7 7 0 47.127 A 11 A 19 Chicago Bears (Milw) 7 7 0 47.127 A 14 A 19 Chicago Bears (Milw) 7 7 0 47.127 A 14 A 19 Chicago Bears (Milw) 21 17 47.265 A 19 Chicago Bears (Milw) 21 17 47.265 A 19 Chicago Bears (Milw) 21 17 47.265 A 19 Chicago Bears (Milw) 9 19 47.014 A 18 Buffalo (GB) 7 6 54.857 A 19 Chicago Bears (Milw) 9 19 47.014 A 18 Buffalo (GB) 7 6 54.857 A 19 Chicago Bears (Milw) 9 19 47.014 A 18 Buffalo (GB) 7 6 54.857 A 19 A							20	51 179
S N.Y. Giants (Milw)								. ,
A 4 College All-Stars (@ Chicago) 27 0 70,934 A 12 Philadelphia (B) 14 19 53,180 A 12 Chicago Bears (Milw) 18 0 47,126 A 28 Q Dallas Cowboys 20 3 78,087 A 28 @ Dallas Cowboys 20 3 78,087 A A A 5 Assas City (GB) 14 17 54,453 5 2 @ Cleveland Browns 30 21 84,258 A 11 Washington 12 20 30,881 5 9 N.Y. Giants (GB) 31 14 50,861 A 19 St. Louis Cardinals (GB) 23 17 54,932 A 10 N.Y. Giants (GB) 31 15 50,861 A 4 Kansas City (GB) 14 10 53,994 A 2 2 College All-Stars (@Chicago) 31 17 47,265 41 11 77 4,265 A 3 1 7 60 (Chicago) 31 39 49,31 49 20 (Louis Cardinals (GB) 14 <td></td> <td></td> <td></td> <td></td> <td></td> <td></td> <td></td> <td></td>								
A 12 Pittsburgh (GB). 37 0 70,934 A 12 Pittsburgh (GB). 31 20 50,861 A 13 Pittsburgh (GB). 31 20 50,861 A 14 Pritsburgh (GB). 31 20 50,861 A 15 College All-Stars (@ Chicago). 37 0,87 B 2 @ Cleveland Browns. 30 21 84,236 B 3 N.Y. Giants (GB). 31 14 50,861 A 17 Chicago Bears (Milw). 7 10 47,127 A 10 N.Y. Giants (GB). 14 15 50,861 A 18 Chicago Bears (Milw). 7 10 47,127 A 10 N.Y. Giants (GB). 14 15 50,861 A 19 Chicago Bears (Milw). 7 10 47,127 A 10 R.Y. Giants (GB). 14 17 54,927 B 2 College All-Stars (@ Chicago). 34 17 69,917 A 10 N.Y. Giants (GB). 14 15 50,861 A 19 Chicago Bears (Milw). 7 10 47,127 A 10 R.Y. Giants (GB). 14 17 54,927 B 2 Chicago Bears (Milw). 21 17 47,265 B 3 N.Y. Giants (GB). 14 17 54,927 B 2 Cheveland Browns. 31 9 84,918		1967 (6-0-0)				3 . ()		
A 18	A 4	College All-Stars (@ Chicago)	27	0	70,934			
A 28	A 12	Pittsburgh (GB)	31	20	50,861		10	32,217
S 2 © Cleveland Browns 30 21 84.236 A 11 © Washington 12 20 30.831 30 21 84.286 A 19 St. Louis Cardinals (GB) 23 37 50.423 A 26 Cleelige All-Stars (@ Chicago) 34 17 69.917 A 10 N.Y. Giants (GB) 14 15 50.861 A 17 69.917 A 17 A 19 St. Louis Cardinals (GB) 23 17 50.423 A 26 Clincinnati (Milw) 14 15 50.861 A 19 St. Louis Cardinals (GB) 23 17 50.423 A 26 Clincinnati (Milw) 14 15 50.861 A 19 St. Louis Cardinals (GB) 23 17 50.423 A 28 Cloncinnati (Milw) 14 15 50.861 A 28 Clincinnati (Milw) 4 4 4 8 8 Unionati (Milw) 4 8 4 2 4 8 8 Unionati (Milw) 4 8 4 8 9 18 18 11 10 5 3						, ,		
N.Y. Giants (GB)								
A 2 College All-Stars (@ Chicago)								
A 2 College All-Stars (@ Chicago)							17	
A 19	A 2		34	17	69 917	1979 (3-1-0)		
A 24 @ Dallas Cowboys 31 27 72,014 A 31 Pittsburgh (Milw) 21 17 47,265 S 7 @ Cleveland Browns 31 9 84,918 1969 (4-2-0) A 9 N.Y. Giants (GB) 22 21 50,861 A 16 Chicago Bears (Milw) 9 19 47,014 A 16 Chicago Bears (Milw) 9 19 47,014 A 16 Chicago Bears (Milw) 9 19 47,014 A 16 Baltimore Colts (Milw) 3 17 49,223 A 28 @ Dallas Cowboys 13 31 73,764 A 28 @ Dallas Cowboys 14 17 54,876 A 30 @ Cleveland Browns 27 17 85,532 B 13 Atlanta (@ Canton, Ohio) 38 24 17,411 B 1970 (3-0-3) A 8 N.Y. Giants (GB) 31 31 56,263 A 15 Chicago Bears (Milw) 6 6 6 47,298 A 22 @ Dallas Cowboys 21 17 55,087 A 15 Chicago Bears (Milw) 6 6 6 47,298 A 20 @ Oakland 37 7 53,395 S 5 Cincinnati (Milw) 10 10 47,411 S 12 Buffalo (GB) 31 10 50,661 S 1971 (2-4-0) A 7 Chicago Bears (Milw) 0 2 47,248 A 28 Oakland (GB) 13 17 56,263 A 21 Miami (Milw) 10 7 47,286 A 22 @ Dallas Cowboys 35 34 72,389 A 28 Oakland (GB) 13 17 56,263 A 29 @ L.A. Raiders 3 24 40,906 S 4 @ Cincinnati (Milw) 10 7 47,286 A 29 @ L.A. Raiders 3 24 40,906 S 4 @ Cincinnati (Milw) 10 7 47,286 A 29 @ L.A. Raiders 3 24 40,906 S 4 @ Cincinnati (Milw) 10 7 47,286 A 29 @ L.A. Raiders 3 24 40,906 S 4 @ Cincinnati (Milw) 10 7 47,286 A 20 Qialas Cowboys 11 17 55,087 A 15 Chicago Bears (Milw) 10 7 47,286 A 29 @ L.A. Raiders 3 24 40,906 S 4 @ Cincinnati (Milw) 10 7 47,286 A 29 @ L.A. Raiders 3 24 40,906 S 4 @ Cincinnati (Milw) 10 7 47,286 A 20 Qialas Cowboys 11 17 54,876 A 14 W.Y. Jets (GB) 13 17 56,263 A 15 Chicago Bears (Milw) 10 7 47,286 A 16 Cleveland Browns (GB) 20 21 39,202 A 17 Chicago Bears (Milw) 10 7 47,286 A 18 Buffalo (GB) 14 56,663 A 18 Buffalo (GB) 14 56,663 A 19 @ Houston Oilers 3 20 46,460 A 18 Qialas Cowboys 11 17 55,4876 A 20 Cincinnati (Milw) 11 17 55,087 A 20 Cincinnati (Milw) 11 17 52,636 A 20 Cincinnati (Milw) 11 17 54,876 A 20 Cincinnati (Milw) 11 17 54,876 A 20 Cincinnati (Milw						A 4 Kansas City (GB)	10	53,994
A 31								
N.Y. Giants (GB)								
N.Y. Giants (GB)							33	33,410
A 9 N.Y. Giants (GB)	<u> </u>		- 0 .		01,010	, ,	0	10.070
A 16 Chicago Bears (Milw) 9 19 47,014 A 23 @ Dallas Cowboys 13 31 73,764 A 23 @ Buffalo 0 0 14 24,086 A 30 @ Cleveland Browns 27 17 85,532 S 6 Pittsburgh (GB) 31 19 50,861 S 13 Atlanta (@ Canton, Ohio) 38 24 17,411 T 1970 (3-0-3) A 8 N.Y. Giants (GB) 31 15 56,263 A 15 Chicago Bears (Milw) 6 6 6 47,298 A 22 @ Dallas Cowboys 35 34 72,389 A 30 @ Oakland 37 7 53,395 S 5 Cincinnati (Milw) 10 10 47,411 S 12 Buffalo (GB) 34 0 56,161 A 24 @ Denver (GB) 35 18 56,191 A 20 Cincinnati (Milw) 41 27 52,636 A 29 @ LA. Raiders 3 24 40,906 S 4 @ Cincinnati (Milw) 10 7 47,286 A 28 Oakland (GB) 13 17 56,263 A 28 Oakland (GB) 13 17 56,263 A 29 (Bernati (Milw) 10 10 7, 47,286 A 28 Oakland (GB) 13 17 56,263 S 4 @ Cincinnati (Milw) 10 10 7, 47,286 A 28 Oakland (GB) 13 17 56,263 S 4 @ Cincinnati (Milw) 10 10 7, 47,286 A 28 Oakland (GB) 13 17 56,263 S 4 @ Cincinnati (Milw) 10 10 7, 47,286 A 28 Oakland (GB) 13 17 56,263 S 4 @ Cincinnati (Milw) 10 10 7, 47,286 A 28 Oakland (GB) 13 17 56,263 S 4 @ Cincinnati (GB) 20 14 37,301 B 20 14 37,3	Δ9	, ,	22	21	50 861			
A 23 @ Dallas Cowboys								
S 6 Pittsburgh (GB)		@ Dallas Cowboys				A 23 @ Buffalo (24,086
S 13 Atlanta (@ Canton, Ohio) 38 24 17,411 1970 (3-0-3) 1970 (3-0-3) 38 24 17,411 1970 (3-0-3) 38 24 17,411 4 54,710 5 5 6 6 6 6 6 6 6 6					,		38	53,060
A 8 N.Y. Giants (GB)								
A 8 N.Y. Giants (GB)	5 10		50	<u>1</u>	,			
A 15 Chicago Bears (Milw) 6 6 6 47,298 A 22 @ Dallas Cowboys 35 34 72,389 A 30 @ Oakland 37 7 53,395 S Cincinnati (Milw) 10 10 47,411 S 12 Buffalo (GB) 34 0 56,161 A 20 Cincinnati (Milw) 41 27 52,636 A 21 Miami (Milw) 0 0 2 47,248 A 14 Pittsburgh (GB) 13 16 56,263 A 21 Miami (Milw) 10 7 47,286 A 28 Oakland (GB) 13 17 56,263 S 4 @ Cincinnati (Milw) 10 7 47,286 A 28 Oakland (GB) 13 17 56,263 S 4 @ Cincinnati (Milw) 10 7 47,286 A 29 Cincinnati (Milw) 10 7 47,286 A 20 Cincinnati (Milw) 10 7 47,286 A 21 Miami (Milw) 10 7 47,286 A 22 Cincinnati (Milw) 10 7 47,286 A 23 Cincinnati (Milw) 10 7 47,286 A 24 Cincinnati (Milw) 10 7 47,286 A 26 Cincinnati (Milw) 10 7 47,286 A 27 Cincinnati (Milw) 10 7 47,286 A 27 Cincinnati (GB) 10 31 56,263 A 11 Cincinnati (GB) 11 4 73,301 A 19 @ Houston Oilers 13 20 46,460 A 27 Chicago Bears (Milw) 10 7 47,222 S 2 St. Louis Cardinals (GB) 10 31 56,263 Indianapolis (GB) 35 18 56,191 A 29 Cleveland Browns (GB) 21 19 53,531 A 19 Cincinnati (Milw) 11 56,263 A 12 @ Seattle 12 39,888 A 19 @ Polizaci (GB) 11 4 73,301 A 11 Chicago Bears (Milw) 11 0 7 47,222 S 2 St. Louis Cardinals (GB) 10 31 56,263 Indianapolis (GB) 35 18 56,191 A 29 Cleveland Browns (GB) 21 19 53,531 A 29 Giventure (Application of Chicago Bears (Milw) 27 52,666 A 29 Giventure (Application of Chicago Bears (Milw) 11 0 7 47,222 S 2 St. Louis Cardinals (GB) 10 31 56,263 Indianapolis (GB) 35 18 56,191 A 29 Cleveland Browns (GB) 21 19 53,531 A 29 Giventure (Application of Chicago Bears (Milw) 27 52,666 A 29 Giventure (Application of Chicago Bears (Milw) 11 0 7 47,222 S 2 St. Louis Cardinals (GB) 35 18 56,263 A 14 N.Y. Jets (GB) 35 18 56,191 A 14 N.Y. Jets (GB) 35 18 56,191 A 14 N.Y. Jets (GB) 35 18 56,191 A 14 N.Y. Jets (GB) 35 18 56,191 A 14 N.Y. Jets (GB) 35 18 56,191 A 14 N.Y. Jets (GB) 35 18 56,191 A 14 N.Y. Jets (GB) 35 18 56,191 A 14 N.Y. Jets (GB) 35 18 56,191 A 14 N.Y. Jets (GB) 35 18 56,191 A 14 N.Y. Jets (GB) 35 18 56,191 A 14 N.Y. Jets (GB) 35 18 18 56,191 A 19 Sa,104 A 14 N.Y. Jets (GB) 35 18 56,181 A 19 Sa,14 N.Y. Jets (G	Δ 8	, ,	31	31	56 263			
A 22 @ Dallas Cowboys 35								
A 30 @ Oakland	A 22	@ Dallas Cowboys	35	34				
Name						A 14 N Y Jets (GR) 21	19	53 531
A 29 @ L.A. Raiders 3 24 40,906								
A 7 Chicago Bears (Milw) 0 2 47,248 A 14 Pittsburgh (GB) 13 16 56,263 A 21 Miami (Milw) 10 7 47,286 A 28 Oakland (GB) 13 17 56,263 A 2 Oction (GB) 20 14 37,301	0 12		04	- 0	30,101			
A 14 Pittsburgh (GB)	۸ 7	, ,	٥	0	47 940		41	39,888
A 21 Miami (Milw)						, ,		
A 28 Oakland (GB) 13 17 56,263								
A 5 Cincinnati (GB)	A 28	Oakland (GB)	13	17	56,263			
1972 (4-2-0) 1972								
A 5 Cincinnati (GB)	5 10		20	14	37,301			00,011
A 12 @ Miami		, ,	٠.			, ,	21	43 371
A 19 @ Houston Oilers 3 20 46,460 A 18 @ L.A. Rams 24 27 41,185 A 27 Chicago Bears (Milw) 10 7 47,222 A 25 Indianapolis (GB) 34 17 54,979 S 2 St. Louis Cardinals (GB) 10 31 56,263								
A 27 Chicago Bears (Milw)						A 18 @ L.A. Rams24	27	
S 2 St. Louis Cardinals (GB)						A 25 Indianapolis (GB) 34	17	54,979
S 9 Kansas City (Milw)					56,263			
	S 9	Kansas City (Milw)	20	0	47,281	*—1980 Hall of Fame Game called with 5:29	left (sev	ere lightning)

	1985 (1-3-0)					Ī	1999 (4-0-0)			
	, ,	<u>GB</u>	Opp	Attend		,	, ,	07	10	EO 04E
A 10	@ Dallas Cowboys	3	27	41,847	A 14		N.Y. Jets Denver (@ Madison, Wis.)	27 27	16	59,815 78,184
A 17 A 24	@ N.Y. Giants	2	10 24	35,798 49,703	A 2		@ New Orleans	38	12 17	53,074
A 24 A 31	Atlanta (Milw) N.Y. Jets (GB)	28 20	30	56,753	S		Miami	25	17	59,810
AUI	1986 (1-3-0)	20	- 00	30,730	- -	_	2000 (2-2-0)			00,010
	, ,			== ===	Α 4	1	N.Y. Jets	37	24	59.585
A 9	N.Y. Jets (@ Madison, Wis.)	38	14	73,959	A 1		@ Denver	20	26	75,367
A 16 A 23	N.Y. Giants (Milw) @ Cincinnati	14 12	22 34	41,774 44,261	A 2		@ Miami	14	17	60,287
A 30	New England (GB)	9	16	50,642	A 20		Cleveland Browns	34	33	59,687
A 00	1987 (0-4-0)		10	30,042	-		2001 (2-2-0)			
	,				A 1	1	@ Cleveland Browns	3	10	71,218
A 15	Denver (@ Phoenix)	14	20	67,500	A 20		Denver	22	7	59.177
A 22	Washington (@ Madison, Wis.) Cincinnati (GB)	0	33	64,768	A 2		Miami	17	12	59,547
A 29 S 5	Cleveland Browns (Milw) (ot)	20 24	28 30	44,515 37,707	A 3	1	@ Oakland	13	24	38,783
<u>5</u> 5	1988 (1-2-1)	24	30	31,101	-		2002 (3-1-0)			
	, ,				A 10	0	@ Philadelphia	13	20	58,546
A 6	N.Y. Giants (GB)	3	34	41,455	A 1		@ Arizona	29	21	35,716
A 13	@ Indianapolis	21	25	53,720	A 20	6	Cleveland Browns	27	20	62,668
A 19 A 27	Kansas City (Milw)(ot)	21 27	21 24	32,361 42.098	A 30	0	Tennessee	21	20	62,485
A 21	N.Y. Jets (@ Madison, Wis.)	21	24	42,090	-		2003 (2-3-0)			
	1989 (3-1-0)				Α 4	4	^Kansas City (@ Canton, Ohio)	0	9	22,385
A 12	N.Y. Jets (Milw)	28	27	22,931	Α :		@ Atlanta	27	21	68,818
A 19	Indianapolis (GB)	23	24	30,218	A 1	5	@ Cleveland Browns	38	31	70,348
A 26	Buffalo (@ Madison, Wis.)	27	24	30,432	A 2	3	Carolina	7	20	69,831
<u>S 1</u>	@ New England	16	0	26,549	A 2	8	Tennessee	3	27	69,126
	1990 (1-3-0)						2004 (1-3-0)			
A 11	Cleveland Browns (GB)	10	25	52,625	A 10	6	Seattle	3	21	69,718
A 18	New Orleans (@ Madison, Wis.)	27	13	47,848	A 2	1	New Orleans	19	14	69,666
A 25	Atlanta (Milw)	14	17	51,609	A 2	7	@ Jacksonville	7	9	50,846
A 31	@ Kansas City	14	27	42,806	_ S :	3	@ Tennessee	7	27	68,809
	1991 (2-2-0)						2005 (2-2-0)			
A 3	New England (GB)	28	7	52,852	A 1	1	San Diego	10	7	69,611
A 10	@ New Orleans	20	31	55,730	A 20	0	@ Buffalo	7	27	71,323
A 17	Buffalo (@ Madison, Wis.)	35	24	51,077	A 20	6	New England	3	27	69,501
A 24	Cincinnati (Milw)(ot)	16	19	52,390	S	1	@ Tennessee	21	17	69,010
	1992 (1-3-0)						2006 (1-3-0)			
A 8	Kansas City (GB)	21	13	54,322	A 1	2	@ San Diego	3	17	57,777
A 16	N.Y. Jets (@ Madison, Wis.)	7	24	41,517	A 19	9	Atlanta	38	10	69,845
A 22	@ L.A. Rams(ot)	13	16	41,252	A 2	8	@ Cincinnati	17	48	65,614
A 29	New England (Milw)	10	24	47,152	S	1	Tennessee	21	35	69,132
	1993 (1-4-0)			,	-		2007 (2-2-0)			
J 31	L.A. Raiders (@ Canton, Ohio)	3	19	23,863	A 1	1	@ Pittsburgh	13	9	57,151
A 7	Kansas City (Milw)	ە 21	29	23,003 51,655	A 18	8	Seattle	48	13	69,761
A 14	New Orleans (@ Madison, Wis.)	17	26	59,523	A 2	3	Jacksonville	13	21	69,268
A 20	@ New England	17	21	24,909	A 30	0	@ Tennessee	14	30	69,143
A 27	Indianapolis (GB)	41	10	56,811			2008 (1-3-0)			
	1994 (3-1-0)				A 1	1	Cincinnati	17	20	69,675
Λ C	, ,	1.4	c	E0 140	A 10	6	@ San Francisco	6	34	67,230
A 6 A 13	L.A. Rams (@ Madison, Wis.) Miami (Milw)	14 24	6 31	52,149 52.759	A 2		@ Denver	27	24	74,213
A 19	@ New Orleans	13	10	54,714	A 2	8	Tennessee	21	23	69,744
A 26	New England (GB)	24	20	57,722			2009 (3-1-0)			
	1995 (3-1-0)	-			A 1		Cleveland Browns	17	0	69,091
A 5	, ,	27	17	40.071	A 2		Buffalo	31	21	68,908
A 13	New Orleans (@ Madison, Wis.) @ Pittsburgh	36	17 13	49,071 49,025	A 2		@ Arizona	44	37	61,753
A 19	Indianapolis	17	20	55,624	<u>S</u> :	3	@ Tennessee	13	27	69,143
A 25	Washington	35	23	58,824			2010 (2-2-0)			
71.20	1996 (3-1-0)	- 00		00,021	A 1		Cleveland Browns	24	27	68,958
A 2		24	7	57.010	A 2		@ Seattle	27	24	65,586
A 11	New England Pittsburgh	24	17	57,918 59,284	A 20		Indianapolis	59	24	68,987
A 17	@ Baltimore Ravens	17	15	62,025	<u>S</u> :	2	@ Kansas City	13	17	63,843
A 24	@ Indianapolis	6	30	49,081			2011 (3-1-0)			
	1997 (5-0-0)			.,	A 1		@ Cleveland Browns	17	27	57,077
J 26	Miami	20	0	59,089	A 19		Arizona	28	20	67,688
J 31	New England	7	3	60,778	A 20		@ Indianapolis	24	21	65,285
A 8	@ Oakland	37	24	42,956	<u>S</u>	1	Kansas City	20	19	67,555
A 16	Buffalo (@ Toronto)	35	3	53,896			2012 (2-2-0)			
A 22	N.Y. Giants (@ Madison, Wis.)	22	17	76,704	Α :		@ San Diego	13	21	55,527
	1998 (2-3-0)				A 10		Cleveland Browns	10	35	68,201
A 2	, ,	<u>GB</u>	Opp	Attend 42.018	A 2		@ Cincinnati	27	13	52,584
A 2 A 8	Kansas City (@ Tokyo, Japan) (ot) New Orleans	27 31	24 7	42,018 60,080	A 30	U	Kansas City	24	3	67,999
A 16	Oakland	21	27	60,000			^—2003 Hall of Fame Game called w			
A 24	@ Denver	31	34	73,183				(se	vere ra	in, lightning)
A 28	@ Miami	7	21	61,915						
					505					

THE SHRINE GAME

- Green Bay plays host to the Seattle Seahawks on Aug. 23 in the 64th annual Upper Midwest Shrine Game, one of the NFL's longest team traditions.
- Each season, the Packers donate a percentage of the gate to the Shriners' Hospitals for Children.
- The Shriners' facilities provide specialized medical services, helping children with birth defects and other injuries, at absolutely no cost.
- To date, the series has raised more than \$3.4 million for the Midwest Shrine's burn centers and hospitals for crippled children.

SHRINE GAME (32-28-3)

SHRI	NE	GAME (32-28-3)
1950-82	, 198	4-94 games in Milwaukee; all others in Green Bay
Year		Result Attend
1950	_	Packers 16, Baltimore Colts 14 17,191
1951	_	Philadelphia 14, Packers 10 19,282
1952	_	N.Y. Giants 7, Packers 022,000
1953	_	Pittsburgh 26, Packers 23
1954	_	N.Y. Giants 38, Packers 27
1955	_	Packers 37, Chicago Cardinals 28 18,000
1956	_	Packers 27, Philadelphia 6
1957	_	Packers 16, Philadelphia 13 17,101
1958	_	Pittsburgh 3, Packers 0
1959	_	Chicago Bears 19, Packers 16 28,286
1960	_	Packers 35, Chicago Bears 7 35,118
1961	_	Packers 24, Chicago Bears 14 42,560
1962	_	Packers 35, Chicago Bears 21
1963	_	Packers 26, Chicago Bears 7
1964	_	Packers 26, Chicago Bears 7
1965	_	Packers 31, Chicago Bears 14 47,066
1966	_	Chicago Bears 13, Packers 10 47,034
1967	_	Packers 18, Chicago Bears 0 47,126
1968	_	Chicago Bears 10, Packers 7
1969	_	Chicago Bears 19, Packers 9
1970	_	Packers 6, Chicago Bears 6 47,298
1971	_	Chicago Bears 2 Packers 0 47 248
1972	_	Chicago Bears 2, Packers 0
1973	_	Packers 13, Chicago Bears 13 47,222
1974	_	Packers 13, St. Louis Cardinals 043,000
1975	_	Packers 13, Chicago Bears 9
1976	_	Atlanta 26, Packers 7
1977	_	Washington 13, Packers 9
1978	_	Cincinnati 17, Packers 1454,927
1979	_	Packers 45, Atlanta 35
1980	_	Baltimore Colts 17, Packers 3
1981	_	Packers 34, Oakland 14
1982	_	Packers 41, Cincinnati 27
1983	_	Cleveland Browns 21, Packers 20
1984	_	Packers 17, Chicago Bears 10
1985	_	Packers 28, Atlanta 24
1986	_	N.Y. Giants 22, Packers 1441,774
1987	_	Cleveland Browns 30, Packers 24 (ot) 37,707
1988	_	Packers 21, Kansas City 21 (ot)
1989	_	Packers 28, N.Y. Jets 27
1990	_	Atlanta 17, Packers 14
1991	_	Cincinnati 19, Packers 16 (ot)
1992	_	New England 24, Packers 10
1993	_	Kansas City 29, Packers 21
1994	_	Miami 31, Packers 2452,759
1995	_	Indianapolis 20, Packers 17
1996	_	Packers 24, Pittsburgh 17
1997	_	Packers 20, Miami 0
1998	_	Oakland 27 Packers 21 60 078
1999	_	Oakland 27, Packers 21 60,078 Packers 27, N.Y. Jets 16 59,815
2000	_	Packers 37, N.Y. Jets 24
2001	_	Packers 17, Miami 1259,547
2002	_	Packers 21, Tennessee 20
2003	_	Carolina 20, Packers 7
2004	_	Packers 19, New Orleans 14 69,666
2004		Packers 10, San Diego 7
2006	_	Packers 38, Atlanta 10
2007	_	Packers 48, Seattle 13
2007	_	Tennessee 23, Packers 21
2009	_	Packers 17, Cleveland Browns 0
2010	_	Cleveland Browns 27, Packers 24
2010	_	Packers 28, Arizona 20
2011 2012	_	Claveland Browns 35 Packers 10 68 201

Cleveland Browns 35, Packers 10. 68,201

THE BISHOP'S CHARITIES GAME

- In 1961, the Diocese of Green Bay approached Vince Lombardi about playing a second charitable contest in Green Bay (the Shrine game was already a fixture in Milwaukee).
- Lombardi, a devout Catholic, agreed to the contest. The original contract gave the Packers, their opponent and the church each one-third of the gate receipts.
- During the 1970s, the Packers and the church changed the contract so the Diocese would receive a flat donation, rather than a percentage.
- For more than 30 years, the church handled much of the game's business-related tasks, including game program and advertising sales, using a network of volunteers covering 14 northeastern Wisconsin counties. The Packers assumed many of those tasks beginning in 1994.
- To date, the series has raised more than \$3.7 million.
- In 2013, the Packers host the Arizona Cardinals on August 9 in the 53rd annual contest.

BISHOP'S CHARITIES GAME (28-23-1)

All gan	nes pl	ayed in Green Bay
Year	,00 p.	Result Attend
1961	_	Packers 20, N.Y. Giants 17
1962	_	Packers 20, N.Y. Giants 17
1963	_	Packers 24, N.Y. Giants 17
1964	_	Packers 34, N.Y. Giants 10
1965	_	Packers 44, N.Y. Giants 7
1966	_	Packers 17, Pittsburgh 6 50,861
1967	_	Packers 31, Pittsburgh 20 50,861
1968	_	N.Y. Giants 15, Packers 1450,861
1969	_	Packers 22, N.Y. Giants 2150,861
1970	_	Packers 31, N.Y. Giants 31
1971	_	Pittsburgh 16, Packers 13
1972	_	St. Louis Cardinals 31, Packers 1056,263
1973	_	Pittsburgh 30, Packers 22
1974	_	Denver 31, Packers 21
1975	_	San Francisco 24, Packers 3
1976	_	N.Y. Giants 20, Packers 16
1977	_	Cleveland Browns 19, Packers 14 53,180
1978	_	Kansas City 17, Packers 14
1979	_	Packers 14, Kansas City 10
1980	_	Denver 38, Packers 0
1981	_	Packers 35, Cleveland Browns 18
1982	_	Packers 21, N.Y. Jets 19
1983	_	Philadelphia 27, Packers 14
1984	_	Packers 34, Indianapolis 17 54,979
1985	_	N.Y. Jets 30, Packers 20
1986	_	New England 16, Packers 9
1987	_	Cincinnati 28, Packers 20
1988	_	N.Y. Giants 34, Packers 3
1989	_	Indianapolis 24, Packers 23
1990	_	Cleveland Browns 25, Packers 10
1991	_	Packers 28, New England 7
1992	_	Packers 21, Kansas City 13 54,322
1993	_	Packers 41, Indianapolis 10
1994	_	Packers 24, New England 20
1995	_	Packers 35, Washington 23
1996	_	Packers 24, New England 7
1997	_	Packers 7, New England 3 60,778
1998	_	Packers 31, New Orleans 7
1999	_	Packers 25, Miami 1759,810
2000	_	Packers 34, Cleveland Browns 33 59,687
2001	_	Packers 22, Denver 7
2002	_	Packers 27, Cleveland Browns 20 62,668
2003	_	Tennessee 27, Packers 3 69,126
2004	_	Seattle 21, Packers 3
2005	_	New England 27, Packers 3 69,501
2006	_	Tennessee 35, Packers 21 69,132
2007	_	Jacksonville 21, Packers 13 69,268
2008	_	Cincinnati 20, Packers 1769,675
2009	_	Packers 31, Buffalo 21
2010	_	Packers 59, Indianapolis 24 68,987
2011	_	Packers 20, Kansas City 19 67,555
2012	_	Packers 24, Kansas City 3 67,999
		* ****

BIRTH OF A TEAM, AND A LEGEND

On Aug. 11, 1919, a score or more husky young athletes, called together by Curly Lambeau and George Calhoun, gathered in the dingy editorial room of the old Green Bay Press-Gazette building on Cherry Street and organized a football team. They didn't know it, but that was the beginning of the incredible saga of the Green Bay Packers.

Lambeau and Calhoun struck the initial spark a few weeks before, during a casual street-corner conversation. It was apparently a "Why not get up a football team?" remark, but once they were interested, they wasted no time.

First they talked Lambeau's employer - a wartime industry called the Indian Packing Company, where he worked as a shipping clerk for \$250/month - into putting up money for jerseys.

Because the company provided jerseys and permitted the use of its athletic field for practice, the club was identified in its early publicity as a project of the company. With this tie-in, the name "Packers" was a natural, and Packers they have been ever since, although the Indian Packing Company had practically faded out of the picture before that first season was half over.

The first season the team won 10 and lost only one, against foes from Wisconsin and Upper Michigan. Games were played in an open field with no fences or bleachers, and interested fans "passed the hat." But the team was so successful by 1921 that Lambeau was backed by two officials of the packing plant in obtaining a franchise (Aug. 27, 1921) in the new national pro football league that had been formed in 1920. Cash customers didn't quite pay the freight and the team had to be forfeited at year's end.

This was the first in a long series of troubles that the now-famous team overcame, for in 1922 Lambeau gained other backers and bought the franchise back for \$250, including \$50 of his own money. Troubles continued during that season. One game was rained out and the insur-

ance company wouldn't pay off because the official amount of rain was one one-hundredth of an inch short of that required in the policy.

However, another storm late in the season, when the Packers were scheduled to play the Duluth Kelleys, threatened to throw Lambeau further into debt. But A.B. Turnbull, Green Bay Press-Gazette general manager, advanced Lambeau the Duluth guarantee. He then lobbied town businessmen ("The Hungry Five") behind the team, and formed the Green Bay Football Corporation.

From those modest and somewhat tenuous beginnings, the Packers have gone on to earn national stature and virtual world-wide recognition by winning more championships (13) over the intervening 80-plus years than any team in pro football.

These achievements, while representing a town of approximately 100,000 in competition with the country's largest markets, have endeared the Packers to the nation. The David vs. Goliath concept and the team's unique status as a publicly owned corporation have intrigued generations.

The Packers' colorful saga spans 90 years from the "Iron Man"





Calhoun



Lambeau

Lambeau family immigrates from Belgium to North-

Earl "Curly" Lambeau, outstanding athlete at Green

Lambeau contracts severe tonsillitis after 1918 season

out until infection subsides, he misses 1919 spring

semester, and eventually gives up collegiate career

George W. Calhoun, who'd covered Lambeau when

he starred at East, bumps into him on street; the two strike up conversation, and decide to start team.

Company, donates \$500 for blue and gold uniforms,

and allows team to practice on company property.

Acme Packing Company purchases assets of Indian

Acme ownership, team enters new American Profes-

sional Football Association (renamed NFL in 1922).

Packing Company, including its fledgling team. Under

Lambeau's employer, Green Bay's Indian Packing

and comes home. Told by doctor his tonsils can't come

Bay East High School, enrolls at Notre Dame and

makes varsity as freshman under Knute Rockne.

EVENTS THAT LED TO THE PACKERS' BIRTH

east Wisconsin in 1870s.

with Fighting Irish.

day, which finds Mike McCarthy presiding as the team's 14th head coach

THE IRON MAN ERA

With good financial backing, Lambeau picked up college stars from all over the country, plus some unknowns who turned out to be "greats." In 1929, tiny Green Bay won the first of three straight national professional football championships, pacing stalwarts from New York and Chicago in league standings (the playoff system began in 1933). The 1929-31 title teams featured all-time pro greats like Red Dunn, Verne Lewellen, Cal Hubbard, Bo Molenda, Jug Earp, Mike Michalske, Johnny (Blood) McNally, Bill Kern, Arnie Herber, Lavvie Dilweg, Tom Nash, Milt Gantenbein and Hank Bruder. In many games, players would play for almost the full 60 minutes. These teams were hailed all over the country as some of the greatest ever.

THE HUTSON PERIOD

Trouble flared again in 1934, when a fan fell from the

stands, sued and won a \$5,000 verdict. After their insurance company went bankrupt, the Packers went into receivership and were just about to fold when Green Bay businessmen came to the rescue again, raised \$15,000 in new capital and reorganized the club.

About this time (1935), a rather slight, lanky end by the name of Don Hutson came to the club. He actually signed two contracts, with Green Bay and the Brooklyn Dodgers. But commissioner Joe Carr awarded Hutson to the Packers, because Green Bay's postmark was earlier.

From his first game on, Hutson became the terror of the league and the secret of Green Bay's next three

championships. His arrival and corresponding attendance increases allowed the team to buy itself out of receivership



MEN WHO INFLUENCED THE PACKERS' INFANCY

and Hutson catching anything they threw at him.

despite any kind of a stop-Hutson defense. Green

Bay won championships in 1936, 1939 and 1944.

- George Whitney Calhoun, sports editor, Green Bay Press-Gazette; team manager, publicist and traveling secretary from 1919-47; used paper to personally target and recruit local athletes for first gathering in 1919, and to draw fans to game during financially shaky early seasons. Passed his hat along sidelines at Hagemeister Park to raise money for team.
- Earl "Curly" Lambeau, founder and first team captain; persuaded employers to purchase equipment and join American Professional Football Association (became NFL); starred as player from 1921-29; coached team for 31 seasons
- Frank Peck, Lambeau's boss at Indian Packing Company. handed team \$500 for first uniforms and equipment.
- John Clair, chairman, Acme Packing Company, bought team and Indian Packing Company in 1919; convinced by Lambeau to apply for franchise in new American Professional Football Association (NFL); forfeited financially unstable team after 1921 season
- Don Murphy, Lambeau's friend; drove to Canton and 1922 league meeting with Lambeau, who wanted to re-enter league (NFL banished franchise for using active college players in 1921); upon arrival, Murphy sold his Marmon Roadster for \$1,500, gave \$200 to Lambeau to meet most of \$250 re-entry fee (Lambeau chipped in \$50 of own money), and used some of the rest to buy Green Bay train tickets. In return, Lambeau allowed Murphy to play in one game (he covered on season's first non-league kickoff at Duluth, Sept. 24)
- Andrew B. Turnbull, general manager, Green Bay Press-Gazette; first president of Packers corporation; kept team afloat in 1922, then rallied local businessmen to purchase stock and turn Packers into nonprofit corporation in August 1923.

THE FIRST GAME

The Packers played independently from 1919-20. After joining the American Professional Football Association (renamed NFL in 1922), they played their first official league game Oct. 23, 1921, a 7-6 win over the Minneapolis Marines at Green Bay's Hagemeister Park.

With about six minutes left in the fourth quarter, the Marines muffed Cub Buck's punt, and Dave Hayes recovered at the Minneapolis 35. Three plays later, with the crowd chanting "Throw a forward," Curly Lambeau hit Buff Wagner for 18 yards. The franchise's first completion, the play set up Art Schmael's 4-yard touchdown run. Lambeau's extra point, with Buck holding, gave the Packers their first win.

Minneapolis 6 0 0 0 — 6 Green Bay 0 0 0 7 — 7

Starting Lineup—LÉ Bill DuMoe, LT Cub Buck, LG James Cook, C Fee Klaus, RG Sammy Powers, RT Jab Murray, RE Dave Hayes, QB Adolph Kliebhan, LHB Grover Malone, RHB Buff Wagner, FB Art Schmaehl.

Others who played—G Joe Carey, B Lynn Howard, B Curly Lambeau, E Lyle Wheeler, G Milt Wilson.

PACKERS FIRSTS

Game, Win—Sunday, Oct. 23, 1921, 7-6 victory over Minneapolis Marines, Hagemeister Park, Green Bay. Loss—Oct. 30, 1921, 13-3 decision to Rock Island Independents, Hagemeister Park.

Forward Pass—Curly Lambeau, incomplete, intended for Lyle "Cowboy" Wheeler, vs. Minneapolis, Oct. 23, 1921.

Reception—Buff Wagner, from Curly Lambeau, 18 yards, vs. Minneapolis, Oct. 23, 1921.

<u>Touchdown</u>—Fullback Art Schmaehl, 4-yard run, vs. Minneapolis, Oct. 23, 1921.

<u>Touchdown Pass/Reception</u>—Curly Lambeau to Bill DuMoe, 35 yards (fake kick) vs. Hammond Pros, Nov. 13, 1921, Hagemeister Park.

Field-Goal Attempt—Curly Lambeau, good from approximately 25 yards (drop kick), vs. Rock Island Independents, Oct. 30, 1921, Hagemeister Park. Point After Touchdown—Curly Lambeau with Cub Buck holding, vs. Minneapolis, Oct. 23, 1921, Hagemeister Park.

After Hutson's retirement, Packer fortunes again declined. The disastrous pro football war, between the NFL and the new All-America Football Conference, brought on another financial crisis after the 1949 season. From 1946-48, the financially strapped Packers lost two of their three No. 1 draft choices to the AAFC, unable to bid with the rival league. Desperate for new income, the Packers held an old-timers' game and intra-squad scrimmage on Thanksgiving Day, 1949, and raised \$50,000.

In the midst of the turbulent times, Lambeau lost an internal power struggle – which ultimately began when he used \$25,000 to purchase Rockwood Lodge for training camp. Lambeau resigned, Jan. 31, 1950, ending his 31-year run in Green Bay, to become the Chicago Cardinals' head coach.

RONZANI REGIME

To replace Lambeau, the Packers hired Gene Ronzani of the Bears, the most significant step in yet another major reorganization and rebuilding effort. Nearly \$125,000 was raised in a giant 1950 stock sale all over the state. Under Ronzani, Green Bay's best season was 1952; the Packers were in the thick of the title chase until the season's last weeks. In 1953, the team played erratic ball and Ronzani resigned with two games remaining.

Before he departed, though, Ronzani hired Jack Vainisi as fulltime talent scout. Vainisi would receive credit for discovering the six Packers Hall of Famers drafted from 1953-58: C Jim Ringo, T Forrest Gregg, QB Bart Starr, HB Paul Hornung, FB Jim Taylor and LB Ray Nitschke.

BLACKBOURN TAKES OVER

The Packers overhauled their front office and coaching staff in 1954, hiring Verne Lewellen, all-time Packers great, attorney and businessman, as general manager. Reaching into the college ranks, Green Bay named Lisle Blackbourn, of Marquette University, its third coach. The Packers were 17-31 during Blackbourn's four years (1954-57).

On April 3, 1956, voters approved a referendum to fund construction of a new stadium. The Packers dedicated the facility (renamed Lambeau Field in 1965) on Sept. 29, 1957.

McLEAN MOVES UP

Likable Ray "Scooter" McLean moved up from being an outstanding assistant coach to guide the destiny of the Packers for **1958**. McLean resigned in December after a 1-10-1 record, the worst in Packers history, in his lone season as head coach.

THE LOMBARDI ERA

The Packers took their time choosing a new coach after McLean's resignation. Vainisi conducted Phase II of the 1959 draft by himself, as the team debated whether to hire a general manager as well as a coach, or one person for both positions. The search spanned from the CFL to the college ranks, and even included a GM application from Lambeau.



Vainisi

On. Jan. 28, when team president Dominic Olejniczak recommended to the committee a littleknown New York Giants assistant, longtime committee member John Torinus replied, "Who the hell is Vince Lombardi?"

The committee, and the world, quickly found out. Within hours after his arrival on Feb. 2, Lombardi told the committee, "I want it understood that I am in complete command here." Two days later, the Packers officially gave Lombardi both titles.

In his first season, 1959, Lombardi went 7-5, winning unanimous Coach of the Year recognition. Then in 1960.



the Packers captured the Western Division title, only to lose the NFL title game

at Philadelphia. However, Lombardi rebounded to win world championships in 1961, '62, '65, '66 and '67.

His teams finished no lower than second from 1960-67 and became the standard of football excellence. In nine years, Lombardi went 98-30-4 (.766), including 9-1 in the postseason, winning his final nine playoff games.



SOLID FOOTBALL, SHAKY FINANCES, 1922-35

- Packers use two active Notre Dame players in non-league game against Chicago Supremes after 1921 season. Upset at teams using illegal players, league makes example of Packers, strips Green Bay of team (Jan. 28, 1922). NFL owners reinstate Packers at Canton league meeting, after Lambeau apologizes, pays \$250 franchise fee, making him team's new owner.
- Fearing weather would scare fans in 1922, team purchases rain insurance for Oct. 8 Racine game; if official precipitation was at least.1 inches, insurance would pay Racine's guarantee; rained only.09 inches, game drew minimal attendance, and Packers were stuck with debt to opponent.
- On Nov. 4, 1922, with team too poor for rain insurance and fearing another sparse turnout for next day's game with Columbus, Andrew Turnbull advances Lambeau funds to pay guarantee, then after season recruits local businessmen, turns Packers into nonprofit corporation in August 1923, and holds first stock sale, raising \$5,000.
- Small-town Packers gain national respect, defeating mighty Giants at Polo Grounds, 7-0 Nov. 18, 1928
- Lambeau signs Johnny Blood, Cal Hubbard and Mike Michalske before 1929 season, wins three straight NFL titles (1929-31).
 - Fan falls from bleachers, sues, court awards \$5,000. Packers turn to their public-liability (mutual) insurance company, but it is a casualty of Great Depression; team needs additional \$2,500 to settle with creditors.
- Circuit court judge and Packers fan Henry Graass turns team into receivership of CPA Frank Jonet, Packers stockholder who allows team to be reorganized from Green Bay Football Corporation to Green Bay Packers, Inc.
- President Lee Joannes organizes 1935 stock drive, raises \$15,000, pays off all debts.

BENGTSON PERIOD

Following the third consecutive title in 1967, Lombardi turned over the head-coaching duties to Phil Bengtson and one year later announced that he was leaving Green Bay to become coach/GM of the Washington Redskins. Bengtson coached the Packers from 1968-70, compiling a 20-21-1 record. He resigned in December 1970.

THE DEVINE DAYS

Dan Devine, one of the nation's most successful college coaches, succeeded Bengtson as head coach and general manager in January 1971. After settling for a 4-8-2 record during his first year, Devine and the Packers appeared on the road to new heights when 1972 produced a 10-4 record and the team's first Central Division title since 1967. But the Packers' Super Bowl hopes dissolved in the second half of 1973 and they slipped to 5-7-2. They continued their recession in 1974, going 6-8, and Devine resigned.

THE STARR TREK

The most successful field general in pro football history, winning five world championships from 1961-67, Bart Starr accepted the challenge to lead the Packers out of the NFL wilderness, agreeing to a three-year contract as head coach and general manager, Dec. 24, 1974. Starr asked for "the prayers and patience of Packer fans everywhere...We will earn everything else."

Álthough he had a 4-10 record in 1975, the baptismal season of a massive rebuilding project, Starr gave fans new hope by assembling a sound organization and restoring a positive attitude, underscored by three victories in the last five games of the '75 season. He continued the resurgence in 1976, leading the Packers to a 5-9 record, highlighted by a three-game, mid-season winning streak. Major and key injuries slowed the comeback in 1977 but a strong finish produced a 4-10 mark. Hopes soared in 1978 when the Packers posted their first

winning slate since 1972, an 8-7-1 record, only to be temporarily dampened in 1979 by a record rash of injuries which spawned a 5-11 mark. Another injury epidemic, one which saw 27 players on injured reserve during the course of the season, struck in 1980, forcing the Packers to settle for a 5-10-1 record.

Rebounding strongly in 1981, they rallied from a disappointing 2-6 start to mount one of the most dramatic comebacks in team history, closing with a 6-2 rush (an 8-8 mark), one win shy

of the playoffs.

The Packers continued the upsurge in 1982, when they qualified for the playoffs for the first time since 1972 by going 5-3-1 during the strike-interrupted season. They then embellished that performance by routing St. Louis 41-16 in the first round of the NFL's Super Bowl Tournament, before bowing to Dallas (37-26) despite a record-setting, 466-yard offensive effort. Starr was relieved of his head-coaching duties Dec. 19, 1983, after the Packers finished the season's final week.




On Dec. 24, 1983, Forrest Gregg, a former Starr teammate and one of the premier offensive tackles in football history, became the Packers' ninth head coach. Gregg had led Cincinnati into Super Bowl XVI following the 1981 season. Gregg, whose 19-6 Cincinnati record over the 1981-82 seasons was the best in pro football, received a five-year contract.

In taking over, he declared: "I took this job to field a winning team. That will happen."

Gregg's prediction began to bear fruit in the second half of the 1984 season when the Packers rebounded from an injury-ridden 1-7 start to win seven of their last eight.

Because of injuries and other complications, however, 1985 followed the '84 script, the Packers getting off to a 3-6 start before mounting a strong finish to again close at 8-8, winning





five of their last seven.

Gregg, convinced the time had come to rebuild a team that was 8-8 three straight years, and was "starting to get old," made sweeping personnel changes in 1986. The young Packers, their task complicated by injuries to key performers, got off to an 0-6 start, then began to mature in midseason and finished 4-12.

Following the **1987** season, when the club finished third in the NFC Central (5-9-1), Gregg resigned (Jan. 15, 1988) to become head coach at his alma mater, Southern Methodist University.

INFANTE SIGNS ON

Nineteen days later (Feb. 3), Cleveland Browns offensive coordinator Lindy Infante, recognized throughout the NFL as a brilliant innovator, signed a five-year contract. Plagued by turnovers and kicking problems, Infante's first team, in 1988, was 4-12, but left fans with hopes for the future by winning its last two games.

Building on that positive note, Infante in 1989 led the Packers to a 10-6 record — their best in 17 years — and within one game of the playoffs, spicing that turnabout with a league-record four one-point victories.

in 1990, subsequent high hopes for the team's first postseason berth in a non-strike year since 1972 evaporated when the Packers — with a contending, 6-5 record after 11 games — ended the year with five straight losses.

The Packers continued to decline in **1991** (4-12). New Executive Vice President/General Manager Ron Wolf dismissed Infante on Dec. 22. Green Bay had hired Wolf on Nov. 27, and gave him full football-operations authority.

THE HOLMGREN ERA

Wolf named Mike Holmgren, offensive architect of San Francisco's four-time Super Bowl champions, to succeed Infante, Jan. 11, 1992. Holmgren, sought by five other clubs, got a five-year contract.

In his first season, **1992**, the former USC field general directed the Packers to a 9-7 record and within sight of the playoffs. He became only the third Packers head coach with a winning record in his first season, punctuated by a six-game winning streak, the team's longest since 1965.

Holmgren took his team to the playoffs in 1993 – despite losing four starfers to injury. Forging a second straight 9-7 record – against a considerably more demanding schedule – Green Bay got its first playoff berth in 10 years. In the first round, the Packers came from behind in the last minute to eliminate Detroit, 28-24. They then fell at Dallas. 27-17. in the divisional round.

In 1994, the Packers registered a third consecutive 9-7 mark and second straight playoff trip – the first time that had happened since the Titletown days of the '60s. Riding a three-game winning streak into the postseason, they parlayed a record defensive performance and a turnover-free offensive effort into a 16-12 victory over Detroit – their first home playoff game since the 1982 season – holding the incomparable Barry Sanders to minus-1 yard in 13 attempts. The Packers advanced without the services of All-Pro receiver Sterling Sharpe, whose neck injury, diagnosed after the regular-season finale, ended his brilliant Green Bay career. For the second straight year, the Packers' run ended in Dallas, 35-9.

Closing ranks with great results following Sharpe's loss, the

FIRST QUARTERBACKS

The Green Bay Press-Gazette, in editions following the inaugural league game Oct. 23, 1921, vs. Minneapolis, listed Adolph Kliebhan as the first starting quarterback in team history. Kliebhan, however, played his only career league game that afternoon, and didn't see many plays.

While Kliebhan was the first starter, Curly Lambeau was really the team's first "field general." Lambeau would have started the Marines game had he not kept himself out after starting each of the four non-league contests. Lambeau threw both Packers passes that day. In fact, he started four of the team's remaining five games. (Art Schmael started the Packers' second game, vs. Rock Island, Oct. 30, 1921; Lambeau started the last four.)

Toward the end of Lambeau's playing days, he turned mainly to **Red Dunn**. However, **Arnie Herber**, who played from 1930-40 and like Lambeau hailed from Green Bay, was the team's first pure passer. Don Hutson, credited with inventing pass patterns, formed the Herber-to-Hutson combination, which terrified opponents from 1935-40.

From Lambeau to Bart Starr, Brett Favre and Aaron Rodgers, more than 125 Packers have attempted a pass, many in the 1920s when the snap usually went to the halfback, who also called the cadence.

LICI

1995 Packers put together one of the hallmark seasons in their history. Winning six of their last seven games, they captured their first NFC Central Division crown since 1972, then made their best postseason showing in more than 28 years, forging all the way to the NFC Championship Game.

n route, they closed the regular season 11-5 – their best mark since the 1966 NFL championship club (12-2) – and followed by dispatching the Falcons, 37-20, in a first-round playoff at Lambeau Field. Building on that win, the Packers mounted one of the premier performances in their postseason history, formally dethroning the defending Super Bowl champion San Francisco 49ers in their own stadium, 3Com Park, 27-17. Again, however, dreams of a Super Bowl floundered in Dallas, 38-27, in the NFC title game, after the Packers led 27-24 at the end of three quarters.

Putting nearly three decades of disappointment emphatically behind, the Packers rewarded their long-patient faithful in 1996. Shunting aside eight of their first nine foes, they swept to a 13-3 record and their second straight division championship. Then, they captured their first NFL title since 1967, dispatching New England, 35-21. in Super Bowl XXXI at the Louisiana Superdome.

Displaying impressive consistency on both sides of the ball, they documented their superiority, outscoring three opponents 100-48 in a postseason sweep. Appropriately, the first two wins were before their Lambeau loyalists – a 35-14 divisional triumph over the 49ers and a 30-13 win over the upstart Carolina Panthers in the NFC title game.

In winning a 12th NFL championship, extending their own league record, the Packers joined an elite group of teams with three or more Super Bowls (Dallas, San Francisco, Pittsburgh, Oakland and Washington).

The Packers thus entered 1997 with an opportunity to win back-to-back Super Bowls for a second time — and came breathtakingly close to achieving their objective. Sweeping to a second consecutive 13-3 mark, tying a club record with 13 wins, they primed for the playoffs by ending the season with five straight wins. After a third consecutive division title, they launched their bid at Lambeau Field in workmanlike fashion, turning back Tampa Bay in the divisional playoff, 21-7. The win padded their all-time home-field postseason record to 12-0, extending the longest such winning streak in pro football history.

Forced to win on the road for a return to the ultimate game, the Packers smothered the 49ers on a soggy, rain-swept afternoon in San Francisco, 23-10. Garnering a berth in the Super Bowl, Green Bay held the Niners without an offensive touchdown.

In a see-saw affair, Super Bowl XXXII in San Diego found the Packers trailing Denver at halftime, 17-14. Hopes of a repeat were high, however, when quarterback Brett Favre engineered an 85-yard drive, knotting the contest, 24-24, early in the fourth quarter. But the Broncos later scored with only 1:45 remaining and a last-minute Packers drive fell short when Favre's pass for tight end Mark Chmura fell incomplete inside the Denver 20, with only 28 seconds left, sealing the Broncos' 31-24 win.

A third straight Super Bowl trip, a realistic goal at the outset, eluded the Packers in 1998, their 80th season. Historic accomplishment, however, did not, as they advanced to the playoffs for the sixth year in a row, a team record, while posting a seventh consecutive winning season. Green Bay overcame multiple injuries, including the loss of Pro Bowl running back Dorsey Levens (out nine games) and center Frank Winters (stretch run and postseason), each with a broken leg. They set another team record by stretching their Lambeau Field winning streak to 25 games - the second longest in NFL history - before falling to the Minnesota Vikings Oct. 5. They finished 11-5, equaling another team standard by posting a double-digit victory total for the fourth consecutive year (11-5 in 1995, 13-3 in both 1996 and 1997). The only other time Green Bay had strung together four seasons of 10-plus wins was 67 years earlier - Lambeau's triple NFL champions of 1929-32 (12-0-1 in 1929, 10-3-1 in 1930, 12-2 in 1931 and 10-3-1 in 1932)

In the wake of these considerable achievements, the Packers'



season came to a dramatic and painful end in an NFC Wild Card game at San Francisco, when a 27-23 lead abruptly dissolved into a 30-27 49ers victory. Steve Young's 25-yard touchdown pass to Terrell Owens sealed the game with just three seconds left.

Only five days later, Holmgren resigned to become head coach and director of football operations for the Seattle Seahawks.



ROUGH RHODE(S)

Moving swiftly, Wolf tabbed Ray Rhodes, former Eagles head coach and Green Bay defensive coordinator, as the Packers' 12th head coach, Jan. 11, 1999. The Packers launched **1999** under Rhodes in breathtaking fashion, winning three of the first four games in the last minute. Fate, however, suddenly stopped smiling as Green Bay (8-8) missed the playoffs for the first time since 1992, ending seven straight winning seasons. Saying the Packers lacked the needed toughness and fire, Wolf relieved Rhodes soon after the season finale.

THE SHERMAN TENURE

After searching more than two weeks, Wolf surprised many NFL observers by naming Mike Sherman as the Packers' 13th head coach, Jan. 18, 2000. Sherman in 2000 surmounted multiple injuries, including Favre's prolonged bout with elbow tendinitis, and finished 9-7, inches from the playoffs.

One month after a stirring finish — a four-game winning streak — Wolf retired as the team's executive vice president and general manager, Feb. 1, 2001, and President Bob Harlan quickly named Sherman to replace Wolf. Sherman became the first head coach with the GM title since Starr in 1980.

Wolf's impressive nine-year tenure included 101 total victories (including eight in the playoffs) and the NFL's best regular-season record (83-45) since the 1993 advent of free agency.

Now with full authority over football, Sherman answered in 2001 by returning the Packers to the playoffs, improving his winning percentage to .656 (21-11), best ever over a Packers coach's first two years. Behind Favre and explosive Ahman Green (1,981 yards from scrimmage), the Packers went 12-4, but couldn't grasp the division title, despite sweeping the division champion Bears. The Packers knocked off the Niners in a Wild Card playoff, but couldn't get past eventual NFC champion St. Louis.

In 2002, Green Bay overcame an injury-plagued season to tie for the league's best record at 12-4. Despite injured starters missing 63 combined games, the Packers clinched their division, the inaugural NFC North title, on Dec. 1. Favre finished two votes shy of a fourth MVP, and defensively, behind Pro Bowler Darren Sharper, the team ranked third in the NFL against the pass and led the league with 45 takeaways, six more than any other team. But Michael Vick and the Falcons became the first team ever to beat the Packers at home in the playoffs.

A return to the NFC Championship slipped painfully through the Packers' fingers in 2003. Donovan McNabb led the Eagles to a comefrom-behind, 20-17 overtime win to end an emotional Packers run in the Divisional playoffs.

The loss snapped a memorable five-game winning streak. The stretch included changes to three of the most-revered records in Stretch included changes to three of the most-revered records in Packers history (Gregg's 33-year-old consecutive-games streak, broken by Favre; Jim Taylor's 41-year-old season rushing record, Green; and Don Hutson's 58-year-old career scoring mark, Ryan Longwell). Green Bay captured an improbable division title in the last two minutes of the season, when Arizona upset Minnesota and the Lambeau Field crowd broke the news to the Packers.

Adding to the hallmark of Sherman's tenure, the Packers overcame a 1-4 start in 2004, the club's roughest since 1991, to finish 10-6 and win a third straight division title. The 9-2 stretch run featured four wins on last-second field goals by Longwell, including a 34-31 division-clinching win in Minnesota on Christmas Eve.

However, just two weeks later the same Vikings avenged the loss with a 31-17 win in a Wild Card playoff at Lambeau Field.

On Jan. 14, 2005, Harlan restructured the team's football operations, naming Ted Thompson general manager, with full authority over football decisions. Harlan said he based the decision on his belief in a preferred structure – separate individuals for the GM and headcoach positions.

Only 37 minutes into the 2005 regular season, the Packers lost

leading receiver Javon Walker (knee). In the ensuing weeks, the team also lost starting halfback Green (quadricep) and several other key offensive performers, contributing to a 4-12 mark.

Following the season on Jan. 2, saying it was time for a new face to lead the team, Thompson dismissed Sherman.

THE PRESENT

Thompson underwent a grueling nine-day search to tab Mike McCarthy the franchise's 14th head coach (Jan. 12, 2006).

McCarthy guided the Packers to a resilient four-game winning streak to close his first season as head coach with an 8-8 record, keeping the team in contention for the playoffs until the final weekend of 2006, when mere percentage points dubbed the Giants the NFC's last postseason qualifier.

McCarthy was disappointed the Packers just missed the playoffs, particularly because the team was as healthy as it had been all season and was playing its best football the last month. But the NFL's youngest club carried that momentum into 2007, winning its first four games and ultimately tying the franchise record for regular-season victories with a 13-3 mark. McCarthy also tied Sherman's team mark for the most wins by a head coach in his first two seasons (21).

With Joe Philbin taking over as offensive coordinator, Ryan Grant emerging at midseason as a feature back, and Favre enjoying a brilliant final season in Green Bay, the offense finished second in the league, its highest ranking since 1983.

Grant then posted franchise playoff records of 201 rushing yards and three touchdowns in a 42-20 snow-filled NFC playoff triumph over Seattle at Lambeau, but the club's quest for a fifth Super Bowl appearance came up agonizingly short.

In the third-coldest game in NFL championship history, with a temperature of minus-1 and wind chill of minus-23 at kickoff, Green Bay fell at home, 23-20, in overtime to the New York Giants in the NFC Championship Game.

In 2008, the torch was passed to Aaron Rodgers from Favre, who retired in March with virtually every significant NFL passing record, un-retired in July and was traded to the New York Jets during the first week of training camp. Rodgers became just the second quarterback in league history to pass for more than 4,000 yards in his first season as a starter, and the offense produced a 4,000-yard passer, 1,200-yard rusher (Grant) and two 1,000-yard receivers (Greg Jennings, Donald Driver) for the first time in team history.

On defense, the team set a franchise record with seven touchdowns, including six on interception returns, leading to Pro Bowl berths for three-fourths of the starting secondary in Nick Collins, Charles Woodson and Al Harris. But that wasn't enough to overcome injuries and other shortcomings on that side of the ball, and with the team losing seven games by four points or less, the final 6-10 mark was just the franchise's second losing season dating back to 1992.

That led to a series of changes on the coaching staff, most of them on defense, as McCarthy hired Dom Capers as his new defensive coordinator to institute a switch to a 3-4 scheme. The players responded faster than most predicted in 2009, climbing all the way to No. 2 in the league in yards allowed and No. 1 against the run for the first time in team history, setting a franchise record for fewest rushing yards allowed per game (83.3).

That defensive prowess was highlighted by Woodson winning NFL Defensive Player of the Year, rookie Clay Matthews leading the team in sacks, and Collins joining both as Pro Bowl honorees. Combined with another dynamic season on offense – as the quartet of Rodgers, Grant, Jennings and Driver repeated their feat of the prior year and a new franchise record for points (461) was established – the Packers won seven of their final eight regular-season games to finish 11-5 and earn an NFC Wild Card playoff berth.



A UNIQUE FRANCHISE

- No owner (last remaining publicly owned pro sports team, 4,750,937 shares, 112,120 stockholders, none of whom receive dividend on initial investment).
- Team plays in major sports' smallest TV market 70th (New Orleans, 53, is closest).
- Packers have 14 playoff appearances in last 19 years, and won most NFL titles (13).
- Green Bay has 21 Pro Hall of Famers, second most in league
 Team has averted four financial collapses: 1921, 1922, 1934 and 1950, each time gaining monetary support from
- In a century of franchise movement, only 10 other pro sports teams – none in football – have held same moniker in same location longer (nine baseball, one hockey).
- Only two other pro sports venues have been in continuous use longer than Lambeau Field (1957) – Boston's Fenway Park (1912) and Chicago's Wrigley Field (1916).
- With season-ticket holders from all 50 states, as well as Washington, D.C., Canada, Japan and Australia, the team's waiting list has nearly 100,000 names on it. People who were recently awarded season tickets put their names on the waiting list in the mid-1970s.
- Packers have most fans in league based on recent Harris polls, merchandise sales and website attraction. Plus, the team sells every available seat at Lambeau Field for intrasquad scrimmage, "Family Night."
- Before radio, when Packers played on the road, as many as 500 fans turned out at Legion Park to "watch" game on Playograph board (telegraph reports from press box re-created game on screen, complete with PA).
- Packers were first to open hall of fame and museum (1967).

Rodgers earned his first Pro Bowl nod and made a memorable postseason debut, throwing for a Green Bay postseason-record 423 yards and record-tying four TDs as he rallied the Packers from a 21-point second-half deficit. Emerging tight end Jermichael Finley also set a team playoff mark with 159 yards receiving and tied a team postseason record with nine receptions.

Ultimately the Packers came up short, however, dropping a 51-45 overtime heartbreaker in Arizona, the highest-scoring postseason game in NFL history. But the disappointment fueled a determination and the late-season surge sparked a genuine optimism heading into 2010

That optimism led to high expectations, and the Packers became a popular preseason pick to represent the NFC in the Super Bowl. Boasting both a deep and maturing roster, and relative scheme continuity on both sides of the ball, prognosticators felt confident Green Bay was primed for a deep playoff run.

The team got out to a 3-1 start in the season's first quarter, but injuries to key players mounted, and that perceived roster strength would be put to the test. Grant, a back-to-back 1,200-yard rusher, was lost for the season in Week 1. Finley, the team's leading receiver entering Week 5, was also placed on injured reserve, as was linebacker Nick Barnett, the second all-time leading tackler in franchise history. By season's end, the Packers would allocate 15 players to the season-ending injured list. In what was a true testament both to Thompson's assembly of the roster and the coaching staff's tireless commitment to getting players ready to contribute, the Packers never blinked.

Rodgers led the offense by throwing for nearly 4,000 yards and posting a quarterback rating of 101.2. Jennings picked up the slack in the absence of Finley, finishing with 1,265 yards and earning his first selection to the Pro Bowl. Defensively, the Packers again thrived under Capers' detailed instruction, ranking No. 2 in the NFL in scoring defense at 15.0 points per game. Matthews proved that his rookie campaign was no fluke and became a dominant pass rusher off the edge. Voted a Pro Bowl starter and consensus first-team All-Pro, he finished with 13.5 sacks and was named the league's Defensive Player of the Year by various publications. In the secondary, Woodson followed up his stellar 2009 run with another solid season, setting career highs in tackles and forced fumbles and becoming the team's emotional leader throughout. His counterpart at corner, Tramon Williams, emerged as a standout cover man and led the team with six interceptions, earning his first bid to the Pro Bowl, where he was joined by Collins, who was chosen for the third consecutive year.

Despite the constant fluidity of the gameday lineup, the Packers hung tough in all 16 games. Their six losses came by a combined 20 points, and they became the first team since the AFL-NFL merger in 1970 to never trail a game by more than seven points over an entire season. They finished the regular season with a 10-6 record following



consecutive home wins in the final two weeks, and secured the sixth and final seed in the NFC's playoff bracket.

Taking to the road for the NFC playoffs, the Packers started by bottling up the explosive Eagles' offensive attack and winning the opening-round Wild Card game at Philadelphia by a score of 21-16. The task wouldn't get any easier the following week as they traveled to Atlanta to take on the No. 1-seeded Falcons. After an initial back and forth, Green Bay exploded with a 28-point second quarter and never looked back. On the strength of a near-flawless display of quarterbacking by Rodgers, and two crucial interceptions by Williams, the Packers hammered the Falcons 48-21, the second-largest margin of victory in team postseason history.

For the NFC Championship, the Packers faced their division rival, the Chicago Bears, for a chance to return to the Super Bowl for the first time since the 1997 season. Despite the rich, 182-game history of the rivalry, the game marked just the second-ever meeting between the two teams in the postseason. On a 20-degree afternoon at Soldier Field, the Packers got out to a 14-0 lead early in the second quarter. The opportunistic defense forced three Chicago turnovers, highlighted by an improbable 18-yard interception return for a touchdown by Raji that put Green Bay ahead 21-7 late in the fourth quarter. Rodie cornerback Sam Shields sealed the 21-14 win on the Bears' final drive, making his second interception of the game to send the franchise to its fifth Super Bowl.

The Super Bowl pitted the Packers against the AFC champion Pittsburgh Steelers. In what was billed as a matchup between two renowned 3-4 defenses, it was the Green Bay offense, led once again by the exceptionally precise Rodgers, that was the difference. The Packers stormed out to a 21-3 lead in the first half, with two touchdowns coming off the arm of Rodgers and one on an interception return by Collins. Under circumstances reflective of the entire season, the Packers were forced to overcome injuries, as veteran stalwarts Driver and Woodson were both ruled out of the game late in the first half.

The Steelers fought their way back, but a forced fumble by Matthews at the start of the fourth quarter led to another Rodgers touchdown pass. Forcing a turnover on downs on Pittsburgh's final drive, the Packers won the franchise's fourth Super Bowl, 31-25.

In the months that followed the season, both Thompson and McCarthy were rewarded with multi-year contract extensions that will keep them in Green Bay for the foreseeable future.

With an unquestioned franchise quarterback, a nucleus of young veterans, and a roster even further bolstered by the return of injured players and a 10-man draft class, all eyes were set on the quest for another world title in 2011

Due to a league-wide work stoppage that began in early March, the Packers – like the rest of the other clubs – were deprived of an offseason program that would have fostered continued development and the integration of newly selected rookie players. The ongoing labor negotiations meant that the players first convened as a team at the start of training camp in late July. With an abbreviated training camp schedule and a bull's-eye affixed firmly to their backs as the reigning champions, the Packers would have to rely on their stable roster and established schemes to help pick up where the team had left off at its peak in early February.

And that they did. Beginning with the NFL's season-opening Thursday night spectacle against the high-powered New Orleans Saints at Lambeau Field, the Packers stormed through the regular season, reeling off a team-record 13 consecutive wins en route to a franchise-best 15-1 record. The team became just the sixth in NFL history to reach the 15-win plateau, and when combining the start of 2011 with the six wins that closed out 2010, the 19-game winning streak was the longest in team history and second longest in league annals.

The franchise laid claim to its first NFC North division title since 2007 and secured the conference's No. 1 seed for the playoffs. Throughout the season, the recipe for success was written by Rodgers and a prolific offense that scored 560 points, the second-highest total in league history.

Rodgers finished the season having completed 343 of 502 attempts for 4,643 yards and 45 touchdowns with only six interceptions, earning the league's Most Valuable Player award and consensus first-team All-Pro honors from almost every major publication. His 122.5 cumulative passer rating set a new NFL record and he also eclipsed the previous franchise single-season marks for yards, touchdowns, completion percentage, yards per attempt and 300-vard games.

The Packers continued to display their knack for taking the football away on defense, leading the NFL with 31 interceptions, the most by a Green Bay team since 1962. Woodson tied for the NFL lead with seven INTs, and Matthews set a new career high with three of his own. The defense's 38 takeaways tied for the league lead and helped contribute to an aggregate plus-24 team differential in the turnover department, a mark that also tied for No. 2 in franchise history.

Joining Rodgers, Woodson and Matthews in the Pro Bowl were Jennings, FB John Kuhn, Raji and C Scott Wells, giving the Packers seven representatives, the most voted in for the franchise since 1967.

In the postseason, Green Bay fell victim to uncharacteristic, costly turnovers in its only contest, and lost to the eventual Super Bowl champion New York Giants in the Divisional round, 37-20. Having not experienced playoff disappointment during 2010's memorable run, the loss to the Giants left a foul taste in the team's collective mouth, along with several assurances that there would be a renewed determination and focus on the ultimate prize in 2012.

The Packers entered the 2012 campaign with strong motivation and a recalibrated focus that centered upon getting the team to peak at the right time: the end of the regular season and playoffs.

With that in mind, the club overcame its share of adversity in the season's early going, recovering from a 2-3 start to win 10 of 11 games in Weeks 6-16 and putting itself in prime position for the postseason. With a win at Chicago in Week 15, the Packers secured their second consecutive NFC North title, marking the franchise's first back-to-back divison conquest since 2002-04.

During the regular season, it was once again a Rodgers-led offices that forged the team's identity. The unit ranked No. 5 in the league in scoring despite being plagued by injuries throughout the season. Five different players started at running back in addition to five different combinations on the offensive line and primary targets Jennings and Jordy Nelson missing 12 full games combined and parts of others with various allments.

Defensively, the Packers made significant strides after a challenging 2011, climbing all the way to No. 11 overall in pass defense on the strength of an 81-yard-per-game improvement over the previous season.

Matthews was on his way to his finest statistical season when he suffered a hamstring injury in Week 9 that shelved him for more than a month. He still managed to finish fifth in the NFL with 13 sacks and became the first player in franchise history to be named to the Pro Bowl in each of his first four seasons in the league.

The defense was also aided during the season by the emergence of rookie cornerback Casey Hayward. A second-round draft pick, Hayward led the team and all NFL rookies with six interceptions. He became the first Packers CB to ever be named (since 1974) to the Pro Football Weekly/PFWA All-Rookie team and finished third in the voting for The Associated Press Defensive Rookie of the Year.

Finishing the season with an 11-5 record, the Packers laid claim to the No. 3 seed in the NFC and a Wild Card matchup with the division-rival Minnesota Vikings. The game marked the two teams' third meeting over a six-week stretch, and this time, the defense managed to keep league MVP Adrian Peterson in check while Rodgers and the offense mounted a 24-3 margin en route to a 24-10 victory.

In the following week's divisional-round contest at San Francisco, the 49ers' offense proved too much for Green Bay to handle, and despite only trailing 24-21 at halftime, a second-half surge saw the Packers ultimately fall 45-31.

The typically quiet Green Bay offseason was highlighted by longterm contract extensions for both Matthews and Rodgers that promise to keep the two franchise cornerstones in Green Bay for the foreseeable future. Their presence, combined with an ascending young core of veterans and the addition of an 11-man draft class, looks to once again have the Packers among the NFL's elite in 2013.

PACKERS TIMELINE

▶<u>19</u>19

 Packers founded at meetings in editorial room of Green Bay Press-Gazette (Aug. 11 and 14).

▶1921

- J.E. Clair of Acme Packing Company granted American Professional Football Association franchise for Green Bay Packers (Aug. 27); league renamed NFL in 1922.
- · Packers-Bears series launched at Chicago (Nov. 27); Packers lose 20-0 to Staleys, who change name to Bears in 1922.

▶1922

- Packers disciplined for using college players under assumed names; Clair turns franchise back to league (Jan. 28). Curly Lambeau promises to obey rules, uses \$50 of own money to buy back franchise for \$250.
- · Bad weather, low attendance plague Packers, merchants raise \$2,500, public nonprofit corporation set up under direction of A.B. Turnbull; Lambeau remains general manager, coach.

▶1923

Andrew B. Turnbull is elected first president of Green Bay Football Corporation (Aug. 23).

▶1925

- Packers beat Bears for first time, 14-10, in fourth regular-season meeting (Sept. 27).
- City Stadium dedicated, 6,000 initial capacity (Sept. 20).

▶<u>192</u>7

 Packers surprise "Big Town" skeptics, shut out football Yankees, 13-0, in first New York appearance (Oct. 23).

▶1929

Packers sign B Johnny (Blood) McNally, T Cal Hubbard, G Mike Michalske, win first NFL title, posting 12-0-1 record.

▶1930

Packers win second straight NFL title (10-3-1).

· Packers capture third consecutive NFL championship, extending unbeaten streak to 22 games, finish 12-2-0.

▶1932

 Packers just miss winning fourth straight title with 10-3-1 mark, Bears win crown with 7-1-6 record because ties not counted in

Fan falls from stands at (old) City Stadium, sues Packers and wins \$5,000 verdict. Insurance company goes out of business and Packers go into receivership, about to fold, but local Green Bay businessmen come to rescue, raise \$15,000 in new capital and reorganize club.

▶1935 Don Hutson of Alabama, to become most-feared pass receiver in pro football history, signed by Packers.

▶1936

- Packers make Russ Letlow, University of San Francisco guard, their No. 1 choice in first NFL Draft (Feb. 8).
- · Packers win fourth NFL championship, first under playoff system. Post 11-1-1 record, defeating Boston Redskins for title at New York's Polo Grounds, 21-6, after George Preston Marshall moves game (Dec. 13).

▶1938

Packers win Western Division championship, lose to Giants in NFL title game at New York, 23-17 (Dec. 11).

▶1939

· Packers repeat for Western Division title, rout Giants in title game at Milwaukee, 27-0 (Dec. 10).

▶1941

Packers tie Bears for Western Division title, fall to Bears in Chicago playoff, 33-14 (Dec. 14). **▶**1944

· Ted Fritsch scores both touchdowns, Packers beat Giants 14-7 at New York's Polo Grounds for sixth NFL title (Dec. 17).

▶1945

• Don Hutson catches four TD passes, kicks five PATs in second quarter against Detroit at Milwaukee, sets all-time single-quarter scoring record (29 points), Packers win, 57-21 (Oct. 7).

- ▶1949 Packers play Thanksgiving intrasquad game at (old) City
 - Stadium, raise \$50,000 to stay afloat financially. · Packers dip to all-time low under Curly Lambeau, 2-10-0 (they were 3-9-0 in 1948).

▶1950

- · Lambeau resigns to become vice president, head coach of Chicago Cardinals.
- . Gene Ronzani, ex-Bears star, named head coach, vice president.
- Stock drive nets \$118,000, puts team on sound financial base.

. "New" Packers introduce green uniforms.

▶1953

- Packers debut in new Milwaukee County Stadium (Sept. 27).
- · Ronzani resigns with two games remaining; Hugh Devore and Ray "Scooter" McLean named co-coaches.

▶1954

· Lisle Blackbourn, Marquette University coach, named third Packers coach.

▶1957

- City Stadium (renamed Lambeau Field in 1965) completed just in time for season opener, dedicated (Sept. 29) with 21-17 victory over Bears.
- Packers post 3-9-0 mark following 4-8-0 in 1956; Blackbourn resigns.

▶1958

- · Likable assistant Ray "Scooter" McLean promoted to head coach.
- . Dominic Olejniczak elected seventh president of Green Bay Packers, Inc., April 28.
- McLean resigns after worst year in Packers history (1-10-1).

- Vince Lombardi, offensive assistant of New York Giants, named Packers' head coach and GM (Feb. 4).
- · Packers post first winning season (7-5) in 12 years.

▶1960

· Packers win Western Division crown, first since 1944, but lose to Eagles in NFL title game, 17-13 (Dec. 26).

· Paul Hornung scores 176 points, an NFL record until 2006

▶<u>1961</u>

Packers rout N.Y. Giants, 37-0, for seventh NFL championship, first title game ever played in Green Bay (Dec. 31).

▶1962

Packers beat Giants at Yankee Stadium, 16-7, for second straight league crown (Dec. 30).

- ▶ 1965 E.L. "Curly" Lambeau. Packers' founder and first coach, dies at age 67 (June 1): stadium renamed Lambeau Field (Sept. 11).
- · Packers defeat Baltimore Colts, 13-10, at Green Bay in suddendeath Western Conference playoff (first overtime in team history) on Don Chandler's 25-yard field goal at 13:39 of overtime (Dec. 26).
- · After removing four inches of snow at Lambeau Field, Packers beat Cleveland Browns, 23-12, for ninth NFL title (Jan. 2, 1966).

▶1967

- Game-ending end-zone interception by Tom Brown enables Packers to down Cowboys, 34-27, in Dallas for second straight NEL title (Jan 1 1967)
- · Packers defeat AFL's Chiefs, 35-10, at Los Angeles in first Super Bowl. (Jan. 15).
- Packers win "Ice Bowl," edge Cowboys, 21-17, for third consecutive NFL title; Bart Starr's last-minute, 1-yard sneak wins game in 13-below temperature (Dec. 31).

▶1968

Packers beat Oakland, 33-14, in second Super Bowl at Miami, (Jan. 14); contest is first-ever \$3 million gate.

14 TIMES WORLD CHAMPIONS?

Until the league regularly scheduled postseason in 1933, NFL titles, including the Packers' first three crowns (1929-31), were decided by winning percentage in league standings.

However, the official league standings from 1921-71 did not recognize ties in figuring winning percentage (since 1972, ties have been considered half of a win).

That rule actually cost the Packers a fourth consecutive championship in 1932 (Green Bay is the only NFL team to win as many as three straight titles — 1929-31 and 1965-67).

The Chicago Bears (6-1-6) and Portsmouth Spartans (6-1-4) finished "tied" for first, ignoring their ties. The Bears won the title by defeating Portsmouth after the season, a game that counted in the final regular-season standings.

Several Packers fans use the 1932 championship to counter Bears supporters who say Don Majkowski threw an illegal TD pass to beat Chicago in the 1989 "Instant Replay" game.

UNDER	193	2 R	UL	ES	UNDER CURRENT RULES									
Chi. Bears	7	1	6	.875	Green Bay	10	3	1	.750					
Green Bay	10	3	1	.769	Portsmouth	6	1	4	.727					
Portsmouth	6	2	4	.750	Chi. Bears	6	1	6	.692					

CHRONOLOGY

· Lombardi steps down as Packers head coach, stays as general manager; Phil Bengtson named coach (Feb. 1).

▶<u>1969</u>

Lombardi resigns to become part-owner, executive vice president and head coach of . Washington Redskins (Feb. 5); Bengtson named Packers' GM.

▶1970

· Lombardi dies at age 57 (Sept. 3). Bengtson resigns (Dec. 21).

▶<u>1971</u>

 Dan Devine, University of Missouri coach, named Packers head coach and general manager (Jan. 14).



▶1972

Packers win first division title since 1967 (10-4), but lose to Redskins in divisional playoff at Washington, 16-3 (Dec. 24).

▶1974

- Devine resigns (Dec. 16), following 5-7-2 mark in 1973 and 6-8-0 in 1974.
- · Bart Starr, who quarterbacked Packers to five NFL titles in seven years during 1960s, named head coach and general manager, (Dec. 24).

▶1982

- Judge Robert J. Parins elected Packers president (May 31). succeeding Dominic Olejniczak, becoming first full-time chief executive in team's history.
- Packers build 55,000-square-foot indoor facility.
- Packers make playoffs for first time since 1972, defeat St. Louis in first round (41-16, Jan. 8, 1983) before losing to Dallas (37-26, Jan. 16).

▶1983

- · Starr released as head coach (Dec. 19).
- · Former Packers great Forrest Gregg named head coach (Dec. 24), agreeing to five-year contract.

▶1985

 Packers build 72 private boxes at Lambeau Field, increasing stadium seating capacity to 56,926.

- ▶<u>1986</u> Packers report first \$2 million annual profit in their history (\$2.029.154)
 - · Green Bay Packers Foundation, vehicle to assure continued contributions to charity, established (Dec. 30).

▶1987

- Fred N. Trowbridge, longtime Packers treasurer and executive committee member, dies (March 14).
- Packers report first-ever \$3 million profit (\$3,018,000).

▶1988

- Gregg resigns to become head coach at alma mater, Southern Methodist University (Jan. 15).
- · Lindy Infante, Browns offensive coordinator, named Packers head coach, agreeing to five-year contract (Feb. 3).

- Judge Robert J. Parins retires as president of Packers Corporation, elected honorary chairman of the board (June 5).
- Bob Harlan is elected president and chief executive officer of Packers Corporation, succeeding Judge Parins (June 5).
- Packers announce plans for construction of 1,920 club seats a 'first" for Lambeau Field - in south end zone and 36 additional private boxes at a projected cost of \$8,263,000 (Aug. 22).

▶1990

- Packers extend Infante's contract two years through the 1994 season (Jan. 16).
- ▶<u>199</u>1 Michael R. Reinfeldt, former Pro Bowl safety and Los Angeles Raiders executive, becomes Packers' first chief financial officer
- · Names of Packers' Pro Football Hall of Famers are placed on the walls of Lambeau Field's private boxes with team's championship years emblazoned in the south end zone.
- . Tom Braatz, executive vice president of football operations, relieved of his duties (Nov. 20).
- Ron Wolf, N.Y. Jets director of player personnel and veteran of 29 years as pro football scout and executive, named executive vice president and general manager by Harlan, with full authority over Packers' football operation (Nov. 27).
- . Infante is relieved as head coach by Wolf (Dec. 22).

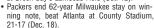
▶1992

- Mike Holmgren, offensive coordinator of the San Francisco 49ers, is named by Wolf as the 11th head coach in Packers'
- Wolf deals first-round draft pick to Atlanta for quarterback Brett Favre (Feb. 11).
- Holmaren becomes only third head coach in Packers' history to have winning record in his first season (9-7).

- Packers sign most sought-after free agent, Reggie White (April 8).
- Treasurer John R. Underwood reports then-record corporation profit of \$4.96 million before booking of \$4.1 million for share of NFL litigation with players (May 26)
- New 20,500-square-foot addition to Packers' training quarters, housing 84-by-70 foot gymnasium and new PR and marketing offices, is completed in July.
- LeRoy Butler invents "Lambeau Leap" and Packers shut out Los Angeles Raiders, 28-0, in minus-22 degree wind chill, gain playoff berth for first time since 1982 (Dec. 26).

▶<u>1</u>994

- Packers defeat Detroit Lions in wild-card playoff, 28-24, for first postseason victory since January 1983 (Jan. 8).
- Packers extend contract of Wolf as executive vice president/general manager for three additional years, through 1999 (March 31).
- . Harlan announces plans to construct 90 additional private boxes and auxiliary press box in Lambeau Field's north end zone in
- 1995 (April 21). The Don Hutson Center, Packers' new, \$4.67 million indoor practice facility, is dedicated (July 18).
- · Harlan announces that, beginning with the 1995 season, the Packers will leave Milwaukee and play their entire 10-game home schedule at Green Bay's Lambeau Field (Oct. 12).





Hutson

- Mounting 28-6 halftime lead, Packers top Tampa Bay 34-19, qualify for NFL playoffs for second year in a row. In process, close season with 9-7 record, thus posting third consecutive winning campaign for first time since 1965-67 (Dec. 24).
- Packers defeat Detroit in NFC Wild Card game, 16-12, recording franchise's 15th postseason win (Dec. 31).

▶<u>1995</u>

- Injured WR Sterling Sharpe, Green Bay's career receptions leader at the time, is released "with reluctance" (Feb. 28)
- Construction of 90 additional private boxes in Lambeau Field's north end zone is completed (August).

1976 ALL-TIME TEAMS

IRON MAN ERA TEAM

Donniucion	Lilu
Milt Gantenbein	End
Robert "Cal" Hubbard	Tackle
Mike Michalske	Guard
Charley Brock	Center
Charles "Buckets" Goldenberg.	Guard
Buford "Baby" Ray	Tackle
Larry Craig	Blocking Back
Johnny (Blood) McNally	Halfback
Tony Canadeo	Halfback
Clarke Hinkle	Fullback

MODERN ERA TEAM

Official	Deletise
Boyd Dowler Wide Receiver	Willie Davis End
Bob Skoronski Tackle	Henry Jordan Tackle
Fred "Fuzzy" Thurston Guard	Dave Hanner Tackle
Jim RingoCenter	Lionel AldridgeEnd
Jerry Kramer Guard	Dave RobinsonLeft LB
Forrest Gregg Tackle	Ray NitschkeMiddle LB
Ron KramerTight End	Fred Carr Right LB
Max McGee Wide Receiver	Herb Adderley Left CB
Bart Starr Quarterback	Bob Jeter Right CB
Paul HornungRunning Back	Willie Wood Safety
Jim TaylorRunning Back	Bobby Dillon Safety

Specialists: Punter - Dick Deschaine, Kicker - Don Chandler Iron Man and Modern Era teams chosen by vote of fans from 29 states in 1976 Packers game program poll

Wolf

PACKERS PATENTS

Football historians generally credit the Green Bay Packers with inventing several aspects common in today's game. The team is believed to be the first to ...

- Implement daily practice (Curly Lambeau, 1920s).
- Innovate the forward pass into pro game (Lambeau used the "unsportsmanlike" play at will at East High School, then after only semester at Notre Dame in 1918 brought Knute Rockne's "secret weapon" to early NFL).
- Introduce a mascot at pro game (dog named Olive, because he liked to eat Durkee olives, 1919).
- Install a stadium public-address system (City Stadium, 1925; local radio shop owner Peter Platten installed speakers powered by six-volt wet-cell batteries; former Packers player Jim Coffeen was team's first PA announcer).
- Have cheerleaders on sidelines (several games in 1931, from Green Bay East and West high schools).
- Use pass patterns (Don Hutson, 1935, ran a deep post to catch first career pass, 83-yard TD vs. Bears, Sept. 22, 1935).
- Charter an airplane to fly to a road game (1940).
- Have "tailgating" fans (some evidence suggests it was introduced at Bellevue Park, 1923-24, but no doubt perfected in new City Stadium's spacious parking lots, 1957).
- Packers defeat Pittsburgh Steelers, 24-19, at Lambeau Field in regular-season finale (Dec. 24), clinch first NFC Central Division championship since 1972.
- Packers beat Falcons, 37-20, in NFC Wild Card game, maintain team's perfect (9-0) home playoff record (Dec. 31).

▶1996

- Packers stun defending Super Bowl champion San Francisco, 27-17, in divisional playoff at 49ers' 3Com Park (Jan. 6).
- Treasurer John R. Underwood reports then-record organization profit of \$5,440,628 at annual stockholders' meeting (May 29).

 Packers complete \$4 million Lambagu Field project in August.
- Packers complete \$4 million Lambeau Field project in August, installing second replay board and two new scoreboards to fully enclose stadium.
- The design of a stamp bearing likeness of former Packers coach Vince Lombardi is unveiled in Lambeau Field (Nov. 2)
- (Nov. 3).

 Packers clinch second consecutive NFC Central Division championship



with 41-6 victory over Denver (Dec. 8). ▶1997

- Packers vanquish 49ers, 35-14, in divisional playoff at Lambeau Field (Jan. 4).
- Packers beat Carolina Panthers in NFC Championship Game, 30-13, earn first Super Bowl trip since 1967 (Jan. 12).
- Packers defeat New England Patriots, 35-21, in Super Bowl XXXI at Louisiana Superdome in New Orleans (Jan. 26), claim 12th NFL title.
- With the wind chill registering a frigid 0 to 10 degrees below zero during a three-hour parade through the city, an estimated 200,000 enthusiastic fans welcome Packers home from Super Bowl victory. Another 60,000 jam Lambeau Field for official program hailing the world champions (Jan. 27).
- Packers extend contract of Wolf as executive vice president/general manager for three additional years, through 2002 (April 8).
- Treasurer John R. Underwood reports, at annual shareholders' meeting, then-record net income for Packers Corporation of \$5,877,061 for fiscal 1996 (May 28).
- Work is completed on installation of new playing surface, including modern heating and irrigation systems, at Lambeau Field (June 15).
- Don Hutson, most-feared pass receiver in pro football history, dies at age 84 (June 26).
- Packers establish own website, packers. com (July 23).
- Packers' two practice fields are named Clarke Hinkle Field and Ray Nitschke Field in honor of two of team's Pro Football Hall of Fame members, Wolf announces (July 24).
- Favire signs a seven-year contract, longest in Packers history, and one making him – at time of signing – highest-paid player in the history of pro football (July 25).
- Gross Avenue in Village of Ashwaubenon is renamed and dedicated as Holmgren Way in honor of Packers head coach (Aug. 17). Street, poetically, intersects Lombardi Avenue.

- At a special meeting, Packers' shareholders approve the issuance of additional stock for the first time since 1950 (Nov. 13), with offering of 400,000 shares at \$200 per share.
- Packers' designated national clearinghouse receives 55,000 phone calls concerning new stock issue within 24 hours following announcement of sale (Nov. 14).
- Packers clinch postseason berth for record fifth straight year (Dec. 1) with 27-11 victory over Minnesota Vikings.
- Packer's capture third consecutive NFC Central Division title via 17-6 victory over Buccaneers in Tampa (Dec. 7), earn first-round bye in playoffs and right to host divisional playoff.

▶<u>1998</u>

- Gaining berth in NFC Championship for third straight year, Packers defeat Tampa Bay, 21-7, in divisional playoff (Jan. 4).
- Packers earn second consecutive trip to the Super Bowl with 23-10 victory over 49ers at San Francisco in NFC Championship Game (Jan. 11).
- Last-minute drive falls short of tie, Packers lose to Denver Broncos, 31-24, in Super Bowl XXXII at San Diego (Jan. 25). Record, worldwide audience of 800 million, in 147 countries, views game on TV.
- More than 25,000 fans turn out in Lambeau Field to welcome Packers home from Super Bowl XXXII (Jan. 27).
- Legendary linebacker Ray Nitschke, a member of the Pro Football Hall of Fame, dies in Florida at age 61 (March 8).
- Harlan announces that stock sale, which ended March 16, yielded nearly 106,000 new shareholders, more than \$24 million (March 17).
- With huge increase in number of "owners," Packers make corporate history, hold shareholders' meeting in Lambeau Field for first time (July 8). Record crowd of 18,707 attends. For the third consecutive year, Treasurer John R. Underwood reports then-record net income for the Packers Corporation, \$6,718,628 for fiscal 1997.
- Packers travel to Japan, the team's first trip overseas in its 80-year history, defeat Kansas City Chiefs, 27-24 in overtime, in American Bowl game at Tokyo Dome (Aug. 2).
- Packers extend regular-season, home-field winning streak to a club-record 25 games – the second-longest streak in NFL history – with 23-15 win over Tampa Bay (Sept. 13).
- Home-field winning streak ends at 25 against Minnesota, 37-24, on rainy Monday night (Oct. 5).
- Packers clinch playoff berth for team-record sixth consecutive season (Dec. 19).

▶1999

- Favre engineeers 89-yard drive to give Packers 27-23 lead with 1:56 left in NFC Wild Card playoff at San Francisco, but 49ers score with three seconds left to win 30-27 (Jan. 3).
- Holmgren resigns to become executive vice president of football operations/general manager/head coach of Seattle Seahawks (Jan. 8).
- Ray Rhodes, former Eagles head coach and ex-Green Bay defensive coordinator, named Packers' 12th head coach (Jan. 11).
- John M. Jones named senior vice president of administration, succeeding Michael Reinfeldt (Feb. 10).
- Reggie White, a Pro Bowl selection for a record 13 consecutive years, announces his retirement, ending one of the most distinguished playing careers in NFL history (Feb. 15).
- Lambeau Field is named by Sports Illustrated in June as the eighth-best venue in the world to watch sports, the only NFL stadium to make the publication's list of 20.
- Largest crowd ever to see Packers play a game in Wisconsin, 78,184, watches Green Bay defeat Denver, 27-12, in preseason contest at Camp Randall Stadium in Madison, Wis. (Aug. 23).
- White, the sure-fire Hall of Fame defensive end who played six distinguished seasons for the Packers from 1993-98, is honored at halftime of nationally televised game with Tampa Bay. An emotional White tells the crowd, "I have been honored and privileged to have been a Packer, and I will always be a Packer" (Oct. 10).

▶2000

- Wolf relieves Rhodes as head coach (Jan. 3).
- Mike Sherman, Seattle offensive coordinator and 21-year coaching veteran, named as 13th head coach in Packers history by Wolf (Jan. 18).
- Packers President Bob Harlan announces plans for proposed \$295 million redevelopment of Lambeau Field (Jan. 22).
- Gov. Tommy Thompson, on Lambeau Field, signs state legislature's stadium renovation bill into law, making possible a 0.5 percent sales tax to fund \$160 million in construction bonds or loans for the redevelopment of Lambeau Field (May 13).



Sherman

CHRONOLOGY



The Packers hosted the NFL's first Monday Night Football game after the Sept. 11 attacks

- · Organization suffered \$419,000 operating loss for fiscal 1999, treasurer John R. Underwood reports at annual shareholders meeting (July 12)
- . By a margin of 53-47 percent, Brown County voters approve a referendum establishing a half-cent per dollar sales tax to help fund the redevelopment of Lambeau Field (Sept. 12).
- . The design for a new Green Bay Packers license plate, to be available early in 2001, is unveiled by Gov. Thompson at Lambeau Field (Oct. 15).

▶2001

- Green Bay/Brown County Professional Stadium District Board approves new Lambeau Field lease agreement between the district, the Packers and the City of Green Bay; the primary term of the lease is to run 30 years after the opening of the redeveloped stadium in 2003 (Jan. 3).
- · Wolf retires as executive vice president and general manager, a position he had held since 1991 while leading the Packers to Super Bowl heights (Feb. 1).
- . Harlan names Sherman to succeed Wolf as GM (Feb. 1).
- · Al Treml, the only video director in team history, announces his retirement, effective July 15, after 34 years (Feb. 13).
- . Favre signs a "lifetime" contract, with the intention that he will finish his playing career with the team (Feb. 28).
- Sherman names Mark Hatley as vice president of football operations (May 17).
- · Packers, with help of Gov. Scott McCallum, stage ceremonial groundbreaking ceremony in stadium for Lambeau Field redevelopment project (May 19).
- . NFL unanimously approves \$13 million loan to the Packers for use in financing the Lambeau Field redevelopment (May 23).
- · Packers host first Monday night game after Sept. 11 attacks; American flag is held by Wisconsin police and firefighters, and members of both teams (Sept. 24).

▶2002

and team facilities (July 15).

- Packers defeat 49ers, 25-15, in NFC Wild Card game (Jan. 13).
- Team stung in divisional playoffs at St. Louis, 45-17 (Jan. 20).
- Packers Foundation reaches \$1 million mark in grants (May 1). · Packers football operations move into new offices, locker room
- . New Packers Pro Shop opens at corner of Lambeau Field Atrium (July 27).
- . "Under construction" Lambeau Field hosts first organized game, preseason contest vs. Cleveland, with new private boxes, press box and concourses (Aug. 26).
- . Team clinches inaugural NFC North championship, in 30-20 win over Chicago, with four games left (Dec. 1).

≥2003

- Team sustains first-ever home playoff loss, to Atlanta (Jan. 4).
- · At annual shareholders meeting, Treasurer John R. Underwood announces after-tax operating profit of \$15.5 million for 2002-03 fiscal year, allowing team to build its corporate reserve fund to \$58 million, the safety net for a publicly owned team without a billionaire owner (July 15).
- Spectacular 14-foot statues of Curly Lambeau and Vince Lombardi unveiled in plaza outside Atrium (Aug. 27).
- Team names same plaza after Robert E. Harlan (Sept. 2)
- . Starr and Wolf dedicate stunning new Packers Hall of Fame (Sept. 4).
- · Legendary players return to Green Bay, re-enact Starr's Ice Bowl sneak, in "Rebirth of a Legend" event (Sept.
- . Two middle-school students and a host of dignitaries, including Commissioner Paul Tagliabue, rededicate Lambeau Field at halftime of season opener. Vikings spoil day, 30-25 (Sept. 7).



- Running backs coach Sylvester Croom becomes the Southeastern Conference's first-ever black head football coach. taking over Mississippi State program (Dec. 2).
- Ahman Green breaks Jim Taylor's single-season franchise rushing mark, and Ryan Longwell breaks Hutson's Packers career scoring record, at San Diego (Dec. 14).
- At Oakland (Dec. 22), Favre authors finest career game, throwing for 399 yards and four TDs, in Monday night win, little more than 24 hours after his father's death.
- After winning seven of last nine to keep pace, Packers capitalize on miraculous Minnesota loss at Arizona, clinch last-minute playoff berth and NFC North title, with win vs. Denver (Dec. 28).

▶2004

- Al Harris' overtime interception return wins NFC Wild Card playoff vs. Seattle (Jan. 4).
- Inches from the NFC championship, Packers sustain heartbreaking, 20-17 overtime loss at Philadelphia (Jan. 11).

PRESS-GAZETTE ALL-CENTURY TEAM, 1999

Don Hutson Vince Lombardi	
Offense	Defense
Bart Starr Quarterback	Cal Hubbard Lineman
Jim Taylor Fullback	Reggie White Defensive End
Paul HornungHalfback	Willie Davis Defensive End
Don Hutson Receiver	Henry Jordan Def. Tackle
James Lofton Receiver	Ray NitschkeLinebacker
Sterling Sharpe Receiver	Dave RobinsonLinebacker
Forrest Gregg Tackle	Fred CarrLinebacker
Cal Hubbard Tackle	Herb Adderley Cornerback
Gale Gillingham Guard	Willie Buchanon Cornerback
Jerry Kramer Guard	Bobby Dillon Safety
Jim RingoCenter	Willie Wood Safety
Specia	l Teams
Travis Williams	Kick Returner
Billy Grimes	Punt Returner

Packers name Lee Remmel team historian (Feb. 19).

Craig Hentrich

Chris Jacke ...

- Hatley, vice president of football operations, dies suddenly of heart failure (July 26)
- Corporate treasurer John R. Underwood announces after-tax operating profit of \$20.8 million for 2003-04 fiscal year at annual shareholders' meeting (July 28). Team's then-record financial success, derived in part from the new Lambeau Field Atrium and an increase in stadium capacity of more than 7,000 over the prior year, ups corporation reserve fund to \$84.5 million.
- John "Red" Cochran, who served the organization for 42 years as an assistant coach and scout - and still was scouting for the team - passes away at age 82 (Sept. 5).
- Packers clinch third straight NFC North title on last-second
- Longwell field goal, win at Minnesota, 34-31 (Dec. 24).
 White, who helped return glory to Titletown during 1990s, passes away in North Carolina (Dec. 26). Packers fly contingent of roughly 50 to funeral services, apply "92" decal to helmets.

- Minnesota Vikings, swept by the Packers in the regular season, stun Green Bay in Lambeau Field Wild Card playoff, 31-17 (Jan. 9).
- . Harlan names Ted Thompson Executive Vice President, General Manager & Director of Football Operations, with full authority over football decisions. Sherman becomes Executive Vice President & Head Coach (Jan. 14).



 First annual Green Bay Packers Fan Fest in the Lambeau Field Atrium is an extraordinary success. Favre kicks off the weekend by officially announcing his return for a 15th season (March 11-13).

 The Packers and American Family Insurance announce a joint effort, through sales of a pink Packers breast cancer cap, to promote breast cancer awareness, raise funds to support those afflicted and sustain research (July 7). With goal of \$100,000, effort tops \$1 million.

 At annual shareholders' meeting (July 27), Larry Weyers reports record \$25.4 million profit from operations during 2004-05 fiscal year. Team also establishes the Packers Franchise Preservation Fund (PPFP), formerly the corporate reserve.

 Believed to be first time in broadcast history that an NFL practice is televised to a national audience, the Packers and Bills culminate two days of combined workouts with the annual Family Night scrimmage on NFL

Network (Aug. 5).

For just the fifth time in their rich history, the Packers retire a uniform number, the late Reggie White's No. 92 (Sept. 18).



▶2006

 One day after a 23-17 win over Seattle finalizes the Packers' first losing season since 1991, GM Thompson dismisses Sherman (Jan. 2).

 After a thorough and exhaustive nine-day search, Thompson names Mike McCarthy the Packers' 14th head coach (Jan. 12).

Lambeau Field hosts the Frozen Tundra Classic, a collegiate hockey

game in which eventual national champion Wisconsin defeats Ohio State, 4-2. The event draws 40,890, a virtual sellout and the fourth-largest crowd ever to see an outdoor hockey game (Feb. 11).



 At team's quarterly board meeting, Harlan formally becomes Chairman and Chief Executive Officer and

Jones becomes President and Chief Operating Officer (May 31).

• Annual shareholders meeting moves back to Lambeau Field; treasurer Larry Weyers reports \$18 million profit from operations during 2005-06 fiscal year, saying Packers have moved to franchise-high seventh place in NFL team revenue rankings (July 19).

White, a perennial All-Pro and then the team's career sacks leader, becomes Packers' 21st representative in Pro Football Hall of Fame, receiving induction on first ballot (Aug. 5).

▶2007

- Work begins on Lambeau Field's new playing surface, a project that will equip the hallowed ground with the latest technology, DD GrassMaster. A natural-grass surface, reinforced with manmade fibers, is installed on top of a new drainage and heating system (Jan. 10).
- Team promotes Vicki Vannieuwenhoven to vice president of finance and Jason Wied to vice president of administration/ corporate counsel (April 3).
- Team announces plans to celebrate 50th anniversary of Lambeau Field, the NFL's longest-tenured facility. An anniversary logo is created to mark the occasion with plans to feature it prominently, including on uniforms and on the field (May 15).



 The Executive Committee announces that John Jones, president and COO, has taken a leave of absence for personal reasons (May 26).

 At team's quarterly meeting, the Board of Directors unanimously supports a move that will allow Bob Harlan, then Chairman of the Board, to serve as the Packers' principal executive officer despite having reached the mandatory retirement age, 70 (May 30).

The Executive Committee formally accepts resignation of Jones, who cites health concerns as reason for departure. A search committee for a new President and CEO, consisting of members of the Executive Committee and Board of Directors, is formed (July 20).

At annual shareholders' meeting, treasurer Weyers reports \$22 million profit for 2006-07 fiscal year and a \$10 million boost to





PFPF, now at \$125.5 million (July 25).

- For the first time since Aug. 5, 1961, Packers hold training camp practice at City Stadium, with nearly 3,500 in attendance (July 31).
- Favre throws his 421st career touchdown pass in victory at Minnesota, breaking Dan Marino's NFL career record (Sept. 30).
- Packers clinch first NFC North title and playoff berth since 2004 with win over Oakland (Dec. 9).
- Board of Directors unanimously elects Mark H. Murphy as Packers' new President and CEO. Schedule is established for Harlan to remain as Chairman through end of football season, when he then becomes Chairman Emeritus and Murphy officially assumes role as top executive (Dec. 3).
- Team historian Lee Remmel announces his retirement, effective at the end of the calendar year, ending 62-year association with franchise as a sportswriter and member of front office (Dec. 12).

≥2008

GM Thompson signed to new five-year contract (Jan. 7).

 Packers overcome early 14-point deficit to defeat Seattle, 42-20, in NFC Divisional playoff at snow-covered Lambeau (Jan. 12).

 In third-coldest game in league championship history, with minus-1 temperature and minus-23 wind chill at kickoff, quest for fifth Super Bowl berth comes up agonizingly short with 23-20 overtime loss to eventual champion New York Giants (Jan. 20).

. McCarthy signed to new five-year contract (Feb. 5).

 In awarding annual grants through Packers Foundation, franchise announces a comprehensive charity impact of more than \$5 million in the past year (Feb. 19).

 Favre, owner of NFL career records for pass attempts, completions, yards and touchdowns, and the team's starting quarterback for the past 253 games (275 including playoffs), announces his retirement in a formal press conference at Lambeau Field (March 6).

 At annual shareholders' meeting, treasurer Weyers reports \$23.4 million profit for 2007-08 fiscal year and a \$2 million boost to PFPF, now at \$127.5 million (July 24).

 Favre un-retires and is reinstated to roster by NFL Commissioner Roger Goodell (Aug. 4), then traded to New York Jets (Aug. 6).
 Aaron Rodgers becomes first quarterback other than Favre to start a Packers game since Sept. 27, 1992 (Sept. 8).

▶2009

One week following conclusion of 6-10 season, McCarthy dismisses six assistant coaches (Jan. 5).

 Shawn Slocum promoted to special teams coordinator (Jan. 15), Dom Capers hired as new defensive coordinator (Jan. 19), and rest of coaching staff is filled out (Feb. 3).

 Packers select Boston College NT B.J. Raji with the No. 9 overall pick in the NFL Draft and trade up to select USC LB Clay Matthews at No. 26, the first time since 1993 the Packers bring in two first-round draft choices (April 25).

At annual shareholders' meeting, treasurer Weyers reports \$4
million profit for 2008-09 fiscal year with PFPF remaining at
\$127.5 million (July 30).



- Packers dedicate renovated Nitschke Field as primary trainingcamp facility, welcoming overflow crowd of approximately 2,100 forn first practice. Permanent bleachers are installed, and a portion of the new field is heated for late-season use (Aug. 1).
- WR Donald Driver breaks Sharpe's franchise record for career receptions (Oct. 18).

- Favre, now with Minnesota, plays first game against Green Bay (Oct. 5) and first game at Lambeau Field as member of visiting team (Nov. 1).
- Green breaks Taylor's franchise record for career rushing yards (Nov. 8).

≥2010

- Defense finishes season No. 1 in the NFL against the run for the first time in team history, setting a franchise record for rushing yards allowed per game. Offense sets franchise record for points in one season, surpassing 1996 Super Bowl-winning team (Jan. 3).
- In highest-scoring postseason game in NFL history, Packers fall 51-45 in overtime at Arizona in NFC Wild Card playoff (Jan. 10).
- In awarding annual grants through Packers Foundation, franchise announces a comprehensive charity impact of more than \$4 million in the past year (Feb. 22).
- At annual shareholders' meeting, treasurer Weyers reports \$5.2 million profit for 2009-10 fiscal year with PFPF remaining at \$127.5 million (July 29).
- Five players are named to the Pro Bowl roster for the NFC (Dec. 28). After the addition of three alternates later in the process, the Packers are represented by eight players on the all-star team, the franchise's most since 1967.
- Packers win final two regular-season games to finish 2010 with a 10-6 record, securing the sixth and final playoff berth in the NFC. All six regular-season losses come by a combined 20 points, and Green Bay becomes the first team since the AFL-NFL merger in 1970 to not trail a game by more than seven points in an entire season.

▶2011

- Team opens playoffs on the road at hostile Philadelphia in the Wild Card round, containing the Eagles' powerful offense en route to a 21-16 victory, Rodgers' first playoff win as a starter (Jan. 9).
- The Packers travel to Atlanta to face the NFC's No. 1-seeded Falcons just six days later for Divisional matchup. Green Bay routs Atlanta by a score of 48-21, the second-largest margin of victory in team playoff history (Jan. 15).
- Packers complete their road playoff march by making the short trek to Chicago to face division-rival Bears in the NFC Championship Game (Jan. 23). Just the second postseason meeting in the history of the two franchises, the Packers win 21-14, punching their ticket to Super Bowl XLV in North Texas.
- In the organization's fifth-ever Super Bowl appearance, the Packers square off with the AFC's Pittsburgh Steelers at Cowboys Stadium in Arlington, Texas (Feb. 6).
- Rodgers throws for 304 yards and three scores with no INTs, earning game MVP honors, and the defense forces three turnovers, including an interception return for a touchdown by safety Nick Collins late in the opening quarter. A fourth-down stop on the Steelers' final possession seals the 31-25 win and gives the franchise its record 13th world championship and fourth Super Bowl title.
- On the day following their return from Texas, the Packers are met by more than 56,000 fans inside the bowl at Lambeau Field for the team's "Return to Titletown" celebration. A frigid afternoon, temperatures range in the single digits with wind chills below zero (Feb. 8).
- Packers sign Thompson to multi-year contract extension to continue serving as executive vice president, general manager and director of football operations (Feb. 11)
- Packers sign McCarthy to multi-year contract extension to continue serving as the team's head coach (March 4).
- Team announces that it has begun installation of a new distributed sound system throughout Lambeau Field that will be operational in time for the 2011 season (April 27).
- Separated by the bounds of an ongoing labor negotiation between club owners and players, the Packers are granted a one-night exemption by the NFL and convene to receive their Super Bowl XLV championship rings at a private ceremony inside the Lambeau Field Atrium (June 16).
- At annual shareholders' meeting, treasurer Weyers reports \$17.1 million profit for 2010-11 fiscal year with PFPF remaining at \$127.5 million (July 28).
- ac 9127.5 Immin (Valy 20).
 Continuing the custom for reigning champions in professional sports, team travels to Washington, D.C., to tour the White House and be recognized by President Barack Obama, whom they present with a Packers jersey and a share of the franchise's common stock (Aug. 12).
- Organization announces plans for an expansion project at the stadium, highlighted by the addition of 6,700 seats to the south end of the bowl and new entrance gates behind both the north and south end zones. Plans also include the installation of highdefinition video boards and new elevator shafts on each side (Aur 25)
- Packers start the season victorious in the league-opening Thursday night contest at Lambeau Field against the New Orleans Saints (Sept. 8), kick-starting a franchise single-season record 13-game winning streak to open the 2011 campaign. Combined with the six wins that closed out 2010, the 19-game



winning streak marks the second longest in NFL history (including playoffs).

- By virtue of a last-second, 38-35 victory at the N.Y. Giants in Week 12, and the Detroit Lions' loss to New Orleans on Sunday Night Football, the Packers clinch the NFC North division title, the franchise's first since the 2007 season (Dec. 5).
- Organization announces the fifth stock offering of its 92-year history, initially offering 250,000 shares at \$250 per share (Dec. 6).
- Rodgers is named the NFC's Pro Bowl starter after leading the
 offense to 560 points, the second most in league history, and
 setting franchise records for passing yardage, touchdowns,
 completion percentage and yards per attempt (Dec. 27).

2012

- Coming off a first-round bye, the Packers fall victim to four costly turnovers and lose to the Giants in the Divisional round, 37-20 (Jan. 15).
- Rodgers is voted the NFL's Most Valuable Player by The Associated Press and is presented the award at the NFL Honors ceremony (Feb. 4).
- In awarding annual grants through the Packers Foundation, franchise announces a comprehensive charity impact of more than \$6 million in the past year (Feb. 21).
- Stock sale concludes after an additional offering in Canada. In total, more than 268,000 shares are sold, netting the organization \$67 million to put toward a \$143 million stadium construction project that will include the addition of 6,700 more seats, new high-definition video scoreboards and two new gates on the exterior (March 1).
- At annual shareholders' meeting, treasurer Mark McMullen reports \$42.7 million profit for 2011-12 fiscal year with corporate reserves in a strong position to support the franchise (July 24).
- Team clinches second consecutive NFC North championship with 21-13 victory at Chicago, the first back-to-back division titles for Green Bay since 2002-04 (Dec. 16).
- Three players are named to the Pro Bowl, including Rodgers as the NFC's starter for the second consecutive season, and Matthews, who becomes the first player in franchise history to earn the distinction in each of his first four seasons in the league (Dec. 26). Following the addition of alternates, four players are ultimately chosen to represent the club in the annual all-star game.

▶201

- Owners of the No. 3 seed in the NFC playoff bracket, the Packers win a home playoff game for the first time since 2007, defeating the division-rival Minnesota Vikings 24-10 in a Wild Card matchup at Lambeau Field (Jan. 5).
- Plans are announced regarding completion of the final phase of 2011 renovation project. Upgrades include new on-site locations for the Packers Pro Shop, Curly's Pub and the Packers Hall of Fame, in addition to an enhancement of the Oneida Nation Gate on the east side of the stadium (Jan. 8).
- In the Divisional contest at San Francisco, the Packers fall to the 49ers, 45-31 (Jan. 12).
- Former LB Dave Robinson becomes the 22nd member of the Packers to gain entry into the Pro Football Hall of Fame after being voted in as a senior candidate (Feb. 2).
- Driver retires as the franchise's all-time leader in both receptions (743) and receiving yards (10,137) in a ceremony in front of more than 1,000 fans on the floor of the Lambeau Field Atrium
- Organization announces long-term contract extensions for both Matthews (April 17) and Rodgers (April 26).

EARL LOUIS "CURLY" LAMBEAU



Somewhat by chance, Curly Lambeau and George Calhoun joined together in 1919 to form what is now the Green Bay Packers. Lambeau was an outstanding athlete at Green Bay East High School, and after enrolling at Notre Dame and making varsity under Knute Rockne, he was back in Green Bay after severe tonsillitis forced him to miss the spring semester.

Then, Lambeau ran into Calhoun, the sports editor of the Green Bay Press-Gazette, who had covered Lambeau as a prep. The two got to talking and decided to start up a football team. On Aug. 11, 1919, Lambeau, Calhoun and a group of young athletes gathered in the editorial room of the old Press-Gazette building on Cherry Street

and organized the beginning of the Packers.

At the time, Lambeau was a shipping clerk for the Indian Packing Company, a wartime meat-packing industry in Green Bay. Because he somehow persuaded his boss, Frank Peck, to donate \$500 of company money for team uniforms, the new squad had its name, "Packers."

Lambeau was a player and the team's first captain. And in their first season together, the Packers went 10-1 playing local foes.

In the meantime, the Indian Packing Company fell on hard ins and was bought out by the Acme Packing Company. But in 1921, based on the success of the team, Lambeau persuaded Acme owners John and Emmitt Clair to back the Packers and apply for membership in the new American Professional Football Association (renamed the NFL in 1922). The Clairs agreed, and on Aug. 27, 1921, the Packers became an official professional football franchise.

Not long after, poor finances and the illegal use of college players forced the team to be forfeited, but Lambeau bought it back at a league meeting in Canton, Ohio, for a franchise fee of \$250, including \$50 of his own money, in 1922.

Financial problems continued however, and with the team teetering on the brink of bankruptcy, Lambeau received aid from Andrew B. Turnbull, the general manager of the *Press-Gazette*, who forwarded money to Lambeau to help keep the team afloat in 1922, before rallying local businessmen to purchase stock and turn the Packers into a nonprofit organization in August 1923.

ne of eight NFL coaches ever to win 200 games, Lambeau's 212-106-21 (.667) Green Bay record – including postseason – doesn't even include 1919 or 1920 before the team joined what is now the NFL. He guided the Packers to six world championships: 1929-31, 1936, 1939 and 1944.

The Packers didn't play an official postseason game until 1936 – their first three championships were decided by league standing until the playoff system was added in 1933 – when they defeated the Boston Redskins 21-6 for their fourth NFL title.

Green Bay was back in the title game in 1938, but fell to the New York Giants by the score of 23-17. In 1939, the Packers got their revenge, blanking the Giants 27-0 to win their fifth crown after a 9-2 campaign. And in 1944, the Packers won their sixth and final title under Lambeau, defeating the Giants 14-7.

Six Packers played under Lambeau en route to a spot in the Pro Football Hall of Fame: T Cal Hubbard (1929-33, 1935), HB Johnny "Blood" McNally (1929-33, 1935-36), FB Clarke Hinkle (1932-41), G Mike Michalske (1929-35, 1937), QB Arnie Herber (1930-40) and E Don Hutson (1935-45).

Lambeau's tenure as head coach included some pioneering developments: implementing daily practice (late 1920s), bringing Rockne's "secret weapon" of the forward pass to the pro game (1919), implementing pass patterns (1930s) and flying to road games (1940).

However, Lambeau's decision to purchase the Rockwood Lodge north of Green Bay at a price of \$25,000 to make it the Packers' training facility didn't go over well with members of the executive committee and contributed to an internal power struggle that helped end his 31-year tenure with the team.

On Jan. 31, 1950, Lambeau resigned and was replaced by Gene Ronzani, who would coach the Packers until 1953. Lambeau finished his coaching career at the reins of the Chicago Cardinals (1950-51) and Washington Redskins (1952-53). Lambeau was 21 years old when he became player-captain of the Green Bay Packers in 1919. The Packers didn't join what is now the NFL until two years later, so his official Packers playing career ran from 1921-29.

Listed in *Total Football* at 5-foot-10, 187 pounds, he appeared on the roster as a halfback. But in those days, with the passing game in its infancy, the halfback received the snap from center, so in reality Lambeau was the Packers' first field general.

In Green Bay's first official league game, Oct. 23, 1921, Lambeau threw both of the Packers' two passes in a 7-6 win.

Earl Louis (Curly) Lambeau, born April 9, 1898, in Green Bay, Wis., died June 1, 1965, at the age of 67.

LAMBEAU AT A GLANCE

- Multi-sport star at Green Bay East High School, he essentially coached the football team as a senior in 1917; he allegedly knew more than the coach.
- Played one season, 1918, at Notre Dame, where he lined up in Knute Rockne's backfield next to George Gipp.
- Tonsillitis ended his short-lived college career, but the ailment led to a chance meeting with Green Bay Press-Gazette sports editor George Calhoun. Over beers, Lambeau and Calhoun consummated the establishment of the Green Bay Packers.
- During his playing days, stood nearly 5-foot-10 and weighed 187 pounds, one of the larger players in any NFL backfield; the team captain, he played tailback, blocking back, fullback and end.
- Innovated the forward pass in pro football and was the first coach to implement daily practice.
- Father, Marcel, during the 1920s served as construction foreman, supervising several expansions at Green Bay's Hagemeister Park and City Stadium.
- Pro Football Hall of Fame, charter class of 1963.
- One of nine NFL coaches to win 200 games (including playoffs).

LAMBEAU'S NATIONAL FOOTBALL LEAGUE CAREER

-Touchdowns-

	—Touchdowns—										
Year	PLAYING RI	ECO	RD C	ì	Ru	Pa	Rec	PAT FO		Pts	
1921	Green Bay			ŝ	2	1	0		3	28	
1922	Green Bay			3	3	2	0	3	1	*30	
1923	Green Bay		10)	1	3	2	0	0	18	
1924	Green Bay		11	1	0	8	1	0	1 1	**10	
1925	Green Bay		11	1	0	5	0	5	1	8	
1926	Green Bay				0	3	0	4	0	4	
1927	Green Bay		10)	2	1	0	0	0	12	
1928	Green Bay				0	1	0	0	0	0	
	Green Bay# .				ō	Ó	Ö		Ō	ō	
	s (nine year				8	24	3		6	110	Т
	ludes one retu				**-	-includ		extra-point so			
V	004011110			_							
Year	COACHING	W	<u>L</u> 2	<u>I</u>	Pct	Finis				yoffs	
1921	Green Bay	3			.600			ootball Leag		-	
1922	Green Bay	4	3	3	.571			ootball Leag		-	
1923	Green Bay	7	2	1	.778			otball Leagu		-	
1924	Green Bay	7	4	0	.636			otball Leagu		-	
1925	Green Bay	8	5	0	.615			otball Leagu		-	
1926	Green Bay	7	3	3	.700			otball Leagu		-	
1927	Green Bay	7	2	1	.778			otball Leagu		-	
1928	Green Bay	6	4	3	.600			otball Leagu		-	
1929	Green Bay#	12	0	1	1.000			otball Leagu		-	
1930	Green Bay#	10	3	1	.769			otball Leagu		-	
1931	Green Bay#	12	2	0	.857			otball Leagu		-	
1932	Green Bay	10	3	1	.769			otball Leagu	е	-	
1933	Green Bay	5	7	1	.417			rn Division		-	
1934	Green Bay	7	6	0	.538	3-NF	L Weste	rn Division		-	
1935	Green Bay	8	4	0	.667	2-NF	L Weste	rn Division		-	
1936	Green Bay#	10	1	1	.909	1-NF	L Weste	rn Division		1-0	
1937	Green Bay	7	4	0	.636	2-NF	L Weste	rn Division		-	
1938	Green Bay	8	3	0	.727	1-NF	L Weste	rn Division		0-1	
1939	Green Bay#	9	2	0	.818	1-NF	L Weste	rn Division		1-0	
1940	Green Bay	6	4	1	.600	2-NF	L Weste	rn Division		-	
1941	Green Bay	10	1	0	.909	T1-N	FL West	ern Division		0-1	
1942	Green Bay	8	2	1	.800	2-NF	L Weste	rn Division		-	
1943	Green Bay	7	2	1	.778	2-NF	L Weste	rn Division		-	
1944	Green Bay#	8	2	0	.800	1-NF	L Weste	rn Division		1-0	
1945	Green Bay	6	4	0	.600	3-NF	L Weste	rn Division		_	
1946	Green Bay	6	5	0	.545			rn Division		-	
1947	Green Bay	6	5	1	.545	3-NF	Weste	rn Division		-	
1948	Green Bay	3	9	Ö	.250			rn Division		-	
1949	Green Bay	2	10	0	.167			rn Division		-	
1950	Chi. Cardinal:		7	0	.417			can Conferen	ce	-	
1951	Chi. Cardinal		8	0	.200			can Conferen			
1952	Washington	4	8	0	.333			ican Confere			
1953	Washington	6	5	1	.545			n Conference			
	(33 years)		132	22	.631	0 141		Somorollot	_	3-2	_

3-2

Green Bay (29 years) 209 104 21 .668

HUTSON

DONALD MONTGOMERY HUTSON

Credited with inventing pass patterns, Don Hutson wasn't just the best receiver of his era, he's on the short list for greatest receiver of all time and is arguably the most outstanding player in Green Bay Packers history.

After a collegiate career at Alabama, Hutson came to the Packers in 1935 and began what would be an 11-season career. In that span, Hutson caught 99 touchdown passes, which was an NFL record until Steve Largent caught his 100th TD in 1989.

But if many of the 18 NFL records Hutson held at the time of his retirement have been rewritten since, over 60 years after he hung up his cleats and more than 40 years following his induction into the Pro Football Hall of Fame, several of his NFL-leading standards remain intact

Hutson led the league in receptions eight times, including five consecutive seasons (1936-37, 1939, 1941-45). He led the league in receiving yards seven times, including four consecutive seasons (1936, 1938-39, 1941-44). He led the league in touchdown receptions nine times, including five consecutive seasons (1935-38, 1940-44). All of those achievements remain NFL records.

Meanwhile, Hutson's four 200-yard receiving games are second only to Lance Alworth's five. And Hutson's two 200-yard games in one season, accomplished in 1942, is an achievement bettered by only Charley Hennigan (three in 1961).

In terms of the Packers' record book, Hutson not only holds the standard for receptions in a game (14, against the New York Giants, Nov. 22, 1942), he's also runner-up on that list (13, against the Cleveland Rams, Oct. 18, 1942).

And Hutson's four-touchdown receiving effort against the Detroit Lions, Oct. 7, 1945, is a feat twice matched by Sterling Sharpe, but never bettered. Nor is any Packers player close to Hutson's collection of six three-touchdown receiving games.

Hutson, who also kicked seven career field goals and 172 extra points, even remained the Packers' all-time leader with 823 points until Ryan Longwell surpassed him in 2003.

tanding 6-foot-1 and weighing 183 pounds, Hutson twice earned the NFL's Joe F. Carr Trophy as its most outstanding player, doing so in 1941 and 1942 (*The Associated Press* MVP award didn't come into existence until 1957). Hutson was a consensus All-Pro five times (1939, 1941-44).

But he wasn't just an offensive player. In addition to his receiving and kicking duties, like most players of that era Hutson also played defense.

A member of three NFL title teams (1936, 1939, 1944) in the first half of his career, Hutson was a favorite target of Arnie Herber, who was taking Curly Lambeau's passing game to new heights. Cecil Isbell and Irv Comp also enjoyed seasons throwing to Hutson.

But Hutson was dangerously close to spending his career away from the pass-happy Packers. Coming out of Alabama, Hutson actually agreed to contracts both with the Packers and the Brooklyn Dodgers, a run-oriented club. Both teams claimed Hutson as their own, but NFL President Joe Carr awarded Hutson to the Packers on

the grounds that their contract with the speedy receiver was postmarked 17 minutes earlier.

As a rookie, Hutson received a weekly game check of \$300. Green Bay had only two banks at the time, and with the nation hit hard by the Great Depression, both banks had to write him a weekly check of \$150 to cover the salary.

It didn't take long for Hutson to make an impact. Making his first start in the second game of his career, Hutson's



HUTSON AT A GLANCE

- Changed the course of Packers history and, arguably, carried more influence than any player on how professional football is played.
- After seven weeks of dogged persistence, Curly Lambeau finally got the All-America receiver from Alabama to sign with Green Bay (one year before the first NFL Draft). However, Hutson also signed with the Brooklyn Dodgers, and both contracts were filed at the office of NFL President Joe Carr.
- Carr settled the hairy dispute with common sense. He awarded Hutson to the Packers because their contract had an earlier postmark. Without that providential decision, Green Bay's history would read much differently.
- Regarded as the greatest player of the 20th century by several experts, he owned worldclass speed (9.5 in the 100-yard dash).
- George Halas devised several defenses specifically to corral Hutson. Halas generally conceded Hutson two touchdowns per game
- I Over 60 years after his retirement, still holds 10 NFL records: most seasons leading league in scoring (5); most points in one quarter (29); most seasons leading league in overall TDs (8); most consecutive seasons leading league in overall TDs (4, twice); most seasons leading league in receptions (8); most consecutive seasons leading league in receptions (5); most seasons leading league in receiving yards (7); most consecutive seasons leading league in receiving yards (4); most seasons leading league in receiving TDs (9); and most consecutive seasons leading league in receiving TDs (5).

first career reception went for an 83-yard touchdown from Herber on the first play of the game in a 7-0 win over the Chicago Bears (Sept. 22, 1935).

Hutson's legacy was preserved over a series of events. First, in 1951, Hutson's uniform number 14 became the first to be officially retired by the Packers. In 1970, Hutson was named to the NFL's All-50-Year Team. And in 1994, he was named to the NFL's All-Time Two-Way Team and 75th Anniversary Team.

Also in 1994, the Packers dedicated their state-of-theart indoor practice facility in Hutson's name (July 18, 1994). Hutson was on hand for the dedication of the \$4.7

million facility that includes 70- and 60-yard fields with 10-yard end zones

Donald Montgomery Hutson, born Jan. 31, 1913, in Pine Bluff, Ark., died June 26, 1997, at the age of 84.

DON F	HUTSON'S PRO STATIS	TICS	RE	CEIVIN	IG		1	RUSHING INTERCEPTIONS						Total
Year	Team GP	No	Yds	Avg	LG	TD	No	Yds	Avg	TD	No	Yds	TD	TD
1935	Green Bay9	18	420	23.3	83t	*6	6	22	3.7	0	-	-	0	*7
1936	Green Bay12	*34	*536	15.8	58t	*8	1	-3	-3.0	0	-	-	0	*9
1937	Green Bay11	*41	552	13.5	78t	*7	14	26	1.9	0	-	-	0	*7
1938	Green Bay10	32	*548	17.1	54	*9	3	-1	-0.3	0	-	-	0	*9
1939	Green Bay11	*34	*846	24.9	92t	6	5	26	5.2	0	-	-	0	6
1940	Green Bay11	45	664	14.8	36t	*7	0	0	0.0	0	*6	24	0	7
1941	Green Bay11	*58	*738	12.7	45t	*10	4	22	5.5	2	1	32	0	*12
1942	Green Bay11	*74 *	1,211	16.4	73t	*17	3	4	1.3	0	7	71	0	*17
1943	Green Bay10	*47	*776	16.5	79t	*11	6	41	6.8	0	8	*197	1	*12
1944	Green Bay10	*58	*866	14.9	55t	*9	12	87	7.3	0	4	50	0	*9
1945	Green Bay10	*47	834	17.7	75t	9	8	60	7.5	1	4	15	0	10
Totals	(11 years)116	488	7,991	16.4	92t	99	62	284	4.6	3	30	389	1	105
*1 1 1	IFI													

Completed 1 of 11 passes (9.1 percent) for 38 yards, 1 TD and 2 INT; Returned 5 kickoffs for 45 yards; Scored 823 points (including 7 for 17 on FG attempts and 172 for 183 on PAT attempts).



VINCENT THOMAS LOMBARDI

More than four decades after his death, Vince Lombardi remains one of the most recognizable sports figures of all time.

His name graces the Super Bowl trophy. His likeness can be seen in a 14-foot statue at Lambeau Field. A flamboyant figure, his name

remains attached to some of the most famous quotes in American

In his career as head coach in Green Bay, Lombardi steered the Packers to five NFL Championships, including victories in Super Bowls I and II. He tallied a career record of 105-35-6 (regular and postseason combined), 98-30-4 in Green Bay.

And yet, Lombardi's name wasn't always so recognizable.

In early 1959, Green Bay was coming off a 1-10-1 season – the worst in team history. Winners of six NFL titles under Curly Lambeau, the team hadn't had a winning season since 1947.

Ray "Scooter" McLean, head coach in 1958, resigned after one season. Searching for McLean's replacement, Dominic Olejniczak – then the president of the organization – became interested in a Giants assistant roach

To that point, Lombardi had never held a head-coaching position beyond the high-school level, so when Olejniczak recommended him to the Packers' executive committee, committee member John Torinus replied, "Who the hell is Vince Lombardi?" It didn't take long to find out.

On Feb. 2, 1959, Lombardi arrived and told the committee, "I want it understood that I am in complete command here." Technically he wasn't, not yet, but within two days of his arrival Olejniczak gave Lombardi not only the head-coaching job, but the vacant general-manager position as well.

ombardi immediately changed the way the team looked, the way it played and especially how it thought. In 1959, he ordered that the Packers' uniforms be revamped. The resulting design was almost identical to the uniforms the team continues to wear today. In fact, the only major modification since was the addition of the "G" helmet logo, which was added in 1961 and has never left. The logo was designed by then-equipment manager Dad Braisher, at Lombardi's request.

Lombardi's offense was basic and methodical. Its most famous play, now often referred to as the "Lombardi sweep" or the "Packers sweep," consisted of Paul Hornung or Jim Taylor following pulling guards Jerry Kramer and Fuzzy Thurston. Lombardi was famous for his pursuit of perfection, often dedicating long hours of film study or practice to just one element of one play.

In his first team meeting after being named head coach and general manager, Lombardi made it clear just how determined he was to win. Looking into the eyes of players who just a season before had gone 1-10-1, Lombardi said, "I have never been on a losing team, gentlemen, and I do not intend to start now." True to his word, Lombardi never knew a losing season as a head coach.

His first season was a stunning success. He used many of the same players from that 1-10-1 team of 1958 and finished 7-5 in 1959, winning unanimous Coach of the Year honors. His first game was a 9-6 victory over the Chicago Bears in new City Stadium – later renamed Lambeau Field – and when it was over, the players carried their coach off the field in triumph.

In 1960, the Packers won the Western Conference title, going 8-4. That brought Lombardi to his first NFL Championship Game, which the Packers lost 17-13 to the Eagles at Franklin Field.

It didn't take long for Lombardi to earn redemption, however. In 1961, after an 11-3 season, the Packers demolished his former team, the Giants, 37-0, winning the team's first title since 1944.

His teams went on to capture four more NFL crowns: in 1962, 1965, 1966 and 1967. Green Bay also won the first two Super Bowls after the 1966 and 1967 titles, respectively. In Lombardi's final game as Green Bay head coach, the Packers defeated Oakland 33-14 in Super Bowl II at the Orange Bowl in Miami.

But the Packers' 1967 season isn't remembered for that Super Bowl. Instead, the '67 campaign is remembered for the NFL Championship against Dallas, perhaps the most famous game in football history. Now commonly referred to as the "loe Bowl," the Lambeau Field temperature at kickoff that day (Dec. 31, 1967) was minus-13, with the wind chill dipping to 46-below.

Lombardi had heating coils installed underneath the Lambeau Field turf prior to the season. But on a day when they were dearly needed, the coils malfunctioned or – some believe – were intentionally turned off. As a result, the

field turned into a sheet of ice.

With 13 seconds left, Bart Starr's 1-yard touchdown plunge gave the Packers a come-from-behind 21-17 victory.

Lombardi retired as head coach after the season, but retained his general manager's duties for one more year.

Ultimately, Lombardi was bored being "out of action" and in 1969 accepted the head coaching position with the Washington Redskins, a team that hadn't had a winning season in 13 years. In Lombardi's first and only season Washington, the Redskins went 7-5-2.

Shortly after Lombardi's 1970 death, before Super Bowl V, Commissioner Pete Rozelle made

LOMBARDI AT A GLANCE

- In early 1959, president Dominic Olejniczak phoned George Halas to ask about Lombardi. Halas reluctantly told him if the Packers hired Lombardi, the Bears would be in trouble. Lombardi's teams were 13-5 against Halas.
- His first club in 1959 went 7-5; roster of 1958 squad (1-10-1) included LB Bill Forester, T Forrest Gregg, DB Hank Gremminger, T Dave Hanner, HB Paul Hornung, G Jerry Kramer, E Max McGee, LB Ray Nitschke, QB Bart Starr and FB Jim Taylor – all keys to '60s dynasty.
- Lombardi's players carried him off the field at least five times, including his first and last games coaching the Packers (Sept. 27, 1959, vs. Chicago, and Super Bowl II, Jan. 14, 1968, vs. Oakland).
- Had little patience for players who made contract demands, and did not discriminate. Lombardi shipped 1950s superstar Billy Howton to Cleveland. Then, in 1964 when future Hall of Famer Jim Ringo and his agent showed up in Lombardi's office, the coach allegedly left for five minutes, then returned to tell them he'd just traded Ringo to the Eagles.
- Revamped uniforms in 1959 (they've barely changed since); asked equipment man Dad Braisher to design "G" helmet logo, added in 1961.
- Oldest of five children, he toiled several years (including a job at duPont for \$20/ week) before landing only previous headcoaching post – at St. Cecilia's (N.J.) High School, where he also taught chemistry, physics, algebra and Latin.
- Recruited to Fordham by Jimmy Crowley, who played football at Green Bay East High School.

what remains arguably the greatest tribute in league history, naming the Super Bowl championship trophy the Vince Lombardi Trophy.

In August 2003, before the rededication of a renovated Lambeau Field, the Packers unveiled statues of Lombardi and team founder Curly Lambeau in what is now the Robert E. Harlan Plaza outside the Lambeau Field Atrium. Each statue is 14 feet high atop a 4-foot base and 2-foot steps.

Lombardi was named head coach of the Packers when he was 45 years old. Before coming to the Packers, he was an assistant coach with the New York Giants. Lombardi also coached at Army. As a player, he was one of the legendary "Seven Blocks of Granite" as a quard at Fordham.

Perhaps the most famous quote commonly attributed to Lombardi wasn't even his own. Legendary actor John Wayne uttered the phrase "Winning isn't everything, it's the only thing!" in a 1953 film called *Trouble Along the Way*. Lombardi may have borrowed that phrase, but many of his other memorable quotes are believed to be his alone.

Vincent Thomas Lombardi, born June 11, 1913, in Brooklyn, N.Y., died of cancer Sept. 3, 1970, at the age of 57.

alea o	i cancer sept.	٥, I	970,	, al I	ne age	01 37.	
Year	COACHING	W	L	T	Pct	Finish Pla	ayoffs
1959	Green Bay	7	5	0	.583	3-NFL Western Conference	-
1960	Green Bay	8	4	0	.667	1-NFL Western Conference	0-1
1961	Green Bay#	11	3	0	.786	1-NFL Western Conference	1-0
1962	Green Bay#	13	1	0	.929	1-NFL Western Conference	1-0
1963	Green Bay	11	2	1	.846	2-NFL Western Conference	-
1964	Green Bay	8	5	1	.615	2-NFL Western Conference	-
1965	Green Bay#	10	3	1	.769	1-NFL Western Conference	2-0
1966	Green Bay#	12	2	0	.857	1-NFL Western Conference	2-0
1967	Green Bay#	9	4	1	.692	1-NFL Central Division	3-0
1969	Washington	7	5	2	.583	2-NFL Capitol Division	-
NFL	totals (10 years)	96	34	6	.739		9-1
Gree	n Bay (9 years)	89	29	4	.754		9-1

2012 REVIEW

GREEN BAY'S FIVE RETIRED UNIFORM NUMBERS





The Green Bay Packers will formally retire Brett Favre's No. 4 at a


future date to be determined, according to club president/CEO Mark Murphy, which will mark only the sixth time in nine decades the franchise will formally remove a uniform number from circulation.

The last player who had his number retired was Reggie White, whose No. 92 was retired in the 2005 home opener. The gesture was not spurred by White's premature death in December 2004. In fact, then-Packers CEO Bob Harlan had met with White three months before he passed away and told him of the team's plans to retire the number during the '05 season. All retired numbers are displayed on the green façade of Lambeau Field's north end zone (pictured below).

Not including Favre, the five previous Packers players to have their number retired are in the Pro Football Hall of Fame.

There is no known evidence that Tony Canadeo, one of those five, was ever honored at a public ceremony; the club is believed to have retired his number sometime during or after the 1952 season. Some think the team retired his No. 3 on "Tony Canadeo Day," Nov. 23, 1952, against the Dallas Texans at (old) City Stadium. The future Hall of Famer scored two TDs that day in a 42-14 Packers win, but newspaper accounts don't mention the number retirement.

In research supplied by the Green Bay Press-Gazette, the team's four known number-retirement dates:



SHAREHOLDER HISTORY & FINANCIAL HISTORY

Of all the things that make the Green Bay Packers and their story so incredible and unique, the most significant is simply this: The team is literally owned by its fans.

Presently, 364,114 people (representing 5,014,545 shares) can lay claim to a franchise ownership interest

Shares of stock include voting rights, but the redemption price is minimal, no dividends are ever paid, the stock cannot appreciate in value, and there are no season-ticket privileges associated with stock ownership. No shareholder is allowed to own more than 200,000 shares, a safeguard to ensure that no one individual is able to assume control of the club.

The team has had three other owners, all in its first four years, 1919-22. The first owner, Indian Packing Company, paid an unofficial purchase price of \$500 to supply Curly Lambeau with uniforms and equipment. In turn, Lambeau and team manager George Calhoun called the club "Packers."

Shortly thereafter, Acme Packing Company bought Indian Packing Company and all its assets, including the fledgling team. In 1921, Lambeau convinced new owners John and Emmitt Clair to apply for membership in the new American Professional Football Association (early NFL).

With the team already headed for bankruptcy, the APFA revoked the franchise after Lambeau used illegal college players in a non-league game later that year. But before the 1922 season, Lambeau by himself reapplied and the league reinstated the Packers, with Lambeau as owner. When rain threatened to sink the team in 1922, A.B. Turnbull came to the rescue.

Turnbull, publisher of the Green Bay Press-Gazette, grocery man Lee Joannes, attorney Gerald Clifford and Dr. W. Webber Kelly cancelled Lambeau's \$2,500 debt, then rallied the community behind the team. In August 1923, with more than 400 in attendance at a local Elks Club. the club was transformed into a nonprofit entity, the Green Bay Packers Corporation. The five men, including Lambeau, were nicknamed the Hungry Five.

There now have been five stock drives in the 92-year history of the team. The first stock sale, which took place at that 1923 meeting, saw local merchants raise \$5,000 by selling 1,000 shares for \$5 apiece, with a stipulation that the purchaser also had to buy at least six season tickets.

The second, in 1935, raised \$15,000 after the corporation had gone into receivership. At that point, the nonprofit Green Bay Football Corporation was reorganized as the Green Bay Packers, Inc., the present company, with 300 shares of stock outstanding.

The third, in 1950, came on the heels of Lambeau's 30-year dominion, when the club's officers arranged to amend the corporation's bylaws to permit the sale of up to 10,000 total shares of stock (opening up more than 9,500 shares for purchase), to limit the number of shares that any individual could own. The team also increased the number of directors from 15 to 25.

The response to the 1950 drive was inspiring, with people from all across Wisconsin, as well as former Green Bay residents living in other states, coming forward to buy the \$25 shares of stock. Roughly \$50,000 was raised in one 11-day period alone. Reportedly, one woman from a farm near Wrightstown, Wis., showed up at the team's offices with \$25 worth of quarters in a match box. A total of about \$118,000 was generated through this major stock sale, helping to put the Packers on a sound financial basis once again.

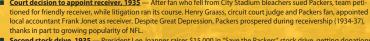
The fourth came late in 1997 and early in 1998. It added 105,989 new shareholders and raised more than \$24 million, monies which were utilized for the Lambeau Field redevelopment project. Priced at \$200 per share, 120,010 shares were purchased by fans during the 17-week sale, which ended March 16, 1998.

With the NFL supporting the plan, the existing 1,940 shareholders overwhelmingly voted to amend the articles of the corporation on Nov. 13,



EVENTS THAT HELPED TO STABILIZE PACKERS FINANCIALLY, 1922-66

- A.B. Turnbull's actions, 1922-23 When rain threatened to keep fans away and bankrupt the Packers, Turnbull told Lambeau and George Calhoun to play their games and that he'd bail them out of debt. Turnbull then organized local investors, turned team into nonprofit organization in 1923, and raised \$1,000 in team's first stock drive.
- Decision to play games in Milwaukee, 1933 Allowed Packers to tap larger market. As a result, the Packers now have one of the largest territories in sports (the NFL has traditionally given teams only 75-mile radius). By playing in both Green Bay and Milwaukee (1939-94), Packers thwarted any efforts to establish another competing pro football
- Court decision to appoint receiver, 1935 After fan who fell from City Stadium bleachers sued Packers, team petitioned for friendly receiver, while litigation ran its course. Henry Graass, circuit court judge and Packers fan, appointed local accountant Frank Jonet as receiver. Despite Great Depression, Packers prospered during receivership (1934-37),



- Second stock drive, 1935 President Lee Joannes raises \$15,000 in "Save the Packers" stock drive, getting donations from firefighters, policemen, high school students, housewives, civic leaders and other citizens.
- Joe Carr's sending Don Hutson to Green Bay, 1935 College star signed two contracts, including one with Brooklyn football Dodgers. League President Joe Carr awarded Hutson to Packers because team's contract was postmarked earlier. Hutson, pivotal in timely 1936 world championship and greatest player in Green Bay history, helped team to climb out of court receivership.
- NFL's installation of college draft, 1936 Kept small-market teams such as Packers competitive with big-city opponents
- Lee Joannes donation, 1937 Packers president paid \$6,000 to settle case of fan who fell from stands in 1934, then convinced court to end receivership period.
- Decision to invest in war bonds, 1940s Money in reserve carried team despite losses of at least \$25,000 in 1943 alone, as World War
- Intrasquad game, Thanksgiving, 1949 Packers brought old-timers back, drawing 15,000 to City Stadium, earning \$50,000.
- Third stock drive, 1950—After Lambeau's departure, team raised nearly \$118,000.
- Bert Bell's push for league-wide TV package, 1950s With help from Congress, commissioner laid groundwork for CBS-TV deal that allowed all teams, large market and small market, to share revenue, eventually in place by the 1961 season. In 1966, Pete Rozelle signed first NFL TV package, with CBS and NBC, giving Packers more than \$1 million (which allowed Vince Lombardi to sign Donny Anderson to the team's first long-term contract)

1997. The vote authorized the Packers to sell up to one million shares to raise funds for capital improvements, and existing stockholders received a 1,000-to-1 split on their original shares. Fans immediately were able to call a special toll-free number, or tap into the team's website for information on how to buy the 400.000 shares made available to the public.

In the first 11 days, roughly one-third – or \$7.8 million – of the total amount transacted was sold. Orders came in at a rate of 3,500 per day during this early period, generating about \$700,000 each day.

Shares of stock were purchased by citizens from all 50 states, in addition to fans in Guam and the U.S. Virgin Islands. More than half (53.6 percent) of the shares were bought by Wisconsin residents, followed by inhabitants of Illinois (8.0), Minnesota (3.6), California (3.1), Florida (2.4), Michigan (2.3), Texas (2.1) and Ohio (1.7).

The **fifth** occurred from December 2011 through February 2012 and saw more than 250,000 people purchase over 269,000 shares priced at \$250 each and net more than \$64 million. In an overwhelming response, fans purchased more than 185,000 shares in the first two days alone. In late December 2011, the team made an additional 30,000 shares available beyond the initial 250,000 to accommodate demand. Proceeds are going toward the 2011-2013 exoansion of Lambeau Field.

For the first time, fans in Canada were able to purchase (2,000 did so) and joined fans from 50 states, Guam, Puerto Rico and the U.S. Virgin Islands in supporting the team. Wisconsin residents purchased 28.2 percent of the shares, followed by those in California (7.7), Illinois (6.6), Texas (4.8) and Minnesota (3.7). Approximately 99 percent of the shares were purchased online.

Today, an annual meeting of shareholders is held in July. The event returned to Lambeau Field in 2006 after several thousand people were turned away from the 2005 meeting at the nearby Resch Center. As a means of running the corporation, a board of directors is elected by the shareholders. The board of directors in turn elects a seven-member Executive Committee (officers) of the corporation, consisting of a president, vice president, treasurer, secretary and three members-at-large. The president is the only officer who receives compensation. The balance of the committee is sitting gratis.

Shares of stock cannot be resold, except back to the team for a fraction of the original price. Limited transfer of shares (i.e., to heirs and relatives) is permissible.

Based on the original "Articles of Incorporation for the (then) Green Bay Football Corporation" put into place in 1923, if the Packers franchise was sold, after the payment of all expenses, any remaining funds would go to the Sullivan-Wallen Post of the American Legion in order to build "a proper soldiers' memorial." This stipulation was enacted to ensure that the club remained in Green Bay and that there could never be any financial enhancement for the shareholder. The beneficiary was changed from the Sullivan-Wallen Post to the Green Bay Packers Foundation on the basis of a shareholder vote at the November 1997 meeting.





NOTABLE PACKERS FINANCIAL FIGURES, 1919-58

\$16 Amount each player received after first season, 1919. Players divided up profits after last game, some of which came from George Calhoun's hat, passed along the sidelines like a church offering.

\$500 Sum given to Curly Lambeau by Frank Peck, his boss at Indian Packing Company, for team's first uniforms.

\$250 Amount NFL charged Lambeau before 1922 season for re-entry; league forfeited franchise after Lambeau used illegal college players in 1921 game vs. Chicago Supremes. Using \$50 of own money, he got the rest from friend Don Murphy. After joining Lambeau on drive to Canton league meetings, Murphy sold his car (Marmon Roadster), gave Lambeau needed funds, then purchased tickets home. In exchange, Murphy got to play briefly in 1922 non-league opener...George Halas, despite rivally, was instrumental in persuading league to allow Packers back...Following Green Bay reinstatement, using Packers as example, the NFL asked each club for \$1,000 to guard against using college players.

\$2,500 Deficit new owner Lambeau faced after rain-ravaged 1922 season. No games were ever rained out, but weather took its toll on home attendance. Following season, with help of A.B. Turnbull, Packers became publicly owned corporation, and new team leadership raised additional \$1,000 in team's first stock offering.

\$5,000 Verdict awarded to fan who fell from stands at City Stadium in 1934 and sued team. Packers' public-liability mutual insurance company was already going bankrupt, so team forced to pay \$2,500 to company's creditors. Fan's fall sent Packers into receivership.

\$15,000 New capital generated by Lee Joannes' 1935 stock drive, the second in team history.

\$300 Don Hutson's weekly game check as rookie in 1935, one year before first college draft. In midst of Great Depression, city of Green Bay had only two banks. Both banks had to write Hutson a weekly check, each for \$150.

\$1,149 Share each player received for winning 1936 championship, after Boston Redskins owner George Preston Marshall moved the game to the Polo Grounds in New York.

Joannes
\$6,000 Amount Lee Joannes, president of Packers Corporation, loaned team to bail it out of receivership (settling the fan's damage judgment). Joannes held the Packers in his personal possession as security. According to Forbes in January 2005, the Packers are worth \$756 million, up from \$392 million in 2001.

\$10,000 Amount team used to purchase Liberty war bonds, with profits from 1941 NFL playoff loss, 33-14 to Bears, one week after Pearl Harbor.

\$25,000 Price paid by Lambeau to purchase Rockwood Lodge, on shores of the bay north of city, for team's new training facility. Move drew heavy criticism from Executive Committee.

\$75,000 Amount paid by insurance company to Packers after Rockwood Lodge burned to ground in January 1950, shortly after Lambeau departed for Chicago Cardinals.

\$118,000 Funds created by third Packers stock drive, in 1950.

\$75,000 Price CBS paid Packers to televise 11 games each year from 1956-58. Teams in larger markets got much more money. Thanks to foundation laid by Commissioner Bert Bell and U.S. Congress, league in 1961 season instituted current policy of league-wide TV package, allowing Packers equal share, despite small market size.

GREEN BAY'S 14 HEAD COACHES



Earl (Curly) Lambeau 1921-49



Gene Ronzani 1950-53



Lisle Blackbourn 1954-57



Ray (Scooter) McLean 1958



Vince Lombardi 1959-67



Phil Bengtson 1968-70



Dan Devine 1971-74



Bart Starr 1975-83



Forrest Gregg 1984-87



Lindy Infante 1988-91



Mike Holmgren 1992-98



Ray Rhodes 1999



Mike Sherman 2000-05



Mike McCarthy 2006-present

HEAD COACHES BASED ON OVERALL VICTORIES

	Re	gular	Seaso	n		F	ostse	ason			Ove	rall	
<u>Coach</u> <u>Years</u>	Won	Lost	Tied	Pct.		Won	Lost	Tied	Pct.	Wor	Lost	Tied	Pct.
Earl (Curly) Lambeau ¹ 1921-49	209	104	21	.668		3	2	0	.600	212	106	21	.667
Vince Lombardi 1959-67	89	29	4	.754		9	1	0	.900	98	30	4	.766
Mike Holmgren 1992-98	75	37	0	.670		9	5	0	.643	84	42	0	.667
Mike McCarthy 2006-12	74	38	0	.661		6	4	0	.600	80	42	0	.656
Mike Sherman 2000-05	57	39	0	.594		2	4	0	.333	59	43	0	.578
Bart Starr 1975-83	52	76	3	.408		1	1	0	.500	53	77	3	.410
Dan Devine 1971-74	25	27	4	.481		0	1	0	.000	25	28	4	.473
Forrest Gregg 1984-87	25	37	1	.405		0	0	0	.000	25	37	1	.405
Lindy Infante	24	40	0	.375		0	0	0	.000	24	40	0	.375
Phil Bengtson 1968-70	20	21	1	.488		0	0	0	.000	20	21	1	.488
Lisle Blackbourn 1954-57	17	31	0	.354		0	0	0	.000	17	31	0	.354
Gene Ronzani ² 1950-53	14	31	1	.311		0	0	0	.000	14	31	1	.311
Ray Rhodes1999	8	8	0	.500		0	0	0	.000	8	8	0	.500
Ray (Scooter) McLean ³ 1958	1	10	1	.091		0	0	0	.000	1	10	- 1	.091
Totals	690	+530	36	.565	Н	30	18	0	.625	720	+548	36	.568

- 1— Records do not reflect 1919-20 seasons when Packers played independent football and other non-NFL games.
- ²— Resigned after 10 games in 1953.
- 2— Record does not include final two games of 1953 season, when he served as co-head coach with Hugh Devore (0-2 record).
- *— Record includes two losses in 1953 with Ray (Scooter) McLean and Hugh Devore serving as co-head coaches.

From 1921-71, tie games were not included in winning percentage

Drulis, Chuck Duffner, Mark Eatman, Irv Evans, Dick Fears, Tom Fichtner, Ross Flajole, Ken Fontenot, Jerry

Franklin, James

Franklin, Jethro

Geis, Wayne "Buddy"

Fuller, Curtis

Greene, Kevin

Gregg, Forrest

Austin, Bill Baggett, Charlie Bates, Jim Baker, Joe Beightol, Larry Bengtson, Phil Bennett, Edgar Bevell, Darrell	Offensive Line Wide Receivers. Defensive Coordinator Secondary/Safeties. Offensive Line Defensive Line Undersive Line Undersive Line Undersive Line Undersiv	1999 2005 2005 99-2005 1959-67 2005-10 2011-13 2000-01 2002 2003-05
Blache, Greg Bonamego, John	Defensive Line	
One of the Packers' t	First # 2	4



Bratkowski, Zeke	Offensive Backs 19	69-70
	Quarterbacks 19	75-78
	Quarterbacks/Off. Backs 19	79-81
Brock, Charley	Defense	
Brooks, Larry	Defensive Line 19	94-98
Brown, Kippy	Running Backs	. 2000
Brunner, John	Offensive Backs	
Bullough, Hank	Defensive Coordinator 19	88-91
Burns, Jerry	Defensive Backs 19	
Campen, James	Asst. Off. Line/Quality Control 20	04-05
• *	Assistant Offensive Line	. 2006
	Offensive Line 20	07-13
Capers, Dom	Defensive Coordinator 20	09-13
Carpenter, Lew	Receivers/Passing Game 19	75-79
. ,	Receivers	
Champion, Jim	Defensive Line	. 1980
Clark, Joe	Offensive Assistant	88-89
	Assistant Off. Line 19	90-91
Clements, Tom	Quarterbacks 20	06-11
	Offensive Coordinator 20	12-13
Cochran, John "Red"	Offensive Backs 1959-66, 19	71-74
Colbert, Jim	Defensive Backs	. 1975
Coughlin, Tom	Receivers/Passing Game 19	86-87
Cromwell, Nolan	Special Teams 19	92-97
	Wide Receivers	. 1998
Croom, Sylvester	Running Backs 20	01-03
Curry, Bill	Offensive Line 19	77-79
Davis, Billy	Def. Assistant/Quality Control	
Davis, Charlie	Offensive Line 19	
Devore, Hugh	Ends	
Doll, Don	Defensive Backs 19	
Donatell, Ed	Defensive Coordinator 20	
Dotsch, Rollie	Offensive Line 19	71-74
Drayton, Stan	Quality Control Assistant/	
	Special Teams-Offense 20	N1_N2

Quarterbacks	1313-10
Quarterbacks/Off. Backs	1979-81
Defense	1949
Defensive Line	1994-98
Running Backs	
Offensive Backs	
Defensive Coordinator	
Defensive Backs	1966-67
Asst. Off. Line/Quality Control	
Assistant Offensive Line	2006
Offensive Line	2007-13
Defensive Coordinator	
Receivers/Passing Game	
Receivers	
Defensive Line	1000
Offensive Assistant	1000 00
Assistant Off. Line	
Quarterbacks	2000-11
Offensive Coordinator	2012-13
Offensive Backs 1959-66,	19/1-/4
Defensive Backs	
Receivers/Passing Game	
Special Teams	1992-97
Wide Receivers	1998
Running Backs	
Offensive Line	1977-79
Def. Assistant/Quality Control	2000
Offensive Line	1088-01
Ends	
Defensive Backs	
Defensive Coordinator	
Offensive Line	19/1-/4
Special Teams-Offense	2001 02
Off. Quality Control/Asst. Special Team	
Line	
Linebackers	2003-05
Assistant Offensive Line	1999
Defensive Backs	1970
Offensive Ends	
Defensive Backs	1980-83
Def. Assistant/Quality Control	1998
Assistant Offensive Line	2007-10
Running Backs	
Tight Ends	
Wide Receivers	
Defensive Line	
Special Teams Assistant	2000 04
Wide Receivers	
Outside Linebackers	1000-91
Offensive Line	1060 70
Offensive Line	1909-70

Gruden, Jon	Off. Assistant/Quality Control	1992
Gullickson, Rock	Wide ReceiversStrength & Conditioning Coordinator	1993-94
Gustafson, Burt	Linebackers	1071 74
dustaison, buit	Special Teams	1077-79
Hairston, Carl	Defensive Ends	2006-08
Hanner, Dave	Defensive Line	
Haillei, Dave	Defensive Coordinator	1903-71
	Asst. Head Coach, Def. Coordinator .	1975-79
	Quality Control	
Haskell, Gil	Running Backs	1992-94
ridonon, un	Wide Receivers	1995-97
Hearden, Tom	Ends 1954-	
Hecker, Norb	Defensive Backs	1959-65
Hilgenberg, Joel	Offensive Quality Control	2011
0 0,	Assistant Offensive Line	2012-13
Hilton, John	Off. Backs/Special Teams	
Holland, Johnny	Def. Assistant/Quality Control	1995-97
	Special Teams	1998
	Linebackers	1999
Hutson, Don	Backs/Ends	1944-48
Jackson, Charlie	Defensive Quality Control	
Jagodzinski, Jeff	Tight Ends	
	Offensive Coordinator	
Jauron, Dick	Defensive Backs	1986-94
Johnston, Kent	Strength/Conditioning	
Kettela, Pete	Special Assistant	1981
	Offensive Backs	1982
Kiesling, Walt	Line	1945-48
Kiffin, Monte	Linebackers	1983
Kinard, Billy	Defensive Backs	1974
Klapstein, Earl	Defensive Line	
Knight, Virgil	Strength/Conditioning	
	Strength/Conditioning & Off. Line .	
	Strength/Conditioning & Tight Ends.	
Vnott Tu	Tight Ends	2006 00
Knott, Ty Knox, Chuck Jr.	Def. Assistant/Quality Control	1000
Kotal, Eddie	Backfield	
Kuhlmann, Hank	Special Teams	
LeBeau, Dick	Defensive Backs	1076-70
Lewis, Eric	Defensive Quality Control	
Lewis, Sherman	Offensive Coordinator	
Lind. Jim	Def. Assistant/Quality Control	1992-94
Lind, oiiii	Linebackers	1995-98
Lindsey, Dale	Linebackers	
Lord, Bob	Special Teams	
,	Offensive Backs	
Lovat, Mark	Asst. Strength & Conditioning1	
,	Strength & Conditioning Coord	
Lovat, Tom	Assistant Offensive Line	1980
•	Offensive Line	1992-98
Mariucci, Steve	Quarterbacks	1992-95
Marshall, John	Linebackers/Special Teams	1980
•	Linebackers	1981-82
McAdoo, Ben	Tight Ends	
	Quarterbacks	



Vince Lombardi's 1962 staff (back row left to right: Red Cochran, Dick Voris, Norb Hecker, Bill Austin, Tom Fears and Phil Bengtson) contained four future head coaches. Austin went on to coach Pittsburgh and Washington, Bengtson succeeded Lombardi in Green Bay, Fears guided New Orleans and Hecker left to coach Atlanta. Lombardi hired 11 assistants during his Green Bay tenure, and five left to become head coaches, including Jerry Burns (Minnesota).

McCarthy, Mike	Quarterbacks	1999
McCormick, Tom	Offensive Backs	1967-68
McCurley, Scott	Defensive Quality Control	2009-13
McGeorge, Rich	Assistant Offensive Line	2000
McLaughlin, Leon McLean, Ray "Scooter"	Offensive Line	19/5-/6
McMillan, Ernie	Backs	1078-83
Meyer, John	Offensive Line. Linebackers Defensive Coordinator Assistant Offensive Line. Microphysical Control (Control Control)	1975-79
woyor, com	Defensive Coordinator	1980-83
Meyers, Bill	Assistant Offensive Line	1982-83
Miles, Trent		
Miller, Brad	Def. Assistant/Quality Control	2001-02
	Assistant Defensive Line	2003-04
Mark de la la Brat	Assistant Special Teams	2005
Modzelewski, Dick	Det. Coordinator/Det. Line	1984-87
Molenda, Bo Mornhinweg, Marty	Off Assistant/Quality Control	1947-40
worminwey, warty	ASSISTANT SPECIAL 168MS. Def. Coordinator/Def. Line Backs Off. Assistant/Quality Control Quarterbacks Special Teams Assistant. Defensive Line Outside Linebackers	1006
Morton, Chad	Special Teams Assistant	2010-13
Morton, Jack	Defensive Line	1957-58
Moseley, Dick	Outside Linebackers	1988-91
Moss, Perry	Qualitivates	13/4
Moss, Winston	Linebackers	2006
	Assistant Head Coach/Linebackers .	2007-08
	Asst. Head Coach/Inside Linebackers	. 2009-13
Nolting, Ray	Backs Special Teams Special Teams Consultant Defensive Tackles	1950
Novak, Frank	Special Teams	2000-02
Nunn Dobart	Special Teams Consultant	2003-04
Nunn, Robert	Special Teams	1000
Paterra Herh	Special Teams	1084-85
Ortmayer, Steve Paterra, Herb Peete, Willie	Offensive Backs/Special Teams	1987
r ooto, rriiio	Offensive Backs	1988-91
Pelini, Bo	Linebackers	2000-02
Perry, Darren	Secondary-Safeties	2009-13
Philbin, Joe	Offensive Backs/Special Teams Offensive Backs Linebackers Secondary-Safeties Assistant Offensive Line	2003
	TIGHT EHUS/ASST. UHEHSIVE LINE .	2004-00
	Offensive Line	2006
Diagram Dial	Offensive Coordinator	2007-11
Plasman, Dick	Ends	1930-32
Polonchek, John Priefer, Chuck	Receivers/Passing Game	100/
i lielei, Gliuck	Special Teams	1985
Redding, Dave	Special Teams/Linebackers Special Teams Strength & Conditioning Coordina	tor . 2009
	Asst Strength & Conditioning	2010
Rehbein, Dick	Special Assistant	1979-80
	Special Teams	1981-83
Reid, Andy	Tight Ends/Assistant Off. Line Quarterbacks	1992-96
	Quarterbacks	1997-98
Reid, Floyd "Breezy"	Racks	1958
Reynolds, Gary	Off. Assistant/Quality Control Defensive Coordinator	1998
Rhodes, Ray	Defense	1992-93
Richards, Ray Riederer, Russ	Defense	1001
Riley, Ken	Strength/Conditioning	1984-85
Roach, Paul	Offensive Coordinator	1975-76
Robinson, Jimmy	Wide Receivers	2006-10
Robinson, Wayne	Date and a David	4000 00
Roland, Johnny	Special Assignments	1974
	Running Backs	2004
Rossley, Tom	Offensive Coordinator	2000-05
Rubin, Barry	Strength/Conditioning 1	999-2005
Ruel, Pat	Assistant uttensive Line	2001-02
Rushing, John	Aget W/Re/Special Teams	2009-10
	Offensive Asst /Special Teams	2012-12
Rymkus, Lou	Defensive Backs Special Assignments Running Backs Offensive Coordinator Strength/Conditioning 1! Assistant Offensive Line Offensive Quality Control Asst. WRs/Special Teams. Offensive Asst./Special Teams Line	1954-57
Sanders, Bob		
	Defensive Ends	2006-08
Schnelker, Bob	Receivers	1966-68
	Receivers	1969-71
	Offensive Coordinator	1982-85
	THE DAY COACUECUE	DAGKE

Schottenheimer, Kurt	Defensive Backs
Sefcik, George	Offensive Backs
Sherman, Mike	Tight Ends/Asst. Off. Line 1997-98
Sherman, Ray	Wide Receivers 2000-04
Shurmur, Fritz	Defensive Coordinator 1994-98
Skorich, Nick	Offensive Line
Slocum, Shawn	Assistant Special Teams 2006-08
	Special Teams Coordinator 2009-13
Slowik, Bob	Defensive Backs 2000-01 Asst. Head Coach/Def. Backs 2002-03
	Defensive Coordinator 2004



Mike Holmgren's first Packers coaching staff, in 1992, contained five future head coaches: Jon Gruden, Dick Jauron, Steve Mariucci, Andy Reid and Ray Rhodes.

Smith, Richard "Red" Snyder, Bob Starr, Bart Stidham, Tom Stock, Mike Stuber, Abe Sydney, Harry Taylor, John "Tarz" Thomas, Emmitt Tippett, Howard Tobin, Vince Trafton, George Trgovac, Mike Urich, Richard "Doc" Valesente, Bob Van Pelt, Alex Vitt, Joe vonAppen, Fred Voris, Dick Wampfler, Jerry Washington, Lionel Whitt Jr., Joe	Assistant Coach 1935-43 Backs 1949 Ouarterbacks 1972 Line 1949 Special Teams Coordinator 2006-08 Defensive Backs 1956 General Assistant 1994 Running Backs 1995-99 Line 1950-52 Line 1950-59 Line 1950-52 Line 1950-59 Line 1950-52 Line 1950-59 Line 1950-52 Line 1950-59 Line 1988-91 Special Assistant 2004 Line 1944 Defensive Coordinator 1999 Special Teams 1989-91 Special Assistant 2004 Line 1999, 2009-13 Defensive Line 1999, 2009-13 Defensive Line 1999, 2009-13 Defensive Line 1999-204 Defensive Line 1999-8 Running Backs 1995-98 Running Backs 1995-98 Running Backs 1999 Special Teams 1979 Defensive Line 1984-87 Assistant Defensive Backs 1999-204 Defensive Line 1984-87 Assistant Defensive Backs 2005-08 Defensive Quality Control 2008 Secondary-Cornerbacks 2005-18 Defensive Line 1985-88
Wietecha, Ray	Offensive Line
Zampese, Ken	Off. Assistant/Quality Control 1999

--vonAppen resigned before first regular-season game, 1980

FORMER GREEN BAY COACHES VS. PACKERS, 1997-2012

Head Coach, Team W	L	Pct	in Green Bay
*Andy Reid, Phi5	4	.556	TE/offensive line asst., 1992-96; QB coach, 1997-98
Jon Gruden, Oak-TB2	2	.500	Off. assistant, 1992; WR coach, 1993-94
*Tom Coughlin, Jax-NYG4	5	.444	Receivers coach, 1986-87
*Mike Holmgren, Sea2	4	.333	Head coach, 1992-98
Dick Jauron, ChiB-Det-Buf3	9	.250	Def. backs coach, 1986-94
*Steve Mariucci, SF-Det3	9	.250	Quarterbacks coach, 1992-95
Marty Mornhinweg, Det0	4	.000	Off. assistant/quality control, 1995; QB coach, 1996
Totals19	37	.339	*—includes playoffs

ALL-TIME PACKERS

1921-2012
Players who have played in at least one regular-season or playoff game with the Packers; list includes years and regular-season games played

A	
Aberson, Cliff (B), No College	10
Abrams, Nate (E), No College	1
Abramson, George (G/T), Minnesota1925	10
Acks, Ron (LB), Illinois	40
Adams, Chet (T), Ohio State	10
Adderley, Herb (CB), Michigan State 1961-69	125
Adkins, Bob (B), Marshall 1940-41, 45	20
Affholter, Erik (WR), Southern California1991	4
Afflis, Dick (G), Nevada	48
Agajanian, Ben (K), New Mexico	3
Aguiar, Louie (P), Utah State1999	15
Akins, Chris (S), Arkansas-Pine Bluff 2000-01	13
Alcorn, Zac (TE), Black Hills State	6
Aldridge, Ben (B), Oklahoma A&M1953	8
Aldridge, Lionel (DE), Utah State1963-71	123
Allen, Jake (WR), Mississippi College 2009	1
Allen, Kenderick (DT), Louisiana State	2
Allerman, Kurt (LB), Penn State 1980-81	29
Amsler, Marty (DE), Evansville	9
Amundsen, Norm (G), Wisconsin	12
Anderson, Aric (LB), Millikin	3
Anderson, Bill (TE), Tennessee 1965-66	24
Anderson, Donny (RB), Texas Tech1966-71	84
Anderson, John (LB), Michigan1978-89	146
Anderson, Marques (S), UCLA2002-03	30
Anderson, Vickey Ray (FB), Oklahoma 1980	7
Andruzzi, Joe (G), Southern Conn. State 1998-99	23
Ane, Charlie (C), Michigan State	15
Apsit, Marger (B), Southern California	2
Archambeau, Lester (DE), Stanford1990-92	36
Ard, Billy (G/T), Wake Forest	35
Ariey, Mike (T), San Diego State	1
Arnold, Jahine (WR), Fresno State 1999	1
Arthur, Mike (C), Texas A&M1995-96	16
Artmore, Rodney (S), Baylor	5
Ashmore, Roger (T), Gonzaga 1928-29	21
Askson, Bert (TE), Texas Southern 1975-77	42
Atkins, Steve (RB), Maryland1979-81	19
Auer, Todd (LB), Western Illinois	3
Austin, Hise (DB), Prairie View A&M1973	9
Avery, Steve (FB), Northern Michigan1991	1
Aydelette, Buddy (G), Alabama	9
D	

B

=	
Bailey, Byron (HB), Washington State1953	10
Bailey, Karsten (WR), Auburn 2002-03	8
Bain, Bill (T), Southern California	14
Baker, Frank (E), Northwestern	2
Baker, Roy (B), Southern California 1928-29	13
Balasz, Frank (B), Iowa	13
Baldwin, Al (E), Arkansas	12
Banet, Herb (B), Manchester	7
Barber, Bob (DE), Grambling State 1976-79	60
Barbre, Allen (G/T), Missouri Southern State 2007-09	25
Barclay, Don (T/G), West Virginia	16
Barker, Bryan (P), Santa Clara2004	16
Barker, Roy (DE), North Carolina1999	1
Barnes, Emery (DE), Oregon	2
Barnes, Gary (E), Clemson	13
Barnett, Nick (LB), Oregon State 2003-10	107
Barnett, Solon (T), Baylor 1945-46	5
Barragar, Nate (C), Southern Calif 1931-32, 34-35	41
Barrett, Jan (E), Fresno State	3
Barrie, Sebastian (DE), Liberty	3
Barry, Al (G), Southern California	24
Barry, Kevin (T), Arizona 2002-05	59
Barry, Norm (B), Notre Dame	8
Barton, Don (B), Texas	5
Bartrum, Mike (TE), Marshall	4
Barzilauskas, Carl (DT), Indiana 1978-79	21
Basing, Myrt (B), Lawrence 1923-27	41
Basinger, Mike (DE), California-Riverside 1974	1
Baxter, Lloyd (C), Southern Methodist	11
Beach, Sanjay (WR), Colorado State 1992	16
Beasey, Jack (B), South Dakota1924	1
Beck, Ken (DT), Texas A&M1959-60	24

Becker, Wayland (E), Marquette	. 1936-38	30
Bedell, Brad (T), Colorado		4
Beebe, Don (WR), Chadron State		26
Beekley, Bruce (LB), Oregon	1980	15
Bell, Albert (WR), Alabama	1988	5
Bell, Ed (G/T), Indiana		35
Bell, Josh (CB), Baylor		4
Bell, Tyrone (CB), North Alabama		1
Bennett, Earl (G), Hardin-Simmons		3
Bennett, Edgar (RB), Florida State		80
Bennett, Tony (LB), Mississippi	. 1990-93	56
Benson, Cedric (RB), Texas		5
Berezney, Paul (T), Fordham		31
Berrang, Ed (E), Villanova	1952	1
Berry, Connie (E), North Carolina State	1940	- 1
		16
Berry, Ed (DB), Utah State		
Berry, Gary (S), Ohio State		4
Bettencourt, Larry (C), St. Mary's (Calif.)	1933	2
Bettis, Tom (LB), Purdue	. 1955-61	84
		86
Beverly, David (P), Auburn	. 1975-00	
Bidwell, Josh (P), Oregon	. 2000-03	64
Bieberstein, Adolph (G), Wisconsin	1926	1
Bigby, Atari (S), Central Florida	2005-10	46
Bilda, Dick (B), Marquette		3
Billups, Lewis (CB), North Alabama		5
Biolo, John (G), Lake Forest	1939	1
Birney, Tom (K), Michigan State	. 1979-80	13
Bishop, Desmond (LB), California		69
Blackmon, Roosevelt (CB), Morris Brown		3
Blackmon, Will (CB), Boston College	. 2006-09	32
Blackshear, Jeff (G), Northeast Louisiana	2002	1
Blaine, Ed (G), Missouri		14
Blair, Michael (RB), Ball State		11
Bland, Carl (WR), Virginia Union	. 1989-90	30
Bloodgood, Elbert (B), Nebraska	1930	3
Bodiford, Shaun (WR), Portland State		9
Boedeker, Bill (B), Kalamazoo		9
Boerio, Chuck (LB), Illinois	1952	1
Bolden, Juran (CB), Mississippi Delta	1998	3
Bolston, Conrad (DT), Maryland	2007	1
Bolton, Scott (WR), Auburn		4
Bone, Warren (DE), Texas Southern	1987	1
Bono, Steve (QB), UCLA	1997	2
Booker, Vaughn (DE/DT), Cincinnati		30
Bookout, Billy (DB), Austin		19
Boone, J.R. (B), Tulsa	1953	8
Borak, Fritz (E), Creighton		1
Borden, Nate (DE), Indiana		57
Borgognone, Dirk (K), Pacific		2
Bowdoin, Jim (G), Alabama	. 1928-31	45
Bowen, Matt (S), Iowa	. 2001-02	21
Bowens, David (DE), Western Illinois		14
Bowman, Ken (C), Wisconsin		123
Boyarsky, Jerry (NT), Pittsburgh		29
Boyd, Elmo (WR), Eastern Kentucky	1978	2
Boyd, Greg (DE), San Diego State		12
Boykin, Jarrett (WR), Virginia Tech		10
Drooken Don (D) Michigan	1005.00	
Bracken, Don (P), Michigan		80
Brackins, Charlie (QB), Prairie View A&M		7
Bradford, Corey (WR), Jackson State 1	998-2001	42
Bradley, Dave (G), Penn State		15
Brady, Jeff (LB), Kentucky		8
Braggs, Byron (DE), Alabama	. 1901-03	41
Branstetter, Kent (T), Houston	1973	9
Bratkowski, Zeke (QB), Georgia	63-68. 71	43
Bray, Ray (G), Western Michigan		12
Breen, Gene (LB), Virginia Tech		6
Brennan, Jack (G), Michigan	1939	2
Briggs, Diyral (LB), Bowling Green State		5
Brock, Charley (C/LB), Nebraska		92
Brock, Lou (B), Purdue	10/0-/5	58
Drook Mott (DE/DT) O	1000 04	
Brock, Matt (DE/DT), Oregon		76
Brockington, John (RB), Ohio State	. 1971-77	85
Brooks, Barrett (T), Kansas State		2
Brooks, Bucky (CB), North Carolina		5
Brooks, Robert (WR), South Carolina		96
Bross, Mal (B), Gonzaga	1927	2
Broussard, Steve (P), Southern Mississippi	1975	4
Brown, Aaron (DE), Minnesota		10
Proup Allon (TE) Mincipainsi	1066 67	
Brown, Allen (TE), Mississippi	. 1900-0/	19
Brown, Bob (DT), Arkansas AM&N		104
Brown, Buddy (G), Arkansas	. 1953-56	47
Brown, Carlos (QB), Pacific	. 1975-76	26

.1947 ...2000-11 165 ... 1950-51

Brown, Dave (CB), Michigan	Clayton, Mark (WR), Louisville	
Brown, Gary (T), Georgia Tech	Clemens, Bob (FB), Georgia	. 1955
Brown, Gilbert (DT), Kansas 1993-99, 2001-03 125	Clemens, Cal (B), Southern California	.1936
Brown, Jonathan (DE), Tennessee	Clemons, Ray (G), St. Mary's (Calif.)	
	Clifton, Chad (T), Tennessee	
Brown, Robert (LB/DE), Virginia Tech1982-92 164	Cloud, Jack (FB), William & Mary	
Brown, Tim (HB), Ball State1959 1	Cobb, Randall (WR), Kentucky 20	J11-12
Brown, Tom (DB), Maryland 1964-68 70	Cobb, Reggie (RB), Tennessee	.1994
Browner, Ross (DE/NT), Notre Dame	Cody, Ed (B), Purdue	947-48
Bruder, Hank (B), Northwestern	Coffey, Junior (RB), Washington	
Brunell, Mark (QB), Washington	Coffman, Paul (TE), Kansas State	
Bucchianeri, Mike (G), Indiana 1941, 44-45 14	Cole, Colin (DT), Iowa	
Buchanon, Willie (CB), San Diego State 1972-78 80	Coleman, Keo (LB), Mississippi State	. 1993
Buck, Cub (T), Wisconsin	Colledge, Daryn (G/T), Boise State 20	006-10
Buckley, Terrell (CB), Florida State 1992-94 46	Collier, Steve (T), Bethune-Cookman	
Buhler, Larry (B), Minnesota	Collins, Albin (HB), Louisiana State	
Bulaga, Bryan (T), Iowa	Collins, Bobby (TE), North Alabama	
Buland, Walt (T), No College	Collins, Brett (LB), Washington19	
Bullough, Hank (G), Michigan State	Collins, Mark (CB), Cal State-Fullerton	.1997
Bultman, Art (C), Marquette	Collins, Nick (S), Bethune-Cookman 20	005-11
Burgess, Ronnie (DB), Wake Forest	Collins, Patrick (RB), Oklahoma	1988
Burnett, Morgan (S), Georgia Tech	Collins, Shawn (WR), Northern Arizona	
Burnette, Reggie (LB), Houston	Combs, Derek (CB), Ohio State	
Burris, Paul (G), Oklahoma	Comp, Irv (B), St. Benedict's	
Burrow, Curtis (K), Central Arkansas	Compton, Chuck (DB), Boise State	.1987
Burrow, Jim (DB), Nebraska	Comstock, Rudy (G), Georgetown	931-33
Bush, Blair (C), Washington	Concannon, Jack (QB), Boston College	
Bush, Jarrett (CB/S), Utah State	Cone, Fred (FB/K), Clemson	
Butler, Bill (B), Tennessee-Chattanooga1959 11	Conway, Dave (K), Texas	
Butler, Frank (C/T), Michigan State 1934-36, 38 26	Cook, James (G), Notre Dame	
Butler, LeRoy (CB/S), Florida State 1990-2001 181	Cook, Kelly (RB), Oklahoma State	.1987
Butler, Mike (DE), Kansas 1977-82, 85 95	Cook, Ted (E/DB), Alabama	948-50
_	Cooke, Bill (DE), Massachusetts	.1975
C	Cooks, Kerry (S), Iowa	
Cabral, Brian (LB), Colorado	Cooney, Mark (LB), Colorado	
Cade, Mossy (DB), Texas	Copeland, Russell (WR), Memphis	
Caffey, Lee Roy (LB), Texas A&M 1964-69 83	Corker, John (LB), Oklahoma State	.1988
Cahoon, Ivan (T), Gonzaga	Coston, Junius (T/G), North Carolina A&T 20	005-07
Caldwell, David (NT), Texas Christian	Coughlin, Frank (T), Notre Dame	
Campbell, Rich (QB), California1981-84 7	Coutre, Larry (HB), Notre Dame	
Campbell, Mich (QD), California		
Compan James (C) Tulons 1000 02 C1		
Campen, James (C), Tulane	Cox, Ron (LB), Fresno State	
Canadeo, Tony (B), Gonzaga 1941-44, 46-52 116	Crabtree, Tom (TE), Miami (Ohio) 20	010-12
		010-12
Canadeo, Tony (B), Gonzaga 1941-44, 46-52 116	Crabtree, Tom (TE), Miami (Ohio) 20	010-12 939-49
Canadeo, Tony (B), Gonzaga 1941-44, 46-52 116 Cannava, Al (B), Boston College 1950 1 Cannon, Mark (C), Texas-Arlington 1984-89 68	Crabtree, Tom (TE), Miami (Ohio)	010-12 939-49 195, 99
Cannadeo, Tony (B), Gonzaga 1941-44, 46-52 116 Cannava, Al (B), Boston College 1950 1 Cannon, Mark (C), Texas-Arlington 1984-89 68 Capp, Dick (TE/LB), Boston College 1967 2	Crabtree, Tom (TE), Miami (Ohio)	010-12 939-49 95, 99 . 1948
Canadeo, Tony (B), Gonzaga 1941-44, 46-52 116 Cannava, Al (B), Boston College 1950 1 Cannon, Mark (C), Texas-Arlington 1984-89 68 Capp, Dick (TE/LB), Boston College 1967 2 Capuzzi, Jim (B), Cincinnati 1955-56 9	Crabtree, Tom (TE), Miami (Ohio)	010-12 939-49 195, 99 . 1948 . 1968
Canadeo, Tony (B), Gonzaga 1941-44, 46-52 116 Cannava, Al (B), Boston College 1950 1 Cannon, Mark (C), Texas-Arlington 1984-89 68 Capp, Dick (TE/LB), Boston College 1967 2 Capuzzi, Jim (B), Clincinnati 1955-56 9 Carey, Joe (G), Illinois Tech 1921 6	Crabtree, Tom (TE), Miami (Ohio)	010-12 939-49 195, 99 . 1948 . 1968 . 1945
Canadeo, Tony (B), Gonzaga 1941-44, 46-52 116 Cannava, Al (B), Boston College 1950 1 Cannon, Mark (C), Texas-Arlington 1984-89 68 Capp, Dick (TE/LB), Boston College 1967 2 Capuzzi, Jim (B), Cincinnati 1955-56 9 Carey, Joe (G), Illinois Tech 1921 6 Carfson, Wes (G), St. John's 1926 4	Crabtree, Tom (TE), Miami (Ohio). 20 Craig, Larry (E/B), South Carolina. 15 Crawford, Keith (CB/WR), Howard Payne. 19 Cremer, Ted (E), Auburn. 19 Cremshaw, Leon (DT), Tuskegee. 19 Crimmins, Bernie (G/B), Notre Dame. 19 Croft, Milburn (T), Ripon. 15	010-12 939-49 195, 99 . 1948 . 1968 . 1945 942-47
Canadeo, Tony (B), Gonzaga 1941-44, 46-52 116 Cannava, Al (B), Boston College 1950 1 Cannon, Mark (C), Texas-Arlington 1984-89 68 Capp, Dick (TE/LB), Boston College 1967 2 Capuzzi, Jim (B), Cincinnati 1955-56 9 Carey, Joe (G), Illinois Tech 1921 6 Carlson, Wes (G), St. John's 1926 4 Carmichael, Al (HB), Southern California 1953-58 68	Crabtree, Tom (TE), Miami (Ohio). 20 Craig, Larry (E/B), South Carolina 15 Crawford, Keith (CB/WR), Howard Payne 19 Cremer, Ted (E), Auburn Crenshaw, Leon (DT), Tuskegee Crimmins, Bernie (G/B), Notre Dame. Croft, Milburn (T), Ripon 15 Cronin, Tommy (HB), Marquette	010-12 939-49 95, 99 .1948 .1968 .1945 942-47
Canadeo, Tony (B), Gonzaga 1941-44, 46-52 116 Cannava, Al (B), Boston College 1950 1 Cannon, Mark (C), Texas-Arlington 1984-89 68 Capp, Dick (TE/LB), Boston College 1967 2 Capuzzi, Jim (B), Cincinnati 1955-56 9 Carey, Joe (G), Illinois Tech 1921 6 Carfson, Wes (G), St. John's 1926 4	Crabtree, Tom (TE), Miami (Ohio). 20 Craig, Larry (E/B), South Carolina. 15 Crawford, Keith (CB/WR), Howard Payne. 19 Cremer, Ted (E), Auburn. 19 Cremshaw, Leon (DT), Tuskegee. 19 Crimmins, Bernie (G/B), Notre Dame. 19 Croft, Milburn (T), Ripon. 15	010-12 939-49 95, 99 .1948 .1968 .1945 942-47
Canadeo, Tony (B), Gonzaga 1941-44, 46-52 116 Cannava, Al (B), Boston College 1950 1 Cannon, Mark (C), Texas-Arlington 1984-89 68 Capp, Dick (TE/LB), Boston College 1967 2 Capuzzi, Jim (B), Cincinnati 1955-56 9 Carey, Joe (G), Illinois Tech 1921 6 Carlson, Wes (G), St. John's 1926 4 Carmichael, Al (HB), Southern California 1953-58 68	Crabtree, Tom (TE), Miami (Ohio). 20 Craig, Larry (E/B), South Carolina 15 Crawford, Keith (CB/WR), Howard Payne 19 Cremer, Ted (E), Auburn Crenshaw, Leon (DT), Tuskegee Crimmins, Bernie (G/B), Notre Dame. Croft, Milburn (T), Ripon 15 Cronin, Tommy (HB), Marquette	010-12 939-49 195, 99 .1948 .1968 .1945 942-47 .1922 007-12
Canadeo, Tony (B), Gonzaga 1941-44, 46-52 116 Cannava, Al (B), Boston College 1950 1 Cannon, Mark (C), Texas-Arlington 1984-89 68 Capp, Dick (TE/LB), Boston College 1967 2 Capuzzi, Jim (B), Clincinnati 1955-56 9 Carey, Joe (S), Illinois Tech 1921 6 Carlson, Wes (G), St. John's 1926 4 Carmichael, Al (HB), Southern California 1953-58 68 Carpenter, Lew (B), Arkansas 1959-63 66 Carr, Fred (LB), Texas-El Paso 1968-77 140	Crabtree, Tom (TE), Miami (Ohio). 20 Craig, Larry (E/B), South Carolina. 15 Crawford, Keith (CBW/R), Howard Payne. 19 Cremer, Ted (E), Auburn. 19 Cremer, Ted (E), Auburn. 19 Cremershaw, Leon (DT), Tuskegee. 19 Crimmins, Bernie (G/B), Notre Dame. 19 Croft, Milburn (T), Ripon. 15 Cronin, Tommy (HB), Marquette. 19 Crosby, Mason (K), Colorado. 20 Croston, Dave (T), Iowa. 19	010-12 939-49 95, 99 .1948 .1968 .1945 942-47 .1922 007-12 .1988
Canadeo, Tony (B), Gonzaga 1941-44, 46-52 116 Cannava, Al (B), Boston College 1950 1 Cannon, Mark (C), Texas-Arlington 1984-89 68 Capp, Dick (TE/LB), Boston College 1967 2 Capuzzi, Jim (B), Clincinnati 1955-56 9 Carey, Joe (G), Illinois Tech 1921 6 Carlson, Wes (G), St. John's 1926 4 Carmichael, Al (HB), Southern California 1953-58 68 Carpenter, Lew (B), Arkansas 1959-63 66 Carr, Fred (LB), Texas-El Paso 1968-77 140 Carreker, Alphonso (DE), Florida State 1984-88 72	Crabtree, Tom (TE), Miami (Ohio). 20 Craig, Larry (E/B), South Carolina. 15 Crawford, Keith (CB/WR), Howard Payne. 19 Cremer, Ted (E), Auburn. 19 Crenshaw, Leon (DT), Tuskegee. 19 Crimmins, Bernie (G/B), Notre Dame. 19 Croft, Milburn (T), Ripon. 15 Cronin, Tommy (HB), Marquette. 19 Crosby, Mason (K), Colorado 20 Croston, Dave (T), Iowa. 19 Crouse, Ray (RB), Nevada-Las Vegas	010-12 939-49 95, 99 .1948 .1968 .1945 942-47 .1922 007-12 .1988 .1984
Canadeo, Tony (B), Gonzaga 1941-44, 46-52 116 Cannava, Al (B), Boston College 1950 1 Cannon, Mark (C), Texas-Arlington 1984-89 68 Capp, Dick (TE/LB), Boston College 1967 2 Capuzzi, Jim (B), Cincinnati 1955-56 9 Carey, Joe (G), Illinois Tech. 1921 6 Carlson, Wes (G), St. John's 1926 4 Carmichael, Al (HB), Southern California 1953-58 68 Carpenter, Lew (B), Arkansas 1959-63 66 Carr, Fred (LB), Texas-El Paso. 1968-77 140 Carreker, Alphonso (DE), Florida State 1984-88 72 Carroll, Ahmad (CB), Arkansas 2004-06 34	Crabtree, Tom (TE), Miami (Ohio). 20 Craig, Larry (E/B), South Carolina 15 Crawford, Keith (CB/WR), Howard Payne 19 Cremer, Ted (E), Auburn. 19 Crenshaw, Leon (DT), Tuskegee Crimmins, Bernie (G/B), Notre Dame. 19 Crott, Milburn (T), Ripon. 19 Cronin, Tommy (HB), Marquette. 19 Crosby, Mason (K), Colorado 20 Croston, Dave (T), Iowa. 19 Crouse, Ray (RB), Nevada-Las Vegas Crowley, Jim (HB), Notre Dame	010-12 939-49 195, 99 .1948 .1968 .1945 942-47 .1922 007-12 .1988 .1984 .1925
Canadeo, Tony (B), Gonzaga 1941-44, 46-52 116 Cannava, Al (B), Boston College 1950 1 Cannon, Mark (C), Texas-Arlington 1984-89 68 Capp, Dick (TE/LB), Boston College 1967 2 Capuzzi, Jim (B), Clincinnati 1955-56 9 Carey, Joe (S), Illinois Tech 1921 6 Carlson, Wes (G), St. John's 1926 4 Carmichael, Al (HB), Southern California 1953-58 68 Carpenter, Lew (B), Arkansas 1956-96 66 Carr, Fred (LB), Texas-El Paso 1968-77 140 Carrell, Lever, Alphonso (DE), Florida State 1984-88 72 Carroll, Levo (DE), San Diego State 1968 6	Crabtree, Tom (TE), Miami (Ohio). 20 Craig, Larry (E/B), South Carolina. 15 Crawford, Keith (CBW/R), Howard Payne. 19 Cremer, Ted (E), Auburn. 19 Cremer, Ted (E), Auburn. 19 Cremer, Barnie (G/B), Notre Dame. 19 Cromins, Barnie (G/B), Notre Dame. 15 Cronin, Tommy (HB), Marquette. 19 Croston, Dave (T), Iowa. 20 Croston, Dave (T), Iowa. 19 Crowley, Jim (HB), Nevada-Las Vegas Crowley, Jim (HB), Notre Dame. 1964-67,	010-12 939-49 195, 99 .1948 .1968 .1945 942-47 .1922 007-12 .1988 .1984 .1925 71-72
Canadeo, Tony (B), Gonzaga 1941-44, 46-52 116 Cannava, Al (B), Boston College 1950 1 Cannon, Mark (C), Texas-Arlington 1984-89 68 Capp, Dick (TE/LB), Boston College 1967 2 Capuzzi, Jim (B), Cincinnati 1955-56 9 Carey, Joe (G), Illinois Tech 1921 6 Carlson, Wes (G), St. John's 1926 4 Carmichael, Al (HB), Southern California 1953-58 68 Carpenter, Lew (B), Arkansas 1959-63 66 Carr, Fred (LB), Texas-El Paso 1968-77 140 Carreker, Alphonso (DE), Florida State 1984-88 72 Carroll, Ahmad (CB), Arkansas 2004-06 34 Carroll, Leo (DE), San Diego State 1986-8 66 Carruth, Paul Ott (RB), Alabama 1986-88 43	Crabtree, Tom (TE), Miami (Ohio). 20 Craig, Larry (E/B), South Carolina. 15 Crawford, Keith (CBW/R), Howard Payne. 19 Cremer, Ted (E), Auburn. 19 Crenshaw, Leon (DT), Tuskegee. 19 Crimmins, Bernie (G/B), Notre Dame. 19 Cronti, Milburn (T), Ripon. 15 Cronin, Tommy (HB), Marquette. 19 Crosbry, Mason (K), Colorado 20 Croston, Dave (T), Iowa. 19 Crouse, Ray (RB), Nevada-Las Vegas Crowley, Jim (HB), Notre Dame. 19 Crutcher, Tommy (LB), Texas Christian. 1964-67, Cuff, Ward (B), Marquette. 1964-67, Cuff, Ward (B), Marquette. 1964-67, Cuff, Ward (B), Marquette. 19	010-12 939-49 95, 99 .1948 .1968 .1945 942-47 .1922 007-12 .1988 .1984 .1925 71-72 .1947
Canadeo, Tony (B), Gonzaga 1941-44, 46-52 116 Cannava, Al (B), Boston College 1550 1 Cannon, Mark (C), Texas-Arlington 1984-89 68 Capp, Dick (TE/LB), Boston College. 1957 2 Capuzzi, Jim (B), Cincinnati. 1955-56 9 Carey, Joe (G), Illinois Tech. 1921 6 Carlson, Wes (G), St. John's 1926 4 Carmichael, Al (HB), Southern California. 1953-58 68 Carpenter, Lew (B), Arkansas 1959-63 66 Carpenter, Lew (B), Arkansas 1959-63 66 Carrefter, Alphonso (DE), Florida State 1984-88 72 Carroll, Ahmad (CB), Arkansas 2004-06 34 Carroll, Leo (DE), San Diego State 1968-88 43 Cartruth, Paul Ott (RB), Alabama 1986-88 43 Carter, Carl (CB), Texas Tech 1992 7	Crabtree, Tom (TE), Miami (Ohio). 20 Craig, Larry (E/B), South Carolina. 15 Crawford, Keith (CB/WR), Howard Payne. 19 Cremer, Ted (E), Auburn. 19 Crenshaw, Leon (DT), Tuskegee. 19 Crommins, Bernie (G/B), Notre Dame. 19 Crott, Milburn (T), Ripon. 15 Cronin, Tommy (HB), Marquette. 19 Crosby, Mason (K), Colorado 20 Croston, Dave (T), Iowa. 19 Crouse, Ray (RB), Nevada-Las Vegas. 19 Crowley, Jim (HB), Notre Dame. 1964-67, Cuff, Ward (B), Marquette. 1964-67 Cuff, Ward (B), Marquette. 1964-67 Cuff, Ward (B), Marquette. 1964-67 Cuff, Ward (B), Marquette. 1964-67 Culf, Ward (B), Marquette. 1964-67 Culf, Ward (B), Marquette. 1964-67 Culfbreath, Jim (FB), Oklahoma 15	010-12 939-49 995, 99 .1948 .1968 .1945 942-47 .1922 007-12 .1988 .1984 .1925 71-72 .1947
Canadeo, Tony (B), Gonzaga 1941-44, 46-52 116 Cannava, Al (B), Boston College 1950 1 Cannon, Mark (C), Texas-Arlington 1984-89 68 Capp, Dick (TE/LB), Boston College. 1967 2 Capuzzi, Jim (B), Cincinnati 1955-56 9 Carey, Joe (S), Illinois Tech. 1921 6 Carlson, Wes (G), St. John's 1926 4 Carmichael, Al (HB), Southern California 1953-58 68 Carpenter, Lew (B), Arkansas 1959-63 66 Carr, Fred (LB), Texas-El Paso. 1968-77 140 Carreker, Alphonso (DE), Florida State 1984-88 72 Carroll, Ahmad (CB), Arkansas 2004-06 34 Carroll, Leo (DE), San Diego State 1968-88 43 Carter, Carl (CB), Texas Tech 1992 7 Carter, Jim (LB), Minnesota. 1970-75, 77-78 106	Crabtree, Tom (TE), Miami (Ohio). 20 Craig, Larry (E/B), South Carolina. 15 Crawford, Keith (CBWR), Howard Payne. 19 Cremer, Ted (E), Auburn Crenshaw, Leon (DT), Tuskegee. Crimmins, Bernie (G/B), Notre Dame. Croft, Milburn (T), Ripon. 15 Cronin, Tommy (HB), Marquette. Crosby, Mason (K), Colorado. 20 Croston, Dave (T), Iowa. Crouse, Ray (RB), Nevada-Las Vegas Crowley, Jim (HB), Netre Dame. Crutcher, Tommy (LB), Texas Christian. 1964-67, Cuff, Ward (B), Marquette Culbreath, Jim (FB), Oklahoma. 15 Culver, Al (T), Notre Dame.	010-12 939-49 95, 99 .1948 .1968 .1945 942-47 .1922 007-12 .1988 .1984 .1925 71-72 .1947 977-79 .1932
Canadeo, Tony (B), Gonzaga 1941-44, 46-52 116 Cannava, Al (B), Boston College 1550 1 Cannon, Mark (C), Texas-Arlington 1984-89 68 Capp, Dick (TE/LB), Boston College. 1957 2 Capuzzi, Jim (B), Cincinnati. 1955-56 9 Carey, Joe (G), Illinois Tech. 1921 6 Carlson, Wes (G), St. John's 1926 4 Carmichael, Al (HB), Southern California. 1953-58 68 Carpenter, Lew (B), Arkansas 1959-63 66 Carpenter, Lew (B), Arkansas 1959-63 66 Carrefter, Alphonso (DE), Florida State 1984-88 72 Carroll, Ahmad (CB), Arkansas 2004-06 34 Carroll, Leo (DE), San Diego State 1968-88 43 Cartruth, Paul Ott (RB), Alabama 1986-88 43 Carter, Carl (CB), Texas Tech 1992 7	Crabtree, Tom (TE), Miami (Ohio). 20 Craig, Larry (E/B), South Carolina. 15 Crawford, Keith (CB/WR), Howard Payne. 19 Cremer, Ted (E), Auburn. 19 Crenshaw, Leon (DT), Tuskegee. 19 Crommins, Bernie (G/B), Notre Dame. 19 Crott, Milburn (T), Ripon. 15 Cronin, Tommy (HB), Marquette. 19 Crosby, Mason (K), Colorado 20 Croston, Dave (T), Iowa. 19 Crouse, Ray (RB), Nevada-Las Vegas. 19 Crowley, Jim (HB), Notre Dame. 1964-67, Cuff, Ward (B), Marquette. 1964-67 Cuff, Ward (B), Marquette. 1964-67 Cuff, Ward (B), Marquette. 1964-67 Cuff, Ward (B), Marquette. 1964-67 Culf, Ward (B), Marquette. 1964-67 Culf, Ward (B), Marquette. 1964-67 Culfbreath, Jim (FB), Oklahoma 15	010-12 939-49 95, 99 .1948 .1968 .1945 942-47 .1922 007-12 .1988 .1984 .1925 71-72 .1947 977-79 .1932
Canadeo, Tony (B), Gonzaga 1941-44, 46-52 116 Cannava, Al (B), Boston College 1950 1 Cannon, Mark (C), Texas-Arlington 1984-89 68 Capp, Dick (TE/LB), Boston College. 1967 2 Capuzzi, Jim (B), Cincinnati 1955-56 9 Carey, Joe (S), Illinois Tech. 1921 6 Carlson, Wes (G), St. John's 1926 4 Carmichael, Al (HB), Southern California 1953-58 68 Carpenter, Lew (B), Arkansas 1959-63 66 Carr, Fred (LB), Texas-El Paso. 1968-77 140 Carreker, Alphonso (DE), Florida State 1984-88 72 Carroll, Ahmad (CB), Arkansas 2004-06 34 Carroll, Leo (DE), San Diego State 1968-88 43 Carter, Carl (CB), Texas Tech 1992 7 Carter, Jim (LB), Minnesota. 1970-75, 77-78 106	Crabtree, Tom (TE), Miami (Ohio). 20 Craig, Larry (E/B), South Carolina. 15 Crawford, Keith (CBWR), Howard Payne. 19 Cremer, Ted (E), Auburn Crenshaw, Leon (DT), Tuskegee. Crimmins, Bernie (G/B), Notre Dame. Croft, Milburn (T), Ripon. 15 Cronin, Tommy (HB), Marquette. Crosby, Mason (K), Colorado. 20 Croston, Dave (T), Iowa. Crouse, Ray (RB), Nevada-Las Vegas Crowley, Jim (HB), Netre Dame. Crutcher, Tommy (LB), Texas Christian. 1964-67, Cuff, Ward (B), Marquette Culbreath, Jim (FB), Oklahoma. 15 Culver, Al (T), Notre Dame.	010-12 939-49 195, 99 .1948 .1968 .1945 942-47 .1922 007-12 .1988 .1984 .1925 71-72 .1947 977-79 .1932 .2006
Canadeo, Tony (B), Gonzaga 1941-44, 46-52 116 Cannava, Al (B), Boston College 1550 1 Cannova, Al (C), Texas-Arlington 1984-89 68 Capp, Dick (TE/LB), Boston College 1967 2 Capuzzi, Jim (B), Cincinnati 1955-56 9 Carey, Joe (G), Illinois Tech 1921 6 Carlson, Wes (G), St. John's 1926 4 Carmichael, Al (HB), Southern California 1953-58 68 Carpenter, Lew (B), Arkansas 1959-63 66 Carr, Fred (LB), Texas-El Paso 1968-77 140 Carreker, Alphonso (DE), Florida State 1984-88 72 Carroll, Ahmad (CB), Arkansas 2004-06 34 Carroll, Leo (DE), San Diego State 1986-88 43 Carter, Carl (CB), Texas Tech 1992 7 Carter, Jim (LB), Minnesota 1970-75, 77-78 106 Carter, Jim (LB), Minnesota 1970-75, 77-78 106 Carter, Jim (LB), Minnesota 1942 11 Carter, Mike (WR), Sacramento State 1970 2	Crabtree, Tom (TE), Miami (Ohio). 20 Craig, Larry (E/B), South Carolina. 15 Crawford, Keith (CB/WR), Howard Payne. 19 Cremer, Ted (E), Auburn. 19 Crenshaw, Leon (DT), Tuskegee Crimmins, Bernie (G/B), Notre Dame. 19 Crott, Milburn (T), Ripon. 15 Cronin, Tommy (HB), Marquette. 19 Croston, Dave (T), Iowa. 20 Croston, Dave (T), Iowa. 19 Crouse, Ray (RB), Nevada-Las Vegas Crowley, Jim (HB), Notre Dame Crutcher, Tommy (LB), Texas Christian. 1964-67, Cuff, Ward (B), Marquette Cullver, Al (T), Notre Dame Cullver, Tyrone (S), Fresno State Cumby, George (LB), Oklahoma. 15 Cully, George (LB), Oklahoma. 15	010-12 939-49 195, 99 .1948 .1968 .1945 942-47 .1922 007-12 .1988 .1984 .1925 771-72 .1947 977-79 .1932 .2006 980-85
Canadeo, Tony (B), Gonzaga 1941-44, 46-52 116 Cannava, Al (B), Boston College 1950 1 Cannon, Mark (C), Texas-Arlington 1984-89 68 Capp, Dick (TE/LB), Boston College. 1967 2 Capuzzi, Jim (B), Cincinnati 1955-56 9 Carey, Joe (G), Illinois Tech. 1921 6 Carlson, Wes (G), St. John's 1926 4 Carmichael, Al (HB), Southern California 1953-58 68 Carpenter, Lew (B), Arkansas 1959-63 66 Carr, Fred (LB), Texas-El Paso. 1968-77 140 Carreker, Alphonso (DE), Florida State 1984-88 72 Carroll, Ahmad (CB), Arkansas 2004-06 34 Carroll, Leo (DE), San Diego State. 1968-68 Carruth, Paul Ott (RB), Alabama 1986-88 43 Carter, Carl (CB), Texas Tech 1992 7 Carter, Jim (LB), Minnesota. 1970-75, 77-78 106 Carter, Joe (E), Southern Methodist 1942 11 Carter, Mike (WR), Sacramento State 1970 2 Carter, Jim (KB), Minnesota. 1970 2 Carter, Jim (KB), Minnesota. 1970 2 Carter, Jim (KB), Minnesota. 1970 2 Carter, Jim (KB), Minnesota. 1970 2 Carter, Jim (KB), Minnesota. 1970 2 Carter, Jim (KB), Minnesota. 2002 12	Crabtree, Tom (TE), Miami (Ohio). 20 Craig, Larry (E/B), South Carolina. 15 Crawford, Keith (CBWR), Howard Payne. 19 Cremer, Ted (E), Auburn Crenshaw, Leon (DT), Tuskegee. Crimmins, Bernie (G/B), Notre Dame. Croft, Milburn (T), Ripon. 15 Cronin, Tommy (HB), Marquette. Crosby, Mason (K), Colorado. 20 Croston, Dave (T), Iowa. Crouse, Ray (RB), Nevada-Las Vegas Crowley, Jim (HB), Nderbe Dame. Crutcher, Tommy (LB), Texas Christian. 1964-67, Cuff, Ward (B), Marquette Culbreath, Jim (FB), Oklahoma. 15 Culver, Al (T), Notre Dame. Culver, Tyrone (S), Fresno State Cumby, George (LB), Oklahoma. 15 Curroi, Mike (LB), Temple.	010-12 939-49 195, 99 .1948 .1968 .1945 942-47 .1922 007-12 .1988 .1984 .1925 .71-72 .1947 977-79 .1932 .2006 980-85 .1983
Canadeo, Tony (B), Gonzaga 1941-44, 46-52 116 Cannava, Al (B), Boston College 1950 1 Cannon, Mark (C), Texas-Arlington 1984-89 68 Capp, Dick (TE/LB), Boston College 1967 2 Capuzzi, Jim (B), Clincinnati 1955-56 9 Carey, Joe (G), Illinois Tech 1921 6 Carlson, Wes (G), St. John's 1926 4 Carmichael, Al (HB), Southern California 1953-58 68 Carpenter, Lew (B), Arkansas 1955-63 66 Carr, Fred (LB), Texas-El Paso 1968-77 140 Carreker, Alphonso (DE), Florida State 1984-88 72 Carroll, Leo (DE), San Diego State 1988-88 43 Carter, Lew (B), Arkansas 1986-88 43 Carter, Lew (B), Alabama 1986-88 43 Carter, Lew (B), Alabama 1986-88 43 Carter, Jin (LB), Minnesota 1970-75, 77-78 106 Carter, Jin (LB), Minnesota 1970-75, 77-78 106 Carter, Joe (E), Southern Methodist 1940 11 Carter, Mike (WR), Sacramento State 1970 2 Carter, Jin (WR), Minnesota 2002 12 Casper, Charley (B), Texas Christian 1934 1	Crabtree, Tom (TE), Miami (Ohio). 20 Craig, Larry (E/B), South Carolina. 15 Crawford, Keith (CBWM), Howard Payne. 19 Cremer, Ted (E), Auburn. 19 Cremer, Ted (E), Auburn. 19 Cremshaw, Leon (DT), Tuskegee. 19 Crorimmins, Bernie (G/B), Notre Dame. 19 Cronin, Tommy (HB), Marquette. 19 Crosbon, Dave (T), Iowa. 19 Crosbon, Dave (T), Iowa. 19 Crouse, Ray (RB), Nevada-Las Vegas Crowley, Jim (HB), Notre Dame. 19 Crutcher, Tommy (LB), Texas Christian. 1964-67, Cuff, Ward (B), Marquette. 19 Culver, Al (T), Notre Dame. 19 Culver, Al (T), Notre Dame. 19 Culver, Tyrone (S), Fresno State. 19 Currie, Dan (LB), Michigan State. 19	010-12 939-49 195, 99 .1948 .1945 942-47 .1922 007-12 .1988 .1984 .1925 71-72 .1947 977-79 .1932 .2006 980-85 .1983 958-64
Canadeo, Tony (B), Gonzaga 1941-44, 46-52 116 Cannava, Al (B), Boston College 1550 1 Cannon, Mark (C), Texas-Arlington 1984-89 68 Capp, Dick (TE/LB), Boston College 1967 2 Capuzzi, Jim (B), Cincinnati 1955-56 9 Carey, Joe (G), Illinois Tech 1921 6 Carlson, Wes (G), St. John's 1926 4 Carmichael, Al (HB), Southern California 1953-58 68 Carpenter, Lew (B), Arkansas 1959-63 66 Carr, Fred (LB), Texas-El Paso 1968-77 140 Carreker, Alphonso (DE), Florida State 1984-88 72 Carroll, Ahmad (CB), Arkansas 2004-06 34 Carroll, Ahmad (CB), Arkansas 2004-06 34 Carroll, Apraul Ott (RB), Alabama 1986-88 43 Carter, Carl (CB), Texas Tech 1992 7 Carter, Jim (LB), Minnesota 1970-75, 77-78 106 Carter, Joe (E), Southern Methodist 1942 11 Carter, Mike (WR), Sacramento State 1970 2 Carter, Mike (WR), Sacramento State 1970 2 Carsper, Charley (B), Texas Ciristian 1934 1 Cassidy, Ron (WR), Utah State 1979-81, 83-84 60	Crabtree, Tom (TE), Miami (Ohio). 20 Craig, Larry (E/B), South Carolina. 15 Crawford, Keith (CBW/M), Howard Payne. 19 Cremer, Ted (E), Auburn. 19 Crenshaw, Leon (DT), Tuskegee Crimmins, Bernie (G/B), Notre Dame. 19 Croston, Dave (T), Iowa. 15 Croston, Dave (T), Iowa. 19 Croston, Dave (T), Iowa. 19 Croston, Dave (T), Iowa. 19 Crowley, Jim (HB), Notre Dame. 19 Crutcher, Tommy (LB), Texas Christian. 1964-67, Cuff, Ward (B), Marquette Culbreath, Jim (FB), Oklahoma. 19 Culver, Al (T), Notre Dame. 19 Culver, Tyrone (S), Fresno State Cumby, George (LB), Oklahoma. 19 Currico, Mike (LB), Temple. 19 Curric, Dan (LB), Michigan State. 19 Curry, Bill (C), Georgia Tech. 15	010-12 939-49 995, 99 .1948 .1968 .1945 942-47 .1922 007-12 .1988 .1984 .1925 .71-72 .1947 977-79 .1932 .2006 .980-85 .1988 .1986
Canadeo, Tony (B), Gonzaga 1941-44, 46-52 116 Cannava, AI (B), Boston College 1950 1 Cannon, Mark (C), Texas-Arlington 1984-89 68 Capp, Dick (TE/LB), Boston College 1967 2 Capuzzi, Jim (B), Cincinnati 1955-56 9 Carey, De (G), Illinois Tech 1921 6 Carlson, Wes (G), St. John's 1926 4 Carmichael, AI (HB), Southern California 1953-58 68 Carpenter, Lew (B), Arkansas 1959-63 66 Carr, Fred (LB), Texas-El Paso 1968-77 140 Carreker, Alphonso (DE), Florida State 1984-88 72 Carroll, Ahmad (CB), Arkansas 2004-06 34 Carroll, Ahmad (CB), Arkansas 2004-06 34 Carroll, Leo (DE), San Diego State 1968-88 43 Carroll, Paul Ott (RB), Alabama 1986-88 43 Carter, Carl (CB), Texas Tech 1992 7 Carter, Jim (LB), Minnesota 1970-75, 77-78 106 Carter, Joe (E), Southern Methodist 1942 11 Carter, Mike (WR), Sacramento State 1970 2 Carter, Tony (FB), Minnesota 2002 12 Casper, Charley (B), Texas Christian 1934 1 Cassidy, Ron (WR), Utah State 1979-81, 83-84 60 Cecil, Chuck (S), Arizona 1988-92 66	Crabtree, Tom (TE), Miami (Ohio). 20 Craig, Larry (E/B), South Carolina. 15 Crawford, Keith (CBWR), Howard Payne. 19 Cremer, Ted (E), Auburn Crenshaw, Leon (DT), Tuskegee. Crimmins, Bernie (G/B), Notre Dame. Croft, Milburn (T), Ripon. 15 Cronin, Tommy (HB), Marquette. Crosby, Mason (K), Colorado. 20 Croston, Dave (T), Iowa. Crouse, Ray (RB), Nevada-Las Vegas Crowley, Jim (HB), Notre Dame. Crutcher, Tommy (LB), Texas Christian. 1964-67, Cuff, Ward (B), Marquette. Culbreath, Jim (FB), Oklahoma. 15 Culver, Al (T), Notre Dame. Culver, Tyrone (S), Fresno State Cumby, George (LB), Oklahoma. 15 Curroi, Mike (LB), Temple. Currie, Dan (LB), Michigan State. 15 Curry, Bill (C), Georgia Tech. 15 Curry, Sott (T), Montana.	010-12 339-49 95, 99 95, 99 1-1948 1-1945 942-47 1-1922 2007-12 1-1988 1-1984 1-1925 1-1947 977-79 1-1932 2006 680-85 1-1988 1-1
Canadeo, Tony (B), Gonzaga 1941-44, 46-52 116 Cannava, Al (B), Boston College 1950 1 Cannon, Mark (C), Texas-Arlington 1984-89 68 Capp, Dick (TE/LB), Boston College 1967 2 Capuzzi, Jim (B), Cincinnati 1955-56 9 Carey, Joe (G), Illinois Tech 1921 6 Carlson, Wes (G), St. John's 1926 4 Carmichael, Al (HB), Southern California 1953-58 68 Carpenter, Lew (B), Arkansas 1959-63 66 Carr, Fred (LB), Texas-El Paso 1968-77 140 Carreker, Alphonso (DE), Florida State 1984-88 72 Carroll, Ahmad (CB), Arkansas 2040-60 34 Carroll, Leo (DE), San Diego State 1986-88 43 Carter, Law (DE), San Diego State 1986-88 43 Carter, Carl (CB), Texas Fech 1992 7 Carter, Jim (LB), Minnesota 1970-75, 77-78 106 Carter, Joe (E), Southern Methodist 1942 11 Carter, Mike (WR), Sacramento State 1970 2 Carter, Tony (FB), Minnesota 2002 12 Casper, Charley (B), Texas Christian 1934 1 Cassidy, Ron (WR), Utah State 1979-81, 83-84 60 Cecil, Chuck (S), Arizona 1986-67 42	Crabtree, Tom (TE), Miami (Ohio). 20 Craig, Larry (E/B), South Carolina. 15 Crawford, Keith (CBWM), Howard Payne. 19 Cremer, Ted (E), Auburn. 19 Cremer, Ted (E), Auburn. 19 Cremshaw, Leon (DT), Tuskegee. 19 Crorimmins, Bernie (G/B), Notre Dame. 19 Cronin, Tommy (HB), Marquette. 19 Crosbon, Dave (T), Iowa. 19 Crosbon, Dave (T), Iowa. 19 Crouse, Ray (RB), Nevada-Las Vegas Crowley, Jim (HB), Notre Dame. 19 Crutcher, Tommy (LB), Texas Christian. 1964-67, Cuff, Ward (B), Marquette. 19 Culver, Al (T), Notre Dame. 19 Culver, Al (T), Notre Dame. 19 Culver, Tyrone (S), Fresno State. 19 Currie, Dan (LB), Michigan State. 19 Currie, Dan (LB), Michigan State. 19 Curry, Bill (C), Georgia Tech. 19 Curry, Scott (T), Montana Cvercko, Andy (G), Northwestern. 19	010-12 339-49 95, 99 95, 99 1.948 .1948 .1945 .1945 .007-12 .1984 .1925 .71-72 .1947 .1925 .1947 .1925 .1947 .1925 .1948 .1949
Canadeo, Tony (B), Gonzaga 1941-44, 46-52 116 Cannava, Al (B), Boston College 1950 1 Cannon, Mark (C), Texas-Arlington 1984-89 68 Capp, Dick (TE/LB), Boston College 1967 2 Capuzzi, Jim (B), Cincinnati 1955-56 9 Carey, Joe (G), Illinois Tech 1921 6 Carlson, Wes (G), St. John's 1926 4 Carmichael, Al (HB), Southern California 1953-58 68 Carpenter, Lew (B), Arkansas 1959-63 66 Carr, Fred (LB), Texas-El Paso 1968-77 140 Carreker, Alphonso (DE), Florida State 1984-88 72 Carroll, Ahmad (CB), Arkansas 2040-60 34 Carroll, Leo (DE), San Diego State 1986-88 43 Carter, Law (DE), San Diego State 1986-88 43 Carter, Carl (CB), Texas Fech 1992 7 Carter, Jim (LB), Minnesota 1970-75, 77-78 106 Carter, Joe (E), Southern Methodist 1942 11 Carter, Mike (WR), Sacramento State 1970 2 Carter, Tony (FB), Minnesota 2002 12 Casper, Charley (B), Texas Christian 1934 1 Cassidy, Ron (WR), Utah State 1979-81, 83-84 60 Cecil, Chuck (S), Arizona 1986-67 42	Crabtree, Tom (TE), Miami (Ohio). 20 Craig, Larry (E/B), South Carolina. 15 Crawford, Keith (CBWM), Howard Payne. 19 Cremer, Ted (E), Auburn. 19 Cremshaw, Leon (DT), Tuskegee. 19 Crorshaw, Leon (DT), Tuskegee. 19 Crorimmins, Bernie (G/B), Notre Dame. 19 Cronin, Tommy (HB), Marquette. 19 Crosbon, Dave (T), Iowa. 19 Crosbon, Dave (T), Iowa. 19 Crouse, Ray (RB), Nevada-Las Vegas Crowley, Jim (HB), Notre Dame. 19 Crutcher, Tommy (LB), Texas Christian. 1964-67, Cuff, Ward (B), Marquette. 19 Culver, Al (T), Notre Dame. 19 Culver, Al (T), Notre Dame. 19 Culver, Tyrone (S), Fresno State. 19 Currie, Dan (LB), Michigan State. 19 Currie, Dan (LB), Michigan State. 19 Curry, Bill (C), Georgia Tech. 19 Curry, Scott (T), Montana Cvercko, Andy (G), Northwestern. 19	010-12 339-49 95, 99 95, 99 1.948 .1948 .1945 .1945 .007-12 .1984 .1925 .71-72 .1947 .1925 .1947 .1925 .1947 .1925 .1948 .1949
Canadeo, Tony (B), Gonzaga 1941-44, 46-52 116 Cannava, AI (B), Boston College 1950 1 Cannon, Mark (C), Texas-Arlington 1984-89 68 Capp, Dick (TE/LB), Boston College 1967 2 Capuzzi, Jim (B), Cincinnati 1955-56 9 Carey, Joe (G), Illinois Tech. 1921 6 Carlson, Wes (G), St. John's 1926 4 Carmichael, AI (HB), Southern California 1953-58 68 Carpenter, Lew (B), Arkansas 1959-63 66 Carr, Fred (LB), Texas-El Paso. 1968-77 140 Carreker, Alphonso (DE), Florida State 1984-88 72 Carroll, Ahmad (CB), Arkansas 2004-06 34 Carroll, Ahmad (CB), Arkansas 1968 6 Carruth, Paul Ott (RB), Alabama 1986-88 43 Carroll, Paul (CB), Texas Tech 1992 7 Carter, Jim (LB), Minnesota 1970-75, 77-78 106 Carter, Carl (CB), Southern Methodist 1942 11 Carter, Mike (WR), Sacramento State 1970 2 Carter, Tony (FB), Minnesota 2002 12 Casper, Charley (B), Texas Christian 1934 1 Cassidy, Ron (WR), Utah State 1979-81, 38-84 60 Cecil, Chuck (S), Arizona 1968-67 42 Chatman, Antonio (WR/KR), Cincinnati 2003-05 48	Crabtree, Tom (TE), Miami (Ohio). 20 Craig, Larry (E/B), South Carolina. 15 Crawford, Keith (CBWR), Howard Payne. 19 Cremer, Ted (E), Auburn. 19 Cremer, Ted (E), Auburn. 19 Cremer, Bernie (G/B), Notre Dame. 19 Croston, Bernie (G/B), Notre Dame. 19 Cronin, Tommy (HB), Marquette. 19 Croston, Dave (T), Iowa. 19 Croston, Dave (T), Iowa. 19 Crouse, Ray (RB), Nevada-Las Vegas Crowley, Jim (HB), Notre Dame. 19 Crutcher, Tommy (LB), Texas Christian. 1964-67, Cuff, Ward (B), Marquette. 19 Culver, Al (T), Notre Dame. 19 Culver, Al (T), Notre Dame. 19 Culver, Tyrone (S), Fresno State. 19 Curroi, Ohike (LB), Temple. 19 Currie, Dan (LB), Michigan State. 19 Curry, Bill (C), Georgia Tech 19 Curry, Scott (T), Montana. 19 Curry, Scott (T), Montana. 19 Curry, Scott (T), Montana. 19 Curry, Scott (T), Montana. 19 Curry, Scott (T), Montana. 19 Curry, Hector (T), Montana. 19 Curry, Hector (T), Montana. 19 Curry, Hector (T), Montana. 19 Curry, Hector (T), Gonzaga.	010-12 339-49 95, 99 95, 99 1.948 .1948 .1945 .1945 .007-12 .1984 .1925 .71-72 .1947 .1925 .1947 .1925 .1947 .1925 .1948 .1949
Canadeo, Tony (B), Gonzaga 1941-44, 46-52 116 Cannava, Al (B), Boston College 1950 1 Cannon, Mark (C), Texas-Arlington 1984-89 68 Capp, Dick (TE/LB), Boston College 1967 2 Capuzzi, Jim (B), Cincinnati 1955-56 9 Carey, De (G), Illinois Tech 1921 6 Carlson, Wes (G), St. John's 1926 4 Carmichael, Al (HB), Southern California 1953-58 68 Carpenter, Lew (B), Arkansas 1959-63 66 Carr, Fred (LB), Texas-El Paso 1968-77 140 Carreker, Alphonso (DE), Florida State 1984-88 72 Carroll, Ahmad (CB), Arkansas 2004-06 34 Carroll, Ahmad (CB), Arkansas 2004-06 34 Carroll, Almad (CB), Arkansas 1986-88 43 Carroll, Paul Ott (RB), Alabama 1986-88 43 Carter, Carl (CB), Texas Tech 1992 7 Carter, Jim (LB), Minnesota 1970-75, 77-78 106 Carter, Joe (E), Southern Methodist 1942 11 Carter, Mike (WR), Sacramento State 1970 2 Carter, Tony (FB), Minnesota 2002 12 Casper, Charley (B), Texas Christian 1934 1 Cassidy, Ron (WR), Utah State 1979-81, 83-84 60 Cecil, Chuck (S), Arizona 1988-92 66 Chandler, Don (K), Florida 1965-67 42 Chatman, Antonio (WR/KR), Cincinnati 2003-05 48 Cheek, Louis (T), Texas A&M 1991 12	Crabtree, Tom (TE), Miami (Ohio). 20 Craig, Larry (E/B), South Carolina. 15 Crawford, Keith (CBWM), Howard Payne. 19 Cremer, Ted (E), Auburn. 19 Cremshaw, Leon (DT), Tuskegee. 19 Crorshaw, Leon (DT), Tuskegee. 19 Crorimmins, Bernie (G/B), Notre Dame. 19 Cronin, Tommy (HB), Marquette. 19 Crosbon, Dave (T), Iowa. 19 Crosbon, Dave (T), Iowa. 19 Crouse, Ray (RB), Nevada-Las Vegas Crowley, Jim (HB), Notre Dame. 19 Crutcher, Tommy (LB), Texas Christian. 1964-67, Cuff, Ward (B), Marquette. 19 Culver, Al (T), Notre Dame. 19 Culver, Al (T), Notre Dame. 19 Culver, Tyrone (S), Fresno State. 19 Currie, Dan (LB), Michigan State. 19 Currie, Dan (LB), Michigan State. 19 Curry, Bill (C), Georgia Tech. 19 Curry, Scott (T), Montana Cvercko, Andy (G), Northwestern. 19	010-12 339-49 95, 99 95, 99 1.948 .1948 .1945 .1945 .007-12 .1984 .1925 .71-72 .1947 .1925 .1947 .1925 .1947 .1925 .1948 .1949
Canadeo, Tony (B), Gonzaga 1941-44, 46-52 116 Cannava, Al (B), Boston College 1950 1 Cannon, Mark (C), Texas-Arlington 1984-89 68 Capp, Dick (TE/LB), Boston College 1967 2 Capuzzi, Jim (B), Clincinnati 1955-56 9 Carey, Joe (G), Illinois Tech. 1921 6 Carlson, Wes (G), St. John's 1926 4 Carmichael, Al (HB), Southern California 1953-58 68 Carpenter, Lew (B), Arkansas 1955-63 66 Carr, Fred (LB), Texas-El Paso 1968-77 140 Carreker, Alphonso (DE), Florida State 1984-88 72 Carroll, Leo (DE), San Diego State 1988-88 43 Carter, Leo (DE), San Diego State 1968-66 Carruth, Paul Ott (RB), Alabama 1986-88 43 Carter, Carl (CB), Texas Tech 1992 7 Carter, Jim (LB), Minnesota 1970-75, 77-78 106 Carter, Jim (LB), Minnesota 1970-75, 77-78 106 Carter, Joe (E), Southern Methodist 1970-75 Carter, Jim (LB), Minnesota 1970-75, 77-78 106 Carter, Joe (F), San Diego State 1992 12 Carter, Jim (LB), Sacramento State 1970 2 Carter, Jim (LB), Minnesota 2002 12 Carter, Tory (FB), Minnesota 2002 12 Casper, Charley (B), Texas Christian 1934 1 Cassidy, Ron (WR), Utah State 1979-81, 83-84 60 Cecil, Chuck (S), Arizona 1988-92 66 Chandler, Don (K), Florida 1986-67 42 Chatman, Antonio (WR/KR), Cincinnati 2003-05 48 Cheek, Louis (T), Texas A&M 1991 12 Cherry, Bill (C), Middle Tennessee State 1986-87 28	Crabtree, Tom (TE), Miami (Ohio). 20 Craig, Larry (E/B), South Carolina. 15 Crawford, Keith (CBWR), Howard Payne. 19 Cremer, Ted (E), Auburn. 19 Cremer, Ted (E), Auburn. 19 Cremer, Bernie (G/B), Notre Dame. 19 Cronin, Sernie (G/B), Notre Dame. 19 Cronin, Tommy (HB), Marquette. 19 Croston, Dave (T), Iowa. 19 Croston, Dave (T), Iowa. 19 Crouse, Ray (RB), Nevada-Las Vegas Crowley, Jim (HB), Notre Dame. 19 Crutcher, Tommy (LB), Texas Christian. 1964-67 Cuff, Ward (B), Marquette. 19 Cullver, Tyrone (S), Fresno State. 19 Culver, Tyrone (S), Fresno State. 19 Curric, Danike (LB), Temple. 19 Curric, Danike (LB), Michigan State. 19 Curry, Sill (C), Georgia Tech 15 Curry, Sill (C), Georgia Tech 15 Curry, Bill (C), Georgia Tech 15 Curry, Bill (C), Georgia Tech 15 Curry, Hector (T), Gonzaga	010-12 339-49 91, 1948 1,1968 1,1945 942-47 1,1922 007-12 1,1988 1,1984 1,1925 1,1925 2,2006 1,1932 2,2006 1,1932
Canadeo, Tony (B), Gonzaga 1941-44, 46-52 116 Cannava, AI (B), Boston College 1950 1 Cannon, Mark (C), Texas-Arlington 1984-89 68 Capp, Dick (TE/LB), Boston College 1967 2 Capuzzi, Jim (B), Cincinnatt 1955-56 9 Cary, Joe (G), Illinois Tech. 1921 6 Carlson, Wes (G), St. John's 1926 4 Carmichael, AI (HB), Southern California 1953-58 68 Carpenter, Lew (B), Arkansas 1959-63 66 Carr, Fred (LB), Texas-El Paso. 1968-77 140 Carreker, Alphonso (DE), Florida State 1984-88 72 Carroll, Ahmad (CB), Arkansas 2004-06 34 Carroll, Ahmad (CB), Arkansas 2004-06 34 Carroll, Paul Ott (RB), Alabama 1986-88 43 Carruth, Paul Ott (RB), Alabama 1986-88 43 Carter, Carl (CB), Texas Tech 1992 7 Carter, Jim (LB), Minnesota 1970-75, 77-78 106 Carter, Carle, Southern Methodist 1942 11 Carter, Mike (WR), Sacramento State 1970 2 Carter, Tony (FB), Minnesota 2002 12 Casper, Charley (B), Texas Christian 1934 1 Cassidy, Ron (WR), Utah State 1979-81, 83-84 60 Cecil, Chuck (S), Arizona 1968-67 42 Chandler, Don (K), Florida 1991 12 Cherry, Bill (C), Middle Tennessee State 1986-72 28 Chesley, Francis (LB), Wyoming 1978 1	Crabtree, Tom (TE), Miami (Ohio). 20 Craig, Larry (E/B), South Carolina. 15 Crawford, Keith (CBWMR), Howard Payne. 19 Cremer, Ted (E), Auburn. 19 Cremshaw, Leon (DT), Tuskegee. 19 Crostnims, Bernie (G/B), Notre Dame. 19 Cronin, Tommy (HB), Marquette. 19 Croston, Dave (T), Iowa. 20 Croston, Dave (T), Iowa. 19 Croviey, Mason (K), Colorado. 20 Croston, Dave (T), Iowa. 19 Croviey, Jim (HB), Notre Dame. 19 Crutcher, Tommy (LB), Texas Christian. 1964-67, 20 Cuff, Ward (B), Marquette. 19 Culver, Al (T), Notre Dame. 19 Culver, Al (T), Notre Dame. 19 Curvie, Al (T), Notre Dame. 19 Curvie, Mim (FB), Oklahoma. 19 Culver, Al (T), Notre Dame. 19 Currie, Dam (LB), Michigan State. 19 Curry, Scott (T), Montana 19 Curry, Scott (T), Montana 19 Curre, Hector (T), Gonzaga. 19 Dahms, Tom (T), San Diego State. 19	010-12 339-49 915, 99 915, 99 915, 99 915, 99 91948 1948 942-47 11922 11947 11
Canadeo, Tony (B), Gonzaga 1941-44, 46-52 116 Cannava, AI (B), Boston College 1950 1 Cannon, Mark (C), Texas-Arlington 1984-89 68 Capp, Dick (TE/LB), Boston College 1967 2 Capuzzi, Jim (B), Cincinnati 1955-56 9 Carey, De (G), Illinois Tech 1921 6 Carlson, Wes (G), St. John's 1926 4 Carmichael, AI (HB), Southern California 1953-58 68 Carpenter, Lew (B), Arkansas 1959-63 66 Carr, Fred (LB), Texas-El Paso 1968-77 140 Carreker, Alphonso (DE), Florida State 1984-88 72 Carroll, Ahmad (CB), Arkansas 2004-06 34 Carroll, Ahmad (CB), Arkansas 2004-06 34 Carroll, Almad (CB), Arkansas 1986-88 43 Carroll, Paul Ott (RB), Alabama 1986-88 43 Carter, Carl (CB), Texas Tech 1992 7 Carter, Jim (LB), Minnesota 1970-75, 77-78 106 Carter, Joe (E), Southern Methodist 1942 11 Carter, Mike (WR), Sacramento State 1970 2 Carter, Tony (FB), Minnesota 2002 12 Casper, Charley (B), Texas Christian 1934 1 Cassidy, Ron (WR), Utah State 1979-81, 83-84 60 Cecil, Chuck (S), Arizona 1988-92 66 Chandler, Don (K), Florida 1968-87 28 Chesk, Louis (T), Texas A&M 1991 12 Cherry, Bill (C), Middle Tennesses State 1986-87 28 Chesley, Francis (LB), Wyoming 1988 3	Crabtree, Tom (TE), Miami (Ohio). 20 Craig, Larry (E/B), South Carolina. 15 Crawford, Keith (CB/WR), Howard Payne. 19 Cremer, Ted (E), Auburn Crenshaw, Leon (DT), Tuskegee. Crimmins, Bernie (G/B), Notre Dame. Croft, Milburn (T), Ripon. 15 Cronin, Tommy (HB), Marquette. Crosby, Mason (K), Colorado. 20 Croston, Dave (T), Iowa. Crouse, Ray (RB), Nevada-Las Vegas Crowley, Jim (HB), Nderbe Dame. Crutcher, Tommy (LB), Texas Christian. 1964-67, Cuff, Ward (B), Marquette. Culver, Al (T), Notre Dame. Culver, Al (T), Notre Dame. Culver, Tyrone (S), Fresno State. Cumby, George (LB), Oklahoma. 15 Curry, Bill (C), Georgia Tech. 15 Curry, Scott (T), Montana Cvercko, Andy (G), Northwestern Cyre, Hector (T), Gonzaga. Dahms, Tom (T), San Diego State. Dale, Carroll (WR), Virginia Tech. 15	010-12 339-49 915, 99 .1948 .1968 .1945 .42-47 .1922 .007-12 .1988 .1984 .1925 .71-72 .2006 .880-83 .987-79 .1932 .2066 .1999 .1956 .1956
Canadeo, Tony (B), Gonzaga 1941-44, 46-52 116 Cannava, Al (B), Boston College 1950 1 Cannon, Mark (C), Texas-Arlington 1984-89 68 Capp, Dick (TE/LB), Boston College. 1967 2 Capuzzi, Jim (B), Clincinnati 1955-56 9 Carey, Joe (S), Illinois Tech. 1921 6 Carlson, Wes (G), St. John's 1926 4 Carmichael, Al (HB), Southern California 1953-58 68 Carpenter, Lew (B), Arkansas 1955-63 66 Carr, Fred (LB), Texas-El Paso. 1968-77 140 Carreker, Alphonso (DE), Florida State 1984-88 72 Carroll, Leo (DE), San Diego State 1984-88 72 Carroll, Leo (DE), San Diego State 1968-68 Carruth, Paul Ott (RB), Alabama 1968-88 43 Carter, Carl (CB), Texas Tech 1992 7 Carter, Jim (LB), Minnesota 1970-75, 77-78 106 Carter, Jim (LB), Minnesota 1970-75, 77-78 106 Carter, Jim (LB), Minnesota 1970-75, 77-78 106 Carter, Jim (LB), Southern Methodist 1942 11 Carter, Mike (WR), Sacramento State 1970 2 Carter, Tim (LB), Minnesota 2002 12 Casper, Charley (B), Texas Christian 1934 1 Cassidy, Ron (WR), Utah State 1979-81, 33-84 60 Cecil, Chuck (S), Arizona 1988-92 66 Chandler, Don (K), Florida 1965-67 42 Chatman, Antonio (WR/KR), Cincinnati 2003-05 48 Cheek, Louis (T), Texas A&M 1991 12 Cherry, Bill (C), Middle Tennessee State 1986-87 28 Chestley, Francis (LB), Wyoming 1978 1 Childs, Henry (TE), Kansas State 1984 3 Childs, Henry (TE), Kansas State 1988-87 34	Crabtree, Tom (TE), Miami (Ohio). 20 Craig, Larry (E/B), South Carolina. 15 Crawford, Keith (CBWR), Howard Payne. 19 Cremer, Ted (E), Auburn Crenshaw, Leon (DT), Tuskegee. Crimmins, Bernie (G/B), Notre Dame. Croft, Milburn (T), Ripon. 15 Cronin, Tommy (HB), Marquette. Crosby, Mason (K), Colorado. 20 Croston, Dave (T), Iowa. Crouse, Ray (RB), Nevada-Las Vegas Crowley, Jim (HB), Notre Dame. Crutcher, Tommy (HB), Texas Christian. 1964-67, Cuff, Ward (B), Marquette. Culbreath, Jim (FB), Oklahoma. 15 Culver, Tyrone (S), Fresno State. Cumby, George (LB), Oklahoma. 15 Currio, Mike (LB), Temple. Currie, Dan (LB), Michigan State. 15 Curry, Sott (T), Montana Cvercko, Andy (G), Northwestern Cyre, Hector (T), Gonzaga. D Dahms, Tom (T), San Diego State. 15 Danelo, Joe (K), Washington State. 15 Danelo, Joe (K), Washington State. 15 Danelo, Joe (K), Washington State. 15 Danelo, Joe (K), Washington State. 15 Danelo, Joe (K), Washington State. 15 Danelo, Joe (K), Washington State. 15 Danelo, Joe (K), Washington State. 15 Danelo, Joe (K), Washington State. 15 Danelo, Joe (K), Washington State. 15 Danelo, Joe (K), Washington State. 15	010-12 339-49 95, 99 .1948 .1968 .1945 .42-47 .1922 .2007-12 .1988 .1925 .71-72 .1947 .1925 .2006 .1936 .1936 .1936 .1936 .1955 .1956 .195
Canadeo, Tony (B), Gonzaga 1941-44, 46-52 116 Cannava, AI (B), Boston College 1950 1 Cannon, Mark (C), Texas-Arlington 1984-89 68 Capp, Dick (TE/LB), Boston College 1967 2 Capuzzi, Jim (B), Cincinnati 1955-56 9 Cary, Joe (G), Illinois Tech. 1921 6 Carlson, Wes (G), St. John's 1926 4 Carmichael, AI (HB), Southern California 1953-58 68 Carpenter, Lew (B), Arkansas 1959-63 66 Carr, Fred (LB), Texas-El Paso. 1968-77 140 Carreker, Alphonso (DE), Florida State 1984-88 72 Carroll, Ahmad (CB), Arkansas 2004-06 34 Carroll, Ahmad (CB), Arkansas 2004-06 34 Carroll, Parkansas 1968-86 63 Carruth, Paul Ott (RB), Alabama 1986-88 43 Carruth, Paul Ott (RB), Alabama 1986-88 43 Carter, Carl (CB), Texas Tech 1992 7 Carter, Jim (LB), Minnesota 1970-75, 77-78 106 Carter, Carter, Jim (LB), Minnesota 1970-75, 77-78 106 Carter, Carter, Jim (LB), Minnesota 1992 12 Carter, Tony (FB), Minnesota 1992 12 Casper, Charley (B), Texas Christian 1934 1 Cassidy, Ron (WR), Utah State 1979-81, 38-84 60 Cecil, Chuck (S), Arizona 1988-92 66 Chandler, Don (K), Florida 1995-81, 38-84 60 Cecil, Chuck (S), Arizona 1988-92 66 Chandler, Don (K), Florida 1995-81, 38-84 60 Cecil, Chuck (S), Arizona 1988-92 66 Chandler, Don (K), Florida 1995-81, 38-84 60 Cecil, Chuck (S), Arizona 1988-92 66 Chandler, Don (K), Florida 1995-81, 38-84 60 Chek, Louis (T), Texas A&M 1991 12 Cherry, Bill (C), Middle Tennessee State 1986-87 28 Cheek, Louis (T), Texas A&M 1991 12 Cherry, Bill (C), Middle Tennessee State 1986-87 28 Chelsely, Francis (LB), Wyoming 1978 1 Childs, Henry (TE), Kansas State 1983-99 89	Crabtree, Tom (TE), Miami (Ohio). 20 Craig, Larry (E/B), South Carolina. 15 Crawford, Keith (CBWM), Howard Payne. 19 Cremer, Ted (E), Auburn. 19 Cremer, Ted (E), Auburn. 19 Cremshaw, Leon (DT), Tuskegee. 19 Crommins, Bernie (G/B), Notre Dame. 19 Cronin, Tommy (HB), Marquette. 19 Crosbo, Mason (K), Colorado. 20 Croston, Dave (T), Iowa. 19 Crouse, Ray (RB), Nevada-Las Vegas Crowley, Jim (HB), Notre Dame. 19 Crutcher, Tommy (LB), Texas Christian. 1964-67, 20 Cuff, Ward (B), Marquette. 19 Culver, Al (T), Notre Dame. 19 Culver, Al (T), Notre Dame. 19 Culver, Tyrone (S), Fresno State. 19 Currie, Dan (LB), Michigan State. 19 Curry, Bill (C), Georgia Tech. 19 Curry, Scott (T), Montana 19 Curry, Scott (T), Montana 19 Curre, Hector (T), Gonzaga. 19 Dahms, Tom (T), San Diego State. 19 Dalen, Carroll (WR), Virginia Tech. 19 Danelo, Joe (K), Washington State. 19 Danelo	010-12 339-49 95, 99 .1948 .1968 .1945 .1945 .1942 .1922 .007-12 .1988 .1925 .71-72 .2006 .1947 .1932 .2006 .1947 .1984 .1983 .1983 .1983 .1983 .1983 .1983 .1983 .1983 .1983 .1984 .1986
Canadeo, Tony (B), Gonzaga 1941-44, 46-52 116 Cannava, Al (B), Boston College 1950 1 Cannon, Mark (C), Texas-Arlington 1984-89 68 Capp, Dick (TE/LB), Boston College. 1967 2 Capuzzi, Jim (B), Clincinnati 1955-56 9 Carey, Joe (S), Illinois Tech. 1921 6 Carlson, Wes (G), St. John's 1926 4 Carmichael, Al (HB), Southern California 1953-58 68 Carpenter, Lew (B), Arkansas 1955-63 66 Carr, Fred (LB), Texas-El Paso. 1968-77 140 Carreker, Alphonso (DE), Florida State 1984-88 72 Carroll, Leo (DE), San Diego State 1984-88 72 Carroll, Leo (DE), San Diego State 1968-68 Carruth, Paul Ott (RB), Alabama 1968-88 43 Carter, Carl (CB), Texas Tech 1992 7 Carter, Jim (LB), Minnesota 1970-75, 77-78 106 Carter, Jim (LB), Minnesota 1970-75, 77-78 106 Carter, Jim (LB), Minnesota 1970-75, 77-78 106 Carter, Jim (LB), Southern Methodist 1942 11 Carter, Mike (WR), Sacramento State 1970 2 Carter, Tim (LB), Minnesota 2002 12 Casper, Charley (B), Texas Christian 1934 1 Cassidy, Ron (WR), Utah State 1979-81, 33-84 60 Cecil, Chuck (S), Arizona 1988-92 66 Chandler, Don (K), Florida 1965-67 42 Chatman, Antonio (WR/KR), Cincinnati 2003-05 48 Cheek, Louis (T), Texas A&M 1991 12 Cherry, Bill (C), Middle Tennessee State 1986-87 28 Chestley, Francis (LB), Wyoming 1978 1 Childs, Henry (TE), Kansas State 1984 3 Childs, Henry (TE), Kansas State 1988-87 34	Crabtree, Tom (TE), Miami (Ohio). 20 Craig, Larry (E/B), South Carolina. 15 Crawford, Keith (CBWR), Howard Payne. 19 Cremer, Ted (E), Auburn Crenshaw, Leon (DT), Tuskegee. Crimmins, Bernie (G/B), Notre Dame. Croft, Milburn (T), Ripon. 15 Cronin, Tommy (HB), Marquette. Crosby, Mason (K), Colorado. 20 Croston, Dave (T), Iowa. Crouse, Ray (RB), Nevada-Las Vegas Crowley, Jim (HB), Notre Dame. Crutcher, Tommy (HB), Texas Christian. 1964-67, Cuff, Ward (B), Marquette. Culbreath, Jim (FB), Oklahoma. 15 Culver, Tyrone (S), Fresno State. Cumby, George (LB), Oklahoma. 15 Currio, Mike (LB), Temple. Currie, Dan (LB), Michigan State. 15 Curry, Sott (T), Montana Cvercko, Andy (G), Northwestern Cyre, Hector (T), Gonzaga. D Dahms, Tom (T), San Diego State. 15 Danelo, Joe (K), Washington State. 15 Danelo, Joe (K), Washington State. 15 Danelo, Joe (K), Washington State. 15 Danelo, Joe (K), Washington State. 15 Danelo, Joe (K), Washington State. 15 Danelo, Joe (K), Washington State. 15 Danelo, Joe (K), Washington State. 15 Danelo, Joe (K), Washington State. 15 Danelo, Joe (K), Washington State. 15 Danelo, Joe (K), Washington State. 15	010-12 339-49 95, 99 .1948 .1968 .1945 .1945 .1942 .1922 .007-12 .1988 .1925 .71-72 .2006 .1947 .1932 .2006 .1947 .1984 .1983 .1983 .1983 .1983 .1983 .1983 .1983 .1983 .1983 .1984 .1986
Canadeo, Tony (B), Gonzaga 1941-44, 46-52 116 Cannava, AI (B), Boston College 1950 1 Cannon, Mark (C), Texas-Arlington 1984-89 68 Capp, Dick (TE/LB), Boston College 1967 2 Capuzzi, Jim (B), Cincinnati 1955-56 9 Carey, De (G), Illinois Tech. 1921 6 Carlson, Wes (G), St. John's 1926 4 Carmichael, AI (HB), Southern California 1953-58 68 Carpenter, Lew (B), Arkansas 1959-63 66 Carr, Fred (LB), Texas-El Paso. 1968-77 140 Carreker, Alphonso (DE), Florida State 1984-88 72 Carroll, Ahmad (CB), Arkansas 2004-06 34 Carroll, Ahmad (CB), Arkansas 2004-06 34 Carroll, Almad (CB), Arkansas 1986-88 43 Carroll, Paul Ott (RB), Alabama 1986-88 43 Carter, Carl (CB), Texas Tech 1992 7 Carter, Jim (LB), Minnesota 1970-75, 77-78 106 Carter, Joe (E), Southern Methodist 1942 11 Carter, Mike (WR), Sacramento State 1970 2 Carter, Tony (FB), Minnesota 2002 12 Casper, Charley (B), Texas Christian 1934 1 Cassidy, Ron (WR), Utah State 1979-81, 83-84 60 Cecil, Chuck (S), Arizona 1988-92 66 Chandler, Don (K), Florida 1968-67 42 Chatman, Antonio (WR/KR), Cincinnati 2003-05 48 Cheek, Louis (T), Texas A&M 1991 12 Cherry, Bill (C), Middle Tennessee State 1986-87 28 Chesley, Francis (LB), Wyoming 1978 1 Childs, Henry (TE), Kansas State 1983-90 89 Choate, Putt (LB), Southern Methodist 1993-90 89 Choate, Putt (LB), Southern Methodist 1993-90 89 Choate, Putt (LB), Southern Methodist 1987 2	Crabtree, Tom (TE), Miami (Ohio). 20 Craig, Larry (E/B), South Carolina. 15 Crawford, Keith (CB/WR), Howard Payne. 19 Cremer, Ted (E), Auburn Crenshaw, Leon (DT), Tuskegee. Crimmins, Bernie (G/B), Notre Dame. Croft, Milburn (T), Ripon. 15 Cronin, Tommy (HB), Marquette. Crosby, Mason (K), Colorado. 20 Croston, Dave (T), Iowa. Crouse, Ray (RB), Nevada-Las Vegas Crowley, Jim (HB), Notre Dame. Crutcher, Tommy (LB), Texas Christian. 1964-67, Cuff, Ward (B), Marquette. Culver, Al (T), Notre Dame. Culver, Al (T), Notre Dame. Culver, Tyrone (S), Fresno State. Cumby, George (LB), Oklahoma. 15 Curry, Bill (C), Georgia Tech. 15 Curry, Scott (T), Montana. Cvercko, Andy (G), Northwestern Cyre, Hector (T), Gonzaga. D D Dahms, Tom (T), San Diego State. Daale, Carroll (WR), Virginia Tech. 15 Danelo, Joe (K), Washington State Daniell, Averell (T), Pittsburgh. Daniels, Mike (DE), Iowa.	010-12 339-49 95, 99 .1948 .1968 .342-47 .1922 .07-12 .1945 .1947 .1932 .1947 .1932 .1947 .1932 .2006 .80-85 .1983 .1984 .1995 .1995 .1996 .1996 .1996 .1996 .1996 .1996 .1996 .1996 .1996 .1997
Canadeo, Tony (B), Gonzaga 1941-44, 46-52 116 Cannava, Al (B), Boston College 1950 1 Cannon, Mark (C), Texas-Arlington 1984-89 68 Capp, Dick (TE/LB), Boston College. 1967 2 Capuzzi, Jim (B), Clincinnati 1955-56 9 Cargy, Joe (S), Illinois Tech. 1921 6 Carlson, Wes (G), St. John's 1926 4 Carmichael, Al (HB), Southern California 1953-58 68 Carpenter, Lew (B), Arkansas 1955-63 66 Carr, Fred (LB), Texas-El Paso. 1968-77 140 Carreker, Alphonso (DE), Florida State 1984-88 72 Carroll, Ahmad (CB), Arkansas 2004-06 34 Carroll, Leo (DE), San Diego State. 1968-68 Carruth, Paul Ott (RB), Alabama 1986-88 43 Carter, Carl (CB), Texas Tech 1992 7 Carter, Jim (LB), Minnesota 1970-75, 77-78 106 Carter, Joe (E), Southern Methodist 1942 11 Carter, Mike (WR), Sacramento State 1970 Carter, Jorn (FB), Minnesota 2002 12 Casper, Charley (B), Texas Christian 1934 1 Cassidy, Ron (WR), Utah State 1979-81, 83-84 60 Cecil, Chuck (S), Arizona 1988-92 66 Chandler, Don (K), Florida 1968-87 28 Chesley, Francis (LB), Wyoming 1978 1 Cherry, Bill (C), Middle Tennessee State 1986-87 28 Childs, Henry (TE), Kansas State 1984-81 Chest, Louis (T), Texas A&M 1991 12 Cherry, Bill (C), Middle Tennessee State 1986-87 28 Childs, Henry (TE), Kansas State 1984-93 Chillar, Brandon (LB), UCLA 2008-10 34 Christman, Paul (UB), Missouri 1985-01 11	Crabtree, Tom (TE), Miami (Ohio). 20 Craig, Larry (E/B), South Carolina. 15 Crawford, Keith (CBWR), Howard Payne. 19 Cremer, Ted (E), Auburn Crenshaw, Leon (DT), Tuskegee. Crimmins, Bernie (G/B), Notre Dame. Croft, Milburn (T), Ripon. 15 Cronin, Tommy (HB), Marquette. Crosby, Mason (K), Colorado. 20 Croston, Dave (T), Iowa. Crouse, Ray (RB), Nevada-Las Vegas Crowley, Jim (HB), Notre Dame. Crutcher, Tommy (HB), Texas Christian. 1964-67, Cuff, Ward (B), Marquette. Culbreath, Jim (FB), Oklahoma. 15 Culver, Tyrone (S), Fresno State. Cumby, George (LB), Oklahoma. 15 Curric, Dan (LB), Michigan State. 15 Curry, Sodt (T), Montana Cvercko, Andy (G), Northwestern Cyre, Hector (T), Gonzaga. D Dahms, Tom (T), San Diego State. 15 Daniel, Carroll (WR), Virginia Tech. 15 Danelo, Joe (K), Washington State Daniell, Averell (T), Pittsburgh. 16 Daniels, Mike (DE), Iowa Daniels, Mike (DE), Lowa Daniels, Mike (DE), Lowa Daniels, Mike (DE), Lowa Daniels, Mike (DE), Lowa Daniels, Mike (DE), Lowa	010-12 339-49 95, 99 .1948 .1968 .1968 .1922 .007-12 .1988 .1985 .1987 .71-72 .71-72 .1932 .2006 .80-85 .1988 .1986 .1999 .1960 .1926 .1955 .1955 .1955 .1955 .1957 .1932 .1955 .195
Canadeo, Tony (B), Gonzaga 1941-44, 46-52 116 Cannava, AI (B), Boston College 1950 1 Cannon, Mark (C), Texas-Arlington 1984-89 68 Capp, Dick (TE/LB), Boston College 1967 2 Capuzzi, Jim (B), Cincinnati 1955-56 9 Carey, Joe (G), Illinois Tech 1921 6 Carroll, Oracio, Wes (G), St. John's 1926 4 Carmichael, AI (HB), Southern California 1953-58 68 Carpenter, Lew (B), Arkansas 1959-63 66 Carr, Fred (LB), Texas-El Paso 1968-77 140 Carroll, Ahmad (CB), Arkansas 2004-06 34 Carroll, Almad (CB), Arkansas 2004-06 34 Carroll, Leo (DE), San Diego State 1968 6 Carruth, Paul Ott (RB), Alabama 1986-88 43 Carter, Jim (LB), Minnesota 1970-75, 77-78 106 Carter, Jim (LB), Minnesota 1970-75, 77-78 106 Carter, Joe (E), Southern Methodist 1942 11 Carter, Tony (FB), Minnesota 2002 12	Crabtree, Tom (TE), Miami (Ohio). 20 Craig, Larry (E/B), South Carolina. 15 Crawford, Keith (CBWM), Howard Payne. 19 Cremer, Ted (E), Auburn. 19 Cremer, Ted (E), Auburn. 19 Cremshaw, Leon (DT), Tuskegee. 19 Cromins, Bernie (G/B), Notre Dame. 19 Cronin, Tommy (HB), Marquette. 19 Crosbon, Dave (T), Iowa. 19 Crosbon, Dave (T), Iowa. 19 Crouse, Ray (RB), Nevada-Las Vegas Crowley, Jim (HB), Notre Dame. 19 Crutcher, Tommy (LB), Texas Christian. 1964-67, 19 Cuff, Ward (B), Marquette. 19 Cuff, Ward (B), Marquette. 19 Culver, Al (T), Notre Dame. 19 Culver, Al (T), Notre Dame. 19 Culver, Tyrone (S), Fresno State. 19 Currie, Dan (LB), Michigan State. 19 Currie, Dan (LB), Michigan State. 19 Curry, Scott (T), Montan 19 Curry, Scott (T), Montan 19 Curry, Scott (T), Montan 19 Curry, Scott (T), Montan 19 Curry, Rector (T), Gonzaga. 19 Dahms, Tom (T), San Diego State. 19 Danled, Joe (K), Washington State. 19 Danled, Oe (K), Washington State. 19 Danled, Mercell (T), Pittsburgh. 19 Danlels, Mike (DE), Iowa. 19 Danlels, Mike (DE), Iowa. 19 Darkins, Chris (RB), Minnesota. 19	010-12 95, 99 1.1948 95, 99 1.1948 95, 99 1.1948 91, 99 1.1948 91, 91 1945 942-47 1.1922 1.1947 91, 91 1947 91, 91
Canadeo, Tony (B), Gonzaga 1941-44, 46-52 116 Cannava, AI (B), Boston College 1950 1 Cannon, Mark (C), Texas-Arlington 1984-89 68 Capp, Dick (TE/LB), Boston College 1967 2 Capuzzi, Jim (B), Cincinnati 1955-56 9 Carey, Joe (G), Illinois Tech. 1921 6 Carlson, Wes (G), St. John's 1926 4 Carmichael, AI (HB), Southern California 1953-58 68 Carpenter, Lew (B), Arkansas 1959-63 66 Carr, Fred (LB), Texas-El Paso. 1968-77 140 Carreker, Alphonso (DE), Florida State 1984-88 72 Carroll, Ahmad (CB), Arkansas 2004-06 34 Carroll, Ahmad (CB), Arkansas 2004-06 34 Carroll, Leo (DE), San Diego State 1968-68 Carruth, Paul Ott (RB), Alabama 1986-88 43 Carter, Carl (CB), Texas Tech 1992 7 Carter, Jim (LB), Minnesota 1970-75, 77-78 106 Carter, Jim (CB), Texas Tech 1992 7 Carter, Joe (E), Southern Methodist 1942 11 Carter, Mike (WR), Sacramento State 1970 2 Carter, Tony (FB), Minnesota 2002 12 Casper, Charley (B), Texas Christian 1934 1 Cassidy, Ron (WR), Utah State 1979-81, 83-84 60 Cecil, Chuck (S), Arizona 1988-92 66 Chandler, Don (K), Florida 1965-67 42 Chatman, Antonio (WPK/R), Cincinnati 2003-05 48 Cheek, Louis (T), Texas A&M 1991 12 Cherry, Bill (C), Middle Tennessee State 1986-87 28 Chesley, Francis (LB), Wyoming 1978 1 Childs, Henry (TE), Kansas State 1984 3 Chillar, Brandon (LB), UCLA 2008-10 Alchmura, Mark (TE), Boston College 1993-99 89 Christman, Paul (OB), Missouri 1950 11 Cifelli, Gus (T), Notre Dame 1949 9	Crabtree, Tom (TE), Miami (Ohio). 20 Craig, Larry (E/B), South Carolina. 15 Crawford, Keith (CB/WR), Howard Payne. 19 Cremer, Ted (E), Auburn Crenshaw, Leon (DT), Tuskegee. Crimmins, Bernie (G/B), Notre Dame. Croft, Milburn (T), Ripon. 15 Cronin, Tommy (HB), Marquette. Crosby, Mason (K), Colorado. 20 Croston, Dave (T), Iowa. Crouse, Ray (RB), Nevada-Las Vegas Crowley, Jim (HB), Ndre Dame. Crutcher, Tommy (LB), Texas Christian. 1964-67, Cuff, Ward (B), Marquette. Culver, Al (T), Notre Dame. Culver, Al (T), Notre Dame. Culver, Tyrone (S), Fresno State. Cumby, George (LB), Oklahoma. 15 Curry, Bill (C), Georgia Tech. 15 Curry, Scott (T), Montana. Cvercko, Andy (G), Northwestern Cyre, Hector (T), Gonzaga. D D Dahms, Tom (T), San Diego State. 15 Danelo, Joe (K), Washington State. 15 Danelo, Joe (K), Washington State. 15 Danelo, Joe (K), Washington State Daniell, Averell (T), Pittsburgh. 16 Danela, Mike (DE), Iowa. 17 Darkins, Chris (RB), Minnesota. 17 Darkins, Chris (RB), Minnesota. 17 Darling, Bernard (C), Beloit. 15	101-12 3039-49 905, 99 .1948 .1968 .1945 .007-12 .1988 .1984 .1984 .1984 .1985 .1983 .1983 .1983 .1986 .1996 .1996 .1996 .1996 .1996 .1996 .1996 .1996 .1996 .1997 .1937 .1937 .1948 .1988 .1983 .1983 .1984 .1984 .1984 .1984 .1985 .1986 .1
Canadeo, Tony (B), Gonzaga 1941-44, 46-52 116 Cannava, Al (B), Boston College 1950 1 Cannon, Mark (C), Texas-Arlington 1984-89 68 Capp, Dick (TE/LB), Boston College. 1967 2 Capuzzi, Jim (B), Cincinnati 1955-56 9 Carey, Joe (S), Illinois Tech. 1921 6 Carlson, Wes (G), St. John's 1926 4 Carmichael, Al (HB), Southern California 1953-58 68 Carpenter, Lew (B), Arkansas 1955-63 66 Carr, Fred (LB), Texas-El Paso. 1968-77 140 Carreker, Alphonso (DE), Florida State 1984-88 72 Carroll, Ahmad (CB), Arkansas 2004-06 34 Carroll, Leo (DE), San Diego State. 1968-68 Carruth, Paul Ott (RB), Alabama 1986-88 43 Carter, Carl (CB), Texas Tech 1992 7 Carter, Jim (LB), Minnesota 1970-75, 77-78 106 Carter, Jim (LB), Minnesota 1970-75, 77-78 106 Carter, Joe (E), Southern Methodist 1942 11 Carter, Mike (WR), Sacramento State 1970 Carter, Jorny (FB), Minnesota 2002 12 Casper, Charley (B), Texas Christian 1934 1 Cassidy, Ron (WR), Litah State 1979-81, 83-84 60 Cecil, Chuck (S), Arizona 1988-92 66 Chandler, Don (K), Florida 1965-67 42 Chatman, Antonio (WR/KR), Cincinnati 2003-05 48 Cheek, Louis (T), Texas A&M 1991 12 Cherry, Bill (C), Middle Tennessee State 1986-87 28 Chesley, Francis (LB), Wyoming 1978 1 Chellds, Henry (TE), Kansas State 1984 3 Chillar, Brandon (LB), UCLA 2008-10 34 Chmura, Mark (TE), Boston College 1993-99 89 Chotate, Putt (LB), Southern Methodist 1987 2 Christman, Paul (QB), Missouri 1950 11 Cifelli, Gus (T), Notre Dame 1993 192 Cifers, Bob (B), Tennessee 1949 9 Cilancy, Jack (WR), Michigan 1970 14	Crabtree, Tom (TE), Miami (Ohio). 20 Craig, Larry (E/B), South Carolina. 15 Crawford, Keith (CBWR), Howard Payne. 19 Cremer, Ted (E), Auburn Crenshaw, Leon (DT), Tuskegee. Crimmins, Bernie (G/B), Notre Dame. Croft, Milburn (T), Ripon. 15 Cronin, Tommy (HB), Marquette. Crosby, Mason (K), Colorado. 20 Croston, Dave (T), Iowa. Crouse, Ray (RB), Nevada-Las Vegas Crowley, Jim (HB), Notre Dame. Crutcher, Tommy (HB), Texas Christian. 1964-67, Cuff, Ward (B), Marquette. Culbreath, Jim (FB), Oklahoma. 15 Culver, Tyrone (S), Fresno State. Cumby, George (LB), Oklahoma. 15 Curris, Dan (LB), Michigan State. 15 Curry, Sodt (T), Mortana Cvercko, Andy (G), Northwestern Cyre, Hector (T), Gonzaga. D Dahms, Tom (T), San Diego State. 15 Daniel, Averell (T), Pittsburgh. 16 Daniels, Mike (DE), Iowa Darlins, Chris (RB), Minnesota Darlins, Ernie (LB), Auburn Darkins, Chris (RB), Minnesota Darling, Bernard (C), Beloit. 16 Davenport, Bill (HB), Hardin-Simmons.	010-12 939-49 995, 99 1948 1968 1968 1945 1945 1945 1945 1945 1945 1945 1945 1946 1955 1947 1947 1947 1947 1947 1947 1947 1947 1947 1948 1955 1955 1957
Canadeo, Tony (B), Gonzaga 1941-44, 46-52 116 Cannava, AI (B), Boston College 1950 1 Cannon, Mark (C), Texas-Arlington 1984-89 68 Capp, Dick (TE/LB), Boston College 1967 2 Capuzzi, Jim (B), Cincinnati 1955-56 9 Carey, Joe (G), Illinois Tech. 1921 6 Carlson, Wes (G), St. John's 1926 4 Carmichael, AI (HB), Southern California 1953-58 68 Carpenter, Lew (B), Arkansas 1959-63 66 Carr, Fred (LB), Texas-El Paso. 1968-77 140 Carreker, Alphonso (DE), Florida State 1984-88 72 Carroll, Ahmad (CB), Arkansas 2004-06 34 Carroll, Ahmad (CB), Arkansas 2004-06 34 Carroll, Leo (DE), San Diego State 1968-68 Carruth, Paul Ott (RB), Alabama 1986-88 43 Carter, Carl (CB), Texas Tech 1992 7 Carter, Jim (LB), Minnesota 1970-75, 77-78 106 Carter, Jim (CB), Texas Tech 1992 7 Carter, Joe (E), Southern Methodist 1942 11 Carter, Mike (WR), Sacramento State 1970 2 Carter, Tony (FB), Minnesota 2002 12 Casper, Charley (B), Texas Christian 1934 1 Cassidy, Ron (WR), Utah State 1979-81, 83-84 60 Cecil, Chuck (S), Arizona 1988-92 66 Chandler, Don (K), Florida 1965-67 42 Chatman, Antonio (WPK/R), Cincinnati 2003-05 48 Cheek, Louis (T), Texas A&M 1991 12 Cherry, Bill (C), Middle Tennessee State 1986-87 28 Chesley, Francis (LB), Wyoming 1978 1 Childs, Henry (TE), Kansas State 1984 3 Chillar, Brandon (LB), UCLA 2008-10 Alchmura, Mark (TE), Boston College 1993-99 89 Christman, Paul (OB), Missouri 1950 11 Cifelli, Gus (T), Notre Dame 1949 9	Crabtree, Tom (TE), Miami (Ohio). 20 Craig, Larry (E/B), South Carolina. 15 Crawford, Keith (CB/WR), Howard Payne. 19 Cremer, Ted (E), Auburn. 19 Cremshaw, Leon (DT), Tuskegee	010-12 039-49 995, 99 1948 1968 1945 1942-47 1922 1988 1984 1987 1992 1997 1992 1993 1996 1996 1996 1996 1996 1996 1996 1996 1997 1998 19
Canadeo, Tony (B), Gonzaga 1941-44, 46-52 116 Cannava, Al (B), Boston College 1950 1 Cannon, Mark (C), Texas-Arlington 1984-89 68 Capp, Dick (TE/LB), Boston College. 1967 2 Capuzzi, Jim (B), Cincinnati 1955-56 9 Carey, Joe (S), Illinois Tech. 1921 6 Carlson, Wes (G), St. John's 1926 4 Carmichael, Al (HB), Southern California 1953-58 68 Carpenter, Lew (B), Arkansas 1955-63 66 Carr, Fred (LB), Texas-El Paso. 1968-77 140 Carreker, Alphonso (DE), Florida State 1984-88 72 Carroll, Ahmad (CB), Arkansas 2004-06 34 Carroll, Leo (DE), San Diego State. 1968-68 Carruth, Paul Ott (RB), Alabama 1986-88 43 Carter, Carl (CB), Texas Tech 1992 7 Carter, Jim (LB), Minnesota 1970-75, 77-78 106 Carter, Jim (LB), Minnesota 1970-75, 77-78 106 Carter, Joe (E), Southern Methodist 1942 11 Carter, Mike (WR), Sacramento State 1970 Carter, Jorny (FB), Minnesota 2002 12 Casper, Charley (B), Texas Christian 1934 1 Cassidy, Ron (WR), Litah State 1979-81, 83-84 60 Cecil, Chuck (S), Arizona 1988-92 66 Chandler, Don (K), Florida 1965-67 42 Chatman, Antonio (WR/KR), Cincinnati 2003-05 48 Cheek, Louis (T), Texas A&M 1991 12 Cherry, Bill (C), Middle Tennessee State 1986-87 28 Chesley, Francis (LB), Wyoming 1978 1 Chellds, Henry (TE), Kansas State 1984 3 Chillar, Brandon (LB), UCLA 2008-10 34 Chmura, Mark (TE), Boston College 1993-99 89 Chotate, Putt (LB), Southern Methodist 1987 2 Christman, Paul (QB), Missouri 1950 11 Cifelli, Gus (T), Notre Dame 1993 192 Cifers, Bob (B), Tennessee 1949 9 Cilancy, Jack (WR), Michigan 1970 14	Crabtree, Tom (TE), Miami (Ohio). 20 Craig, Larry (E/B), South Carolina. 15 Crawford, Keith (CBWR), Howard Payne. 19 Cremer, Ted (E), Auburn Crenshaw, Leon (DT), Tuskegee. Crimmins, Bernie (G/B), Notre Dame. Croft, Milburn (T), Ripon. 15 Cronin, Tommy (HB), Marquette. Crosby, Mason (K), Colorado. 20 Croston, Dave (T), Iowa. Crouse, Ray (RB), Nevada-Las Vegas Crowley, Jim (HB), Notre Dame. Crutcher, Tommy (HB), Texas Christian. 1964-67, Cuff, Ward (B), Marquette. Culbreath, Jim (FB), Oklahoma. 15 Culver, Tyrone (S), Fresno State. Cumby, George (LB), Oklahoma. 15 Curris, Dan (LB), Michigan State. 15 Curry, Sodt (T), Mortana Cvercko, Andy (G), Northwestern Cyre, Hector (T), Gonzaga. D Dahms, Tom (T), San Diego State. 15 Daniel, Averell (T), Pittsburgh. 16 Daniels, Mike (DE), Iowa Darlins, Chris (RB), Minnesota Darlins, Ernie (LB), Auburn Darkins, Chris (RB), Minnesota Darling, Bernard (C), Beloit. 16 Davenport, Bill (HB), Hardin-Simmons.	010-12 039-49 995, 99 1948 1968 1945 1942-47 1922 1988 1984 1987 1992 1997 1992 1993 1996 1996 1996 1996 1996 1996 1996 1996 1997 1998 19
Canadeo, Tony (B), Gonzaga 1941-44, 46-52 116 Cannava, AI (B), Boston College 1950 1 Cannon, Mark (C), Texas-Arlington 1984-89 68 Capp, Dick (TE/LB), Boston College 1967 2 Capuzzi, Jim (B), Cincinnati 1955-56 9 Carey, Joe (G), Illinois Tech. 1921 6 Carlson, Wes (G), St. John's 1926 4 Carmichael, AI (HB), Southern California 1953-58 68 Carpenter, Lew (B), Arkansas 1959-63 66 Carr, Fred (LB), Texas-El Paso. 1968-77 140 Carreker, Alphonso (DE), Florida State 1984-88 72 Carroll, Ahmad (CB), Arkansas 2004-06 34 Carroll, Ahmad (CB), Arkansas 2004-06 34 Carroll, Leo (DE), San Diego State 1968 6 Carruth, Paul Ott (RB), Alabama 1986-88 43 Carter, Carl (CB), Texas Tech 1992 7 Carter, Jim (LB), Minnesota 1970-75, 77-78 106 Carter, Joe (E), Southern Methodist 1942 11 Carter, Mic (WR), Sacramento State 1970 2 Carter, Tony (FB), Minnesota 2002 12 Casper, Charley (B), Texas Christian 1934 1 Cassidy, Ron (WR), Utah State 1979-81, 83-84 60 Cecil, Chuck (S), Arizona 1988-92 66 Chandler, Don (K), Florida 1968-67 42 Chatman, Antonio (WR/KR), Cincinnati 2003-05 48 Cheek, Louis (T), Texas A&M 1991 12 Cherry, Bill (C), Middle Tennessee State 1986-87 28 Chnestey, Francis (LB), Wyoming 1978 1 Childs, Henry (TE), Kansas State 1984 3 Chillar, Brandon (LB), UCLA 2008-10 34 Chmura, Mark (TE), Boston College 1993-99 89 Clancy, Jack (WR), Michigian 1970 14 Clanton, Chuck (DB), Auburn 1985 3 Clardred, Dennis (QB), Nebraska 1985 1	Crabtree, Tom (TE), Miami (Ohio). 20 Craig, Larry (E/B), South Carolina. 15 Crawford, Keith (CB/WR), Howard Payne. 19 Cremer, Ted (E), Auburn. 19 Cremshaw, Leon (DT), Tuskegee	10-12 339-49 995, 99 1948 1968 1968 1968 1968 1968 1968 1968 1984 1962 1962 1988 1984 1984 1984 1984 1984 1984 1985 1983 1983 1983 1986 1999 1966 1996 1926 1977 1932 1937 1931 1937
Canadeo, Tony (B), Gonzaga 1941-44, 46-52 116 Cannava, Al (B), Boston College 1950 1 Cannon, Mark (C), Texas-Arlington 1984-89 68 Capp, Dick (TE/LB), Boston College 1995-56 Capuzzi, Jim (B), Cincinnati 1955-56 Cargey, Joe (S), Illinois Tech. 1921 6 Carlson, Wes (G), St. John's 1926 4 Carmichael, Al (HB), Southern California 1953-58 Carpenter, Lew (B), Arkansas 1955-63 Carrenter, Lew (B), Arkansas 1955-63 Carrenter, Lew (B), Arkansas 2004-06 Carr, Fred (LB), Texas-El Paso. 1968-77 140 Carreker, Alphonso (DE), Florida State 1984-88 72 Carroll, Ahmad (CB), Arkansas 2004-06 Carroll, Ahmad (CB), Arkansas 2004-06 Carroll, Leo (DE), San Diego State 1968-88 Carruth, Paul Ott (RB), Alabama 1986-88 Carter, Carl (CB), Texas Tech 1992 7 Carter, Jim (LB), Minnesota 1970-75, 77-78 106 Carter, Joe (E), Southern Methodist 1942 11 Carter, Mike (WR), Sacramento State 1970 2 Carter, Tony (FB), Minnesota 2002 12 Casper, Charley (B), Texas Christian 1934 1 Cassidy, Ron (WR), Utah State 1979-81, 83-84 60 Cecil, Chuck (S), Arizona 1988-92 66 Chandler, Don (K), Florida 1968-67 42 Chatman, Antonio (WR/KR), Cincinnati 2003-05 48 Cheek, Louis (T), Texas A&M 1991 12 Cherry, Bill (C), Middle Tennessee State 1986-87 28 Chesley, Francis (LB), Wyoming 1978 1 Childs, Henry (TE), Kansas State 1984 2 Christman, Paul (QB), Missouri 1987 2 Christman, Paul (QB), Missouri 1987 2 Claridy, Den (CR), Notre Dame 1993 2 Claridy, Den (DR), Notrhern Arizona 1985 5 Clarke, Louis (DR), Notrhern Arizona 1985 5	Crabtree, Tom (TE), Miami (Ohio). 20 Craig, Larry (E/B), South Carolina. 15 Crawford, Keith (CBWR), Howard Payne. 19 Cremer, Ted (E), Auburn Crenshaw, Leon (DT), Tuskegee. Crimmins, Bernie (G/B), Notre Dame. Croft, Milburn (T), Ripon. 15 Cronin, Tommy (HB), Marquette. Crosby, Mason (K), Colorado. 20 Croston, Dave (T), Iowa. Crouse, Ray (RB), Nevada-Las Vegas Crowley, Jim (HB), Notre Dame. Crutcher, Tommy (HB), Texas Christian. 1964-67, Cuff, Ward (B), Marquette. Culbreath, Jim (FB), Oklahoma. 15 Culver, Tyrone (S), Fresno State. Cumby, George (LB), Oklahoma. 15 Currois, Mike (LB), Temple. Currie, Dan (LB), Michigan State. 15 Curry, Scott (T), Montana. Cvercko, Andy (G), Northwestern Cyre, Hector (T), Gonzaga. D Dahms, Tom (T), San Diego State. Daniels, Mike (DE), Iowa. Daniels, Mike (DE), Iowa. Darkins, Chris (RB), Minnesota. Darkins, Chris (RB), Minnesota. Darkins, Ernie (LB), Auburn Darkins, Chris (RB), Minnesota. Davenport, Najeh (RB/FB), Miami (Fla.). 20 Davey, Don (DE/DT), Wisconsin. 15 Daved Corroll, Washington. 16 Daved Corroll, Najeh (RB/FB), Miami (Fla.). 20 Davey, Don (DE/DT), Wisconsin. 16 Davidson, Ben (DE), Washington.	010-12 939-49 995, 99 1948 1968 1968 1945 1945 1945 1945 1945 1945 1945 1945 1947 1947 1947 1947 1947 1947 1947 1947 1947 1947 1947 1948 1955 1955 1957
Canadeo, Tony (B), Boston College 1941-44, 46-52 116 Cannava, Al (B), Boston College 1950 Cannon, Mark (C), Texas-Arlington 1984-89 68 Capp, Dick (TE/LB), Boston College 1967 2 Capuzzi, Jim (B), Cincinnati 1955-56 9 Carey, Joe (G), Illinois Tech 1921 6 Carroll, Orgon, Wes (G), St. John's 1926 4 Carroll, Almanas 1953-58 68 Carpenter, Lew (B), Arkansas 1959-63 66 Carr, Fred (LB), Texas-El Paso. 1968-77 140 Carroll, Almad (CB), Arkansas 2004-06 34 Carroll, Almad (CB), Arkansas 2004-06 34 Carroll, Paul Ott (RB), Alabama 1986-8 43 Carter, Carl (CB), Texas Tech 1992 7 Carter, Jim (LB), Minnesota 1970-75, 77-78 106 Carter, Jim (ke (WR), Sacramento State 1970 2 Carter, Tony (FB), Minnesota 2002 12 Carter, Group (FB), Minnesota 2002 12 Casper, Charley (B), Texas Christian 1934 </td <td>Crabtree, Tom (TE), Miami (Ohio). 20 Craig, Larry (E/B), South Carolina. 15 Crawford, Keith (CB/WR), Howard Payne. 19 Cremer, Ted (E), Auburn Crenshaw, Leon (DT), Tuskegee Crother, Sernie (G/B), Notre Dame Croft, Milburn (T), Ripon. 15 Cronin, Tommy (HB), Marquette Croston, Dave (T), Iowa Crouse, Ray (RB), Nevada-Las Vegas Crouse, Ray (RB), Nevada-Las Vegas Crouse, Ray (RB), Nevada-Las Vegas Crouse, Ray (RB), Mevada-Las Vegas Crouse, Ray (RB), Mevada-Las Vegas Crutcher, Tommy (LB), Texas Christian. 1964-67, Cuff, Ward (B), Marquette Culver, Jim (HB), Notre Dame Crutcher, Tommy (LB), Texas Christian. 1964-67, Cuff, Ward (B), Marquette Culver, Al (T), Notre Dame Culver, Al (T), Notre Dame Culver, Tyrone (S), Fresno State Cumby, George (LB), Oklahoma Curre, Dan (LB), Michigan State 15 Curry, Sill (C), Georgia Tech 16 Curry, Scott (T), Montana Cvercko, Andy (G), Northwestern Cyre, Hector (T), Gonzaga Dahms, Tom (T), San Diego State Dale, Carroll (WR), Virginia Tech Danelo, Joe (K), Washington State Daniela, Mike (DE), Iowa Daniela, Mike (DE), Iowa Daniela, Mike (DE), Iowa Daniela, Ernie (LB), Auburn Daring, Ernard (C), Beloit Davis, Anthony (LB), Washington 20 Dave, Jon (DE/DT), Wisconsin 18 Davison, Ben (DE), Washington 20 Davis, Anthony (LB), Washington</td> <td>010-12 939-49 995, 99 1948 1968 1945 942-47 1922 1988 1988 1987 1997 1977-79 1932 2008 1988 1986 1999 1966 1956 1956 1957 1967 1977 1977 1999 1999 1990 1997</td>	Crabtree, Tom (TE), Miami (Ohio). 20 Craig, Larry (E/B), South Carolina. 15 Crawford, Keith (CB/WR), Howard Payne. 19 Cremer, Ted (E), Auburn Crenshaw, Leon (DT), Tuskegee Crother, Sernie (G/B), Notre Dame Croft, Milburn (T), Ripon. 15 Cronin, Tommy (HB), Marquette Croston, Dave (T), Iowa Crouse, Ray (RB), Nevada-Las Vegas Crouse, Ray (RB), Nevada-Las Vegas Crouse, Ray (RB), Nevada-Las Vegas Crouse, Ray (RB), Mevada-Las Vegas Crouse, Ray (RB), Mevada-Las Vegas Crutcher, Tommy (LB), Texas Christian. 1964-67, Cuff, Ward (B), Marquette Culver, Jim (HB), Notre Dame Crutcher, Tommy (LB), Texas Christian. 1964-67, Cuff, Ward (B), Marquette Culver, Al (T), Notre Dame Culver, Al (T), Notre Dame Culver, Tyrone (S), Fresno State Cumby, George (LB), Oklahoma Curre, Dan (LB), Michigan State 15 Curry, Sill (C), Georgia Tech 16 Curry, Scott (T), Montana Cvercko, Andy (G), Northwestern Cyre, Hector (T), Gonzaga Dahms, Tom (T), San Diego State Dale, Carroll (WR), Virginia Tech Danelo, Joe (K), Washington State Daniela, Mike (DE), Iowa Daniela, Mike (DE), Iowa Daniela, Mike (DE), Iowa Daniela, Ernie (LB), Auburn Daring, Ernard (C), Beloit Davis, Anthony (LB), Washington 20 Dave, Jon (DE/DT), Wisconsin 18 Davison, Ben (DE), Washington 20 Davis, Anthony (LB), Washington	010-12 939-49 995, 99 1948 1968 1945 942-47 1922 1988 1988 1987 1997 1977-79 1932 2008 1988 1986 1999 1966 1956 1956 1957 1967 1977 1977 1999 1999 1990 1997
Canadeo, Tony (B), Gonzaga 1941-44, 46-52 116 Cannava, AI (B), Boston College 1950 1 Cannon, Mark (C), Texas-Arlington 1984-89 68 Capp, Dick (TE/LB), Boston College 1967 2 Capuzzi, Jim (B), Cincinnati 1955-56 9 Carpy, Dic (G), Illinois Tech. 1921 6 Carlson, Wes (G), St. John's 1926 4 Carmichael, AI (HB), Southern California 1953-58 68 Carpenter, Lew (B), Arkansas 1959-63 66 Carr, Fred (LB), Texas-El Paso. 1968-77 140 Carreker, Alphonso (DE), Florida State 1984-88 72 Carroll, Ahmad (CB), Arkansas 2004-06 34 Carroll, Leo (DE), San Diego State 1968 6 Carroll, Paud (CB), Texas Tech 1992 7 Carter, Jim (LB), Minnesota 1970-75, 77-78 106 Carter, Jim (CB), Texas Tech 1992 7 Carter, Joe (E), Southern Methodist 1942 11 Carter, Mic (WR), Sacramento State 1970 2 Carter, Tony (FB), Minnesota 2002 12 Casper, Charley (B), Texas Christian 1934 1 Cassidy, Ron (WR), Utah State 1979-81, 83-84 60 Cecil, Chuck (S), Arizona 1988-92 66 Chandler, Don (K), Florida 1995-67 42 Chatman, Antonio (WPR/KR), Cincinnati 203-05 48 Cheek, Louis (T), Texas A&M 1991 12 Cherry, Bill (C), Middle Tennessee State 1986-87 28 Chesley, Francis (LB), Woyming 1978 1 Childs, Henry (TE), Kansas State 1983-99 89 Choate, Putt (LB), Southern Methodist 1985 1 Ciffers, Bob (B), Tennessee 1949 9 Clancy, Jack (WR), Michigan 1970 1 Clark, Jack (WR), Michigan 1970 1 Clark, Jack (WR), Michigan 1970 1 Clark, Jack (WR), Michigan 1970 1 Clark, Jack (WR), Michigan 1983-87 60	Crabtree, Tom (TE), Miami (Ohio). 2C Craig, Larry (E/B), South Carolina. 15 Crawford, Keith (CB/WR), Howard Payne. 19 Cremer, Ted (E), Auburn Crenshaw, Leon (DT), Tuskegee. Crimmins, Bernie (G/B), Notre Dame. Croft, Milburn (T), Ripon. 15 Cronin, Tommy (HB), Marquette. Crosby, Mason (K), Colorado. 2C Croston, Dave (T), Iowa. Crouse, Ray (RB), Nevada-Las Vegas Crowley, Jim (HB), Notre Dame. Crutcher, Tommy (LB), Texas Christian. 1964-67, Cuff, Ward (B), Marquette. Crutcher, Tommy (LB), Texas Christian. 1964-67, Cuff, Ward (B), Marquette. Culver, Al (T), Notre Dame. Culver, Al (T), Notre Dame. Culver, Tyrone (S), Fresno State. Cumby, George (LB), Oklahoma. 15 Curry, Bill (C), Georgia Tech. 15 Curry, Scott (T), Montana Cvercko, Andy (G), Northwestern Cyre, Hector (T), Gonzaga. D Dahms, Tom (T), San Diego State. Daniel, Averell (T), Pittsburgh. Daniels, Mike (DE), Iowa. Daniels, Mike (DE), Mashington State Darling, Bernard (C), Beloit. 15 Davenport, Najeh (RB/FB), Miami (Fla.). 26 Dave, Don (DE/DT), Wissonsin. 15 Davidson, Ben (DE), Washington. Davis, Anthony (LB), Utah. Davis, Dave (WR), Tennessee A&I. 15 Davis, Dave (WR), Tennessee A&I. 15	10-12 339-49 995, 99 1948 1968 1968 1968 1968 1968 1968 1968 1984 1982 1982 1983 1984 1984 1984 1984 1984 1984 1984 1984 1984 1985 1983 1983 1983 1983 1986 1996 1966 1996 1966 1996 1973 1981 1987
Canadeo, Tony (B), Boston College 1941-44, 46-52 116 Cannava, Al (B), Boston College 1950 Cannon, Mark (C), Texas-Arlington 1984-89 68 Capp, Dick (TE/LB), Boston College 1967 2 Capuzzi, Jim (B), Cincinnati 1955-56 9 Carey, Joe (G), Illinois Tech 1921 6 Carroll, Orgon, Wes (G), St. John's 1926 4 Carroll, Almanas 1953-58 68 Carpenter, Lew (B), Arkansas 1959-63 66 Carr, Fred (LB), Texas-El Paso. 1968-77 140 Carroll, Almad (CB), Arkansas 2004-06 34 Carroll, Almad (CB), Arkansas 2004-06 34 Carroll, Paul Ott (RB), Alabama 1986-8 43 Carter, Carl (CB), Texas Tech 1992 7 Carter, Jim (LB), Minnesota 1970-75, 77-78 106 Carter, Jim (ke (WR), Sacramento State 1970 2 Carter, Tony (FB), Minnesota 2002 12 Carter, Group (FB), Minnesota 2002 12 Casper, Charley (B), Texas Christian 1934 </td <td>Crabtree, Tom (TE), Miami (Ohio). 20 Craig, Larry (E/B), South Carolina. 15 Crawford, Keith (CB/WR), Howard Payne. 19 Cremer, Ted (E), Auburn Crenshaw, Leon (DT), Tuskegee Crother, Sernie (G/B), Notre Dame Croft, Milburn (T), Ripon. 15 Cronin, Tommy (HB), Marquette Croston, Dave (T), Iowa Crouse, Ray (RB), Nevada-Las Vegas Crouse, Ray (RB), Nevada-Las Vegas Crouse, Ray (RB), Nevada-Las Vegas Crouse, Ray (RB), Mevada-Las Vegas Crouse, Ray (RB), Mevada-Las Vegas Crutcher, Tommy (LB), Texas Christian. 1964-67, Cuff, Ward (B), Marquette Culver, Jim (HB), Notre Dame Crutcher, Tommy (LB), Texas Christian. 1964-67, Cuff, Ward (B), Marquette Culver, Al (T), Notre Dame Culver, Al (T), Notre Dame Culver, Tyrone (S), Fresno State Cumby, George (LB), Oklahoma Curre, Dan (LB), Michigan State 15 Curry, Sill (C), Georgia Tech 16 Curry, Scott (T), Montana Cvercko, Andy (G), Northwestern Cyre, Hector (T), Gonzaga Dahms, Tom (T), San Diego State Dale, Carroll (WR), Virginia Tech Danelo, Joe (K), Washington State Daniela, Mike (DE), Iowa Daniela, Mike (DE), Iowa Daniela, Mike (DE), Iowa Daniela, Ernie (LB), Auburn Daring, Ernard (C), Beloit Davis, Anthony (LB), Washington 20 Dave, Jon (DE/DT), Wisconsin 18 Davison, Ben (DE), Washington 20 Davis, Anthony (LB), Washington</td> <td>010-12 939-49 995, 99 1948 1968 1968 1945 1945 1945 1945 1945 1945 1945 1945 1945 1945 1945 1945 1945 1946</td>	Crabtree, Tom (TE), Miami (Ohio). 20 Craig, Larry (E/B), South Carolina. 15 Crawford, Keith (CB/WR), Howard Payne. 19 Cremer, Ted (E), Auburn Crenshaw, Leon (DT), Tuskegee Crother, Sernie (G/B), Notre Dame Croft, Milburn (T), Ripon. 15 Cronin, Tommy (HB), Marquette Croston, Dave (T), Iowa Crouse, Ray (RB), Nevada-Las Vegas Crouse, Ray (RB), Nevada-Las Vegas Crouse, Ray (RB), Nevada-Las Vegas Crouse, Ray (RB), Mevada-Las Vegas Crouse, Ray (RB), Mevada-Las Vegas Crutcher, Tommy (LB), Texas Christian. 1964-67, Cuff, Ward (B), Marquette Culver, Jim (HB), Notre Dame Crutcher, Tommy (LB), Texas Christian. 1964-67, Cuff, Ward (B), Marquette Culver, Al (T), Notre Dame Culver, Al (T), Notre Dame Culver, Tyrone (S), Fresno State Cumby, George (LB), Oklahoma Curre, Dan (LB), Michigan State 15 Curry, Sill (C), Georgia Tech 16 Curry, Scott (T), Montana Cvercko, Andy (G), Northwestern Cyre, Hector (T), Gonzaga Dahms, Tom (T), San Diego State Dale, Carroll (WR), Virginia Tech Danelo, Joe (K), Washington State Daniela, Mike (DE), Iowa Daniela, Mike (DE), Iowa Daniela, Mike (DE), Iowa Daniela, Ernie (LB), Auburn Daring, Ernard (C), Beloit Davis, Anthony (LB), Washington 20 Dave, Jon (DE/DT), Wisconsin 18 Davison, Ben (DE), Washington 20 Davis, Anthony (LB), Washington	010-12 939-49 995, 99 1948 1968 1968 1945 1945 1945 1945 1945 1945 1945 1945 1945 1945 1945 1945 1945 1946

ALL-TIME PACKERS

Davis, Paul (G), Marquette	Evans, Doug (CB), Louisiana Tech
Davis, Ralph (G), Wisconsin	Evans, Jack (B), California
Davis, Rob (LS), Shippensburg	Evans, Lon (G), Texas Christian
Davis, Willie (DE), Grambling State	F
Dawson, Dale (K), Eastern Kentucky	Falkenstein, Tony (FB), St. Mary's (Calif.)
Dawson, Gib (HB), Texas	Fanucci, Mike (DE), Arizona State
Dean, Walter (FB), Grambling State. 1991 9 Deeks, Don (T), Texas. 1948 8	Faverty, Hal (C/LB), Wisconsin
Dees, Bob (T), Southwest Missouri State	Faye, Allen (E), Marquette
Degrate, Tony (DE), Texas1985 1	Feasel, Greg (T), Abilene Christian
Del Gaizo, Jim (QB), Tampa	Feathers, Beattie (B), Tennessee
Del Greco, Al (K), Auburn	Ferguson, Howie (FB), No College Ferguson, Robert (WR), Texas A&M
Dellenbach, Jeff (C/G), Wisconsin	Ferragamo, Vince (QB), Nebraska
DeLuca, Tony (NT), Rhode Island	Ferrario, Bill (G), Wisconsin
Dendy, Patrick (CB), Rice	Ferry, Lou (T), Villanova
Dennard, Preston (WR), New Mexico	Finley, Jermichael (TE), Texas
Deschaine, Dick (P), No College	Fisher, Tony (RB), Notre Dame
Detmer, Ty (QB), Brigham Young	Fitzgerald, Kevin (TE), Wisconsin-Eau Claire
Dickey, Lynn (QB), Kansas State 1976-77, 79-85 105	Fitzgibbon, Paul (B), Creighton
Didier, Clint (TE), Portland State	Flaherty, Dick (E), Marquette
Diggs, Na'il (LB), Ohio State 2000-05 84	Flanigan, Jim (LB), Pittsburgh
Dillon, Bobby (DB), Texas	Flanigan, Jim (DT), Notre Dame
Dilweg, Anthony (QB), Duke	Fleming, Marv (TE), Utah
Dilweg, Lavvie (E), Marquette	Flinn, Ryan (P), Central Florida Flowers, Bob (C/LB), Texas Tech
Dingle, Antonio (DT), Virginia	Floyd, Bobby Jack (FB), Texas Christian
DiPierro, Ray (G), Ohio State1950-51 18	Flynn, Matt (QB), Louisiana State
Disend, Leo (T), Albright	Flynn, Tom (S), Pittsburgh
Dittrich, John (G), Wisconsin 1959 12 Don Carlos, Waldo (C), Drake 1931 12	Folkins, Lee (DE), WashingtonFontenot, Herman (RB), Louisiana State
D'Onofrio, Mark (LB), Penn State	Fontenot, Therrian (CB), Fresno State
Donohoe, Mike (TE), San Francisco 1973-74 27	Ford, Len (DE), Michigan
Dorsett, Matthew (CB), Southern Univ	Ford, Trevor (CB), Troy
Dorsey, Dean (K), Toronto. 1988 3 Dorsey, John (LB), Connecticut. 1984-88 76	Forester, Bill (LB), Southern Methodist Forte, Aldo (G), Montana
Dotson, Earl (T), Texas A&I	Forte, Bob (B), Arkansas
Dotson, Santana (DT), Baylor 1996-2001 88	Francies, Chris (WR), Texas-El Paso
Douglass, Bobby (QB), Kansas	Francis, Joe (B), Oregon StateFrancois, Robert (LB), Boston College
Dowden, Corey (CB), Tulane	Frankowski, Ray (G), Washington
Dowden, Steve (T), Baylor	Franks, Bubba (TE), Miami (Fla.)
Dowler, Boyd (WR), Colorado	Franta, Herb (T), St. Thomas
Dowling, Brian (QB), Yale	Franz, Nolan (WR), Tulane
Dreyer, Wally (B), Wisconsin	Frase, Paul (DE), Syracuse
Driver, Donald (WR), Alcorn State1999-2012 205	Freeman, Antonio (WR), Virginia Tech 1995-2
Drost, Jeff (DT), Iowa 1987 2 Drulis, Chuck (G), Temple 1950 11	Freeman, Bob (DB), Auburn.
Duckett, Forey (CB), Nevada	Fries, Sherwood (G/LB), Colorado State Fritsch, Ted (B), Stevens Point Teachers
Duford, Wilfred (B), Marquette	Frost, Derrick (P), Northern Iowa
Duhart, Paul (B), Florida	Frutig, Ed (E), Michigan
Dukes, Jamie (C), Florida State	Fuller, Curtis (S), Texas Christian
Dunaway, Dave (WR), Duke	Fullwood, Brent (RB), Auburn
Duncan, Ken (P), Tulsa	Fusina, Chuck (QB), Penn State
Dunn, Red (B), Marquette	G
Dunningan, Pat (E), Minnesota	Gabbard, Steve (T), Florida State.
E	Gado, Samkon (RB), Liberty
Ealy, Biren (WR), Houston	Galbraith, Scott (TE), Southern California
Earhart, Ralph (B), Texas Tech	Galbreath, Harry (G), Tennessee
Earp, Jug (C), Monmouth	Gantenbein, Milt (E), Wisconsin
Ecker, Ed (T), John Carroll	Gardella, Gus (FB), No College
Edwards, Antuan (CB/S), Clemson 1999-2003 53	Gardner, Milton (G), Wisconsin
Edwards, Earl (DT), Wichita State	Gardner, Rod (WR), Clemson
Elliott, Carlton (E), Virginia	Garrett, Bob (QB), Stanford
Elliott, Tony (DB), Central Michigan	Gassert, Ron (DT), Virginia
Ellis, Gerry (FB), Missouri	Gatewood, Lester (C), Baylor
Ellis, Ken (CB), Southern Univ	Gavin, Buck (B), No College
Engebretsen, Paul (G), Minnesota	Gaydos, Kent (WR), Florida State
Engelmann, Wuert (B), South Dakota State 1930-33 44	Getty, Charlie (T), Penn State
Enright, Rex (FB), Notre Dame	Giacomini, Breno (T), Louisville
Epps, Phillip (WR), Texas Christian	Gibson, Paul (WR), Texas-El Paso
Ethridge, Joe (T), Southern Methodist	Gillette, Jim (B), Virginia

1993-97 79 ...1929 3 1933-37 57

Evans, Dick (E), Iowa......1940, 43 17

Giordano, Matt (S), California	5	Harvey, Maurice (S), Ball State 1981-83	29
Girard, Jug (B), Wisconsin	46	Hasselbeck, Matt (QB), Boston College 1999-2000	32
Gizzi, Chris (LB), Air Force 2000-01	23		14
Glass, Leland (WR), Oregon 1972-73	26		58
Glenn, Terry (WR), Ohio State2002	15	Havig, Dennis (G), Colorado	7
Glick, Eddie (B), Marquette 1921-22	6	Havner, Spencer (LB/TE), UCLA 2008-10	21
Gofourth, Derrel (G/C), Oklahoma State 1977-82	85	Hawk, A.J. (LB), Ohio State 2006-12 1	110
Goldenberg, Charles (G/B), Wisconsin 1933-45			11
Goode, Brett (LS), Arkansas 2008-12	80		30
Goodman, Herbert (RB), Graceland 2000-01	12	Haycraft, Ken (E), Minnesota1930	1
Goodman, Les (RB), Yankton 1973-74	19	Hayden, Aaron (RB), Tennessee	14
Goodnight, Clyde (E), Tulsa	38	Hayes, Chris (S), Washington State	2
Gordon, Darrien (CB/KR), Stanford 2002	13		13
Gordon, Dick (WR), Michigan State 1973	2	Hayes, Gary (DB), Fresno State	42
Gordon, Lou (T), Illinois	22	Hayes, Norb (E), Marquette1923	6
Gordy, Josh (CB), Central Michigan 2010	2		61
Gorgal, Ken (DB), Purdue			
	5	Hays, George (DE), St. Bonaventure	9
Grabowski, Jim (RB), Illinois	63		16
Graham, Jay (RB), Tennessee	3	Hearden, Les (HB), St. Ambrose	2
Grant, David (DE), West Virginia	7	Hearden, Tom (B), Notre Dame	5
Grant, Ryan (RB), Notre Dame 2007-12	67		12
Gray, Cecil (T), North Carolina1992	2		34
Gray, Jack (E), No College	1	Heimburger, Craig (G), Missouri	2
Gray, Johnnie (S), Cal State-Fullerton 1975-83		Held, Paul (QB), San Jose State1955	2
Green, Ahman (RB), Nebraska 2000-06, 09	104	Helluin, Jerry (DT), Tulane	48
Green, Alex (RB), Hawaii	16	Henderson, William (FB), North Carolina 1995-2006 1	188
Green, Howard (DE/NT), Louisiana State 2010-11	25		11
Green, Jessie (WR), Tulsa	1		14
Greene, Tiger (S), Western Carolina 1986-90	72	Henry, Urban (DT), Georgia Tech	14
Greeney, Norm (G), Notre Dame	7	Hentrich, Craig (P), Notre Dame 1994-97	64
Greenfield, Tom (C/LB), Arizona 1939-41	22	Herber, Arnie (B), Regis	109
Greenwood, David (S), Wisconsin1986	9		21
Gregg, Forrest (T), Southern Methodist 1956, 58-70			12
Gremminger, Hank (DB), Baylor 1956-65	123	Highsmith, Don (RB), Michigan State 1973	7
Griffen, Harold (C), Iowa	5	Hill, Don (B), Stanford	3
Grimes, Billy (HB), Oklahoma A&M 1950-52	36	Hill, Jim (DB), Texas A&I	41
Grimm, Dan (G), Colorado	42	Hill, Nate (DE), Auburn	4
Gros, Earl (FB), Louisiana State	28		14
Grove, Roger (B), Michigan State 1931-35	51	Himes, Dick (T), Ohio State	
Gruber, Bob (T), Pittsburgh1987	1	Hinkle, Clarke (FB), Bucknell	113
			1
Gueno, Jim (LB), Tulane	75	Hinte, Hal (E), Pittsburgh1942	
, ,,,	75		
Gueno, Jim (LB), Tulane	75	Hobbins, Jim (G), Minnesota1987	3
H		Hobbins, Jim (G), Minnesota	3
Hackbart, Dale (DB), Wisconsin	14	Hobbins, Jim (G), Minnesota. 1987 Hodge, Abdul (LB), Iowa	3 8 1
H Hackbart, Dale (DB), Wisconsin. 1960-61 Hackett, Joey (TE), Elon. 1987-88	14 20	Hobbins, Jim (G), Minnesota	3 8 1 5
Hackbart, Dale (DB), Wisconsin	14	Hobbins, Jim (G), Minnesota	3 8 1
H Hackbart, Dale (DB), Wisconsin. 1960-61 Hackett, Joey (TE), Elon. 1987-88	14 20	Hobbins, Jim (G), Minnesota	3 8 1 5 42
Hackbart, Dale (DB), Wisconsin. 1960-61 Hackett, Joey (TE), Elon. 1987-88 Haddix, Michael (FB), Mississippi State. 1989-90 Hadl, John (QB), Kansas 1974-75	14 20 32 22	Hobbins, Jim (G), Minnesota	3 8 1 5 42
Hackbart, Dale (DB), Wisconsin. 1960-61 Hackett, Joey (TE), Elon. 1987-88 Haddix, Michael (FB), Mississippi State. 1989-90 Hadl, John (QB), Kansas 1974-75 Haley, Darryl (T), Utah. 1988	14 20 32 22 13	Hobbins, Jim (G), Minnesota. 1987 Hodge, Abdul (LB), Iowa 2006 Hoffman, Gary (T), Santa Clara 1984 Holiday, Carlyle (WR), Notre Dame 2006-07 Holland, Darius (DT/DE), Colorado 1995-97 Holland, Johnny (LB), Texas A&M. 1987-93 1 Holler, Ed (LB), South Carolina 1963	3 8 1 5 42 103 2
Hackbart, Dale (DB), Wisconsin. 1960-61 Hackett, Joey (TE), Elon. 1987-88 Haddix, Michael (FB), Mississippi State. 1989-90 Hadl, John (DB), Kansas 1974-75 Haley, Darryl (T), Utah. 1988 Hall, Charlie (CB), Pittsburgh. 1971-76	14 20 32 22 13 83	Hobbins, Jim (G), Minnesota	3 8 1 5 42 103 2 66
Hackbart, Dale (DB), Wisconsin. 1960-61 Hackett, Joey (TE), Elon. 1987-88 Haddix, Michael (FB), Mississippi State. 1989-90 Hadl, John (DB), Kansas 1974-75 Haley, Darryl (T), Utah. 1988 Hall, Charlie (CB), Pittsburgh. 1971-76 Hall, Korey (FB), Boise State 2007-10	14 20 32 22 13 83 48	Hobbins, Jim (G), Minnesota	3 8 1 5 42 103 2 66 46
H Hackbart, Dale (DB), Wisconsin. 1960-61 Hackett, Joey (TE), Elon. 1987-88 Haddis, Michael (FB), Mississippi State. 1989-90 Hadl, John (DB), Kansas 1974-75 Haley, Darryl (T), Utah. 1988 Hall, Charlie (CB), Pittsburgh 1971-76 Hall, Korey (FB), Boise State 2007-10 Hall, Lamont (TE), Clemson. 1999	14 20 32 22 13 83 48 14	Hobbins, Jim (G), Minnesota	3 8 1 5 42 103 2 66 46 4
Hackbart, Dale (DB), Wisconsin. 1960-61 Hackett, Joey (TE), Elon. 1987-88 Haddix, Michael (FB), Mississippi State. 1989-90 Hadl, John (DB), Kansas 1974-75 Haley, Darryl (T), Utah. 1988 Hall, Charlie (CB), Pittsburgh. 1971-76 Hall, Korey (FB), Boise State 2007-10	14 20 32 22 13 83 48	Hobbins, Jim (G), Minnesota	3 8 1 5 42 103 2 66 46
H Hackbart, Dale (DB), Wisconsin. 1960-61 Hackett, Joey (TE), Elon. 1987-88 Haddix, Michael (FB), Mississippi State. 1989-90 Hadl, John (QB), Kansas 1974-75 Haley, Darryl (T), Utah. 1988 Hall, Charlie (CB), Pittsburgh. 1971-76 Hall, Korey (FB), Boise State 2007-10 Hall, Lamont (TE), Clemson. 1999 Hall, Mark (DE), Southwestern Louisiana. 1989-90	14 20 32 22 13 83 48 14	Hobbins, Jim (G), Minnesota	3 8 1 5 42 103 2 66 46 4
H Hackbart, Dale (DB), Wisconsin	14 20 32 22 13 83 48 14 10	Hobbins, Jim (G), Minnesota	3 8 1 5 42 103 2 66 46 4 11 29
H Hackbart, Dale (DB), Wisconsin. 1960-61 Hackett, Joey (TE), Elon. 1987-88 Haddis, Michael (FB), Mississippi State. 1989-90 Hadl, John (DB), Kansas 1974-75 Haley, Darryl (T), Utah. 1988 Hall, Charlie (CB), Pittsburgh 1971-76 Hall, Korey (FB), Boise State 2007-10 Hall, Lamont (TE), Clemson. 1999 Hall, Mark (DE), Southwestern Louisiana 1988-90 Hallstrom, Ron (G), Iowa. 1982-92 Hamilton, Ruffin (LB), Tulane 1994	14 20 32 22 13 83 48 14 10 162 5	Hobbins, Jim (G), Minnesota	3 8 1 5 42 103 2 66 46 4 11 29
H Hackbart, Dale (DB), Wisconsin. 1960-61 Hackett, Joey (TE), Elon. 1987-88 Haddix, Michael (FB), Mississippi State. 1989-90 Hadl, John (QB), Kansas. 1974-75 Haley, Darryl (T), Utah. 1988 Hall, Charlie (CB), Pittsburgh. 1971-76 Hall, Korey (FB), Boise State. 2007-10 Hall, Lamont (TE), Clemson. 1999 Hall, Mark (DE), Southwestern Louisiana 1989-90 Hallstrom, Ron (G), Iowa. 1982-92 Hamilton, Ruffin (LB), Tulane 1999 Hampton, Dave (RB), Wyorning. 1969-71	14 20 32 22 13 83 48 14 10 162 5	Hobbins, Jim (G), Minnesota. 1987 Hodge, Abdul (LB), Iowa 2006 Hoffman, Gary (T), Santa Clara 1984 Holiday, Carlyle (WR), Notre Dame 2006-07 Holland, Darius (DT/DE), Colorado 1995-97 Holland, Johnny (LB), Texas A&M. 1987-93 1 Holler, Ed (LB), South Carolina 1998-2002 Hollinquest, Lamont (LB), North Carolina 1998-2002 Hollinquest, Lamont (LB), Southern California 1996-98 Holmberg, Rob (LB), Penn State 2001 Holmes, Darick (RB), Portland State 1998 Holmes, Jerry (CB), West Virginia 1990-91 Hood, Estus (DB), Illinois State 1978-84 1 Hope, Charles (G), Central (Ohio) State 1994	3 8 1 5 42 103 2 66 46 4 11 29 104 6
H Hackbart, Dale (DB), Wisconsin	14 20 32 22 13 83 48 14 10 162 5 33 160	Hobbins, Jim (G), Minnesota. 1987	3 8 1 5 42 103 2 66 46 4 11 29 104 6 20
H Hackbart, Dale (DB), Wisconsin. 1960-61 Hackett, Joey (TE), Elon. 1987-88 Haddis, Michael (FB), Mississippi State. 1989-90 Hadl, John (DB), Kansas. 1974-75 Haley, Darryl (T), Utah. 1988 Hall, Charlie (CB), Pittsburgh. 1971-76 Hall, Korey (FB), Boise State. 2007-10 Hall, Lamont (TE), Clemson. 1999 Hall, Mark (DE), Southwestern Louisiana 1988-90 Hallstrom, Ron (G), Iowa. 1982-92 Hamilton, Ruffin (LB), Tulane. 1994 Hampton, Dave (RB), Wyoming. 1969-71 Hanner, Dave (DT), Arkansas. 1952-64 Hanny, Frank (T), Indiana. 1930	14 20 32 22 13 83 48 14 10 162 5 33 160 2	Hobbins, Jim (G), Minnesota	3 8 1 5 42 103 2 66 46 4 11 29 104 6 20
H Hackbart, Dale (DB), Wisconsin. 1960-61 Hackett, Joey (TE), Elon. 1987-88 Haddix, Michael (FB), Mississippi State. 1989-90 Hadl, John (QB), Kansas. 1974-75 Haley, Darryl (T), Utah. 1988 Hall, Charlie (CB), Pittsburgh. 1971-76 Hall, Korey (FB), Boise State. 2007-10 Hall, Lamont (TE), Clemson. 1999 Hall, Mark (DE), Southwestern Louisiana 1989-90 Hallstrom, Ron (G), Iowa. 1982-92 Hamilton, Ruffin (LB), Tulane 1994 Hampton, Dave (RB), Wyoming. 1969-71 Hanner, Dave (DT), Arkansas. 1952-64 Hanny, Frank (T), Indiana 1930 Hansen, Don (LB), Illinois. 1976-77	14 20 32 22 13 83 48 14 10 162 5 33 160	Hobbins, Jim (G), Minnesota. 1987 Hodge, Abdul (LB), Iowa . 2006 Hoffman, Gary (T), Santa Clara . 1984 Holiday, Carlyle (WR), Notre Dame . 2006-07 Holland, Darius (DT/DE), Colorado . 1995-97 Holland, Johnny (LB), Texas A&M. 1987-93 Holler, Ed (LB), South Carolina . 1963 Holliday, Vonnie (DE), Morth Carolina . 1998-2002 Hollinquest, Lamont (LB), Southern California . 1996-98 Holmberg, Rob (LB), Penn State . 2001 Holmes, Darick (RB), Portland State . 1998 Holmes, Jerry (CB), West Virginia . 1990-91 Hood, Estus (DB), Illinois State . 1978-84 Hope, Charles (G), Central (Ohio) State . 1994 Horn, Don (DB), San Diego State . 1957-62, 64-66 Horton, Jason (CB), North Carolina A&T . 2004-05	3 8 1 5 42 103 2 66 46 4 11 29 104 6 20 104 23
H Hackbart, Dale (DB), Wisconsin. 1960-61 Hackett, Joey (TE), Elon. 1987-88 Haddis, Michael (FB), Mississippi State. 1989-90 Hadl, John (DB), Kansas. 1974-75 Haley, Darryl (T), Utah. 1988 Hall, Charlie (CB), Pittsburgh. 1971-76 Hall, Korey (FB), Boise State. 2007-10 Hall, Lamont (TE), Clemson. 1999 Hall, Mark (DE), Southwestern Louisiana 1988-90 Hallstrom, Ron (G), Iowa. 1982-92 Hamilton, Ruffin (LB), Tulane. 1994 Hampton, Dave (RB), Wyoming. 1969-71 Hanner, Dave (DT), Arkansas. 1952-64 Hanny, Frank (T), Indiana. 1930	14 20 32 22 13 83 48 14 10 162 5 33 160 2	Hobbins, Jim (G), Minnesota. 1987 Hodge, Abdul (LB), Iowa. 2006 Hoffman, Gary (T), Santa Clara 1984 Holiday, Carlyle (WR), Notre Dame 2006-07 Holland, Darius (DT/DE), Colorado 1995-97 Holland, Johnny (LB), Texas A&M. 1987-93 Holler, Ed (LB), South Carolina 1998-2002 Hollinquest, Lamont (LB), Southern California 1998-2002 Hollinquest, Lamont (LB), Southern California 1996-98 Holmberg, Rob (LB), Penn State 2001 Holmes, Darick (RB), Portland State 1998 Holmes, Jerry (CB), West Virginia 1990-91 Hood, Estus (DB), Illinois State 1978-84 Hope, Charles (G), Central (Ohio) State 1994 Hom, Don (DB), San Diego State 1967-70 Hormung, Paul (B), Notre Dame 1957-62, 64-66 Horton, Jason (CB), North Carolina A&T 2004-05	3 8 1 5 42 103 2 66 46 4 11 29 104 6 20
H Hackbart, Dale (DB), Wisconsin	14 20 32 22 13 83 48 14 10 162 5 33 160 2	Hobbins, Jim (G), Minnesota. 1987 Hodge, Abdul (LB), Iowa 2006 Hoffman, Gary (T), Santa Clara 1984 Holiday, Carlyle (WR), Notre Dame 2006-07 Holland, Darius (DT/DE), Colorado 1995-97 Holland, Johnny (LB), Texas A&M. 1987-93 Holler, Ed (LB), South Carolina 1988-2002 Hollinquest, Lamont (LB), Southern California 1998-2002 Hollinquest, Lamont (LB), Southern California 1996-98 Holmberg, Rbo (LB), Pent State 2001 Holmes, Darick (RB), Portland State 1998 Holmes, Jerry (CB), West Virginia 1990-91 Hood, Estus (DB), Illinois State 1978-84 Hope, Charles (G), Central (Ohio) State 1978-84 Hope, Charles (G), Central (Ohio) State 1967-70 Hornung, Paul (B), Notre Dame 1957-62, 64-66 Horton, Jason (CB), North Carolina A&T 2004-05 House, Davon (CB), New Mexico State 2011-12	3 8 1 5 42 103 2 66 46 4 11 29 104 6 20 104 23
H Hackbart, Dale (DB), Wisconsin. 1960-61 Hackett, Joey (TE), Elon. 1987-88 Haddix, Michael (FB), Mississippi State. 1989-90 Hadl, John (DB), Kansas 1974-75 Haley, Darryl (T), Utah. 1988 Hall, Charlie (CB), Pittsburgh. 1971-76 Hall, Korey (FB), Boise State 2007-70 Hall, Lamont (TE), Clemson. 1999 Hall, Mark (DE), Southwestern Louisiana 1988-90 Hallstrom, Ron (G), Iowa. 1982-92 Hamilton, Ruffin (LB), Tulane 1994 Hampton, Dave (RB), Wyoming. 1969-71 Hanner, Dave (DT), Arkansas. 1952-64 Hanny, Frank (T), Indiana 1930 Hansen, Don (LB), Illinois 1976-77 Hansen, Hal (FB/E), Minnesota 1999 Hansen, Hal (FB/E), Minnesota 1999	14 20 32 22 13 83 48 14 10 162 5 33 160 2 20 1	Hobbins, Jim (G), Minnesota	3 8 1 5 42 103 2 66 46 4 11 29 104 6 20 104 23 11
H Hackbart, Dale (DB), Wisconsin. 1960-61 Hackett, Joey (TE), Elon. 1987-88 Haddix, Michael (FB), Mississippi State. 1989-90 Hadl, John (QB), Kansas. 1974-75 Haley, Darryl (T), Utah. 1988 Hall, Charlie (CB), Pittsburgh. 1971-76 Hall, Carrount (TE), Clemson. 1999 Hall, Mark (DE), Southwestern Louisiana 1989-90 Hall, Mark (DE), Southwestern Louisiana 1982-90 Hallstrom, Ron (G), Iowa. 1982-92 Hamilton, Ruffin (LB), Tulane 1994 Hampton, Dave (RB), Wyoming. 1969-71 Hanner, Dave (DT), Arkansas. 1952-64 Hanny, Frank (T), Indiana 1930 Hansen, Don (LB), Illinois 1976-77 Hansen, Hal (FB/E), Minnesota 1923 Harson, Chris (P), Marshall. 1999 Harden, Derrick (WR), Eastern New Mexico 1987	14 20 32 22 13 83 48 14 10 162 5 33 160 2 20 1 1	Hobbins, Jim (G), Minnesota. 1987 Hodge, Abdul (LB), Iowa. 2006 Hoffman, Gary (T), Santa Clara 1984 Holiday, Carlyle (WR), Notre Dame 2006-07 Holland, Darius (DT/DE), Colorado 1995-97 Holland, Johnny (LB), Texas A&M. 1987-93 Holler, Ed (LB), South Carolina 1998-2002 Hollinquest, Lamont (LB), Southern California 1996-98 Holmberg, Rob (LB), Penn State 2001 Holmes, Darick (RB), Portland State 1998 Holmes, Jerry (CB), West Virginia 1990-91 Hood, Estus (DB), Illinois State 1978-84 Hope, Charles (G), Central (Ohio) State 1994 Horn, Don (DB), San Diego State 1967-70 Hornung, Paul (B), Notre Dame 1957-62, 64-66 Horton, Jason (CB), North Carolina A&T 2004-05 House, Davon (CB), North Carolina State 2011-12 Houston, Bobby (LB), North Carolina State 1996, 99 Howard, Desmond (WRYKR), Michigan 1996, 99	3 8 1 5 42 103 2 66 46 4 11 29 104 6 20 104 23 11 1 24
H Hackbart, Dale (DB), Wisconsin. 1960-61 Hackett, Joey (TE), Elon. 1987-88 Haddix, Michael (FB), Mississippi State. 1989-90 Haddl, John (QB), Kansas 1974-75 Haley, Darryl (T), Utah. 1988 Hall, Charlie (CB), Pittsburgh. 1971-76 Hall, Korey (FB), Boise State 2007-10 Hall, Lamort (TE), Clemson. 1999 Hall, Hamort (TE), Clemson. 1989-90 Hallstrom, Ron (G), Iowa. 1982-92 Hamilton, Ruffin (LB), Tulane 1994 Hampton, Dave (RB), Wyoming. 1969-71 Hanner, Dave (OT), Arkansas. 1952-64 Hanny, Frank (T), Indiana 1930 Hansen, Don (LB), Illinois 1976-77 Hansen, Hal (FB/E), Minnesota 1923 Hanson, Chris (P), Marshall. 1999 Harden, Leon (S), Texas-El Paso. 1970	14 20 32 22 13 83 48 14 10 162 5 33 160 2 20 1 1 3 8	Hobbins, Jim (G), Minnesota. 1987	3 8 1 5 42 103 2 66 46 4 11 29 104 6 20 104 23 11 1 24 12
H Hackbart, Dale (DB), Wisconsin. 1960-61 Hackett, Joey (TE), Elon. 1987-88 Haddix, Michael (FB), Mississippi State. 1989-90 Hadl, John (OB), Kansas 1974-75 Haley, Darryl (T), Utah. 1988 Hall, Charlie (CB), Pittsburgh. 1977-76 Hall, Korey (FB), Boise State 2007-71 Hall, Lamont (TE), Clemson. 1999 Hall, Mark (DE), Southwestern Louisiana 1989-90 Hall, Mark (DE), Southwestern Louisiana 1988-90 Hallstrom, Ron (G), Iowa. 1982-92 Hamilton, Ruffin (LB), Tulane 1994 Hampton, Dave (RB), Wyoming. 1969-71 Hanner, Dave (OT), Arkansas. 1952-64 Hanny, Frank (T), Indiana 1930 Hansen, Hal (FB/E), Minnesota 1923 Hanson, Chris (P), Marshall. 1999 Harden, Derrick (WR), Eastern New Mexico 1987 Harden, Leon (S), Texas-El Paso. 1970 Harding, Roger (C), California 1949	14 20 32 22 13 83 48 14 10 162 5 33 160 2 20 1 1 3 8 8	Hobbins, Jim (G), Minnesota	3 8 1 5 42 103 2 66 46 4 11 29 104 6 20 104 23 11 1 24 12 6
H Hackbart, Dale (DB), Wisconsin. 1960-61 Hackett, Joey (TE), Elon. 1987-88 Haddix, Michael (FB), Mississippi State. 1989-90 Hadl, John (QB), Kansas. 1974-75 Haley, Darryl (T), Utah. 1988 Hall, Charlie (CB), Pittsburgh. 1971-76 Hall, Carrount (TE), Clemson. 1999 Hall, Mark (DE), Southwestern Louisiana 1989-90 Hall, Mark (DE), Southwestern Louisiana 1982-90 Hallstrom, Ron (G), Iowa. 1982-92 Hamilton, Ruffin (LB), Tulane 1994 Hampton, Dave (RB), Wyoming. 1969-71 Hanner, Dave (DT), Arkansas. 1952-64 Hanny, Frank (T), Indiana 1930 Hansen, Don (LB), Illinois 1976-77 Hansen, Hal (FB/E), Minnesota 1923 Harden, Derrick (WR), Eastern New Mexico 1987 Harden, Leon (S), Texas-El Paso 1970 Harding, Roger (C), California 1949 Hardy, Kevin (DT), Notre Dame 1970	14 20 32 22 13 83 48 14 10 162 5 33 160 2 20 1 1 3 8	Hobbins, Jim (G), Minnesota	3 8 1 5 42 103 2 66 46 4 11 29 104 6 20 104 23 11 1 24 12
H Hackbart, Dale (DB), Wisconsin. 1960-61 Hackett, Joey (TE), Elon. 1987-88 Haddix, Michael (FB), Mississippi State. 1989-90 Hadl, John (OB), Kansas 1974-75 Haley, Darryl (T), Utah. 1988 Hall, Charlie (CB), Pittsburgh. 1977-76 Hall, Korey (FB), Boise State 2007-71 Hall, Lamont (TE), Clemson. 1999 Hall, Mark (DE), Southwestern Louisiana 1989-90 Hall, Mark (DE), Southwestern Louisiana 1988-90 Hallstrom, Ron (G), Iowa. 1982-92 Hamilton, Ruffin (LB), Tulane 1994 Hampton, Dave (RB), Wyoming. 1969-71 Hanner, Dave (OT), Arkansas. 1952-64 Hanny, Frank (T), Indiana 1930 Hansen, Hal (FB/E), Minnesota 1923 Hanson, Chris (P), Marshall. 1999 Harden, Derrick (WR), Eastern New Mexico 1987 Harden, Leon (S), Texas-El Paso. 1970 Harding, Roger (C), California 1949	14 20 32 22 13 83 48 14 10 162 5 33 160 2 20 1 1 3 8 8	Hobbins, Jim (G), Minnesota	3 8 1 5 42 103 2 66 46 4 11 29 104 6 20 104 23 11 1 24 12 6
Hackbart, Dale (DB), Wisconsin. 1960-61 Hackett, Joey (TE), Elon. 1987-88 Haddix, Michael (FB), Mississippi State. 1989-90 Haddl, John (QB), Kansas. 1974-75 Haley, Darryl (T), Utah. 1988 Hall, Charlie (CB), Pittsburgh. 1971-76 Hall, Korey (FB), Boise State. 2007-10 Hall, Lamont (TE), Clemson. 1999 Hall, Mark (DE), Southwestern Louisiana. 1989-90 Hallstrom, Ron (G), Iowa. 1982-92 Hamilton, Ruffin (LB), Tulane. 1994 Hampton, Dave (RB), Wyoming. 1969-71 Hanner, Dave (DT), Arkansas. 1952-64 Hanny, Frank (T), Indiana. 1930 Hansen, Don (LB), Illinois. 1976-77 Hansen, Hal (FB/E), Minnesota. 1923 Hanson, Chris (P), Marshall. 1999 Harden, Derrick (WR), Eastern New Mexico. 1987 Harden, Leon (S), Texas-El Paso. 1970 Hardy, Kevin (DT), Notre Dame. 1970 Hardy, Kevin (DT), Notre Dame. 1987 Hardy, Kevin (DT), Notre Dame. 1987	14 20 32 22 13 83 83 448 14 10 162 5 5 33 31 160 2 20 1 1 1 3 8 8 6 6 14 2	Hobbins, Jim (G), Minnesota. 1987	3 8 1 5 42 103 2 66 46 4 11 29 104 6 20 104 23 11 1 24 12 6 6 80 75
H Hackbart, Dale (DB), Wisconsin. 1960-61 Hackett, Joey (TE), Elon. 1987-88 Haddix, Michael (FB), Mississippi State. 1989-90 Hadl, John (DB), Kansas 1974-75 Haley, Darryl (T), Utah. 1988 Hall, Charlie (CB), Pittsburgh. 1971-76 Hall, Korey (FB), Boise State 2007-10 Hall, Lamont (TE), Clemson. 1999 Hall, Mark (DE), Southwestern Louisiana 1989-90 Hallstrom, Ron (G), Iowa. 1982-92 Hamilton, Ruffin (LB), Tulane 1994 Hampton, Dave (RB), Wyoming. 1969-71 Hanner, Dave (DT), Arkansas. 1952-64 Hanny, Frank (T), Indiana 1930 Hansen, Don (LB), Illinois 1976-77 Hansen, Hal (FB/E), Minnesota 1932 Hanson, Chris (P), Marshall. 1999 Harden, Derrick (WR), Eastern New Mexico 1987 Harden, Leon (S), Texas-El Paso 1970 Harding, Roger (O), California 1949 Hardy, Kevin (DT), Notre Dame 1970 Hargrove, James (RB), Wake Forest 1987 Hargrove, James (RB), Wake Forest 1987	14 20 32 22 13 88 48 14 10 162 5 33 160 2 2 20 1 1 1 3 8 8 6 6	Hobbins, Jim (G), Minnesota	3 8 1 5 42 103 2 66 46 4 11 29 104 6 20 104 23 11 1 24 12 6 6 80 75 84
Hackbart, Dale (DB), Wisconsin. 1960-61 Hackett, Joey (TE), Elon. 1987-88 Haddix, Michael (FB), Mississippi State. 1989-90 Haddi, John (QB), Kansas. 1974-75 Haley, Darryl (T), Utah. 1988 Hall, Charlie (CB), Pittsburgh. 1971-76 Hall, Korey (FB), Boise State. 2007-10 Hall, Lamont (TE), Clemson. 1999 Hall, Mark (DE), Southwestern Louisiana 1989-90 Hall, Mark (DE), Southwestern Louisiana 1982-92 Hamilton, Ruffin (LB), Tulane. 1984-94 Hampton, Dave (RB), Wyoming. 1969-71 Hanner, Dave (OT), Arkansas. 1952-64 Hanny, Frank (T), Indiana. 1930 Hansen, Don (LB), Illinois. 1976-77 Hansen, Hal (FB/E), Minnesota. 1923 Hanson, Chris (P), Marshall. 1999 Harden, Derrick (WR), Eastern New Mexico. 1987 Harden, Leon (S), Texas-El Paso. 1970 Harding, Roger (C), California. 1940 Hardry, Kevin (DT), Notre Dame. 1970 Hargrell, Justin (DT/DE), Tennessee. 2007-08, 10	14 20 32 22 22 21 13 83 48 14 10 162 5 33 160 2 20 1 1 1 3 8 8 6 14 4 2	Hobbins, Jim (G), Minnesota	3 8 1 5 42 103 2 66 46 4 11 29 104 6 20 104 23 11 1 24 12 6 6 80 75 84 12
Hackbart, Dale (DB), Wisconsin. 1960-61 Hackett, Joey (TE), Elon. 1987-88 Haddix, Michael (FB), Mississippi State. 1989-90 Haddi, John (QB), Kansas. 1974-75 Haley, Darryl (T), Utah. 1988 Hall, Charlie (CB), Pittsburgh. 1971-76 Hall, Korey (FB), Boise State. 2007-10 Hall, Lamont (TE), Clemson. 1999 Hall, Mark (DE), Southwestern Louisiana. 1989-90 Hallstrom, Ron (G), Iowa. 1982-92 Hamilton, Ruffin (LB), Tulane. 1994 Hampton, Dave (RB), Wyoming. 1969-71 Hanner, Dave (DT), Arkansas. 1952-64 Hanny, Frank (T), Indiana. 1930 Hansen, Don (LB), Illinois. 1976-77 Hansen, Hal (FB/E), Minnesota 1923 Hanson, Chris (P), Marshall. 1999 Harden, Derrick (WR), Eastern New Mexico. 1987 Harden, Leon (S), Texas-El Paso. 1970 Hardy, Kevin (DT), Notre Dame. 1970 Hargrove, James (RB), Wake Forest. 1987 Harrell, Graham (QB), Texas Tech. 2012.	14 20 32 22 22 13 33 48 14 10 162 5 5 3 3 160 2 2 20 1 1 3 8 8 6 14 4 2 4 4 4 4 4 4 4 4 4 4 4 4 4 4 4 4	Hobbins, Jim (G), Minnesota	3 8 1 5 42 103 2 66 46 4 11 29 104 6 20 104 23 11 1 24 12 6 80 75 84 12 47
Hackbart, Dale (DB), Wisconsin. 1960-61 Hackett, Joey (TE), Elon. 1987-88 Haddix, Michael (FB), Mississippi State. 1989-90 Haddl, John (OB), Kansas 1974-75 Haley, Darryl (T), Utah. 1988 Hall, Charlie (CB), Pittsburgh. 1971-76 Hall, Korey (FB), Boise State 2007-76 Hall, Korey (FB), Boise State 2007-76 Hall, Lamont (TE), Clemson. 1999 Hall, Mark (DE), Southwestern Louisiana 1989-90 Hall, Mark (DE), Southwestern Louisiana 1988-90 Hallstrom, Ron (G), Iowa. 1982-92 Hamilton, Ruffin (LB), Tulane 1994 Hampton, Dave (RB), Wyoming. 1969-71 Hanner, Dave (OT), Arkansas. 1952-64 Hanny, Frank (T), Indiana 1930 Hansen, Don (LB), Illinois 1976-77 Hansen, Hal (FB/E), Minnesota 1923 Hanson, Chris (P), Marshall. 1999 Harden, Derrick (WR), Eastern New Mexico 1997 Harding, Roger (C), California 1949 Hardy, Kevin (DT), Notre Dame 1970 Hargrove, James (RB), Wake Forest 1987 Harrell, Graham (QB), Texas Tech 2012 Harrell, Justin (DT/DE), Tennessee 2007-08, 10 Harrell, Willard (RB), Pacific 2003-09	14 20 32 22 22 13 83 48 14 10 162 5 33 31 160 2 20 1 1 1 3 8 6 6 14 4 4 4 4 4 4 4 4 0 10 10 10 10 10 10 10 10 10 10 10 10 1	Hobbins, Jim (G), Minnesota	3 8 1 5 42 103 2 66 44 4 11 29 104 6 20 104 22 11 1 24 12 6 80 75 84 12 47 12
Hackbart, Dale (DB), Wisconsin. 1960-61 Hackett, Joey (TE), Elon. 1987-88 Haddix, Michael (FB), Mississippi State. 1989-90 Haddi, John (QB), Kansas. 1974-75 Haley, Darryl (T), Utah. 1988 Hall, Charlie (CB), Pittsburgh. 1971-76 Hall, Korey (FB), Boise State. 2007-10 Hall, Lamont (TE), Clemson. 1999 Hall, Mark (DE), Southwestern Louisiana. 1989-90 Hall, Mark (DE), Southwestern Louisiana. 1989-90 Hallstrom, Ron (G), Iowa. 1982-92 Hamilton, Ruffin (LB), Tulane. 1984-94 Hampton, Dave (RB), Wyoming. 1969-71 Hanner, Dave (DT), Arkansas. 1952-64 Hanny, Frank (T), Indiana. 1930 Hansen, Don (LB), Illinois. 1976-77 Hansen, Hal (FB/E), Minnesota. 1923 Hanson, Chris (P), Marshall. 1999 Harden, Derrick (WR), Eastern New Mexico. 1987 Harden, Leon (S), Texas-El Paso. 1970 Harding, Roger (C), California. 1949 Hardy, Kevin (DT), Notre Dame. 1970 Hargroll, Graham (QB), Texas Tech. 2012 Harrell, Justin (DT/DE), Tennessee. 2007-08, 10 Harris, Al (CB), Texas &&M-Kingsville. 2003-09 Harris, Bernardo (LB), North Carolina. 1995-2001	14 20 32 22 13 83 48 14 10 162 5 5 33 160 2 2 20 1 1 3 8 8 4 8 14 14 10 2 4 4 4 4 4 4 4 4 4 4 4 4 4 4 4 4 4 4	Hobbins, Jim (G), Minnesota	3 8 1 5 42 103 2 66 44 4 11 29 104 6 20 104 23 11 1 24 12 6 8 8 7 7 5 8 8 4 1 2 4 1 2 4 1 1 2 4 1 1 1 2 4 1 1 1 1
Hackbart, Dale (DB), Wisconsin. 1960-61 Hackett, Joey (TE), Elon. 1987-88 Haddix, Michael (FB), Mississippi State. 1989-90 Haddl, John (OB), Kansas 1974-75 Haley, Darryl (T), Utah. 1988 Hall, Charlie (CB), Pittsburgh. 1971-76 Hall, Korey (FB), Boise State 2007-76 Hall, Korey (FB), Boise State 2007-76 Hall, Lamont (TE), Clemson. 1999 Hall, Mark (DE), Southwestern Louisiana 1989-90 Hall, Mark (DE), Southwestern Louisiana 1988-90 Hallstrom, Ron (G), Iowa. 1982-92 Hamilton, Ruffin (LB), Tulane 1994 Hampton, Dave (RB), Wyoming. 1969-71 Hanner, Dave (OT), Arkansas. 1952-64 Hanny, Frank (T), Indiana 1930 Hansen, Don (LB), Illinois 1976-77 Hansen, Hal (FB/E), Minnesota 1923 Hanson, Chris (P), Marshall. 1999 Harden, Derrick (WR), Eastern New Mexico 1997 Harding, Roger (C), California 1949 Hardy, Kevin (DT), Notre Dame 1970 Hargrove, James (RB), Wake Forest 1987 Harrell, Graham (QB), Texas Tech 2012 Harrell, Justin (DT/DE), Tennessee 2007-08, 10 Harrell, Willard (RB), Pacific 2003-09	14 20 32 22 13 83 48 14 10 162 5 5 33 160 2 2 20 1 1 3 8 8 4 8 14 14 10 2 4 4 4 4 4 4 4 4 4 4 4 4 4 4 4 4 4 4	Hobbins, Jim (G), Minnesota	3 8 1 5 42 103 2 66 44 4 11 29 104 6 20 104 22 11 1 24 12 6 80 75 84 12 47 12
Hackbart, Dale (DB), Wisconsin. 1960-61 Hackett, Joey (TE), Elon. 1987-88 Haddix, Michael (FB), Mississippi State. 1989-90 Hadd, John (QB), Kansas 1974-75 Haley, Darryl (T), Utah 1988-81 Hall, Charlie (CB), Pittsburgh. 1971-76 Hall, Korey (FB), Boise State 2007-10 Hall, Lamont (TE), Clemson. 1999 Hall, Mark (DE), Southwestern Louisiana 1988-90 Hall, Mark (DE), Southwestern Louisiana 1988-92 Hamilton, Ruffin (LB), Tulane 1994 Hampton, Dave (RB), Wyoming. 1968-71 Hanner, Dave (DT), Arkansas 1952-64 Hanny, Frank (T), Indiana 1930 Hansen, Don (LB), Illinois 1976-77 Hansen, Hal (FB/E), Minnesota 1923 Hanson, Chris (P), Marshall. 1999 Harden, Derrick (WR), Eastern New Mexico 1987 Harden, Leon (S), Texas-El Paso 1970 Harding, Roger (C), California 1949 Hardy, Kevin (DT), Notre Dame 1970 Hardy, Kevin (DT), Notre Dame 1976 Harrell, Justin (DT)/DE), Tennessee 2007-08, 10 Harrell, Willard (RB), Pacáfic 1975-77 Harris, Al (CB), Texas A&M-Kingsville 2003-09 Harris, Bernardo (LB), North Carolina 1995-201 Harris, Gerey (WR)CB/KR), Vanderbilt 1992-94 Harris, Gerey (WR)CB/KR), Vanderbilt 1992-94	14 20 32 22 13 83 48 14 10 162 5 5 33 160 2 2 20 1 1 3 8 8 4 8 14 14 10 2 4 4 4 4 4 4 4 4 4 4 4 4 4 4 4 4 4 4	Hobbins, Jim (G), Minnesota	3 8 1 5 42 103 2 66 44 4 11 29 104 6 20 104 23 11 1 24 12 6 8 8 7 7 5 8 8 4 1 2 4 1 2 4 1 1 2 4 1 1 1 2 4 1 1 1 1
Hackbart, Dale (DB), Wisconsin. 1960-61 Hackett, Joey (TE), Elon. 1987-88 Haddix, Michael (FB), Mississippi State. 1989-90 Haddl, John (QB), Kansas 1974-75 Haley, Darryl (T), Utah. 1988 Hall, Charlie (CB), Pittsburgh. 1971-76 Hall, Korey (FB), Boise State 2007-76 Hall, Korey (FB), Boise State 2007-76 Hall, Lamont (TE), Clemson. 1999 Hall, Mark (DE), Southwestern Louisiana 1989-90 Hall, Mark (DE), Southwestern Louisiana 1988-90 Hallstrom, Ron (G), Iowa. 1982-92 Hamilton, Ruffin (LB), Tulane 1994 Hampton, Dave (RB), Wyoming. 1969-71 Hanner, Dave (OT), Arkansas. 1952-64 Hanny, Frank (T), Indiana 1930 Hansen, Don (LB), Illinois 1976-77 Hansen, Hall (FB/E), Minnesota 1923 Hanson, Chris (P), Marshall. 1999 Harden, Derrick (WR), Eastern New Mexico 1987 Harden, Leon (S), Texas-El Paso. 1970 Harding, Roger (C), California 1949 Hardy, Kevin (DT), Notre Dame 1970 Hargrove, James (RB), Wake Forest 1987 Harrell, Graham (DB), Texas Tech 2012 Harrell, Justin (DT/DE), Tennessee 2007-08, 10 Harris, Al (CB), Texas A&M-Kingsville 2003-09 Harris, Bernardo (LB), North Carolina 1995-2001 Harris, Devaluan (RB), Troy 2012	14 20 32 22 13 83 84 14 10 5 5 33 160 2 2 20 1 1 1 3 8 6 6 1 4 4 4 4 4 4 1 4 4 7 1 6 6 1 7 1 7 1 7 1 7 1 7 1 7 1 7 1 7	Hobbins, Jim (G), Minnesota	3 8 1 5 42 103 2 66 46 4 11 29 104 6 20 104 23 11 1 24 12 6 80 75 84 12 47 12 48 48 48 48 48 48 48 48 48 48 48 48 48
Hackbart, Dale (DB), Wisconsin. 1960-61 Hackett, Joey (TE), Elon. 1987-88 Haddix, Michael (FB), Mississippi State. 1989-90 Hadd, John (QB), Kansas 1974-75 Haley, Darryl (T), Utah. 1988 Hall, Charlie (CB), Pittsburgh 1971-76 Hall, Korey (FB), Boise State 2007-10 Hall, Lamont (TE), Clemson. 1999 Hall, Mark (DE), Southwestern Louisiana 1989-90 Hall, Mark (DE), Southwestern Louisiana 1989-90 Hallstrom, Ron (G), Iowa. 1982-92 Hamilton, Ruffin (LB), Tulane 1984-94 Hampton, Dave (RB), Wyoming. 1969-71 Hanner, Dave (DT), Arkansas. 1952-64 Hanny, Frank (T), Indiana 1930 Hansen, Don (LB), Illinois 1976-77 Hansen, Hal (FB/E), Minnesota 1923 Hanson, Chris (P), Marshall. 1999 Harden, Derrick (WR), Eastern New Mexico 1987 Harden, Leon (S), Texas-El Paso. 1970 Harding, Roger (C), California 1949 Hardy, Kevin (DT), Notre Dame 1970 Hargrove, James (RB), Wake Forest 1987 Harrell, Graham (QB), Texas Tech. 2012 Harrell, Justin (DT/DE), Tennessee 2007-08, 10 Harris, Jaman (LB), Pacific 1975-77 Harris, Al (CB), Texas A&M-Kingsville 2003-09 Harris, Bernardo (LB), North Carolina 1995-2001 Harris, Duluan (RB), Troy 2014 Harris, Judke (B), Wisconsin. 1925-26	14 20 32 22 13 83 48 14 10 5 5 33 160 2 2 20 1 1 3 8 8 4 4 4 4 4 4 0 10 10 10 10 10 10 10 10 10 10 10 10 1	Hobbins, Jim (G), Minnesota	3 8 1 5 42 103 2 66 46 4 11 29 104 6 20 104 23 11 1 24 12 6 80 75 84 12 47 12 48 48 48 48 48 48 48 48 48 48 48 48 48
Hackbart, Dale (DB), Wisconsin. 1960-61 Hackett, Joey (TE), Elon. 1987-88 Haddix, Michael (FB), Mississippi State. 1989-90 Haddi, John (QB), Kansas. 1974-75 Haley, Darryl (T), Utah. 1988 Hall, Charlie (CB), Pittsburgh. 1971-76 Hall, Korey (FB), Boise State. 2007-10 Hall, Lamont (TE), Clemson. 1999 Hall, Mark (DE), Southwestern Louisiana. 1989-90 Hall, Mark (DE), Southwestern Louisiana. 1989-90 Hallstrom, Ron (G), Iowa. 1982-92 Hamilton, Ruffin (LB), Tulane. 1994 Hampton, Dave (RB), Wyoming. 1969-71 Hanner, Dave (DT), Arkansas. 1952-64 Hanny, Frank (T), Indiana. 1930 Hansen, Don (LB), Illinois. 1976-77 Hansen, Hal (FB/E), Minnesota. 1923 Hanson, Chris (P), Marshall. 1999 Harden, Derrick (WR), Eastern New Mexico. 1987 Harden, Leon (S), Texas-El Paso. 1970 Harding, Roger (C), California. 1949 Hardy, Kevin (DT), Notre Dame. 1970 Hargrove, James (RB), Wake Forest. 1987 Harrell, Justin (DT/DE), Tennessee. 2007-08, 10 Harrell, Willard (RB), Pacific. 1975-77 Harris, Al (CB), Texas A&M-Kingsville. 2003-09 Harris, Bernardo (LB), North Carolina. 1995-2001 Harris, Corey (WR/CB/KR), Vanderbilt. 1992-94 Harris, Jack (B), Wisconsin. 1925-26 Harris, Jack (B), Wisconsin. 1925-26 Harris, Jack (B), Wisconsin. 1995-90	14 20 32 22 13 83 48 14 10 162 5 5 33 160 1 1 3 8 6 6 14 4 4 4 0 10 11 11 13 7 4 4 4 10 10 10 10 10 10 10 10 10 10 10 10 10	Hobbins, Jim (G), Minnesota	3 8 1 5 42 103 2 66 4 4 11 29 104 6 20 104 23 11 1 24 24 47 12 48 24 48 24 48 25 46 46 47 47 47 48 48 48 48 48 48 48 48 48 48 48 48 48
Hackbart, Dale (DB), Wisconsin. 1960-61 Hackett, Joey (TE), Elon. 1987-88 Haddix, Michael (FB), Mississippi State. 1989-90 Haddl, John (QB), Kansas 1974-75 Haley, Darryl (T), Utah. 1988 Hall, Charlie (CB), Pittsburgh. 1971-76 Hall, Korey (FB), Boise State 2007-76 Hall, Korey (FB), Boise State 2007-76 Hall, Lamont (TE), Clemson. 1999 Hall, Mark (DE), Southwestern Louisiana 1988-90 Hall, Mark (DE), Southwestern Louisiana 1988-90 Hallstrom, Ron (G), Iowa. 1982-92 Hamilton, Ruffin (LB), Tulane 1994 Hampton, Dave (RB), Wyoming. 1969-71 Hanner, Dave (OT), Arkansas. 1952-64 Hanny, Frank (T), Indiana 1930 Hansen, Don (LB), Illinois 1976-77 Hansen, Hal (FBE), Minnesota 1923 Hanson, Chris (P), Marshall. 1999 Harden, Derrick (WR), Eastern New Mexico 1987 Harden, Leon (S), Texas-El Paso. 1970 Harding, Roger (C), California 1949 Hardy, Kevin (DT), Notre Dame 1970 Hargrove, James (RB), Wake Forest 1987 Harrell, Justin (DT/DE), Tennessee 2007-08, 10 Harris, Al (CB), Texas A&M-Kingsville 2003-09 Harris, Bernardo (LB), North Carolina 1995-2001 Harris, Dackie (TE), Northeast Louisiana 1990-93 Harris, Jackie (TE), Northeast Louisiana 1990-98 Harris, Jackie (TE), Northeast Louisiana 1990-98 Harris, Jackie (TE), Northeast Louisiana 1990-98 Harris, Leotis (G), Arkansas. 1978-83	14 20 32 22 13 83 84 14 10 5 5 33 160 2 2 20 1 1 3 8 6 6 14 4 14 10 2 1 3 3 7 4 8 1 4 8 1 6 1 1 1 1 1 1 1 1 1 1 1 1 1 1 1 1 1	Hobbins, Jim (G), Minnesota	3 8 1 5 42 103 2 66 4 4 11 29 104 6 20 104 23 11 1 24 24 80 75 84 24 47 12 48 48 48 48 48 49 49 49 49 49 49 49 49 49 49 49 49 49
Hackbart, Dale (DB), Wisconsin. 1960-61 Hackett, Joey (TE), Elon. 1987-88 Haddix, Michael (FB), Mississippi State. 1989-90 Hadd, John (QB), Kansas. 1974-75 Haley, Darryl (T), Utah. 1988 Hall, Charlie (CB), Pittsburgh 1971-76 Hall, Korey (FB), Boise State 2007-10 Hall, Lamont (TE), Clemson. 1999 Hall, Mark (DE), Southwestern Louisiana 1989-90 Hall, Mark (DE), Southwestern Louisiana 1989-90 Hallstrom, Ron (G), Iowa. 1982-92 Hamilton, Ruffin (LB), Tulane 1984-94 Hampton, Dave (RB), Wyoming. 1969-71 Hanner, Dave (DT), Arkansas. 1952-64 Hanny, Frank (T), Indiana 1930 Hansen, Don (LB), Illinois 1976-77 Hansen, Hal (FB/E), Minnesota 1923 Hanson, Chris (P), Marshall. 1999 Harden, Derrick (WR), Eastern New Mexico 1987 Harden, Leon (S), Texas-El Paso. 1970 Hardring, Roger (C), California 1949 Hardy, Kevin (DT), Notre Dame 1970 Hargrove, James (RB), Wake Forest 1987 Harrell, Graham (QB), Texas Tech. 2012 Harrell, Justin (DT/DE), Tennessee 2007-08, 10 Harris, Bernardo (LB), North Carolina 1995-2001 Harris, Gorey (WR/CB/KR), Vanderbilt 1992-94 Harris, Duluan (RB), Troy 2013-1847; Jackie (TE), Northeast Louisiana 1990-93 Harris, Bernardo (RB), Krasas. 1998-93 Harris, Leotis (G), Arkansas. 1978-83 Harris, Raymont (RB), Ohio State 1998	14 20 32 22 13 83 48 14 10 162 5 5 33 160 1 1 3 8 6 6 14 4 4 4 0 10 11 11 13 7 4 4 4 10 10 10 10 10 10 10 10 10 10 10 10 10	Hobbins, Jim (G), Minnesota	3 8 1 5 42 103 2 66 4 4 11 29 104 6 20 104 23 11 1 24 24 47 12 48 24 48 24 48 25 46 46 47 47 47 48 48 48 48 48 48 48 48 48 48 48 48 48
Hackbart, Dale (DB), Wisconsin. 1960-61 Hackett, Joey (TE), Elon. 1987-88 Haddix, Michael (FB), Mississippi State. 1989-90 Haddl, John (QB), Kansas 1974-75 Haley, Darryl (T), Utah. 1988 Hall, Charlie (CB), Pittsburgh. 1971-76 Hall, Korey (FB), Boise State 2007-76 Hall, Korey (FB), Boise State 2007-76 Hall, Lamont (TE), Clemson. 1999 Hall, Mark (DE), Southwestern Louisiana 1988-90 Hall, Mark (DE), Southwestern Louisiana 1988-90 Hallstrom, Ron (G), Iowa. 1982-92 Hamilton, Ruffin (LB), Tulane 1994 Hampton, Dave (RB), Wyoming. 1969-71 Hanner, Dave (OT), Arkansas. 1952-64 Hanny, Frank (T), Indiana 1930 Hansen, Don (LB), Illinois 1976-77 Hansen, Hal (FBE), Minnesota 1923 Hanson, Chris (P), Marshall. 1999 Harden, Derrick (WR), Eastern New Mexico 1987 Harden, Leon (S), Texas-El Paso. 1970 Harding, Roger (C), California 1949 Hardy, Kevin (DT), Notre Dame 1970 Hargrove, James (RB), Wake Forest 1987 Harrell, Justin (DT/DE), Tennessee 2007-08, 10 Harris, Al (CB), Texas A&M-Kingsville 2003-09 Harris, Bernardo (LB), North Carolina 1995-2001 Harris, Dackie (TE), Northeast Louisiana 1990-93 Harris, Jackie (TE), Northeast Louisiana 1990-98 Harris, Jackie (TE), Northeast Louisiana 1990-98 Harris, Jackie (TE), Northeast Louisiana 1990-98 Harris, Leotis (G), Arkansas. 1978-83	14 20 32 22 13 83 84 14 10 5 5 33 160 2 2 20 1 1 3 8 6 6 14 4 14 10 2 1 3 3 7 4 8 1 4 8 1 6 1 1 1 1 1 1 1 1 1 1 1 1 1 1 1 1 1	Hobbins, Jim (G), Minnesota	3 8 1 5 42 103 2 66 4 4 11 29 104 6 20 104 23 11 1 24 24 80 75 84 24 47 12 48 48 48 48 48 49 49 49 49 49 49 49 49 49 49 49 49 49
Hackbart, Dale (DB), Wisconsin. 1960-61 Hackett, Joey (TE), Elon. 1987-88 Haddix, Michael (FB), Mississippi State. 1989-90 Haddi, John (QB), Kansas. 1974-75 Haley, Darryl (T), Utah. 1988 Hall, Charlie (CB), Pittsburgh. 1971-76 Hall, Korey (FB), Boise State. 2007-10 Hall, Lamont (TE), Clemson. 1999 Hall, Mark (DE), Southwestern Louisiana. 1989-90 Hall, Mark (DE), Southwestern Louisiana. 1989-90 Hall, Strom, Ron (G), Iowa. 1982-92 Hamilton, Ruffin (LB), Tulane. 1994 Hampton, Dave (RB), Wyoming. 1969-71 Hanner, Dave (DT), Arkansas. 1952-64 Hanny, Frank (T), Indiana. 1930 Hansen, Don (LB), Illinois. 1976-77 Hansen, Hal (FB/E), Minnesota. 1923 Harden, Derrick (WR), Eastern New Mexico. 1987 Harden, Derrick (WR), Eastern New Mexico. 1987 Harden, Leon (S), Texas-El Paso. 1970 Harding, Roger (C), California. 1949 Hardy, Kevin (DT), Notre Dame. 1970 Hargrove, James (RB), Wake Forest. 1987 Harrell, Justin (DT/DE), Tennessee. 2007-08, 10 Harrell, Justin (DT/DE), Tennessee. 2007-08, 10 Harrell, Willard (RB), Pacific. 1975-77 Harris, A (CB), Texas A&M-Kingsville. 2003-09 Harris, Bernardo (LB), North Carolina. 1995-2001 Harris, Corey (WR/CB/KR), Vanderbilt. 1992-94 Harris, Juduan (RB), Troy. 2012 Harris, Jackie (TE), Northeast Louisiana. 1990-93 Harris, Raymont (RB), Ohio State. 1988-90	14 20 32 22 13 83 48 14 10 162 5 5 33 160 1 1 1 3 8 6 6 14 4 4 4 0 102 113 113 113 114 115 115 115 115 115 115 115 115 115	Hobbins, Jim (G), Minnesota	3 8 1 5 42 103 2 6 6 4 4 11 1 20 104 6 20 104 23 11 1 24 24 85 6 3 2 2 2 4 2 4 2 4 2 4 2 4 7 5 8 8 8 8 8 8 8 8 8 8 8 8 8 8 8 8 8 8
Hackbart, Dale (DB), Wisconsin. 1960-61 Hackett, Joey (TE), Elon. 1987-88 Haddix, Michael (FB), Mississippi State. 1989-90 Hadl, John (DB), Kansas 1974-75 Haley, Darryl (T), Utah. 1988 Hall, Charlie (CB), Pittsburgh. 1971-76 Hall, Korey (FB), Boise State 2007-76 Hall, Korey (FB), Boise State 2007-76 Hall, Lamont (TE), Clemson. 1999 Hall, Mark (DE), Southwestern Louisiana 1988-90 Hallstrom, Ron (G), Iowa. 1982-92 Hamilton, Ruffin (LB), Tulane 1994 Hampton, Dave (RB), Wyoming. 1969-71 Hanner, Dave (OT), Arkansas. 1952-64 Hanny, Frank (T), Indiana 1930 Hansen, Don (LB), Illinois 1976-77 Hansen, Hal (FBE), Minnesota 1923 Hanson, Chris (P), Marshall. 1999 Harden, Derrick (WR), Eastern New Mexico 1987 Harding, Roger (C), California 1949 Hardy, Kevin (DT), Notre Dame 1970 Hardring, Roger (C), California 1947 Harryore, James (RB), Wake Forest 1987 Harrell, Justin (DT/DE), Tennessee 2007-08, 108 Harris, Almar (CB), Texas Tech 2013 Harris, Bernardo (LB), North Carolina 1995-201 Harris, Bernardo (LB), North Carolina 1995-204 Harris, Jackie (TE), Northeast Louisiana 1990-93 Harris, Dackie (TE), Northeast Louisiana 1990-93 Harris, Leotis (G), Arkansas. 1978-83 Harris, Raymont (RB), Ohio State 1998 Harris, William (TE), Bishop 1990	14 20 32 22 13 83 84 14 10 5 5 33 160 2 2 20 1 1 1 3 8 6 6 14 12 4 4 10 10 11 13 7 4 7 4 7 8 7 8 7 8 7 8 8 7 8 8 8 8 8 8	Hobbins, Jim (G), Minnesota	3 8 1 5 42 103 2 66 4 4 11 29 104 6 20 104 23 11 1 24 12 4 12 4 12 4 12 4 12 4 12
Hackbart, Dale (DB), Wisconsin. 1960-61 Hackett, Joey (TE), Elon. 1987-88 Haddix, Michael (FB), Mississippi State. 1989-90 Haddl, John (QB), Kansas. 1974-75 Haley, Darryl (T), Utah. 1988 Hall, Charlie (CB), Pittsburgh 1971-76 Hall, Korey (FB), Boise State 2007-10 Hall, Lamont (TE), Clemson. 1999 Hall, Mark (DE), Southwestern Louisiana 1989-90 Hall, Mark (DE), Southwestern Louisiana 1989-90 Hallstrom, Ron (G), Iowa. 1982-92 Hamiltton, Ruffin (LB), Tulane 1994 Hampton, Dave (RB), Wyoming. 1969-71 Hanner, Dave (DT), Arkansas. 1952-64 Hanny, Frank (T), Indiana 1930 Hansen, Don (LB), Illinois 1976-77 Hansen, Hal (FB/E), Minnesota 1923 Hanson, Chris (P), Marshall. 1999 Harden, Derrick (WR), Eastern New Mexico 1987 Harden, Leon (S), Texas-El Paso. 1970 Harding, Roger (C), California 1949 Hardy, Kevin (DT), Notre Dame 1970 Hargrove, James (RB), Wake Forest 1987 Harrell, Grahm (QB), Texas Tech 2012 Harrell, Justin (DT/DE), Tennessee 2007-08, 10 Harrell, Justin (DT/DE), Tennessee 2007-08, 10 Harris, Dulcan (RB), Troy 2012 Harris, Bernardo (LB), North Carolina 1995-201 Harris, Jack (B), Wisconsin 1925-26 Harris, Jackie (TE), Northeast Louisiana 1990-93 Harris, Leotis (G), Arkansas. 1978-83 Harris, Leotis (G), Arkansas. 1978-83 Harris, Leotis (G), Arkansas. 1986-90 Harris, William (TE), Bishop 1990 Harrison, Anthony (DB), Georgia Tech 1987	14 20 32 22 13 83 48 14 10 5 33 160 2 2 20 1 1 1 3 8 8 6 6 14 4 4 4 4 4 0 10 11 11 10 10 10 10 10 10 10 10 10 1	Hobbins, Jim (G), Minnesota	3 8 1 5 42 103 2 66 4 4 11 104 6 20 104 6 20 104 6 80 75 84 12 42 47 12 48 48 48 48 48 48 48 48 48 48 48 48 48
Hackbart, Dale (DB), Wisconsin. 1960-61 Hackett, Joey (TE), Elon. 1987-88 Haddix, Michael (FB), Mississippi State. 1989-90 Haddl, John (QB), Kansas 1974-75 Haley, Darryl (T), Utah 1988-81 Hall, Charlie (CB), Pittsburgh. 1971-76 Hall, Korey (FB), Boise State 2007-10 Hall, Lamont (TE), Clemson. 1999 Hall, Mark (DE), Southwestern Louisiana 1988-90 Hall, Mark (DE), Southwestern Louisiana 1988-92 Hamilton, Ruffin (LB), Tulane 1994 Hampton, Dave (RB), Wyoming. 1968-71 Hanner, Dave (DT), Arkansas. 1952-64 Hanny, Frank (T), Indiana 1930 Hansen, Don (LB), Illinois 1976-77 Hansen, Hal (FB/E), Minnesota 1923 Hanson, Chris (P), Marshall. 1999 Harden, Leon (S), Texas-El Paso. 1970 Harding, Roger (C), California 1944 Hardy, Kevin (DT), Notre Dame 1970 Hardy, Kevin (DT), Notre Dame 1970 Hardrell, Ustin (DT), Notre Dame 1976 Harrell, Justin (DT)DE), Tennessee 2007-08, 10 Harrell, Willard (RB), Pacáfic 1975-77 Harris, Al (CB), Texas A&M-Kingsville 2003-09 Harris, Bernardo (LB), North Carolina 1995-201 Harris, DuJuan (RB), Troy 2012 Harris, Jack (B), Wisconsin 1990-93 Harris, Leotis (G), Arkansas. 1978-83 Harris, Tim (LB), Memphis 1986-90 Harris, Milliam (TE), Bishop 1990 Harris, Doulugn, Arthony (DB), Georgia Tech 1984 Harris, Doulugn (RB), Troy 2014 Harris, Milliam (TE), Bishop 1990 Harris, One (DB), Texas-Arlington 1964-71 Harri, Doug (DB), Texas-Arlington 1964-71	14 20 32 22 13 83 48 14 10 162 5 5 33 160 0 1 1 2 2 20 1 1 3 8 8 6 6 14 4 4 0 10 11 11 11 11 11 11 11 11 11 11 11 1	Hobbins, Jim (G), Minnesota	3 8 1 5 42 103 2 66 4 4 11 29 104 6 20 104 23 11 1 24 48 12 47 12 48 48 5 6 6 3 2 4 4 11 12 4 4 4 11 12 4 4 4 4 4 4 4 4
Hackbart, Dale (DB), Wisconsin. 1960-61 Hackett, Joey (TE), Elon. 1987-88 Haddix, Michael (FB), Mississippi State. 1989-90 Haddl, John (QB), Kansas. 1974-75 Haley, Darryl (T), Utah. 1988 Hall, Charlie (CB), Pittsburgh 1971-76 Hall, Korey (FB), Boise State 2007-10 Hall, Lamont (TE), Clemson. 1999 Hall, Mark (DE), Southwestern Louisiana 1989-90 Hall, Mark (DE), Southwestern Louisiana 1989-90 Hallstrom, Ron (G), Iowa. 1982-92 Hamiltton, Ruffin (LB), Tulane 1994 Hampton, Dave (RB), Wyoming. 1969-71 Hanner, Dave (DT), Arkansas. 1952-64 Hanny, Frank (T), Indiana 1930 Hansen, Don (LB), Illinois 1976-77 Hansen, Hal (FB/E), Minnesota 1923 Hanson, Chris (P), Marshall. 1999 Harden, Derrick (WR), Eastern New Mexico 1987 Harden, Leon (S), Texas-El Paso. 1970 Harding, Roger (C), California 1949 Hardy, Kevin (DT), Notre Dame 1970 Hargrove, James (RB), Wake Forest 1987 Harrell, Grahm (QB), Texas Tech 2012 Harrell, Justin (DT/DE), Tennessee 2007-08, 10 Harrell, Justin (DT/DE), Tennessee 2007-08, 10 Harris, Dulcan (RB), Troy 2012 Harris, Bernardo (LB), North Carolina 1995-201 Harris, Jack (B), Wisconsin 1925-26 Harris, Jackie (TE), Northeast Louisiana 1990-93 Harris, Leotis (G), Arkansas. 1978-83 Harris, Leotis (G), Arkansas. 1978-83 Harris, Leotis (G), Arkansas. 1986-90 Harris, William (TE), Bishop 1990 Harrison, Anthony (DB), Georgia Tech 1987	14 20 32 22 13 83 48 14 10 5 33 160 2 2 20 1 1 1 3 8 8 6 6 14 4 4 4 4 4 0 10 11 11 10 10 10 10 10 10 10 10 10 1	Hobbins, Jim (G), Minnesota	3 8 1 5 42 103 2 66 4 4 11 29 104 6 20 104 23 11 1 24 48 12 47 12 48 48 5 6 6 3 2 4 4 11 12 4 4 4 11 12 4 4 4 4 4 4 4 4

AUFERTHEEZ (CONTRIBUTED I)	ta itte
Ilkin, Tunch (T), Indiana State	1993 1
Iman, Ken (C), Southeast Missouri State	1960-63 54
Ingalls, Bob (C/LB), Michigan	1942 10
Ingram, Mark (WR), Michigan State	
Isbell, Cecil (B), Purdue	1938-42 54
Ivery, Eddie Lee (RB), Georgia Tech	1979-86 72
J	1000 00 100
Jacke, Chris (K), Texas-El Paso Jackson, Alcender (G), Louisiana State	1989-96 126
Jackson, Brandon (RB), Nebraska	2007-10 52
Jackson, Chris (WR), Washington State Jackson, Grady (DT), Knoxville	
Jackson, James (RB), Miami (Fla.)	
Jackson, Johnnie (S), Houston	
Jackson, Keith (TE), Oklahoma	
Jacobs, Allen (HB), Utah	1965 14
Jacobs, Jack (B), Oklahoma	
Jakes, Van (CB), Kent State	1989 16
James, Claudis (WR), Jackson State Janet, Ernie (G), Washington	
Jankowski, Ed (B), Wisconsin	1937-41 50
Jansante, Val (E), Duquesne	
Jay, Craig (TE), Mount Senario Jefferson, John (WR), Arizona State	
Jefferson, Norman (DB), Louisiana State	1987-88 14
Jenison, Ray (T), South Dakota State Jenke, Noel (LB), Minnesota	
Jenkins, Billy (S), Howard	2001 6
Jenkins, Cullen (DT/DE), Central Michigan Jennings, Greg (WR), Western Michigan	
Jennings, Jim (E), Missouri	
Jennings, M.D. (S), Arkansas State	
Jensen, Greg (G), No College	
Jervey, Travis (RB), The Citadel	1995-98 56
Jeter, Bob (DB), Iowa	1963-70 107
Johnson, Charles (DT), Maryland	
Johnson, Danny (LB), Tennessee State Johnson, Ezra (DE), Morris Brown	1978 3
Johnson, Glenn (T), Arizona State	
Johnson, Howard (G/LB), Georgia	1940-41 22
Johnson, Joe (HB), Boston College Johnson, Joe (DE), Louisville	1954-58 53
Johnson, Kenneth (DB), Mississippi State	1987 12
Johnson, KeShon (CB), Arizona	1994, 97 7
Johnson, Marvin (DB), San Jose State	1952-53 12
Johnson, Quinn (FB), Louisiana State Johnson, Randy (QB), Texas A&I	
Johnson, Reggie (TE), Florida State	
Johnson, Sammy (RB), North Carolina Johnson, Tom (DT), Michigan	
Johnston, Chester (B), Marquette	
Jolly, Mike (S), Michigan	1980, 82-83 35
Jolly, Johnny (DT/DE), Texas A&M Jones, Bob (G), Indiana	
Jones, Boyd (T), Texas Southern	1984 2
Jones, Brad (LB), Colorado	
Jones, Calvin (RB), Nebraska	1996 1
Jones, Daryll (DB), Georgia	1984-85 24
Jones, James (WR), San Jose State	2007-12 90
Jones, Ron (TE), Texas-El Paso	1969 6
Jones, Sean (DE), Northeastern	1994-96 47
Jones, Terry (NT), Alabama	1978-84 85
Jones, Tom (G), Bucknell	
Jordan, Henry (DT), Virginia	1959-69 139
Jordan, Kenneth (LB), Tuskegee	
Josue, Steve (LB), Carson-Newman	2004 4
Joyner, Seth (LB), Texas-El Paso Jue, Bhawoh (CB/S), Penn State	
Jurkovic, John (NT), Eastern Illinois	

K

K	
Kahler, Bob (B), Nebraska	9
Kahler, Royal (T), Nebraska1942	7
Kampman, Aaron (DE/LB), Iowa 2002-09 11	
	20
Katalinas, Leo (T), Catholic Univ	8
	1
	23
Kekeris, Jim (T), Missouri	5
	20
	2
	3
Kemp, Perry (WR), California (Pa.) 1988-91	6
Kercher, Bob (DE), Georgetown	2
	8
	31
Kiel, Blair (QB), Notre Dame	8
Kight, Kelvin (WR/KR), Florida2004	1
Kilbourne, Warren (T), Minnesota	4
Kimball, Bobby (WR), Oklahoma1979-80	8
Kimmel, J.D. (DT), Houston	2
	24
	2
King, David (DB), Auburn	3
King, Don (DT), Kentucky	6
King, Don (DB), Southern Methodist	1
Kirby, Jack (B), Southern California	6 19
Kitts, Jim (FB), Ferrum1998	2
Klaus, Fee (C), No College	4
	6
Kliebhan, Adolph (B), No College	1
	90
Knapp, Lindsay (G), Notre Dame1996	9
	8
	25
Koart, Matt (DE), Southern California	6
Koch, Greg (T), Arkansas	
	3
Konopasek, Ed (T), Ball State	3
	4
Kostelnik, Ron (T), Cincinnati	
	16
Kovatch, John (E), Notre Dame	3
Kowalkowski, Bob (G), Virginia	4
Kramer, Jerry (G), Idaho	
	39
Kranz, Kenneth (B), Milwaukee Teachers 1949	7
	51 9
Krause, Ryan (TE), Nebraska-Omaha	5
	21
Kuechenberg, Rudy (LB), Indiana	6
	92
	20
Kuusisto, Bill (G), Minnesota1941-46	54
1	
La Dought, Mott (DE) Overen	4
LaBounty, Matt (DE), Oregon	1
Lally, Bob (LB), Cornell	2
Lambeau Farl "Curly" (B) Notre Dame 1921-29	7
	2
Landers, Walt (FB), Clark1978-79	3
Landata Coop (D) Touron Ctata 1000 1	6
	U
	11
Lane, MacArthur (RB), Utah State	l1 i9
Lane, MacArthur (RB), Utah State 1972-74 Lang, T.J. (G/T), Eastern Michigan 2009-12 Lankas, Jim (FB), St. Mary's (Calif.) 1943	11 59 3
Lane, MacArthur (RB), Utah State 1972-74 Lang, T.J. (G/T), Eastern Michigan 2009-12 Lankas, Jim (FB), St. Mary's (Calif.) 1943 Lansanah, Danny (LB), Connecticut 2008	11 59 3 5
Lane, MacArthur (RB), Utah State 1972-74 Lang, T.J. (G/T), Eastern Michigan 2009-12 Lankas, Jim (FB), St. Mary's (Calif.) 1943 Lansanah, Danny (LB), Connecticut 2008 Larson, Bill (TE), Colorado State 1980	11 59 3 5
Lane, MacArthur (RB), Utah State 1972-74 Lang, T.J. (G/T), Eastern Michigan 2009-12 Lankas, Jim (FB), St. Mary's (Callif) 1943 Lansanah, Danny (LB), Connecticut 2008 Larson, Bill (TE), Colorado State 1980 Larson, Fred (C), Notre Dame 1925	11 3 5 9 3
Lane, MacArthur (RB), Utah State 1972-74 Lang, T.J. (G/T), Eastern Michigan 2009-12 Lankas, Jim (FB), St. Mary's (Calif.) 1943 Lansanah, Danny (LB), Connecticut 2008 Larson, Bill (TE), Colorado State 1980 Larson, Fred (C), Notre Dame 1925 Larson, Kurt (LB), Michigan State 1991	11 59 3 5 9
Lane, MacArthur (RB), Utah State 1972-74 Lang, T.J. (G/T), Eastern Michigan 2009-12 Lankas, Jim (FB), St. Mary's (Calif.) 1943 Lansanah, Danny (LB), Connecticut 2008 Larson, Bill (TE), Colorado State 1980 Larson, Fred (C), Notre Dame 1925 Larson, Kurt (LB), Michigan State 1991 Laslavic, Jim (LB), Penn State 1982	11 3 5 9 3
Lane, MacArthur (RB), Utah State 1972-74 Lang, T.J. (G/T), Eastern Michigan 2009-12 Lankas, Jim (FB), St. Mary's (Calif.) 1943 Lansanah, Danny (LB), Connecticut 2008 Larson, Bill (TE), Colorado State 1980 Larson, Fred (C), Notre Dame 1925 Larson, Kurt (LB), Michigan State 1991 Laslavic, Jim (LB), Penn State 1982 Lathrop, Kit (DT), Arizona State 1979-80	11 59 3 5 9 3 3
Lane, MacArthur (RB), Utah State 1972-74 Lang, T.J. (Grf), Eastern Michigan 2009-12 Lankas, Jim (FB), St. Mary's (Calif, 1943 Lansanah, Danny (LB), Connecticut 2008 Larson, Bill (TE), Colorado State 1980 Larson, Fred (C), Notre Dame 1925 Larson, Kurt (LB), Michigan State 1991 Laslavic, Jim (LB), Penn State 1982 Lattmop, Kit (DT), Arizona State 1979-80 Lattimore, Jamari (LB), Middle Tennessee State 2011-12 Lauer, Dutch (E), Detroit 1922	11 59 3 5 9 3 13 8 7 23 2
Lane, MacArthur (RB), Utah State 1972-74 Lang, T.J. (G/T), Eastern Michigan 2009-12 Lankas, Jim (FB), St. Mary's (Calif.) 1943 Lansanah, Danny (LB), Connecticut 2008 Larson, Bill (TE), Colorado State 1980 Larson, Fred (C), Notre Dame 1925 Larson, Kurt (LB), Michigan State 1991 Laslavic, Jim (LB), Penn State 1991 Laslavic, Jim (LB), Penn State 1979-80 Lattimore, Jamari (LB), Middle Tennessee State 2011-12 Lauer, Dutch (E), Detroit 1922 Lauer, Larry (C), Alabama 1956-57	11 59 3 5 9 3 13 8 7 23 2
Lane, MacArthur (RB), Utah State 1972-74 Lang, T.J. (G/T), Eastern Michigan 2009-12 Lankas, Jim (FB), St. Mary's (Calif.) 1943 Lansanah, Danny (LB), Connecticut 2008 Larson, Bill (TE), Colorado State 1980 Larson, Fred (C), Notre Dame 1925 Larson, Kurt (LB), Michigan State 1991 Laslavic, Jim (LB), Penn State 1991 Laslavic, Jim (LB), Penn State 1979-80 Lattimore, Jamari (LB), Middle Tennessee State 2011-12 Lauer, Dutch (E), Detroit 1922 Lauer, Larry (C), Alabama 1956-57	11 59 3 5 9 3 13 8 7 23 2

Laws, Joe (B), Iowa	120	Mason, Joel (E), Western Michigan1942-45	41
Leach, Vonta (FB), East Carolina 2004-06	23	Mason, Larry (RB), Troy State1988	15
Leake, John (LB), Clemson	3	Massey, Carlton (DE), Texas 1957-58	14
Leaper, Wes (E), Wisconsin	2	Masters, Norm (T), Michigan State 1957-64	
Lee, Bill (T), Alabama	53	Masthay, Tim (P), Kentucky	48
Lee, Charles (WR), Central Florida 2000-01	22	Mataele, Stan (NT), Arizona1987	2
Lee, Donald (TE), Mississippi State 2005-10	92	Mathys, Charlie (B), Indiana	47
Lee, James (DT), Oregon State	9	Matson, Pat (G), Oregon	14
Lee, Mark (CB), Washington 1980-90	157	Matthews, Al (DB), Texas A&I 1970-75	84
Lee, Pat (CB), Auburn			
	32	Matthews, Aubrey (WR), Delta State 1988-89	20
Lee, ReShard (RB), Middle Tennessee State 2005	7	Matthews, Clay (LB), Southern California 2009-12	58
Leigh, Charlie (RB), No College	10	Mattos, Harry (B), St. Mary's (Calif.)1936	2
			3
Leiker, Tony (DE), Stanford	. 1	Matuszak, Marv (LB), Tulsa1958	
LeJeune, Walt (G), Heidelberg	19	Mayer, Frank (G), Notre Dame1927	10
Lenon, Paris (LB), Richmond 2002-05	64	Mayes, Derrick (WR), Notre Dame 1996-98	29
Leopold, Bobby (LB), Notre Dame	12	Mays, Kivuusama (LB), North Carolina 1999	3
Lester, Darrell (C), Texas Christian 1937-38	16	McAuliffe, Jack (HB), Beloit1926	8
Letlow, Russ (G), San Francisco 1936-42, 46	71	McBride, Ron (RB), Missouri	1
			61
Levens, Dorsey (RB), Georgia Tech 1994-2001		McBride, Tod (CB/S), UCLA 1999-2002	
Lewellen, Verne (B), Nebraska	102	McCaffrey, Bob (C), Southern California 1975	11
Lewis, Cliff (LB), Southern Mississippi 1981-84	57	McCarren, Larry (C), Illinois 1973-84	162
Lewis, Gary (TE), Texas-Arlington	44	McCaslin, Eugene (LB), Florida	1
Lewis, Mark (TE), Texas A&M 1985-87	18	McCloughan, Dave (CB), Colorado1992	5
Lewis, Mike (NT), Arkansas A&M	10	McConkey, Phil (WR), Navy	4
Lewis, Ron (WR), Florida State 1992-94	21	McCoy, Mike C. (DB), Colorado	
Lewis, Tim (CB), Pittsburgh	51	McCoy, Mike P. (DT), Notre Dame 1970-76	94
Lidberg, Carl (FB), Minnesota 1926, 29-30	26	McCrary, Hurdis (B), Georgia	52
Little, Earl (S), Miami (Fla.)	4	McDonald, Dustin (G), Indiana1935	1
Lipscomb, Paul (T), Tennessee 1945-49	57	McDougal, Bob (B), Miami (Fla.)1947	1
Livingston, Dale (K), Western Michigan 1970	14	McDowell, John (G), St. John's (Minn.) 1964	12
Lofton, James (WR), Stanford1978-86		McElmurry, Blaine (S), Montana	1
Logan, David (NT), Pittsburgh1987	2	McGarrahan, Scott (S), New Mexico 1998-2000	44
Logan, Dick (G), Ohio State	19	McGarry, John (G), St. Joseph's (Ind.) 1987	2
Lollar, Slick (FB), Samford	3	McGaw, Walter (G), Beloit	1
London, Antonio (LB), Alabama	1	McGeary, Clarence (DT), North Dakota State 1950	12
Long, Bob (WR), Wichita	35	McGee, Buford (FB), Mississippi1992	4
Longwell, Ryan (K), California1997-2005	1///	McGee, Max (E), Tulane	148
Loomis, Ace (B), La Crosse St. Teachers 1951-53	33	McGeorge, Rich (TE), Elon 1970-78	116
Losch, Jack (HB), Miami (Fla.)	12	McGill, Lenny (CB), Arizona State 1994-95	21
Lucas, Chad (WR), Alabama State2005	1	McGrew, Sylvester (DE), Tulane	3
Luchey, Nick (FB), Miami (Fla.) 2003-04	27	McGruder, Michael (CB), Kent State	2
Lucky, Bill (DT), Baylor	12	McGuire, Gene (C), Notre Dame	8
Lueck, Bill (G), Arizona	90	McHan, Lamar (QB), Arkansas 1959-60	24
Luhn, Nolan (E), Tulsa	56	McHugh, Sean (TE), Penn State	1
Luke, Steve (DB), Ohio State	90	McIlhenny, Don (HB), Southern Methodist 1957-59	36
Lumpkin, Kregg (RB), Georgia	2	McIntyre, Guy (G), Georgia	10
	4	McJulien, Paul (P), Jackson State	25
Lusteg, Booth (K), Connecticut			
Lyle, Dewey (E), Minnesota	11	McKay, Roy (B), Texas	35
Lyman, Del (T), UCLA	5	McKenzie, Keith (DE/LB), Ball State1996-99, 2002	62
Lyon, Billy (DT/DE), Marshall 1998-2002	59	McKenzie, Mike (CB), Memphis 1999-2004	70
Lyon, Dilly (D1/DL), Warshall	00		
NЛ		McKenzie, Raleigh (G), Tennessee 1999-2000	19
M		McLaughlin, Joe (LB), Massachusetts1979	3
Maas, Bill (NT), Pittsburgh	14	McLaughlin, Lee (G), Virginia	8
Mack, Red (WR), Notre Dame	8	McLean, Orlo (B), No College1921	3
MacLeod, Tom (LB), Minnesota	10	McLeod, Mike (DB), Montana State 1984-85	20
Maddox, George (T), Kansas State 1935	1	McMahon, Jim (QB), Brigham Young 1995-96	6
		McMath, Herb (DT), Morningside	8
Majkowski, Don (QB), Virginia 1987-92	68		
Malancon, Rydell (LB), Louisiana State1987	3	McMichael, Steve (DT), Texas1994	16
Malone, Alfred (DT), Troy	4	McMillan, Ernie (T), Illinois	12
Malone, Grover (B), Notre Dame	6	McMillian, Jerron (S), Maine	16
Mandarich, Tony (T), Michigan State 1989-91	45	McNabb, Dexter (FB), Florida 1992-93	32
Mandeville, Chris (DB), California-Davis 1987-88	6	McNally (Blood), Johnny (B), St. John's . 1929-33, 35-36	75
Manley, Leon (G), Oklahoma 1950-51	24	McPherson, Forrest (T), Nebraska 1943-45	14
Mann, Bob (E), Michigan1950-54	38	Meade, Mike (FB), Penn State	18
Mann, Erroll (K), North Dakota	2	Mealey, Rondell (RB), Louisiana State 2001-02	14
Manning, Brian (WR), Stanford	3	Meilinger, Steve (E), Kentucky1958, 60	24
			1
Manning, Roy (LB), Michigan	15	Melka, James (LB), Wisconsin	
Manning, Terrell (LB), North Carolina State 2012	5	Mendoza, Ruben (G), Wayne State	6
Mansfield, Von (DB), Wisconsin	3	Mercein, Chuck (RB), Yale	22
		Mercer, Mike (K), Northern Arizona1968-69	16
Manuel, Marquand (S), Florida	16		
Marcol, Chester (K), Hillsdale 1972-80	102	Merling, Phillip (DE), Clemson	3
Marks, Larry (B), Indiana1928	11	Merrill, Casey (DE), California-Davis 1979-83	59
		Merrill, Mark (LB), Minnesota	4
Marshall, Rich (DT), Stephen F. Austin	14		
Marshall, Torrance (LB/FB), Oklahoma 2001-04	51	Merriweather, Mike (LB), Pacific	*2
Martell, Herman (E), No College	1	*—Merriweather played in only two 1993 playoff gal	mes
Martin, Charles (DE), Livingston		Mestnik, Frank (FB), Marquette	11
	48		
Martin, David (TE), Tennessee	70	Metcalf, Eric (RB/KR), Texas	1
Martin, Derrick (S), Wyoming 2009-10	19	Meyer, Jim (T), Illinois State	2
Martin, Ingle (QB), Furman	1	Michaels, Lou (K), Kentucky	10
Martin, Ruvell (WR), Saginaw Valley State 2006-08	41	Michaels, Walt (G), Washington & Lee 1951	12
Martinkovic, John (DE), Xavier 1951-56	72	Michalske, Mike (G), Penn State 1929-35, 37	95
Maryland, Russell (DT), Miami (Fla.)2000	16	Michels, John (T), Southern California 1996-97	24
Mason, Dave (DB), Nebraska1974	12	Mickens, Terry (WR), Florida A&M 1994-97	47

Middleton, Terdell (RB), Memphis State 1977-81	71	Norton, Rick (QB), Kentucky	1
Midler, Lou (DE), Minnesota	7	Nussbaumer, Bob (B), Michigan	
Mihajlovich, Lou (DE), Indiana	3	Nuzum, Rick (C), Kentucky	
Milan, Don (QB), Cal Poly-San Luis Obispo 1975	7	Nwokorie, Chukie (DE), Purdue2003 14	4
Millard, Keith (DE), Washington State1992	2	Nystrom, Lee (T), Macalester	3
Miller, Don (B), Southern Methodist	1	0	
Miller, John (T), Boston College	5	0	
Miller, John (LB), Mississippi State	1	Oates, Brad (T), Brigham Young	
Miller, Jordan (DT), Southern	1	, , , , , , , , , , , , , , , , , , ,	8
Miller, Ookie (C), Purdue	11 32		5
Miller, Tom (E), Hampden-Sydney	2	O'Boyle, Harry (B), Notre Dame	
Mills, Stan (B), Penn State	17	Odom, Steve (WR/KR), Utah	
Minick, Paul (G), Iowa	18	O'Donahue, Pat (DE), Wisconsin	
Miree, Brandon (FB), Pittsburgh	10	O'Donnell, Dick (E), Minnesota	
Mitchell, Basil (RB), Texas Christian 1999-2000	17	Odson, Urban (T), Minnesota	
Mitchell, Charles (B), Tulsa	2	Oglesby, Alfred (NT), Houston1992 7	
Mitchell, Roland (CB/S), Texas Tech 1991-94	48	Ohlgren, Earl (DE), Minnesota1942	2
Moffitt, Mike (WR), Fresno State1986	4	Okoniewski, Steve (DT), Montana 1974-75 28	В
Moje, Dick (E), Loyola (Calif.)	2	Oliver, Muhammad (CB), Oregon	2
Molenda, Bo (B), Michigan 1928-32	45		4
Moll, Tony (T/G), Nevada2006-08	39	Olsonoski, Larry (G), Minnesota 1948-49 16	
Monaco, Ron (LB), South Carolina	2	O'Malley, Tom (QB), Cincinnati	
Monnett, Bob (B), Michigan State	62		2
Monroe, Henry (DB), Mississippi State	3 58	O'Neil, Ed (LB), Penn State	
Montgomery, Michael (DE), Texas A&M 2005-10 Moore, Allen (E), Texas A&M	5	Orlich, Dan (E), Nevada	
Moore, Blake (C/G), Wooster	27	O'Sullivan, J.T. (QB), California-Davis	
Moore, Brent (DE), Southern California1987	4	O'Steen, Dwayne (CB), San Jose State 1983-84 11	
Moore, Jason (S), San Diego State	3	Owens, Rip (G), Lawrence	
Moore, Rich (DT), Villanova	20		
Moore, Tom (HB), Vanderbilt 1960-65	78	P	
Moran, Rich (G), San Diego State 1985-93	108	Palmer, Tony (G), Missouri 2006-07	8
Morency, Vernand (RB), Oklahoma State 2006-07	26	Palumbo, Sam (LB/C), Notre Dame1957	9
Moresco, Tim (DB), Syracuse	14	Pannell, Ernie (T), Texas A&M 1941-42, 45 22	2
Morgan, Anthony (WR), Tennessee 1993-96	37	Pape, Orrin (B), Iowa	
Morris, Jim Bob (DB), Kansas State	11	Papit, Johnny (HB), Virginia1953 4	
Morris, Larry (RB), Syracuse	2	Parilli, Babe (QB), Kentucky 1952-53, 57-58 48	
Morris, Lee (WR), Oklahoma	5	Parker, De'Mond (RB), Oklahoma 1999-2000 19	
Morrissey, Jim (LB), Michigan State	16	Parker, Freddie (RB), Mississippi Valley State 1987	
Morton, Mike (LB), North Carolina	16	Parlavecchio, Chet (LB), Penn State	
Moses, J.J. (WR/KR), Iowa State	2	Paskett, Keith (WR), Western Kentucky	
Moselle, Dom (B), Superior State	20	Patrick, Frank (QB), Nebraska	
Mosley, Russ (B), Alabama	8	Patterson, Shawn (DE), Arizona State 1988-91, 93 48	
Moss, Perry (QB), Illinois	6	Patton, Ricky (RB), Jackson State	
Mott, Joe (LB), Iowa	2	Paulekas, Tony (C), Washington & Jefferson 1936	
Mott, Norm (B), Georgia	3	Paup, Bryce (LB), Northern Iowa1990-94 64	4
Muir, Daniel (DT), Kent State2007	3	Payne, Ken (WR), Langston	
Mullen, Roderick (CB/S), Grambling State 1995-97	38	Pearson, Lindell (HB), Oklahoma	
Mulleneaux, Carl (E), Utah State 1938-41, 45-46	46	Peay, Francis (T), Missouri	
Mulleneaux, Lee (C), Northern Arizona	5	Pederson, Doug (QB), N.E. Louisiana . 1996-98, 2001-04 66	
Murphy, Mark (S), West Liberty State 1980-85, 87-91 Murphy, Terrence (WR), Texas A&M2005	147 3	Pelfrey, Ray (E), Eastern Kentucky	
Murray, Jab (T), Marquette		Peprah, Charlie (S), Alabama	
	22	Perko, Tom (LB), Pittsburgh	
N		Perry, Claude (T), Alabama	
Nadolney, Romanus (G), Notre Dame	8	Perry, Nick (LB), Southern California2012	
Nall, Craig (QB), Northwestern (La.) State 2003-04, 07	7	Pesonen, Dick (DB), Minnesota-Duluth1960 12	
Nance, Dimitri (RB), Arizona State	12	Peterson, Kenny (DE/DT), Ohio State 2003-05 34	4
Nash, Tom (E), Georgia1928-32	53	Peterson, Les (E), Texas	
Navies, Hannibal (LB), Colorado 2003-04	31	Peterson, Ray (B), San Francisco	
Neal, Ed (DT/T), Tulane	68	Petitbon, John (DB), Notre Dame	
Neal, Frankie (WR), Fort Hays State	12		8
Neal, Mike (DE), Purdue	20		6
Neill, Bill (NT), Pittsburgh	16		2
Nelson, Jim (LB), Penn State	46 16	Pickett, Ryan (DT/NT/DE), Ohio State 2006-12 103 Pisarkiewicz, Steve (QB), Missouri	
Nelson, Jordy (WR), Kansas State	73	Pitts, Elijah (RB), Philander Smith 1961-69, 71 126	
Neville, Tom (T/G), Fresno State	38	Pitts, Ron (CB), UCLA	
Newhouse, Marshall (T), Texas Christian 2011-12	32		1
Newsome, Craig (CB), Arizona State 1995-98	32		3
Newsonie, orang (ob), Anzona otate 1555 50	32 46		
Nichols, Hamilton (G), Rice		Pope, Bucky (WR), Catawba	3
Nichols, Hamilton (G), Rice	46 9 16	Pope, Bucky (WR), Catawba 1968 3 Pope, P.J. (RB), Bowling Green 2006 1	1
Nichols, Hamilton (G), Rice	46 9 16 22	Pope, Bucky (WR), Catawba	1 1
Nichols, Hamilton (G), Rice .1951 Nickerson, Hardy (LB), California .2002 Niemann, Walter (C), Michigan .1922-24 Nitschke, Ray (LB), Illinois .1958-72	46 9 16 22 190	Pope, Bucky (WR), Catawba 1968 3 Pope, P.J. (RB), Bowling Green 2006 1 Poppinga, Brady (LB), Brigham Young 2005-10 81 Porter, Joe (CB), Rutgers 2008 1	1 1 1
Nichols, Hamilton (G), Rice 1951 Nickerson, Hardy (LB), California 2002 Niemann, Walter (C), Michigan 1922-24 Nitschke, Ray (LB), Illinois 1958-72 Nix, Doyle (DB), Southern Methodist 1955	46 9 16 22 190 12	Pope, Bucky (WR), Catawba 1968 3 Pope, P.J. (RB), Bowling Green 2006 8 Poppinga, Brady (LB), Brigham Young 2005-10 81 Porter, Joe (CB), Rutgers 2008 1 Powers, Sammy (G), No College 1921 4	1 1 1 4
Nichols, Hamilton (G), Rice 1951 Nickerson, Hardy (LB), California 2002 Niemann, Walter (C), Michigan 1922-24 Nitschke, Ray (LB), Illinois 1958-72 Nix, Doyle (DB), Southern Methodist 1955 Nixon, Fred (WR), Oklahoma 1980-81	46 9 16 22 190 12 23	Pope, Bucky (WR), Catawba 1968 3 Pope, P.J. (RB), Bowling Green 2006 1 Poppinga, Brady (LB), Brigham Young 2005-10 81 Porter, Joe (CB), Rutgers 2008 1 Powers, Sammy (G), No College 1921 4 Prather, Guy (LB), Grambling State 1981-85 73	1 1 1 4 3
Nichols, Hamilton (G), Rice 1951 Nickerson, Hardy (LB), California 2002 Niemann, Walter (C), Michigan 1922-24 Nitschke, Ray (LB), Illinois 1958-72 Nix, Doyle (DB), Southern Methodist 1958-72 Nixon, Fred (WR), Oklahoma 1980-81 Noble, Brian (LB), Arizona State 1985-93	46 9 16 22 190 12 23 117	Pope, Bucky (WR), Catawba 1968 Pope, P.J. (RB), Bowling Green 2006 Poppinga, Brady (LB), Brigham Young 2005-10 Porter, Joe (CB), Rutgers 2008 Powers, Sammy (G), No College 1921 Prather, Guy (LB), Grambling State 1981-85 Pregulman, Merv (G), Michigan 1946	1 1 4 3
Nichols, Hamilton (G), Rice 1951 Nickerson, Hardy (LB), California 2002 Niemann, Walter (C), Michigan 1922-24 Nitschke, Ray (LB), Illinois 1958-72 Nix, Doyle (DB), Southern Methodist 1955 Nixon, Fred (WR), Oklahoma 1980-81 Noble, Brian (LB), Arizona State 1985-93 Noonan, Danny (NT), Nebraska 1992	46 9 16 22 190 12 23 117 6	Pope, Bucky (WR), Catawba 1968 Pope, P.J. (RB), Bowling Green. 2006 Poppinga, Brady (LB), Brigham Young 2005-10 Porter, Joe (CB), Rutgers 2008 Powers, Sammy (G), No College 1921 Prather, Guy (LB), Grambling State 1981-85 Pregulman, Merv (G), Michigan. 1946 Prescott, Harold (E), Hardin-Simmons 1946	1 1 4 3 1
Nichols, Hamilton (G), Rice 1951 Nickerson, Hardy (LB), California 2002 Niemann, Walter (C), Michigan 1922-24 Nitschke, Ray (LB), Illinois 1958-72 Nix, Doyle (DB), Southern Methodist 1955 Nixon, Fred (WR), Oklahoma 1980-81 Noble, Brian (LB), Arizona State 1985-93 Noonan, Danny (NT), Nebraska 1992 Norgard, Al (E), Stanford 1934	46 9 16 22 190 12 23 117 6 10	Pope, Bucky (WR), Catawba 1968 Pope, P.J. (RB), Bowling Green. 2006 Poppinga, Brady (LB), Brigham Young 2005-10 Porter, Joe (CB), Rutgers 2008 Powers, Sammy (G), No College 1921 Prather, Guy (LB), Grambling State 1981-85 Pregulman, Merv (G), Michigan. 1946 Prescott, Harold (E), Hardin-Simmons 1946 Preston, Roell (WR/KR), Mississippi. 1997-98	1 1 4 3 1 2 7
Nichols, Hamilton (G), Rice 1951 Nickerson, Hardy (LB), California 2002 Niemann, Walter (C), Michigan 1922-24 Nitschke, Ray (LB), Illinois 1958-72 Nix, Doyle (DB), Southern Methodist 1955 Nixon, Fred (WR), Oklahoma 1980-81 Noble, Brian (LB), Arizona State 1985-93 Noonan, Danny (NT), Nebraska 1992	46 9 16 22 190 12 23 117 6	Pope, Bucky (WR), Catawba 1968 Pope, P.J. (RB), Bowling Green. 2006 Poppinga, Brady (LB), Brigham Young 2005-10 Porter, Joe (CB), Rutgers 2008 Powers, Sammy (G), No College 1921 Prather, Guy (LB), Grambling State 1981-85 Pregulman, Merv (G), Michigan. 1946 Prescott, Harold (E), Hardin-Simmons 1946	1 1 4 3 1 2 7


TO A SHOULD NOT THE REAL OF THE PERSON OF TH			
Prokop, Joe (P), Cal Poly-Pomona 1985	9	Sams, Ron (G), Pittsburgh	3
Provo, Fred (B), Washington	9	Sander, B.J. (P), Ohio State2005	14
Psaltis, Jim (DB), Southern California 1954		Sandifer, Dan (B), Louisiana State1952-53	13
Purdy, Pid (B), Beloit		Sands, Terdell (DT), Tennessee-Chattanooga 2003	1
Pureifory, Dave (DL), Eastern Michigan 1972-77	78	Sandusky, John (T), Villanova	12
Purnell, Frank (FB), Alcorn A&M	9	Sarafiny, Al (C), St. Edward's	7
		Saturday, Jeff (C), North Carolina	
Q		Satterfield, Brian (FB), North Alabama1996	1
Quarless, Andrew (TE), Penn State	23	Sauer, George (B), Nebraska	20
Quatse, Jess (T), Pittsburgh	9	Saunders, Russ (FB), Southern California1931	9
Query, Jeff (WR), Millikin	48	Scales, Hurles (DB), North Texas State	7
			8
Quinlan, Bill (DE), Michigan State 1959-62	32	Schammel, Francis (G), Iowa	
R		Scherer, Bernie (E), Nebraska	
	_	Schlinkman, Walt (FB), Texas Tech	
Radick, Ken (E), Marquette	5	Schmaehl, Art (FB), No College	6
Rafferty, Vince (C), Colorado1987	3	Schmidt, George (C), Lewis	.7
Raji, B.J. (NT/DT), Boston College 2009-12		Schmitt, John (C), Hofstra	
Randolph, Al (DB), Iowa1971	14	Schneidman, Herm (B), Iowa 1935-39	
Randolph, Terry (DB), American International 1977	14	Schoemann, Roy (C), Marquette	3
Ranspot, Keith (E), Southern Methodist	5	Schroeder, Bill (WR), WisLa Crosse *1994, 97-2001	74
Rash, Lou (DB), Mississippi Valley State	3	*—Schroeder in 1994 played only during the played	
Ray, Baby (T), Vanderbilt1938-48	116	Schroll, Charles (G), Louisiana State1951	12
Rayner, Dave (K), Michigan State	16	Schuette, Carl (C/DB), Marquette 1950-51	24
Redick, Cornelius (WR), Cal State-Fullerton 1987	1	Schuh, Harry (T), Memphis State	
Regnier, Pete (B), Minnesota1922	5	Schuh, Jeff (LB), Minnesota	
Reichardt, Bill (FB), Iowa1952	12	Schultz, Charles (T), Minnesota1939-41	21
Reid, Floyd (HB), Georgia 1950-56		Schwammel, Ade (T), Oregon State 1934-36, 43-44	
Renner, Bill (P), Virginia Tech 1986-87	6	Scott, Patrick (WR), Grambling State 1987-88	24
Reynolds, Jamal (DE), Florida State 2001-03	18	Scott, Randy (LB), Alabama 1981-86	
Rhodemyre, Jay (C/LB), Kentucky 1948-49, 51-52		Scribner, Bucky (P), Kansas 1983-84	32
Rice, Allen (RB), Baylor1991	6	Secord, Joe (C), No College	
Richard, Gary (DB), Pittsburgh	10	Seeman, George (E), Nebraska	1
Richardson, Sean (S), Vanderbilt	5	Seibold, Champ (T), Wisconsin 1934-38, 40	
Riddick, Ray (E), Fordham		Self, Clarence (B), Wisconsin 1952, 54-55	
Ringo, Jim (C), Syracuse		Serini, Wash (G), Kentucky	
Risher, Alan (QB), Louisiana State	3	Shanley, Jim (HB), Oregon	
Rison, Andre (WR), Michigan State	5	Sharpe, Sterling (WR), South Carolina 1988-94	
Rivera, Marco (G), Penn State		Sharper, Darren (CB/S), William & Mary 1997-2004	
Roach, John (QB), Southern Methodist 1961-63		Shelley, Dexter (B), Texas	
Robbins, Austin (DT), North Carolina	2	Sherrod, Derek (T), Mississippi State	5
Robbins, Tootie (T), East Carolina		Shield, Joe (QB), Trinity (Conn.)	
Roberts, Bill (HB), Dartmouth	4	Shields, Sam (CB), Miami (Fla.)	
	2	Shirey, Fred (T), Nebraska	
Robinson, Bill (HB), Lincoln (Mo.)	2	Shumate, Mark (NT), Wisconsin	4
Robinson, Charley (G), Morgan State		Sikahema, Vai (RB/KR), Brigham Young1991	11
Robinson, Dave (LB), Penn State			
Robinson, Eugene (S), Colgate		Simmons, Davie (LB), North Carolina	16
Robinson, Koren (WR), North Carolina State 2006-07		Simmons, John (DB), Southern Methodist	6
Robinson, Michael (CB), Hampton	6	Simmons, Wayne (LB), Clemson	
Robison, Tommy (G), Texas A&M	3	Simpkins, Maurice (LB), Coastal Carolina	2
Roche, Alden (DE), Southern1971-76		Simpkins, Ron (LB), Michigan	
Rodgers, Aaron (QB), California 2005-12		Simpson, Nate (RB), Tennessee State1977-79	
Rodgers, Del (RB/KR), Utah		Simpson, Travis (C), Oklahoma1987	3
Rogers, Nick (LB), Georgia Tech2004		Sims, Joe (T/G), Nebraska	
Rohrig, Herman (B), Nebraska 1941, 46-47		Sitton, Josh (G), Central Florida 2008-12	
Roller, Dave (DT), Kentucky		Skaugstad, Daryle (NT), California	
Roman, Mark (S), Louisiana State2004-05		Skeate, Gil (FB), Gonzaga	2
Romine, AI (HB), Alabama1955, 58		Skibinski, Joe (G), Purdue	
Rosatti, Rudy (T), Michigan 1924, 26-27	27	Skinner, Gerald (T), Arkansas	15
Rose, Al (E), Texas		Skoglund, Bob (DE), Notre Dame	9
Roskie, Ken (B), South Carolina	6	Skoronski, Bob (T), Indiana	
Ross, Dan (TE), Northeastern		Slaughter, T.J. (LB), Southern Mississippi 2003	1
Ross, Jeremy (WR), California2012		Sleight, Elmer (T), Purdue1930-31	
Rossum, Allen (CB/KR), Notre Dame 2000-01		Smith, Anthony (S), Syracuse	4
Rote, Tobin (QB), Rice		Smith, Barry (WR), Florida State 1973-75	41
Rouse, Aaron (S), Virginia Tech 2007-09		Smith, Barty (RB), Richmond 1974-80	67
Rowser, John (DB), Michigan 1967-69		Smith, Ben (E), Alabama	9
Rubens, Larry (C), Montana State 1982-83	25	Smith, Blane (LB), Purdue1977	1
Rubley, T.J. (QB), Tulsa1995	1	Smith, Bruce (B), Minnesota 1945-48	
Rudzinski, Paul (LB), Michigan State 1978-80	33	Smith, D.J. (LB), Appalachian State 2011-12	
Ruegamer, Grey (C/G), Arizona State 2003-05	43	Smith, Donnell (DE), Southern Univ1971	4
Ruettgers, Ken (T), Southern California 1985-96	156	Smith, Earl (E), Ripon	n/a
Ruetz, Howard (DT), Loras 1951-53		Smith, Ed (B), New York Univ	2
Rule, Gordon (DB), Dartmouth 1968-69		Smith, Ed (HB), Texas Mines1948-49	15
Rush, Clive (E), Miami (Ohio)		Smith, Ernie (T), Southern California 1935-37, 39	40
Ruzich, Steve (G), Ohio State 1952-54		Smith, Jermaine (DT), Georgia1997, 99	
Ryan, Jon (P), Regina (Canada) 2006-07		Smith, Jerry (G), Wisconsin	
- ' ' ' - ' '		Smith, Kevin (FB), UCLA	1
S		Smith, Larry (DT/DE), Florida State 2003-04	
Saine, Brandon (RB), Ohio State 2011-12	14	Smith, Moe (RB), North Carolina A&T2002	1
Salem, Harvey (T), California1992	4	Smith, Ollie (WR), Tennessee State 1976-77	25
Salsbury, Jim (G), UCLA		Smith, Perry (DB), Colorado State1973-76	
Sample, Chuck (B), Toledo		Smith, Red (G), Notre Dame	
Sampson, Howard (DB), Arkansas 1978-79		Smith, Rex (E), Wisconsin Teachers	2
,		35	

Smith, Rod (CB), Notre Dame	1998	8
Smith, Warren (G), Western Michigan	1921	2
		1
Smith, Wes (WR), East Texas State		
Snelling, Ken (B), UCLA	1945	2
Snider, Malcolm (T/G), Stanford	. 1972-74	42
Snider, Matt (FB), Richmond	000-2000	24
So'oto, Vic (LB), Brigham Young		8
Sorenson, Glen (G), Utah State	. 1943-45	27
Spagnola, John (TÉ), Yale		6
Sparlis, Al (G), UCLA		3
Spears, Ron (DE), San Diego State	1983	13
Spencer, Joe (T), Oklahoma A&M		14
Spencer, Ollie (T), Kansas		24
Spilis, John (WR), Northern Illinois	. 1969-71	40
Spinks, Jack (G), Alcorn A&M	1955-56	7
Spitz, Jason (G/C), Louisville		65
Spriggs, Marcus (T), Houston	2003	2
Sproul, Dennis (QB), Arizona State		6
Stachowicz, Ray (P), Michigan State		25
Staggers, Jon (WR), Missouri	. 1972-74	39
Stahlman, Dick (T), DePaul	1031-33	27
Statilitali, Dick (1), Del aul	. 1301-02	
Stanley, Walter (WR), Mesa State	. 1985-88	48
Stansauk, Don (T), Denver	. 1950-51	15
Starch, Ken (RB), Wisconsin		6
Starks, James (RB), Buffalo	. 2010-12	22
Staroba, Paul (WR), Michigan	1973	2
		196
Starr, Bart (QB), Alabama	. 1930-71	
Starret, Ben (B), St. Mary's (Calif.)	. 1942-45	27
Steele, Ben (TE), Mesa State	. 2004-05	17
Ctoon Fronk (E) Dion	1020	3
Steen, Frank (E), Rice	1939	
Steiner, Rebel (DB), Alabama	. 1950-51	24
Stenerud, Jan (K), Montana State	. 1980-83	45
Stephen, Scott (LB), Arizona State		72
Stephens, John (RB), Northwestern (La.) State	1993	5
Stephenson, Dave (G/C), West Virginia	. 1951-55	49
Sterling, John (RB), Central Oklahoma		2
Stevens, Bill (QB), Texas-El Paso	. 1968-69	3
Stewart, Steve (LB), Minnesota	1979	3
Stills, Ken (S), Wisconsin		65
Stokes, Barry (G/T), Eastern Michigan	. 2000-01	24
Stokes, Tim (T), Oregon		63
Ctonobroker John (F) Couthern Colifornia	10/0 02	
Stonebraker, John (E), Southern California	1942	8
Strickland, Fred (LB), Purdue	. 1994-95	30
Sturgeon, Lyle (T), North Dakota State	1937	7
Sullivan, Carl (DE), San Jose State	1987	3
Sullivan, John (DB), California	1986	6
Summerhays, Bob (B), Utah		35
Summers, Don (TE), Boise State		3
Sutton, Mickey (CB), Montana	1989	3
Svendsen, Earl (C), Minnesota		21
Svendsen, George (C/LB), Minnesota 1935-		52
Swain, Brett (WR), San Diego State	. 2009-10	22
Swanke, Karl (T/C), Boston College	1980-86	84
Swiney, Erwin (CB), Nebraska	. 2002-03	9
Switzer, Veryl (B), Kansas State	. 1954-55	24
Sydney, Harry (FB), Kansas	1002	16
Symank, John (DB), Florida	. 1957-62	76
Szafaryn, Len (T), North Carolina 19	50, 53-56	55
T		
Tagge, Jerry (QB), Nebraska		
Tassos, Damon (G), Texas A&M	. 1972-74	18
(a), I ondo ridivi		
	. 1947-49	26
Taugher, Claude (FB), Marquette	. 1947-49 1922	26 2
Tauscher, Mark (T/G), Wisconsin	. 1947-49 1922 . 2000-10	26 2
Tauscher, Mark (T/G), Wisconsin	. 1947-49 1922 . 2000-10	26 2 134
Tauscher, Mark (T/G), Wisconsin	. 1947-49 1922 . 2000-10 . 1995-97	26 2 134 46
Tauscher, Mark (T/G), Wisconsin	. 1947-49 1922 . 2000-10 . 1995-97 2006	26 2 134
Tauscher, Mark (T/G), Wisconsin	. 1947-49 1922 . 2000-10 . 1995-97 2006	26 2 134 46
Tauscher, Mark (T/G), Wisconsin	. 1947-49 1922 . 2000-10 . 1995-97 2006	26 134 46 10 7
Tauscher, Mark (T/G), Wisconsin Taylor, Aaron (G), Notre Dame Taylor, Ben (LB), Virginia Tech Taylor, Cliff (RB), Memphis State Taylor, Jim (FB), Louisiana State.	. 1947-49 1922 . 2000-10 . 1995-97 2006 1976 1958-66	26 2 134 46 10 7 118
Tauscher, Mark (T/G), Wisconsin Taylor, Aaron (G), Notre Dame Taylor, Ben (LB), Virginia Tech Taylor, Cliff (RB), Memphis State Taylor, Jim (FB), Louisiana State. Taylor, Kitrick (WR), Washington State	. 1947-49 1922 . 2000-10 . 1995-97 2006 1976 1992	26 134 46 10 7
Tauscher, Mark (T/G), Wisconsin Taylor, Aaron (G), Notre Dame Taylor, Ben (LB), Virginia Tech Taylor, Cliff (RB), Memphis State Taylor, Jim (FB), Louisiana State. Taylor, Kitrick (WR), Washington State	. 1947-49 1922 . 2000-10 . 1995-97 2006 1976 1992	26 2 134 46 10 7 118 10
Tauscher, Mark (T/G), Wisconsin Taylor, Aaron (G), Notre Dame Taylor, Ben (LB), Virginia Tech Taylor, Cliff (RB), Memphis State Taylor, Jim (FB), Louisiana State Taylor, Kitrick (WR), Washington State. Taylor, Lenny (WR), Tennessee.	. 1947-49 1922 . 2000-10 . 1995-97 2006 1976 1958-66 1992 1984	26 2 134 46 10 7 118 10 2
Tauscher, Mark (T/G), Wisconsin Taylor, Aaron (G), Notre Dame Taylor, Ben (LB), Virginia Tech Taylor, Cliff (RB), Memphis State Taylor, Jim (FB), Louisiana State Taylor, Kitrick (WR), Washington State Taylor, Lenny (WR), Tennessee Taylor, Ryan (TE), North Carolina	. 1947-49 1922 . 2000-10 . 1995-97 2006 1976 . 1958-66 1992 1984 . 2011-12	26 2 134 46 10 7 118 10 2 31
Tauscher, Mark (T/G), Wisconsin Taylor, Aaron (G), Notre Dame Taylor, Ben (LB), Virginia Tech Taylor, Cliff (RB), Memphis State Taylor, Jim (FB), Louisiana State Taylor, Kitrick (WR), Washington State. Taylor, Lenny (WR), Tennessee.	. 1947-49 1922 . 2000-10 . 1995-97 2006 1976 . 1958-66 1992 1984 . 2011-12	26 2 134 46 10 7 118 10 2
Tauscher, Mark (T/G), Wisconsin Taylor, Aaron (G), Notre Dame Taylor, Ben (LB), Virginia Tech Taylor, Cliff (RB), Memphis State Taylor, Cliff (RB), Louisiana State. Taylor, Kitrick (WR), Washington State Taylor, Lenny (WR), Tennessee. Taylor, Lenny (WR), Tennessee. Taylor, Willie (WR), Pittsburgh	. 1947-49 1922 . 2000-10 . 1995-97 2006 1976 . 1958-66 1992 1984 . 2011-12 1978	26 2 134 46 10 7 118 10 2 31 1
Tauscher, Mark (T/G), Wisconsin Taylor, Aaron (G), Notre Dame Taylor, Ben (LB), Virginia Tech Taylor, Cliff (RB), Memphis State Taylor, Jim (FB), Louisiana State. Taylor, Kirick (WR), Washington State. Taylor, Ryan (TE), North Carolina Taylor, Willie (WR), Pittsburgh Teague, George (S), Alabama	. 1947-49 1922 . 2000-10 . 1995-97 2006 1976 . 1958-66 1992 1984 . 2011-12 1978 . 1993-95	26 2 134 46 10 7 118 10 2 31 1 47
Tauscher, Mark (T/G), Wisconsin Taylor, Aaron (G), Notre Dame Taylor, Ben (LB), Virginia Tech Taylor, Cliff (RB), Memphis State Taylor, Jim (FB), Louisiana State Taylor, Kitrick (WR), Washington State Taylor, Kenny (WR), Tennessee Taylor, Ryan (TE), North Carolina Taylor, Willie (WR), Pittsburgh Teague, George (S), Alabama Temp, Jim (DE), Wisconsin	. 1947-49 1922 . 2000-10 . 1995-97 2006 1976 . 1958-66 1992 1984 . 2011-12 1978 . 1993-95 . 1957-60	26 2 134 46 10 7 118 10 2 31 1 47 43
Tauscher, Mark (T/G), Wisconsin Taylor, Aaron (G), Notre Dame Taylor, Ben (LB), Virginia Tech Taylor, Cliff (RB), Memphis State Taylor, Jim (FB), Louisiana State. Taylor, Kirick (WR), Washington State. Taylor, Ryan (TE), North Carolina Taylor, Willie (WR), Pittsburgh Teague, George (S), Alabama	. 1947-49 1922 . 2000-10 . 1995-97 2006 1976 . 1958-66 1992 1984 . 2011-12 1978 . 1993-95 . 1957-60	26 2 134 46 10 7 118 10 2 31 1 47
Tauscher, Mark (T/G), Wisconsin Taylor, Aaron (G), Notre Dame Taylor, Ben (LB), Virginia Tech Taylor, Cliff (RB), Memphis State Taylor, Jim (FB), Louisiana State. Taylor, Kitrick (WR), Washington State Taylor, Lenny (WR), Tennessee. Taylor, Ryan (TE), North Carolina Taylor, Willie (WR), Pittsburgh Teague, George (S), Alabama Temp, Jim (DE), Wisconsin. Tenner, Bob (E), Minnesota.	. 1947-49 1922 . 2000-10 . 1995-97 2006 1976 1992 1984 . 2011-12 1978 . 1993-95 . 1957-60 1935	26 2 134 46 10 7 118 10 2 31 1 47 43 11
Tauscher, Mark (T/G), Wisconsin Taylor, Aaron (G), Notre Dame Taylor, Ben (LB), Virginia Tech Taylor, Cliff (RB), Memphis State Taylor, Cliff (RB), Memphis State Taylor, Jim (FB), Louisiana State. Taylor, Lenny (WR), Tennessee. Taylor, Ryan (TE), North Carolina Taylor, Willie (WR), Pittsburgh Teague, George (S), Alabama Temp, Jim (DE), Wisconsin Tenner, Bob (E), Minnesota. Terrell, Pat (S), Notre Dame	. 1947-49 1922 . 2000-10 . 1995-97 2006 1976 1992 1984 . 2011-12 1978 . 1993-95 1935-95 1998	26 2 134 46 10 7 118 10 2 31 47 43 11 16
Tauscher, Mark (T/G), Wisconsin Taylor, Aaron (G), Notre Dame Taylor, Ben (LB), Virginia Tech Taylor, Cliff (RB), Memphis State Taylor, Jim (FB), Louisiana State Taylor, Kitrick (WR), Washington State. Taylor, Kitrick (WR), Washington State. Taylor, Pyan (TE), North Carolina Taylor, Willie (WR), Pittsburgh Teague, George (S), Alabama Temp, Jim (DE), Wisconsin. Tenner, Bob (E), Minnesota. Terrell, Pat (S), Notre Dame Teteak, Deral (LB/G), Wisconsin.	. 1947-49 1922 . 2000-10 . 1995-97 2006 1976 . 1958-66 1984 . 2011-12 1978 . 1993-95 . 1957-60 1938 1998 1998	26 2 134 46 10 7 118 10 2 31 1 47 43 11 16 49
Tauscher, Mark (T/G), Wisconsin Taylor, Aaron (G), Notre Dame Taylor, Ben (LB), Virginia Tech Taylor, Cliff (RB), Memphis State Taylor, Cliff (RB), Memphis State Taylor, Jim (FB), Louisiana State. Taylor, Lenny (WR), Tennessee. Taylor, Ryan (TE), North Carolina Taylor, Willie (WR), Pittsburgh Teague, George (S), Alabama Temp, Jim (DE), Wisconsin Tenner, Bob (E), Minnesota. Terrell, Pat (S), Notre Dame	. 1947-49 1922 . 2000-10 . 1995-97 2006 1976 . 1958-66 1984 . 2011-12 1978 . 1993-95 . 1957-60 1938 1998 1998	26 2 134 46 10 7 118 10 2 31 47 43 11 16
Tauscher, Mark (T/G), Wisconsin Taylor, Aaron (G), Notre Dame Taylor, Ben (LB), Virginia Tech Taylor, Cliff (RB), Memphis State Taylor, Jim (FB), Louisiana State. Taylor, Kitrick (WR), Washington State Taylor, Kitrick (WR), Tennessee. Taylor, Ryan (TE), North Carolina Taylor, Willie (WR), Pittsburgh Teague, George (S), Alabama Temp, Jim (DE), Wisconsin Tenner, Bob (E), Minnesota Terrell, Pat (S), Notre Dame Teteak, Deral (LB/G), Wisconsin Thibodeaux, Keith (GB), Northwestern (La.) Stat	. 1947-49 1922 . 2000-10 . 1995-97 2006 1976 1958-66 1992 1978 . 1993-95 1935 1938 1998 	26 2 134 46 10 7 118 10 2 31 1 47 43 11 16 49 7
Tauscher, Mark (T/G), Wisconsin Taylor, Aaron (G), Notre Dame Taylor, Ben (LB), Virginia Tech Taylor, Cliff (RB), Memphis State Taylor, Cliff (RB), Memphis State Taylor, Jim (FB), Louisiana State. Taylor, Kitrick (WR), Washington State. Taylor, Ryan (TE), North Carolina Taylor, Willie (WR), Pittsburgh Teague, George (S), Alabama Temp, Jim (DE), Wisconsin Tenner, Bob (E), Minnesota. Terrell, Pat (S), Notre Dame Teteak, Deral (LB/G), Wisconsin Thibodeaux, Keith (CB), Northwestern (La.) Stat Thierry, John (DE), Alcorn State	. 1947-49 1922 . 2000-10 . 1995-97 2006 1976 1984 . 2011-12 1984 . 2011-12 	26 2 134 46 10 7 118 10 2 31 1 47 43 11 16 49 7 28
Tauscher, Mark (T/G), Wisconsin Taylor, Aaron (G), Notre Dame Taylor, Ben (LB), Virginia Tech Taylor, Cliff (RB), Memphis State Taylor, Jim (FB), Louisiana State Taylor, Kitrick (WR), Washington State Taylor, Lenny (WR), Tennessee. Taylor, Ryan (TE), North Carolina Taylor, Willie (WR), Pittsburgh Teague, George (S), Alabama Temp, Jim (DE), Wisconsin Tenner, Bob (E), Minnesota. Terrell, Pat (S), Notre Dame Teteak, Deral (LB/G), Wisconsin Thibodeaux, Keith (CB), Northwestern (La.) Stat Thierry, John (DE), Alcorn State Thomas, Ben (DE), Auburn	. 1947-49 1922 . 2000-10 . 1995-97 2006 1976 198-66 1998 1984 . 2011-12 1978 1935-95 1935 1935 	26 2 134 46 10 7 118 10 2 31 1 47 43 11 16 49 7 28 9
Tauscher, Mark (T/G), Wisconsin Taylor, Aaron (G), Notre Dame Taylor, Ben (LB), Virginia Tech Taylor, Cliff (RB), Memphis State Taylor, Jim (FB), Louisiana State Taylor, Kitrick (WR), Washington State Taylor, Lenny (WR), Tennessee. Taylor, Ryan (TE), North Carolina Taylor, Willie (WR), Pittsburgh Teague, George (S), Alabama Temp, Jim (DE), Wisconsin Tenner, Bob (E), Minnesota. Terrell, Pat (S), Notre Dame Teteak, Deral (LB/G), Wisconsin Thibodeaux, Keith (CB), Northwestern (La.) Stat Thierry, John (DE), Alcorn State Thomas, Ben (DE), Auburn	. 1947-49 1922 . 2000-10 . 1995-97 2006 1976 198-66 1998 1984 . 2011-12 1978 1935-95 1935 1935 	26 2 134 46 10 7 118 10 2 31 1 47 43 11 16 49 7 28
Tauscher, Mark (T/G), Wisconsin Taylor, Aaron (G), Notre Dame Taylor, Ben (LB), Virginia Tech Taylor, Cliff (RB), Memphis State Taylor, Jim (FB), Louisiana State. Taylor, Kitrick (WR), Washington State Taylor, Kitrick (WR), Tennessee. Taylor, Ryan (TE), North Carolina Taylor, Willie (WR), Pittsburgh Teague, George (S), Alabama Temp, Jim (DE), Wisconsin. Tenner, Bob (E), Minnesota Terrell, Pat (S), Motre Dame Teteak, Deral (LB/G), Wisconsin Thibodeaux, Keith (CB), Northwestern (La.) Stat Thierry, John (DE), Alcorn State Thomas, Ben (DE), Auburn Thomas, Ben (DE), Auburn	. 1947-49 1922 . 2000-10 . 1995-97 2006 1976 1984 . 2011-12 1978 . 1993-95 . 1957-60 1935 . 1998 . 1952-56 e 2001 . 2000-01 1988 . 1988	26 2 134 46 10 7 118 10 2 31 1 47 43 11 16 49 7 28 9 25
Tauscher, Mark (T/G), Wisconsin Taylor, Aaron (G), Notre Dame Taylor, Ben (LB), Virginia Tech Taylor, Cliff (RB), Memphis State Taylor, Jim (FB), Louisiana State Taylor, Kitrick (WR), Washington State Taylor, Lenny (WR), Tennessee. Taylor, Ryan (TE), North Carolina Taylor, Willie (WR), Pittsburgh Teague, George (S), Alabama Temp, Jim (DE), Wisconsin Tenner, Bob (E), Minnesota. Terrell, Pat (S), Notre Dame Teteak, Deral (LB/G), Wisconsin Thibodeaux, Keith (CB), Northwestern (La.) Stat Thierry, John (DE), Alcorn State Thomas, Ben (DE), Auburn	.1947-49 1922 .2000-10 .1995-97 2006 .1976 .1958-66 1992 1978 1978 1993-95 1935 1935 1935 1935 1935 1935 1935 2001-12 2001-12	26 2 134 46 10 7 118 10 2 31 1 47 43 11 16 49 7 28 9

_	Thomas, Robert (LB), UCLA	10 11 17 75 9 63 1 60 15 33 4 4 11 11 2 2 2 2 2 2 2 3 3 6 1 1 3 3 3 6 1 1 2 3 3 3 3 3 3 3 3 3 3 3 3 3 3 3 3 3
-	Usher, Eddie (B), Michigan	1 29 20 7 9 5 8 38 13 6 59 59 12 1 2 16 27 28 11
	W Waddy, Jude (LB), William & Mary. 1998-99 Wade, Charlie (WR), Tennessee State 1975 Wafer, Carl (DT), Tennessee State 1974 Wagner, Bryan (P), Cal State-Northridge 1992-93 Wagner, Buff (B), Carroll (Wis.) 1921 Wagner, Steve (DB), Wisconsin 1976-79 Wahle, Mike (T/G), Navy 1998-2004 Walden, Erik (LB), Middle Tennessee State 2010-12 Walker, (BC) (C/LB), Louisville 1970 Walker, Frank (CB), Tuskegee 2007 Walker, Javon (WR), Florida State 2002-05 Walker, Malcolm (C), Rice 1970 Walker, Randy (P), Northwestern (La.) State 1974 Walker, Rod (DT), Troy State 2001-03 Walker, Sammy (CB), Texas Tech 1993	27 2 2 23 4 57 97 40 11 12 48 11 14 31 8

Walker, Val Jue (DB), Southern Methodist 1955-5	6 46
Walker, Val Joe (DB), Southern Methodist 1953-5 Wallace, Calvin (DE), West Virginia Tech	7 1
Wallace, Taco (WR), Kansas State200	5 1
Walls, Wesley (TE), Mississippi200	3 14
Walsh, Ward (RB), Colorado	
Walter, Tyson (T/G), Ohio State200	6 5
Warren, Steve (DT), Nebraska	2 20
Washington, Chuck (DB), Arkansas	
Watts, Elbert (DB), Southern California	
Wayne, Nate (LB), Mississippi2000-0	2 44
Weathers, Clarence (WR), Delaware State 1990-9	
Weatherwax, Jim (DT), California StL.A 1966-67, 6	
Weaver, Gary (LB), Fresno State 1975-7	9 63
Webb, Chuck (RB), Tennessee	1 2
Webber, Dutch (E), Kansas State	8 3
Webster, Tim (K), Arkansas	1 4
Weddington, Mike (LB), Oklahoma 1986-9	
Wehba, Ray (E), Southern California	4 10
Weigel, Lee (RB), Wisconsin-Eau Claire 198	
Weisgerber, Dick (B), Willamette1938-40, 4	
Weishuhn, Clayton (LB), Angelo State198	7 9
Wellman, Mike (C), Kansas 1979-8	
Wells, Don (E), Georgia	1 111
Wells, Scott (C/G), Tennessee	1 111
Wells, Terry (RD), Southern Wississippi 197	5 13
West, Ed (TE), Auburn	
West, Pat (B), Southern California	
Westbrook, Bryant (CB), Texas	
Wetnight, Ryan (TE), Stanford200	0 10
Wheeler, Lyle (E), Ripon	3 22
Whitaker, Bill (DB), Missouri 1981-8	2 25
White, Adrian (S), Florida199	2 15
White, Chris (C), Southern Mississippi 200	5 1
White, Gene (DB), Georgia	4 9
White, Johnny (RB), North Carolina201	2 4
White, Reggie (DE), Tennessee 1993-9	
White, Tracy (LB), Howard 2006-0	
Whitehurst, David (QB), Furman 1977-8	
Whitley, James (S), Michigan 2003-0	
Whittenton Josep (DP) Toyon Western 1050 6	4 88
Whittenton, Jesse (DB), Texas Western 1958-6 Whitticker, William (G), Michigan State	5 15
Willlicker, William (G), Michigan State200	
M(-1- D-1 (MD) 11-1- 01-1-	4 4
Wicks, Bob (WR), Utah State	4 1
Wicks, Bob (WR), Utah State	4 1 3 26
Wicks, Bob (WR), Utah State	4 1 3 26 3 16
Wicks, Bob (WR), Utah State. 197 Widby, Ron (P), Tennessee. 1972-7 Widell, Doug (G), Boston College 198 Wildung, Dick (T), Minnesota 1946-51, 5	4 1 3 26 3 16 3 74
Wicks, Bob (WR), Utah State. 197 Widby, Ron (P), Tennessee. 1972-7 Widell, Doug (G), Boston College 199 Wildung, Dick (T), Minnesota 1946-51, 5 Wilhelm, Matt (LB), Ohio State 201	4 1 3 26 3 16 3 74 0 7
Wicks, Bob (WR), Utah State. 197 Widby, Ron (P), Tennessee. 1972-7 Widell, Doug (G), Boston College 199 Wildung, Dick (T), Minnesota 1946-51, 5 Wilhelm, Matt (LB), Ohio State 201 Wilkens, Elmer (E), Indiana 192	4 1 3 26 3 16 3 74 0 7 5 6
Wicks, Bob (WR), Utah State. 197 Widby, Ron (P), Tennessee. 1972-7 Widell, Doug (G), Boston College 199 Wildung, Dick (T), Minnesota 1946-51, 5 Wilhelm, Matt (LB), Ohio State 201 Wilkers, Elmer (E), Indiana 192 Wilkerson, Bruce (T), Tennessee 1996-9	4 1 3 26 3 16 3 74 0 7 5 6 7 30
Wicks, Bob (WR), Utah State. 197 Widby, Ron (P), Tennessee. 1972-7 Widell, Doug (G), Boston College 199 Wildung, Dick (T), Minnesota 1946-51, 5 Wilhelm, Matt (LB), Ohio State 201 Wilkens, Elmer (E), Indiana 192	4 1 3 26 3 16 3 74 0 7 5 6 7 30
Wicks, Bob (WR), Utah State. 197 Widby, Ron (P), Tennessee. 1972-7 Widell, Doug (G), Boston College 199 Wildung, Dick (T), Minnesota 1946-51, 5 Wilhelm, Matt (LB), Ohio State 201 Wilkens, Elmer (E), Indiana 192 Wilkerson, Bruce (T), Tennessee 1996-9 Wilkins, Gabe (DE/DT), Gardner-Webb 1994-9 Wilkins, Marcus (LB), Texas 2002-0	4 1 3 26 3 16 3 74 0 7 5 6 7 30 7 60 3 12
Wicks, Bob (WR), Utah State. 197 Widby, Ron (P), Tennessee. 1972-7 Widell, Doug (G), Boston College 199 Wildung, Dick (T), Minnesota 1946-51, 5 Wilhelm, Matt (LB), Ohio State 201 Wilkens, Elmer (E), Indiana 192 Wilkerson, Bruce (T), Tennessee 1996-9 Wilkins, Gabe (DE/DT), Gardner-Webb 1994-9 Wilkins, Marcus (LB), Texas 2002-0	4 1 3 26 3 16 3 74 0 7 5 6 7 30 7 60 3 12
Wicks, Bob (WR), Utah State. 197 Widby, Ron (P), Tennessee. 1972-7 Widell, Doug (G), Boston College 199 Wildung, Dick (T), Minnesota 1946-51, 5 Wilhelm, Matt (LB), Ohio State 201 Wilkens, Elmer (E), Indiana 192 Wilkerson, Bruce (T), Tennessee. 1996-9 Wilkins, Gabe (DE/DT), Gardner-Webb 1994-9 Wilkins, Marcus (LB), Texas 2002-0 Willhirte, Kevin (RB), Oregon 198	4 1 3 26 3 16 3 74 0 7 5 6 7 30 7 60 3 12 7 3
Wicks, Bob (WR), Utah State. 197 Widby, Ron (P), Tennessee 1972-7 Widell, Doug (G), Boston College 199 Wildung, Dick (T), Minnesota 1946-51, 5 Wilhelm, Matt (LB), Ohio State 201 Wilkerson, Bruce (T), Tennessee 1996-9 Wilkins, Gabe (DE/DT), Gardner-Webb 1994-9 Wilkins, Marcus (LB), Texas 2002-0 Willhire, Kevin (RB), Oregon 198 Williams, AD. (E), Pacific 195	4 1 3 26 3 16 3 74 0 7 5 6 7 30 7 60 3 12 7 3 9 12
Wicks, Bob (WR), Utah State. 197 Widby, Ron (P), Tennessee. 1972-7 Widell, Doug (G), Boston College 199 Wildung, Dick (T), Minnesota 1946-51, 5 Wilhelm, Matt (LB), Ohio State 201 Wilkers, Elmer (E), Indiana 192 Wilkerson, Bruce (T), Tennessee 1996-9 Wilkins, Gabe (DE/DT), Gardner-Webb 1994-9 Wilkins, Marcus (LB), Texas 2002-0 Willhirte, Kevin (RB), Oregon 198 Williams, A.D. (E), Pacific 195-200 Williams, Brian (LB), Southern California 1995-200	4 1 3 26 3 16 3 74 0 7 5 6 7 30 7 60 3 12 7 3 9 12 0 72
Wicks, Bob (WR), Utah State. 197 Widby, Ron (P), Tennessee. 1972-7 Widell, Doug (G), Boston College 199 Wildung, Dick (T), Minnesota 1946-51, 5 Wilhelm, Matt (LB), Ohio State 201 Wilkens, Elmer (E), Indiana 192 Wilkerson, Bruce (T), Tennessee. 1996-9 Wilkins, Gabe (DE/DT), Gardner-Webb 1994-9 Wilkins, Marcus (LB), Texas 2002-0 Williams, A.D. (E), Pacific 198 Williams, A.D. (E), Pacific 195 Williams, Brian (LB), Southern California 1995-200 Williams, Clarence (DE), Prairie View A&M 1970-7	4 1 3 26 3 16 3 74 0 7 5 6 7 30 7 60 3 12 7 3 9 12 0 72 7 111
Wicks, Bob (WR), Utah State. 197 Widby, Ron (P), Tennessee 1972-7 Widell, Doug (G), Boston College 199 Wildung, Dick (T), Minnesota 1946-51, 5 Wilhelm, Matt (LB), Ohio State 201 Wilkens, Elmer (E), Indiana 192 Wilkerson, Bruce (T), Tennessee 1996-9 Wilkins, Gabe (DE/DT), Gardner-Webb 1994-9 Wilkins, Marcus (LB), Texas 2002-0 Williams, Kevin (RB), Oregon 198 Williams, A.D. (E), Pacific 195-200 Williams, Carence (DF), Prairie View A&M 1970-7 Williams, Corey (DT/DE), Arkansas State 2004-0	4 1 3 26 3 16 3 74 0 7 5 6 7 30 7 60 3 12 7 3 9 12 0 72 7 111 7 56
Wicks, Bob (WR), Utah State. 197 Widby, Ron (P), Tennessee. 1972-7 Widell, Doug (G), Boston College 199 Wildung, Dick (T), Minnesota 1946-51, 5 Wilhelm, Matt (LB), Ohio State 201 Wilkers, Elmer (E), Indiana 192 Wilkerson, Bruce (T), Tennessee 1996-9 Wilkins, Gabe (DE/DT), Gardner-Webb 1994-9 Wilkins, Marcus (LB), Texas 2002-0 Williams, Karcus (LB), Dregon 198 Williams, AD. (E), Pacific 195-200 Williams, Sirian (LB), Southern California 1995-200 Williams, Clarence (DE), Prairie View A&M 1970-7 Williams, Corey (DT/DE), Arkansas State 2004-0 Williams, D.J. (TE), Arkansas 2011-1	4 1 3 26 3 16 3 74 0 7 5 6 7 30 7 60 3 12 7 3 9 12 0 72 7 111 7 56 2 26
Wicks, Bob (WR), Utah State. 197 Widby, Ron (P), Tennessee. 1972-7 Widell, Doug (G), Boston College 199 Wildung, Dick (T), Minnesota 1946-51, 5 Wilhelm, Matt (LB), Ohio State 201 Wilkers, Elmer (E), Indiana 192 Wilkerson, Bruce (T), Tennessee. 1996-9 Wilkins, Gabe (DE/DT), Gardner-Webb 1994-9 Wilkins, Marcus (LB), Texas 2002-0 Williams, A.D. (E), Pacific 195 Williams, Brian (LB), Southern California 1995-200 Williams, Clarence (DE), Prairie View A&M 1970-7 Williams, Corey (DT/DE), Arkansas State 2004-0 Williams, D.J. (TE), Arkansas 2011-1 Williams, Delvin (RB), Kansas 198	4 1 3 26 3 16 3 74 0 7 5 6 7 30 7 60 3 12 7 3 9 12 0 72 7 111 7 56 2 26 1 1
Wicks, Bob (WR), Utah State. 197 Widby, Ron (P), Tennessee. 1972-7 Widell, Doug (G), Boston College 199 Wildung, Dick (T), Minnesota 1946-51, 5 Wilhelm, Matt (LB), Ohio State 201 Wilkens, Elmer (E), Indiana 192 Wilkerson, Bruce (T), Tennessee. 1996-9 Wilkins, Gabe (DE/DT), Gardner-Webb 1994-9 Wilkins, Marcus (LB), Texas 2002-0 Williams, A.D. (E), Pacific 198 Williams, Brian (LB), Southern California 1995-200 Williams, Clarence (DE), Prairie View A&M 1970-7 Williams, Corey (DT/DE), Arkansas State 2004-0 Williams, Delvin (RB), Kansas 198 Williams, Gerald (DE), Auburn 199	4 1 3 26 3 16 3 74 0 7 5 6 7 30 7 60 3 12 7 3 9 12 0 72 7 111 7 56 2 26 1 1 7 4
Wicks, Bob (WR), Utah State. 197 Widby, Ron (P), Tennessee 1972-7 Widell, Doug (G), Boston College 199 Wildung, Dick (T), Minnesota 1946-51, 5 Wilhelm, Matt (LB), Ohio State 201 Wilkers, Elmer (E), Indiana 192 Wilkerson, Bruce (T), Tennessee 1996-9 Wilkins, Gabe (DE/DT), Gardner-Webb 1994-9 Wilkins, Marcus (LB), Texas 2002-0 Williams, AD, (E), Pacific 198 Williams, Brian (LB), Southern California 1995-200 Williams, Carence (DE), Prairie View A&M 1970-7 Williams, Carence (DE), Prairie View A&M 1970-7 Williams, Du-J. (TE), Arkansas 2011-1 Williams, Bevin (RB), Kansas 198 Williams, Gerald (DE), Auburn 1982-6 Williams, Howard (DB), Howard 1962-6	4 1 3 26 3 16 3 74 0 7 5 6 7 30 7 60 3 12 7 3 9 12 0 72 7 111 7 56 2 26 1 1 4 3 10
Wicks, Bob (WR), Utah State. 197 Widby, Ron (P), Tennessee. 1972-7 Widell, Doug (G), Boston College 199 Wildung, Dick (T), Minnesota 1946-51, 5 Wilhelm, Matt (LB), Ohio State 201 Wilkers, Elmer (E), Indiana 192 Wilkerson, Bruce (T), Tennessee 1996-9 Wilkins, Gabe (DE/DT), Gardner-Webb 1994-9 Wilkins, Marcus (LB), Texas 2002-0 Williams, Karcus (LB), Texas 2002-0 Williams, A.D. (E), Pacific 195 Williams, Carence (DE), Pacific View A&M 1970-7 Williams, Carence (DE), Prairie View A&M 1970-7 Williams, Corey (DT/DE), Arkansas State 2004-0 Williams, Delvin (RB), Kansas 198 Williams, Gerald (DE), Auburn 199 Williams, Howard (DB), Howard 1962-6 Williams, K.D. (LB), Henderson State 2000-0	4 1 3 26 3 16 3 74 0 7 5 6 7 30 7 60 3 12 7 60 3 12 7 111 7 56 2 26 1 1 1 7 4 3 10 1 28
Wicks, Bob (WR), Utah State. 197 Widby, Ron (P), Tennessee. 1972-7 Widell, Doug (G), Boston College 199 Wildung, Dick (T), Minnesota 1946-51, 5 Wilhelm, Matt (LB), Ohio State 201 Wilkens, Elmer (E), Indiana 192 Wilkerson, Bruce (T), Tennessee. 1996-9 Wilkins, Gabe (DE/DT), Gardner-Webb 1994-9 Wilkins, Marcus (LB), Texas 2002-0 Williams, A.D. (E), Pacific 198 Williams, Brian (LB), Southern California 1995-200 Williams, Clarence (DE), Prairie View A&M 1970-7 Williams, Corey (DT/DE), Arkansas State 2004-0 Williams, Delvin (RB), Kansas 2011-1 Williams, Gerald (DE), Auburn 198 Williams, Koward (DB), Howard 1962-6 Williams, Kevin (RB), UCLA 199	4 1 1 3 26 3 3 16 6 7 30 0 7 7 60 0 7 7 60 0 7 7 50 6 7 30 12 7 7 111 7 56 6 1 1 1 7 4 3 10 1 28 3 3 3
Wicks, Bob (WR), Utah State. 197 Widby, Ron (P), Tennessee 1972-7 Widell, Doug (G), Boston College 198 Wildung, Dick (T), Minnesota 1946-51,5 Wilhelm, Matt (LB), Ohio State 201 Wilkens, Elmer (E), Indiana 192 Wilkerson, Bruce (T), Tennessee 1996-9 Wilkins, Gabe (DE/DT), Gardner-Webb 1994-9 Wilkins, Marcus (LB), Texas 2002-0 Williams, A.D. (E), Pacific 195 Williams, A.D. (E), Pacific 195 Williams, Clarence (DE), Prairie View A&M 1970-7 Williams, Carence (DE), Prairie View A&M 1970-7 Williams, Delvin (RB), Kansas 2011-1 Williams, Delvin (RB), Kansas 198 Williams, Moward (DB), Howard 1962-6 Williams, K.D. (LB), Henderson State 2000-0 Williams, Kayin (RB), UCLA 199 Williams, Kayin (RB), UCLA 199 Williams, Mark (LB), Ohio State 199	4 1 1 3 26 3 3 16 6 7 7 3 3 10 7 7 5 6 6 7 7 3 10 10 7 7 5 6 6 1 1 1 1 7 4 3 3 10 8 3 3 3 3 3 3 3 3 3 3 3 3 3 3 3 3 3 3
Wicks, Bob (WR), Utah State. 197 Widby, Ron (P), Tennessee 1972-7 Widell, Doug (G), Boston College 198 Wildung, Dick (T), Minnesota 1946-51,5 Wilhelm, Matt (LB), Ohio State 201 Wilkens, Elmer (E), Indiana 192 Wilkerson, Bruce (T), Tennessee 1996-9 Wilkins, Gabe (DE/DT), Gardner-Webb 1994-9 Wilkins, Marcus (LB), Texas 2002-0 Williams, A.D. (E), Pacific 195 Williams, A.D. (E), Pacific 195 Williams, Clarence (DE), Prairie View A&M 1970-7 Williams, Carence (DE), Prairie View A&M 1970-7 Williams, Delvin (RB), Kansas 2011-1 Williams, Delvin (RB), Kansas 198 Williams, Moward (DB), Howard 1962-6 Williams, K.D. (LB), Henderson State 2000-0 Williams, Kayin (RB), UCLA 199 Williams, Kayin (RB), UCLA 199 Williams, Mark (LB), Ohio State 199	4 1 1 3 26 3 3 16 6 7 7 3 3 10 7 7 5 6 6 7 7 3 10 10 7 7 5 6 6 1 1 1 1 7 4 3 3 10 8 3 3 3 3 3 3 3 3 3 3 3 3 3 3 3 3 3 3
Wicks, Bob (WR), Utah State. 197 Widby, Ron (P), Tennessee. 1972-7 Widell, Doug (G), Boston College 199 Wildung, Dick (T), Minnesota 1946-51, 5 Wilhelm, Matt (LB), Ohio State 201 Wilkers, Elmer (E), Indiana 192 Wilkerson, Bruce (T), Tennessee 1996-9 Wilkins, Gabe (DE/DT), Gardner-Webb 1994-9 Wilkins, Marcus (LB), Texas 2002-0 Williams, A.D. (E), Pacific 195 Williams, Brian (LB), Southern California 1995-200 Williams, Carence (DE), Prairie View A&M 1970-7 Williams, Corey (DT/DE), Arkansas 201-1 Williams, Delvin (RB), Kansas 198 Williams, Gerald (DE), Auburn 199 Williams, Howard (DB), Howard 1962-6 Williams, Ko L (LB), Henderson State 2000-0 Williams, Mark (LB), Ohio State 199 Williams, Terry (RB), Purdue 1969-7 Williams, Tramon (CB), Louisiana Tech 2007-1	4 1 1 3 26 6 3 3 16 6 7 30 16 7 6 9 12 16 17 7 56 6 6 1 1 1 1 7 4 1 16 17 7 4 16 17 7 4 16 17 7 18 18 18 18 18 18 18 18 18 18 18 18 18
Wicks, Bob (WR), Utah State. 197 Widby, Ron (P), Tennessee. 1972-7 Widell, Doug (G), Boston College 199 Wildung, Dick (T), Minnesota 1946-51, 5 Wilhelm, Matt (LB), Ohio State 201 Wilkers, Elmer (E), Indiana 192 Wilkerson, Bruce (T), Tennessee 1996-9 Wilkins, Gabe (DE/DT), Gardner-Webb 1994-9 Wilkins, Marcus (LB), Texas 2002-0 Willhiams, AD. (E), Pacific 198 Williams, Erian (LB), Southern California 1995-200 Williams, Carence (DE), Prairie View A&M 1970-7 Williams, Carence (DE), Prairie View A&M 1970-7 Williams, Delvin (RB), Kansas 2011-1 Williams, Bevlin (RB), Mansas 198 Williams, Gerald (DE), Auburn 1982-6 Williams, Howard (DB), Howard 1982-6 Williams, Kori (RB), UCLA 199 Williams, Mark (LB), Ohio State 199 Williams, Tarainon (CB), Louisiana Tech 2007-1 Williams, Travis (RB/KR), Arizona State 1967-7	44 1 1 3 26 6 3 3 7 4 7 5 6 6 7 30 0 7 7 60 0 7 7 60 0 7 7 5 6 6 7 30 12 2 7 7 111 7 7 56 6 6 7 30 3 12 2 7 7 111 1 28 3 3 3 3 3 3 4 4 1 6 9 2 2 9 5 2 2 9 5 0 4 8
Wicks, Bob (WR), Utah State. 197 Widby, Ron (P), Tennessee. 1972-7 Widell, Doug (G), Boston College 198 Wildung, Dick (T), Minnesota 1946-51,5 Wilhelm, Matt (LB), Ohio State 201 Wilkens, Elmer (E), Indiana 192 Wilkerson, Bruce (T), Tennessee 1996-9 Wilkins, Gabe (DE/DT), Gardner-Webb 1994-9 Wilkins, Marcus (LB), Texas 2002-0 Williams, A.D. (E), Pacific 195 Williams, Brian (LB), Southern California 1995-200 Williams, Carence (DE), Pacific View A&M. 1970-7 Williams, Carence (DE), Prairie View A&M. 1970-7 Williams, Corey (DT/DE), Arkansas State 2004-0 Williams, Delvin (RB), Kansas 198 Williams, Berian (LB), Bouburn 199 Williams, Howard (DB), Howard 196-20 Williams, Kevin (RB), UCLA 199 Williams, Mark (LB), Ohio State 1996-7 Williams, Trayio (RB), Purdue 1997-7 Williams, Trayio (RB), Rizona State 1906-20 Williams, Trayio (CB), Nebraska 1996-20	4 1 1 28 3 26 6 6 7 30 7 6 0 7 7 6 0 7 7 6 0 7 7 5 6 6 7 30 9 12 2 7 111 7 5 6 6 6 7 3 3 10 7 7 5 6 6 7 3 6 7 7 5 6 6 7 3 6 7 7 5 6 6 7 7 7 5 6 6 7 7 7 7 5 6 6 7 7 7 7
Wicks, Bob (WR), Utah State. 197 Widby, Ron (P), Tennessee. 1972-7 Widell, Doug (G), Boston College 199 Wildung, Dick (T), Minnesota 1946-51, 5 Wilhelm, Matt (LB), Ohio State 201 Wilkers, Elmer (E), Indiana 192 Wilkerson, Bruce (T), Tennessee 1996-9 Wilkins, Gabe (DE/DT), Gardner-Webb 1994-9 Wilkins, Marcus (LB), Texas 2002-0 Williams, A.D. (E), Pacific 198 Williams, Brian (LB), Southern California 1995-200 Williams, Carence (DE), Prairie View A&M 1970-7 Williams, Corey (DT/DE), Arkansas State 2004-0 Williams, D.J. (TE), Arkansas 2011-1 Williams, Belvin (RB), Kansas 198 Williams, Howard (DB), Howard 1962-6 Williams, Kevin (RB), UCLA 199 Williams, Kevin (RB), UCLA 199 Williams, Trawio (RB/KR), Louisiana Tech 2007-1 Williams, Travis (RB/KR), Arizona State 196-7 Williams, Walt (RB), Grambling State 2004-0	4 1 1 3 266 3 3 74 4 5 6 6 6 7 300 7 7 300 7 7 300 7 7 300 7 7 300 7 7 300 7 7 111 1 7 4 4 3 3 3 3 3 3 4 4 16 3 3 69 9 12 2 95 6 6 9 4 8 2 111 5 3
Wicks, Bob (WR), Utah State. 197 Widby, Ron (P), Tennessee. 1972-7 Widell, Doug (G), Boston College 199 Wildung, Dick (T), Minnesota 1946-51.5 Wilhelm, Matt (LB), Ohio State 201 Wilkers, Elmer (E), Indiana 192 Wilkerson, Bruce (T), Tennessee 1996-9 Wilkins, Gabe (DE/DT), Gardner-Webb 1994-9 Wilkins, Marcus (LB), Texas 2002-0 Williams, AD. (E), Pacific 198 Williams, Erian (LB), Southern California 1995-200 Williams, Carence (DE), Prairie View A&M 1970-7 Williams, Carence (DE), Prairie View A&M 1970-7 Williams, Delvin (RB), Kansas 2011-1 Williams, Bevin (RB), Mansas 198 Williams, Gerald (DE), Auburn 1982-6 Williams, Howard (DB), Howard 1982-6 Williams, Kevin (RB), UCLA 199 Williams, Mark (LB), Ohio State 199 Williams, Tramon (CB), Louisiana Tech 2007-0 Williams, Travis (RB/RR), Arizona State 196-20 Williams, Walt (RB), Grambling State 2004-0 Willi	44 1 1 26 26 27 26 27 26 27 27 27 26 27 26 27 27 27 27 27 27 27 27 27 27 27 27 27
Wicks, Bob (WR), Utah State. 197 Widby, Ron (P), Tennessee 1972-7 Widell, Doug (G), Boston College 198 Wildung, Dick (T), Minnesota 1946-51,5 Wilhelm, Matt (LB), Ohio State 201 Wilkens, Elmer (E), Indiana 192 Wilkerson, Bruce (T), Tennessee 1996-9 Wilkins, Gabe (DE/DT), Gardner-Webb 1994-9 Wilkins, Marcus (LB), Texas 2002-0 Williams, ALD. (E), Peacific 198 Williams, A.D. (E), Pacific 195-200 Williams, Clarence (DE), Prairie View A&M 1970-7 Williams, Carence (DE), Prairie View A&M 1970-7 Williams, Carence (DE), Arkansas State 2001-1 Williams, Delvin (RB), Kansas 198 Williams, Delvin (RB), Kansas 198 Williams, K.D. (LB), Henderson State 2000-0 Williams, Kark (LB), Ohio State 199 Williams, Perry (RB), Purdue 1969-7 Williams, Tramon (CB), Louisaina Tech 2007-1 Williams, Tramon (CB), Nebraska 1996-20 Williams, Walt (RB), Grambling State 2004-0 Willin	4 1 1 3 3 3 6 6 6 7 7 6 0 0 7 7 6 0 0 7 7 6 0 0 7 7 6 0 0 7 7 7 8 0 0 7 7 7 8 0 0 7 7 8 0 0 7 7 8 0 0 7 7 8 0 0 7 7 8 0 0 7 7 8 0 0 7 7 8 0 0 7 7 8 0 0 7 7 7 111 7 7 5 6 6 6 7 7 111 7 7 5 6 6 7 7 111 7 7 5 6 7 7 111 7 7 5 6 7 7 7 111 7 7 7 7 7 7 7 7 111 7 7 7 7
Wicks, Bob (WR), Utah State. 197 Widby, Ron (P), Tennessee. 1972-7 Widell, Doug (G), Boston College 199 Wildung, Dick (T), Minnesota 1946-51, 5 Wilhelm, Matt (LB), Ohio State 201 Wilkers, Elmer (E), Indiana 192 Wilkerson, Bruce (T), Tennessee 1996-9 Wilkins, Gabe (DE/DT), Gardner-Webb 1994-9 Wilkins, Marcus (LB), Texas 2002-0 Williams, AD. (E), Pacific 198 Williams, AD. (E), Pacific 1995-200 Williams, Brian (LB), Southern California 1995-200 Williams, Carence (DE), Prairie View A&M 1970-7 Williams, Corey (DT/DE), Arkansas State 2004-0 Williams, D.J. (TE), Arkansas 2011-1 Williams, Delvin (RB), Kansas 198 Williams, Howard (DB), Howard 1962-6 Williams, Kevin (RB), UCLA 199 Williams, Ferry (RB), Purdue 1969-7 Williams, Travis (RB/KR), Arizona State 1967-7 Williams, Walt (RB), Grambling State 2004-0 Williams, James (LB), Abuburn 1993-9 Willis, Matt	4 1 1 1 1 1 1 1 1 1 1 1 1 1 1 1 1 1 1 1
Wicks, Bob (WR), Utah State. 197 Widby, Ron (P), Tennessee. 1972-7 Widell, Doug (G), Boston College 199 Wildung, Dick (T), Minnesota 1946-51,5 Wilhelm, Matt (LB), Ohio State 201 Wilkers, Elmer (E), Indiana 192 Wilkerson, Bruce (T), Tennessee 1996-9 Wilkins, Gabe (DE/DT), Gardner-Webb 1994-9 Wilkins, Marcus (LB), Texas 2002-0 Williams, A.D. (E), Pacific 198 Williams, A.D. (E), Pacific 1995-200 Williams, Carence (DE), Prairie View A&M 1970-7 Williams, Carence (DE), Prairie View A&M 1970-7 Williams, Dud, (TE), Arkansas 2011-1 Williams, Bevin (RB), Kansas 198 Williams, Howard (DB), Howard 1962-6 Williams, Korie (RB), UCLA 199 Williams, Mark (LB), Ohio State 199 Williams, Travino (CB), Louisiana Tech 2007-0 Williams, Travis (RB/RR), Arizona State 196-20 Williams, Walt (RB), Grambling State 1996-20 Williams, James (LB), Auburn 1993-9 Williams, James (4 1 1 1 1 1 1 1 1 1 1 1 1 1 1 1 1 1 1 1
Wicks, Bob (WR), Utah State. 197 Widby, Ron (P), Tennessee. 1972-7 Widell, Doug (G), Boston College 199 Wildung, Dick (T), Minnesota 1946-51, 5 Wilhelm, Matt (LB), Ohio State 201 Wilkers, Elmer (E), Indiana 192 Wilkerson, Bruce (T), Tennessee 1996-9 Wilkins, Gabe (DE/DT), Gardner-Webb 1994-9 Wilkins, Marcus (LB), Texas 2002-0 Williams, AD. (E), Pacific 198 Williams, AD. (E), Pacific 1995-200 Williams, Brian (LB), Southern California 1995-200 Williams, Carence (DE), Prairie View A&M 1970-7 Williams, Corey (DT/DE), Arkansas State 2004-0 Williams, D.J. (TE), Arkansas 2011-1 Williams, Delvin (RB), Kansas 198 Williams, Howard (DB), Howard 1962-6 Williams, Kevin (RB), UCLA 199 Williams, Ferry (RB), Purdue 1969-7 Williams, Travis (RB/KR), Arizona State 1967-7 Williams, Walt (RB), Grambling State 2004-0 Williams, James (LB), Abuburn 1993-9 Willis, Matt	4 1 1 1 1 1 1 1 1 1 1 1 1 1 1 1 1 1 1 1
Wicks, Bob (WR), Utah State. 197 Widby, Ron (P), Tennessee. 1972-7 Widell, Doug (G), Boston College 199 Wildung, Dick (T), Minnesota 1946-51,5 Wilhelm, Matt (LB), Ohio State 201 Wilkers, Elmer (E), Indiana 192 Wilkerson, Bruce (T), Tennessee 1996-9 Wilkins, Gabe (DE/DT), Gardner-Webb 1994-9 Wilkins, Marcus (LB), Texas 2002-0 Williams, AD (E), Pacific 195 Williams, Brian (LB), Southern California 1995-200 Williams, Carence (DE), Prairie View A&M 1970-7 Williams, D.J. (TE), Arkansas 2011-1 Williams, D.J. (RE), Arkansas 2011-1 Williams, Howard (DB), Howard 1962-6 Williams, Kovin (RB), UCLA 199 Williams, Kevin (RB), UCLA 199 Williams, Mark (LB), Ohio State 1967-7 Williams, Travis (RB/KR), Arizona State 1967-7 Williams, Travis (RB/KR), Arizona State 1967-7 Williams, Travis (RB/KR), Arizona State 1967-7 Williams, Travis (RB/KR), Bouthern 1996-200 Will	4 1 1 3 3 3 4 4 1 6 1 3 3 4 4 1 6 1 4 2 5 1 3 3 8 6 9 5 2 1 1 1 1 1 1 1 2 1 2 1 1 1 2 1 1 1 1
Wicks, Bob (WR), Utah State. 197 Widby, Ron (P), Tennessee. 1972-7 Widell, Doug (G), Boston College 199 Wildung, Dick (T), Minnesota 1946-51,5 Wilhelm, Matt (LB), Ohio State 201 Wilkers, Elmer (E), Indiana 192 Wilkerson, Bruce (T), Tennessee 1996-9 Wilkins, Gabe (DE/DT), Gardner-Webb 1994-9 Wilkins, Marcus (LB), Texas 2002-0 Williams, AD (E), Pacific 195 Williams, Brian (LB), Southern California 1995-200 Williams, Carence (DE), Prairie View A&M 1970-7 Williams, D.J. (TE), Arkansas 2011-1 Williams, D.J. (RE), Arkansas 2011-1 Williams, Howard (DB), Howard 1962-6 Williams, Kovin (RB), UCLA 199 Williams, Kevin (RB), UCLA 199 Williams, Mark (LB), Ohio State 1967-7 Williams, Travis (RB/KR), Arizona State 1967-7 Williams, Travis (RB/KR), Arizona State 1967-7 Williams, Travis (RB/KR), Arizona State 1967-7 Williams, Travis (RB/KR), Bouthern 1996-200 Will	4 1 1 3 3 3 4 4 1 6 1 3 3 4 1 6 1 6 1 1 1 1 1 1 1 1 1 1 1 1 1 1 1
Wicks, Bob (WR), Utah State. 197 Widby, Ron (P), Tennessee. 1972-7 Widell, Doug (G), Boston College 199 Wildung, Dick (T), Minnesota 1946-51.5 Wilhelm, Matt (LB), Ohio State 201 Wilkers, Elmer (E), Indiana 192 Wilkerson, Bruce (T), Tennessee 1996-9 Wilkins, Gabe (DE/DT), Gardner-Webb 1994-9 Wilkins, Marcus (LB), Texas 2002-0 Williams, AD. (E), Pacific 198 Williams, AD. (E), Pacific 1985-200 Williams, Carence (DE), Prairie View A&M 1970-7 Williams, Carence (DE), Prairie View A&M 1970-7 Williams, Lo-J (TE), Arkansas 2011-1 Williams, Bolvin (RB), Kansas 198 Williams, Gerald (DE), Auburn 1982-60 Williams, Howard (DB), Howard 1962-6 Williams, Kori (RB), UCLA 199 Williams, Kark (LB), Ohio State 190 Williams, Tramon (CB), Louisiana Tech. 2007-1 Williams, Travis (RB/RR), Arizona State 1967-7 Williams, Walt (RB), Grambling State 1906-20 Willing, Matt (T)	4 1 1 3 3 166 17 18 18 18 18 18 18 18 18 18 18 18 18 18
Wicks, Bob (WR), Utah State. 197 Widby, Ron (P), Tennessee. 1972-7 Widell, Doug (G), Boston College 199 Wildung, Dick (T), Minnesota 1946-51,5 Wilhelm, Matt (LB), Ohio State 201 Wilkers, Elmer (E), Indiana 192 Wilkerson, Bruce (T), Tennessee 1996-9 Wilkins, Gabe (DE/DT), Gardner-Webb 1994-9 Wilkins, Marcus (LB), Texas 2002-0 Williams, AD (E), Pacific 195 Williams, Brian (LB), Southern California 1995-200 Williams, Carence (DE), Prairie View A&M 1970-7 Williams, D.J. (TE), Arkansas 2011-1 Williams, D.J. (RE), Arkansas 2011-1 Williams, Howard (DB), Howard 1962-6 Williams, Kovin (RB), UCLA 199 Williams, Kevin (RB), UCLA 199 Williams, Mark (LB), Ohio State 1967-7 Williams, Travis (RB/KR), Arizona State 1967-7 Williams, Travis (RB/KR), Arizona State 1967-7 Williams, Travis (RB/KR), Arizona State 1967-7 Williams, Travis (RB/KR), Bouthern 1996-200 Will	4 1 1 1 1 1 1 1 1 1 1 1 1 1 1 1 1 1 1 1
Wicks, Bob (WR), Utah State. 197 Widby, Ron (P), Tennessee 1972-7 Widell, Doug (G), Boston College 199 Wildung, Dick (T), Minnesota 1946-51,5 Wilhelm, Matt (LB), Ohio State 201 Wilkers, Elmer (E), Indiana 192 Wilkerson, Bruce (T), Tennessee 1996-9 Wilkins, Gabe (DE/DT), Gardner-Webb 1994-9 Wilkins, Marcus (LB), Texas 2002-0 Williams, Marcus (LB), Texas 2002-0 Williams, Brian (LB), Southern California 1995-200 Williams, Clarence (DE), Prairie View A&M 1970-2 Williams, Dal, (TE), Arkansas 2011-1 Williams, Dal, (TE), Arkansas 2011-1 Williams, Howard (DB), Howard 1962-6 Williams, Howard (DB), Howard 1962-6 Williams, Kourin (RB), UCLA 199 Williams, Mark (LB), Ohio State 199 Williams, Travis (RB/KR), Arizona State 1967-7 Williams, Travis (RB/KR), Arizona State 1967-7 Williams, Travis (RB/KR), Arizona State 1967-7 Williams, Travis (RB/KR), Arizona State 1967-7	4 1 1 3 3 3 16 6 17 3 10 17 17 18 18 18 18 18 18 18 18 18 18 18 18 18
Wicks, Bob (WR), Utah State. 197 Widby, Ron (P), Tennessee. 1972-7 Widell, Doug (G), Boston College 199 Wildung, Dick (T), Minnesota 1946-51,5 Wilhelm, Matt (LB), Ohio State 201 Wilkers, Elmer (E), Indiana 192 Wilkerson, Bruce (T), Tennessee 1996-9 Wilkins, Gabe (DE/DT), Gardner-Webb 1994-9 Wilkins, Marcus (LB), Texas 2002-0 Williams, AD, (E), Pacific 198 Williams, AD, (E), Pacific 198 Williams, Clarence (DE), Prairie View A&M 1970-7 Williams, Carey (DT/DE), Arkansas State 2004-0 Williams, Bevlin (RB), Kansas 198 Williams, Berlad (DE), Auburn 1982-20 Williams, Gerald (DE), Howard 1962-6 Williams, Howard (DB), Howard 1962-6 Williams, Korey (RB), UCLA 199 Williams, Kark (LB), Ohio State 190 Williams, Framon (CB), Louisiana Tech 2007-1 Williams, Travis (RB/KR), Arizona State 1967-7 Williams, Walt (RB), Grambling State 1906-20 Willing, Matt (T), Sou	4 1 1 1 1 1 1 1 1 1 1 1 1 1 1 1 1 1 1 1
Wicks, Bob (WR), Utah State. 197 Widby, Ron (P), Tennessee 1972-7 Widell, Doug (G), Boston College 198 Wildung, Dick (T), Minnesota 1946-51,5 Wilhelm, Matt (LB), Ohio State 201 Wilkens, Elmer (E), Indiana 192 Wilkerson, Bruce (T), Tennessee 1996-9 Wilkins, Gabe (DE/DT), Gardner-Webb 1994-9 Wilkins, Gabe (DE/DT), Gardner-Webb 1994-9 Wilkins, Marcus (LB), Texas 2002-0 Williams, A.D. (E), Pacific 195 Williams, A.D. (E), Pacific 195 Williams, Brian (LB), Southern California 1995-200 Williams, Carence (DE), Prairie View A&M 1970-7 Williams, Carence (DE), Prairie View A&M 1970-7 Williams, Delvin (RB), Kansas 2011-1 Williams, Delvin (RB), Kansas 2011-1 Williams, Gerald (DE), Auburn 198 Williams, KD, (LB), Henderson State 2000-0 Williams, Karix (LB), Nion State 190 Williams, Perry (RB), Purdue 1962-6 Williams, Rarix (LB), Gibb State 196-7 Williams, Mark	4 1 1 1 1 1 1 1 1 1 1 1 1 1 1 1 1 1 1 1
Wicks, Bob (WR), Utah State. 197 Widby, Ron (P), Tennessee. 1972-7 Widell, Doug (G), Boston College 199 Wildung, Dick (T), Minnesota 1946-51,5 Wilhelm, Matt (LB), Ohio State 201 Wilkers, Elmer (E), Indiana 192 Wilkerson, Bruce (T), Tennessee 1996-9 Wilkins, Gabe (DE/DT), Gardner-Webb 1994-9 Wilkins, Marcus (LB), Texas 2002-0 Williams, Rarcus (LB), Texas 2002-0 Williams, Brian (LB), Southern California 1995-200 Williams, Glarence (DE), Prairie View A&M 1970-2 Williams, Carence (DE), Prairie View A&M 1970-2 Williams, Delvin (RB), Kansas 2011-1 Williams, Delvin (RB), Kansas 198 Williams, Howard (DB), Howard 1962-6 Williams, Howard (DB), Howard 1962-6 Williams, Kouri (RB), Clusiana 198 Williams, Mark (LB), Ohio State 199 Williams, Mark (LB), Ohio State 199 Williams, Travis (RB/KR), Arizona State 196-7 Williams, Walt (RB), Grambling State 2004-0 Will	4 1 1 1 1 1 1 1 1 1 1 1 1 1 1 1 1 1 1 1
Wicks, Bob (WR), Utah State. 197 Widby, Ron (P), Tennessee 1972-7 Widell, Doug (G), Boston College 198 Wildung, Dick (T), Minnesota 1946-51,5 Wilhelm, Matt (LB), Ohio State 201 Wilkens, Elmer (E), Indiana 192 Wilkerson, Bruce (T), Tennessee 1996-9 Wilkins, Gabe (DE/DT), Gardner-Webb 1994-9 Wilkins, Gabe (DE/DT), Gardner-Webb 1994-9 Wilkins, Marcus (LB), Texas 2002-0 Williams, A.D. (E), Pacific 195 Williams, A.D. (E), Pacific 195 Williams, Brian (LB), Southern California 1995-200 Williams, Carence (DE), Prairie View A&M 1970-7 Williams, Carence (DE), Prairie View A&M 1970-7 Williams, Delvin (RB), Kansas 2011-1 Williams, Delvin (RB), Kansas 2011-1 Williams, Gerald (DE), Auburn 198 Williams, KD, (LB), Henderson State 2000-0 Williams, Karix (LB), Nion State 190 Williams, Perry (RB), Purdue 1962-6 Williams, Rarix (LB), Gibb State 196-7 Williams, Mark	4 1 1 28 8 1 1 1 1 1 1 3 3 1 1 1 1 1 3 3 1 1 1 1

Winslow, Paul (HB), North Carolina Central .	1971 7	
Winter, Blaise (DE/NT), Syracuse		
Winters, Chet (RB), Oklahoma		
Winters, Frank (C/G), Western Illinois	. 1992-2002 156	
Winther, Wimpy (C), Mississippi	1971 11	
Wishom, Jerron (CB), Louisiana Tech		
Wisne, Jerry (T), Notre Dame	2002 2	
Withrow, Cal (C), Kentucky		
Witte, Earl (B), Gustavus Adolphus		
Wizbicki, Alex (B), Holy Cross		
Wood, Bobby (T), Alabama	1940 2	
Woodin, Whitey (G), Marquette		
Woods, Jerry (S), Northern Michigan		
Woodside, Keith (RB), Texas A&M		
Woodson, Charles (CB/S), Michigan		
Workman, Vince (RB), Ohio State		
Worthy, Jerel (DE), Michigan State	2012 14	
Wortman, Keith (G), Nebraska	1972-75 46	
Wright, Randy (QB), Wisconsin		
Wright, Steve (T), Alabama		
Wuerffel, Danny (QB), Florida		
Wunsch, Harry (G), Notre Dame		
Wynn, DeShawn (RB), Florida		
When Jarius (DE) Coordin		
Wynn, Jarius (DE), Georgia	2009-11 36	
γ		
Young, Billy (G), Ohio State	1929 2	
Young, Billy (G), Ohio StateYoung, Glenn (DB), Purdue	1929 2 1956 4	
Young, Billy (G), Ohio State Young, Glenn (DB), Purdue Young, Paul (C), Oklahoma	1929 2 1956 4	
Young, Billy (G), Ohio State Young, Glenn (DB), Purdue Young, Paul (C), Oklahoma Z	1929 2 1956 4 1933 2	
Y Young, Billy (G), Ohio State. Young, Glenn (DB), Purdue. Young, Paul (C), Oklahoma. Z Zarnas, Gust (G), Ohio State.	1929 2 1956 4 1933 2	
Y Young, Billy (G), Ohio State. Young, Glenn (DB), Purdue. Young, Paul (C), Oklahoma. Z Zarnas, Gust (G), Ohio State. Zatkoff, Roger (LB), Michigan	1929 2 1956 4 1933 2 1939-40 14 1953-56 48	
Y Young, Billy (G), Ohio State. Young, Glenn (DB), Purdue. Young, Paul (C), Oklahoma. Z Zarnas, Gust (G), Ohio State Zatkoff, Roger (LB), Michigan Zeller, Joe (G), Indiana.	1929 2 1956 4 1933 2 1939-40 14 1953-56 48 1932 14	
Y Young, Billy (G), Ohio State. Young, Glenn (DB), Purdue. Young, Paul (C), Oklahoma. Z Zarnas, Gust (G), Ohio State. Zatkoff, Roger (LB), Michigan Zeller, Joe (G), Indiana Zendejas, Max (K), Arizona.		
Y Young, Billy (G), Ohio State. Young, Glenn (DB), Purdue. Young, Paul (C), Oklahoma. Z Zarnas, Gust (G), Ohio State Zatkoff, Roger (LB), Michigan Zeller, Joe (G), Indiana Zendejas, Max (K), Arizona Zeno, Lance (C), UCLA		
Young, Billy (G), Ohio State. Young, Glenn (DB), Purdue. Young, Paul (C), Oklahoma. Z Zarnas, Gust (G), Ohio State Zatkoff, Roger (LB), Michigan Zeller, Joe (G), Indiana. Zendejas, Max (K), Arizona Zeno, Lance (C), UCLA Zimmerman, Don (WR), Northeast Louisiana		
Y Young, Billy (G), Ohio State. Young, Glenn (DB), Purdue. Young, Paul (C), Oklahoma. Z Zarnas, Gust (G), Ohio State Zatkoff, Roger (LB), Michigan Zeller, Joe (G), Indiana Zendejas, Max (K), Arizona Zeno, Lance (C), UCLA Zimmerman, Don (WR), Northeast Louisiana Zoll, Carl (G), No College.		
Y Young, Billy (G), Ohio State. Young, Glenn (DB), Purdue. Young, Paul (C), Oklahoma. Z Zarnas, Gust (G), Ohio State Zatkoff, Roger (LB), Michigan Zeller, Joe (G), Indiana Zendejas, Max (K), Arizona Zeno, Lance (C), UCLA Zimmerman, Don (WR), Northeast Louisiana Zoll, Carl (G), No College Zoll, Dick (G), Indiana Zoll, Garl (G), No College.		
Y Young, Billy (G), Ohio State. Young, Glenn (DB), Purdue. Young, Paul (C), Oklahoma. Z Zarnas, Gust (G), Ohio State Zatkoff, Roger (LB), Michigan Zeller, Joe (G), Indiana Zendejas, Max (K), Arizona Zeno, Lance (C), UCLA Zimmerman, Don (WR), Northeast Louisiana Zoll, Carl (G), No College. Zoll, Dick (G), Indiana Zoll, Martin (G), No College. Zombo, Frank (LB), Central Michigan		
Young, Billy (G), Ohio State. Young, Glenn (DB), Purdue. Young, Paul (C), Oklahoma. Z Zarnas, Gust (G), Ohio State Zatkoff, Roger (LB), Michigan Zeller, Joe (G), Indiana Zendejas, Max (K), Arizona Zeno, Lance (C), UCLA Zimmerman, Don (WR), Northeast Louisiana Zoll, Carl (G), No College. Zoll, Dick (G), Indiana Zoll, Martin (G), No College. Zombo, Frank (LB), Central Michigan Zorn, Jim (QB), Cal Poly-Pomona		
Young, Billy (G), Ohio State. Young, Glenn (DB), Purdue. Young, Paul (C), Oklahoma. Z Zarnas, Gust (G), Ohio State Zatkoff, Roger (LB), Michigan Zeller, Joe (G), Indiana Zendejas, Max (K), Arizona Zeno, Lance (C), UCLA Zimmerman, Don (WR), Northeast Louisiana Zoll, Carl (G), No College. Zoll, Dick (G), Indiana. Zoll, Martin (G), No College. Zombo, Frank (LB), Central Michigan Zorn, Jim (QB), Cal Poly-Pomona Zuidmulder, Dave (B), St. Ambrose.		
Y Young, Billy (G), Ohio State. Young, Glenn (DB), Purdue. Young, Paul (C), Oklahoma. Z Zarnas, Gust (G), Ohio State. Zatkoff, Roger (LB), Michigan Zeller, Joe (G), Indiana Zendejas, Max (K), Arizona Zeno, Lance (C), UCLA Zimmerman, Don (WR), Northeast Louisiana Zoll, Carl (G), No College. Zoll, Dick (G), Indiana Zoll, Martin (G), No College. Zombo, Frank (LB), Central Michigan Zorn, Jim (QB), Cal Poly-Pomona Zuidmulder, Dave (B), St. Ambrose. Zupek, Al (E), Lawrence.		
Young, Billy (G), Ohio State. Young, Glenn (DB), Purdue. Young, Paul (C), Oklahoma. Z Zarnas, Gust (G), Ohio State Zatkoff, Roger (LB), Michigan Zeller, Joe (G), Indiana Zendejas, Max (K), Arizona Zeno, Lance (C), UCLA Zimmerman, Don (WR), Northeast Louisiana Zoll, Carl (G), No College. Zoll, Dick (G), Indiana. Zoll, Martin (G), No College. Zombo, Frank (LB), Central Michigan Zorn, Jim (QB), Cal Poly-Pomona Zuidmulder, Dave (B), St. Ambrose.		



2012 REVIEW

ALL-TIME GREEN BAY UNIFORM NUMBERS

1925-2012

►With help from the Pro Football Hall of Fame, which provided		
game programs dating back to 1925 (when the team first printed		
uniform numbers), the Packers constructed this list.		

uniform numbers), the Packers constructed this list.

Players who wore multiple numbers during their Packers tenure are denoted with an asterisk (*).

►All players in this section are believed to have played in at least one league game in the corresponding number. Players who were listed on a numerical program roster but did not play that season were omitted.

►The team invites anyone who can provide further evidence, using the same criteria, to contact the public relations office.

1

*Lambeau, Earl "Curly" (B), Notre Dame 1925-26

2

3

•		
Cyre, Hector (T), Gonzaga1926		
*Monnett, Bob (B), Michigan State		
Miller, Paul (B), South Dakota State 1936-38		
Feathers, Beattie (B), Tennessee1940		
Canadeo, Tony (B), Gonzaga 1941-44, 46-52		
*McKay, Roy (B), Texas		
Agajanian, Ben (K), New Mexico1961		
RETIRED FOR CANADEO, 1952		

4

-	
+1 II W (D) N I I I 1005 00	
*Lewellen, Verne (B), Nebraska 1925-26)
*Schneidman, Herm (B), Iowa 1935-37	7
Fusina, Chuck (QB), Penn State 1986	ì
Dawson, Dale (K), Eastern Kentucky 1988	3
Favre, Brett (QB), Southern Mississippi 1992-2007	7
RETIRED FOR FAVRE, TBD	

5

*O'Donnell, Dick (E), Minnesota 1925-26
*Purdy, Pid (B), Beloit
*Baker, Roy (B), Southern California 1928
*Monnett, Bob (B), Michigan State 1936-37
*Bruder, Hank (B), Northwestern 1938-39
*Riddick, Ray (E), Fordham 1940-41
Hornung, Paul (B), Notre Dame 1957-62, 64-66
Ferragamo, Vince (QB), Nebraska 1986
Gillus, Willie (QB), Norfolk State
*Majkowski, Don (QB), Virginia
Burrow, Curtis (K), Central Arkansas
Dullow, Guille (N), Gential Alkalisas

6

Landeta, Sean (P), Towson State 1998 Hanson, Chris (P), Marshall 1999 Wuerffel, Danny (QB), Florida 2000 O'Sullivan, J.T. (QB), California-Davis 2004 Martin, Ingle (QB), Furman 2006)
Kapinos, Jeremy (P), Penn State 2008-09	Į
_	

8

LeJeune, Walt (G), Heidelberg 19	25-26
*Uram, Andy (B), Minnesota 19	38-39
*Rohrig, Herman (B), Nebraska	.1941
Kahler, Bob (B), Nebraska19	42-44
Mosley, Russ (B), Alabama 19	45-46
*Forte, Bob (B), Arkansas	46-53
*Pelfrey, Ray (E), Eastern Kentucky	. 1951
Zendejas, Max (K), Arizona	87-88
Dilweg, Anthony (QB), Duke 19	89-90
Brunell, Mark (QB), Washington	
Longwell, Ryan (K), California 1997	-2005
Masthay, Tim (P), Kentucky 20	10-12

9

*Woodin, Whitey (G), Marquette 1925-2
*Earp, Jug (C), Monmouth
Borak, Fritz (E), Creighton
Dorsey, Dean (K), Toronto
Wagner, Bryan (P), Cal State-Northridge 1992-9
Borgognone, Dirk (K), Pacific
McMahon, Jim (QB), Brigham Young 1995-9
Bidwell, Josh (P), Oregon
Barker, Bryan (P), Santa Clara
Ryan, Jon (P), Regina (Canada) 2006-0

10

11

Carlson, Wes (G), St. John's
McGaw, Walter (G), Beloit1926
*Dunn, Red (B), Marquette
Bloodgood, Elbert (B), Nebraska1930
*Grove, Roger (B), Michigan State 1931-34
*Scherer, Bernie (E), Nebraska1937
Katalinas, Leo (T), Catholic Univ
Norton, Rick (QB), Kentucky1970
Broussard, Steve (P), Southern Mississippi 1975
Beverly, David (P), Auburn 1975-80
Garcia, Eddie (K), Southern Methodist 1983-84
Prokop, Joe (P), Cal Poly-Pomona1985
Risher, Alan (QB), Louisiana State 1987
Detmer, Ty (QB), Brigham Young1993, 95

PACKERS UNIFORM NUMBER RECORDS

Most Numbers, Career:

9 Mike Michalske (19, 24, 28, 30, 31, 33, 36, 40, 63) 8 Arnie Herber (12, 16, 19, 26, 38, 41, 45, 68)

Most Players to Wear Number in Game: 36 players have worn No. 23 Fewest Players to Wear Number in Game:

1 player has worn No. 1 (Curly Lambeau, 1925-26)

	n for numbering players, with a vague exemption for "nationally 14) changed their jerseys to conform to the system. According to
DID YOU KNOW	
Davenport, Bill (HB), Hardin-Simmons1931	Danelo, Joe (K), Washington State1975
*Dunn, Red (B), Marquette1929-30	Walker, Randy (P), Northwestern (La.) State 1974
*Hill, Don (B), Stanford	Duncan, Ken (P), Tulsa1971
Skeate, Gil (FB), Gonzaga	*Roach, John (QB), Southern Methodist 1952-56
Harris, Jack (B), Wisconsin 1925-26	Robinson, Charley (G), Morgan State1951 *Rote, Tobin (QB), Rice1952-56
16	Drulis, Chuck (G), Temple
RETIRED FOR STARR, 1973	Ferry, Lou (T), Villanova
*Starr, Bart (QB), Alabama	Cremer, Ted (E), Auburn1948
Held, Paul (QB), San Jose State	*Urban, Alex (E), South Carolina
Garrett, Bob (QB), Stanford	Kercher, Bob (DE), Georgetown
*Parilli, Babe (QB), Kentucky	Falkenstein, Tony (FB), St. Mary's (Calif.) 1943
*Afflis, Dick (G), Nevada1951	Vant Hull, Fred (G), Minnesota 1942
Tassos, Damon (G), Texas A&M 1947-49	Shirey, Fred (T), Nebraska
*Bennett, Earl (G), Hardin-Simmons	Disend, Leo (T), Albright1936
Frankowski, Ray (G), Washington	Bruder, Hank (B), Northwestern
Hinte, Hal (E), Pittsburgh	*Monnett, Bob (B), Michigan State
Lyman, Del (T), UCLA	Saunders, Russ (FB), Southern California 1931
*Brock, Lou (B), Purdue1940	*Fitzgibbon, Paul (B), Creighton1930
*Johnston, Chester (B), Marquette 1935-38	Young, Billy (G), Ohio State
Young, Paul (C), Oklahoma1933	Tuttle, George (E), Minnesota1927
Shelley, Dexter (B), Texas	*Purdy, Pid (B), Beloit
*Smith, Red (G), Notre Dame1929 *Dunn, Red (B), Marquette1931	Wilkens, Elmer (E), Indiana
*Minick, Paul (G), Iowa	18
*Enright, Rex (FB), Notre Dame	Hentrich, Craig (P), Notre Dame1994-97
*Basing, Myrt (B), Lawrence 1925-26	*King, Don (DB), Southern Methodist 1987
15	Bracken, Don (P), Michigan 1985-90
	Whitehurst, David (QB), Furman
RETIRED FOR HUTSON, 1951	Tagge, Jerry (QB), Nebraska1972-74
Hutson, Don (E/DB), Alabama	*Williams, Travis (RB/KR), Arizona State1967
*McNally (Blood), Johnny (B), St. John's 1933-34	*McHan, Lamar (QB), Arkansas 1950-60
Zuver, Merle (C), Nebraska1930 *Fitzgibbon, Paul (B), Creighton1931-32	Cody, Ed (B), Purdue
*Hill, Don (B), Stanford	Pregulman, Merv (G), Michigan
Lollar, Slick (FB), Samford	*Bucchianeri, Mike (G), Indiana
*Lambeau, Earl "Curly" (B), Notre Dame 1927	Wehba, Ray (E), Southern California 1944
Gardner, Milton (G), Wisconsin 1925-26	Isbell, Cecil (B), Purdue
14	*Sauer, George (B), Nebraska
	*Bultman, Art (C), Marquette
Kight, Kelvin (WR/KR), Florida	Wilson, Faye (B), Texas A&M
Bono, Steve (QB), UCLA	*Dunn, Red (B), Marquette1930
Jacke, Chris (K), Texas-El Paso	*Baker, Roy (B), Southern California 1929
Renner, Bill (P), Virginia Tech 1986-87	*Darling, Bernard (C), Beloit 1927-28
Scribner, Bucky (P), Kansas 1983-84	*Lidberg, Carl (FB), Minnesota1926
Marcol, Chester (K), Hillsdale1972-80	Larson, Fred (C), Notre Dame1925
Horn, Don (QB), San Diego State 1967-70	17
*Bruder, Hank (B), Northwestern	
Norton, Marty (B), Hamline	Nall, Craig (QB), Northwestern (La.) State 2003-04, 07 Swain, Brett (WR), San Diego State
	Rayner, Dave (K), Michigan State
13	Copeland, Russell (WR), Memphis State 1998
Rodgers, Aaron (QB), California 2005-12	McJulien, Paul (P), Jackson State 1991-92
Rubley, T.J. (QB), Tulsa	Wright, Randy (QB), Wisconsin
*Dickey, Lynn (QB), Kansas State	*Birney, Tom (K), Michigan State1980 Stachowicz, Ray (P), Michigan State1981-82
Milan, Don (QB), Cal Poly-San Luis Obispo 1975 Dowling, Brian (QB), Yale	Sproul, Dennis (QB), Arizona State
*Hadl, John (QB), Kansas	Johnson, Randy (QB), Texas A&I
Del Gaizo, Jim (QB), Tampa	Hunter, Scott (QB), Alabama 1971-73
Bratkowski, Zeke (QB), Georgia 1963-68, 71	*James, Claudis (WR), Jackson State
*Monnett, Bob (B), Michigan State 1935-36	*McHan, Lamar (QB), Arkansas
*Baker, Frank (E), Northwestern1931	*Starr, Bart (QB), Alabama1956
*Herber, Arnie (B), Regis	*Parilli, Babe (QB), Kentucky
*Baker, Roy (B), Southern California	*Dreyer, Wally (B), Wisconsin
Hearden, Tom (B), Notre Dame	Cifers, Bob (B), Tennessee
*Rosatti, Rudy (T), Michigan	Gillette, Jim (B), Virginia1947
Abramson, George (G/T), Minnesota 1925	Mitchell, Charles (B), Tulsa
12	*Brock, Lou (B), Purdue
	*Scherer, Bernie (E), Nebraska
Sander, B.J. (P), Ohio State	*Herber, Arnie (B), Regis
Hasselbeck, Matt (QB), Boston College 1999-2000	Zeller, Joe (G), Indiana
	Name of the Control of the State of the Stat

In 1952, the National Football League established a system for numbering players, with a vague exemption for "nationally known players." A year later, such players as Otto Graham (60 to 14) changed their jerseys to conform to the system. According to the mandate, quarterbacks and kickers were numbered 1-19, running and defensive backs 20-49, centers and linebackers 50-59, defensive linemen, guards and tackles 60-79 and receivers 80-89. In March 2004, NFL owners voted to allow receivers to wear 10-19.

ALL-TIME NUMBERS

Vataha, Randy (WR), Stanford	Cuff, Ward (B), Marguette
Zorn, Jim (QB), Cal Poly-Pomona1985	Smith, Ed (HB), Texas Mines 1948-49
Shield, Joe (QB), Trinity (Conn.)	DiPierro, Ray (G), Ohio State 1950-51
*Washington, Chuck (DB), Arkansas 1987	Jeter, Bob (DB), Iowa
Tomczak, Mike (QB), Ohio State1991	*Hall, Charlie (CB), Pittsburgh 1971-74
Pederson, Doug (QB), Northeast La 1996-98, 2001-04	*Hadl, John (QB), Kansas1975
Holiday, Carlyle (WR), Notre Dame 2006-07	Wagner, Steve (DB), Wisconsin 1976-79
Cobb, Randall (WR), Kentucky 2011-12	Jolly, Mike (S), Michigan 1980, 82-83
10	Crouse, Ray (RB), Nevada-Las Vegas1984
19	Fullwood, Brent (RB), Auburn1987-90
McAuliffe, Jack (HB), Beloit	Fuller, Joe (CB), Northern Iowa
Mayer, Frank (G), Notre Dame 1927	Carter, Carl (CB), Texas Tech
*Smith, Red (G), Notre Dame1927	Duckett, Forey (CB), Nevada-Reno 1994
*Bowdoin, Jim (G), Alabama	Newsome, Craig (CB), Arizona State 1995-98
*Nash, Tom (E), Georgia	Berry, Gary (S), Ohio State2000
Hanny, Frank (T), Indiana	Jue, Bhawoh (CB/S), Penn State 2001-04
*McCrary, Hurdis (B), Georgia	Little, Earl (S), Miami (Fla.)2005
*Michalske, Mike (G), Penn State1932	Woodson, Charles (CB/S), Michigan 2006-12
Mott, Norm (B), Georgia1933	22
*Norgard, Al (E), Stanford	
*Herber, Arnie (B), Regis	*Quatse, Jess (T), Pittsburgh1933
Mulleneaux, Carl (E), Utah State 1938-41, 45-46	*Dilweg, Lavvie (E), Marquette
*Bucchianeri, Mike (G), Indiana	*Gantenbein, Milt (E), Wisconsin 1935-40
*Riddick, Ray (E), Fordham	Pannell, Ernie (T), Texas A&M 1941-42, 45
McDougal, Bob (B), Miami (Fla.)	*Riddick, Ray (E), Fordham
Olsen, Ralph (E), Utah	*Evans, Dick (E), Iowa
Baldwin, Al (E), Arkansas	Bilda, Dick (B), Marquette1944
*Orlich, Dan (E), Nevada	*McKay, Roy (B), Texas
Brown, Carlos (QB), Pacific 1975-76	*Rhodemyre, Jay (C/LB), Kentucky 1948-49
Douglass, Bobby (QB), Kansas	Grimes, Billy (HB), Oklahoma A&M 1950-52
*Birney, Tom (K), Michigan State 1979-80	*Boone, J.R. (B), Tulsa
Pisarkiewicz, Steve (QB), Missouri	Papit, Johnny (HB), Virginia
Campbell, Rich (QB), California 1981-84 *Schroeder, Bill (WR), Wisconsin-La Crosse 1994	Roberts, Bill (HB), Dartmouth
Jones, Jamal (WR/KR), North Carolina A&T 2005	*Butler, Bill (B), Chattanooga
Bodiford, Shaun (WR), Portland State 2006-07	Pitts, Elijah (RB), Philander Smith 1961-69, 71
Ealy, Biren (WR), Houston	Staggers, Jon (WR), Missouri 1972-74
Lary, Direit (Witt), Houston	Lee, Mark (CB), Washington
20	Billups, Lewis (CB), North Alabama 1992
	McGill, Lenny (CB), Arizona State 1994-95
*Enright, Rex (FB), Notre Dame	Brooks, Bucky (CB), North Carolina 1996-97
*O'Donnell, Dick (E), Minnesota 1927-28	Holmes, Darick (RB), Portland State 1998
*Lambeau, Earl "Curly" (B), Notre Dame	Parker, De'Mond (RB), Oklahoma 1999-2000
*McNally (Blood), Johnny (B), St. John's 1931-32 Greeney, Norm (G), Notre Dame	Thibodeaux, Keith (CB), Northwestern (La.) St 2001
Casper, Charley (B), Texas Christian	Metcalf, Eric (RB/KR), Texas 2002
*Sandifer, Dan (B), Louisiana State	Luchey, Nick (FB), Miami (Fla.) 2003-04
Bailey, Byron (HB), Washington State 1953	Manuel, Marquand (S), Florida2006
Miller, Don (B), Southern Methodist 1954	Lee, Pat (CB), Auburn
Bookout, Billy (DB), Austin	McMillian, Jerron (S), Maine
Petitbon, John (DB), Notre Dame1957	22
Francis, Joe (B), Oregon State 1958-59	23
Widby, Ron (P), Tennessee 1972-73	*Woodin, Whitey (G), Marquette 1927-31
*Tullis, Walter (WR), Delaware State 1978	*Minick, Paul (G), Iowa1929
Turner, Wylie (DB), Angelo State 1979-80	Smith, Ben (E), Alabama
Williams, Delvin (RB), Kansas 1981	Witte, Earl (B), Gustavus Adolphus
Winters, Chet (RB), Oklahoma	Mattos, Harry (B), St. Mary's (Calif.)
Turner, Maurice (RB), Utah State	Daniell, Averell (T), Pittsburgh
Berry, Ed (DB), Utah State	*Urban, Alex (E), South Carolina
Cook, Kelly (RB), Oklahoma State	Ohlgren, Earl (DE), Minnesota
Hargrove, James (RB), Wake Forest 1987	*Perkins, Don (FB), Platteville St. Teachers 1943
McGruder, Michael (CB), Kent State1989	Goodnight, Clyde (E), Tulsa
Williams, Kevin (RB), UCLA	Pritko, Steve (E), Villanova
*Cooks, Kerry (S), Iowa	Jansante, Val (E), Duquesne1951
Rossum, Allen (CB/KR), Notre Dame 2000-01	*Nussbaumer, Bob (B), Michigan1951
Anderson, Marques (S), UCLA 2002-03	*Sandifer, Dan (B), Louisiana State
Jackson, James (RB), Miami (Fla.)2004 *Roman, Mark (S), Louisiana State2005	*Capuzzi, Jim (B), Cincinnati
RUITAII. Mark (5). LUUISIAIIA SIALE 2005	
	Young, Gienn (DB), Purdue1950
*Bigby, Atari (S), Central Florida 2006-10	Young, Glenn (DB), Purdue
	*Romine, Al (HB), Alabama
*Bigby, Atari (S), Central Florida 2006-10	*Romine, Al (HB), Alabama
*Bigby, Atari (S), Central Florida	*Romine, Al (HB), Alabama
*Bigby, Atari (S), Central Florida	*Romine, AI (HB), Alabama
*Bigby, Atari (S), Central Florida	*Romine, Al (HB), Alabama
*Bigby, Atari (S), Central Florida 2006-10 Green, Alex (RB), Hawaii 2011-12 21 *Lewellen, Verne (B), Nebraska 1927 *Purdy, Pid (B), Beloit 1927 *Baker, Roy (B), Southern California 1928	*Romine, AI (HB), Alabama
*Bigby, Atari (S), Central Florida 2006-10 Green, Alex (RB), Hawaii 2011-12 21 21 21 21 221 21 21 21 21 21 22 .	*Romine, AI (HB), Alabama 1958 Winslow, Paul (HB), North Carolina Central 1960 Norton, Jerry (DB), Southern Methodist. 1963-64 *Williams, Travis (RB/KR), Arizona State 1967-70 Hudson, Bob (RB), Northeastern (Okla.) State 1972 Leigh, Charlie (RB), No College 1974 Randolph, Terry (DB), American International 1977 Harvey, Maurice (S), Ball State 1981-83
*Bigby, Atari (S), Central Florida 2006-10 Green, Alex (RB), Hawaii 2011-12 21 *Lewellen, Verne (B), Nebraska 1927 *Purdy, Pid (B), Beloit 1927 *Baker, Roy (B), Southern California 1928 *Nash, Tom (E), Georgia 1928 Evans, Jack (B), California 1929	*Romine, AI (HB), Alabama 1958 Winslow, Paul (HB), North Carolina Central 1960 Norton, Jerry (DB), Southern Methodist 1963-64 *Williams, Travis (RB/KR), Arizona State 1967-70 Hudson, Bob (RB), Northeastern (Okla.) State 1972 Leigh, Charlie (RB), No College 1974 Randolph, Terry (DB), American International 1977 Harvey, Maurice (S), Ball State 1981-83 Clanton, Chuck (DB), Auburn 1985
*Bigby, Atari (S), Central Florida 2006-10 Green, Alex (RB), Hawaii 2011-12 21	*Romine, AI (HB), Alabama
*Bigby, Atari (S), Central Florida	*Romine, AI (HB), Alabama 1958 Winslow, Paul (HB), North Carolina Central 1960 Norton, Jerry (DB), Southern Methodist. 1963-64 *Williams, Travis (RB/KR), Arizona State 1967-70 Hudson, Bob (RB), Northeastern (Okla.) State 1972 Leigh, Charlie (RB), No College 1974 Randolph, Terry (DB), American International 1977 Harvey, Maurice (S), Ball State 1981-83 Clanton, Chuck (DB), Auburn 1985 Greene, Tiger (S), Western Carolina 1986-90 McCloughan, Dave (CB), Colorado 1992
*Bigby, Atari (S), Central Florida 2006-10 Green, Alex (RB), Hawaii 2011-12 21	*Romine, AI (HB), Alabama 1958 Winslow, Paul (HB), North Carolina Central 1960 Norton, Jerry (DB), Southern Methodist. 1963-64 *Williams, Travis (RB/KR), Arizona State 1967-70 Hudson, Bob (RB), Northeastern (Okla.) State 1972 Leigh, Charlie (RB), No College 1974 Randolph, Terry (DB), American International 1977 Harvey, Maurice (S), Ball State 1981-83 Clanton, Chuck (DB), Auburn 1985 Greene, Tiger (S), Western Carolina 1986-90 McCloughan, Dave (CB), Colorado 1992 Walker, Sammy (CB), Texas Tech. 1993
*Bigby, Atari (S), Central Florida	*Romine, AI (HB), Alabama
*Bigby, Atari (S), Central Florida	*Romine, AI (HB), Alabama 1958 Winslow, Paul (HB), North Carolina Central 1960 Norton, Jerry (DB), Southern Methodist. 1963-64 *Williams, Travis (RB/KR), Arizona State 1967-70 Hudson, Bob (RB), Northeastern (Okla.) State 1972 Leigh, Charlie (RB), No College 1974 Randolph, Terry (DB), American International 1977 Harvey, Maurice (S), Ball State 1981-83 Clanton, Chuck (DB), Auburn 1985 Greene, Tiger (S), Western Carolina 1986-90 McCloughan, Dave (CB), Colorado 1992 Walker, Sammy (CB), Texas Tech. 1993

Jenkins, Billy (S), Howard2001	Peprah, Charlie (S), Alabama 2006-08, 10-11
Gordon, Darrien (CB/KR), Stanford	Harris, DuJuan (RB), Troy
*Roman, Mark (S), Louisiana State 2004	, , , , , , , , , , , , , , , , , , ,
Herron, Noah (RB), Northwestern 2005-06	27
Nance, Dimitri (RB), Arizona State 2010	*Basing, Myrt (B), Lawrence
24	*Molenda, Bo (B), Michigan
Jones, Bruce (G), Alabama1927-28	*Hinkle, Clarke (FB), Bucknell1932
*McNally (Blood), Johnny (B), St. John's 1929-30	*Hubbard, Cal (T), Centenary, Geneva
Don Carlos, Waldo (C), Drake	*Bruder, Hank (B), Northwestern 1935-36
*Perry, Claude (T), Alabama1932	Midler, Lou (DE), Minnesota1940
Sarafiny, Al (C), St. Edward's	Ranspot, Keith (E), Southern Methodist
*Michalske, Mike (G), Penn State	Adams, Chet (T), Ohio State
O'Connor, Bob (T), Stanford	*Barnett, Solon (T), Baylor
*Reid, Floyd (HB), Georgia	Jacobs, Jack (B), Oklahoma
Wood, Willie (S), Southern California 1960-71	Coutre, Larry (HB), Notre Dame
McBride, Ron (RB), Missouri 1973	Switzer, Veryl (B), Kansas State 1954-55
Gray, Johnnie (S), Cal State-Fullerton 1975-83	Gorgal, Ken (DB), Purdue1956
Jakes, Van (CB), Kent State	Symank, John (DB), Florida 1957-62
Cade, Mossy (DB), Texas	Mack, Red (WR), Notre Dame1966
Hauck, Tim (S), Montana	*James, Claudis (WR), Jackson State 1967-68
Hayden, Aaron (RB), Tennessee1997 Edwards, Antuan (CB/S), Clemson1999-2003	*Randolph, Al (DB), Iowa
Thomas, Joey (CB), Montana State 2004-05	Taylor, Cliff (RB), Memphis State1976
Bush, Jarrett (CB/S), Utah State	Hayes, Gary (DB), Fresno State 1984-86
	Elliott, Tony (DB), Central Michigan 1987
25	Fontenot, Herman (RB), Louisiana State 1989-90
*Rosatti, Rudy (T), Michigan	Buckley, Terrell (CB), Florida State 1992-94
Griffen, Harold (C), Iowa1928	Jones, Calvin (RB), Nebraska
*Minick, Paul (G), Iowa	Blair, Michael (RB), Ball State
*Woodin, Whitey (G), Marquette	McBride, Tod (CB/S), UCLA
*Engelmann, Wuert (B), South Dakota St 1931-33 *Evans, Lon (G), Texas Christian	Blackmon, Will (CB), Boston College 2006-09
*Sauer, George (B), Nebraska 1935-36	Smith, Anthony (S), Syracuse
*Jankowski, Ed (B), Wisconsin	
Zupek, Al (E), Lawrence	28
West, Pat (B), Southern California	*Smith, Red (G), Notre Dame
Wizbicki, Alex (B), Holy Cross	*McCrary, Hurdis (B), Georgia 1929-30
Davis, Harper (B), Mississippi State1951 Losch, Jack (HB), Miami (Fla.)1956	*Michalske, Mike (G), Penn State
Kinard, Billy (B), Mississippi	Maddox, George (T), Kansas State
	Maddox, deorge (1), Nansas otate
Brown, Tim (HB), Ball State	Smith, Ed (B), New York Univ
Brown, Tim (HB), Ball State	Smith, Ed (B), New York Univ
*Butler, Bill (B), Chattanooga	Christman, Paul (QB), Missouri
*Butler, Bill (B), Chattanooga	Christman, Paul (QB), Missouri
*Butler, Bill (B), Chattanooga	Christman, Paul (QB), Missouri
*Butler, Bill (B), Chattanooga	Christman, Paul (QB), Missouri 1950 Thomason, Bobby (QB), Virginia Military 1951 Self, Clarence (B), Wisconsin 1952, 54-55 *Rowser, John (DB), Michigan 1967 Harden, Leon (S), Texas-El Paso 1970
*Butler, Bill (B), Chattanooga	Christman, Paul (QB), Missouri
*Butler, Bill (B), Chattanooga	Christman, Paul (QB), Missouri 1950 Thomason, Bobby (QB), Virginia Military 1951 Self, Clarence (B), Wisconsin 1952, 54-55 *Rowser, John (DB), Michigan 1967 Harden, Leon (S), Texas-El Paso 1970 Buchanon, Willie (CB), San Diego State 1972-78 McLeod, Mike (DB), Montana State 1984-85
*Butler, Bill (B), Chattanooga	Christman, Paul (QB), Missouri
*Butler, Bill (B), Chattanooga	Christman, Paul (QB), Missouri 1950 Thomason, Bobby (QB), Virginia Military 1951 Self, Clarence (B), Wisconsin 1952, 54-55 *Rowser, John (DB), Michigan 1967 Harden, Leon (S), Texas-El Paso 1970 Buchanon, Willie (DB), San Diego State 1972-78 McLeod, Mike (DB), Montana State 1984-85 Watts, Elbert (DB), Southern California 1988-90 Pitts, Ron (CB), UCLA 1988-90 Mullen, Roderick (CB/S), Grambling State 1995-97
*Butler, Bill (B), Chattanooga	Christman, Paul (QB), Missouri 1950 Thomason, Bobby (QB), Virginia Military 1951 Self, Clarence (B), Wisconsin 1952, 54-55 *Rowser, John (DB), Michigan 1967 Harden, Leon (S), Texas-El Paso 1970 Buchanon, Willie (CB), San Diego State 1972-78 McLeod, Mike (DB), Montana State 1984-85 Watts, Elbert (DB), Southern California 1986 Pitts, Ron (CB), UCLA 1988-90 Mullen, Roderick (CB/S), Grambling State 1995-97 Mitchell, Basil (RB), Texas Christian 1999-2000
*Butler, Bill (B), Chattanooga	Christman, Paul (QB), Missouri
*Butler, Bill (B), Chattanooga	Christman, Paul (QB), Missouri 1950 Thomason, Bobby (QB), Virginia Military 1951 Self, Clarence (B), Wisconsin 1952, 54-55 *Rowser, John (DB), Michigan 1967 Harden, Leon (S), Texas-El Paso 1970 Buchanon, Willie (QB), San Diego State 1972-78 McLeod, Mike (DB), Montana State 1984-85 Watts, Elbert (DB), Southern California 1986 Pitts, Ron (CB), UCLA 1988-90 Mullen, Roderick (CB/S), Grambling State 1995-97 Mitchell, Basil (RB), Texas Christian 1999-2000 Bowen, Matt (S), Iowa 2001-02 Carroll, Ahmad (CB), Arkansas 2004-06
*Butler, Bill (B), Chattanooga	Christman, Paul (QB), Missouri 1950 Thomason, Bobby (QB), Virginia Military 1951 Self, Clarence (B), Wisconsin 1952, 54-55 *Rowser, John (DB), Michigan 1967 Harden, Leon (S), Texas-El Paso 1970 Buchanon, Willie (CB), San Diego State 1972-78 McLeod, Mike (DB), Montana State 1984-85 Watts, Elbert (DB), Southern California 1988-90 Mullen, Roderick (CB/S), Grambling State 1995-97 Mitchell, Basil (RB), Texas Christian 1999-2000 Bowen, Matt (S), Iowa 2001-02 Carroll, Ahmad (CB), Arkansas 2004-06 Pope, PJ. (RB), Bowling Green 2006
*Butler, Bill (B), Chattanooga	Christman, Paul (QB), Missouri 1950 Thomason, Bobby (QB), Virginia Military 1951 Self, Clarence (B), Wisconsin 1952, 54-55 *Rowser, John (DB), Michigan 1967 Harden, Leon (S), Texas-El Paso 1970 Buchanon, Willie (CB), San Diego State 1972-78 McLeod, Mike (DB), Montana State 1984-85 Watts, Elbert (DB), Southern California 1986 Pitts, Ron (CB), UCLA 1888-90 Mullen, Roderick (CB/S), Grambling State 1995-97 Mitchell, Basil (RB), Texas Christian 1999-2000 Bowen, Matt (S), Iowa 2001-02 Carroll, Ahmad (CB), Arkansas 2004-06 Pope, P. J. (RB), Bowling Green 2006 Lumpkin, Kregg (RB), Georgia 2008
*Butler, Bill (B), Chattanooga	Christman, Paul (QB), Missouri 1950 Thomason, Bobby (QB), Virginia Military 1951 Self, Clarence (B), Wisconsin 1952, 54-55 *Rowser, John (DB), Michigan 1967 Harden, Leon (S), Texas-El Paso 1970 Buchanon, Willie (CB), San Diego State 1972-78 McLeod, Mike (DB), Montana State 1984-85 Watts, Elbert (DB), Southern California 1988-90 Mullen, Roderick (CB/S), Grambling State 1995-97 Mitchell, Basil (RB), Texas Christian 1999-2000 Bowen, Matt (S), Iowa 2001-02 Carroll, Ahmad (CB), Arkansas 2004-06 Pope, PJ. (RB), Bowling Green 2006
*Butler, Bill (B), Chattanooga	Christman, Paul (QB), Missouri 1950 Thomason, Bobby (QB), Virginia Military 1951 Self, Clarence (B), Wisconsin 1952, 54-55 *Rowser, John (DB), Michigan 1967 Harden, Leon (S), Texas-El Paso 1970 Buchanon, Willie (DB), San Diego State 1972-78 McLeod, Mike (DB), Montana State 1984-85 Watts, Elbert (DB), Southern California 1988-90 Pitts, Ron (CB), UCLA 1988-90 Mullen, Roderick (CB/S), Grambling State 1995-97 Mitchell, Basil (RB), Texas Christian 1999-2000 Bowen, Matt (S), Iowa 2001-02 Carroll, Ahmad (CB), Arkansas 2004-06 Pope, P.J. (RB), Bowling Green 2006 *Underwood, Brandon (CB), Cincinnati 2010 Richardson, Sean (S), Vanderbit 2012
*Butler, Bill (B), Chattanooga	Christman, Paul (QB), Missouri 1950 Thomason, Bobby (QB), Virginia Military 1951 Self, Clarence (B), Wisconsin 1952, 54-55 *Rowser, John (DB), Michigan 1967 Harden, Leon (S), Texas-El Paso 1970 Buchanon, Willie (QB), San Diego State 1972-78 McLeod, Mike (DB), Montana State 1984-85 Watts, Elbert (DB), Southern California 1986 Pitts, Ron (CB), UCLA 1988-90 Mullen, Roderick (CB/S), Grambling State 1995-97 Mitchell, Basil (RB), Texas Christian 1999-2000 Bowen, Matt (S), Iowa 2001-02 Carroll, Ahmad (CB), Arkansas 2004-06 Pope, P.J. (RB), Bowling Green 2006 *Underwood, Brandon (CB), Cincinnati 2010 Richardson, Sean (S), Vanderbilt 2012
*Butler, Bill (B), Chattanooga	Christman, Paul (QB), Missouri 1950 Thomason, Bobby (QB), Virginia Military 1951 Self, Clarence (B), Wisconsin 1952, 54-55 *Rowser, John (DB), Michigan 1967 Harden, Leon (S), Texas-El Paso 1970 Buchanon, Willie (QB), San Diego State 1972-78 McLeod, Mike (DB), Montana State 1984-85 Watts, Elbert (DB), Southern California 1986 Pitts, Ron (CB), UCLA 1988-90 Mullen, Roderick (CB/S), Grambling State 1995-97 Mitchell, Basil (RB), Texas Christian 1999-2000 Bowen, Matt (S), Iowa 2001-02 Carroll, Ahmad (CB), Arkansas 2004-06 Pope, P.J. (RB), Bowling Green 2006 Lumpkin, Kregg (RB), Georgia 2008 *Underwood, Brandon (CB), Cincinnati 2010 Richardson, Sean (S), Vanderbilt 2012 29 *Earp, Jug (C), Monmouth 1927-28
*Butler, Bill (B), Chattanooga	Christman, Paul (QB), Missouri 1950 Thomason, Bobby (QB), Virginia Military 1951 Self, Clarence (B), Wisconsin 1952, 54-55 *Rowser, John (DB), Michigan 1967 Harden, Leon (S), Texas-El Paso 1970 Buchanon, Willie (DB), San Diego State 1972-78 McLeod, Mike (DB), Montana State 1972-78 McLeod, Mike (DB), Montana State 1984-85 Watts, Elbert (DB), Southern California 1984-85 Watts, Elbert (DB), Southern California 1988-90 Mullen, Roderick (CB/S), Grambling State 1995-97 Mitchell, Basil (RB), Texas Christian 1999-2000 Bowen, Matt (S), Iowa 2001-02 Carroll, Ahmad (CB), Arkansas 2004-06 Pope, P.J. (RB), Bowling Green 2006 Lumpkin, Kregg (RB), Georgia 2008 *Underwood, Brandon (CB), Cincinnati 2010 Richardson, Sean (S), Vanderbilt 2012 29 *Earp, Jug (C), Monmouth 1927-28 *McCrary, Hurdis (B), Georgia 1929
*Butler, Bill (B), Chattanooga	Christman, Paul (QB), Missouri 1950 Thomason, Bobby (QB), Virginia Military 1951 Self, Clarence (B), Wisconsin 1952, 54-55 *Rowser, John (DB), Michigan 1967 Harden, Leon (S), Texas-El Paso 1970 Buchanon, Willie (CB), San Diego State 1972-78 McLeod, Mike (DB), Montana State 1984-85 Watts, Elbert (DB), Southern California 1988-90 Mullen, Roderick (CB/S), Grambling State 1995-97 Mitchell, Basil (RB), Texas Christian 1999-2000 Bowen, Matt (S), Iowa 2001-02 Carroll, Ahmad (CB), Arkansas 2004-06 Pope, P.J. (RB), Bowling Green 2006 Lumpkin, Kregg (RB), Georgia 2008 *Underwood, Brandon (CB), Cincinnati 2010 Richardson, Sean (S), Vanderbit 2012 *Earp, Jug (C), Monmouth 1927-28 *McCrary, Hurdis (B), Georgia 1929 *Carling, Bernard (C), Beloit 1929-31
*Butler, Bill (B), Chattanooga	Christman, Paul (QB), Missouri 1950 Thomason, Bobby (QB), Virginia Military 1951 Self, Clarence (B), Wisconsin 1952, 54-55 *Rowser, John (DB), Michigan 1967 Harden, Leon (S), Texas-El Paso 1970 Buchanon, Willie (QB), San Diego State 1972-78 McLeod, Mike (DB), Montana State 1984-85 Watts, Elbert (DB), Southern California 1986 Pitts, Ron (CB), UCLA 1988-90 Mullen, Roderick (CB/S), Grambling State 1995-97 Mitchell, Basil (RB), Texas Christian 1999-2000 Bowen, Matt (S), Iowa 2001-02 Carroll, Ahmad (CB), Arkansas 2004-06 Pope, P.J. (RB), Bowling Green 2006 Lumpkin, Kregg (RB), Georgia 2008 *Underwood, Brandon (CB), Cincinnati 2010 Richardson, Sean (S), Vanderbilt 2012 **Earp, Jug (C), Monmouth 1927-28 **McCrary, Hurdis (B), Georgia 1929 **Darling, Bernard (C), Beloit 1929-31 **Peterson, Les (E), Texas 1932
*Butler, Bill (B), Chattanooga	Christman, Paul (QB), Missouri 1950 Thomason, Bobby (QB), Virginia Military 1951 Self, Clarence (B), Wisconsin 1952, 54-55 *Rowser, John (DB), Michigan 1967 Harden, Leon (S), Texas-El Paso 1970 Buchanon, Willie (CB), San Diego State 1972-78 McLeod, Mike (DB), Montana State 1984-85 Watts, Elbert (DB), Southern California 1988-90 Mullen, Roderick (CB/S), Grambling State 1995-97 Mitchell, Basil (RB), Texas Christian 1999-2000 Bowen, Matt (S), Iowa 2001-02 Carroll, Ahmad (CB), Arkansas 2004-06 Pope, P.J. (RB), Bowling Green 2006 Lumpkin, Kregg (RB), Georgia 2008 *Underwood, Brandon (CB), Cincinnati 2010 Richardson, Sean (S), Vanderbit 2012 *Earp, Jug (C), Monmouth 1927-28 *McCrary, Hurdis (B), Georgia 1929 *Carling, Bernard (C), Beloit 1929-31
*Butler, Bill (B), Chattanooga	Christman, Paul (QB), Missouri 1950 Thomason, Bobby (QB), Virginia Military 1951 Self, Clarence (B), Wisconsin 1952, 54-55 *Rowser, John (DB), Michigan 1967 Harden, Leon (S), Texas-El Paso 1972-78 McLeod, Mike (DB), Montana State 1972-78 McLeod, Mike (DB), Montana State 1984-85 Watts, Elbert (DB), Southern California 1986 Pitts, Ron (CB), UCLA 1988-90 Mullen, Roderick (CB/S), Grambling State 1995-97 Mitchell, Basil (RB), Texas Christian 1999-2000 Bowen, Matt (S), Iowa 2001-02 Carroll, Ahmad (CB), Arkansas 2004-06 Pope, P.J. (RB), Bowling Green 2006 Lumpkin, Kregg (RB), Georgia 2008 *Underwood, Brandon (CB), Cincinnati 2010 Richardson, Sean (S), Vanderbilt 2012 *Earp, Jug (C), Monmouth 1927-28 *McCrary, Hurdis (B), Georgia 1929 *Darling, Bernard (C), Beloit 1929-31 *Peterson, Les (E), Texas 1932 *Bettencourt, Larry (C), St. Mary's (Calif.) 1933 *Laws, Joe (B), Iowa Lester, Darrell (C), Texas Christian 1937-38
*Butler, Bill (B), Chattanooga	Christman, Paul (QB), Missouri 1950 Thomason, Bobby (QB), Virginia Military 1951 Self, Clarence (B), Wisconsin 1952, 54-55 *Rowser, John (DB), Michigan 1967 Harden, Leon (S), Texas-El Paso 1970 Buchanon, Willie (CB), San Diego State 1972-78 McLeod, Mike (DB), Montana State 1984-85 Watts, Elbert (DB), Southern California 1986 Pitts, Ron (CB), UCLA 1988-90 Mullen, Roderick (CB/S), Grambling State 1995-97 Mitchell, Basil (RB), Texas Christian 1999-2000 Bowen, Matt (S), Iowa 2001-02 Carroll, Ahmad (CB), Arkansas 2004-06 Pope, P.J. (RB), Bowling Green 2006 Lumpkin, Kregg (RB), Georgia 2008 *Underwood, Brandon (CB), Cincinnati 2010 Richardson, Sean (S), Vanderbilt 2012 *Earp, Jug (C), Monmouth 1927-28 *McCrary, Hurdis (B), Georgia 1929 *Darling, Bernard (C), Beloit 1929-31 *Peterson, Les (E), Texas 1932 *Bettencourt, Larry (C), St. Mary's (Calif.) 1933 *Laws, Joe (B), Iowa 1935-36 Lester, Darrell (C), Texas Christian 1937-38 Brock, Charley (C/LB), Nebraska 1939-47
*Butler, Bill (B), Chattanooga	Christman, Paul (QB), Missouri 1950 Thomason, Bobby (QB), Virginia Military 1951 Self, Clarence (B), Wisconsin 1952, 54-55 *Rowser, John (DB), Michigan 1967 Harden, Leon (S), Texas-El Paso 1972-78 McLeod, Mike (DB), Montana State 1972-78 McLeod, Mike (DB), Montana State 1984-85 Watts, Elbert (DB), Southern California 1986 Pitts, Ron (CB), UCLA 1988-90 Mullen, Roderick (CB/S), Grambling State 1995-97 Mitchell, Basil (RB), Texas Christian 1999-2000 Bowen, Matt (S), Iowa 2001-02 Carroll, Ahmad (CB), Arkansas 2004-06 Pope, P.J. (RB), Bowling Green 2006 Lumpkin, Kregg (RB), Georgia 2008 *Underwood, Brandon (CB), Cincinnati 2010 Richardson, Sean (S), Vanderbilt 2012 29 *Earp, Jug (C), Monmouth 1927-28 *McCrary, Hurdis (B), Georgia 1929 *Darling, Bernard (C), Beloit 1929-31 *Peterson, Les (E), Texas 1932 *Bettencourt, Larry (C), St. Mary's (Calif.) 1933 *Laws, Joe (B), Iowa 1937-38 Lester, Darrell (C), Texas Christian 1937-38 Lester, Darrell (C), Texas Christian 1937-38 Brock, Charley (C/LB), Nebraska 1939-47 Wood, Bobby (T), Alabama 1940
*Butler, Bill (B), Chattanooga	Christman, Paul (QB), Missouri 1950 Thomason, Bobby (QB), Virginia Military 1951 Self, Clarence (B), Wisconsin 1952, 54-55 *Rowser, John (DB), Michigan 1967 Harden, Leon (S), Texas-El Paso 1972-78 McLeod, Mike (DB), Montana State 1972-78 McLeod, Mike (DB), Montana State 1984-85 Watts, Elbert (DB), Southern California 1986 Pitts, Ron (CB), UCLA 1988-90 Mullen, Roderick (CB/S), Grambling State 1995-97 Mitchell, Basil (RB), Texas Christian 1999-2000 Bowen, Matt (S), Iowa 2001-02 Carroll, Ahmad (CB), Arkansas 2004-06 Pope, P.J. (RB), Bowling Green 2006 Lumpkin, Kregg (RB), Georgia 2008 *Underwood, Brandon (CB), Cincinnati 2010 Richardson, Sean (S), Vanderbilt 2012 *Earp, Jug (C), Monmouth 1927-28 *McCrary, Hurdis (B), Georgia 1929 *Darling, Bernard (C), Beloit 1929-31 *Peterson, Les (E), Texas 1932 *Bettencourt, Larry (C), St. Mary's (Calif.) 1933 *Laws, Joe (B), Iowa 1935-36 Lester, Darrell (C), Texas Christian 1937-38 Brock, Charley (C/LB), Nebraska 1939-47 Wood, Bobby (T), Alabama 1940 Williams, Howard (DB), Howard 1962-63
*Butler, Bill (B), Chattanooga 1959 Moore, Tom (HB), Vanderbilt 1960-65 Hampton, Dave (RB), Wyoming 1969-71 Goodman, Les (RB), Yankton 1973-74 Huckleby, Harlan (RB), Michigan 1980-85 Weigel, Lee (RB), Wisconsin-Eau Claire 1987 Collins, Patrick (RB), Oklahoma 1988 Clark, Vinnie (CB), Ohio State 1991-92 Oliver, Muhammad (CB), Oregon 1993 Levens, Dorsey (RB), Georgia Tech 1994-2001 Whitley, James (S), Michigan 2003-04 Underwood, Marviel (S), San Diego State 2005-Grant, Ryan (RB), Notre Dame 2007-12 26 *Perry, Claude (T), Alabama 1927-30 *Nash, Tom (E), Georgia 1929 *Herber, Arnie (B), Regis 1931 *Van Sickle, Clyde (C), Arkansas 1933 *Butler, Frank (C/T), Michigan State 1934 *McNally (Blood), Johnny (B), St. John's 1935 Sturgeon, Lyle (T), North Dakota State 1937 *Forte, Bob (B), Arkansas 1946 Kelley, Bill (E), Texas Tech 1949 Pearson, Lindell (HB), Oklahoma 1952 Pelfrey, Ray (E), Eastern Kentucky 1952 Dawson, Gib (HB), Texas 1953 *Capuzzi, Jim (B), Cincinnati 1956 Gorgal, Ken (DB), Purdue 1961-69	Christman, Paul (QB), Missouri
*Butler, Bill (B), Chattanooga	Christman, Paul (QB), Missouri 1950 Thomason, Bobby (QB), Virginia Military 1951 Self, Clarence (B), Wisconsin 1952, 54-55 *Rowser, John (DB), Michigan 1962 Harden, Leon (S), Texas-El Paso 1972-78 McLeod, Mike (DB), Montana State 1972-78 McLeod, Mike (DB), Montana State 1984-85 Watts, Elbert (DB), Southern California 1986 Pitts, Ron (CB), UCLA 1988-90 Mullen, Roderick (CB/S), Grambling State 1995-97 Mitchell, Basil (RB), Texas Christian 1999-2000 Bowen, Matt (S), Iowa 2001-02 Carroll, Ahmad (CB), Arkansas 2004-06 Pope, P.J. (RB), Bowling Green 2006 Lumpkin, Kregg (RB), Georgia 2008 *Underwood, Brandon (CB), Cincinnati 2010 Richardson, Sean (S), Vanderbilt 2012 *Earp, Jug (C), Monmouth 1927-28 *McCrary, Hurdis (B), Georgia 1929 *Darling, Bernard (C), Beloit 1929-31 *Peterson, Les (E), Texas 1932 *Bettencourt, Larry (C), St. Mary's (Calif.) 1933 *Laws, Joe (B), Iowa 1935-36 Lester, Darrell (C), Texas Christian 1937-38 Brock, Charley (C/LB), Nebraska 1939-47 Wood, Bobby (T), Alabama 1940 Williams, Howard (DB), Howard 1962-63 Dunaway, Dave (WR), Duke 1968 Matthews, Al (DB), Texas A&I 1970-75
*Butler, Bill (B), Chattanooga	Christman, Paul (QB), Missouri
*Butler, Bill (B), Chattanooga	Christman, Paul (QB), Missouri 1950 Thomason, Bobby (QB), Virginia Military 1951 Self, Clarence (B), Wisconsin 1952, 54-55 *Rowser, John (DB), Michigan 1962 Harden, Leon (S), Texas-El Paso 1972-78 McLeod, Mike (DB), Montana State 1972-78 McLeod, Mike (DB), Montana State 1984-85 Watts, Elbert (DB), Southern California 1986 Pitts, Ron (CB), UCLA 1988-90 Mullen, Roderick (CB/S), Grambling State 1995-97 Mitchell, Basil (RB), Texas Christian 1999-2000 Bowen, Matt (S), Iowa 2001-02 Carroll, Ahmad (CB), Arkansas 2004-06 Pope, P.J. (RB), Bowling Green 2006 Lumpkin, Kregg (RB), Georgia 2008 *Underwood, Brandon (CB), Cincinnati 2010 Richardson, Sean (S), Vanderbilt 2012 *Earp, Jug (C), Monmouth 1927-28 *McCrary, Hurdis (B), Georgia 1929 *Darling, Bernard (C), Beloit 1929-31 *Peterson, Les (E), Texas 1932 *Bettencourt, Larry (C), St. Mary's (Calif.) 1933 *Laws, Joe (B), Iowa 1935-36 Lester, Darrell (C), Texas Christian 1937-38 Brock, Charley (C/LB), Nebraska 1939-47 Wood, Bobby (T), Alabama 1940 Williams, Howard (DB), Howard 1962-63 Dunaway, Dave (WR), Duke 1968 Matthews, Al (DB), Texas A&l 1970-75 McCoy, Mike C. (DB), Colorado 1976-83 Stills, Ken (S), Wisconsin 1985-89 Woods, Jerry (S), Northern Michigan 1990
*Butler, Bill (B), Chattanooga	Christman, Paul (QB), Missouri 1950 Thomason, Bobby (QB), Virginia Military 1951 Self, Clarence (B), Wisconsin 1952, 54-55 *Rowser, John (DB), Michigan 1967 Harden, Leon (S), Texas-El Paso 1972-78 McLeod, Mike (DB), Montana State 1972-78 McLeod, Mike (DB), Montana State 1984-85 Watts, Elbert (DB), Southern California 1986 Pitts, Ron (CB), UCLA 1988-90 Mullen, Roderick (CB/S), Grambling State 1995-97 Mitchell, Basil (RB), Texas Christian 1999-2000 Bowen, Matt (S), Iowa 2001-02 Carroll, Ahmad (CB), Arkansas 2004-06 Pope, P.J. (RB), Bowling Green 2006 Lumpkin, Kregg (RB), Georgia 2008 *Underwood, Brandon (CB), Cincinnati 2010 Richardson, Sean (S), Vanderbilt 2012 *Earp, Jug (C), Monmouth 1927-28 *McCrary, Hurdis (B), Georgia 1929-3 *Peterson, Les (E), Texas 1932 *Peterson, Les (E), Texas 1932 *Peterson, Les (E), Texas 1932 *Bettencourt, Larry (C), St. Mary's (Calif.) 1933 *Laws, Joe (B), Iowa 1935-36 Lester, Darrell (C), Texas Christian 1937-38 Brock, Charley (C/LB), Nebraska 1939-47 Wood, Bobby (T), Alabama 1940 Wolliams, Howard (DB), Howard 1962-63 Dunaway, Dave (WR), Duke 1968 Matthews, Al (DB), Texas A&l 1970-75 McCoy, Mike C. (DB), Colorado 1976-83 Stills, Ken (S), Wisconsin 1985-89 Woods, Jerry (S), Northern Michigan 1992-95
*Butler, Bill (B), Chattanooga	Christman, Paul (QB), Missouri
*Butler, Bill (B), Chattanooga	Christman, Paul (QB), Missouri
*Butler, Bill (B), Chattanooga	Christman, Paul (QB), Missouri
*Butler, Bill (B), Chattanooga	Christman, Paul (QB), Missouri

ALL-TIME NUMBERS

Martin, Derrick (S), Wyoming2009-10	*Bultman, Art (C), Marquette
Hayward, Casey (CB), Vanderbilt 2012	*Michalske, Mike (G), Penn State1935
30	Clemens, Cal (B), Southern California
*Cahoon, Ivan (T), Gonzaga1927-28	Weisgerber, Dick (B), Willamette 1938-40, 42
*O'Donnell, Dick (E), Minnesota1929-30	*Bucchianeri, Mike (G), Indiana
*Molenda, Bo (B), Michigan	Sorenson, Glen (G), Utah State 1943-45
*Michalske, Mike (G), Penn State	*Gatewood, Lester (C), Baylor
*Gantenbein, Milt (E), Wisconsin	Burris, Paul (G), Oklahoma
*Hinkle, Clarke (FB), Bucknell 1933, 35, 37-41	Floyd, Bobby Jack (FB), Texas Christian 1952
*Barragar, Nate (C), Southern California 1934	*Clemens, Bob (FB), Georgia
Mercein, Chuck (RB), Yale	Purnell, Frank (FB), Alcorn A&M
Krause, Larry (RB), St. Norbert 1970-71, 73-74 Patton, Ricky (RB), Jackson State	Carpenter, Lew (B), Arkansas
Whitaker, Bill (DB), Missouri 1981-82	Grabowski, Jim (RB), Illinois 1966-70
Carruth, Paul Ott (RB), Alabama1986-88	Smith, Barty (RB), Richmond 1974-80
*Morris, Jim Bob (DB), Kansas State1987	Jensen, Jim (RB), Iowa
Webb, Chuck (RB), Tennessee	Clark, Jessie (FB), Arkansas
*Henderson, William (FB), North Carolina 1995-97	Woodside, Keith (RB), Texas A&M 1988-91
*Green, Ahman (RB), Nebraska 2000-06	Evans, Doug (CB), Louisiana Tech 1993-97
Kuhn, John (FB/RB), Shippensburg 2007-12	*Henderson, William (FB), North Carolina . 1998-2006
31	*Underwood, Brandon (CB), Cincinnati 2009 Saine, Brandon (RB), Ohio State 2011-12
*Lewellen, Verne (B), Nebraska 1929-30	
Jenison, Ray (T), South Dakota State1931	34
*Barragar, Nate (C), Southern California 1931, 35	*Lidberg, Carl (FB), Minnesota
*Van Sickle, Clyde (C), Arkansas	*Sleight, Elmer (T), Purdue
*Kurth, Joe (T), Notre Dame	*Stahlman, Dick (T), DePaul
Prescott, Harold (E), Hardin-Simmons1946	*Rose, Al (E), Texas
Harding, Roger (C), California	*Engebretsen, Paul (G), Northwestern 1935-41
Boedeker, Bill (B), Kalamazoo	*Roskie, Ken (B), South Carolina
*Cone, Fred (FB/K), Clemson	Chandler, Don (K), Florida 1965-67
Taylor, Jim (FB), Louisiana State 1958-66	Middleton, Terdell (RB), Memphis State 1977-81
Williams, Perry (RB), Purdue	Clark, Allan (RB), Northern Arizona
Culbreath, Jim (FB), Oklahoma	Mason, Larry (RB), Troy State
Hunter, Tony (RB), Minnesota	Bennett, Edgar (RB), Florida State 1992-96
Rice, Allen (RB), Baylor	McKenzie, Mike (CB), Memphis 1999-2004
McGee, Buford (FB), Mississippi	*Dendy, Patrick (CB), Rice
Teague, George (S), Alabama	Morency, Vernand (RB), Oklahoma State 2006-07 *Green, Ahman (RB), Nebraska
Vinson, Fred (CB), Vanderbilt	White, Johnny (RB), North Carolina
Akins, Chris (S), Arkansas-Pine Bluff 2000-01	35
Harris, Al (CB), Texas A&M-Kingsville 2003-09	
House, Davon (CB), New Mexico State 2011-12	*Ashmore, Roger (T), Gonzaga
32	*Nash, Tom (E), Georgia
*Dunn, Red (B), Marquette1929	Vairo, Dominic (E), Notre Dame
*Bowdoin, Jim (G), Alabama	*Butler, Frank (C/T), Michigan State1938 Balasz, Frank (B), Iowa1939-41
Comstock, Rudy (G), Georgetown	Flowers, Bob (C/LB), Texas Tech
*Perry, Claude (T), Alabama1935	Johnson, Glenn (T), Arizona State
Becker, Wayland (E), Marquette 1936-38	*Tonnemaker, Clayton (LB/C), Minnesota 1950
*Biolo, John (G), Lake Forest1939 *Uram, Andy (B), Minnesota1941	Michaels, Walt (G), Washington & Lee 1951 *Clemens, Bob (FB), Georgia
Lusteg, Booth (K), Connecticut1969	Mestnik, Frank (FB), Marguette
Highsmith, Don (RB), Michigan State1973	Jacobs, Allen (HB), Utah1965
Starch, Ken (RB), Wisconsin	Conway, Dave (K), Texas
Atkins, Steve (RB), Maryland	Rodgers, Del (RB/KR), Utah
*King, Don (DB), Southern Methodist	Haddix, Michael (FB), Mississippi State 1989-90
Brown, Dave (CB), Michigan 1987-89	Wilson, Ray (S), New Mexico
Avery, Steve (FB), Northern Michigan 1991	Graham, Jay (RB), Tennessee
Stephens, John (RB), Northwestern (La.) State 1993 Cobb, Reggie (RB), Tennessee	Gado, Samkon (RB), Liberty
Jervey, Travis (RB), The Citadel 1995-98	
Mealey, Rondell (RB), Louisiana State 2001-02	36
Westbrook, Bryant (CB), Texas2002 *Williams, Walt (RB), Grambling State2004	*Michalske, Mike (G), Penn State 1929-30, 37 *Stahlman, Dick (T), DePaul
Lee, ReShard (RB), Middle Tennessee State 2005	*Quatse, Jess (T), Pittsburgh
Jackson, Brandon (RB), Nebraska 2007-10	Tenner, Bob (E), Minnesota
Benson, Cedric (RB), Texas2012	*Scherer, Bernie (E), Nebraska
33	Steen, Frank (E), Rice
Kern, Bill (T), Pittsburgh1929	*Bennett, Earl (G), Minnesota
*Engelmann, Wuert (B), South Dakota State 1930	Girard, Jug (B), Wisconsin
*Radick, Ken (E), Marquette1931	Wilson, Ben (FB), Southern California 1967
*Hinkle, Clarke (FB), Bucknell1932	Carter, Mike (WR), Sacramento State1970 Lane, MacArthur (RB), Utah State1972-74
54	42

Sampson, Howard (DB), Arkansas	40
Butler, LeRoy (CB/S), Florida State 1990-2001	*Cahoon, Ivan (T), Gonzaga
Collins, Nick (S), Bethune-Cookman 2005-11	*Hubbard, Cal (T), Centenary, Geneva 1930, 32 *Michalske, Mike (G), Penn State
37	*Scherer, Bernie (E), Nebraska
*Perry, Claude (T), Alabama1929, 33	Lee, Bill (T), Alabama
*Nash, Tom (E), Georgia	*Schwammel, Ade (T), Oregon State
*Sleight, Elmer (T), Purdue	Eason, Roger (G), Oklahoma
*Johnston, Chester (B), Marquette1934	*Elliott, Carlton (E), Virginia
*Seibold, Champ (T), Wisconsin 1935-36	Aldridge, Ben (B), Oklahoma A&M
Schammel, Francis (G), Iowa	Hackbart, Dale (DB), Wisconsin 1960-61
Brennan, Jack (G), Michigan	Gros, Earl (FB), Louisiana State 1962-63
Berry, Connie (E), North Carolina State1940	Brown, Tom (DB), Maryland1964-68
McLaughlin, Lee (G), Virginia1941	Kopay, Dave (RB), Washington
Reichardt, Bill (FB), Iowa	Harrell, Willard (RB), Pacific 1975-77
Hickman, Larry (FB), Baylor	Ivery, Eddie Lee (RB), Georgia Tech1979-86
*Crutcher, Tommy (LB), Texas Christian 1964	King, David (DB), Auburn
*Vandersea, Phil (LB/DE), Massachusetts 1966 Livingston, Dale (K), Western Michigan	Jackson, Johnnie (S), Houston
*Randolph, Al (DB), Iowa1971	Terrell, Pat (S), Notre Dame
Thomas, Ike (DB), Bishop 1972-73	Moore, Jason (S), San Diego State
Wells, Terry (RB), Southern Mississippi 1975	Fisher, Tony (RB), Notre Dame
Moresco, Tim (DB), Syracuse	Porter, Joe (CB), Rutgers
Johnson, KeShon (CB), Arizona	Gordy, Josh (CB), Central Michigan 2010
Williams, Tyrone (CB), Nebraska 1996-2002	41
Hawkins, Mike (CB), Oklahoma2005 Rouse, Aaron (S), Virginia Tech2007-09	*O'Boyle, Harry (B), Notre Dame
Shields, Sam (CB), Miami (Fla.) 2010-12	*Zuidmulder, Dave (B), St. Ambrose
	*Herber, Arnie (B), Regis 1932-33
38	*Laws, Joe (B), Iowa
*Earp, Jug (C), Monmouth	*Hinkle, Clarke (FB), Bucknell
*Hubbard, Cal (T), Centenary, Geneva	Kell, Paul (T), Notre Dame
*Bultman, Art (C), Marquette	Earhart, Ralph (B), Texas Tech1948-49
*McCrary, Hurdis (B), Georgia	Robinson, Bill (HB), Lincoln (Mo.)
*Herber, Arnie (B), Regis	Mihajlovich, Lou (DE), Indiana
*Sample, Chuck (B), Toledo	*Nix, Doyle (DB), Southern Methodist 1955
Luhn, Nolan (E), Tulsa	Freeman, Bob (DB), Auburn
Mercer, Mike (K), Northern Arizona 1968-69	Gibson, Paul (WR), Texas-El Paso
Webster, Tim (K), Arkansas	Burrow, Jim (DB), Nebraska1976
Scales, Hurles (DB), North Texas State	Osborn, Dave (RB), North Dakota1976
Hood, Estus (DB), Illinois State	Flynn, Tom (S), Pittsburgh
*Washington, Chuck (DB), Arkansas 1987	*Johnson, Kenneth (DB), Mississippi State 1987
Jefferson, Norman (DB), Louisiana State 1987-88	Robinson, Eugene (S), Colgate1996-97
White, Adrian (S), Florida	*Marshall, Torrance (LB/FB), Oklahoma2002 Wishom, Jerron (CB), Louisiana Tech2005
Satterfield, Brian (FB), North Alabama	Walker, Frank (CB), Tuskegee2007
McElmurry, Blaine (S), Montana	*Havner, Spencer (TE/LB), UCLA 2009-10
*Snider, Matt (FB), Richmond	42
Williams, Tramon (CB), Louisiana Tech 2007-12	*Lambeau, Earl "Curly" (B), Notre Dame 1928
39	*O'Boyle, Harry (B), Notre Dame
*Hubbard, Cal (T), Centenary, Geneva 1929	*Monnett, Bob (B), Michigan State
*Earp, Jug (C), Monmouth	McDonald, Dustin (G), Indiana
*Bettencourt, Larry (C), St. Mary's (Calif.) 1933	*Uram, Andy (B), Minnesota 1939-43
*Hinkle, Clarke (FB), Bucknell	Duhart, Paul (B), Florida1944
Paulekas, Tony (C), Washington & Jefferson	Smith, Bruce (B), Minnesota
Heath, Stan (QB), Nevada	Cannava, Al (B), Boston College
*Martinkovic, John (DE), Xavier1951	*Dreyer, Wally (B), Wisconsin
Mann, Erroll (K), North Dakota	*Carmichael, Al (HB), Southern California 1953-55
Hill, Jim (DB), Texas A&I	McIlhenny, Don (HB), Southern Methodist 1957-59 Brockington, John (RB), Ohio State 1971-77
Meade, Mike (FB), Penn State 1982-83	Landers, Walt (FB), Clark
Burgess, Ronnie (DB), Wake Forest	Ellerson, Gary (FB), Wisconsin1985-86
*Johnson, Kenneth (DB), Mississippi State 1987 Parker, Freddie (RB), Mississippi Valley State 1987	Dean, Walter (FB), Grambling State
*Thompson, Darrell (RB), Minnesota 1990-93	Sydney, Harry (FB), Kansas
*Prior, Mike (S), Illinois State 1994-98	Dowden, Corey (CB), Tulane1996
Carter, Tony (FB), Minnesota	Sharper, Darren (CB/S), William & Mary 1997-2004
Fontenot, Therrian (CB), Fresno State	Wynn, DeShawn (RB), Florida
. 5.5, (05), 1103	burnett, Morgan (3), Georgia Tech 2010-12

ADMIN. & COACHES

ALL-TIME NUMBERS

43
Webber, Dutch (E), Kansas State
*McCrary, Hurdis (B), Georgia
*Peterson, Les (E), Texas
*Svendsen, George (C/LB), Minnesota 1935-37 *Goldenberg, Charles (G/B), Wisconsin 1938-45
*Wells, Don (E), Georgia
Kirby, Jack (B), Southern California
*Wimberly, Abner (E), Louisiana State1950
*Loomis, Ace (B), La Crosse St. Teachers 1952
Barton, Don (B), Texas
*Boone, J.R. (B), Tulsa
Mason, Dave (DB), Nebraska
*Thompson, Aundra (WR), East Texas St 1977-78
Monroe, Henry (DB), Mississippi State 1979
Jones, Daryll (DB), Georgia
Morris, Larry (RB), Syracuse
Kinder, Randy (CB), Notre Dame
Smith, Moe (RB), North Carolina A&T 2002
*Franz, Todd (S), Tulsa
*Dendy, Patrick (CB), Rice
Jennings, M.D. (S), Arkansas State 2011-12
44
Marks, Larry (B), Indiana
Apsit, Marger (B), Southern California
*Goldenberg, Charles (G/B), Wisconsin 1935-37 *Ray, Baby (T), Vanderbilt
McGeary, Clarence (DT), North Dakota State 1950
*Stephenson, Dave (G/C), West Virginia 1951
Dillon, Bobby (DB), Texas
Anderson, Donny (RB), Texas Tech 1966-71
Kroll, Bob (S), Northern Michigan
Anderson, Vickey Ray (FB), Oklahoma
O'Steen, Dwayne (CB), San Jose State 1983-84
Mansfield, Von (DB), Wisconsin1987
Mandeville, Chris (DB), California-Davis 1987-88
Holmes, Jerry (CB), West Virginia 1990-91
*McNabb, Dexter (FB), Florida
*Snider, Matt (FB), Richmond
Davenport, Najeh (RB/FB), Miami (Fla.) 2002-05
Starks, James (RB), Buffalo 2010-12
45
*Lewellen, Verne (B), Nebraska
*Bultman, Art (C), Marquette
*Hinkle, Clarke (FB), Bucknell
*Smith, Ernie (T), Southern California 1935-37, 39
*Kuusisto, Bill (G), Minnesota 1941-45
*Wildung, Dick (T), Minnesota1946-51
*Nix, Doyle (DB), Southern Methodist
*Hathcock, Dave (DB), Memphis State1966
*Rowser, John (DB), Michigan
Hunt, Ervin (DB), Fresno State
Smith, Perry (DB), Colorado State 1973-76
Thomas, Lavale (RB), Fresno State 1987-88
Sikahema, Vai (RB/KR), Brigham Young1991 *McNabb, Dexter (FB), Florida1992
*Prior, Mike (S), Illinois State
Crawford, Keith (CB/WR), Howard Payne 1995, 99
*Cooks, Kerry (S), Iowa
Combs, Derek (CB), Ohio State
46 *Ashmore, Roger (T), Gonzaga
*Lewellen, Verne (B), Nebraska 1931-32
*Gantenbein, Milt (E), Wisconsin 1933-34
*Evans, Lon (G), Texas Christian
*Letlow, Russ (G), San Francisco 1936-42, 46
Fries, Sherwood (G/LB), Colorado State 1943 *Tollefson, Chuck (G), Iowa 1944-45
Clemons, Ray (G), St. Mary's (Calif.)
*Olsonoski, Larry (G), Minnesota
Nichols, Hamilton (G), Rice 1951
Gremminger, Hank (DB), Baylor1956-65

Glass, Leland (WR), Oregon	
*Moselle, Dom (B), Superior State. 1952 Walker, Val Joe (DB), Southern Methodist. 1953-56 Whittenton, Jesse (DB), Texas Western. 1958-64 Rule, Gordon (DB), Dartmouth. 1968-69 Davis, Dave (WR), Tennessee A&I 1971-72 Petway, David (S), Northern Illinois. 1981 *Morris, Illinois. 1981 *Morris, Illinois. 1981	
*Morris, Jim Bob (DB), Kansas State. 1987 Mitchell, Roland (CB/S), Texas Tech 1991-94 Galbraith, Scott (TE), Southern California 1998 Bell, Tyrone (CB), North Alabama 1999 *Bigby, Atari (S), Central Florida 2005 Giordano, Matt (S), California 2009	
48	
*Hinkle, Clarke (FB), Bucknell. 1934 *Butler, Frank (C/T), Michigan State. 1935-36 Miller, Ookie (C), Purdue 1938 Jacunski, Harry (E), Fordham 1939-44 *Perkins, Don (FB), Platteville St. Teachers 1945 *Nussbaumer, Bob (B), Michigan. 1946 Cook, Ted (FDB), Alabama 1948-50 *Loomis, Ace (B), La Crosse St. Teachers 1953	
*Loomis, Ace (B), La Crosse St. Teachers 1953 Psaltis, Jim (DB), Southern California	
Bartrum, Mike (TE), Marshall	
*Fitzgibbon, Paul (B), Creighton. 1932 *Rose, Al (E), Texas. 1934 *Kiesling, Walt (G), St. Thomas 1935-36	
Howell, John (B), Nebraska 1938 *Orlich, Dan (E), Nevada 1949-50 Wicks, Bob (WR), Utah State 1974 *West, Ed (TE), Auburn 1984 Greenwood, David (S), Wisconsin 1986 Sutton, Mickey (CB), Montana 1989 *Wilner, Jeff (TE), Wesleyan (Conn.) 1995 Smith, Kevin (FB), UCLA. 1996 *Hall, Lamont (TE), Clemson 1999 *Franz, Todd (S), Tulsa 2002	
*Humphrey, Tory (TE), Central Milchigan	
*Perry, Claude (T), Alabama. 1934 *Schwammel, Ade (T), Oregon State 1935-36, 43 *Monnett, Bob (B), Michigan State 1938 Thompson, Clarence (B), Minnesota 1939 Johnson, Bill (DE), Minnesota 1941 *Roskie, Ken (B), South Carolina 1944 *Rhodemyre, Jay (C/LB), Kentucky 1952 Curry, Bill (C), Georgia Tech. 1965-66 *Hyland, Bob (C), Boston College 1967-69 Carter, Jim (LB), Minnesota 1970-75, 77-78 Wingo, Rich (LB), Alabama 1979, 81-84 Rafferty, Vince (C), Colorado 1987 Holland, Johnny (LB), Texas A&M 1987-93	

	* Johnston Chaster (P) Marquette 1026
Arthur, Mike (C), Texas A&M 1995-96	*Johnston, Chester (B), Marquette
Davis, Anthony (LB), Utah	Craig, Larry (E/B), South Carolina 1939-49
Williams, K.D. (LB), Henderson State 2000-01	Schmidt, George (C), Lewis
Navies, Hannibal (LB), Colorado 2003-04	Walker, Malcolm (C), Rice
Hawk, A.J. (LB), Ohio State 2006-12	*Winther, Wimpy (C), Mississippi 1971
	McCarren, Larry (C), Illinois 1973-84
51	Schuh, Jeff (LB), Minnesota1986
*Goldenberg, Charles (G/B), Wisconsin 1934	*Jensen, Greg (G), No College
	*Malancon, Rydell (LB), Louisiana State
*Hubbard, Cal (T), Centenary, Geneva 1935	
*Evans, Lon (G), Texas Christian	Stephen, Scott (LB), Arizona State 1987-91
*Schneidman, Herm (B), Iowa 1938-39	Coleman, Keo (LB), Mississippi State1993
*Lawrence, Jim (B), Texas Christian 1939	*Harris, Bernardo (LB), North Carolina 1995
*Frutig, Ed (E), Michigan	Cox, Ron (LB), Fresno State1996
Stonebraker, John (E), Southern California 1942	Joyner, Seth (LB), Texas-El Paso 1997
Comp, Irv (B), St. Benedict's 1943-49	Waddy, Jude (LB), William & Mary 1998-99
*Szafaryn, Len (T), North Carolina	Wayne, Nate (LB), Mississippi 2000-02
Faverty, Hal (C/LB), Wisconsin1952	Josue, Steve (LB), Carson-Newman2004
Ringo, Jim (C), Syracuse	Manning, Roy (LB), Michigan2005
*Hayhoe, Bill (T), Southern California 1969	Chillar, Brandon (LB), UCLA
Hefner, Larry (LB), Clemson	Moses, Dezman (LB), Tulane
Gueno, Jim (LB), Tulane	55
Prather, Guy (LB), Grambling State 1981-85	ວວ
Monaco, Ron (LB), South Carolina1987	Franta, Herb (T), St. Thomas
Weishuhn, Clayton (LB), Angelo State 1987	*Bruder, Hank (B), Northwestern
Simpkins, Ron (LB), Michigan 1988	Jones, Bob (G), Indiana
Bush, Blair (C), Washington	*McNally (Blood), Johnny (B), St. John's 1936
Brady, Jeff (LB), Kentucky	Moore, Allen (E), Texas A&M
Morrissey, Jim (LB), Michigan State	*Adkins, Bob (B), Marshall
Williams, Mark (LB), Ohio State	Ecker, Ed (T), John Carroll
Williams, Brian (LB), Southern California 1995-2000	Flanigan, Jim (LB), Pittsburgh 1967-70
*Marshall, Torrance (LB/FB), Oklahoma2001-04	Jenke, Noel (LB), Minnesota 1973-74
Poppinga, Brady (LB), Brigham Young 2005-10	Hull, Tom (LB), Penn State1975
Smith, D.J. (LB), Appalachian State 2011-12	*Hyland, Bob (C), Boston College1976
FO	Hunt, Mike (LB), Minnesota 1978-80
52	Scott, Randy (LB), Alabama
*Rose, Al (E), Texas	Jordan, Kenneth (LB), Tuskegee1987
*Bultman, Art (C), Marquette	Burnette, Reggie (LB), Houston 1991
*Engebretsen, Paul (G), Northwestern 1936	Clark, Greg (LB), Arizona State1991
Buhler, Larry (B), Minnesota 1939-41	Collins, Brett (LB), Washington 1992-93
Snelling, Ken (B), UCLA	Mott, Joe (LB), Iowa1993
*Kuusisto, Bill (G), Minnesota	Strickland, Fred (LB), Purdue 1994-95
Skoglund, Bob (DE), Notre Dame1947	*Harris, Bernardo (LB), North Carolina 1996-2001
Walker, Cleo (C/LB), Louisville	Wilkins, Marcus (LB), Texas2002-03
*Winther, Wimpy (C), Mississippi	Rogers, Nick (LB), Georgia Tech
Schmitt, John (C), Hofstra	Thomas, Robert (LB), UCLA
Weaver, Gary (LB), Fresno State	Hodge, Abdul (LB), Iowa
	Houge, Abdul (LB), lowa
	Richan Deemand (LR) California 2007-11
Cumby, George (LB), Oklahoma1980-85	Bishop, Desmond (LB), California 2007-11
Cumby, George (LB), Oklahoma	· · ·
Cumby, George (LB), Oklahoma	56
Cumby, George (LB), Oklahoma. 1980-85 Weddington, Mike (LB), Oklahoma. 1986-90 Melka, James (LB), Wisconsin 1987 Winters, Frank (C/G), Western Illinois 1992-2002	56 Pape, Orrin (B), Iowa
Cumby, George (LB), Oklahoma	56 Pape, Orrin (B), Iowa
Cumby, George (LB), Oklahoma. 1980-85 Weddington, Mike (LB), Oklahoma. 1986-90 Melka, James (LB), Wisconsin 1987 Winters, Frank (C/G), Western Illinois 1992-2002 Matthews, Clay (LB), Southern California 2009-12	Pape, Orrin (B), Iowa 1930 *Barragar, Nate (C), Southern California 1932 Wunsch, Harry (G), Notre Dame 1934
Cumby, George (LB), Oklahoma	56 Pape, Orrin (B), lowa 1930 *Barragar, Nate (C), Southern California 1932 Wunsch, Harry (G), Notre Dame 1934 Greenfield, Tom (C/LB), Arizona 1939-41
Cumby, George (LB), Oklahoma	Pape, Orrin (B), Iowa
Cumby, George (LB), Oklahoma	Pape, Orrin (B), Iowa 1930 *Barragar, Nate (C), Southern California 1932 Wunsch, Harry (G), Notre Dame 1934 Greenfield, Tom (C/LB), Arizona 1939-41 *Crutcher, Tommy (LB), Texas Christian 1965-67, 71-72 MacLeod, Tom (LB), Minnesota 1973
Cumby, George (LB), Oklahoma	Pape, Orrin (B), Iowa 1930 *Barragar, Nate (C), Southern California 1932 Wunsch, Harry (G), Notre Dame 1934 Greenfield, Tom (C/LB), Arizona 1939-41 *Crutcher, Tommy (LB), Texas Christian 1965-67, 71-72 MacLeod, Tom (LB), Minnesota 1973 Hendricks, Ted (LB), Miami (Fla.) 1974
Cumby, George (LB), Oklahoma	Pape, Orrin (B), Iowa 1930 *Barragar, Nate (C), Southern California 1932 Wunsch, Harry (G), Notre Dame. 1934 Greenfield, Tom (C/LB), Aizona 1939-41 *Crutcher, Tommy (LB), Texas Christian 1965-67, 71-72 MacLeod, Tom (LB), Minnesota 1973 Hendricks, Ted (LB), Miami (Fla.) 1974 Perko, Tom (LB), Pittsburgh 1976
Cumby, George (LB), Oklahoma	Pape, Orrin (B), Iowa
Cumby, George (LB), Oklahoma	56 Pape, Orrin (B), Iowa 1930 *Barragar, Nate (C), Southern California 1932 Wunsch, Harry (G), Notre Dame 1934 Greenfield, Tom (C/LB), Arizona 1939-41 *Crutcher, Tommy (LB), Texas Christian 1965-67, 71-72 MacLeod, Tom (LB), Minnesota 1973 Hendricks, Ted (LB), Miami (Fla.) 1974 Perko, Tom (LB), Pittsburgh 1976 Smith, Blane (LB), Purdue 1977 Nuzum, Rick (C), Kentucky 1978
Cumby, George (LB), Oklahoma	Pape, Orrin (B), Iowa 1930 *Barragar, Nate (C), Southern California 1932 Wunsch, Harry (G), Notre Dame. 1934 Greenfield, Tom (C/LB), Aizona 1939-41 *Crutcher, Tommy (LB), Texas Christian 1965-67, 71-72 MacLeod, Tom (LB), Minnesota 1973 Hendricks, Ted (LB), Miami (Fla.) 1974 Perko, Tom (LB), Pittsburgh 1976 Smith, Blane (LB), Purdue 1977 Nuzum, Rick (C), Kentucky 1978 O'Neil, Ed (LB), Penn State 1980
Cumby, George (LB), Oklahoma	Pape, Orrin (B), Iowa
Cumby, George (LB), Oklahoma	56 Pape, Orrin (B), Iowa 1930 *Barragar, Nate (C), Southern California 1932 Wunsch, Harry (G), Notre Dame 1934 Greenfield, Tom (C/LB), Arizona 1939-41 *Crutcher, Tommy (LB), Texas Christian 1965-67, 71-72 MacLeod, Tom (LB), Minnesota 1973 Hendricks, Ted (LB), Miami (Fla.) 1974 Perko, Tom (LB), Pittsburgh 1976 Smith, Blane (LB), Purdue 1977 Nuzum, Rick (C), Kentucky 1978 O'Neil, Ed (LB), Penn State 1980 Lewis, Cliff (LB), Southern Mississippi 1981-84 Dent, Burnell (LB), Tulane 1986-92
Cumby, George (LB), Oklahoma	56 Pape, Orrin (B), Iowa 1930 *Barragar, Nate (C), Southern California 1932 Wunsch, Harry (G), Notre Dame 1934 Greenfield, Tom (C/LB), Arizona 1939-41 *Crutcher, Tommy (LB), Texas Christian 1965-67, 71-72 MacLeod, Tom (LB), Minnesota 1973 Hendricks, Ted (LB), Miami (Fla.) 1974 Perko, Tom (LB), Pittsburgh 1976 Smith, Blane (LB), Purdue 1977 Nuzum, Rick (C), Kentucky 1978 O'Neil, Ed (LB), Penn State 1980 Lewis, Cliff (LB), Southern Mississippi 1981-84 Dent, Burnell (LB), Tulane 1986-92
Cumby, George (LB), Oklahoma	Pape, Orrin (B), Iowa
Cumby, George (LB), Oklahoma	Pape, Orrin (B), Iowa
Cumby, George (LB), Oklahoma	Pape, Orrin (B), Iowa
Cumby, George (LB), Oklahoma	Pape, Orrin (B), Iowa 1930 *Barragar, Nate (C), Southern California 1932 Wunsch, Harry (G), Notre Dame. 1934 Greenfield, Tom (C/LB), Arizona 1939-41 *Crutcher, Tommy (LB), Texas Christian 1965-67, 71-72 MacLeod, Tom (LB), Minnesota 1973 Hendricks, Ted (LB), Miami (Fla.) 1974 Perko, Tom (LB), Pittsburgh. 1976 Smith, Blane (LB), Purdue 1977 Nuzum, Rick (C), Kentucky 1978 O'Neil, Ed (LB), Ponn State 1980 Lewis, Cliff (LB), Southern Mississippi 1981-84 Dent, Burnell (LB), Tulane 1986-92 Pointer, John (LB), Wanderbilt 1987 Willis, James (LB), Auburn 1993-94 Hollinquest, Lamont (LB), Southern Calif 1996-98 Mays, Kivuusama (LB), Nothern Calif 1996-98 Mays, Kivuusama (LB), Nothern Calif 1996-98 Mays, Kivuusama (LB), Nothern Calif 1996-98
Cumby, George (LB), Oklahoma	Pape, Orrin (B), Iowa 1930 *Barragar, Nate (C), Southern California 1932 Wunsch, Harry (G), Notre Dame. 1934 Greenfield, Tom (C/LB), Arizona. 1939-41 *Crutcher, Tommy (LB), Texas Christian 1965-67, 71-72 MacLeod, Tom (LB), Minnesota. 1973 Hendricks, Ted (LB), Miami (Fla.). 1974 Perko, Tom (LB), Pittsburgh. 1976 Smith, Blane (LB), Purdue. 1977 Nuzum, Rick (C), Kentucky. 1978 O'Neii, Ed (LB), Pen State. 1980 Lewis, Cliff (LB), Southern Mississippi. 1981-84 Dent, Burmell (LB), Tulane. 1986-92 Pointer, John (LB), Vanderbilt. 1987 Willis, James (LB), Auburn. 1993-94 Hollinquest, Lamont (LB), Southern Calif. 1996-98 Mays, Kivuusama (LB), North Carolina. 1999 McCaslin, Eugene (LB), Florida. 2000
Cumby, George (LB), Oklahoma	Pape, Orrin (B), Iowa
Cumby, George (LB), Oklahoma	Pape, Orrin (B), Iowa 1930 *Barragar, Nate (C), Southern California 1932 Wunsch, Harry (G), Notre Dame. 1934 Greenfield, Tom (C/LB), Arizona 1939-41 *Crutcher, Tommy (LB), Texas Christian 1965-67, 71-72 MacLeod, Tom (LB), Minnesota 1973 Hendricks, Ted (LB), Miami (Fla.) 1974 Perko, Tom (LB), Pittsburgh. 1976 Smith, Blane (LB), Purdue 1977 Nuzum, Rick (C), Kentucky. 1978 O'Neil, Ed (LB), Poen State 1980 Lewis, Cliff (LB), Southern Mississippi 1981-84 Dent, Burnell (LB), Tulane 1986-92 Pointer, John (LB), Auburn 1993-94 Hollinquest, Lamont (LB), Southern Calif. 1996-98 Mays, Kivuusama (LB), North Carolina 1999 McCaslin, Eugene (LB), Penn State 2000 Holmberg, Rob (LB), Penn State 2001 Nickerson, Hardy (LB), California 2000
Cumby, George (LB), Oklahoma	Pape, Orrin (B), Iowa
Cumby, George (LB), Oklahoma	Pape, Orrin (B), Iowa 1930 *Barragar, Nate (C), Southern California 1932 Wunsch, Harry (G), Notre Dame. 1934 Greenfield, Tom (C/LB), Arizona 1939-41 *Crutcher, Tommy (LB), Texas Christian 1965-67, 71-72 MacLeod, Tom (LB), Minnesota 1973 Hendricks, Ted (LB), Miami (Fla.) 1974 Perko, Tom (LB), Pittsburgh. 1976 Smith, Blane (LB), Purdue 1977 Nuzum, Rick (C), Kentucky. 1978 O'Neil, Ed (LB), Poen State 1980 Lewis, Cliff (LB), Southern Mississippi 1981-84 Dent, Burnell (LB), Tulane 1986-92 Pointer, John (LB), Auburn 1993-94 Hollinquest, Lamont (LB), Southern Calif. 1996-98 Mays, Kivuusama (LB), North Carolina 1999 McCaslin, Eugene (LB), Penn State 2000 Holmberg, Rob (LB), Penn State 2001 Nickerson, Hardy (LB), California 2000
Cumby, George (LB), Oklahoma	Pape, Orrin (B), Iowa
Cumby, George (LB), Oklahoma	Pape, Orrin (B), Iowa 1930 *Barragar, Nate (C), Southern California 1932 Wunsch, Harry (G), Notre Dame. 1934 Greenfield, Tom (C/LB), Arizona. 1939-41 *Crutcher, Tommy (LB), Texas Christian. 1965-67, 71-72 MacLeod, Tom (LB), Minnesota. 1973 Hendricks, Ted (LB), Miami (Fla.). 1974 Perko, Tom (LB), Pittsburgh. 1976 Smith, Blane (LB), Purdue. 1977 Nuzum, Rick (C), Kentucky. 1978 O'Neil, Ed (LB), Penn State. 1980 Lewis, Cliff (LB), Southern Mississippi. 1981-84 Dent, Burnell (LB), Tulane. 1986-92 Pointer, John (LB), Vanderbilt. 1987 Willis, James (LB), Auburn. 1993-94 Hollinquest, Lamont (LB), Southern Calif. 1996-98 Mays, Kivuusama (LB), North Carolina. 1999 McCaslin, Eugene (LB), Florida. 2000 Holmberg, Rob (LB), Penn State 2001 Nickerson, Hardy (LB), California. 2002 Barnett, Nick (LB), Oregon State 2003-10 Manning, Terrell (LB), North Carolina State 2012
Cumby, George (LB), Oklahoma	Pape, Orrin (B), Iowa 1930 *Barragar, Nate (C), Southern California 1932 Wunsch, Harry (G), Notre Dame. 1934 Greenfield, Tom (C/LB), Arizona. 1939-41 *Crutcher, Tommy (LB), Texas Christian. 1965-67, 71-72 MacLeod, Tom (LB), Minnesota. 1973 Hendricks, Ted (LB), Miami (Fla.). 1974 Perko, Tom (LB), Pittsburgh. 1976 Smith, Blane (LB), Purdue. 1977 Nuzum, Rick (C), Kentucky. 1978 O'Neii, Ed (LB), Penn State. 1980 Lewis, Cliff (LB), Southern Mississippi. 1981-84 Dent, Burmell (LB), Tulane. 1986-92 Pointer, John (LB), Vanderbilt. 1987 Willis, James (LB), Auburn. 1993-94 Hollinguest, Lamont (LB), Southern Calif. 1996-98 Mays, Kivuusama (LB), North Carolina. 1999 McCaslin, Eugene (LB), Florida. 2000 Holmberg, Rob (LB), Penn State 2001 Nickerson, Hardy (LB), California. 2002 Barnett, Nick (LB), Oregon State 2003-10 Manning, Terrell (LB), North Carolina State. 2012
Cumby, George (LB), Oklahoma	Pape, Orrin (B), Iowa 1930 *Barragar, Nate (C), Southern California 1932 Wunsch, Harry (G), Notre Dame. 1934 Greenfield, Tom (C/LB), Arizona 1939-41 *Crutcher, Tommy (LB), Texas Christian 1965-67, 71-72 MacLeod, Tom (LB), Minnesota 1973 Hendricks, Ted (LB), Miami (Fla.) 1974 Perko, Tom (LB), Pittsburgh. 1976 Smith, Blane (LB), Purdue 1977 Nuzum, Rick (C), Kentucky 1978 O'Neil, Ed (LB), Penn State 1980 Lewis, Cliff (LB), Southern Mississippl 1981-84 Dent, Burnell (LB), Tulane 1986-92 Pointer, John (LB), Vanderbilt 1987 Willis, James (LB), Auburn 1993-94 Hollinguest, Lamont (LB), Southern Calif. 1996-98 Mays, Kivuusama (LB), North Carolina 1999 McCaslin, Eugene (LB), Florida 2000 Holmberg, Rob (LB), Penn State 2001 Nickerson, Hardy (LB), California 2002 Barnett, Nick (LB), Oregon State 2003-10 Manning, Terrell (LB), North Carolina State 2012
Cumby, George (LB), Oklahoma	Pape, Orrin (B), Iowa
Cumby, George (LB), Oklahoma	Pape, Orrin (B), Iowa
Cumby, George (LB), Oklahoma	Pape, Orrin (B), Iowa
Cumby, George (LB), Oklahoma	Pape, Orrin (B), Iowa
Cumby, George (LB), Oklahoma	Pape, Orrin (B), Iowa
Cumby, George (LB), Oklahoma	Pape, Orrin (B), Iowa
Cumby, George (LB), Oklahoma	Pape, Orrin (B), Iowa

ALL-TIME NUMBERS

Parlavecchio, Chet (LB), Penn State 1983 Moran, Rich (G), San Diego State 1985-93 Choate, Putt (LB), Southern Methodist 1987 Kelly, Joe (LB), Washington 1995 London, Antonio (LB), Alabama 1998 Nelson, Jim (LB), Penn State 1998-99 Gizzi, Chris (LB), Air Force 2000-01 Slaughter, T.J. (LB), Southern Mississippi 2003 Leake, John (LB), Clemson 2005 Hunter, Jason (DE), Appalachian State 2006-08 Obiozor, Cyril (LB), Texas A&M 2009 Wilhelm, Matt (LB), Ohio State 2010 Lattimore, Jamari (LB), Middle Tennessee St. 2011-12
*Kurth, Joe (T), Notre Dame 1934 *Seibold, Champ (T), Wisconsin 1936 Kilbourne, Warren (T), Minnesota 1939 *Ray, Baby (T), Vanderbilt 1940 Carter, Joe (E), Southern Methodist 1942 *Schwammel, Ade (T), Oregon State 1944 Neal, Ed (DT/T), Tulane 1945-51 *Tonnemaker, Clayton (LB/C), Minnesota 1953-54 *Bettis, Tom (LB), Purdue 1955 Lauer, Larry (C), Alabama 1956-57 Currie, Dan (LB), Michigan State 1958-64 Winkler, Francis (DE), Memphis State 1968-69 Withrow, Cal (C), Kentucky 1971-73 Cooney, Mark (LB), Colorado 1974 MCCaffrey, Bob (C), Southern California 1975 Lally, Bob (LB), Cornell 1976 Hansen, Don (LB), Illinois 1976-77 Johnson, Danny (LB), Tennessee State 1978 *Rudzinski, Paul (LB), Michigan State 1979 Stewart, Steve (LB), Minnesota 1979 Stewart, Steve (LB), Minnesota 1979 Stewart, Steve (LB), Oregon 1980 Rubens, Larry (C), Montana State 1982-83 Cannon, Mark (C), Texas-Arlington 1984-89 D'Onofrio, Mark (LB), Penn State 1992 Hamilton, Ruffin (LB), Tulane 1994 Flanagan, Mike (CT), UCLA 1998-2005 Taylor, Ben (LB), Virginia Tech 2008 Lansanah, Danny (LB), Central Michigan 2010-12
*Butler, Frank (C/T), Michigan State. 1936 *Lawrence, Jim (B), Texas Christian 1939 Kuechenberg, Rudy (LB), Indiana. 1970 Toner, Tom (LB), Idaho State 1973, 75-77 *Anderson, John (LB), Michigan 1979-89 Larson, Kurt (LB), Michigan State 1991 Simmons, Wayne (LB), Clemson 1993-97 Diggs, Na'ii (LB), Ohio State 2000-05 White, Tracy (LB), Howard 2006-08 Jones, Brad (LB), Colorado 2009-12
*Butler, Frank (C/T), Michigan State
*Dilweg, Lavvie (E), Marquette. 1934 *Smith, Ernie (T), Southern California 1936 Ruzich, Steve (G), Ohio State 1952-54 Spinks, Jack (G), Alcorn A&M 1955-56 Smith, Jerry (G), Wisconsin 1956



64 Jerry Kramer, 5 Paul Hornung, 63 Fuzzy Thurston

- · · · · · · · · · · · · · · · · · · ·	
*Bullough, Hank (G), Michigan State	
Breen, Gene (LB), Virginia Tech	
Bradley, Dave (G), Penn State 1969-71	
Van Dyke, Bruce (G), Missouri 1974-76	
McMath, Herb (DT), Morningside1977	
Simmons, Davie (LB), North Carolina	
Ane, Charlie (C), Michigan State1981	
Drechsler, Dave (G), North Carolina 1983-84	
Wingle, Blake (G), UCLA1985	
Boyarsky, Jerry (NT), Pittsburgh 1986-89	
McGarry, John (G), St. Joseph's (Ind.) 1987	
*Neville, Tom (T/G), Fresno State1992	
Curry, Scott (T), Montana1999	
Goode, Brett (LS), Arkansas	

62

UZ	
*Norgard, Al (E), Stanford	1936
Twedell, Francis (G), Minnesota	
*Afflis, Dick (G), Nevada	
Brown, Buddy (G), Arkansas	
Amundsen, Norm (G), Wisconsin	
*Cvercko, Andy (G), Northwestern	
*Aldridge, Lionel (DE), Utah State	
Lueck, Bill (G), Arizona	
Matson, Pat (G), Oregon	
Havig, Dennis (G), Colorado	
McLaughlin, Joe (LB), Massachusetts	
Aydelette, Buddy (G), Alabama	
Merrill, Mark (LB), Minnesota	
Laughlin, Jim (LB), Ohio State	
Mendoza, Ruben (G), Wayne State	
Meyer, Jim (T), Illinois State	
Kauahi, Kani (C), Hawaii	
*Brock, Matt (DE/DT), Oregon	
McIntyre, Guy (G), Georgia.	
Rivera, Marco (G), Penn State	
Coston, Junius (T/G), North Carolina A&T	
Dietrich-Smith, Evan (G/C), Idaho State 20	JU9, 11-12

63

*Michalske, Mike (G), Penn State	1934
Zarnas, Gust (G), Ohio State	1939-40
Starret, Ben (B), St. Mary's (Calif.)	1942-45
Odson, Urban (T), Minnesota	1946-49
*Stansauk, Don (T), Denver	1950-51
Bray, Ray (G), Western Michigan	
*Barry, Al (G), Southern California	1954
Skibinski, Joe (G), Purdue	1955-56
Matuszak, Marv (LB), Tulsa	1958
Thurston, Fuzzy (G), Valparaiso	
Winkler, Randy (G), Tarleton State	
Janet, Ernie (G), Washington	
Jones, Terry (NT), Alabama	
Hartnett, Perry (G), Southern Methodist	
Campen, James (C), Tulane	
Dukes, Jamie (C), Florida State	
Timmerman, Adam (G), South Dakota St	
McKenzie, Raleigh (G), Tennessee 19	
Ferrario, Bill (G), Wisconsin	
Wells, Scott (C/G), Tennessee	
Saturday, Jeff (C), North Carolina	2012

64

*Barragar, Nate (C), Southern California	1934
Johnson, Howard (G/LB), Georgia	1940-41
Fritsch Ted (R) Stevens Point Teachers	1942-50

Danjean, Ernie (LB), Auburn Kramer, Jerry (G), Idaho. Hunt, Kevin (T), Doane Kitson, Syd (G), Wake Forest Villanucci, Vince (NT), Bowling Green *Collier, Steve (T), Bethune-Cookman *Jurkovic, John (NT), Eastern Illinois. Wilkerson, Bruce (T), Tennessee Jackson, Alcender (G), Louisiana State Lee, James (DT), Oregon State Palmer, Tony (G), Missouri Van Roten, Greg (G), Pennsylvania.	1958-68 1972 10-81, 83-84 1987 1987 1993-95 1996-97 2002 2004 2006-07
	102/
*Evans, Lon (G), Texas Christian Wilson, Gene (E/DB), Southern Methodist *Collins, Albin (HB), Louisiana State Beerio, Chuck (LB), Illinois. *Bettis, Tom (LB), Purdue Holler, Ed (LB), South Carolina Wortman, Keith (G), Nebraska *Douglass, Mike (LB), San Diego State Wellman, Mike (C), Kansas Cabral, Brian (LB), Colorado Hallstrom, Ron (G), Iowa Knapp, Lindsay (G), Notre Dame Tauscher, Mark (T/G), Wisconsin	
*Monnett, Bob (B), Michigan State	1934
*Svendsen, Earl (C), Minnesota *Svendsen, George (C/LB), Minnesota Davis, Ralph (G), Wisconsin *Stansauk, Don (T), Denver *Cone, Fred (FB/K), Clemson Teteak, Deral (LB/G), Wisconsin *Barry, AI (G), Southern California *Nitschke, Ray (LB), Illinois *Rudzinski, Paul (LB), Michigan State Lewis, Mike (NT), Arkansas &&M RETIRED FOR NITSCHKE,	
	1050 50
*Logan, Dick (G), Ohio State *Bullough, Hank (G), Michigan State Salsbury, Jim (G), UCLA *Overcko, Andy (G), Northwestern Grimm, Dan (G), Colorado Carroll, Leo (DE), San Diego State Snider, Malcolm (T/G), Stanford Enderle, Dick (G), Minnesota Kowalkowski, Bob (G), Virginia Swanke, Karl (T/C), Boston College Logan, David (NT), Pittsburgh Simpson, Travis (C), Oklahoma Ard, Billy (G/T), Wake Forest Barrie, Sebastian (DE), Liberty Hutchins, Paul (T), Western Michigan Dellenbach, Jeff (C/G), Wisconsin Maryland, Russell (DT), Miami (Fla.) Ruegamer, Grey (C/G), Arizona State Barclay, Don (T/G), West Virginia *Herber, Arnie (B), Regis *Herber, Arnie (B), Regis	. 1957-58
Seeman, George (E), Nebraska	1940
Paskvan, George (B), Wisconsin *Szafaryn, Len (T), North Carolina. Dittrich, John (G), Wisconsin. Gillingham, Gale (G), Minnesota. Koch, Greg (T), Arkansas. Konopasek, Ed (T), Ball State. Winter, Blaise (DE/MT), Syracuse. Sims, Joe (T/G), Nebraska. **Brown, Gary (T), Georgia Tech. Wahle, Mike (T/G), Navy. White, Chris (C), Southern Mississippi. Giacomini, Breno (T), Louisville. 69 *Engebretsen, Paul (G), Northwestern.	1953-56 1959 1966-74, 76 1977-85 1987 1988-90 1992-95 1996 1998-2004 2005 2008
*Stephenson, Dave (G/C), West Virginia .	1954
*Forester, Bill (LB), Southern Methodist .	



66 Ray Nitschke

*Toburen, Nelson (LB), Wichita State 1961	
Bain, Bill (T), Southern California	5
Harris, Leotis (G), Arkansas 1978-83	3
Cherry, Bill (C), Middle Tennessee State 1986-87	7
Gruber, Bob (T), Pittsburgh	7
Blackshear, Jeff (G), Northeast Louisiana 2002	2

70

Dowden, Steve (T), Baylor
Hunter, Art (C), Notre Dame
King, Don (DT), Kentucky1956
Marshall, Rich (DT), Stephen F. Austin 1965
Crenshaw, Leon (DT), Tuskegee1968
Moore, Rich (DT), Villanova
Nystrom, Lee (T), Macalester
McMillan, Ernie (T), Illinois
Barber, Bob (DE), Grambling State1976-79
*Rudzinski, Paul (LB), Michigan State
Sams, Ron (G), Pittsburgh
Uecker, Keith (G/T), Auburn 1984-85, 87-88, 90-91
*Collier, Steve (T), Bethune-Cookman 1987
*Grant, David (DE), West Virginia
Hope, Charles (G), Central (Ohio) State 1994
Andruzzi, Joe (G), Southern Conn. State 1998-99
Klemm, Adrian (G/T), Hawaii 2005
Walter, Tyson (T/G), Ohio State
Lang, T.J. (G/T), Eastern Michigan 2009-12

71

Lucky, Bill (DT), Baylor
Finnin, Tom (T), Detroit
*Forester, Bill (LB), Southern Methodist 1959-63
Voss, Lloyd (DT), Nebraska 1964-65
Peay, Francis (T), Missouri
Branstetter, Kent (T), Houston
Basinger, Mike (DE), California-Riverside1974
Fanucci, Mike (DE), Arizona State1974
Jackson, Mel (G), Southern California 1976-80
Thompson, Arland (G), Baylor
Jones, Boyd (T), Texas Southern
Shumate, Mark (NT), Wisconsin
Ploeger, Kurt (DE), Gustavus Adolphus 1986
Drost, Jeff (DT), Iowa1987
Jones, Scott (T), Washington
Gray, Cecil (T), North Carolina
*Brown, Gilbert (DT), Kansas1993
*Brown, Gary (T), Georgia Tech1994-95
Dotson, Santana (DT), Baylor1996-2001
Barry, Kevin (T), Arizona2002-05
Sitton, Josh (G), Central Florida 2008-12

72

Kahler, Royal (T), Nebraska	
McPherson, Forrest (T), Nebraska 1943-45	
*Barnett, Solon (T), Baylor1946	
Kekeris, Jim (T), Missouri1948	
Johnson, Tom (DT), Michigan 1952	
*Afflis, Dick (G), Nevada	
Helluin, Jerry (DT), Tulane 1954-57	
Kimmel, J.D. (DT), Houston	
Miller, John (T), Boston College	
Davidson, Ben (DE), Washington 1961	
Wright Steve (T) Alahama 1964-67	

ALL-TIME NUMBERS

Himes, Dick (T), Ohio State 1968-77	Viaene, David (T), Minnesota-Duluth 1992
Lathrop, Kit (DT), Arizona State	Galbreath, Harry (G), Tennessee
Oates, Brad (T), Brigham Young1981	Willig, Matt (T), Southern California 1998
Boyd, Greg (DE), San Diego State 1983	Clifton, Chad (T), Tennessee 2000-11
*Neville, Tom (T/G), Fresno State 1986-88	Daniels, Mike (DE), Iowa
*Auer, Todd (LB), Western Illinois	
Bone, Warren (DE), Texas Southern1987	
Hall, Mark (DE), Southwestern Louisiana 1989-90	*Gatewood, Lester (C), Baylor
Gabbard, Steve (T), Florida State 1991	Summerhays, Bob (B), Utah1949-51
Salem, Harvey (T), California	*Hanner, Dave (DT), Arkansas 1952-54
Dotson, Earl (T), Texas A&I 1993-2002	Sandusky, John (T), Villanova
Bedell, Brad (T), Colorado 2004	Spencer, Ollie (T), Kansas 1957-58
Spitz, Jason (C/G), Louisville 2006-10	Kostelnik, Ron (T), Cincinnati1961-68
73	*Hayhoe, Bill (T), Southern California 1969-73
	Butler, Mike (DE), Kansas1977-82, 85
Serini, Wash (G), Kentucky1952	Getty, Charlie (T), Penn State
Cifelli, Gus (T), Notre Dame	Neill, Bill (NT), Pittsburgh1984
Beck, Ken (DT), Texas A&M	Feasel, Greg (T), Abilene Christian
Gassert, Ron (DT), Virginia	McGrew, Sylvester (DE), Tulane
McDowell, John (G), St. John's (Minn.)1964	Robison, Tommy (G), Texas A&M
Weatherwax, Jim (DT), Calif. StL.A 1966-67, 69	Mandarich, Tony (T), Michigan State 1989-91
Hardy, Kevin (DT), Notre Dame	Millard, Keith (DE), Washington State 1992 Maas, Bill (NT), Pittsburgh
Oats, Carleton (DT), Florida A&M1973	Michels, John (T), Southern California 1996-97
Okoniewski, Steve (DT), Montana 1974-75	Brooks, Barrett (T), Kansas State
Skinner, Gerald (T), Arkansas	Wisne, Jerry (T), Notre Dame2002
Edwards, Earl (DT), Wichita State	Jenkins, Cullen (DT/DE), Central Michigan2004-10
Braggs, Byron (DE), Alabama1981-83	· · · ·
Veingrad, Alan (T), East Texas St 1986-87, 89-90	78
Caldwell, David (NT), Texas Christian1987	Aberson, Cliff (B), No College1946
Robbins, Tootie (T), East Carolina 1992-93	Dahms, Tom (T), San Diego State 1955
Taylor, Aaron (G), Notre Dame 1995-97	Masters, Norm (T), Michigan State 1957-64
*McKenzie, Keith (DE), Ball State 2002	Brown, Bob (DT), Arkansas AM&N 1966-73
Colledge, Daryn (G/T), Boise State 2006-10	Wafer, Carl (DT), Tennessee State
7.4	Cooke, Bill (DE), Massachusetts1975
74	*Johnson, Ezra (DE), Morris Brown 1977-78
*Olsonoski, Larry (G), Minnesota1948	Merrill, Casey (DE), California-Davis 1979-83
Steiner, Rebel (DB), Alabama 1950-51	Hoffman, Gary (T), Santa Clara1984
Zatkoff, Roger (LB), Michigan 1953-56	Hobbins, Jim (G), Minnesota
Vereen, Carl (T), Georgia Tech	Cheek, Louis (T), Texas A&M
Jordan, Henry (DT), Virginia1959-69	Verba, Ross (T/G), Iowa
Smith, Donnell (DE), Southern Univ	Sands, Terdell (DT), Tennessee-Chattanooga2003
Brown, Aaron (DE), Minnesota	Barbre, Allen (G/T), Missouri Southern State 2007-09
Roller, Dave (DT), Kentucky 1975-78	Sherrod, Derek (T), Mississippi State2011
Brown, Ken (C), New Mexico	79
Huffman, Tim (G/T), Notre Dame 1981-85	
	*Urban May (E) Courth Carolina 1045
*Collier, Steve (T), Bethune-Cookman 1987	*Urban, Alex (E), South Carolina
*Collier, Steve (T), Bethune-Cookman	*Adkins, Bob (B), Marshall1945
*Collier, Steve (T), Bethune-Cookman	*Adkins, Bob (B), Marshall
*Collier, Steve (T), Bethune-Cookman	*Adkins, Bob (B), Marshall
*Collier, Steve (T), Bethune-Cookman	*Adkins, Bob (B), Marshall. 1945 Vogds, Evan (G), Wisconsin. 1948-49 Moje, Dick (E), Loyola (Calif.). 1951 *Spencer, Joe (T), Oklahoma A&M 1951
*Collier, Steve (T), Bethune-Cookman	*Adkins, Bob (B), Marshall. 1945 Vogds, Evan (G), Wisconsin. 1948-49 Moje, Dick (E), Loyola (Calif.). 19151 *Spencer, Joe (T), Oklahoma A&M 1951 *Hanner, Dave (DT), Arkansas 1955-64
*Collier, Steve (T), Bethune-Cookman	*Adkins, Bob (B), Marshall. 1945 Vogds, Evan (G), Wisconsin. 1948-49 Moje, Dick (E), Loyola (Calif.). 1951 *Spencer, Joe (T), Oklahoma A&M 1951
*Collier, Steve (T), Bethune-Cookman	*Adkins, Bob (B), Marshall. 1945 Vogds, Evan (G), Wisconsin. 1948-49 Moje, Dick (E), Loyola (Calif.) 1951 *Spencer, Joe (T), Oklahoma A&M 1951 *Hanner, Dave (DT), Arkansas 1955-64 DeLisle, Jim (DT), Wisconsin 1971
*Collier, Steve (T), Bethune-Cookman	*Adkins, Bob (B), Marshall. 1945 Vogds, Evan (G), Wisconsin. 1948-49 Moje, Dick (E), Loyola (Calif.). 1951 *Spencer, Joe (T), Oklahoma A&M 1951 *Hanner, Dave (DT), Arkansas 1955-64 DeLisle, Jim (DT), Wisconsin 1971 Schuh, Harry (T), Memphis State 1974
*Collier, Steve (T), Bethune-Cookman	*Adkins, Bob (B), Marshall. 1945 Vogds, Evan (G), Wisconsin. 1948-49 Moje, Dick (E), Loyola (Calif.). 1951 *Spencer, Joe (T), Oklahoma A&M 1951 *Hanner, Dave (DT), Arkansas 1955-64 DeLisle, Jim (DT), Wisconsin 1971 Schuh, Harry (T), Memphis State 1974 Koncar, Mark (T), Colorado 1976-77, 79-81
*Collier, Steve (T), Bethune-Cookman 1987 Haley, Darryl (T), Utah 1988 Archambeau, Lester (DE), Stanford 1990-92 Widell, Doug (G), Boston College 1993 Dingle, Antonio (DT), Virginia 1999 Kampman, Aaron (DE/LB), Iowa 2002-09 Newhouse, Marshall (T), Texas Christian 2011-12 75 Croft, Milburn (T), Ripon 1942-47 Ruetz, Howard (DT), Loras 1951-53 *Afflis, Dick (G), Nevada 1954	*Adkins, Bob (B), Marshall. 1945 Vogds, Evan (G), Wisconsin. 1948-49 Moje, Dick (E), Loyola (Calif.). 1951 *Spencer, Joe (T), Oklahoma A&M 1951 *Hanner, Dave (DT), Arkansas 1955-64 DeLisle, Jim (DT), Wisconsin. 1971 Schuh, Harry (T), Memphis State 1974 Koncar, Mark (T), Colorado 1976-77, 79-81 Spears, Ron (DE), San Diego State. 1983 Humphrey, Donnie (DE), Auburn 1984-86 Browner, Ross (DE/NT), Notre Dame 1987
*Collier, Steve (T), Bethune-Cookman 1987 Haley, Darryl (T), Utah 1988 Archambeau, Lester (DE), Stanford 1990-92 Widell, Doug (G), Boston College 1993 Dingle, Antonio (DT), Virginia 1999 Kampman, Aaron (DE/LB), Iowa 2002-09 Newhouse, Marshall (T), Texas Christian 2011-12 75 Croft, Milburn (T), Ripon 1942-47 Ruetz, Howard (DT), Loras 1951-53 *Afflis, Dick (G), Nevada 1954 Gregg, Forrest (T), Southern Methodist 1956, 58-70	*Adkins, Bob (B), Marshall. 1945 Vogds, Evan (G), Wisconsin. 1948-49 Moje, Dick (E), Loyola (Calif.). 1951 *Spencer, Joe (T), Oklahoma A&M 1951 *Hanner, Dave (DT), Arkansas 1955-64 DeLisle, Jim (DT), Wisconsin 1971 Schuh, Harry (T), Memphis State 1974 Koncar, Mark (T), Colorado 1976-77, 79-81 Spears, Ron (DE), San Diego State. 1983 Humphrey, Donnie (DE), Auburn 1984-8 Browner, Ross (DE/NT), Notre Dame 1987 Estep, Mike (G), Bowling Green 1987
*Collier, Steve (T), Bethune-Cookman 1987 Haley, Darryl (T), Utah 1988 Archambeau, Lester (DE), Stanford 1990-92 Widell, Doug (G), Boston College 1993 Dingle, Antonio (DT), Virginia 1999 Kampman, Aaron (DE/LB), Iowa 2002-09 Newhouse, Marshall (T), Texas Christian 2011-12 75 Croft, Milburn (T), Ripon 1942-47 Ruetz, Howard (DT), Loras 1951-53 *Afflis, Dick (G), Nevada 1954 Gregg, Forrest (T), Southern Methodist 1956, 58-70 Michaels, Lou (K), Kentucky 1971	*Adkins, Bob (B), Marshall. 1945 Vogds, Evan (G), Wisconsin. 1948-49 Moje, Dick (E), Loyola (Calif.). 1951 *Spencer, Joe (T), Oklahoma A&M 1951 *Hanner, Dave (DT), Arkansas 1955-64 DeLisle, Jim (DT), Wisconsin 1971 Schuh, Harry (T), Memphis State 1974 Koncar, Mark (T), Colorado 1976-77, 79-81 Spears, Ron (DE), San Diego State 1983 Humphrey, Donnie (DE), Auburn 1984-86 Browner, Ross (DE/NT), Notre Dame 1987 Estep, Mike (G), Bowling Green 1987 Nelson, Bob (NT), Miami (Fla.). 1988-90
*Collier, Steve (T), Bethune-Cookman 1987 Haley, Darryl (T), Utah 1988 Archambeau, Lester (DE), Stanford 1990-92 Widell, Doug (G), Boston College 1993 Dingle, Antonio (DT), Virginia 1999 Kampman, Aaron (DE/LB), Iowa 2002-09 Newhouse, Marshall (T), Texas Christian 2011-12 75 Croft, Milburn (T), Ripon 1942-47 Ruetz, Howard (DT), Loras 1951-53 *Afflis, Dick (G), Nevada 1954 Gregg, Forrest (T), Southern Methodist 1956, 58-70 Michaels, Lou (K), Kentucky 1971 Pureifory, Dave (DL), Eastern Michigan 1972-77	*Adkins, Bob (B), Marshall. 1945 Vogds, Evan (G), Wisconsin. 1948-49 Moje, Dick (E), Loyola (Calif.). 1951 *Spencer, Joe (T), Oklahoma A&M 1951 *Hanner, Dave (DT), Arkansas 1955-64 DeLisle, Jim (DT), Wisconsin 1971 Schuh, Harry (T), Memphis State 1974 Koncar, Mark (T), Colorado 1976-77, 79-81 Spears, Ron (DE), San Diego State. 1983 Humphrey, Donnie (DE), Auburn 1984-86 Browner, Ross (DE/NT), Notre Dame 1987 Estep, Mike (G), Bowling Green 1987 Pelson, Bob (NT), Miami (Fla.). 1988-90 Ilkin, Tunch (T), Indiana State 1993
*Collier, Steve (T), Bethune-Cookman 1987 Haley, Darryl (T), Utah 1988 Archambeau, Lester (DE), Stanford 1990-92 Widell, Doug (G), Boston College 1993 Dingle, Antonio (DT), Virginia 1999 Kampman, Aaron (DE/LB), Iowa 2002-09 Newhouse, Marshall (T), Texas Christian 2011-12 75 Croft, Milburn (T), Ripon 1942-47 Ruetz, Howard (DT), Loras 1951-53 *Afflis, Dick (G), Nevada 1954 Gregg, Forrest (T), Southern Methodist 1956, 58-70 Michaels, Lou (K), Kentucky 1971 Pureifory, Dave (DL), Eastern Michigan 1972-77 Barzilauskas, Carl (DT), Indiana 1978-79	*Adkins, Bob (B), Marshall. 1945 Vogds, Evan (G), Wisconsin. 1948-49 Moje, Dick (E), Loyola (Calif.). 1951 *Spencer, Joe (T), Oklahoma A&M 1951 *Hanner, Dave (DT), Arkansas 1955-64 DeLisle, Jim (DT), Wisconsin. 1971 Schuh, Harry (T), Memphis State 1974 Koncar, Mark (T), Colorado 1976-77, 79-81 Spears, Ron (DE), San Diego State. 1983 Humphrey, Donnie (DE), Auburn 1984-86 Browner, Ross (DE/NT), Notre Dame 1987 Estep, Mike (G), Bowling Green 1987 Nelson, Bob (NT), Miami (Fla.). 1988-90 Ilkin, Tunch (T), Indiana State 1993 Stokes, Barry (G/T), Eastern Michigan 2000-01
*Collier, Steve (T), Bethune-Cookman 1987 Haley, Darryl (T), Utah 1988 Archambeau, Lester (DE), Stanford 1990-92 Widell, Doug (G), Boston College 1993 Dingle, Antonio (DT), Virginia 1999 Kampman, Aaron (DE/LB), Iowa 2002-09 Newhouse, Marshall (T), Texas Christian 2011-12 75 Croft, Milburn (T), Ripon 1942-47 Ruetz, Howard (DT), Loras 1951-53 *Afflis, Dick (G), Nevada 1954 Gregg, Forrest (T), Southern Methodist 1956, 58-70 Michaels, Lou (K), Kentucky 1971 Pureifory, Dave (DL), Eastern Michigan 1972-77 Barzilauskas, Carl (DT), Indiana 1978-79 Turner, Rich (NT), Oklahoma 1981-83	*Adkins, Bob (B), Marshall. 1945 Vogds, Evan (G), Wisconsin. 1948-49 Moje, Dick (E), Loyola (Calif.). 1951 *Spencer, Joe (T), Oklahoma A&M 1951 *Hanner, Dave (DT), Arkansas 1955-64 DeLisle, Jim (DT), Wisconsin 1971 Schuh, Harry (T), Memphis State 1974 Koncar, Mark (T), Colorado 1976-77, 79-81 Spears, Ron (DE), San Diego State 1983 Humphrey, Donnie (DE), Auburn 1984-86 Browner, Ross (DE/NT), Notre Dame 1987 Estep, Mike (G), Bowling Green 1987 Nelson, Bob (NT), Miami (Fla.) 1988-90 Ilkin, Tunch (T), Indiana State 1993 Stokes, Barry (G/T), Eastern Michigan 2000-1 Spriggs, Marcus (T), Houston 2003
*Collier, Steve (T), Bethune-Cookman 1987 Haley, Darryl (T), Utah 1988 Archambeau, Lester (DE), Stanford 1990-92 Widell, Doug (G), Boston College 1993 Dingle, Antonio (DT), Virginia 1999 Kampman, Aaron (DE/LB), Iowa 2002-09 Newhouse, Marshall (T), Texas Christian 2011-12 75 Croft, Milburn (T), Ripon 1942-47 Ruetz, Howard (DT), Loras 1951-53 *Afflis, Dick (G), Nevada 1954 Gregg, Forrest (T), Southern Methodist 1956, 58-70 Michaels, Lou (K), Kentucky 1971 Pureifory, Dave (DL), Eastern Michigan 1972-77 Barzilauskas, Carl (DT), Indiana 1978-79 Turner, Rich (NT), Oklahoma 1981-83 Ruettgers, Ken (T), Southern California 1985-96	*Adkins, Bob (B), Marshall. 1945 Vogds, Evan (G), Wisconsin. 1948-49 Moje, Dick (E), Loyola (Calif.). 1951 *Spencer, Joe (T), Oklahoma A&M 1951 *Hanner, Dave (DT), Arkansas 1955-64 DeLisle, Jim (DT), Wisconsin 1971 Schuh, Harry (T), Memphis State 1974 Koncar, Mark (T), Colorado 1976-77, 79-81 Spears, Ron (DE), San Diego State. 1983 Humphrey, Donnie (DE), Auburn 1984-86 Browner, Ross (DE/NT), Notre Dame 1987 Estep, Mike (G), Bowling Green 1987 Nelson, Bob (NT), Miami (Fla.) 1988-90 Ilkin, Tunch (T), Indiana State 1993 Stokes, Barry (G/T), Eastern Michigan 2000-01 Spriggs, Marcus (T), Houston 2003 Whitticker, William (G), Michigan State 2005
*Collier, Steve (T), Bethune-Cookman 1987 Haley, Darryl (T), Utah 1988 Archambeau, Lester (DE), Stanford 1990-92 Widell, Doug (G), Boston College 1993 Dingle, Antonio (DT), Virginia 1999 Kampman, Aaron (DE/LB), Iowa 2002-09 Newhouse, Marshall (T), Texas Christian 2011-12 75 Croft, Milburn (T), Ripon 1942-47 Ruetz, Howard (DT), Loras 1951-53 *Afflis, Dick (G), Nevada 1954 Gregg, Forrest (T), Southern Methodist 1956, 58-70 Michaels, Lou (K), Kentucky 1971 Pureifory, Dave (DL), Eastern Michigan 1972-77 Barzilauskas, Carl (DT), Indiana 1978-79 Turner, Rich (NT), Oklahoma 1981-93 Ruettgers, Ken (T), Southern California 1985-96 Heimburger, Craig (G), Missouri 1999	*Adkins, Bob (B), Marshall. 1945 Vogds, Evan (G), Wisconsin. 1948-49 Moje, Dick (E), Loyola (Calif.). 1951 *Spencer, Joe (T), Oklahoma A&M 1951 *Hanner, Dave (DT), Arkansas 1955-64 DeLisle, Jim (DT), Wisconsin 1971 Schuh, Harry (T), Memphis State 1974 Koncar, Mark (T), Colorado 1976-77, 79-81 Spears, Ron (DE), San Diego State 1983 Humphrey, Donnie (DE), Auburn 1984-86 Browner, Ross (DE/NT), Notre Dame 1987 Estep, Mike (G), Bowling Green 1987 Nelson, Bob (NT), Miami (Fla.) 1988-90 Ilkin, Tunch (T), Indiana State 1993 Stokes, Barry (G/T), Eastern Michigan 2000-1 Spriggs, Marcus (T), Houston 2003
*Collier, Steve (T), Bethune-Cookman 1987 Haley, Darryl (T), Utah 1988 Archambeau, Lester (DE), Stanford 1990-92 Widell, Doug (G), Boston College 1993 Dingle, Antonio (DT), Virginia 1999 Kampman, Aaron (DE/LB), Iowa 2002-09 Newhouse, Marshall (T), Texas Christian 2011-12 **T5 Croft, Milburn (T), Ripon 1942-47 Ruetz, Howard (DT), Loras 1951-53 *Afflis, Dick (G), Nevada 1954 Gregg, Forrest (T), Southern Methodist 1956, 58-70 Michaels, Lou (K), Kentucky 1971 Pureifory, Dave (DL), Eastern Michigan 1972-77 Barzilauskas, Carl (DT), Indiana 1978-79 Turner, Rich (NT), Oklahoma 1981-83 Ruettgers, Ken (T), Southern California 1985-96 Heimburger, Craig (G), Missouri 1999 Flanigan, Jim (DT), Notre Dame 2001	*Adkins, Bob (B), Marshall. 1945 Vogds, Evan (G), Wisconsin. 1948-49 Moje, Dick (E), Loyola (Calif.). 1951 *Spencer, Joe (T), Oklahoma A&M 1951 *Hanner, Dave (DT), Arkansas 1955-64 DeLisle, Jim (DT), Wisconsin 1971 Schuh, Harry (T), Memphis State 1974 Koncar, Mark (T), Colorado 1976-77, 79-81 Spears, Ron (DE), San Diego State. 1983 Humphrey, Donnie (DE), Auburn 1984-86 Browner, Ross (DE/NT), Notre Dame 1987 Estep, Mike (G), Bowling Green 1987 Nelson, Bob (NT), Miami (Fla.) 1988-90 Ilkin, Tunch (T), Indiana State 1993 Stokes, Barry (G/T), Eastern Michigan 2000-01 Spriggs, Marcus (T), Houston 2003 Whitticker, William (G), Michigan State 2006-12
*Collier, Steve (T), Bethune-Cookman 1987 Haley, Darryl (T), Utah 1988 Archambeau, Lester (DE), Stanford 1990-92 Widell, Doug (G), Boston College 1993 Dingle, Antonio (DT), Virginia 1999 Kampman, Aaron (DE/LB), Iowa 2002-09 Newhouse, Marshall (T), Texas Christian 2011-12 75 Croft, Milburn (T), Ripon 1942-47 Ruetz, Howard (DT), Loras 1951-53 *Afflis, Dick (G), Nevada 1954 Gregg, Forrest (T), Southern Methodist 1956, 58-70 Michaels, Lou (K), Kentucky 1971 Pureifory, Dave (DL), Eastern Michigan 1972-77 Barzilauskas, Carl (DT), Indiana 1978-79 Turner, Rich (NT), Oklahoma 1981-83 Ruettgers, Ken (T), Southern California 1985-96 Heimburger, Craig (G), Missouri 1999 Flanigan, Jim (DT), Notre Dame 2001 Tomich, Jared (DE), Nebraska 2002	*Adkins, Bob (B), Marshall. 1945 Vogds, Evan (G), Wisconsin. 1948-49 Moje, Dick (E), Loyola (Calif.). 1951 *Spencer, Joe (T), Oklahoma A&M 1951 *Hanner, Dave (DT), Arkansas 1955-64 DeLisle, Jim (DT), Wisconsin 1971 Schuh, Harry (T), Memphis State 1974 Koncar, Mark (T), Colorado 1976-77, 79-81 Spears, Ron (DE), San Diego State. 1983 Humphrey, Donnie (DE), Auburn 1984-86 Browner, Ross (DE/NT), Notre Dame 1987 Estep, Mike (G), Bowling Green 1987 Nelson, Bob (NT), Miami (Fla.) 1988-90 Ilkin, Tunch (T), Indiana State 1993 Stokes, Barry (G/T), Eastern Michigan 2000-01 Spriggs, Marcus (T), Houston 2003 Whitticker, William (G), Michigan State 2005 Pickett, Ryan (DT/NT/DE), Ohio State 2006-12
*Collier, Steve (T), Bethune-Cookman 1987 Haley, Darryl (T), Utah 1988 Archambeau, Lester (DE), Stanford 1990-92 Widell, Doug (G), Boston College 1993 Dingle, Antonio (DT), Virginia 1999 Kampman, Aaron (DE/LB), Iowa 2002-09 Newhouse, Marshall (T), Texas Christian 2011-12 75 Croft, Milburn (T), Ripon 1942-47 Ruetz, Howard (DT), Loras 1951-53 *Afflis, Dick (G), Nevada 1954-63 Gregg, Forrest (T), Southern Methodist 1956, 58-70 Michaels, Lou (K), Kentucky 1971 Pureifory, Dave (DL), Eastern Michigan 1972-77 Barzilauskas, Carl (DT), Indiana 1978-79 Turner, Rich (NT), Oklahoma 1981-63 Ruettgers, Ken (T), Southern California 1985-66 Heimburger, Craig (G), Missouri 1999 Flanigan, Jim (DT), Notre Dame 2001 Tomich, Jared (DE), Nebraska 2002 Jackson, Grady (DT), Knoxville 2003-05	*Adkins, Bob (B), Marshall 1945 Vogds, Evan (G), Wisconsin. 1948-49 Moje, Dick (E), Loyola (Galif.). 1951 *Spencer, Joe (T), Oklahoma A&M 1951 *Hanner, Dave (DT), Arkansas 1955-64 DeLisle, Jim (DT), Wisconsin. 1971 Schuh, Harry (T), Memphis State. 1974 Koncar, Mark (T), Colorado 1976-77, 79-81 Spears, Ron (DE), San Diego State. 1983 Humphrey, Donnie (DE), Auburn 1984-86 Browner, Ross (DE/NT), Notre Dame 1987 Estep, Mike (G), Bowling Green 1987 Nelson, Bob (NT), Miami (Fla.). 1988-90 Ilkin, Tunch (T), Indiana State 1993 Stokes, Barry (G/T), Eastern Michigan 2000-01 Spriggs, Marcus (T), Houston 2003 Whitticker, William (G), Michigan State 2005 Pickett, Ryan (DT/NT/DE), Ohio State 2006-12 80 *Frutig, Ed (E), Michigan 1945
*Collier, Steve (T), Bethune-Cookman 1987 Haley, Darryl (T), Utah 1988 Archambeau, Lester (DE), Stanford 1990-92 Widell, Doug (G), Boston College 1993 Dingle, Antonio (DT), Virginia 1999 Kampman, Aaron (DE/LB), Iowa. 2002-09 Newhouse, Marshall (T), Texas Christian 2011-12 **T5 Croft, Milburn (T), Ripon 1942-47 Ruetz, Howard (DT), Loras 1951-53 *Afflis, Dick (G), Nevada. 1954 Gregg, Forrest (T), Southern Methodist 1956, 58-70 Michaels, Lou (K), Kentucky 1971 Pureifory, Dave (DL), Eastern Michigan 1972-77 Barzilauskas, Carl (DT), Indiana 1978-79 Turner, Rich (NT), Oklahoma 1981-83 Ruettgers, Ken (T), Southern California 1985-96 Heimburger, Craig (G), Missouri 1999 Flanigan, Jim (DT), Notre Dame 2001 Tomich, Jared (DE), Nebraska 2002 Jackson, Grady (DT), Knoxville 2003-05 Moll, Tony (T/G), Nevada 2006-08	*Adkins, Bob (B), Marshall. 1945 Vogds, Evan (G), Wisconsin. 1948-49 Moje, Dick (E), Loyola (Calif.). 1951 *Spencer, Joe (T), Oklahoma A&M 1951 *Hanner, Dave (DT), Arkansas. 1955-64 DeLisie, Jim (DT), Wisconsin. 1971 Schuh, Harry (T), Memphis State. 1974 Koncar, Mark (T), Colorado. 1976-77, 79-81 Spears, Ron (DE), San Diego State. 1983 Humphrey, Donnie (DE), Auburn. 1984-86 Browner, Ross (DE/NT), Notre Dame. 1987 Estep, Mike (G), Bowling Green. 1987 Nelson, Bob (NT), Miami (Fla.). 1988-90 Ilkin, Tunch (T), Indiana State. 1993 Stokes, Barry (G7), Eastern Michigan. 2000-01 Spriggs, Marcus (T), Houston. 2003 Whitticker, William (G), Michigan State. 2005 Pickett, Ryan (DT/NT/DE), Ohio State. 2006-12 *Frutig, Ed (E), Michigan. 1945 *Rohrig, Herman (B), Nebraska. 1946-47
*Collier, Steve (T), Bethune-Cookman 1987 Haley, Darryl (T), Utah 1988 Archambeau, Lester (DE), Stanford 1990-92 Widell, Doug (G), Boston College 1993 Dingle, Antonio (DT), Virginia 1999 Kampman, Aaron (DE/LB), Iowa. 2002-09 Newhouse, Marshall (T), Texas Christian 2011-12 **T5 Croft, Milburn (T), Ripon 1942-47 Ruetz, Howard (DT), Loras 1951-53 *Afflis, Dick (G), Nevada. 1954 Gregg, Forrest (T), Southern Methodist 1956, 58-70 Michaels, Lou (K), Kentucky 1971 Pureifory, Dave (DL), Eastern Michigan 1972-77 Barzilauskas, Carl (DT), Indiana 1972-77 Barzilauskas, Carl (DT), Indiana 1981-83 Ruettgers, Ken (T), Southern California 1985-96 Heimburger, Craig (G), Missouri 1999 Flanigan, Jim (DT), Notre Dame 2001 Tomich, Jared (DE), Nebraska 2002 Jackson, Grady (DT), Knoxville 2003-05 Moll, Tony (T/G), Nevada 2006-08 Bulaga, Bryan (T), lowa 2010-12	*Adkins, Bob (B), Marshall 1945 Vogds, Evan (G), Wisconsin. 1948-49 Moje, Dick (E), Loyola (Galif.). 1951 *Spencer, Joe (T), Oklahoma A&M 1951 *Hanner, Dave (DT), Arkansas 1955-64 DeLisle, Jim (DT), Wisconsin. 1971 Schuh, Harry (T), Memphis State. 1974 Koncar, Mark (T), Colorado 1976-77, 79-81 Spears, Ron (DE), San Diego State. 1983 Humphrey, Donnie (DE), Auburn 1984-86 Browner, Ross (DE/NT), Notre Dame 1987 Estep, Mike (G), Bowling Green 1987 Nelson, Bob (NT), Miami (Fla.). 1988-90 Ilkin, Tunch (T), Indiana State 1993 Stokes, Barry (G/T), Eastern Michigan 2000-01 Spriggs, Marcus (T), Houston 2003 Whitticker, William (G), Michigan State 2005 Pickett, Ryan (DT/NT/DE), Ohio State 2006-12 80 *Frutig, Ed (E), Michigan 1945
*Collier, Steve (T), Bethune-Cookman 1987 Haley, Darryl (T), Utah 1988 Archambeau, Lester (DE), Stanford 1990-92 Widell, Doug (G), Boston College 1993 Dingle, Antonio (DT), Virginia 1999 Kampman, Aaron (DE/LB), Iowa. 2002-09 Newhouse, Marshall (T), Texas Christian 2011-12 **T5 Croft, Milburn (T), Ripon 1942-47 Ruetz, Howard (DT), Loras 1951-53 *Afflis, Dick (G), Nevada. 1954 Gregg, Forrest (T), Southern Methodist 1956, 58-70 Michaels, Lou (K), Kentucky 1971 Pureifory, Dave (DL), Eastern Michigan 1972-77 Barzilauskas, Carl (DT), Indiana 1972-77 Barzilauskas, Carl (DT), Indiana 1981-83 Ruettgers, Ken (T), Southern California 1985-96 Heimburger, Craig (G), Missouri 1999 Flanigan, Jim (DT), Notre Dame 2001 Tomich, Jared (DE), Nebraska 2002 Jackson, Grady (DT), Knoxville 2003-05 Moll, Tony (T/G), Nevada 2006-08 Bulaga, Bryan (T), lowa 2010-12	*Adkins, Bob (B), Marshall. 1945 Vogds, Evan (G), Wisconsin. 1948-49 Moje, Dick (E), Loyola (Calif.). 1951 *Spencer, Joe (T), Oklahoma A&M 1951 *Hanner, Dave (DT), Arkansas 1955-64 DeLisie, Jim (DT), Wisconsin 1971 Schuh, Harry (T), Memphis State 1974 Koncar, Mark (T), Colorado 1976-77, 79-81 Spears, Ron (DE), San Diego State. 1983 Humphrey, Donnie (DE), Auburn 1984-86 Browner, Ross (DE/NT), Notre Dame 1987 Estep, Mike (G), Bowling Green 1987 Nelson, Bob (NT), Miami (Fla.). 1988-90 Ilkin, Tunch (T), Indiana State 1993 Stokes, Barry (G7), Eastern Michigan 2000-01 Spriggs, Marcus (T), Houston 2003 Whitticker, William (G), Michigan State 2005 Pickett, Ryan (DT/NT/DE), Ohio State 2006-12 **Frutig, Ed (E), Michigan 1946-47 Provo, Fred (B), Washington 1948 **Reid, Floyd (HB), Georgia 1950-51 **Ellilott, Carlton (E), Virginia 1952, 54
*Collier, Steve (T), Bethune-Cookman 1987 Haley, Darryl (T), Utah 1988 Archambeau, Lester (DE), Stanford 1990-92 Widell, Doug (G), Boston College 1993 Dingle, Antonio (DT), Virginia 1999 Kampman, Aaron (DE/LB), Iowa 2002-09 Newhouse, Marshall (T), Texas Christian 2011-12 **T5 Croft, Milburn (T), Ripon 1942-47 Ruetz, Howard (DT), Loras 1951-53 *Afflis, Dick (G), Nevada 1954 Gregg, Forrest (T), Southern Methodist 1956, 58-70 Michaels, Lou (K), Kentucky 1971 Pureifory, Dave (DL), Eastern Michigan 1972-77 Barzilauskas, Carl (DT), Indiana 1972-77 Barzilauskas, Carl (DT), Indiana 1981-83 Ruettgers, Ken (T), Southern California 1985-96 Heimburger, Craig (G), Missouri 1999 Flanigan, Jim (DT), Notre Dame 2001 Tomich, Jared (DE), Nebraska 2002 Jackson, Grady (DT), Knoxville 2003-05 Moll, Tony (T/G), Nevada 2006-08 Bulaga, Bryan (T), lowa 2010-12	*Adkins, Bob (B), Marshall 1945 Vogds, Evan (G), Wisconsin. 1948-49 Moje, Dick (E), Loyola (Galif.). 1951 *Spencer, Joe (T), Oklahoma A&M 1951 *Hanner, Dave (DT), Arkansas 1955-64 DeLisle, Jim (DT), Wisconsin. 1971 Schuh, Harry (T), Memphis State. 1974 Koncar, Mark (T), Colorado 1976-77, 79-81 Spears, Ron (DE), San Diego State. 1983 Humphrey, Donnie (DE), Auburn 1984-86 Browner, Ross (DE/NT), Notre Dame 1987 Estep, Mike (G), Bowling Green 1987 Nelson, Bob (NT), Miami (Fla.). 1988-90 Ilkin, Tunch (T), Indiana State 1993 Stokes, Barry (G/T), Eastern Michigan 2000-01 Spriggs, Marcus (T), Houston 2003 Whitticker, William (G), Michigan State 2005 Pickett, Ryan (DT/NT/DE), Ohio State 2006-12 80 *Frutig, Ed (E), Michigan 1945 *Rohrig, Herman (B), Nebraska 1946-47 Provo, Fred (B), Washington 1948 *Reid, Floyd (HB), Georgia. 1950-51
*Collier, Steve (T), Bethune-Cookman 1987 Haley, Darryl (T), Utah 1988 Archambeau, Lester (DE), Stanford 1990-92 Widell, Doug (G), Boston College 1993 Dingle, Antonio (DT), Virginia 1999 Kampman, Aaron (DE/LB), Iowa. 2002-09 Newhouse, Marshall (T), Texas Christian 2011-12 75 Croft, Milburn (T), Ripon 1942-47 Ruetz, Howard (DT), Loras 1951-53 *Afflis, Dick (G), Nevada 1954 Gregg, Forrest (T), Southern Methodist 1956, 58-70 Michaels, Lou (K), Kentucky 1971 Pureifory, Dave (DL), Eastern Michigan 1972-77 Barzilauskas, Carl (DT), Indiana 1978-79 Turner, Rich (NT), Oklahoma 1981-83 Ruettgers, Ken (T), Southern California 1985-96 Heimburger, Craig (G), Missouri 1999 Flanigan, Jim (DT), Notre Dame 2001 Tomich, Jared (DE), Nebraska 2002 Jackson, Grady (DT), Knoxville 2003-05 Moll, Tony (T/G), Nevada 2006-08 Bulaga, Bryan (T), Iowa 2010-12	*Adkins, Bob (B), Marshall 1945 Vogds, Evan (G), Wisconsin. 1948-49 Moje, Dick (E), Loyola (Galif.). 1951 *Spencer, Joe (T), Oklahoma A&M 1951 *Hanner, Dave (DT), Arkansas 1955-64 DeLisle, Jim (DT), Wisconsin. 1971 Schuh, Harry (T), Memphis State 1976-77, 79-81 Spears, Ron (DE), San Diego State. 1983 Humphrey, Donnie (DE), Auburn 1984-86 Browner, Ross (DE/NT), Notre Dame 1987 Estep, Mike (G), Bowling Green 1987 Nelson, Bob (NT), Miami (Fla.). 1988-90 Ilkin, Tunch (T), Indiana State 1993 Stokes, Barry (G/T), Eastern Michigan 2000-01 Spriggs, Marcus (T), Houston 2003 Whitticker, William (G), Michigan State 2005 Pickett, Ryan (DT/NT/DE), Ohio State 2006-12 80 *Frutig, Ed (E), Michigan 1945 *Rohrig, Herman (B), Nebraska 1946-47 Provo, Fred (B), Washington 1948 *Reid, Floyd (HB), Georgia 1950-51 *Elliott, Carlton (E), Virginia 1952, 54 Deschaine, Dick (P), No College 1955-57 Meilinger, Steve (E), Kentucky 1955.
*Collier, Steve (T), Bethune-Cookman 1987 Haley, Darryl (T), Utah 1988 Archambeau, Lester (DE), Stanford 1990-92 Widell, Doug (G), Boston College 1993 Dingle, Antonio (DT), Virginia 1999 Kampman, Aaron (DE/LB), Iowa. 2002-09 Newhouse, Marshall (T), Texas Christian 2011-12 **T5** Croft, Milburn (T), Ripon 1942-47 Ruetz, Howard (DT), Loras 1951-53 *Afflis, Dick (G), Nevada 1954-66 Gregg, Forrest (T), Southern Methodist 1956, 58-70 Michaels, Lou (K), Kentucky. 1971 Pureifory, Dave (DL), Eastern Michigan 1972-77 Barzilauskas, Carl (DT), Indiana 1972-77 Barzilauskas, Carl (DT), Indiana 1981-83 Ruettgers, Ken (T), Southern California 1985-96 Heimburger, Craig (G), Missouri 1999 Flanigan, Jim (DT), Notre Dame 2001 Tomich, Jared (DE), Nebraska 2002 Jackson, Grady (DT), Knoxville 2003-05 Moll, Tony (T/G), Nevada 2006-08 Bulaga, Bryan (T), Iowa 1945 Miller, Tom (E), Hampden-Sydney 1946 Kovatch, John (E), Notre Dame 1945 Miller, Tom (E), Hampden-Sydney 1946 Kovatch, John (E), Notre Dame 1947	*Adkins, Bob (B), Marshall. 1945 Vogds, Evan (G), Wisconsin. 1948-49 Moje, Dick (E), Loyola (Calif.). 1951 *Spencer, Joe (T), Oklahoma A&M 1951 *Hanner, Dave (DT), Arkansas 1955-64 DeLisie, Jim (DT), Wisconsin 1971 Schuh, Harry (T), Memphis State 1974 Koncar, Mark (T), Colorado 1976-77, 79-81 Spears, Ron (DE), San Diego State. 1983 Humphrey, Donnie (DE), Auburn 1984-86 Browner, Ross (DE/NT), Notre Dame 1987 Estep, Mike (G), Bowling Green 1987 Nelson, Bob (NT), Miami (Fla.). 1988-90 Ilkin, Tunch (T), Indiana State 1993 Stokes, Barry (G7), Eastern Michigan 2000-01 Spriggs, Marcus (T), Houston 2003 Whitticker, William (G), Michigan State 2005 Pickett, Ryan (DT/NT/DE), Ohio State 2006-12 **Frutig, Ed (E), Michigan 1946-47 Provo, Fred (B), Washington 1948 **Reid, Floyd (HB), Georgia 1950-51 **Ellilott, Carlton (E), Virginia 1952, 54 Deschaine, Dick (P), No College 1955-57 Meilinger, Steve (E), Kentucky 1958, 60 Barnes, Gary (E), Clemson 1966
*Collier, Steve (T), Bethune-Cookman 1987 Haley, Darryl (T), Utah 1988 Archambeau, Lester (DE), Stanford 1990-92 Widell, Doug (G), Boston College 1993 Dingle, Antonio (DT), Virginia 1999 Kampman, Aaron (DE/LB), Iowa 2002-09 Newhouse, Marshall (T), Texas Christian 2011-12 **T5 Croft, Milburn (T), Ripon 1942-47 Ruetz, Howard (DT), Loras 1951-53 *Afflis, Dick (G), Nevada 1954 Gregg, Forrest (T), Southern Methodist 1956, 58-70 Michaels, Lou (K), Kentucky 1971 Pureifory, Dave (DL), Eastern Michigan 1972-77 Barzilauskas, Carl (DT), Indiana 1978-79 Turner, Rich (NT), Oklahoma 1981-83 Ruettgers, Ken (T), Southern California 1985-96 Heimburger, Craig (G), Missouri 1999 Flanigan, Jim (DT), Notre Dame 2001 Tomich, Jared (DE), Nebraska 2002 Jackson, Grady (DT), Knoxville 2003-05 Moll, Tony (T/G), Nevada 2006-08 Bulaga, Bryan (T), Iowa 1945 Miller, Tom (E), Hampden-Sydney 1946 Kovatch, John (E), Notre Dame 1947 O'Malley, Tom (DB), Cincinnati. 1950	*Adkins, Bob (B), Marshall. 1945 Vogds, Evan (G), Wisconsin. 1948-49 Moje, Dick (E), Loyola (Calif.). 1951 *Spencer, Joe (T), Oklahoma A&M 1951 *Hanner, Dave (DT), Arkansas 1955-64 DeLisle, Jim (DT), Wisconsin. 1971 Schuh, Harry (T), Memphis State 1974 Koncar, Mark (T), Colorado 1976-77, 79-81 Spears, Ron (DE), San Diego State. 1983 Humphrey, Donnie (DE), Auburn 1984-86 Browner, Ross (DE/NT), Notre Dame 1987 Estep, Mike (G), Bowling Green 1987 Nelson, Bob (NT), Miami (Fla.). 1988-90 Ilkin, Tunch (T), Indiana State 1993 Stokes, Barry (G/T), Eastern Michigan 2000-01 Spriggs, Marcus (T), Houston 2003 Whitticker, William (G), Michigan State 2005 Pickett, Ryan (DT/NT/DE), Ohio State 2006-12 **Rohrig, Herman (B), Nebraska 1946-47 Provo, Fred (B), Washington 1948 *Reid, Floyd (HB), Georgia 1950-51 *Elliott, Carlton (E), Virginia 1952, 54 Deschaine, Dick (P), No College 1955-57 Meilinger, Steve (E), Kentucky 1954-64 Long, Bob (WR), Wichita 1964-67
*Collier, Steve (T), Bethune-Cookman 1987 Haley, Darryl (T), Utah 1988 Archambeau, Lester (DE), Stanford 1990-92 Widell, Doug (G), Boston College 1993 Dingle, Antonio (DT), Virginia 1999 Kampman, Aaron (DE/LB), Iowa. 2002-09 Newhouse, Marshall (T), Texas Christian 2011-12 **T5** Croft, Milburn (T), Ripon 1942-47 Ruetz, Howard (DT), Loras 1951-53 *Afflis, Dick (G), Nevada 1954 Gregg, Forrest (T), Southern Methodist 1956, 58-70 Michaels, Lou (K), Kentucky 1971 Pureifory, Dave (DL), Eastern Michigan 1972-77 Barzilauskas, Carl (DT), Indiana 1978-79 Turner, Rich (NT), Oklahoma 1981-83 Ruettgers, Ken (T), Southern California 1986-96 Heimburger, Craig (G), Missouri 1999 Flanigan, Jim (DT), Notre Dame 2001 Tomich, Jared (DE), Nebraska 2002 Jackson, Grady (DT), Knoxville 2003-05 Moll, Tony (T/G), Nevada 2006-08 Bulaga, Bryan (T), Iowa 1946 Kovatch, John (E), Notre Dame 1946 Kovatch, John (E), Notre Dame 1946 Kovatch, John (E), Notre Dame 1947 O'Malley, Tom (QB), Cincinnati. 1950 Dees, Bob (T), Southwest Missouri State 1952	*Adkins, Bob (B), Marshall 1945 Vogds, Evan (G), Wisconsin. 1948-49 Moje, Dick (E), Loyola (Galif.). 1951 *Spencer, Joe (T), Oklahoma A&M 1951 *Hanner, Dave (DT), Arkansas 1955-64 DeLisle, Jim (DT), Wisconsin. 1971 Schuh, Harry (T), Memphis State. 1974 Koncar, Mark (T), Colorado 1976-77, 79-81 Spears, Ron (DE), San Diego State. 1983 Humphrey, Donnie (DE), Auburn 1984-86 Browner, Ross (DE/NT), Notre Dame 1987 Estep, Mike (G), Bowling Green 1987 Nelson, Bob (NT), Miami (Fla.). 1988-90 Ilkin, Tunch (T), Indiana State 1993 Stokes, Barry (G/T), Eastern Michigan 2000-01 Spriggs, Marcus (T), Houston 2003 Whitticker, William (G), Michigan State 2005 Pickett, Ryan (DT/NT/DE), Ohio State 2006-12 **Trutig, Ed (E), Michigan 1945 **Rohrig, Herman (B), Nebraska 1946-47 Provo, Fred (B), Washington 1948 **Reid, Floyd (HB), Georgia 1950-51 **Elliott, Carlton (E), Virginia 1952, 54 Deschaine, Dick (P), No College 1955-57 Meilinger, Steve (E), Kentucky 1968 Barnes, Gary (E), Clemson 1962 Long, Bob (WR), Wichita 1964-67 Pope, Bucky (WR), Catawba. 1966
*Collier, Steve (T), Bethune-Cookman 1987 Haley, Darryl (T), Utah 1988 Archambeau, Lester (DE), Stanford 1990-92 Widell, Doug (G), Boston College 1993 Dingle, Antonio (DT), Virginia 1999 Kampman, Aaron (DE/LB), Iowa 2002-09 Newhouse, Marshall (T), Texas Christian 2011-12 **T5 Croft, Milburn (T), Ripon 1942-47 Ruetz, Howard (DT), Loras 1951-53 *Afflis, Dick (G), Nevada 1954 Gregg, Forrest (T), Southern Methodist 1956, 58-70 Michaels, Lou (K), Kentucky 1971 Pureifory, Dave (DL), Eastern Michigan 1972-77 Barzilauskas, Carl (DT), Indiana 1978-79 Turner, Rich (NT), Oklahoma 1981-83 Ruettgers, Ken (T), Southern California 1985-96 Heimburger, Craig (G), Missouri 1999 Flanigan, Jim (DT), Notre Dame 2001 Tomich, Jared (DE), Nebraska 2002 Jackson, Grady (DT), Knoxville 2003-05 Moll, Tony (T/G), Nevada 2006-08 Bulaga, Bryan (T), Iowa 1945 Miller, Tom (E), Hampden-Sydney 1946 Kovatch, John (E), Notre Dame 1947 O'Malley, Tom (QB), Cincinnati 1950 Dees, Bob (T), Southwest Missouri 1952 *Logan, Dick (G), Ohio State 1952 *Logan, Dick (G), Ohio State 1952 *Logan, Dick (G), Ohio State 1952 *Logan, Dick (G), Ohio State 1952	*Adkins, Bob (B), Marshall 1945 Vogds, Evan (G), Wisconsin 1948-49 Moje, Dick (E), Loyola (Calif) 1951 *Spencer, Joe (T), Oklahoma A&M 1951 *Hanner, Dave (DT), Arkansas 1955-64 DeLisle, Jim (DT), Wisconsin 1971 Schuh, Harry (T), Memphis State 1974 Koncar, Mark (T), Colorado 1976-77, 79-81 Spears, Ron (DE), San Diego State 1983 Humphrey, Donnie (DE), Auburn 1984-86 Browner, Ross (DE/NT), Notre Dame 1987 Estep, Mike (G), Bowling Green 1987 Nelson, Bob (NT), Miami (Fla.) 1988-90 Ilkin, Tunch (T), Indiana State 1993 Stokes, Barry (G/T), Eastern Michigan 2000-01 Spriggs, Marcus (T), Houston 2003 Whitticker, William (G), Michigan State 2005 Pickett, Ryan (DT/NT/DE), Ohio State 2006-12 *Frutig, Ed (E), Michigan 1946-47 Provo, Fred (B), Washington 1948 *Reid, Floyd (HB), Georgia 1950-51 *Elliott, Carlton (E), Virginia 1952, 54 Deschaine, Dick (P), No College 1955-57 Meilinger, Steve (E), Kentucky 1958 Clancy, Jack (WR), Michigan 1968 Clancy, Jack (WR), Michigan 1968 Clancy, Jack (WR), Michigan 1968
*Collier, Steve (T), Bethune-Cookman 1987 Haley, Darryl (T), Utah 1988 Archambeau, Lester (DE), Stanford 1990-92 Widell, Doug (G), Boston College 1993 Dingle, Antonio (DT), Virginia 1999 Kampman, Aaron (DE/LB), Iowa. 2002-09 Newhouse, Marshall (T), Texas Christian 2011-12 **T5 Croft, Milburn (T), Ripon 1942-47 Ruetz, Howard (DT), Loras 1951-53 *Afflis, Dick (G), Nevada. 1954 Gregg, Forrest (T), Southern Methodist 1956, 58-70 Michaels, Lou (K), Kentucky 1971 Pureifory, Dave (DL), Eastern Michigan 1972-77 Barzilauskas, Carl (DT), Indiana 1988-96 Heimburger, Craig (G), Missouri 1999 Flanigan, Jim (DT), Notre Dame 2001 Tomich, Jared (DE), Nebraska 2002 Jackson, Grady (DT), Knoxville 2003-05 Moll, Tony (T/G), Nevada 2006-08 Bulaga, Bryan (T), Iowa 1946 Kovatch, John (E), Notre Dame 1945 Miller, Tom (E), Hampden-Sydney 1946 Kovatch, John (E), Notre Dame 1945 Miller, Tom (QB), Cincinnati 1950 Dees, Bob (T), Southwent Missouri State 1950 Logan, Dick (G), Ohio State 1952 *Logan, Dick (G), Ohio State 1952 *Logan, Dick (G), Ohio State 1955, 59-68	*Adkins, Bob (B), Marshall. 1945 Vogds, Evan (G), Wisconsin. 1948-49 Moje, Dick (E), Loyola (Calif.). 1951 *Spencer, Joe (T), Oklahoma A&M 1951 *Hanner, Dave (DT), Arkansas 1955-64 DeLisle, Jim (DT), Wisconsin 1971 Schuh, Harry (T), Memphis State 1974 Koncar, Mark (T), Colorado 1976-77, 79-81 Spears, Ron (DE), San Diego State 1983 Humphrey, Donnie (DE), Auburn 1984-86 Browner, Ross (DE/NT), Notre Dame 1987 Estep, Mike (G), Bowling Green 1987 Nelson, Bob (NT), Miami (Fla.) 1988-90 Ilkin, Tunch (T), Indiana State 1993 Stokes, Barry (G/T), Eastern Michigan 2000-1 Spriggs, Marcus (T), Houston 2003 Whitticker, William (G), Michigan State 2005 Pickett, Ryan (DT/NT/DE), Ohio State 2006-12 **Rohrig, Herman (B), Nebraska 1946-47 Provo, Fred (B), Washington 1948 *Reid, Floyd (HB), Georgia 1950-51 *Elliott, Carlton (E), Virginia 1952, 54 Deschaine, Dick (P), No College 1955-57 Meilinger, Steve (E), Kentucky 1958, 60 Barnes, Gary (E), Clemson 1962 Long, Bob (WR), Wichita 1964-67 Pope, Bucky (WR), Clatwba 1968 Clancy, Jack (WR), Michigan 1973-75 Smith, Barry (WR), Florida State 1973-75
*Collier, Steve (T), Bethune-Cookman 1987 Haley, Darryl (T), Utah 1988 Archambeau, Lester (DE), Stanford 1990-92 Widell, Doug (G), Boston College 1993 Dingle, Antonio (DT), Virginia 1999 Kampman, Aaron (DE/LB), Iowa. 2002-09 Newhouse, Marshall (T), Texas Christian 2011-12 **T5** Croft, Milburn (T), Ripon 1942-47 Ruetz, Howard (DT), Loras 1951-53 *Afflis, Dick (G), Nevada 1954 Gregg, Forrest (T), Southern Methodist 1956, 58-70 Michaels, Lou (K), Kentucky 1971 Pureifory, Dave (DL), Eastern Michigan 1972-77 Barzilauskas, Carl (DT), Indiana 1978-79 Turner, Rich (NT), Oklahoma 1981-83 Ruettgers, Ken (T), Southern California 1985-96 Heimburger, Craig (G), Missouri 1999 Flanigan, Jim (DT), Notre Dame 2001 Tomich, Jared (DE), Nebraska 2002 Jackson, Grady (DT), Knoxville 2003-05 Moll, Tony (T/G), Nevada 2006-08 Bulaga, Bryan (T), Iowa 2010-12 **T6** Crimmins, Bernie (G/B), Notre Dame 1945 Miller, Tom (E), Hampden-Sydney 1946 Kovatch, John (E), Notre Dame 1947 O'Malley, Tom (QB), Cincinnati 1950 Dees, Bob (T), Southwest Missouri State 1952 *Logan, Dick (G), Ohio State 1956, 59-68 McCoy, Mike P. (DT), Notre Dame 1970-76	*Adkins, Bob (B), Marshall 1945 Vogds, Evan (G), Wisconsin 1948-49 Moje, Dick (E), Loyola (Galif.) 1951 *Spencer, Joe (T), Oklahoma A&M 1951 *Hanner, Dave (DT), Arkansas 1955-64 DeLisle, Jim (DT), Wisconsin 1971 Schuh, Harry (T), Memphis State 1976-77, 79-81 Spears, Ron (DE), San Diego State 1983 Humphrey, Donnie (DE), Auburn 1984-86 Browner, Ross (DE/NT), Notre Dame 1987 Estep, Mike (G), Bowling Green 1987 Nelson, Bob (NT), Miami (Fla.) 1988-90 Ilkin, Tunch (T), Indiana State 1993 Stokes, Barry (G/T), Eastern Michigan 2000-01 Spriggs, Marcus (T), Houston 2003 Whitticker, William (G), Michigan State 2005 Pickett, Ryan (DT/NT/DE), Ohio State 2006-12 **Trutig, Ed (E), Michigan 1945 **Rohrig, Herman (B), Nebraska 1946-47 Provo, Fred (B), Washington 1948 **Reid, Floyd (HB), Georgia 1950-51 **Elliott, Carlton (E), Virginia 1952, 54 Deschaine, Dick (P), No College 1955-57 Meilinger, Steve (E), Kentucky 1958, 60 Barnes, Gary (E), Clemson 1962 Long, Bob (WR), Wichita 1964-67 Pope, Bucky (WR), Catawba 1970 Smith, Barry (WR), Florida State 10973-75 Zimmerman, Don (WR), Northeast Louisiana 1976
*Collier, Steve (T), Bethune-Cookman 1987 Haley, Darryl (T), Utah 1988 Archambeau, Lester (DE), Stanford 1990-92 Widell, Doug (G), Boston College 1993 Dingle, Antonio (DT), Virginia 1999 Kampman, Aaron (DE/LB), Iowa 2002-09 Newhouse, Marshall (T), Texas Christian 2011-12 **T5** Croft, Milburn (T), Ripon 1942-47 Ruetz, Howard (DT), Loras 1951-53 *Afflis, Dick (G), Nevada 1954 Gregg, Forrest (T), Southern Methodist 1956, 58-70 Michaels, Lou (K), Kentucky 1971 Pureifory, Dave (DL), Eastern Michigan 1972-77 Barzilauskas, Carl (DT), Indiana 1978-79 Turner, Rich (NT), Oklahoma 1981-83 Ruettgers, Ken (T), Southern California 1985-96 Heimburger, Craig (G), Missouri 1999 Flanigan, Jim (DT), Notre Dame 2001 Tomich, Jared (DE), Nebraska 2002 Jackson, Grady (DT), Knoxville 2003-05 Moll, Tony (T/G), Nevada 2006-08 Bulaga, Bryan (T), Iowa 2010-12 **T6** *T6** Crimmins, Bernie (G/B), Notre Dame 1945 Miller, Tom (E), Hampden-Sydney 1946 Kovatch, John (E), Notre Dame 1947 O'Malley, Tom (DB), Cincinnati 1950 Dees, Bob (T), Southwest Missouri State 1952 *Logan, Dick (G), Ohio State 1952 Skoronski, Bob (T), Indiana 1956, 59-68 McCoy, Mike P. (DT), Notre Dame 1970-76 Stokes, Tim (T), Oregon 1978-82	*Adkins, Bob (B), Marshall 1945 Vogds, Evan (G), Wisconsin 1948-49 Moje, Dick (E), Loyola (Calif) 1951 *Spencer, Joe (T), Oklahoma A&M 1951 *Hanner, Dave (DT), Arkansas 1955-64 DeLisle, Jim (DT), Wisconsin 1971 Schuh, Harry (T), Memphis State 1974 Koncar, Mark (T), Colorado 1976-77, 79-81 Spears, Ron (DE), San Diego State 1983 Humphrey, Donnie (DE), Auburn 1984-86 Browner, Ross (DE/NT), Notre Dame 1987 Estep, Mike (G), Bowling Green 1987 Nelson, Bob (NT), Miami (Fla.) 1988-90 Ilkin, Tunch (T), Indiana State 1993 Stokes, Barry (G/T), Eastern Michigan 2000-01 Spriggs, Marcus (T), Houston 2003 Whitticker, William (G), Michigan State 2005 Pickett, Ryan (DT/NT/DE), Ohio State 2006-12 **Frutig, Ed (E), Michigan 1946-47 Provo, Fred (B), Washington 1948 **Reid, Floyd (HB), Georgia 1950-51 **Elliott, Carlton (E), Virginia 1952, 54 Deschaine, Dick (P), No College 1955-57 Meilinger, Steve (E), Kentucky 1958, 60 Barnes, Gary (E), Clemson 1968 Clancy, Jack (WR), Michigan 1960 Smith, Barry (WR), Catawba 1968 Clancy, Jack (WR), Michigan 1976 Lofton, James (WR), Stanford 1978-86
*Collier, Steve (T), Bethune-Cookman 1987 Haley, Darryl (T), Utah 1988 Archambeau, Lester (DE), Stanford 1990-92 Widell, Doug (G), Boston College 1993 Dingle, Antonio (DT), Virginia 1999 Kampman, Aaron (DE/LB), Iowa. 2002-09 Newhouse, Marshall (T), Texas Christian 2011-12 **T5 Croft, Milburn (T), Ripon 1942-47 Ruetz, Howard (DT), Loras 1951-53 *Afflis, Dick (G), Nevada. 1954 Gregg, Forrest (T), Southern Methodist 1956, 58-70 Michaels, Lou (K), Kentucky 1971 Pureifory, Dave (DL), Eastern Michigan 1972-77 Barzilauskas, Carl (DT), Indiana 1972-77 Barzilauskas, Carl (DT), Indiana 1981-83 Ruettgers, Ken (T), Southern California 1985-96 Heimburger, Craig (G), Missouri 1999 Flanigan, Jim (DT), Notre Dame 2001 Tomich, Jared (DE), Nebraska 2002 Jackson, Grady (DT), Knoxville 2003-05 Moll, Tony (T/G), Nevada 2006-08 Bulaga, Bryan (T), Iowa 2010-12 **T6* Crimmins, Bernie (G/B), Notre Dame 1945 Miller, Tom (E), Hampden-Sydney 1946 Kovatch, John (E), Notre Dame 1947 O'Malley, Tom (QB), Cincinnati 1950 Dees, Bob (T), Southwest Missouri State 1952 *Logan, Dick (G), Ohio State 1952 Skoronski, Bob (T), Indiana 1956, 59-68 McCoy, Mike P. (DT), Notre Dame 1970-76 Stokes, Tim (T), Oregon 1978-82 Carreker, Alphonso (DE), Florida State 1984-88	*Adkins, Bob (B), Marshall. 1945 Vogds, Evan (G), Wisconsin. 1948-49 Moje, Dick (E), Loyola (Calif.). 1951 *Spencer, Joe (T), Oklahoma A&M 1951 *Hanner, Dave (DT), Arkansas 1955-64 DeLisle, Jim (DT), Wisconsin 1971 Schuh, Harry (T), Memphis State 1974 Koncar, Mark (T), Colorado 1976-77, 79-81 Spears, Ron (DE), San Diego State 1983 Humphrey, Donnie (DE), Auburn 1984-86 Browner, Ross (DE/NT), Notre Dame 1987 Estep, Mike (G), Bowling Green 1987 Nelson, Bob (NT), Miami (Fla.) 1988-90 Ilkin, Tunch (T), Indiana State 1993 Stokes, Barry (G/T), Eastern Michigan 2000-1 Spriggs, Marcus (T), Houston 2003 Whitticker, William (G), Michigan State 2005 Pickett, Ryan (DT/NT/DE), Ohio State 2006-12 **Frutig, Ed (E), Michigan 1945 *Rohrig, Herman (B), Nebraska 1946-47 Provo, Fred (B), Washington 1948 *Reid, Floyd (HB), Georgia 1950-51 *Elliott, Carlton (E), Virginia 1952, 54 Deschaine, Dick (P), No College 1955-57 Meilinger, Steve (E), Kentucky 1958, 60 Barnes, Gary (E), Clemson 1962 Long, Bob (WR), Wichita 1964-67 Pope, Bucky (WR), Catawba 1968 Clancy, Jack (WR), Michigan 1970 Smith, Barry (WR), Florida State 1973-75 Zimmerman, Don (WR), Northeast Louisiana 1976 Lofton, James (WR), Fort Hays State 1987
*Collier, Steve (T), Bethune-Cookman 1987 Haley, Darryl (T), Utah 1988 Archambeau, Lester (DE), Stanford 1990-92 Widell, Doug (G), Boston College 1993 Dingle, Antonio (DT), Virginia 1999 Kampman, Aaron (DE/LB), Iowa. 2002-09 Newhouse, Marshall (T), Texas Christian 2011-12 **T5** Croft, Milburn (T), Ripon 1942-47 Ruetz, Howard (DT), Loras 1951-53 *Afflis, Dick (G), Nevada 1954 Gregg, Forrest (T), Southern Methodist 1956, 58-70 Michaels, Lou (K), Kentucky 1971 Pureifory, Dave (DL), Eastern Michigan 1972-77 Barzilauskas, Carl (DT), Indiana 1978-79 Turner, Rich (NT), Oklahoma 1981-83 Ruettgers, Ken (T), Southern California 1985-66 Heimburger, Craig (G), Missouri 1999 Flanigan, Jim (DT), Notre Dame 2001 Tomich, Jared (DE), Nebraska 2002 Jackson, Grady (DT), Knoxville 2003-05 Moll, Tony (T/G), Nevada 2006-08 Bulaga, Bryan (T), Iowa 2010-12 **T6** **Crimmins, Bernie (G/B), Notre Dame 1945 Miller, Tom (E), Hampden-Sydney 1946 Kovatch, John (E), Notre Dame 1947 O'Malley, Tom (QB), Cincinnati 1950 Dees, Bob (T), Southwest Missouri State 1952 *Logan, Dick (G), Ohio State 1956, 59-68 McCoy, Mike P (DT), Notre Dame 1970-76 Stokes, Tim (T), Oregon 1978-82 Carreker, Alphonso (DE), Florida State 1984-88 Ariey, Mike (T), San Diego State 1984-88 Ariey, Mike (T), San Diego State 1984-88 Ariey, Mike (T), San Diego State 1984-88	*Adkins, Bob (B), Marshall 1945 Vogds, Evan (G), Wisconsin 1948-49 Moje, Dick (E), Loyola (Calif) 1951 *Spencer, Joe (T), Oklahoma A&M 1951 *Hanner, Dave (DT), Arkansas 1955-64 DeLisle, Jim (DT), Wisconsin 1971 Schuh, Harry (T), Memphis State 1974 Koncar, Mark (T), Colorado 1976-77, 79-81 Spears, Ron (DE), San Diego State 1983 Humphrey, Donnie (DE), Auburn 1984-86 Browner, Ross (DE/NT), Notre Dame 1987 Estep, Mike (G), Bowling Green 1987 Nelson, Bob (NT), Miami (Fla.) 1988-90 Ilkin, Tunch (T), Indiana State 1993 Stokes, Barry (G/T), Eastern Michigan 2000-01 Spriggs, Marcus (T), Houston 2003 Whitticker, William (G), Michigan State 2005 Pickett, Ryan (DT/NT/DE), Ohio State 2006-12 **Frutig, Ed (E), Michigan 1946-47 Provo, Fred (B), Washington 1948 **Reid, Floyd (HB), Georgia 1950-51 **Elliott, Carlton (E), Virginia 1952, 54 Deschaine, Dick (P), No College 1955-57 Meilinger, Steve (E), Kentucky 1958, 60 Barnes, Gary (E), Clemson 1968 Clancy, Jack (WR), Michigan 1960 Smith, Barry (WR), Catawba 1968 Clancy, Jack (WR), Michigan 1976 Lofton, James (WR), Stanford 1978-86

CONTRACT STATE OF STREET AND ASSESSMENT OF STREET	
Harris, Jackie (TE), Northeast Louisiana 1990-93	84
*Jordan, Charles (WR), Long Beach City 1994-95	*Wells, Don (E), Georgia
Mayes, Derrick (WR), Notre Dame	Knafelc, Gary (E), Colorado
Driver, Donald (WR), Alcorn State 1999-2012	Dale, Carroll (WR), Virginia Tech 1965-72
81	Odom, Steve (WR/KR), Utah 1974-79
Berrang, Ed (E), Villanova1952	Nixon, Fred (WR), Oklahoma 1980-81
Keane, Jim (E), Iowa	Taylor, Lenny (WR), Tennessee
Rush, Clive (E), Miami (Ohio)1953	Franz, Nolan (WR), Tulane
Knutson, Gene (DE), Michigan	Smith, Wes (WR), East Texas State
O'Donahue, Pat (DE), Wisconsin	Sharpe, Sterling (WR), South Carolina1988-94 *Morgan, Anthony (WR), Tennessee1996
Massey, Carlton (DE), Texas 1957-58	Rison, Andre (WR), Michigan State
Williams, A.D. (E), Pacific	*Schroeder, Bill (WR), WisLa Crosse 1997-2001
Folkins, Lee (DE), Washington	Walker, Javon (WR), Florida State 2002-05
McGeorge, Rich (TE), Elon	*Humphrey, Tory (TE), Central Michigan 2006, 08
Lewis, Gary (TE), Texas-Arlington 1981-84	Williams, D.J. (TE), Arkansas 2011-12
Ross, Dan (TE), Northeastern1986	85
*Jay, Craig (TE), Mount Senario	
*Morris, Lee (WR), Oklahoma	Deeks, Don (T), Texas
Kemp, Perry (WR), California (Pa.) 1988-91	Ethridge, Joe (T), Southern Methodist
*Harris, Corey (WR/CB/KR), Vanderbilt 1992	*Wimberly, Abner (E), Louisiana State
Collins, Shawn (WR), Northern Arizona	McGee, Max (E), Tulane
*Howard, Desmond (WR/KR), Michigan 1996	Jennings, Jim (E), Missouri
Davis, Tyrone (TE), Virginia 1997-2002	*Romine, Al (HB), Alabama
*Jackson, Chris (WR), Washington State2003	Barnes, Emery (DE), Oregon1956
Thurman, Andrae (WR), Southern Oregon 2004-05	Spilis, John (WR), Northern Illinois 1969-71
Robinson, Koren (WR), North Carolina State . 2006-07	*Gordon, Dick (WR), Michigan State
Quarless, Andrew (TE), Penn State 2010-11	Staroba, Paul (WR), Michigan
82	Boyd, Elmo (WR), Eastern Kentucky
	Kimball, Bobby (WR), Oklahoma 1979-80
Bell, Ed (G/T), Indiana	Epps, Phillip (WR), Texas Christian 1982-88
Temp, Jim (DE), Wisconsin	*Morris, Lee (WR), Oklahoma
Barrett, Jan (E), Fresno State	Query, Jeff (WR), Millikin 1989-91
*Aldridge, Lionel (DE), Utah State 1964-71	Taylor, Kitrick (WR), Washington State
Tinker, Gerald (WR), Kent State	Lewis, Ron (WR), Florida State
Hartwig, Keith (WR), Arizona	*Mickens, Terry (WR), Florida A&M 1995-97 Bradford, Corey (WR), Jackson State 1998-2001
Coffman, Paul (TE), Kansas State	Bailey, Karsten (WR), Auburn
Moffitt, Mike (WR), Fresno State	Walls, Wesley (TE), Mississippi
Paskett, Keith (WR), Western Kentucky 1987	McHugh, Sean (TE), Penn State 2004
Bolton, Scott (WR), Auburn	Murphy, Terrence (WR), Texas A&M 2005
Affholter, Erik (WR), Southern California 1991	Jennings, Greg (WR), Western Michigan 2006-12
Beach, Sanjay (WR), Colorado State 1992	86
*Johnson, Reggie (TE), Florida State	Schroll, Charles (G), Louisiana State 1951
Ingram, Mark (WR), Michigan State1995 Beebe, Don (WR), Chadron State1996-97	Howton, Billy (E), Rice
Manning, Brian (WR), Stanford	Dowler, Boyd (WR), Colorado 1959-69
*Howard, Desmond (WR/KR), Michigan 1999	Hilton, John (TE), Richmond
*Jordan, Charles (WR), Long Beach City 1999	Lammons, Pete (TE), Texas
Lee, Charles (WR), Central Florida 2000-01	Donohoe, Mike (TE), San Francisco 1973-74
Steele, Ben (TE), Mesa State 2004-05	Gaydos, Kent (WR), Florida State
Wallace, Taco (WR), Kansas State	Green, Jessie (WR), Tulsa
Gardner, Rod (WR), Clemson2005 Martin, Ruvell (WR), Saginaw Valley State2006-08	Summers, Don (TE), Boise State
Taylor, Ryan (TE), North Carolina 2011-12	Freeman, Antonio (WR), Virginia Tech . 1995-2001, 03
	*Jackson, Chris (WR), Washington State2002
83	Moses, J.J. (WR/KR), Iowa State
*Martinkovic, John (DE), Xavier1952-56	Lee, Donald (TE), Mississippi State 2005-10
Ford, Len (DE), Michigan	87
Quinlan, Bill (DE), Michigan State1959-62	*Mann, Bob (E), Michigan 1952-54
Henry, Urban (DT), Georgia Tech	Borden, Nate (DE), Indiana
Brown, Allen (TE), Mississippi	Davis, Willie (DE), Grambling 1960-69
Williams, Clarence (DE), Prairie View A&M 1970-77	Amsler, Marty (DE), Evansville
*Thompson, John (TE), Utah State 1979-81	Roche, Alden (DE), Southern Univ 1971-76
Jefferson, John (WR), Arizona State 1981-84	*Tullis, Walter (WR), Delaware State
Scott, Patrick (WR), Grambling State 1987-88	Larson, Bill (TE), Colorado State
Bland, Carl (WR), Virginia Union 1989-90	*Thompson, John (TE), Utah State
Clayton, Mark (WR), Louisville1993	Stanley, Walter (WR), Mesa State 1985-88 Redick, Cornelius (WR), Cal State-Fullerton 1987
*Wilner, Jeff (TE), Wesleyan (Conn.)	Weathers, Clarence (WR), Delaware State 1990-91
Thomason, Jeff (TE), Oregon	Brooks, Robert (WR), South Carolina 1992-98
*Martin, David (TE), Stanford	Collins, Bobby (TE), North Alabama
Glenn, Terry (WR), Ohio State	*Martin, David (TE), Tennessee 2002-06
Chatman, Antonio (WR/KR), Cincinnati 2003-05	Krause, Ryan (TE), Nebraska-Omaha 2007
Francies, Chris (WR), Texas-El Paso 2006-07	Nelson, Jordy (WR), Kansas State 2008-12
Crabtree, Tom (TE), Miami (Ohio) 2010-12	

MANUSCRIP (DEMONSTRATES) / COMPANSA
88
*Collins, Albin (HB), Louisiana State
89
Robinson, Dave (LB), Penn State
Manley, Leon (G), Oklahoma 1950-51 *Johnson, Ezra (DE), Morris Brown 1979-87 Hill, Nate (DE), Auburn 1988 Bennett, Tony (LB), Mississippi 1990-93 McMichael, Steve (DT), Texas 1994 Holliand, Darius (DT/DE), Colorado 1995-97 Holliday, Vonnie (DE), North Carolina 1998-2002 Nwokorie, Chukie (DE), Purdue 2003 Cole, Colin (DT), Iowa 2004-08 Raji, B.J. (NT/DT), Boston College 2009-12
Skaugstad, Daryle (NT), California
Noble, Brian (LB), Arizona State. 1985-93 Clavelle, Shannon (DE), Colorado 1995-97 Brown, Jonathan (DE), Tennessee 1998 Thierry, John (DE), Alcorn State. 2000-01 Johnson, Joe (DE), Louisville 2002-03 Truluck, R-Kal (DE), SUNY Cortland 2004 Harrell, Justin (DT/DE), Tennessee 2007-08, 10 Miller, Jordan (DT), Southern 2012 92
Dimler, Rich (DT), Southern California1980
Koart, Matt (DE), Southern California 1986 Thomas, Ben (DE), Auburn 1986 *Collier, Steve (T), Bethune-Cookman 1987 *Jurkovic, John (NT), Eastern Illinois 1991-92 White, Reggie (DE), Tennessee 1993-98 RETIRED FOR WHITE, 2005

93

*Moselle, Dom (B), Superior State. 1951
Brown, Robert (LB/DE), Virginia Tech 1982-92
Wallace, Calvin (DE), West Virginia Tech 1987
*Brown, Gilbert (DT), Kansas 1994-99, 2001-03
*Jolly, Johnny (DT/DE), Texas A&M 2006
Bolston, Conrad (DT), Maryland 2007
Pettway, Kenny (DE), Grambling State 2008

Toribio, Anthony (NT), Carson-Newman2009 Walden, Erik (LB), Middle Tennessee State 2010-12	
94	
Martin, Charles (DE), Livingston 1984-87 Mataele, Stan (NT), Arizona 1987 *Brock, Matt (DE/DT), Oregon 1994 Kuberski, Bob (DT), Navy 1995-98 Barker, Roy (DE), North Carolina 1999 Gbaja-Biarnila, Kabber (DE), San Diego St. 2000-08 Wynn, Jarius (DE), Georgia 2009-11 Merling, Phillip (DE), Clemson 2012	
Degrate, Tony (DE), Texas	
Leiker, Tony (DE), Stanford 1987 Patterson, Shawn (DE), Arizona State 1988-91, 93 Jones, Sean (DE), Northeastern 1994-96 Williams, Gerald (DE), Auburn 1997 Booker, Vaughn (DE/DT), Cincinnati 1998-99 Bowens, David (DE), Western Illinois 2000 "Warren, Steve (DT), Nebraska 2002 Smith, Larry (DT/DE), Florida State 2003-04 "Montgomery, Michael (DE), Texas A&M 2005-09 Neal, Mike (DE), Purdue 2010-12	
97	
Harris, Tim (LB), Memphis State 1986-90 Miller, John (LB), Mississippi State 1987 Noonan, Danny (NT), Nebraska 1992 Merriweather, Mike (LB), Pacific 1993 Traylor, Keith (LB), Central Oklahoma 1993 LaBounty, Matt (DE), Oregon 1995 Frase, Paul (DE), Syracuse 1997 Hunt, Cletidus (DT/DE), Kentucky State 1999-2004 Allen, Kenderick (DT), Louisiana State 2006 *Jolly, Johnny (DT/DE), Texas A&M 2007-09 So'oto, Vic (LB), Brigham Young 2011-12	
98	
DeLuca, Tony (NT), Rhode Island. 1984 *Auer, Todd (LB), Western Illinois 1987 Moore, Brent (DE), Southern California 1987 Tuaolo, Esera (NT/DE), Oregon State 1991-92 Oglesby, Alfred (NT), Houston 1992 Grant, David (DE), West Virginia 1993 Wilkins, Gabe (DE/DT), Gardner-Webb 1994-97 Lyon, Billy (DT/DE), Marshall 1998-2002 Peterson, Kenny (DT/DE), Ohio State 2003-05 Malone, Alfred (DT), Troy 2008 Wilson, C.J. (DE), East Carolina 2010-12	
99	
Johnson, Charles (DT), Maryland	m
Crowley (1925). Players who ended their careers before 1925, who numbers first appeared in game programs, are not listed. *— wore multiple numbers for Packers	211

ALL-TIME UNIFORMS, HELMETS AND COLORS



⊲1921-22

1923-24: Plain, gold jersey with nine thin navy-blue stripes on each sleeve; gold leggings, dark gold pants.

1925-26: First recorded uniform numbers; dark gold shirts with wide navy-blue strip covering shoulder and collar, cut off at top of each arm; tall, gold leggings; light gold pants.

1927-28: Elaborate, jockey-like jerseys, with inverted triangle tracing clavicles, and 13 blue and gold vertical stripes from chest to stomach; faded blue canwas pants; gold socks with two blue stripes.

⊲1929-30

1931-33: Totally plain jerseys (dark navy-blue), large white numerals on back; gold pants; plain, dark navy-blue socks. In 1934, the team added to the scheme large, white numerals on the chest.

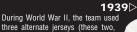
1935-36: Team introduced green, and changed jerseys during season; began with plain dark green jersey with gold numbers and green pants, then shifted to green-vested shirts with bright gold sleeves (from neck to wrist), numbers and pants, and tall, plain green socks.



THE REAL PROPERTY.

⊲1937-49

Throwback jersey worn in 1994, NFL's 75th anniversary; modeled after late '30s uniform, satin-chested with cloth arms, gold pants, and two gold stripes on high navy socks; Packers also wore similar white uniforms (not necessarilly only on road), with bright gold numbers and faded gold shoulders; in the late '40s, the team still used this design.



three alternate jerseys (these two, and another white design), complementing the trademark blue uniform made famous by the incomparable Don Hutson (pictured in lower left column). The

in lower left column Packers wore wh home several time the league signed television contrac the late 1950s.

1946-49

1950: "We are the *Green* Bay Packers," said new coach Gene Ronzani,

who solidified green into the color scheme. Old gold shirts with green numerals, green pants with bright gold stripe, gold socks with green stripes. Still used leather helmet.

1951-52>

Team also employed varying combinations of metallic gold uniform with green numbers, shinly green pants with gold stripe, or metallic gold pants with single green stripe, and green socks with two gold rings. Modern metallic gold helmet introduced.

1953: Brighter green shirts with same striping and thicker gold numbers; team continued to vary its combinations. The Packers also had available

a white jersey, saving it mostly for late-season West Coast trips.

1954-57: Navy-blue jersey, with new three-stripe design in dirty mustard gold on sleeves, socks and helmets, and matching gold pants. For 1956 opener vs. Detroit, Packers break out green jersey with white pants and white helmets, but never wear again until '58. "TV numbers" on shoulder appear in '56 for first time. Team used its older green jerseys and gold pants (from the early '50s) in several road games. In 1957, Packers began consistently wearing white on road, for television.

1958: New coach Scooter McLean brings back same green uniforms used in 1956 opener (white pants, white helmet).

THIRD JERSEY


Originally unveiled to the public at Fan Fest in March 2010, the Packers developed a third jersey and uniform which served as a re-creation of the team's uniform from 1929, the year of Green Bay's first world championship. The Packers donned the third jersey for their showdown with the San Francisco 49ers in Week 13 of the 2010 season and against the St. Louis Rams in Week 6 of the 2011 season. In 2013, the Packers will dress in this uniform against the Cleveland Browns on October 20 after not wearing them during the 2012 season.

The 1929 season marked the first of three consecutive titles, as the Packers recorded a 34-5-2 cumulative record in official league games from 1929-31. For the game, the jersey was navy blue with the number on the front inside a gold circle. The circle and number were enlarged a bit from their 1929 size to comply with NFL regulations regarding jersey numbers. An enlarged number was also on the back, with a nameplate above the number, another modification that wasn't present in 1929. The helmet was a solid brown color without a logo to best simulate the leather helmets worn during the era and the uniform pants were a tan color.

The 1929 team would have been proud of the performance put on by their modern-day counterparts against San Francisco, as the Packers defeated the 49ers by a score of 34-16.

NFL teams are allowed to have a third jersey that they can wear for up to three games per season (no more than two home games) over a five-year period. The re-creation of a historical jersey was a coordinated effort between the administration and the football operations headed by General Manager Ted Thompson. Working through the league, the team started the process roughly one year in advance of the announcement, wanting to focus on a historical jersey that had not been previously used in "throwback" games.

In 1994, the team wore 1937 uniforms as part of the NFL's 75th anniversary season. In their 2001 Thanksgiving game in Detroit, the Packers wore replicas of their 1939 uniforms.



UNIFORM

1959-60: New head coach Vince Lombardi revamps uniforms; basic design and colors (including dark forest green) are still in place Lombardi scheme did not include helmet logo, and called for three-striped design today. Early

on socks; all players were asked to wear same-style cleats. In 1959 road games only, socks above striping were white (tops of socks have been green for all games since '60).

1961-65: Few changes, other than the team's first and only helmet logo, which made its debut in 1961; by 1965, most players were wearing five stripes on their socks.

⊲1960s

1969: The Packers, with the rest of the league, wore a commemorative logo on top of their left shoulder, signifying the league's 50th anniversary.

1970: Conforming with league mandate, the Packers and the rest of the newly merged NFL applied names to the backs of jerseys.

1974: Majority of players began wearing white shoes

1975: Three stripes (green-white-green) on pants grew noticeably wider, by more than an inch.

⊲1976

1980: Helmet face mask changed from gray to green.

1981: Socks lost gold and white striping; shifted to plain, solid green.

Art and most research courtesy Maple Leaf Productions, Ltd., and Tom Pigeon

1984-87

New head coach Forrest Gregg made the most changes to the uniform since Lombardi in 1959; team added logo to float on each sleeve's striping, uniform numbers to rest on each hip, and altered pants striping to include gold. "TV numbers" moved from arm to shoulder and a gold and white collar-enhanced neckline.

1988: The G remained on the sleeve, but the pants lost the uniform number. The team added a single gold ring to its socks.

1989: Pre-1984 striping (green-whitegreen) returned to pants; G logo disappeared from sleeves.

1991: Small NFL shield added to V of neck.

1992: Solid green socks returned.

1993: Packers displayed logo marking team's 75th anniversary, on upper left chest.

1994: Packers displayed logo marking NFL's 75th anniversary, on upper left chest.

1996⊳

1997-2001>

Team for first time since 1958 played as a unit with only three stripes on sleeve (shifting down from five stripes); NFL shield added to lower left thigh.

"Lambeau Field 50th Anniversary" patch worn

2002: "NFL Equipment" insignia replaced the NFL shield on the jersey neck and pants thigh. 2003: "Rebirth of a Legend" patch worn on chest for first game in rededicated Lambeau Field. <u>2007</u>: on chest for all home games.

Ray Nitschke & Bart Starr **PACKERS HELMETS** 1960s Tony Canadeo, mid-late 1940s Curly Lambeau, early 1920s Willie Buchanon, Billy Howton, mid 1970s early 1950s Lynn Dickey, early 1980s Don Hutson, Johnny Blood, mid 1930s late 1920s - early 30s early 1940s Brett Favre, early-mid 1990s

Year Coach/GM T Norm Masters with three others from Detroit for QB Tobin Rote..... 1957 Lisle Blackbourn 1958 .Rav McLean 1959 QB Lamar McHan from Chicago Cardinals for undisclosed draft choice (1960 third-round) Vince Lombardi HB Lew Carpenter with E Bill Quinlan from Cleveland Browns for E Billy Howton. Vince Lombardi DT Henry Jordan from Cleveland Browns for 1960 fourth-round draft choice Vince Lombardi 1960 1961 LB Lee Roy Caffey from Philadelphia with first-round draft choice for C Jim Ringo and FB Earl Gros . . Vince Lombardi E Carroll Dale from L.A. Rams for LB Dan Currie..... Vince Lombardi First-round draft choice (FB **Jim Grabowski**) from Detroit for E **Ron Kramer**..................Vince Lombardi 1966 First-round draft choice (C/G Bob Hyland) from Pittsburgh for T Lloyd Voss and E Tony Jeter Vince Lombardi 1967 1968 DE Leo Carroll from Atlanta for WR Bob Long.......Vince Lombardi 1971 fifth-round draft choice (DE **Donnell Smith**) from Washington for S **Tom Brown** Phil Bengtson 1969 1970 fourth-round draft choice (K Skip Butler) from Baltimore Colts for DT Ron Kostelnik Phil Bengtson 1970 1970 first-round draft choice (DT Mike P. McCoy) from Chicago Bears for C/G Bob Hyland, HB Elijah Pitts and LB Lee Roy Caffey Phil Bengtson TE **John Hilton** from Pittsburgh for DB **John Rowser** Phil Bengtson C Malcolm Walker and DE Clarence Williams from Dallas for CB Herb Adderley Phil Bengtson Cash from Atlanta for TE Ron Jones P DE Alden Roche and Broncos' position in first round of '71 draft (up to No. 9 for RB John Brockington) 1971 from Denver for QB **Don Horn**.... 1971 second-round draft choice (RB Virgil Robinson) and 1972 sixth-round choice (RB Bob Hudson) 1972 1974 sixth-round draft choice (RB Don Woods) from Chicago Bears for QB Zeke Bratkowski Dan Devine P Ron Widby and CB Ike Thomas from Dallas for 1973 second-round draft choice Dan Devine 1973 1974 DT Steve Okoniewski and RB Pete Van Valkenburg from Buffalo for QB Scott Hunter Dan Devine LB **Ted Hendricks** and 1975 second-round draft choice (later sent to L.A. Rams in **John Hadl** trade) 1975 third-round draft choice (RB **Willard Harrell**) from San Diego for DT **Bob Brown** Dan Devine 1975 third-round draft choice (later traded to Kansas City) from N.Y. Giants for QB **Jim Del Gaizo** Dan Devine QB John Hadl from Los Angeles Rams for first-, second- and third-round choices in 1975, and first- and second-round choices in 1976... Dan Devine 1975 1976 third-round draft choice (DB Mike C. McCoy) from Kansas City for RB MacArthur Lane.....Bart Starr 1976 fourth-round draft choice (later traded to Houston Oilers in Lynn Dickey deal) from Philadelphia for G Bill Lueck 04/02/76 QB Lynn Dickey from Houston Oilers for QB John Hadl, DB Ken Ellis, 1976 fourth-round draft choice 08/18/76 08/26/76 08/31/76 09/06/76 09/21/76 LB **Don Hansen** from Seattle Seahawks for cash......Bart Starr 05/05/77 09/12/77 DL Herb McMath, 1978 first-round draft choice (LB John Anderson) and 1979 fourth-round selection (later sent to Washington) from Oakland for DT Mike P. McCoy.....

SIGNIFICANT TRADES, 1957-2013

1978 fifth-round draft choice (RB **Willie Wilder**) from Pittsburgh for DT **Dave Pureifory**......Bart Starr

05/02/78

05/04/78

00/07/70	
	DT Carl Barzilauskas from N.Y. Jets for 1979 fourth- and fifth-round draft choices
08/04/78	T Tim Stokes from Washington for 1979 fourth-round draft choice (through Oakland)
08/15/78	C Rick Nuzum from Los Angeles Rams for 1980 fifth-round draft choice
04/26/79	1979 seventh-round draft choice (LB Rich Wingo) and 1980 first-round choice (LB George Cumby)
04/20/13	for Several Production (and Colored Carl Willigo) and 1900 instribution choice (ED George Cumby)
	from San Diego for CB Willie Buchanon
	C Mike Wellman from Los Angeles Rams for 1981 fifth-round draft choice
08/18/81	S Frank Reed from Atlanta for S Steve Luke
09/17/81	WR John Jefferson from San Diego for WR Aundra Thompson, 1982 second-round draft choice,
	1983 first-round choice and 1984 second-round choice; teams also traded positions in 1982 draft Bart Starr
06/10/82	First-round draft choice (CB Tim Lewis) from Pittsburgh for DL Bruce Clark
	1983 10th-round draft choice (WR Byron Williams) from Houston Oilers for T Mark Koncar
	1984 12th-round draft choice (WR Lenny Taylor) from San Diego for G Derrel Gofourth
07/17/84	1985 seventh-round draft choice (LB Eric Wilson) from Minnesota for K Jan Stenerud. Forrest Gregg
04/26/85	QB Scott Brunner from Denver for 1986 sixth-round draft choice Forrest Gregg
	1985 first-round draft choice (T Ken Ruettgers) and 1986 fourth-round choice (LB Tim Harris)
0 1/00/00	from Buffalo for first- and second-round choices in 1985 draft Forrest Gregg
00/00/05	
	WR Preston Dennard from Buffalo for 1986 12th-round draft choice Forrest Gregg
08/26/85	1986 sixth-round draft choice (LB Burnell Dent) from St. Louis Cardinals for QB Scott Brunner Forrest Gregg
09/04/85	G/T Mike Obrovac from Cincinnati for 1986 11th-round draft choice Forrest Gregg
	DB Mossy Cade from San Diego for 1986 first-round draft choice and fifth-rounder (conditional) in 1987 Forrest Gregg
09/19/85	Rights for G Tom Robison (Browns choice in '84 USFL supplemental draft) and
03/13/03	
00/40/00	1987 seventh-round pick (P Bill Smith) from Cleveland Browns for WR John Jefferson Forrest Gregg
08/19/86	TE Dan Ross from Seattle for 1987 12th-round draft choice
	1987 12th-round draft choice (DB Norman Jefferson) from N.Y. Giants for WR/KR Phil McConkeyForrest Gregg
04/14/87	1987 third-round choice (WR Frankie Neal) and 1988 fourth-round choice (NT Rollin Putzier)
	from L.A. Raiders for WR James Lofton Forrest Gregg/Tom Braatz
04/28/87	1987 second- (LB Johnny Holland) and third-round (LB Scott Stephen) draft choices from
04/20/01	Atlanta for 1987 second-round choice
00/00/07	Addition 1997 Second Floring Children and Additional Children Chil
08/26/87	DB Dave Brown from Seattle for 1988 11th-round draft choice Forrest Gregg/Tom Braatz
04/23/89	RB Herman Fontenot from Cleveland with Browns' 1989 third-round pick (QB Anthony Dilweg),
	Patriots' 1989 fifth-round choice (RB Vince Workman) and Browns' 1990 first-round choice
	(LB Tony Bennett) for Packers' second- and fifth-round picks in 1989 Lindy Infante/Tom Braatz
10/09/90	1991 seventh-round draft pick (LB Frank Blevins) from Cleveland for RB Brent Fullwood . Lindy Infante/Tom Braatz
04/21/91	1991 first-round draft choice (CB Vinnie Clark) and 1992 first-round draft choice (17th overall,
	later dealt to Atlanta in Brett Favre trade) from Philadelphia for 1991 first-round choice Lindy Infante/Tom Braatz
04/22/91	1991 third-round draft choice (RB Chuck Webb) from San Francisco for
04/22/31	1991 fourth- and fifth-round choices
04/22/91	1991 third- (DE Don Davey) and fifth-round choices (later dealt to Miami) from N.Y. Jets
04/22/91	
	fau 1001 third record abaics
	for 1991 third-round choice Lindy Infante/Tom Braatz
PACK	
	ERS TRADES INVOLVING FIRST-ROUND DRAFT PICKS, 1966-2013
PACK	First-round choice (FB Jim Grabowski) from Detroit for E Ron Kramer
	First-round choice (FB Jim Grabowski) from Detroit for E Ron Kramer
1966	ERS TRADES INVOLVING FIRST-ROUND DRAFT PICKS, 1966-2013 First-round choice (FB Jim Grabowski) from Detroit for E Ron Kramer
	ERS TRADES INVOLVING FIRST-ROUND DRAFT PICKS, 1966-2013 First-round choice (FB Jim Grabowski) from Detroit for E Ron Kramer
1966 1970	First-round choice (FB Jim Grabowski) from Detroit for E Ron Kramer. Vince Lombardi First-round choice (C/G Bob Hyland) from Pittsburgh for T Lloyd Voss and E Tony Jeter Vince Lombardi 1970 first-round choice (DT Mike P. McCoy) from Chicago Bears for C/G Bob Hyland, HB Elijah Pitts and LB Lee Roy Caffey. Phil Bengtson
1966 1970 1971	ERS TRADES INVOLVING FIRST-ROUND DRAFT PICKS, 1966-2013 First-round choice (FB Jim Grabowski) from Detroit for E Ron Kramer
1966 1970	ERS TRADES INVOLVING FIRST-ROUND DRAFT PICKS, 1966-2013 First-round choice (FB Jim Grabowski) from Detroit for E Ron Kramer
1966 1970 1971 1974	First-round choice (FB Jim Grabowski) from Detroit for E Ron Kramer
1966 1970 1971 1974	First-round choice (FB Jim Grabowski) from Detroit for E Ron Kramer. Vince Lombardi First-round choice (C/G Bob Hyland) from Pittsburgh for T Lloyd Voss and E Tony Jeter Vince Lombardi 1970 first-round choice (DT Mike P. McCoy) from Chicago Bears for C/G Bob Hyland, HB Elijah Pitts and LB Lee Roy Caffey. Phil Bengtson 1972 first-round choice (QB Jerry Tagge) from San Diego for DT Kevin Hardy. Dan Devine QB John Hadl from Los Angeles Rams for first-, second- and third-round choices in 1975, and first- and third-round choices in 1976. Dan Devine DL Herb McMath, 1978 first-round choice (LB John Anderson) and 1979 fourth-round
1966 1970 1971 1974 09/12/77	First-round choice (FB Jim Grabowski) from Detroit for E Ron Kramer. Vince Lombardi First-round choice (C/G Bob Hyland) from Pittsburgh for T Lloyd Voss and E Tony Jeter Vince Lombardi 1970 first-round choice (DT Mike P. McCoy) from Chicago Bears for C/G Bob Hyland, HB Elijah Pitts and LB Lee Roy Caffey. Phil Bengtson 1972 first-round choice (QB Jerry Tagge) from San Diego for DT Kevin Hardy Dan Devine QB John Hadl from Los Angeles Rams for first-, second- and third-round choices in 1975. Dan Devine DL Herb McMath, 1978 first-round choice (LB John Anderson) and 1979 fourth-round choice (later sent to Washington) from Oakland for DT Mike P. McCoy. Bart Starr
1966 1970 1971 1974 09/12/77	First-round choice (FB Jim Grabowski) from Detroit for E Ron Kramer
1966 1970 1971 1974 09/12/77 04/26/79	First-round choice (FB Jim Grabowski) from Detroit for E Ron Kramer
1966 1970 1971 1974 09/12/77 04/26/79	First-round choice (FB Jim Grabowski) from Detroit for E Ron Kramer. Vince Lombardi First-round choice (C/G Bob Hyland) from Pittsburgh for T Lloyd Voss and E Tony Jeter Vince Lombardi 1970 first-round choice (DT Mike P. McCoy) from Chicago Bears for C/G Bob Hyland, HB Elijah Pitts and LB Lee Roy Caffey. Phil Bengtson 1972 first-round choice (QB Jerry Tagge) from San Diego for DT Kevin Hardy Dan Devine QB John Hadl from Los Angeles Rams for first-, second- and third-round choices in 1976. Dan Devine DL Herb McMath, 1978 first-round choice (LB John Anderson) and 1979 fourth-round choice (later sent to Washington) from Oakland for DT Mike P. McCoy. Bart Starr 1979 seventh-round choice (LB Rich Wingo) and 1980 first-round choice (LB George Cumby) from San Diego for DB Willie Buchanon Bart Starr WR John Jefferson from San Diego for WR Aundra Thompson, 1982 second-round choice,
1966 1970 1971 1974 09/12/77 04/26/79	First-round choice (FB Jim Grabowski) from Detroit for E Ron Kramer
1966 1970 1971 1974 09/12/77 04/26/79 09/17/81	First-round choice (FB Jim Grabowski) from Detroit for E Ron Kramer. Vince Lombardi First-round choice (C/G Bob Hyland) from Pittsburgh for T Lloyd Voss and E Tony Jeter Vince Lombardi 1970 first-round choice (DT Mike P. McCoy) from Chicago Bears for C/G Bob Hyland, HB Elijah Pitts and LB Lee Roy Caffey. Phil Bengtson 1972 first-round choice (QB Jerry Tagge) from San Diego for DT Kevin Hardy Dan Devine QB John Hadl from Los Angeles Rams for first-, second- and third-round choices in 1975, and first- and third-round choices in 1976. Dan Devine DL Herb McMath, 1978 first-round choice (LB John Anderson) and 1979 fourth-round choice (later sent to Washington) from Oakland for DT Mike P. McCoy. Bart Starr 1979 seventh-round choice (LB Rich Wingo) and 1980 first-round choice (LB George Cumby) from San Diego for DB Willie Buchanon Bart Starr WR John Jefferson from San Diego for WR Aundra Thompson, 1982 second-round choice, 1983 first-round choice and 1984 second-round choice; teams also traded positions in 1982 draft. Bart Starr
1966 1970 1971 1974 09/12/77 04/26/79 09/17/81 06/10/82	First-round choice (FB Jim Grabowski) from Detroit for E Ron Kramer
1966 1970 1971 1974 09/12/77 04/26/79 09/17/81 06/10/82	First-round choice (FB Jim Grabowski) from Detroit for E Ron Kramer. Vince Lombardi First-round choice (C/G Bob Hyland) from Pittsburgh for T Lloyd Voss and E Tony Jeter Vince Lombardi 1970 first-round choice (DT Mike P. McCoy) from Chicago Bears for C/G Bob Hyland, HB Elijah Pitts and LB Lee Roy Caffey. Phil Bengtson 1972 first-round choice (QB Jerry Tagge) from San Diego for DT Kevin Hardy Dan Devine QB John Hadl from Los Angeles Rams for first-, second- and third-round choices in 1975, and first- and third-round choices in 1976. Dan Devine DL Herb McMath, 1978 first-round choice (LB John Anderson) and 1979 fourth-round choice (later sent to Washington) from Oakland for DT Mike P. McCoy. Bart Starr 1979 seventh-round choice (LB Rich Wingo) and 1980 first-round choice (LB George Cumby) from San Diego for DB Willie Buchanon Bart Starr WR John Jefferson from San Diego for WR Aundra Thompson, 1982 second-round choice, 1983 first-round choice and 1984 second-round choice; teams also traded positions in 1982 draft Bart Starr 1985 first-round choice (CB Tim Lewis) from Pittsburgh for DL Bruce Clark. Bart Starr
1966 1970 1971 1974 09/12/77 04/26/79 09/17/81 06/10/82 04/30/85	First-round choice (FB Jim Grabowski) from Detroit for E Ron Kramer. Vince Lombardi First-round choice (C/G Bob Hyland) from Pittsburgh for T Lloyd Voss and E Tony Jeter Vince Lombardi 1970 first-round choice (DT Mike P. McCoy) from Chicago Bears for C/G Bob Hyland, HB Elijah Pitts and LB Lee Roy Caffey. Phil Bengtson 1972 first-round choice (QB Jerry Tagge) from San Diego for DT Kevin Hardy Dan Devine QB John Hadl from Los Angeles Rams for first-, second- and third-round choices in 1975, and first- and third-round choices in 1976. Dan Devine DL Herb McMath, 1978 first-round choice (LB John Anderson) and 1979 fourth-round choice (later sent to Washington) from Oakland for DT Mike P. McCoy. Bart Starr 1979 seventh-round choice (LB Rich Wingo) and 1980 first-round choice (LB George Cumby) from San Diego for DB Willie Buchanon Bart Starr WR John Jefferson from San Diego for WR Aundra Thompson, 1982 second-round choice, 1983 first-round choice and 1984 second-round choice; teams also traded positions in 1982 draft Bart Starr First-round choice (CB Tim Lewis) from Pittsburgh for DL Bruce Clark Bart Starr 1985 first-round choice (T Ken Ruettgers) and 1986 fourth-round choice (LB Tim Harris) from Buffalo for 1985 first- and second-round choices Forrest Gregg
1966 1970 1971 1974 09/12/77 04/26/79 09/17/81 06/10/82 04/30/85	First-round choice (FB Jim Grabowski) from Detroit for E Ron Kramer
1966 1970 1971 1974 09/12/77 04/26/79 09/17/81 06/10/82 04/30/85 09/05/85 04/23/89	First-round choice (FB Jim Grabowski) from Detroit for E Ron Kramer
1966 1970 1971 1974 09/12/77 04/26/79 09/17/81 06/10/82 04/30/85 09/05/85 04/23/89	First-round choice (FB Jim Grabowski) from Detroit for E Ron Kramer. Vince Lombardi First-round choice (C/G Bob Hyland) from Pittsburgh for T Lloyd Voss and E Tony Jeter Vince Lombardi 1970 first-round choice (DT Mike P. McCoy) from Chicago Bears for C/G Bob Hyland, HB Elijah Pitts and LB Lee Roy Caffey. Phil Bengtson 1972 first-round choice (QB Jerry Tagge) from San Diego for DT Kevin Hardy Dan Devine QB John Hadl from Los Angeles Rams for first-, second- and third-round choices in 1975, and first- and third-round choices in 1976. Dan Devine DL Herb McMath, 1978 first-round choice (LB John Anderson) and 1979 fourth-round choice (later sent to Washington) from Oakland for DT Mike P. McCoy. Bart Starr 1979 seventh-round choice (LB Rich Wingo) and 1980 first-round choice (LB George Cumby) from San Diego for DB Willie Buchanon Bart Starr WR John Jefferson from San Diego for WR Aundra Thompson, 1982 second-round choice, 1983 first-round choice and 1984 second-round choice; teams also traded positions in 1982 draft Bart Starr First-round choice (CB Tim Lewis) from Pittsburgh for DL Bruce Clark Bart Starr 1985 first-round choice (CR Tim Lewis) from Pittsburgh for DL Bruce Clark Bart Starr 1985 first-round choice (CR Tim Lewis) from Pittsburgh for DL Bruce Clark Bart Starr 1985 from Buffalo for 1985 first- and second-round choice and fifth-rounder (conditional) in 1987 Forrest Gregg 1980 Mossy Cade from San Diego for 1986 first-round choice (LB Tony Bennett). Tom Braatz/Lindy Infante 1991 first-round choice (CB Vinnie Clark) and 1992 first-round choice (LB Tony Bennett).
1966 1970 1971 1974 09/12/77 04/26/79 09/17/81 06/10/82 04/30/85 04/23/89 04/21/91	First-round choice (FB Jim Grabowski) from Detroit for E Ron Kramer
1966 1970 1971 1974 09/12/77 04/26/79 09/17/81 06/10/82 04/30/85 04/23/89 04/21/91	First-round choice (FB Jim Grabowski) from Detroit for E Ron Kramer. Vince Lombardi First-round choice (C/G Bob Hyland) from Pittsburgh for T Lloyd Voss and E Tony Jeter Vince Lombardi 1970 first-round choice (DT Mike P. McCoy) from Chicago Bears for C/G Bob Hyland, HB Elijah Pitts and LB Lee Roy Caffey. Phil Bengtson 1972 first-round choice (QB Jerry Tagge) from San Diego for DT Kevin Hardy Dan Devine QB John Hadl from Los Angeles Rams for first-, second- and third-round choices in 1975, and first- and third-round choices in 1976. Dan Devine DL Herb McMath, 1978 first-round choice (LB John Anderson) and 1979 fourth-round choice (later sent to Washington) from Oakland for DT Mike P. McCoy. Bart Starr 1979 seventh-round choice (LB Rich Wingo) and 1980 first-round choice (LB George Cumby) from San Diego for DB Willie Buchanon Bart Starr WR John Jefferson from San Diego for WR Aundra Thompson, 1982 second-round choice, 1983 first-round choice and 1984 second-round choice; teams also traded positions in 1982 draft Bart Starr First-round choice (CB Tim Lewis) from Pittsburgh for DL Bruce Clark Bart Starr 1985 first-round choice (CR Tim Lewis) from Pittsburgh for DL Bruce Clark Bart Starr 1985 first-round choice (CR Tim Lewis) from Pittsburgh for DL Bruce Clark Bart Starr 1985 from Buffalo for 1985 first- and second-round choice and fifth-rounder (conditional) in 1987 Forrest Gregg 1980 Mossy Cade from San Diego for 1986 first-round choice (LB Tony Bennett). Tom Braatz/Lindy Infante 1991 first-round choice (CB Vinnie Clark) and 1992 first-round choice (LB Tony Bennett).
1966 1970 1971 1974 09/12/77 04/26/79 09/17/81 06/10/82 04/30/85 04/23/89 04/21/91	First-round choice (FB Jim Grabowski) from Detroit for E Ron Kramer
1966 1970 1971 1974 09/12/77 04/26/79 09/17/81 06/10/82 04/30/85 09/05/85 04/23/89 04/21/91	First-round choice (FB Jim Grabowski) from Detroit for E Ron Kramer. Vince Lombardi First-round choice (C/G Bob Hyland) from Pittsburgh for T Lloyd Voss and E Tony Jeter Vince Lombardi 1970 first-round choice (DT Mike P. McCoy) from Chicago Bears for C/G Bob Hyland, HB Elijah Pitts and LB Lee Roy Caffey. Phil Bengtson 1972 first-round choice (QB Jerry Tagge) from San Diego for DT Kevin Hardy Dan Devine QB John Hadl from Los Angeles Rams for first-, second- and third-round choices in 1975, and first- and third-round choices in 1976. Dan Devine DL Herb McMath, 1978 first-round choice (LB John Anderson) and 1979 fourth-round choice (later sent to Washington) from Oakland for DT Mike P. McCoy. Bart Starr 1979 seventh-round choice (LB Rich Wingo) and 1980 first-round choice (LB George Cumby) from San Diego for DB Willie Buchanon Bart Starr WR John Jefferson from San Diego for WR Aundra Thompson, 1982 second-round choice, 1983 first-round choice and 1984 second-round choice; teams also traded positions in 1982 draft Bart Starr 1985 first-round choice (T Ken Ruettgers) and 1986 fourth-round choice (LB Tim Harris) from Buffalo for 1985 first- and second-round choices (EB Tim Harris) from Buffalo for 1985 first- and second-round choices (EB Tim Harris) from Buffalo for 1985 first- and second-round choice (LB Tim Harris) from Buffalo for 1985 first- and second-round choice (LB Tim Harris) from Buffalo for 1985 first- and second-round choice (LB Tony Bennett). Tom Braatz/Lindy Infante 1991 first-round choice (CB Vinnie Clark) and 1992 first-round choice (17th overall, later dealt to Atlanta in Favre trade) from Philadelphia for 1991 first-round choice. Tom Braatz/Lindy Infante QB Brett Favre from Atlanta in Favre trade) from Philadelphia for 1991 first-round choice. Tom Braatz/Lindy Infante
1966 1970 1971 1974 09/12/77 04/26/79 09/17/81 06/10/82 04/30/85 09/05/85 04/23/89 04/21/91	First-round choice (FB Jim Grabowski) from Detroit for E Ron Kramer. Vince Lombardi First-round choice (C/G Bob Hyland) from Pittsburgh for T Lloyd Voss and E Tony Jeter Vince Lombardi 1970 first-round choice (DT Mike P. McCoy) from Chicago Bears for C/G Bob Hyland, HB Elijah Pitts and LB Lee Roy Caffey. Phil Bengtson 1972 first-round choice (QB Jerry Tagge) from San Diego for DT Kevin Hardy Dan Devine QB John Hadl from Los Angeles Rams for first-, second- and third-round choices in 1975, and first- and third-round choices in 1976. Dan Devine QB John Hadl from Los Angeles Rams for first-, second- and third-round choices in 1975, and first- and third-round choices in 1976. Dan Devine QB John Hadl from Los Angeles Rams for first-, second- and third-round choices in 1975, and first- and third-round choices (LB Rich Wingo) and 1980 first-round choice (LB George Cumby) from San Diego for DB Willie Buchanon Bart Starr 1979 seventh-round choice (LB Rich Wingo) and 1980 first-round choice (LB George Cumby) from San Diego for DB Willie Buchanon Bart Starr WR John Jefferson from San Diego for WR Aundra Thompson, 1982 second-round choice, 1983 first-round choice and 1984 second-round choice; teams also traded positions in 1982 draft Bart Starr First-round choice (CB Tim Lewis) from Pittsburgh for DL Bruce Clark Bart Starr 1979 servent Conde (CB Tim Lewis) from Pittsburgh for DL Bruce Clark Bart Starr 1985 first-round choice (CB Tim Lewis) from Pittsburgh for DL Bruce Clark Bart Starr 1985 from Buffalo for 1985 first- and second-round choices (LB Tim Harris) from Buffalo for 1985 first- and second-round choice and fifth-rounder (conditional) in 1987 Forrest Gregg 1980 Mossy Cade from San Diego for 1986 first-round choice (LB Tony Bennett). Tom Braatz/Lindy Infante 1981 first-round choice (CB Vinnie Clark) and 1992 first-round choice (LB Tony Bennett). Tom Braatz/Lindy Infante 1981 first-round choice (CB Vinnie Clark) and 1992 first-round choice (LB Tony Bennett). Tom Braatz/Lindy Infante 1981 first-round choice (CB Vinnie
1966 1970 1971 1974 09/12/77 04/26/79 09/17/81 06/10/82 04/30/85 09/05/85 04/23/89 04/21/91	First-round choice (FB Jim Grabowski) from Detroit for E Ron Kramer
1966 1970 1971 1974 09/12/77 04/26/79 09/17/81 06/10/82 04/30/85 04/23/89 04/21/91 02/11/92 04/25/93	First-round choice (FB Jim Grabowski) from Detroit for E Ron Kramer
1966 1970 1971 1974 09/12/77 04/26/79 09/17/81 06/10/82 04/30/85 04/23/89 04/21/91 02/11/92 04/25/93	First-round choice (FB Jim Grabowski) from Detroit for E Ron Kramer. Vince Lombardi First-round choice (C/G Bob Hyland) from Pittsburgh for T Lloyd Voss and E Tony Jeter Vince Lombardi 1970 first-round choice (DT Mike P. McCoy) from Chicago Bears for C/G Bob Hyland, HB Elijah Pitts and LB Lee Roy Caffey. Phil Bengtson 1972 first-round choice (QB Jerry Tagge) from San Diego for DT Kevin Hardy Dan Devine QB John Hadl from Los Angeles Rams for first-, second- and third-round choices in 1975, and first- and third-round choices in 1976. Dan Devine QB John Hadl from Los Angeles Rams for first-, second- and third-round choices in 1975, and first- and third-round choices in 1976. Dan Devine QB Leter McMath, 1978 first-round choice (LB John Anderson) and 1979 fourth-round choice (later sent to Washington) from Oakland for DT Mike P. McCoy. Bart Starr 1979 seventh-round choice (LB Rich Wingo) and 1980 first-round choice (LB George Cumby) from San Diego for DB Willie Buchanon Bart Starr WR John Jefferson from San Diego for WR Aundra Thompson, 1982 second-round choice, 1983 first-round choice and 1984 second-round choice; teams also traded positions in 1982 draft Bart Starr First-round choice (CB Tim Lewis) from Pittsburgh for DL Bruce Clark Bart Starr First-round choice (CE Tim Lewis) from Pittsburgh for DL Bruce Clark Bart Starr First-round choice (CE Tim Lewis) from Pittsburgh for DL Bruce Clark Bart Starr 1985 first-round choice (CE Tim Lewis) from Pittsburgh for DL Bruce Clark Bart Starr 1985 first-round choice to Cleveland for 1990 first-round choice (LB Tim Harris) from Buffalo for 1985 first- and second-round choice and fifth-rounder (conditional) in 1987 Forrest Gregg 1989 second-round choice to Cleveland for 1990 first-round choice (LB Tony Bennett). Tom Braatz/Lindy Infante 1991 first-round choice (CB Vinnie Clark) and 1992 first-round choice (LB Tony Bennett). Tom Braatz/Lindy Infante 1981 first-round choice (CB Vinnie Clark) and 1992 first-round choice (LB Tony Bennett). Tom Braatz/Lindy Infante 1993 first- (S
1966 1970 1971 1974 09/12/77 04/26/79 09/17/81 06/10/82 04/30/85 04/23/89 04/21/91 02/11/92 04/25/93	First-round choice (FB Jim Grabowski) from Detroit for E Ron Kramer
1966 1970 1971 1974 09/12/77 04/26/79 09/17/81 06/10/82 04/30/85 04/23/89 04/21/91 02/11/92 04/25/93	First-round choice (FB Jim Grabowski) from Detroit for E Ron Kramer
1966 1970 1971 1974 09/12/77 04/26/79 09/17/81 06/10/82 04/30/85 09/05/85 04/23/89 04/21/91 02/11/92 04/25/93 04/24/94 04/22/95	First-round choice (FB Jim Grabowski) from Detroit for E Ron Kramer
1966 1970 1971 1974 09/12/77 04/26/79 09/17/81 06/10/82 04/30/85 09/05/85 04/23/89 04/21/91 02/11/92 04/25/93 04/24/94 04/22/95	First-round choice (FB Jim Grabowski) from Detroit for E Ron Kramer
1966 1970 1971 1974 09/12/77 04/26/79 09/17/81 06/10/82 04/30/85 04/23/89 04/21/91 02/11/92 04/25/93 04/24/94 04/22/95 04/18/98 03/05/01	First-round choice (FB Jim Grabowski) from Detroit for E Ron Kramer
1966 1970 1971 1974 09/12/77 04/26/79 09/17/81 06/10/82 04/30/85 04/23/89 04/21/91 02/11/92 04/25/93 04/24/94 04/22/95 04/18/98 03/05/01	First-round choice (FB Jim Grabowski) from Detroit for E Ron Kramer
1966 1970 1971 1974 09/12/77 04/26/79 09/17/81 06/10/82 04/30/85 04/23/89 04/21/91 02/11/92 04/25/93 04/24/94 04/22/95 04/18/98 03/05/01	First-round choice (FB Jim Grabowski) from Detroit for E Ron Kramer
1966 1970 1971 1974 09/12/77 04/26/79 09/17/81 06/10/82 04/30/85 04/23/89 04/21/91 02/11/92 04/25/93 04/24/94 04/22/95 04/18/98 03/05/01	First-round choice (FB Jim Grabowski) from Detroit for E Ron Kramer
1966 1970 1971 1974 09/12/77 04/26/79 09/17/81 06/10/82 04/30/85 04/23/89 04/21/91 02/11/92 04/25/93 04/24/94 04/22/95 04/18/98 03/05/01	First-round choice (FB Jim Grabowski) from Detroit for E Ron Kramer
1966 1970 1971 1974 09/12/77 04/26/79 09/17/81 06/10/82 04/30/85 04/23/89 04/21/91 02/11/92 04/25/93 04/24/94 04/22/95 04/18/98 03/05/01 04/20/02	First-round choice (FB Jim Grabowski) from Petroit for E Ron Kramer
1966 1970 1971 1974 09/12/77 04/26/79 09/17/81 06/10/82 04/30/85 04/23/89 04/21/91 02/11/92 04/25/93 04/24/94 04/22/95 04/18/98 03/05/01 04/20/02	First-round choice (FB Jim Grabowski) from Detroit for E Ron Kramer
1966 1970 1971 1974 09/12/77 04/26/79 09/17/81 06/10/82 04/30/85 04/23/89 04/21/91 02/11/92 04/25/93 04/24/94 04/22/95 04/18/98 03/05/01 04/20/02	First-round choice (FB Jim Grabowski) from Petroit for E Ron Kramer

04/22/91	1991 fifth- (P Jeff Fite) and sixth-round (C Joe Garten) choices from Miami
00/06/01	for 1991 fifth-round choice (through N.Y. Jets) Lindy Infante/Tom Braatz Future undisclosed draft choice from Atlanta for K Brad Daluiso Lindy Infante/Tom Braatz
08/26/91 09/30/91	1992 second-round draft choice (later dealt back to 49ers for Mike Holmgren) and
03/30/31	1993 second-round draft choice (later dealt to Cowboys) from San Francisco for LB Tim Harris L.Infante/T.Braatz
02/01/92	T Tootie Robbins from Phoenix Cardinals for 1992 sixth-round draft choice
02/11/92	QB Brett Favre from Atlanta for 1992 first-round choice (17th overall, through Phi.; Atlanta then dealt choice
	to Dallas for 19th selection and fourth-round choice in 1992)
04/26/92	1992 fourth- (RB Edgar Bennett), fifth- (WR Orlando McKay) and sixth-round (TE Mark Chmura) choices
	from San Francisco for 1992 fourth- and eighth-round choices
04/27/92	1992 seventh- (WR Chris Holder) and ninth-round (NT Shazzon Bradley) choices from
00/40/00	Los Angeles Raiders (through Dallas) for 1992 seventh-round choice
08/19/92 03/31/93	CB Dave McCloughan from Indianapolis for 1993 sixth-round choice
04/05/93	QB Ken O'Brien from N.Y. Jets for 1993 fifth-round choice
04/25/93	1993 third-round choice (T Earl Dotson , through New Orleans) and
	1993 sixth-round choice (T Paul Hutchins) from L.A. Raiders for 1993 third-round choice
04/25/93	1993 first- (S George Teague) and fourth-round (later dealt to Chi. Bears) draft choices from Dallas
	for four 1993 Packers choices: both Packers' second-round choices (including one through San Francisco),
	a fourth-rounder (through Atlanta), and an eighth-round choice
04/26/93	1993 sixth-round draft choice (CB Doug Evans) from Seattle for CB Dave McCloughan
08/24/93	G Doug Widell from Denver for 1994 seventh-round draft choice
04/24/94 04/24/94	1994 first-round choice (G Aaron Taylor) from Miami for 1994 first- and third-round choices
04/24/34	(RB Dorsey Levens , through Denver), sixth-round choice (LB Ruffin Hamilton , through San Diego)
	and sixth-round compensatory choice (LB Paul Duckworth , through Philadelphia) from
	San Francisco for 1994 second-round choice
04/25/94	1994 fourth-round choice (DE Gabe Wilkins, through San Francisco) and sixth-round choice
	(WR Jay Kearney, through Atlanta) from L.A. Raiders for 1994 fourth-round choice
06/03/94	WR James Milling from Atlanta for DE Lester Archambeau
08/28/94	WR Charles Jordan from L.A. Raiders for 1995 fifth-round choice
03/21/95	WR Mark Ingram from Miami for 1995 fourth-round choice
04/22/95	1995 first-round supplemental choice (DB Craig Newsome), and 1995 third- (DT Darius Holland), and sixth-round (WR Charlie Simmons) choices from Carolina for 1995 first- and sixth-round choices Ron Wolf
04/22/95	1995 third- (FB William Henderson) and fifth-round (RB Travis Jervey) choices from Jacksonville for
04/22/33	QB Mark Brunell
08/11/95	C Mike Arthur from New England for WR Bill Schroeder and TE Jeff Wilner
08/27/95	T Lindsay Knapp from Kansas City for 1996 fifth-round draft choice
08/27/95	T Joe Sims from Philadelphia for 1996 sixth-round choice
06/06/96	RB Robert Baldwin from Atlanta for DB Lenny McGill
06/27/96	DB Eugene Robinson from Seattle for DE Matt LaBounty
07/17/96 04/20/97	Conditional draft choice from Atlanta for S George Teague
08/26/97	TE Tyrone Davis from N.Y. Jets for past considerations
10/07/97	1998 fifth-round draft choice (WR Corey Bradford) from Kansas City for LB Wayne Simmons
04/06/98	Conditional 1999 choice (S Chris Akins, seventh round) from St. Louis for QB Steve Bono
04/18/98	1998 first-round choice (DT Vonnie Holliday) from Miami for 1998 first- and second-round choices Ron Wolf
04/19/98	1998 sixth-round draft choice (S Scott McGarrahan) and 1999 sixth-round choice
	(later dealt back to Raiders) from Oakland for 1998 fifth-round choice
04/23/98	RB Glyn Milburn from Detroit for 1999 seventh-round choice
05/13/98 08/21/98	DE Vaughn Booker from Kansas City for DT Darius Holland
08/24/98	DE/LS Paul Frase from Jacksonville for 1999 sixth-round draft choice
08/30/98	LB Seth Joyner to Denver for past considerations
08/30/98	1999 seventh-round draft choice (WR Donald Driver) from Chicago Bears for RB Glyn Milburn
09/29/98	RB Darick Holmes from Buffalo for 1999 fourth-round draft choice
04/18/99	1999 fifth-round choice (C Craig Heimburger) from Oakland for 1999 sixth-round draft choice
	and past considerations
07/23/99	2001 seventh-round choice (later dealt to San Francisco) from St. Louis for LB Mike Morton
08/21/99 08/31/99	2000 sixth-round choice (later traded to Seattle) from N.Y. Jets for QB Rick Mirer
09/07/99	2000 seventiffound choice (of Roff Moore) from Saattle for Wh Defrict Mayes
02/24/00	LB David Bowens from Denver for 2001 seventh-round choice
03/16/00	TE Kaseem Sinceno from Philadelphia for TE Jeff Thomason
04/15/00	RB Ahman Green and 2000 fifth-round choice (WR/KR Joey Jamison)
	from Seattle for CB Fred Vinson and 2000 sixth-round draft choice
04/16/00	2000 fourth-round choice (LB Na'il Diggs) from San Francisco for 2000 fourth- and fifth-round choices Ron Wolf
07/31/00	LB K.D. Williams and 2001 third-round draft choice (later dealt to 49ers)
08/15/00	from New Orleans for QB Aaron Brooks and TE Lamont Hall
08/26/00	CB/KR Allen Rossum from Philadelphia for 2001 fifth-round draft choice
03/05/01	2001 first- (DE Jamal Reynolds) and third-round (LB Torrance Marshall) choices from Seattle
20,00,01	for QB Matt Hasselbeck and 2001 first-round choice
04/21/01	2001 second- (WR Robert Ferguson), third- (DB Bhawoh Jue) and fourth-round choices (G Bill Ferrario)
	from San Francisco for 2001 second-, third- and sixth-round choices, and Saints' 2001 third-round choice
00/07/04	(Aaron Brooks trade) and Rams' 2001 seventh-round choice (Mike Morton trade)
08/07/01	TE Bobby Collins from Buffalo for DE David Bowens
09/02/01	DT Rod Walker from Tennessee for 2002 seventh-round draft choice

TRADES

	(c) the mineral			
03/11/02 WR	Torry Glonn from No	w England for 2002 fourth-round	draft choice and conditional 2003 pick (fourth-ro	ind) Mika Sharman
			02 fifth-round choice (DL Aaron Kampm a	
04/20/02 200			pices	
02/28/03 CB	Al Harris and 2003	fourth-round draft choice from	n Philadelphia for 2003 second-round pick .	Mike Sherman
			lenn	
			S Margues Anderson	
			Bedell	
			th-round 2005 draft choices	
			pice (S Nick Collins) from New Orleans	
10/04/04 QD			aft choice (sixth-round)	Mika Charman
09/03/05 LB I	Ohort Thomas fr	om St. Louis for CB Chris. Io	hnson	Ted Thompson
04/29/06 200	6 cocond-round draff	t choice from Denver for WR	Javon Walker	Ted Thompson
			on Gado	
09/01/07 RB	Pyan Grant from N	law Vark Giante for 2008 civth	round draft choice	Ted Thompson
02/01/08 200	8 second-round choi	ce (OR Brian Brohm) from	Cleveland for DT Corey Williams	Ted Thompson
			fourth-round choice (later traded to N.Y. Jet	
04/20/00 200				
08/06/08 200	a conditional draft ch	noice (third-round) from New	York Jets for QB Brett Favre.	Ted Thompson
			rom Carolina for LS J.J. Jansen	
			h-round choice (T Jamon Meredith)	rou mompoon
04/25/05 200			d-round choices	Ted Thompson
09/05/09 S D	errick Martin from	Raltimore Ravens for T Tons	/ Moll	Ted Thompson
10/18/10 S A	nthony Smith from	n Jacksonville Januare for futi	re conditional draft choice	Ted Thompson
			I.Y. Jets for G Caleb Schlauderaff	
			Philadelphia for 2012 second- and	
5 1/L1/12 201	fourth-round choice	is	and a second and	Ted Thompson
04/27/12 201	2 second-round choi	ce (CB Casev Havward) fro	om New England for 2012 third- and	
				Ted Thompson
		EE-AGENT SIGNINGS		
I Cub Buck		Curly Lambeau	LB Jamari Lattimore	
B Myrt Basing		Curly Lambeau Curly Lambeau	LB Dezman Moses	
		Curly Lambeau Curly Lambeau	*—wrote to Packers for tryout	red mompson
R Hank Brude	r '21	Curly Lambeau	—wrote to Fackers for tryout	
			NOTABLE VETERAN FREE-AG	ENT SIGNINGS
		Curly Lambeau	C Jug Earp'22 (Rock Island)	
G/B Buckets C	oldenberg'33	Curly Lambeau	E Lavvie Dilweg'27 (Milw)	
B Bob Monne	tt	Curly Lambeau	FB Bo Molenda '28 (NY Yankees) .	
HB Joe Laws.	′34	Curly Lambeau	T Cal Hubbard '29 (NYG)	
E Don Hutson		Curly Lambeau	B J. (Blood) McNally '29 (Pottsville)	
		Curly Lambeau	G Mike Michalske'29 (NY Yankees)	
		Curly Lambeau	G/T Tiny Engebretsen. '34 (Brooklyn)	
		Vince Lombardi	E Gary Knafelc'54 (ChiC) HB Jesse Whittenton '58 (ChiB)	
DE BOD Brown	1	Vince Lombardi Bart Starr	QB Zeke Bratkowski . '63 (LARm)	
) Bart Starr	DB/P Jerry Norton '63 (StLC)	
RB Harlan Hu	ckleby '80	Bart Starr	NT Jerry Boyarsky'86 (Buf)	
		Bart Starr	S Tiger Greene'86 (Atl)	
LB Guy Prathe	r′81	Bart Starr	TE Clint Didier '88 (Was) Lind	y Infante/Tom Braatz
LB Randy Sco	tt'81	Bart Starr	WR Perry Kemp'88 (CleB) Lind	
		Forrest Gregg	NT Bob Nelson ′88 (TB) Lind	
		Forrest Gregg	CB Ron Pitts '88 (Buf) Lind	
		Forrest Gregg	QB Doug Pederson . '95 (Mia)	
		Forrest Gregg	WR Don Beebe '96 (Car) LS Rob Davis '97 (ChiB)	
		Forrest Gregg Forrest Gregg	LB Hardy Nickerson. '02 (Jax)	
		Forrest Gregg	TE Donald Lee '05 (Mia)	
		Forrest Gregg	WR Koren Robinson . '06 (Min)	
		Lindy Infante/Tom Braatz	LS Brett Goode '08 (Jax)	Ted Thompson
LB George Ko	once'92	Ron Wolf	LB Erik Walden '10 (Mia)	Ted Thompson
P Craig Hentr	ich'93	Ron Wolf	See Page 572 for Plan B free agents	(1989-92) and
	(O/	Ron Wolf	restricted/unrestricted free agents (1993-present)
CB Lenny McG	JIII	Don Wolf		BURELLING TARREST
OR Kurt Warn	er '94			
QB Kurt Warn DE Shannon (er'94 Clavelle'95	Ron Wolf	NOTABLE WAIVER ACQU	Vince Levelsend
QB Kurt Warn DE Shannon (LB Bernardo H	er'94 Clavelle'95 Harris'95	Ron Wolf Ron Wolf	DB Doug Hart'65 (StLC)	Vince Lombardi
QB Kurt Warn DE Shannon (LB Bernardo F TE Jeff Thoma	er	Ron Wolf Ron Wolf Ron Wolf	DB Doug Hart'65 (StLC) FB Chuck Mercein'67 (NYG)	Vince Lombardi Vince Lombardi
QB Kurt Warn DE Shannon (LB Bernardo H TE Jeff Thoma CB/S Roderick	er. '94 Clavelle '95 Harris '95 ason. '95 Mullen '96	Ron Wolf Ron Wolf Ron Wolf Ron Wolf Ron Wolf	DB Doug Hart '65 (StLC) FB Chuck Mercein '67 (NYG) WR Jon Staggers '71 (Pit)	Vince Lombardi Vince Lombardi Dan Devine
QB Kurt Warn DE Shannon G LB Bernardo F TE Jeff Thoma CB/S Roderick LB Lamont Ho	er. '94 Clavelle '95 Harris. '95 Ison. '95 Mullen. '96 Illinquest. '96	Ron Wolf Ron Wolf Ron Wolf Ron Wolf Ron Wolf Ron Wolf	DB Doug Hart '65 (StLC) FB Chuck Mercein '67 (NYG) WR Jon Staggers '71 (Pit) CB/RB Perry Smith '73 (Oak)	Vince LombardiVince LombardiDan DevineDan Devine
QB Kurt Warn DE Shannon G LB Bernardo H TE Jeff Thoma CB/S Roderick LB Lamont Ho WR Bill Schro	er. '94 Clavelle '95 Harris. '95 Isson. '95 K Mullen. '96 Illinquest. '96	Ron Wolf Ron Wolf Ron Wolf Ron Wolf Ron Wolf Ron Wolf Ron Wolf	DB Doug Hart '65 (StLC) FB Chuck Mercein '67 (NYG) WR Jon Staggers '71 (Pit) CB/RB Perry Smith '73 (Oak) G Keith Uecker '84 (Den).	Vince LombardiVince LombardiDan DevineDan DevineForrest Gregg
QB Kurt Warn DE Shannon (LB Bernardo I TE Jeff Thoma CB/S Roderick LB Lamont Ho WR Bill Schro DT Billy Lyon	er. '94 Clavelle '95 Harris '95 Isson. '95 K Mullen. '96 Illinquest. '96 eder '97 '98	Ron Wolf Ron Wolf Ron Wolf Ron Wolf Ron Wolf Ron Wolf Ron Wolf Ron Wolf Ron Wolf	DB Doug Hart '65 (StLC) FB Chuck Mercein '67 (NYG) WR Jon Staggers '71 (Pit) CB/RB Perry Smith '73 (Oak)	Vince LombardiVince LombardiDan DevineDan DevineForrest GreggRon Wolf
QB Kurt Warn DE Shannon G LB Bernardo H TE Jeff Thoma CB/S Roderic LB Lamont Ho WR Bill Schro DT Billy Lyon T Kevin Barry	er. '94 Clavelle '95 Harris. '95 sison. '95 k Mullen. '96 llinquest. '96 eder '97 '98	Ron Wolf Ron Wolf Ron Wolf Ron Wolf Ron Wolf Ron Wolf Ron Wolf Mike Sherman	DB Doug Hart '65 (StLC) FB Chuck Mercein '67 (NYG) WR Jon Staggers '71 (Pit) CB/RB Perry Smith '73 (Oak) G Keith Uecker '84 (Den) WR/KR Corey Harris '92 (HouO) WR Ron Lewis '92 (SF) NT Gilbert Brown '93 (Min)	Vince Lombardi Vince Lombardi Dan Devine Dan Devine Forrest Gregg Ron Wolf Ron Wolf Ron Wolf
QB Kurt Warn DE Shannon O LB Bernard O TE Jeff Thoma CB/S Roderick LB Lamont Ho WR Bill Schroo DT Billy Lyon T Kevin Barry RB Tony Fishe	er. '94 Clavelle '95 Harris '95 Ason. '95 K Mullen '96 Hilnquest '96 eder '97 '98 '02 err '02	Ron Wolf Ron Wolf Ron Wolf Ron Wolf Ron Wolf Ron Wolf Ron Wolf Ron Wolf An Wolf Mike Sherman Mike Sherman	DB Doug Hart (65 (StLC) FB Chuck Mercein (67 (NYG) WR Jon Staggers (71 (Pit) CB/RB Perry Smith (73 (Oak) G Keith Uecker (84 (Den) WR/KR Corey Harris (92 (HouO) WR Ron Lewis (92 (SF)	Vince Lombardi Vince Lombardi Dan Devine Dan Devine Forrest Gregg Ron Wolf Ron Wolf Ron Wolf
QB Kurt Warn DE Shannon O LB Bernard O TE Jeff Thoma CB/S Roderick LB Lamont Ho WR Bill Schro DT Billy Lyon T Kevin Barry RB Tony Fishe DE Cullen Jen	er. '94 Tavelle '95 Tavelle '95 Sison '95 KMullen '96 Geder '97 '98 '02 er '02 kins '94	Ron Wolf Ron Wolf Ron Wolf Ron Wolf Ron Wolf Ron Wolf Ron Wolf Ron Wolf Mike Sherman Mike Sherman Mike Sherman	DB Doug Hart (65 (StLC) FB Chuck Mercein (67 (NYG) WR Jon Staggers (71 (Pit) CB/RB Perry Smith (73 (Oak) G Keith Uecker (84 (Den) WR/KR Corey Harris (92 (HouO) WR Ron Lewis (92 (SF) NT Gilbert Brown (93 (Min) WR Anthony Morgan (93 (ChiB) T Gary Brown 94 (Pit)	.Vince Lombardi .Vince Lombardi .Dan Devine .Dan Devine .Forrest Gregg .Ron Wolf .Ron Wolf .Ron Wolf .Ron Wolf .Ron Wolf .Ron Wolf
QB Kurt Warn DE Shannon C LB Bernardo H TE Jeff Thoma CB/S Roderick LB Lamont Ho WR Bill Schrou DT Billy Lyon T Kevin Barry RB Tony Fishe DE Cullen Jen S Atari Bigby	er. '94 Lavelle '95 Jarris. '95 Jarris. '95 Jarris. '95 K Mullen '96 Jeder '97 W '98 W '02 Jer '02 Jer '02 Jer '02 Jer '05	Ron Wolf Ron Wolf Ron Wolf Ron Wolf Ron Wolf Ron Wolf Ron Wolf Ron Wolf An Wolf Mike Sherman Mike Sherman	DB Doug Hart (65 (StLC) FB Chuck Mercein (67 (NYG) WR Jon Staggers (71 (Pit) CB/RB Perry Smith (73 (Oak) G Keith Uecker (84 (Den) WR/KR Corey Harris (92 (HouO) WR Ron Lewis (92 (SF) NT Gilbert Brown (93 (Min) WR Anthony Morgan '93 (ChiB) T Gary Brown (94 (Pit) QB Jim McMahon 96 (CleB)	Vince Lombardi Vince Lombardi Dan Devine Dan Devine Forrest Gregg Ron Wolf Ron Wolf Ron Wolf Ron Wolf Ron Wolf Ron Wolf Ron Wolf Ron Wolf Ron Wolf
QB Kurt Warn DE Shannon G LB Bernardo I TE Jeff Thoma CB/S Roderich LB Lamon DT Billy Lyon T Kevin Barry RB Tony Fishe DE Cullen Jen S Atari Bigby RB Samkon G DE Jason Hun	er. '94 Clavelle '95 Larris '95 Isson '95 KMullen '96 Illinquest '96 eder '97 02 et '02 kins '04 05 addo '05 addo '05 tet '06	Ron Wolf Ron Wolf Ron Wolf Ron Wolf Ron Wolf Ron Wolf Ron Wolf Ron Wolf Mike Sherman Mike Sherman Ted Thompson Ted Thompson	DB Doug Hart (65 (StLC) FB Chuck Mercein (67 (NYG) WR Jon Staggers 71 (Pit) CB/RB Perry Smith (73 (Oak). G Keith Uecker (84 (Den). WR/KR Corey Harris 92 (HouO). WR Ron Lewis (92 (SF) NT Gilbert Brown (93 (Min). WR Anthony Morgan '93 (ChiB). T Gary Brown (94 (Pit). QB Jim McMahon (96 (CleB). K Ryan Longwell 97 (SF).	.Vince Lombardi Vince Lombardi .Dan Devine .Dan Devine .Forrest Gregg .Ron Wolf .Ron Wolf .Ron Wolf .Ron Wolf .Ron Wolf .Ron Wolf .Ron Wolf .Ron Wolf .Ron Wolf .Ron Wolf .Ron Wolf .Ron Wolf .Ron Wolf .Ron Wolf
OB Kurt Warn DE Shannon C IB Bernardo I TE Jeff Thom CB/S Roderick IB Lamont Ho WR Bill Schro DT Billy Lyon T Kevin Barry RB Tony Fishe DE Cullen Jen S Atari Bigby RB Samkon G DE Jason Hun TE Spencer H.	er. '94 Lavelle '95 Jarris. '95 Jarris. '95 Jarris. '95 K Mullen '96 Jeder '97 '98 '02 Jer '02 Jikins '04 '05 Jado '05 Leter. '06	Ron Wolf Ron Wolf Ron Wolf Ron Wolf Ron Wolf Ron Wolf Ron Wolf Ron Wolf Ron Wolf Alies Sherman Mike Sherman Mike Sherman Ted Thompson Ted Thompson Ted Thompson	DB Doug Hart (65 (StLC) FB Chuck Mercein (67 (NYG) WR Jon Staggers (71 (Pit) CB/RB Perry Smith (73 (Oak) G Keith Uecker 84 (Den). WR/KR Corey Harris (92 (HouO) WR Ron Lewis (92 (SF) NT Gilbert Brown (93 (Min) WR Anthony Morgan '93 (ChiB) T Gary Brown (94 (Pit) QB Jim McMahon (96 (CleB) K Ryan Longwell (97 (SF) CB Tod McBride (98 (Sea)	Vince Lombardi Vince Lombardi Dan Devine Dan Devine Forrest Gregg Ron Wolf Ron Wolf Ron Wolf Ron Wolf Ron Wolf Ron Wolf Ron Wolf Ron Wolf Ron Wolf Ron Wolf Ron Wolf Ron Wolf Ron Wolf
QB Kurt Warn DE Shannon G LB Bernardo I EB Bernardo I TE Jeff Thoma CB/S Roderick LB Lamont Ho WR Bill Schro DT Billy Lyon T Kevin Barry RB Tony Fishe DE Cullen Jen S Atari Bigby RB Samkon G DE Jason Hun TE Spencer H. CB Tramon W	er. '94 Clavelle '95 Sason. '95 Mullen '96 deder '97 -98 -02 or '02 kins '04 -04 dado '05 ter. '06 avaner '06 avaner '06 avaner '06 avaner '06 avaner '06 avaner '06 avaner '06 avaner '06 avaner '06	Ron Wolf Ron Wolf Ron Wolf Ron Wolf Ron Wolf Ron Wolf Ron Wolf Ron Wolf Ron Wolf Mike Sherman Mike Sherman Ted Thompson Ted Thompson Ted Thompson Ted Thompson Ted Thompson Ted Thompson Ted Thompson Ted Thompson Ted Thompson Ted Thompson	DB Doug Hart (65 (StLC) FB Chuck Mercein (67 (NYG) WR Jon Staggers (71 (Pit) CB/RB Perry Smith (73 (Oak) G Keith Uecker (84 (Den). WR/KR Corey Harris (92 (HouO). WR Ron Lewis (92 (F) NT Gilbert Brown (93 (Min). WR Anthony Morgan '93 (ChiB) T Gary Brown (94 (Pit). QB Jim McMahon (96 (CleB). K Ryan Longwell (97 (SF). CB Tod McBride (98 (Sea). DT Grady Jackson (30 (NO)	Vince Lombardi Vince Lombardi Dan Devine Dan Devine Forrest Gregg Ron Wolf Ron Wolf Ron Wolf Ron Wolf Ron Wolf Ron Wolf Ron Wolf Ron Wolf Ron Wolf Ron Wolf Ron Wolf Ron Wolf Ron Wolf Ron Wolf Ron Wolf Ron Wolf
QB Kurt Warn DE Shannon G LB Bernardo I EB Bernardo I TE Jeff Thoma CB/S Roderick LB Lamont Ho WR Bill Schror DT Billy Lyon T Kevin Barry RB Tony Fishe DE Cullen Jen S Atari Bigby RB Samkon G DE Jason Hun TE Spencer H. CB Tramon W CB Sam Shiele	er. '94 Clavelle '95 Sason. '95 Son. '95 Mullen '96 eder '97 '88 '02 et '02 kins '04 '05 ado '05 ster. '06 avner '06 ds '10	Ron Wolf Ron Wolf Ron Wolf Ron Wolf Ron Wolf Ron Wolf Ron Wolf Ron Wolf Mike Sherman Mike Sherman Ted Thompson Ted Thompson Ted Thompson Ted Thompson Ted Thompson Ted Thompson Ted Thompson Ted Thompson Ted Thompson Ted Thompson Ted Thompson Ted Thompson Ted Thompson	DB Doug Hart (65 (StLC) FB Chuck Mercein (67 (NYG) WR Jon Staggers (71 (Pit) CB/RB Perry Smith (73 (Oak). G Keith Uecker (84 (Den). WR/KR Corey Harris (92 (HouO). WR Ron Lewis (92 (SF) NT Gilbert Brown (93 (Min). WR Anthony Morgan '93 (ChiB). T Gary Brown (94 (Pit). QB Jim McMahon (96 (CleB). K Ryan Longwell (98 (Sea). DT Grady Jackson (03 (NO). CB Jarrett Bush (06 (Car).	Vince Lombardi Vince Lombardi Dan Devine Dan Devine Forrest Gregg Ron Wolf Ron Wolf Ron Wolf Ron Wolf Ron Wolf Ron Wolf Ron Wolf Ron Wolf Ron Wolf Ron Wolf Ron Wolf Ron Wolf To Wolf Ron Wolf Ron Wolf Ron Wolf Ron Wolf To Wolf Ron Wolf Ron Wolf Ron Wolf Ron Wolf
OB Kurt Warn DE Shannon C IB Bernardo I IB Bernardo I TE Jeff Thom CB/S Roderick IB Lamont Ho WR Bill Schro DT Billy Lyon T Kevin Barry RB Tony Fishe DE Cullen Jen DE Jason Hun TE Spencer H. CB Tramon W CS Barn Shiele LB Frank Zom	er. '94 Lavelle '95 Jarris. '95 Jarris. '95 Jarris. '95 Jarris. '96 Jarris. '98 Jarris. '9	Ron Wolf Ron Wolf Ron Wolf Ron Wolf Ron Wolf Ron Wolf Ron Wolf Ron Wolf Ron Wolf Mike Sherman Mike Sherman Ted Thompson Ted Thompson Ted Thompson Ted Thompson Ted Thompson Ted Thompson Ted Thompson Ted Thompson Ted Thompson Ted Thompson	DB Doug Hart (65 (StLC) FB Chuck Mercein (67 (NYG) WR Jon Staggers (71 (Pit) CB/RB Perry Smith (73 (Oak) G Keith Uecker (84 (Den). WR/KR Corey Harris (92 (HouO). WR Ron Lewis (92 (F) NT Gilbert Brown (93 (Min). WR Anthony Morgan '93 (ChiB) T Gary Brown (94 (Pit). QB Jim McMahon (96 (CleB). K Ryan Longwell (97 (SF). CB Tod McBride (98 (Sea). DT Grady Jackson (30 (NO)	Vince Lombardi Vince Lombardi Dan Devine Dan Devine Forrest Gregg Ron Wolf Ron Wolf Ron Wolf Ron Wolf Ron Wolf Ron Wolf Ron Wolf Ron Wolf An Wolf Ron Wolf An Wolf An Wolf An Wolf An Wolf An Wolf An Wolf Ted Thompson Ted Thompson

Bold—Played for Packers in first eligible	season
---	--------

	1936	
Febr	ruary 8, 1936	Drafted 7th
1	RUSS LETLOW, G, San Francisco	7
2	J.W. WHEELER, T, Oklahoma	16
3	BERNIE SCHERER, E, Nebraska	25
4	THERON WARD, B, Idaho	34
5	DARRELL LESTER, C, Texas Christian	n 43
6	BOB REYNOLDS, T, Stanford	
7	WALLY FROMHART, B, Notre Dame	61
8	WALLY CRUICE, B, Northwestern	70
9	J.C. WETSEL, G, Southern Methodist	



Russ Letlow Univ. of San Francisco 1936



Ed Jankowski, Wisconsin 1937

1937

	1937	
Dece	ember 12, 1936	Drafted 9th
1	ED JANKOWSKI, B, Wisconsin	a
2	AVERELL DANIELL, T, Pittsburgh	
	AVERELL DANIELL, I, PITTSDUIGH	19
3	CHARLES (BUD) WILKINSON, T, Minnesota	
4	EARL SVENDSEN, C, Minnesota	39
5	DeWITT GIBSON, T, Northwestern	
-		
6	MERLE WENDT, E, Ohio State	59
7	MARV BALDWIN, T, Texas Christian	69
8	LES CHAPMAN, T, Tulsa	79
9	GORDON DAHLGREN, G, Michigan State	00
-		
10	DAVE GAVIN, T, Holy Cross	
	4000	
	1938	Drafted 7th
Dece	ember 12, 1937	
1	CECIL ISBELL, B, Purdue	7
3	MARTY SCHREYER, T, Purdue	
5	CHUCK SWEENEY, E, Notre Dame	
-		
6	ANDY URAM, B, Minnesota	
7	JOHN KOVATCH, E, Northwestern	
8	PHIL RAGAZZO, T, Case Western Rese	rve 67
9	JOHN HOWELL, B, Nebraska	
10	FRANK BARNHART, G, Northern Colorado	
11	PETE TINSLEY, G, Georgia	97
12	TONY FALKENSTEIN, B, St. Mary's (Ca	
	TONT FALKENSTEIN, B. St. Warv S (Ca	ilit.) 107
12	, ,	,
	1939	,
	, ,	,
Dece	1939 ember 9, 1938	Drafted 9th
Dece 1	1939 ember 9, 1938 LARRY BUHLER, B, Minnesota	Drafted 9th
Dece 1 3	1939 mber 9, 1938 LARRY BUHLER, B, Minnesota	Drafted 9th 9 24
Dece 1 3 5	mber 9, 1938 LARRY BUHLER, B, Minnesota	Drafted 9th 9 24
Dece 1 3	mber 9, 1938 LARRY BUHLER, B, Minnesota CHARLEY BROCK, C, Nebraska LYNN HOVLAND, G, Wisconsin LARRY CRAIG, E, South Carolina	Drafted 9th 9 24 39 49
Dece 1 3 5	mber 9, 1938 LARRY BUHLER, B, Minnesota CHARLEY BROCK, C, Nebraska LYNN HOVLAND, G, Wisconsin LARRY CRAIG, E, South Carolina	Drafted 9th 9 24 39 49
Dece 1 3 5 6 7	mber 9, 1938 LARRY BUHLER, B, Minnesota CHARLEY BROCK, C, Nebraska LYNN HOVLAND, G, Wisconsin LARRY CRAIG, E, South Carolina FRANCIS TWEDELL, T, Minnesota	Drafted 9th 9 24 39 49 59
Dece 1 3 5 6 7 8	mber 9, 1938 LARRY BUHLER, B, Minnesota CHARLEY BROCK, C, Nebraska LYNN HOVLAND, G, Wisconsin LARRY CRAIG, E, South Carolina FRANCIS TWEDELL, T, Minnesota PAUL KELL, T, Notre Dame	Drafted 9th 9
Dece 1 3 5 6 7 8	mber 9, 1938 LARRY BUHLER, B, Minnesota CHARLEY BROCK, C, Nebraska LYNN HOVLAND, G, Wisconsin LARRY CRAIG, E, South Carolina FRANCIS TWEDELL, T, Minnesota JOHN HALL, B, Texas Christian	Drafted 9th9243949596979
Dece 1 3 5 6 7 8	mber 9, 1938 LARRY BUHLER, B, Minnesota CHARLEY BROCK, C, Nebraska LYNN HOVLAND, G, Wisconsin LARRY CRAIG, E, South Carolina FRANCIS TWEDELL, T, Minnesota PAUL KELL, T, Notre Dame JOHN HALL, B, Texas Christian. VINCE GAVRE, B, Wisconsin	Drafted 9th
Dece 1 3 5 6 7 8	mber 9, 1938 LARRY BUHLER, B, Minnesota CHARLEY BROCK, C, Nebraska LYNN HOVLAND, G, Wisconsin LARRY CRAIG, E, South Carolina FRANCIS TWEDELL, T, Minnesota PAUL KELL, T, Notre Dame JOHN HALL, B, Texas Christian. VINCE GAVRE, B, Wisconsin	Drafted 9th
Dece 1 3 5 6 7 8 9 10	T939 mber 9, 1938 LARRY BUHLER, B, Minnesota CHARLEY BROCK, C, Nebraska LYNN HOVLAND, G, Wisconsin LARRY CRAIG, E, South Carolina FRANCIS TWEDELL, T, Minnesota PAUL KELL, T, Notre Dame JOHN HALL, B, Texas Christian. VINCE GAVRE, B, Wisconsin CHARLEY SPRAGUE, E, Southern Methodist.	Drafted 9th
Dece 1 3 5 6 7 8 9 10 11	mber 9, 1938 LARRY BUHLER, B, Minnesota CHARLEY BROCK, C, Nebraska LYNN HOVLAND, G, Wisconsin. LARRY CRAIG, E, South Carolina FRANCIS TWEDELL, T, Minnesota JOHN HALL, B, Texas Christian VINCE GAVRE, B, Wisconsin CHARLEY SPRAGUE, E, Southern Methodist (to Brooklyn Dodgers).	Drafted 9th
Dece 1 3 5 6 7 8 9 10 11 12 13	T939 Benber 9, 1938 LARRY BUHLER, B, Minnesota CHARLEY BROCK, C, Nebraska LYNN HOVLAND, G, Wisconsin LARRY CRAIG, E, South Carolina FRANCIS TWEDELL, T, Minnesota JOHN HALL, B, Texas Christian VINCE GAVRE, B, Wisconsin CHARLEY SPRAGUE, E, Southern Methodist. (to Brooklyn Dodgers) DAN ELMER, C, Minnesota	Drafted 9th
Dece 1 3 5 6 7 8 9 10 11 12 13 14	T939 I STATE STAT	Drafted 9th 9 24 39 49 59 69 79 89 99 119 129
Dece 1 3 5 6 7 8 9 10 11 12 13	T939 Benber 9, 1938 LARRY BUHLER, B, Minnesota CHARLEY BROCK, C, Nebraska LYNN HOVLAND, G, Wisconsin LARRY CRAIG, E, South Carolina FRANCIS TWEDELL, T, Minnesota JOHN HALL, B, Texas Christian VINCE GAVRE, B, Wisconsin CHARLEY SPRAGUE, E, Southern Methodist. (to Brooklyn Dodgers) DAN ELMER, C, Minnesota	Drafted 9th 9 24 39 49 59 69 79 89 99 119 129
Dece 1 3 5 6 7 8 9 10 11 12 13 14 15	T939 mber 9, 1938 LARRY BUHLER, B, Minnesota CHARLEY BROCK, C, Nebraska LYNN HOVLAND, G, Wisconsin LARRY CRAIG, E, South Carolina FRANCIS TWEDELL, T, Minnesota JOHN HALL, B, Texas Christian VINCE GAVRE, B, Wisconsin CHARLEY SPRAGUE, E, Southern Methodist (to Brooklyn Dodgers) DAN ELMER, C, Minnesota BILL BADGETT, T, Georgia TOM GREENFIELD, C, Arizona	Drafted 9th
Dece 1 3 5 6 7 8 9 10 11 12 13 14 15	mber 9, 1938 LARRY BUHLER, B, Minnesota CHARLEY BROCK, C, Nebraska LYNN HOVLAND, G, Wisconsin LARRY CRAIG, E, South Carolina FRANCIS TWEDELL, T, Minnesota JOHN HALL, B, Texas Christian VINCE GAVRE, B, Wisconsin CHARLEY SPRAGUE, E, Southern Methodist (to Brooklyn Dødgers) DAN ELMER, C, Minnesota BILL BADGETT, T, Georgia TOM GREENFIELD, C, Arizona ROY BELLIN, B, Wisconsin	Drafted 9th
Decce 1 3 5 6 7 8 9 10 11 12 13 14 15 16 17	T939 Binber 9, 1938 LARRY BUHLER, B, Minnesota CHARLEY BROCK, C, Nebraska LYNN HOVLAND, G, Wisconsin LARRY CRAIG, E, South Carolina FRANCIS TWEDELL, T, Minnesota PAUL KELL, T, Notre Dame JOHN HALL, B, Texas Christian VINCE GAVRE, B, Wisconsin CHARLEY SPRAGUE, E, Southern Methodist. (to Brooklyn Dodgers). DAN ELMER, C, Minnesota BILL BADGETT, T, Georgia. TOM GREENFIELD, C, Arizona ROY BELLIN, B, Wisconsin JOHN YERBY, E, Oregon	Drafted 9th
Decce 1 3 5 5 6 7 7 8 8 9 10 11 12 13 14 15 16 17 18	T939 mber 9, 1938 LARRY BUHLER, B, Minnesota CHARLEY BROCK, C, Nebraska LYNN HOVLAND, G, Wisconsin LARRY CRAIG, E, South Carolina FRANCIS TWEDELL, T, Minnesota PAUL KELL, T, Notre Dame JOHN HALL, B, Texas Christian. VINCE GAVRE, B, Wisconsin CHARLEY SPRAGUE, E, Southern Methodist. (to Brooklyn Dodgers) DAN ELMER, C, Minnesota BILL BADGETT, T, Georgia. TOM GREENFIELD, C, Arizona ROY BELLIN, B, Wisconsin JOHN YERBY, E, Oregon FRANK BALASZ, B, Iowa	Drafted 9th
Decce 1 3 5 6 7 8 9 10 11 12 13 14 15 16 17	T939 Binber 9, 1938 LARRY BUHLER, B, Minnesota CHARLEY BROCK, C, Nebraska LYNN HOVLAND, G, Wisconsin LARRY CRAIG, E, South Carolina FRANCIS TWEDELL, T, Minnesota PAUL KELL, T, Notre Dame JOHN HALL, B, Texas Christian VINCE GAVRE, B, Wisconsin CHARLEY SPRAGUE, E, Southern Methodist. (to Brooklyn Dodgers). DAN ELMER, C, Minnesota BILL BADGETT, T, Georgia. TOM GREENFIELD, C, Arizona ROY BELLIN, B, Wisconsin JOHN YERBY, E, Oregon	Drafted 9th
Decce 1 3 5 5 6 7 7 8 8 9 10 11 12 13 14 15 16 17 18 19	T939 Bille Badgett, T, Georgia. CHARLEY BROCK, C, Nebraska. LYNN HOVLAND, G, Wisconsin. LARRY CRAIG, E, South Carolina FRANCIS TWEDELL, T, Minnesota. JOHN HALL, B, Texas Christian VINCE GAVRE, B, Wisconsin CHARLEY SPRAGUE, E, Southern Methodist. (to Brooklyn Dodgers). DAN ELMER, C, Minnesota BILL BADGETT, T, Georgia. TOM GREENFIELD, C, Arizona. ROY BELLIN, B, Wisconsin JOHN YERBY, E, Oregon FRANK BALASZ, B, Iowa. JACK BRENNAN, G, Michigan.	Drafted 9th
Decce 1 3 5 6 7 8 9 10 11 12 13 14 15 16 17 18 19 20	T939 Biber 9, 1938 LARRY BUHLER, B, Minnesota CHARLEY BROCK, C, Nebraska LYNN HOVLAND, G, Wisconsin LARRY CRAIG, E, South Carolina FRANCIS TWEDELL, T, Minnesota JOHN HALL, B, Texas Christian VINCE GAVRE, B, Wisconsin CHARLEY SPRAGUE, E, Southern Methodist. (to Brooklyn Dødgers). DAN ELMER, C, Minnesota BILL BADGETT, T, Georgia. TOM GREENFIELD, C, Arizona ROY BELLIN, B, Wisconsin JOHN YERBY, E, Oregon FRANK BALASZ, B, Iowa JACK BRENNAN, G, Michigan CHARLES SCHULTZ, T, Minnesota	Drafted 9th
Decce 1 3 5 5 6 7 7 8 8 9 10 11 12 13 14 15 16 17 18 19	T939 Bille Badgett, T, Georgia. CHARLEY BROCK, C, Nebraska. LYNN HOVLAND, G, Wisconsin. LARRY CRAIG, E, South Carolina FRANCIS TWEDELL, T, Minnesota. JOHN HALL, B, Texas Christian VINCE GAVRE, B, Wisconsin CHARLEY SPRAGUE, E, Southern Methodist. (to Brooklyn Dodgers). DAN ELMER, C, Minnesota BILL BADGETT, T, Georgia. TOM GREENFIELD, C, Arizona. ROY BELLIN, B, Wisconsin JOHN YERBY, E, Oregon FRANK BALASZ, B, Iowa. JACK BRENNAN, G, Michigan.	Drafted 9th

Dece 1	1940	
4	ember 9, 1939 Drafted 9tl	
	HAL VAN EVERY, B, Minnesota	
3	LOU BROCK, B, Purdue 24	
5	ESCO SARKKINEN, E, Ohio State39	9
6	DICK CASSIANO, B, Pittsburgh	9
7	MILLARD WHITE, T, Tulane59	9
8	GEORGE SEEMAN, E, Nebraska 69	
9	J.R. MANLEY, G, Oklahoma79	
10	JACK BROWN, B, Purdue89	9
11	DON GURITZ, G, Northwestern	9
12	PHIL GASPAR, T, Southern California	
13	AMBROSE SCHINDLER, B, Southern California119	
14	BILL KERR, E, Notre Dame	
15	MEL BREWER, G, Illinois	
16	RAY ANDRUS, B, Vanderbilt	י ר
17	ARCHIE KODROS, C, Michigan	9
18	JIM GILLETTE, B, Virginia	9
19	AL MATUZA, C, Georgetown	
20	JIM REEDER, T, Illinois	
21	VINCE EICHLER, B, Cornell	
22	HENRY LUEBCKE, T, Iowa	9
	4044	
Doc	mber 10, 1940	h
1	GEORGE PASKVAN, B, Wisconsin	,
2	(did not draft)	
3	BOB PAFFRATH, B, Minnesota21	l
4	(did not draft)	
5	ED FRUTIG, E, Michigan 37	
6	HERMAN ROHRIG, B, Nebraska 46	6
7	BILL TELESMANIC, E, San Francisco	7
8	BILL KUUSISTO, G, Minnesota 66	
9	TONY CANADEO, B, Gonzaga	
10	MIKE BYELENE, B, Purdue	
11	PAUL HIEMENZ, C, Northwestern	
12	MIKE ENICH, T, Iowa	
13	ED HEFFERNAN, B, St. Mary's (Calif.)	
	DEL LYMAN. T. UCLA	
14		•
15	JOHNNY FRIEBERGER, E, Arkansas	-
		7
16	ERNIE PANNELL, T, Texas A&M 146	6
16 17	ERNIE PANNELL, T, Texas A&M	5
16 17 18	ERNIE PANNELL, T, Texas A&M. 146 BOB SAGGAU, B, Notre Dame 157 HELGE PUKEMA, G, Minnesota 166	6 7 6
16 17	ERNIE PANNELL, T, Texas A&M	6 7 6
16 17 18	ERNIE PANNELL, T, Texas A&M. 146 BOB SAGGAU, B, Notre Dame 157 HELGE PUKEMA, G, Minnesota 166	6 7 6 7
16 17 18 19	ERNIE PANNELL, T, Texas A&M. 146 BOB SAGGAU, B, Notre Dame 157 HELGE PUKEMA, G, Minnesota 156 BOB HAYES, E, Toledo 177 JIM STRAUSBAUGH, B, Ohio State 186	6 7 6 7
16 17 18 19 20	ERNIE PANNELL, T, Texas A&M. 146 BOB SAGGAU, B, Notre Dame 157 HELGE PUKEMA, G, Minnesota 166 BOB HAYES, E, Toledo 177 JIM STRAUSBAUGH, B, Ohio State 186 JOE BAILEY, C, Kentucky 192	7 6 7 6 2
16 17 18 19 20 21	ERNIE PANNELL, T, Texas A&M. 14 BOB SAGGAU, B, Notre Dame 157 HELGE PUKEMA, G, Minnesota 166 BOB HAYES, E, Toledo 177 JIM STRAUSBAUGH, B, Ohio State 186 JOE BAILEY, C, Kentucky 192 BRUNO MALINOWSKI, B, Holy Cross 196	7 6 7 6 2
16 17 18 19 20 21 22	ERNIE PANNELL, T, Texas A&M. 144 BOB SAGGAU, B, Notre Dame 157 HELGE PUKEMA, G, Minnesota 166 BOB HAYES, E, Toledo 177 JIM STRAUSBAUGH, B, Ohio State 186 JOE BAILEY, C, Kentucky 192 BRUNO MALINOWSKI, B, Holy Cross 196 1942 1942	6 7 6 7 6 2
16 17 18 19 20 21 22	ERNIE PANNELL, T, Texas A&M. 144 BOB SAGGAU, B, Notre Dame 157 HELGE PUKEMA, G, Minnesota 166 BOB HAYES, E, Toledo 177 JIM STRAUSBAUGH, B, Ohio State 186 JOE BAILEY, C, Kentucky 192 BRUNO MALINOWSKI, B, Holy Cross 196 amber 22, 1941 Drafted 9th	7 7 7 7 6 9
16 17 18 19 20 21 22 Dece	ERNIE PANNELL, T, Texas A&M. 144 BOB SAGGAU, B, Notre Dame 157 HELGE PUKEMA, G, Minnesota 166 BOB HAYES, E, Toledo 177 JIM STRAUSBAUGH, B, Ohio State 186 JOE BAILEY, C, Kentucky 192 BRUNO MALINOWSKI, B, Holy Cross 196 1942 URBAN ODSON, T, Minnesota	6 7 6 7 6 2 6
16 17 18 19 20 21 22 Dece	ERNIE PANNELL, T, Texas A&M. 144 BOB SAGGAU, B, Notre Dame . 157 HELGE PUKEMA, G, Minnesota . 166 BOB HAYES, E, Toledo . 177 JIM STRAUSBAUGH, B, Ohio State . 188 JOE BAILEY, C, Kentucky . 192 BRUNO MALINOWSKI, B, Holy Cross . 199 mber 22, 1941	6 7 6 7 6 6 2 6 7 7 8 9
16 17 18 19 20 21 22 Dece 1 3	ERNIE PANNELL, T, Texas A&M. 144 BOB SAGGAU, B, Notre Dame 157 HELGE PUKEMA, G, Minnesota 166 BOB HAYES, E, Toledo 177 JIM STRAUSBAUGH, B, Ohio State 188 JOE BAILEY, C, Kentucky 192 BRUNO MALINOWSKI, B, Holy Cross 196 URBAD ODSON, T, Minnesota 29 RAY FRANKOWSKI, G, Washington 24 BILL GREEN, B, Iowa 33	66 7 66 7 66 22 66 7 7 86 9
16 17 18 19 20 21 22 Dece	ERNIE PANNELL, T, Texas A&M. 144 BOB SAGGAU, B, Notre Dame 157 HELGE PUKEMA, G, Minnesota 166 BOB HAYES, E, Toledo 177 JIM STRAUSBAUGH, B, Ohio State 186 JOE BAILEY, C, Kentucky 192 BRUNO MALINOWSKI, B, Holy Cross 196 Imber 22, 1941 Drafted 9th URBAN ODSON, T, Minnesota 5 RAY FRANKOWSKI, G, Washington 24 BILL GREEN, B, Iowa 30 JOE KRIVONAK, G, South Carolina 45	66 77 66 77 66 67 79 79
16 17 18 19 20 21 22 Dece 1 3	ERNIE PANNELL, T, Texas A&M. 144 BOB SAGGAU, B, Notre Dame 157 HELGE PUKEMA, G, Minnesota 166 BOB HAYES, E, Toledo 177 JIM STRAUSBAUGH, B, Ohio State 186 JOE BAILEY, C, Kentucky 192 BRUNO MALINOWSKI, B, Holy Cross 196 Imber 22, 1941 Drafted 9th URBAN ODSON, T, Minnesota 5 RAY FRANKOWSKI, G, Washington 24 BILL GREEN, B, Iowa 30 JOE KRIVONAK, G, South Carolina 45	66 77 66 77 66 67 79 79
16 17 18 19 20 21 22 Dece 1 3 5	ERNIE PANNELL, T, Texas A&M. 144 BOB SAGGAU, B, Notre Dame . 157 HELGE PUKEMA, G, Minnesota . 166 BOB HAYES, E, Toledo . 177 JIM STRAUSBAUGH, B, Ohio State . 138 JOE BAILEY, C, Kentucky . 192 BRUNO MALINOWSKI, B, Holy Cross . 196 INDER 22, 1941	7 7 6 7 6 9 1 1
16 17 18 19 20 21 22 Dece 1 3 5 6 7	ERNIE PANNELL, T, Texas A&M. 144 BOB SAGGAU, B, Notre Dame 157 HELGE PUKEMA, G, Minnesota 166 BOB HAYES, E, Toledo 177 JIM STRAUSBAUGH, B, Ohio State 186 JOE BAILEY, C, Kentucky 192 BRUNO MALINOWSKI, B, Holy Cross 196 Imber 22, 1941 Drafted 9th URBAN ODSON, T, Minnesota 5 RAY FRANKOWSKI, G, Washington 22 BILL GREEN, B, Iowa 36 JOE KRIVONAK, G, South Carolina 44 PRESTON JOHNSTON, B, Southern Methodist 56 JOE ROGERS, E, Michigan 66	66 77 66 77 66 67 79 99
16 17 18 19 20 21 22 Dece 1 3 5 6 7 8 9	ERNIE PANNELL, T, Texas A&M. 144 BOB SAGGAU, B, Notre Dame . 157 HELGE PUKEMA, G, Minnesota . 166 BOB HAYES, E, Toledo . 177 JIM STRAUSBAUGH, B, Ohio State . 188 JOE BAILEY, C, Kentucky . 192 BRUNO MALINOWSKI, B, Holy Cross . 196 **The Company of the Company o	6 7 6 7 6 9 9
16 17 18 19 20 21 22 Dece 1 3 5 6 7 8 9	ERNIE PANNELL, T, Texas A&M. 144 BOB SAGGAU, B, Notre Dame . 157 HELGE PUKEMA, G, Minnesota . 166 BOB HAYES, E, Toledo . 177 JIM STRAUSBAUGH, B, Ohio State . 180 JOE BAILEY, C, Kentucky . 192 BRUNO MALINOWSKI, B, Holy Cross . 196 INDER 22, 1941	66 7 66 67 66 69 99
16 17 18 19 20 21 22 Decce 1 3 5 6 7 8 9 10 11	ERNIE PANNELL, T, Texas A&M. 144 BOB SAGGAU, B, Notre Dame . 157 HELGE PUKEMA, G, Minnesota . 166 BOB HAYES, E, Toledo . 177 JIM STRAUSBAUGH, B, Ohio State . 188 JOE BAILEY, C, Kentucky . 192 BRUNO MALINOWSKI, B, Holy Cross . 199 WINDER STANDER STANDER . 199 WINDER STANDER STANDER . 199 WINDER STANDER STANDER . 199 WINDER STANDER STANDER . 199 WINDER STANDER STANDER . 199 WINDER STANDER STANDER . 199 WINDER STANDER STANDER . 199 WINDER STANDER . 199	5 7 7 6 6 7 7 6 6 9 9 9 9 9 9 9 9 9 9 9 9
16 17 18 19 20 21 22 Decce 1 3 5 6 7 8 9 10 11 12	ERNIE PANNELL, T, Texas A&M. 144 BOB SAGGAU, B, Notre Dame . 157 HELGE PUKEMA, G, Minnesota . 166 BOB HAYES, E, Toledo . 177 JIM STRAUSBAUGH, B, Ohio State . 188 JOE BAILEY, C, Kentucky . 192 BRUNO MALINOWSKI, B, Holy Cross . 196 196 URBAN ODSON, T, Minnesota . 29 BILL GREEN, B, Iowa . 33 JOE KRIVONAK, G, South Carolina . 44 PRESTON JOHNSTON, B, Southern Methodist . 52 BOE ROGERS, E, Michigan . 66 NOAH LANGDALE, T, Alabama . 75 GENE FLICK, C, Minnesota . 38 TOM FARRIS, B, Wisconsin . 99 JIMMY RICHARDSON, B, Marquette . 106	66 7 66 7 66 7 7 66 7 7 8 9
16 17 18 19 20 21 22 Decce 1 3 5 6 7 8 9 10 11 12 12 12	ERNIE PANNELL, T, Texas A&M. 144 BOB SAGGAU, B, Notre Dame . 157 HELGE PUKEMA, G, Minnesota . 166 BOB HAYES, E, Toledo . 177 JIM STRAUSBAUGH, B, Ohio State . 180 JOE BAILEY, C, Kentucky . 192 BRUNO MALINOWSKI, B, Holy Cross . 196 INTERPRETABLE . 1942 URBAN ODSON, T, Minnesota . 9 RAY FRANKOWSKI, G, Washington . 9 BILL GREEN, B, Iowa . 33 JOE KRIVONAK, G, South Carolina . 45 PRESTON JOHNSTON, B, Southern Methodist . 55 UOR ARION JOHNSTON, B, Southern Methodist . 55 UOR MOCHAEL, T, Alabama . 75 NOAH LANGDALE, T, Alabama . 75 GENE FLICK, C, Minnesota . 38 TOM FARRIS, B, Wisconsin . 99 JIMMY RICHARDSON, B, Marquette . 105 BRUCE SMITH, B, Minnesota . 115	6 7 6 7 6 7 6 9 9 9 9 9
16 17 18 19 20 21 22 Decce 1 3 5 6 7 8 9 10 11 12 13 14	ERNIE PANNELL, T, Texas A&M. 144 BOB SAGGAU, B, Notre Dame . 157 HELGE PUKEMA, G, Minnesota . 166 BOB HAYES, E, Toledo . 177 JIM STRAUSBAUGH, B, Ohio State . 188 JOE BAILEY, C, Kentucky . 192 BRUNO MALINOWSKI, B, Holy Cross . 196 TURBAN ODSON, T, Minnesota . 9 RAY FRANKOWSKI, G, Washington . 24 BILL GREEN, B, Iowa . 33 JOE KRIVONAK, G, South Carolina . 44 PRESTON JOHNSTON, B, Southern Methodist . 55 JOE ROGERS, E, Michigan . 63 NOAH LANGDALE, T, Alabama . 77 GENE FLICK, C, Minnesota . 88 TOM FARRIS, B, Wisconsin . 99 JIMMY RICHARDSON, B, Marquette . 105 BRUCE SMITH, B, Minnesota . 125 BILL APPLEGATE, G, South Carolina . 125 BILL APPLEGATE, G, South Carolina . 125 BILL APPLEGATE, G, South Carolina . 125	66 77 66 77 66 79 14 19 19 19 19 19 19 19 19 19 19 19 19 19
16 17 18 19 20 21 22 Decce 1 3 5 6 6 7 8 9 10 11 12 13 14 15	ERNIE PANNELL, T, Texas A&M. 144 BOB SAGGAU, B, Notre Dame . 157 HELGE PUKEMA, G, Minnesota . 166 BOB HAYES, E, Toledo . 177 JIM STRAUSBAUGH, B, Ohio State . 188 JOE BAILEY, C, Kentucky . 192 BRUNO MALINOWSKI, B, Holy Cross . 199 BRUNO MALINOWSKI, B, Holy Cross . 199 URBAN ODSON, T, Minnesota . 29 BILL GREEN, B, Iowa . 36 JOE KRIVONAK, G, South Carolina . 44 PRESTON JOHNSTON, B, Southern Methodist . 55 JOE ROGERS, E, Michigan . 56 NOAH LANGDALE, T, Alabama . 77 GENE FLICK, C, Minnesota . 88 BONDA LANGDALE, T, Alabama . 78 GENE FLICK, C, Minnesota . 199 JIMMY RICHARDSON, B, Marquette . 105 BRUCE SMITH, B, Minnesota . 112 BRULCE SMITH, B, Minnesota . 112 JIM TRIMBLE, T, Indiana . 133	6 7 7 6 7 7 6 7 7 6 9 9 9 9 9 9 9 9 9 9
16 17 18 19 20 21 22 Decce 1 3 5 6 6 7 8 9 10 11 12 13 14 15 16	ERNIE PANNELL, T, Texas A&M. 144 BOB SAGGAU, B, Notre Dame . 157 HELGE PUKEMA, G, Minnesota . 166 BOB HAYES, E, Toledo . 177 JIM STRAUSBAUGH, B, Ohio State . 188 JOE BAILEY, C, Kentucky . 192 BRUNO MALINOWSKI, B, Holy Cross . 196 URBAN ODSON, T, Minnesota . 22 BILL GREEN, B, Iowa . 33 JOE KRIVONAK, G, South Carolina . 44 PRESTON JOHNSTON, B, Southern Methodist . 56 NOAH LANGDALE, T, Alabama . 75 GENE FLICK, C, Minnesota . 88 TOM FARRIS, B, Wisconsin . 93 JIMMY RICHARDSON, B, Marquette . 105 BRUCE SMITH, B, Minnesota . 115 BILL APPLEGATE, G, South Carolina . 125 JIM TRIMBLE, T, Indiana . 123 TOM KINKADE, B, Ohio State . 145	6 7 6 6 2 6 6 7 6 6 2 6 6 7 6 6 9 9 9 9 9 9 9 9 9 9 9 9 9 9 9
16 17 18 19 20 21 22 Decce 1 3 5 6 6 7 8 9 10 11 12 13 14 15 16 17	ERNIE PANNELL, T, Texas A&M. 144 BOB SAGGAU, B, Notre Dame . 157 HELGE PUKEMA, G, Minnesota . 166 BOB HAYES, E, Toledo . 177 JIM STRAUSBAUGH, B, Ohio State . 188 JOE BAILEY, C, Kentucky . 192 BRUNO MALINOWSKI, B, Holy Cross . 196 TOTAL CONTROL OF THE STREET CONTROL ON THE STREET CONTROL ON THE STREET CONTROL ON THE STREET CONTROL ON THE STREET CONTROL ON THE STREET CONTROL ON THE STREET CONTROL ON THE STREET CONTROL ON THE STREET CONTROL ON THE STREET CONTROL ON THE STREET CONTROL ON THE STREET CONTR	6 7 6 2 6 7 6 2 6 7 6 9 9 9 9 9 9 9 9 9 9 9 9 9 9 9 9 9
16 17 18 19 20 21 22 Decce 1 3 5 6 6 7 8 9 10 11 12 13 14 15 16 17 18	ERNIE PANNELL, T, Texas A&M. 144 BOB SAGGAU, B, Notre Dame . 157 HELGE PUKEMA, G, Minnesota . 166 BOB HAYES, E, Toledo . 177 JIM STRAUSBAUGH, B, Ohio State . 188 JOE BAILEY, C, Kentucky . 192 BRUNO MALINOWSKI, B, Holy Cross . 198 BRUNO MALINOWSKI, B, Holy Cross . 199 BRUNO MALINOWSKI, B, Holy Cross . 199 BRUNO MALINOWSKI, G, Washington . 22 BILL GREEN, B, Iowa . 36 JOE KRIVONAK, G, South Carolina . 44 PRESTON JOHNSTON, B, Southern Methodist . 55 JOE ROGERS, E, Michigan . 66 NOAH LANGDALE, T, Alabama . 77 GENE FLICK, C, Minnesota . 38 JIMMY RICHARDSON, B, Marquette . 105 BRUCE SMITH, B, Minnesota . 115 BRULC SMITH, B, Minnesota . 115 BRULC SMITH, B, Minnesota . 115 BRULC SMITH, B, Minnesota . 115 BRULC SMITH, B, Minnesota . 115 JIM TRIMBLE, T, Indiana . 135 TOM KINKADE, B, Ohio State . 145 BOB INGALLS, C, Michigan . 166 BOB INGALLS, C, Michigan . 166 BOB INGALLS, C, Michigan . 166	6 7 6 2 6 7 6 2 6 7 6 9 9 9 9 9 9 9 9 9 9 9 9 9 9 9 9 9
16 17 18 19 20 21 22 Decce 1 3 5 6 7 8 9 10 11 12 13 14 15 16 17 18 19	ERNIE PANNELL, T, Texas A&M. 144 BOB SAGGAU, B, Notre Dame . 157 HELGE PUKEMA, G, Minnesota . 166 BOB HAYES, E, Toledo . 177 JIM STRAUSBAUGH, B, Ohio State . 188 JOE BAILEY, C, Kentucky . 192 BRUNO MALINOWSKI, B, Holy Cross . 196 URBAN ODSON, T, Minnesota . 29 BILL GREEN, B, Iowa . 33 JOE KRIVONAK, G, South Carolina . 44 PRESTON JOHNSTON, B, Southern Methodist . 55 JOE ROGERS, E, Michigan . 66 NOAH LANGDALE, T, Alabama . 75 GENE FLICK, C, Minnesota . 88 TOM FARRIS, B, Wisconsin . 93 JIMMY RICHARDSON, B, Marquette . 105 BRUCE SMITH, B, Minnesota . 115 BILL APPLEGATE, G, South Carolina . 125 BILL APPLEGATE, G, South Carolina . 125 HILL APPLEGATE, G, South Carolina . 125 BILL APPLEGATE, G, South Carolina . 125 BILL APPLEGATE, G, South Carolina . 125 HILL APPLEGATE, G, South Carolina . 125 HILL APPLEGATE, G, South Carolina . 125 HILL APPLEGATE, G, South Carolina . 125 HILL APPLEGATE, G, South Carolina . 125 HILL APPLEGATE, G, South Carolina . 125 HILL APPLEGATE, G, South Carolina . 125 HILL APPLEGATE, G, South Carolina . 125 HILL APPLEGATE, G, South Carolina . 125 HILL APPLEGATE, G, South Carolina . 125 HILL APPLEGATE, G, South Carolina . 125 HILL APPLEGATE, G, South Carolina . 125 HILL APPLEGATE, G, South Carolina . 126 HILL APPLEGATE, G, South Carolina . 126 HILL APPLEGATE, G, South Carolina . 126 HILL APPLEGATE, G, South Carolina . 126 HILL APPLEGATE, G, South Carolina . 126 HILL APPLEGATE, G, South Carolina . 126 HILL APPLEGATE, G, South Carolina . 126 HILL APPLEGATE, G, South Carolina . 126 HILL APPLEGATE, G, South Carolina . 126 HILL APPLEGATE, G, South Carolina . 126 HILL APPLEGATE, G, South Carolina . 126 HILL APPLEGATE, G, South Carolina . 126 HILL APPLEGATE, G, South Carolina . 126 HILL APPLEGATE, G, South Carolina . 126 HILL APPLEGATE, G, South Carolina . 126 HILL APPLEGATE, G, South Carolina . 126 HILL APPLEGATE, G, SOUTH CAROLINA . 126 HILL APPLEGATE . 126 HILL APPLEGATE . 126 HILL APPLEGATE . 126 HILL APPLEGATE . 126 HILL APPLEGATE . 126 HILL APPLEGATE . 126 HILL APPLEGATE . 126 HILL APPLEGATE . 126 H	6 7 66 2 66 7 66
16 17 18 19 20 21 22 Decce 1 3 5 6 6 7 8 9 10 11 12 13 14 15 16 17 18 18 19 19 19 19 19 19 19 19 19 19 19 19 19	ERNIE PANNELL, T, Texas A&M. 144 BOB SAGGAU, B, Notre Dame . 157 HELGE PUKEMA, G, Minnesota . 166 BOB HAYES, E, Toledo . 177 JIM STRAUSBAUGH, B, Ohio State . 188 JOE BAILEY, C, Kentucky . 192 BRUNO MALINOWSKI, B, Holy Cross . 196 INDER 22, 1941	6 7 6 7 6 2 6 7 6 9 9 9 9 9 9 9 9 9 9 9 9 9 9 9 9 9
16 17 18 19 20 21 Decce 1 3 5 6 7 8 8 9 10 11 12 13 14 15 16 17 18 19 20 21	ERNIE PANNELL, T, Texas A&M. 144 BOB SAGGAU, B, Notre Dame . 157 HELGE PUKEMA, G, Minnesota . 166 BOB HAYES, E, Toledo . 177 JIM STRAUSBAUGH, B, Ohio State . 188 JOE BAILEY, C, Kentucky . 192 BRUNO MALINOWSKI, B, Holy Cross . 196 WINDER STANDER	6 7 6 6 2 6 6 7 6 6 2 6 6 6 6 6 6 6 6 6
16 17 18 19 20 21 22 Decce 1 3 5 6 6 7 8 9 10 11 12 13 14 15 16 17 18 18 19 19 19 19 19 19 19 19 19 19 19 19 19	ERNIE PANNELL, T, Texas A&M. 144 BOB SAGGAU, B, Notre Dame . 157 HELGE PUKEMA, G, Minnesota . 166 BOB HAYES, E, Toledo . 177 JIM STRAUSBAUGH, B, Ohio State . 188 JOE BAILEY, C, Kentucky . 192 BRUNO MALINOWSKI, B, Holy Cross . 196 INDER 22, 1941	6 7 6 6 2 6 6 7 6 6 2 6 6 6 6 6 6 6 6 6

ALL-TIME DRAFTS

	4042	16	HARRY PIEPER, C, California	16/
April	8, 1943			
		17	BOB KULA, B, Minnesota	
	DICK WILDUNG, T, Minnesota 8	18	FRANK HAZARD, G, Nebraska	
	IRV COMP, B, St. Benedict's 23	19	ED JEFFERS, T, Oklahoma State	
5	ROY McKAY, B, Texas	20	BILL PRENTICE, B, Santa Clara	
6	NICK SUSOEFF, E, Washington State	21	WARREN FULLER, E, Fordham	
7	KEN SNELLING, B, UCLA 58	22	FRED NEILSEN, T, St. Mary's (Calif.)	230
8	LESTER GATEWOOD, C, Baylor 68	23	BOB GILMORE, B, Washington	241
9	NORM VERRY, T, Southern California	24	LLOYD BAXTER, C, Southern Methodist 2	252
10	SOLON BARNETT, G, Baylor 88	25	NOLAN LUHN, E, Tulsa	
11	BOB FORTE, B, Arkansas 98	26	NESTOR BLANCO, G, Colorado Mines	
12	VAN DAVIS, E, Georgia	27	BILL CHESTNUT, B, Kansas	
13	TOM BROCK, C, Notre Dame	28		
			JIM THOMPSON, B, Washington State	
14	RALPH TATE, B, Oklahoma State	29	JIM EVANS, E, Idaho	
15	DON CARLSON, T, Denver	30	HAMILTON NICHOLS, G, Rice	
16	MIKE WELCH, B, Minnesota	31	PAUL PRIDAY, B, Ohio State	
17	RON THOMAS, G, Southern California158	32	BILLY JOE ALDRIDGE, B, Oklahoma State	330
18	JIM POWERS, T, St. Mary's (Calif.)168		4047	
19	HAROLD PRESCOTT, E, Hardin-Simmons 178	lonu	1946 Drafted	C+h
20	EDDIE FORREST, C, Santa Clara			
	LLOYD WASSERBACH, T, Wisconsin	1		
	MARK HOSKINS, B, Wisconsin		BOB NUSSBAUMER, B, Michigan	
	EARL BENNETT, G, Hardin-Simmons 218		ED CODY, B, Purdue	
	GEORGE ZELLICK, E, Oregon State	6	JOHN FERRARO, T, Southern California	.46
		7	ART RENNER, E, Michigan	.56
25	GENE BIERHAUS, E, Minnesota	8	BERT COLE, T, Oklahoma State	.66
26	GEORGE MAKRIS, G, Wisconsin	9	GRANT DARNELL, G, Texas A&M	.76
27		10	JOE McAFEE, B, Holy Cross	
28	BUD HASSE, E, Northwestern	11	STEVE CONROY, B, Holy Cross	
29	DICK THORNALLY, T, Wisconsin278		BILLY HILDEBRAND, E, Mississippi State	
30	BOB RAY, B, Wisconsin		TOM HAND, C, Iowa.	
31	BRUNEL CHRISTENSEN, T, California			
32	KEN ROSKIE, B, Southern California	14	GEORGE HILLS, G, Georgia Tech	
	, ,	15	JIM HOUGH, B, Clemson	
	1944		DEAN GAINES, T, Georgia Tech	
April	19, 1944 Drafted 6th	17	J.P. MILLER, G, Georgia	
1	MERV PREGULMAN, G, Michigan 7	18	BOYD MORSE, E, Arizona	166
3	TOM KUZMA, B, Michigan	19	JOE BRADFORD, C, Southern California	176
5	BILL McPARTLAND, T, St. Mary's (Calif.)	20	BILL DeROSA, B, Boston College	186
6	MICKEY McCARDLE, B, Southern California 49	21	RALPH GRANT, B, Bucknell	
7	JACK TRACY, E, Washington 60		HOWARD BROWN, G, Indiana	
8	ALEX AGASE, G, Illinois	23	ANDY KOSMAC, C, Louisiana State	
9	DON WHITMIRE, T, Alabama	24	MAURICE STACY, B, Washington	
	BOB KOCH, B, Oregon	25		
			CHICK DAVIDSON, T, Cornell	
11	VIRGIL JOHNSON, E, Arkansas	26	JOHN NORTON, B, Washington	246
11 12	VIRGIL JOHNSON, E, Arkansas 104 ROY GIUSTI, B, St. Mary's (Calif.) 115	26 27	JOHN NORTON, B, Washington	246 256
11 12 13	VIRGIL JOHNSON, E, Arkansas 104 ROY GIUSTI, B, St. Mary's (Calif.) 115 BILL BAUGHMAN, C, Alabama 126	26 27 28	JOHN NORTON, B, Washington	246 256 266
11 12 13 14	VIRGIL JOHNSON, E, Arkansas 104 ROY GIUSTI, B, St. Mary's (Galif.) 115 BILL BAUGHMAN, C, Alabama 126 DON GRIFFIN, B, Illinois 137	26 27 28 29	JOHN NORTON, B, Washington ED HOLTSINGER, B, Georgia Tech JOE CAMPBELL, E, Holy Cross FRANCIS SAUNDERS, T, Clemson.	246 256 266 276
11 12 13 14 15	VIRGIL JOHNSON, E, Arkansas 104 ROY GIUSTI, B, St. Mary's (Galif) 115 BILL BAUGHMAN, C, Alabama 126 DON GRIFFIN, B, Illinois 137 BERT GISSLER, E, Nebraska 148	26 27 28	JOHN NORTON, B, Washington ED HOLTSINGER, B, Georgia Tech JOE CAMPBELL, E, Holy Cross FRANCIS SAUNDERS, T, Clemson. AL SPARLIS, G, UCLA	246 256 266 276 286
11 12 13 14	VIRGIL JOHNSON, E, Arkansas 104 ROY GIUSTI, B, St. Mary's (Galif.) 115 BILL BAUGHMAN, C, Alabama 126 DON GRIFFIN, B, Illinois 137	26 27 28 29	JOHN NORTON, B, Washington ED HOLTSINGER, B, Georgia Tech JOE CAMPBELL, E, Holy Cross FRANCIS SAUNDERS, T, Clemson.	246 256 266 276 286
11 12 13 14 15	VIRGIL JOHNSON, E, Arkansas 104 ROY GIUSTI, B, St. Mary's (Galif) 115 BILL BAUGHMAN, C, Alabama 126 DON GRIFFIN, B, Illinois 137 BERT GISSLER, E, Nebraska 148	26 27 28 29 30 31	JOHN NORTON, B, Washington ED HOLTSINGER, B, Georgia Tech JOE CAMPBELL, E, Holy Cross FRANCIS SAUNDERS, T, Clemson. AL SPARLIS, G, UCLA	246 256 266 276 286 291
11 12 13 14 15 16 17	VIRGIL JOHNSON, E, Arkansas 104 ROY GIUSTI, B, St. Mary's (Calif.) 115 BILL BAUGHMAN, C, Alabama. 126 DON GRIFFIN, B, Illinois 137 BERT GISSLER, E, Nebraska 148 LOU SHELTON, B, Oregon State 159	26 27 28 29 30 31	JOHN NORTON, B, Washington ED HOLTSINGER, B, Georgia Tech JOE CAMPBELL, E, Holy Cross FRANCIS SAUNDERS, T, Clemson. AL SPARLIS, G, UCLA RALPH CLYMER, G, Purdue JOERVIN HENDERSON, C, Missouri	246 256 266 276 286 291
11 12 13 14 15 16 17	VIRGIL JOHNSON, E, Arkansas 104 ROY GIUSTI, B, St. Mary's (Galif.) 115 BILL BAUGHMAN, C, Alabama 126 DON GRIFFIN, B, Illinois 137 BERT GISSLER, E, Nebraska 148 LOU SHELTON, B, Oregon State 159 CHARLEY CUSICK, G, Colgate 170	26 27 28 29 30 31 32	JOHN NORTON, B, Washington. ED HOLTSINGER, B, Georgia Tech JOE CAMPBELL, E, Holy Cross FRANCIS SAUNDERS, T, Clemson. AL SPARLIS, G, UCLA RALPH CLYMER, G, Purdue JOERVIN HENDERSON, C, Missouri	246 256 266 276 286 291 296
11 12 13 14 15 16 17 18	VIRGIL JOHNSON, E, Arkansas 104 ROY GIUSTI, B, St. Mary's (Calif) 115 BILL BAUGHMAN, C, Alabama. 126 DON GRIFFIN, B, Illinois 137 BERT GISSLER, E, Nebraska 148 LOU SHELTON, B, Oregon State 159 CHARLEY CUSICK, G, Colgate 170 HUGH COX, B, North Carolina 181 KERMIT DAVIS, E, Mississippi State 192	26 27 28 29 30 31 32	JOHN NORTON, B, Washington. ED HOLTSINGER, B, Georgia Tech JOE CAMPBELL, E, Holy Cross FRANCIS SAUNDERS, T, Clemson. AL SPARLIS, G, UCLA RALPH CLYMER, G, Purdue JOERVIN HENDERSON, C, Missouri 1947 The mber 16, 1946 Drafted alternately 5th-7th-	246 256 266 276 286 291 296
11 12 13 14 15 16 17 18 19 20	VIRGIL JOHNSON, E, Arkansas 104 ROY GIUSTI, B, St. Mary's (Galif.) 115 BILL BAUGHMAN, C, Alabama 126 DON GRIFFIN, B, Illinois 137 BERT GISSLER, E, Nebraska 148 LOU SHELTON, B, Oregon State 159 CHARLEY CUSICK, G, Colgate 170 HUGH COX, B, North Carolina 181 KERMIT DAVIS, E, Mississippi State 192 BOB JOHNSON, C, Purdue 203	26 27 28 29 30 31 32	JOHN NORTON, B, Washington. ED HOLTSINGER, B, Georgia Tech JOE CAMPBELL, E, Holy Cross FRANCIS SAUNDERS, T, Clemson. AL SPARLIS, G, UCLA RALPH CLYMER, G, Purdue JOERVIN HENDERSON, C, Missouri 1947 Ember 16, 1946 ERNIE CASE, B, UCLA	246 256 266 276 286 291 296
11 12 13 14 15 16 17 18	VIRGIL JOHNSON, E, Arkansas 104 ROY GIUSTI, B, St. Mary's (Galif.) 115 BILL BAUGHMAN, C, Alabama. 126 DON GRIFFIN, B, Illinois 137 BERT GISSLER, E, Nebraska 148 LOU SHELTON, B, Oregon State 159 CHARLEY CUSICK, G, Colgate 170 HUGH COX, B, North Carolina 181 KERMIT DAVIS, E, Mississippi State 192 BOB JOHNSON, C, Purdue 203 JIM COX, T, Stanford 214	26 27 28 29 30 31 32 Decce 1 3	JOHN NORTON, B, Washington. ED HOLTSINGER, B, Georgia Tech JOE CAMPBELL, E, Holy Cross FRANCIS SAUNDERS, T, Clemson. AL SPARLIS, G, UCLA RALPH CLYWER, G, Purdue JOERVIN HENDERSON, C, Missouri 1947 Ember 16, 1946 ERNIE CASE, B, UCLA BURR BALDWIN, E, UCLA.	246 256 266 276 286 291 296 -6th 6
11 12 13 14 15 16 17 18 19 20 21 22	VIRGIL JOHNSON, E, Arkansas 104 ROY GIUSTI, B, St. Mary's (Galif.) 115 BILL BAUGHMAN, C, Alabama. 126 DON GRIFFIN, B, Illinois 137 BERT GISSLER, E, Nebraska 148 LOU SHELTON, B, Oregon State 159 CHARLEY CUSICK, G, Colgate 170 HUGH COX, B, North Carolina 181 KERMIT DAVIS, E, Mississippi State 192 BOB JOHNSON, E, Wississippi State 203 JIM COX, T, Stanford 214 CLIFF ANDERSON, E, Minnesota 225	26 27 28 29 30 31 32 Decce 1 3 5	JOHN NORTON, B, Washington. ED HOLTSINGER, B, Georgia Tech JOE CAMPBELL, E, Holy Cross FRANCIS SAUNDERS, T, Clemson. AL SPARLIS, G, UCLA RALPH CLYMER, G, Purdue JOERVIN HENDERSON, C, Missouri 1947 Ember 16, 1946 ERNIE CASE, B, UCLA ERNIE CASE, B, UCLA BURD BALDWIN, E, UCLA PAUL (BUDDY) BURRIS, G, Oklahoma	246 256 266 276 286 291 296 -6th 6 20
11 12 13 14 15 16 17 18 19 20 21 22 23	VIRGIL JOHNSON, E, Arkansas 104 ROY GIUSTI, B, St. Mary's (Calif) 115 BILL BAUGHMAN, C, Alabama. 126 DON GRIFFIN, B, Illinois 137 BERT GISSLER, E, Nebraska 148 LOU SHELTON, B, Oregon State 159 CHARLEY CUSICK, G, Colgate 170 HUGH COX, B, North Carolina 181 KERMIT DAVIS, E, Mississippi State 192 BOB JOHNSON, C, Purdue 203 JUN COX, T, Stanford 214 CLIFF ANDERSON, E, Minnesota 225 JOHN PERRY, B, Duke 236	26 27 28 29 30 31 32 Decce 1 3 5	JOHN NORTON, B, Washington ED HOLTSINGER, B, Georgia Tech JOE CAMPBELL, E, Holy Cross FRANCIS SAUNDERS, T, Clemson. AL SPARLIS, G, UCLA RALPH CLYMER, G, Purdue JOERVIN HENDERSON, C, Missouri 1947 Ember 16, 1946 Drafted alternately 5th-7th- ERNIE CASE, B, UCLA BURR BALDWIN, E, UCLA PAUL (BUDDY) BURRIS, G, Oklahoma GENE WILSON, E, Southern Methodist.	246 256 266 276 286 291 296 -6th 6 . 20 31
11 12 13 14 15 16 17 18 19 20 21 22 23 24	VIRGIL JOHNSON, E, Arkansas 104 ROY GIUSTI, B, St. Mary's (Galif.) 115 BILL BAUGHMAN, C, Alabama 126 DON GRIFFIN, B, Illinois 137 BERT GISSLER, E, Nebraska 148 LOU SHELTON, B, Oregon State 159 CHARLEY CUSICK, G, Colgate 170 HUGH COX, B, North Carolina 181 KERMIT DAVIS, E, Mississippi State 192 BOB JOHNSON, C, Purdue 203 JIM COX, T, Stanford 214 CLIFF ANDERSON, E, Minnesota 225 JOHN PERRY, B, Duke 236 PETE DeMARIA, G, Purdue 247	26 27 28 29 30 31 32 Dece 1 3 5 6	JOHN NORTON, B, Washington. ED HOLTSINGER, B, Georgia Tech JOE CAMPBELL, E, Holy Cross FRANCIS SAUNDERS, T, Clemson. AL SPARLIS, G, UCLA. RALPH CLYMER, G, Purdue JOERVIN HENDERSON, C, Missouri 1947 Ember 16, 1946 ERNIE CASE, B, UCLA. BURR BALDWIN, E, UCLA. PAUL (BUDDY) BURRIS, G, Oklahoma GENE WILSON, E, Southern Methodist DICK CONNERS, B, Northwestern	246 256 266 276 286 291 296 -6th 6 . 20 31 40 52
11 12 13 14 15 16 17 18 19 20 21 22 23 24 25	VIRGIL JOHNSON, E, Arkansas 104 ROY GUISTI, B, St. Mary's (Galif.) 115 BILL BAUGHMAN, C, Alabama. 126 DON GRIFFIN, B, Illinois 137 BERT GISSLER, E, Nebraska 148 LOU SHELTON, B, Oregon State 159 CHARLEY CUSICK, G, Colgate 170 HUGH COX, B, North Carolina 181 KERMIT DAVIS, E, Mississippi State 192 BOB JOHNSON, C, Purdue 203 JIM COX, T, Stanford 214 CLIFF ANDERSON, E, Minnesota 225 JOHN PERRY, B, Duke 236 PETE DEMARIA, G, Purdue 247 LEN LISS, T, Marquette 258	26 27 28 29 30 31 32 Decce 1 3 5 6 7	JOHN NORTON, B, Washington. ED HOLTSINGER, B, Georgia Tech JOE CAMPBELL, E, Holy Cross FRANCIS SAUNDERS, T, Clemson. AL SPARLIS, G, UCLA RALPH CLYMER, G, Purdue JOERVIN HENDERSON, C, Missouri 1947 Imber 16, 1946 ERNIE CASE, B, UCLA BURB BALDWIN, E, UCLA PAUL (BUDDY) BURRIS, G, Oklahoma GENE WILSON, E, Southern Methodist DICK CONNERS, B, Northwestern MONTE MONCRIEF, T, Texas A&M	246 256 266 276 286 291 296 -6th 6 .20 31 40 52
11 12 13 14 15 16 17 18 19 20 21 22 23 24 25 26	VIRGIL JOHNSON, E, Arkansas 104 ROY GIUSTI, B, St. Mary's (Galif.) 115 BILL BAUGHMAN, C, Alabama. 126 DON GRIFFIN, B, Illinois 137 BERT GISSLER, E, Nebraska 148 LOU SHELTON, B, Oregon State 159 CHARLEY CUSICK, G, Colgate 170 HUGH COX, B, North Carolina 181 KERMIT DAVIS, E, Mississippi State 192 BOB JOHNSON, C, Purdue 203 JIM COX, T, Stanford 214 CLIFF ANDERSON, E, Minnesota 225 JOHN PERRY, B, Duke 236 PETE DEMARIA, G, Purdue 247 LEN LISS, T, Marquette 258 RAY JORDAN, B, North Carolina 269	26 27 28 29 30 31 32 Dece 1 3 5 6	JOHN NORTON, B, Washington. ED HOLTSINGER, B, Georgia Tech JOE CAMPBELL, E, Holy Cross FRANCIS SAUNDERS, T, Clemson. AL SPARLIS, G, UCLA RALPH CLYMER, G, Purdue JOERVIN HENDERSON, C, Missouri 1947 mber 16, 1946 ERNIE CASE, B, UCLA BURB BALDWIN, E, UCLA PAUL (BUDDY) BURRIS, G, Oklahoma GENE WILSON, E, Southern Methodist DICK CONNERS, B, NORTHWestern MONTE MONCRIEF, T, Texas A&M	246 256 266 276 286 291 296 -6th 6 .20 31 40 52
11 12 13 14 15 16 17 18 19 20 21 22 23 24 25 26 27	VIRGIL JOHNSON, E, Arkansas 104 ROY GIUSTI, B, St. Mary's (Galif.) 115 BILL BAUGHMAN, C, Alabama 126 DON GRIFFIN, B, Illinois 137 BERT GISSLER, E, Nebraska 148 LOU SHELTON, B, Oregon State 159 CHARLEY CUSICK, G, Colgate 170 HUGH COX, B, North Carolina 181 KERMIT DAVIS, E, Mississippi State 192 BOB JOHNSON, C, Purdue 203 JIM COX, T, Stanford 214 CLIFF ANDERSON, E, Minnesota 225 JOHN PERRY, B, Duke 236 PETE DeMARIA, G, Purdue 247 LEN LISS, T, Marquette 258 RAY JORDAN, B, North Carolina 280 AL GRUBAUGH, T, Nebraska 280	26 27 28 29 30 31 32 Decce 1 3 5 6 7	JOHN NORTON, B, Washington. ED HOLTSINGER, B, Georgia Tech JOE CAMPBELL, E, Holy Cross FRANCIS SAUNDERS, T, Clemson. AL SPARLIS, G, UCLA RALPH CLYMER, G, Purdue JOERVIN HENDERSON, C, Missouri 1947 Imber 16, 1946 ERNIE CASE, B, UCLA BURB BALDWIN, E, UCLA PAUL (BUDDY) BURRIS, G, Oklahoma GENE WILSON, E, Southern Methodist DICK CONNERS, B, Northwestern MONTE MONCRIEF, T, Texas A&M	246 256 266 276 286 291 296 -6th 6 20 31 40 52 62 72
11 12 13 14 15 16 17 18 19 20 21 22 23 24 25 26 27 28	VIRGIL JOHNSON, E, Arkansas 104 ROY GIUSTI, B, St. Mary's (Galif.) 115 BILL BAUGHMAN, C, Alabama. 126 DON GRIFFIN, B, Illinois 137 BERT GISSLER, E, Nebraska 148 LOU SHELTON, B, Oregon State 159 CHARLEY CUSICK, G, Colgate 170 HUGH COX, B, North Carolina 181 KERMIT DAVIS, E, Mississippi State 192 BOB JOHNSON, C, Purdue 203 JIM COX, T, Stanford 214 CLIFF ANDERSON, E, Minnesota 225 JOHN PERRY, B, Duke 236 PETE DEMARIA, G, Purdue 247 LEN LISS, T, Marquette 258 RAY JORDAN, B, North Carolina 269 AL GRUBAUGH, T, Nebraska 280 A.B. HOWARD, E, Mississippi State 291	26 27 28 29 30 31 32 Decce 1 3 5 6 7	JOHN NORTON, B, Washington ED HOLTSINGER, B, Georgia Tech JOE CAMPBELL, E, Holy Cross FRANCIS SAUNDERS, T, Clemson. AL SPARLIS, G, UCLA RALPH CLYMER, G, Purdue JOERVIN HENDERSON, C, Missouri 1947 EMBER 16, 1946 Torafted alternately 5th-7th- ERNIE CASE, B, UCLA BURR BALDWIN, E, UCLA PAUL (BUDDY) BURRIS, G, Oklahoma GENE WILSON, E, Southern Methodist DICK CONNERS, B, Northwestern MONTE MONCRIEF, T, Texas A&M BOB MCDUGAL, B, Miami (Fla.). BOB KELLY, B, Notre Dame.	246 256 266 276 286 291 296 -6th 6 .20 31 40 52 72 81
11 12 13 14 15 16 17 18 19 20 21 22 23 24 25 26 27 28 29	VIRGIL JOHNSON, E, Arkansas 104 ROY GUISTI, B, St. Mary's (Galif.) 115 BILL BAUGHMAN, C, Alabama. 126 DON GRIFFIN, B, Illinois 137 BERT GISSLER, E, Nebraska 148 LOU SHELTON, B, Oregon State 159 CHARLEY CUSICK, G, Colgate 170 HUGH COX, B, North Carolina 181 KERMIT DAVIS, E, Mississippi State 192 BOB JOHNSON, C, Purdue 203 JIM COX, T, Stanford 214 CLIFF ANDERSON, E, Minnesota 225 JOHN PERRY, B, Duke 236 PETE DEMARIA, G, Purdue 247 LEN LISS, T, Marquette 258 RAY JORDAN, B, North Carolina 269 AL GRUBAUGH, T, Nebraska 280 AB, HOWARD, E, Mississippi State 291 PAUL PALDINO, G, Arkansas 302	26 27 28 29 30 31 32 Decce 1 3 5 6 7 7 8 9	JOHN NORTON, B, Washington. ED HOLTSINGER, B, Georgia Tech JOE CAMPBELL, E, Holy Cross FRANCIS SAUNDERS, T, Clemson. AL SPARLIS, G, UCLA RALPH CLYMER, G, Purdue JOERVIN HENDERSON, C, Missouri 1947 The Total Case, B, UCLA BURB BALDWIN, E, UCLA BURB BALDWIN, E, UCLA PAUL (BUDDY) BURRIS, G, Oklahoma GENE WILSON, E, Southern Methodist DICK CONNERS, B, NOTHWestern MONTE MONCRIEF, T, Texas A&M BOB MCDOUGAL, B, Miamii (Fla.) BOB KELLY, B, Notre Dame. TOM MOULTON, C, Oklahoma State	246 256 266 276 286 291 296 -6th 6 20 52 62 72 81 92
11 12 13 14 15 16 17 18 19 20 21 22 23 24 25 26 27 28 29 30	VIRGIL JOHNSON, E, Arkansas 104 ROY GIUSTI, B, St. Mary's (Galif.) 115 BILL BAUGHMAN, C, Alabama 126 DON GRIFFIN, B, Illinois 137 BERT GISSLER, E, Nebraska 148 LOU SHELTON, B, Oregon State 159 CHARLEY CUSICK, G, Colgate 170 HUGH COX, B, North Carolina 181 KERMIT DAVIS, E, Mississippi State 192 BOB JOHNSON, C, Purdue 203 JIM COX, T, Stanford 214 CLIFF ANDERSON, E, Minnesota 225 JOHN PERRY, B, Duke 236 PETE DEMARIA, G, Purdue 247 LEN LISS, T, Marquette 258 RAY JORDAN, B, North Carolina 269 AL GRUBAUGH, T, Nebraska 280 A.B. HOWARD, E, Mississippi State 291 PAUL PALDINO, G, Arkansas 302 BOB BUTCHOFSKY, B, Texas A&M 313	26 27 28 29 30 31 32 Dece 1 3 5 6 7 8 8 9 9 10	JOHN NORTON, B, Washington. ED HOLTSINGER, B, Georgia Tech JOE CAMPBELL, E, Holy Cross FRANCIS SAUNDERS, T, Clemson. AL SPARLIS, G, UCLA RALPH CLYMER, G, Purdue JOERVIN HENDERSON, C, Missouri 1947 Ember 16, 1946 ERNIE CASE, B, UCLA PAUL (BUDDY) BURRIS, G, Oklahoma GENE WILSON, E, Southern Methodist DICK CONNERS, B, Northwestern MONTE MONCRIEF, T, Texas A&M BOB McDOUGAL, B, Miami (Fla.). BOB KELLY, B, Notre Dame. TOM MOULTON, C, Oklahoma State GEORGE HILLS, G, Georgia Tech.	246 256 266 276 286 291 296 -6th 6 20 31 40 52 62 72 81 92
11 12 13 14 15 16 17 18 19 20 21 22 23 24 25 26 27 28 29 30 31	VIRGIL JOHNSON, E, Arkansas 104 ROY GIUSTI, B, St. Mary's (Galif.) 115 BILL BAUGHMAN, C, Alabama 126 DON GRIFFIN, B, Illinois 137 BERT GISSLER, E, Nebraska 148 LOU SHELTON, B, Oregon State 159 CHARLEY CUSICK, G, Colgate 170 HUGH COX, B, North Carolina 181 KERMIT DAVIS, E, Mississippi State 192 BOB JOHNSON, C, Purdue 203 JIM COX, T, Stanford 214 CLIFF ANDERSON, E, Minnesota 225 JOHN PERRY, B, Duke 236 PETE DEMARIA, G, Purdue 247 LEN LISS, T, Marquette 258 RAY JORDAN, B, North Carolina 269 ALG GUBAUGH, T, Nebraska 280 A.B. HOWARD, E, Mississippi State 291 PAUL PALDINO, G, Arkansas 302 BOB BUTCHOFSKY, B, Texas A&M 313 RUSS DEAL, G, Indiana 319	26 27 28 29 30 31 32 Decce 7 8 9 10 11 12 13	JOHN NORTON, B, Washington ED HOLTSINGER, B, Georgia Tech JOE CAMPBELL, E, Holy Cross FRANCIS SAUNDERS, T, Clemson. AL SPARLIS, G, UCLA RALPH CLYMER, G, PUrdue JOERVIN HENDERSON, C, Missouri 1947 Ember 16, 1946 Trafted alternately 5th-7th- ERNIE CASE, B, UCLA BURR BALDWIN, E, UCLA. PAUL (BUDDY) BURRIS, G, Oklahoma GENE WILSON, E, Southern Methodist DICK CONNERS, B, Northwestern MONTE MONCRIEF, T, Texas A&M BOB MCDOUGAL, B, Miami (Fla.). BOB KELLY, B, Notre Dame. TOM MOULTON, C, Oklahoma State GEORGE HILLS, G, Georgia Tech. BOB SKOGLUND, E, Notre Dame.	246 256 266 276 286 291 296 -6th 6 20 31 40 52 62 72 81 92 100 111
11 12 13 14 15 16 17 18 19 20 21 22 23 24 25 26 27 28 29 30 31	VIRGIL JOHNSON, E, Arkansas 104 ROY GIUSTI, B, St. Mary's (Galif.) 115 BILL BAUGHMAN, C, Alabama 126 DON GRIFFIN, B, Illinois 137 BERT GISSLER, E, Nebraska 148 LOU SHELTON, B, Oregon State 159 CHARLEY CUSICK, G, Colgate 170 HUGH COX, B, North Carolina 181 KERMIT DAVIS, E, Mississippi State 192 BOB JOHNSON, C, Purdue 203 JIM COX, T, Stanford 214 CLIFF ANDERSON, E, Minnesota 225 JOHN PERRY, B, Duke 236 PETE DEMARIA, G, Purdue 247 LEN LISS, T, Marquette 258 RAY JORDAN, B, North Carolina 269 AL GRUBAUGH, T, Nebraska 280 A.B. HOWARD, E, Mississippi State 291 PAUL PALDINO, G, Arkansas 302 BOB BUTCHOFSKY, B, Texas A&M 313	26 27 28 29 30 31 32 Decce 1 3 5 6 7 8 9 10 11 12 12 13	JOHN NORTON, B, Washington. ED HOLTSINGER, B, Georgia Tech JOE CAMPBELL, E, Holy Cross FRANCIS SAUNDERS, T, Clemson. AL SPARLIS, G, UCLA RALPH CLYWER, G, Purdue JOERVIN HENDERSON, C, Missouri 1947 The Total Case, B, UCLA BURB BALDWIN, E, UCLA PAUL (BUDDY) BURRIS, G, Oklahoma GENE WILSON, E, Southern Methodist DICK CONNERS, B, Northwestern MONTE MONCRIEF, T, Texas A&M BOB MCDOUGAL, B, Miami (Fla.) BOB KELLY, B, Notre Dame TOM MOULTON, C, Oklahoma State GEORGE HILLS, G, Georgia Tech. BOB SCBLY, B, C, Notre Dame JACK MITCHELL, B, Oklahoma	246 256 266 276 286 291 296 -6th 6 20 31 40 52 81 92 100 111 122
11 12 13 14 15 16 17 18 19 20 21 22 23 24 25 26 27 28 29 30 31	VIRGIL JOHNSON, E, Arkansas 104 ROY GIUSTI, B, St. Mary's (Galif.) 115 BILL BAUGHMAN, C, Alabama 126 DON GRIFFIN, B, Illinois 137 BERT GISSLER, E, Nebraska 148 LOU SHELTON, B, Oregon State 159 CHARLEY CUSICK, G, Colgate 170 HUGH COX, B, North Carolina 181 KERMIT DAVIS, E, Mississippi State 192 BOB JOHNSON, C, Purdue 203 JIM COX, T, Stanford 214 CLIFF ANDERSON, E, Minnesota 225 JOHN PERRY, B, Duke 236 PETE DeMARIA, G, Purdue 247 LEN LISS, T, Marquette 258 RAY JORDAN, B, North Carolina 269 AL GRUBAUGH, T, Nebraska 280 A.B. HOWARD, E, Mississippi State 291 PAUL PALDINO, G, Arkansas 302 BOB BUTCHOFSKY, B, Texas A&M 313 RUSS DEAL, G, Indiana 319 ABEL GONZALEZ, B, Southern Methodist 325	Decce 1 3 3 5 5 6 6 7 7 8 8 9 10 11 12 13 14 15	JOHN NORTON, B, Washington. ED HOLTSINGER, B, Georgia Tech JOE CAMPBELL, E, Holy Cross FRANCIS SAUNDERS, T, Clemson. AL SPARLIS, G, UCLA RALPH CLYMER, G, Purdue JOERVIN HENDERSON, C, Missouri 1947 TIMBER 16, 1946 ERNIE CASE, B, UCLA PAUL (BUDDY) BURRIS, G, Oklahoma GENE WILSON, E, Southern Methodist DICK CONNERS, B, Northwestern MONTE MONCRIEF, T, Texas A&M BOB McDOUGAL, B, Miami (Fla.). BOB KELLY, B, Notre Dame TOM MOULTON, C, Oklahoma State GEORGE HILLS, G, Georgia Tech. BOB SKOGLUND, E, Notre Dame JACK MITCHELL, B, Oklahoma DENVER CRAWFORD, T, Tennessee	246 256 266 276 286 291 296 -6th 6 20 31 40 52 62 72 81 92 100 111 112 130
11 12 13 14 15 16 17 18 19 20 21 22 23 24 25 26 27 28 29 30 31 32	VIRGIL JOHNSON, E, Arkansas 104 ROY GUISTI, B, St. Mary's (Galif.) 115 BILL BAUGHMAN, C, Alabama. 126 DON GRIFFIN, B, Illinois 137 BERT GISSLER, E, Nebraska 148 LOU SHELTON, B, Oregon State 159 CHARLEY CUSICK, G, Colgate 170 HUGH COX, B, North Carolina 181 KERMIT DAVIS, E, Mississippi State 192 BOB JOHNSON, C, Purdue 203 JIM COX, T, Stanford 214 CLIFF ANDERSON, E, Minnesota 225 JOHN PERRY, B, Duke 236 PETE DEMARIA, G, Purdue 247 LEN LISS, T, Marquette 258 RAY JORDAN, B, North Carolina 269 AL GRUBAUGH, T, Nebraska 280 A.B. HOWARD, E, Mississippi State 291 PAUL PALDINO, G, Arkansas 302 BOB BUTCHOFSKY, B, Texas A&M 313 RUSS DEAL, G, Indiana 319 ABEL GONZALEZ, B, Southern Methodist 325	Decct 1 3 5 6 7 7 8 8 9 10 11 12 13 14 15 16	JOHN NORTON, B, Washington ED HOLTSINGER, B, Georgia Tech JOE CAMPBELL, E, Holy Cross FRANCIS SAUNDERS, T, Clemson. AL SPARLIS, G, UCLA RALPH CLYMER, G, Purdue JOERVIN HENDERSON, C, Missouri 1947 Ember 16, 1946 Drafted alternately 5th-7th- ERNIE CASE, B, UCLA PAUL (BUDDY) BURRIS, G, Oklahoma GENE WILSON, E, Southern Methodist DICK CONNERS, B, Northwestern MONTE MONCRIEF, T, Faxas A&M BOB McDOUGAL, B, Miami (Fla.). BOB KELLY, B, Notre Dame. TOM MOULTON, C, Oklahoma State GEORGE HILLS, G, Georgia Tech. BOB SKOGLUND, E, Notre Dame. JACK MITCHELL, B, Oklahoma DENVER CRAWFORD, T, Tennessee JIM CALLANAN, E, Southern California.	246 256 266 276 286 291 296 -6th 6 .20 31 40 52 72 81 92 1100 1111 122 130
11 12 13 14 15 16 17 18 19 20 21 22 23 24 25 26 27 28 29 30 31 32	VIRGIL JOHNSON, E, Arkansas 104 ROY GIUSTI, B, St. Mary's (Galif.) 115 BILL BAUGHMAN, C, Alabama 126 DON GRIFFIN, B, Illinois 137 BERT GISSLER, E, Nebraska 148 LOU SHELTON, B, Oregon State 159 CHARLEY CUSICK, G, Colgate 170 HUGH COX, B, North Carolina 181 KERMIT DAVIS, E, Mississippi State 192 BOB JOHNSON, C, Purdue 203 JIM COX, T, Stanford 214 CLIFF ANDERSON, E, Minnesota 225 JOHN PERRY, B, Duke 236 PETE DeMARIA, G, Purdue 247 LEN LISS, T, Marquette 258 RAY JORDAN, B, North Carolina 269 AL GRUBAUGH, T, Nebraska 280 A.B. HOWARD, E, Mississippi State 291 PAUL PALDINO, G, Arkansas 302 BOB BUTCHOFSKY, B, Texas A&M 313 RUSS DEAL, G, Indiana 319 ABEL GONZALEZ, B, Southern Methodist 325	26 27 28 30 31 32 Decce 3 5 6 6 7 7 8 9 10 11 12 12 13 14 4 15 16 17 7 16 17 17 18 18 18 18 18 18 18 18 18 18 18 18 18	JOHN NORTON, B, Washington. ED HOLTSINGER, B, Georgia Tech JOE CAMPBELL, E, Holy Cross FRANCIS SAUNDERS, T, Clemson. AL SPARLIS, G, UCLA RALPH CLYWER, G, Purdue JOERVIN HENDERSON, C, Missouri 1947 The Bernie Case, B, UCLA BURB BALDWIN, E, UCLA PAUL (BUDDY) BURRIS, G, Oklahoma GENE WILSON, E, Southern Methodist DICK CONNERS, B, Northwestern MONTE MONCRIEF, T, Texas A&M BOB MCDOUGAL, B, Miami (Fla.). BOB KELLY, B, Notre Dame. TOM MOULTON, C, Oklahoma State GEORGE HILLS, G, Georgia Tech. BOB SKOGLUND, E, Notre Dame JACK MITCHELL, B, Oklahoma DENVER CRAWFORD, T, Tennessee JIM CALLANAN, E, Southern California. TED SCALUSSI, B, Ripon	246 256 266 276 286 291 296 -6th 6 20 52 62 72 81 92 100 111 112 130 141 151
11 12 13 14 15 16 17 18 19 20 21 22 23 24 25 26 27 28 29 30 31 32 April 1	VIRGIL JOHNSON, E, Arkansas 104 ROY GIUSTI, B, St. Mary's (Galif.) 115 BILL BAUGHMAN, C, Alabama 126 DON GRIFFIN, B, Illinois 137 BERT GISSLER, E, Nebraska 148 LOU SHELTON, B, Oregon State 159 CHARLEY CUSICK, G, Colgate 170 HUGH COX, B, North Carolina 181 KERMIT DAVIS, E, Mississippi State 192 BOB JOHNSON, C, Purdue 203 JIM COX, T, Stanford 214 CLIFF ANDERSON, E, Minnesota 225 JOHN PERRY, B, Duke 236 PETE DeMARIA, G, Purdue 247 LEN LISS, T, Marquette 258 RAY JORDAN, B, North Carolina 269 AL GRUBAUGH, T, Nebraska 280 A.B. HOWARD, E, Mississippi State 291 PAUL PALDINO, G, Arkansas 302 BOB BUTCHOFSKY, B, Texas A&M 313 RUSS DEAL, G, Indiana 319 ABEL GONZALEZ, B, Southern Methodist 325 **1945 **Drafted 11th WALT SCHLINKMAN, B, Texas Tech 11	Dece 277 288 30 31 32 Dece 1 1 3 5 6 6 7 7 8 8 9 10 11 11 12 13 14 15 16 16 16 16 17 18 18 18 18 18 18 18 18 18 18 18 18 18	JOHN NORTON, B, Washington. ED HOLTSINGER, B, Georgia Tech JOE CAMPBELL, E, Holy Cross FRANCIS SAUNDERS, T, Clemson. AL SPARLIS, G, UCLA RALPH CLYMER, G, Purdue JOERVIN HENDERSON, C, Missouri 1947 The Drafted alternately 5th-7th- ERNIE CASE, B, UCLA PAUL (BUDDY) BURRIS, G, Oklahoma GENE WILSON, E, Southern Methodist DICK CONNERS, B, Northwestern MONTE MONCRIEF, T, Texas A&M BOB McDOUGAL, B, Miami (Fla.). BOB KELLY, B, Notre Dame JOK MITCHELL, B, Oklahoma DENVER CRAWFORD, T, Tennessee JIM CALLANAN, E, Southern California TED SCALISSI, B, Ripon JIM GOODMAN, T, Indiana	246 256 266 276 286 291 296 -6th 6 .20 31 40 52 62 72 81 92 100 111 112 130 141 151 160
11 12 13 14 15 16 17 18 19 20 21 22 23 24 25 26 27 28 29 30 31 32 April 1	VIRGIL JOHNSON, E, Arkansas 104 ROY GUISTI, B, St. Mary's (Galif.) 115 BILL BAUGHMAN, C, Alabama. 126 DON GRIFFIN, B, Illinois 137 BERT GISSLER, E, Nebraska 148 LOU SHELTON, B, Oregon State 159 CHARLEY CUSICK, G, Colgate 170 HUGH COX, B, North Carolina 181 KERMIT DAVIS, E, Mississippi State 192 BOB JOHNSON, C, Purdue 203 JIM COX, T, Stanford 214 CLIFF ANDERSON, E, Minnesota 225 JOHN PERRY, B, Duke 236 PETE DEMARIA, G, Purdue 247 LEN LISS, T, Marquette 258 RAY JORDAN, B, North Carolina 269 ALG GRUBAUGH, T, Nebraska 280 A.B. HOWARD, E, Mississippi State 291 PAUL PALDINO, G, Arkansas 302 BOB BUTCHOFSKY, B, Texas A&M 313 RUSS DEAL, G, Indiana 319 ABEL GONZALEZ, B, Southern Methodist 325 1945 WALT SCHLINKMAN, B, Texas Tech 11 CLYDE GOODNIGHT, E, Tulsa 27	26 27 28 30 31 32 Decca 1 3 3 5 5 6 7 8 8 9 10 11 12 13 14 15 16 6 17 18 19 19	JOHN NORTON, B, Washington. ED HOLTSINGER, B, Georgia Tech JOE CAMPBELL, E, Holy Cross FRANCIS SAUNDERS, T, Clemson. AL SPARLIS, G, UCLA RALPH CLYMER, G, Purdue JOERVIN HENDERSON, C, Missouri 1947 BIDER 16, 1946 TOTALE AND TOT	246 256 266 276 286 291 296 -6th 6 20 31 40 52 62 72 81 92 1100 1111 1151 1160 1172
11 12 13 14 15 16 17 18 19 20 21 22 23 24 25 26 27 28 29 30 31 32 April 1 3 2	VIRGIL JOHNSON, E, Arkansas 104 ROY GIUSTI, B, St. Mary's (Galif.) 115 BILL BAUGHMAN, C, Alabama 126 DON GRIFFIN, B, Illinois 137 BERT GISSLER, E, Nebraska 148 LOU SHELTON, B, Oregon State 159 CHARLEY CUSICK, G, Colgate 170 HUGH COX, B, North Carolina 181 KERMIT DAVIS, E, Mississippi State 192 BOB JOHNSON, C, Purdue 203 JIM COX, T, Stanford 214 CLIFF ANDERSON, E, Minnesota 225 JOHN PERRY, B, Duke 236 PETE DeMARIA, G, Purdue 247 LEN LISS, T, Marquette 258 RAY JORDAN, B, North Carolina 269 AL GRUBAUGH, T, Nebraska 280 A.B. HOWARD, E, Mississippi State 291 PAUL PALDINO, G, Arkansas 302 BOB BUTCHOFSKY, B, Texas A&M 313 RUSS DEAL, G, Indiana 319 ABEL GONZALEZ, B, Southern Methodist 325 1945 WALT SCHLINKMAN, B, Texas Tech 11 CLYDE GOODNIGHT, E, Tulsa 27 JOE GRAHAM, E, Florida <	Dece 1 1 3 5 6 6 7 7 8 8 9 9 10 11 12 12 13 14 15 16 17 18 19 20 20	JOHN NORTON, B, Washington. ED HOLTSINGER, B, Georgia Tech JOE CAMPBELL, E, Holy Cross FRANCIS SAUNDERS, T, Clemson. AL SPARLIS, G, UCLA RALPH CLYWER, G, Purdue JOERVIN HENDERSON, C, Missouri 1947 Imber 16, 1946 ERNIE CASE, B, UCLA BURR BALDWIN, E, UCLA PAUL (BUDDY) BURRIS, G, Oklahoma GENE WILSON, E, Southern Methodist DICK CONNERS, B, Northwestern MONTE MONCRIEF, T, Texas A&M BOB MCDOUGAL, B, Miami (Fla.). BOB KELLY, B, Notre Dame. TOM MOULTON, C, Oklahoma State GEORGE HILLS, G, Georgia Tech. BOB SKOGLUND, E, Notre Dame JACK MITCHELL, B, Oklahoma DENVER CRAWFORD, T, Tennessee JIM CALLANAN, E, Southern California TED SCALISSI, B, Ripon JIM GOODMAN, T, Indiana DICK MILLER, G, Lawrence BRAD ECKLUND, C, Oregon.	246 256 266 276 286 291 296 -6th 6 .20 31 40 52 72 81 92 1100 1111 1122 1130 1141 1151 1160 1172 1181
11 12 13 14 15 16 17 18 19 20 21 22 23 24 25 26 27 28 29 30 31 32 April 1 3 5 6	VIRGIL JOHNSON, E, Arkansas 104 ROY GIUSTI, B, St. Mary's (Galif.) 115 BILL BAUGHMAN, C, Alabama 126 DON GRIFFIN, B, Illinois 137 BERT GISSLER, E, Nebraska 148 LOU SHELTON, B, Oregon State 159 CHARLEY CUSICK, G, Colgate 170 HUGH COX, B, North Carolina 181 KERMIT DAVIS, E, Mississippi State 192 BOB JOHNSON, C, Purdue 203 JIM COX, T, Stanford 214 CLIFF ANDERSON, E, Minnesota 225 JOHN PERRY, B, Duke 236 PETE DEMARIA, G, Purdue 247 LEN LISS, T, Marquette 258 RAY JORDAN, B, North Carolina 269 AL GRUBAUGH, T, Nebraska 280 A.B. HOWARD, E, Mississippi State 291 PAUL PALDINO, G, Arkansas 302 BOB BUTCHOFSKY, B, Texas A&M 313 RUSS DEAL, G, Indiana 319 ABEL GONZALEZ, B, Southern Methodist 325 **1945 **Darfted 11th WALT SCHLINKMAN, B, Texas Tech 11 CLYDE GOODNIGHT, E, Tulsa 27 JOE GRAHAM, E,	Decce 1 1 3 3 5 6 6 7 7 8 8 9 10 11 12 13 14 15 166 17 18 19 200 21	JOHN NORTON, B, Washington. ED HOLTSINGER, B, Georgia Tech JOE CAMPBELL, E, Holy Cross FRANCIS SAUNDERS, T, Clemson. AL SPARLIS, G, UCLA RALPH CLYMER, G, Purdue JOERVIN HENDERSON, C, Missouri 1947 The Drafted alternately 5th-7th- ERNIE CASE, B, UCLA BURB BALDWIN, E, UCLA PAUL (BUDDY) BURRIS, G, Oklahoma GENE WILSON, E, Southern Methodist DICK CONNERS, B, Northwestern MONTE MONCRIEF, T, Texas A&M BOB McDOUGAL, B, Miami (Fla.) BOB KELLY, B, Notre Dame TOM MOULTON, C, Oklahoma State GEORGE HILLS, G, Georgia Tech. BOB SKOGLUND, E, Notre Dame JOK MITCHELL, B, Oklahoma DENVER CRAWFORD, T, Tennessee JIM CALLANAN, E, Southern California TED SCALISSI, B, Ripon JIM GOODMAN, T, Indiana DICK MILLER, G, Lawrence BRAD ECKLUND, C, Oregon. BOB WEST, B, Colorado.	246 256 266 276 286 291 296 -6th 6 20 31 40 92 100 111 112 130 141 151 1160 172 181
11 12 13 14 15 16 17 18 19 20 21 22 23 24 25 26 27 28 29 30 31 32 April 1 3 5 6 6 7	VIRGIL JOHNSON, E, Arkansas 104 ROY GIUSTI, B, St. Mary's (Galif.) 115 BILL BAUGHMAN, C, Alabama 126 DON GRIFFIN, B, Illinois 137 BERT GISSLER, E, Nebraska 148 LOU SHELTON, B, Oregon State 159 CHARLEY CUSICK, G, Colgate 170 HUGH COX, B, North Carolina 181 KERMIT DAVIS, E, Mississippi State 192 BOB JOHNSON, C, Purdue 203 JIM COX, T, Stanford 214 CLIFF ANDERSON, E, Minnesota 225 JOHN PERRY, B, Duke 236 PETE DEMARIA, G, Purdue 247 LEN LISS, T, Marquette 258 RAY JORDAN, B, North Carolina 269 AL GRUBAUGH, T, Nebraska 280 A.B. HOWARD, E, Mississippi State 291 PAUL PALDINO, G, Arkansas 302 BOB BUTCHOFISKY, B, Texas A&M 313 RUSS DEAL, G, Indiana 319 ABEL GONZALEZ, B, Southern Methodist 325 1945 Drafted 11th WALT SCHLINKMAN, B, Texas Tech 11 CLYDE GOODNIGHT, E, Tulsa 27 JOE GRAHAM, E, Flo	Dece 1 1 3 3 2 2 5 6 6 7 7 8 8 9 9 10 11 11 12 13 11 14 15 16 6 17 7 8 19 20 21 22 21 22	JOHN NORTON, B, Washington. ED HOLTSINGER, B, Georgia Tech JOE CAMPBELL, E, Holy Cross FRANCIS SAUNDERS, T, Clemson. AL SPARLIS, G, UCLA RALPH CLYMER, G, Purdue JOERVIN HENDERSON, C, Missouri 1947 Ember 16, 1946 PAUL (BUDDY) BURRIS, G, Oklahoma BURR BALDWIN, E, UCLA PAUL (BUDDY) BURRIS, G, Oklahoma GENE WILSON, E, Southern Methodist DICK CONNERS, B, Northwestern MONTE MONCRIEF, T, Texas A&M BOB McDOUGAL, B, Miami (Fla.). BOB KELLY, B, Notre Dame TOM MOULTON, C, Oklahoma State GEORGE HILLS, G, Georgia Tech. BOB SKOGLUND, E, Notre Dame JACK MITCHELL, B, Oklahoma DENVER CRAWFORD, T, Tennessee JIM CALLANAN, E, Southern California TED SCALISSI, B, Ripon JIM GOODMAN, T, Indiana DICK MILLER, G, Lawrence BRAD ECKLUND, C, Oregon. BOB WEST, B, Colorado. MAURICE (TEX) REILLY, B, Colorado	246 256 266 276 286 291 296 -6th 6 2 31 92 100 111 112 1130 1151 1160 172 181 190 202
11 12 13 14 15 16 17 18 19 20 21 22 23 24 25 26 27 28 29 30 31 32 April 1 3 5 6 6 7 8 8 8 8 9 9 9 9 9 9 9 9 9 8 9 8 9 8 9	VIRGIL JOHNSON, E, Arkansas 104 ROY GIUSTI, B, St. Mary's (Galif.) 115 BILL BAUGHMAN, C, Alabama 126 DON GRIFFIN, B, Illinois 137 BERT GISSLER, E, Nebraska 148 LOU SHELTON, B, Oregon State 159 CHARLEY CUSICK, G, Colgate 170 HUGH COX, B, North Carolina 181 KERMIT DAVIS, E, Mississippi State 192 BOB JOHNSON, C, Purdue 203 JIM COX, T, Stanford 214 CLIFF ANDERSON, E, Minnesota 225 JOHN PERRY, B, Duke 236 PETE DeMARIA, G, Purdue 247 LEN LISS, T, Marquette 258 RAY JORDAN, B, North Carolina 280 A.B, HOWARD, E, Mississippi State 291 PAUL PALDINO, G, Arkansas 302 BOB BUTCHOFSKY, B, Texas A&M 313 RUSS DEAL, G, Indiana 319 ABEL GONZALEZ, B, Southern Methodist 325 8, 1945 Drafted 11th WALT SCHLINKMAN, B, Texas Tech 11 CLYDE GOODNIGHT, E, Tulsa 27 JOE GRAHAM, E, Florida 43 DON WELLS, T, Georg	Deccessor 1 1 3 3 5 5 6 7 7 8 8 9 9 10 11 1 12 13 14 15 16 16 17 18 19 20 21 1 22 22 23	JOHN NORTON, B, Washington. ED HOLTSINGER, B, Georgia Tech JOE CAMPBELL, E, Holy Cross FRANCIS SAUNDERS, T, Clemson. AL SPARLIS, G, UCLA RALPH CLYWER, G, PUCHA JOERVIN HENDERSON, C, Missouri 1947 Particle A. B. UCLA BURR BALDWIN, E, UCLA. BURR BALDWIN, E, UCLA. PAUL (BUDDY) BURRIS, G, Oklahoma GENE WILSON, E, Southern Methodist DICK CONNERS, B, Northwestern MONTE MONCRIEF, T, Texas A&M BOB MCDUGAL, B, Miami (Fla.). BOB KELLY, B, Notre Dame. TOM MOULTON, C, Oklahoma State GEORGE HILLS, G, Georgia Tech. BOB SKOGLUND, E, Notre Dame JACK MITCHELL, B, Oklahoma DENVER CRAWFORD, T, Tennessee JIM CALLANAN, E, Southern California TED SCALISSI, B, Ripon JIM GOODMAN, T, Indiana DICK MILER, G, Lawrence. BRAD ECKLUND, C, Oregon. BOB WEST, B, Colorado. MAURICE (TEX) REILLY, B, Colorado. RON SOCKOLOV, T, California.	246 256 266 276 286 291 296 -6th 6 20 52 62 72 81 92 100 111 1151 1151 1151 1151 1151 1151
11 12 13 14 15 16 17 18 19 20 21 22 23 24 25 26 27 28 29 30 31 32 April 1 3 5 6 6 7 8 8 8 8 9 9 9 9 9 9 9 9 9 8 9 8 9 8 9	VIRGIL JOHNSON, E, Arkansas 104 ROY GIUSTI, B, St. Mary's (Galif.) 115 BILL BAUGHMAN, C, Alabama 126 DON GRIFFIN, B, Illinois 137 BERT GISSLER, E, Nebraska 148 LOU SHELTON, B, Oregon State 159 CHARLEY CUSICK, G, Colgate 170 HUGH COX, B, North Carolina 181 KERMIT DAVIS, E, Mississippi State 192 BOB JOHNSON, C, Purdue 203 JIM COX, T, Stanford 214 CLIFF ANDERSON, E, Minnesota 225 JOHN PERRY, B, Duke 236 PETE DEMARIA, G, Purdue 247 LEN LISS, T, Marquette 258 RAY JORDAN, B, North Carolina 269 AL GRUBAUGH, T, Nebraska 280 A.B. HOWARD, E, Mississippi State 291 PAUL PALDINO, G, Arkansas 302 BOB BUTCHOFISKY, B, Texas A&M 313 RUSS DEAL, G, Indiana 319 ABEL GONZALEZ, B, Southern Methodist 325 1945 Drafted 11th WALT SCHLINKMAN, B, Texas Tech 11 CLYDE GOODNIGHT, E, Tulsa 27 JOE GRAHAM, E, Flo	Deccessor 1 1 3 3 5 5 6 7 7 8 8 9 9 10 11 1 12 13 14 15 16 16 17 18 19 20 21 1 22 22 23	JOHN NORTON, B, Washington. ED HOLTSINGER, B, Georgia Tech JOE CAMPBELL, E, Holy Cross FRANCIS SAUNDERS, T, Clemson. AL SPARLIS, G, UCLA RALPH CLYMER, G, Purdue JOERVIN HENDERSON, C, Missouri 1947 Ember 16, 1946 PAUL (BUDDY) BURRIS, G, Oklahoma BURR BALDWIN, E, UCLA PAUL (BUDDY) BURRIS, G, Oklahoma GENE WILSON, E, Southern Methodist DICK CONNERS, B, Northwestern MONTE MONCRIEF, T, Texas A&M BOB McDOUGAL, B, Miami (Fla.). BOB KELLY, B, Notre Dame TOM MOULTON, C, Oklahoma State GEORGE HILLS, G, Georgia Tech. BOB SKOGLUND, E, Notre Dame JACK MITCHELL, B, Oklahoma DENVER CRAWFORD, T, Tennessee JIM CALLANAN, E, Southern California TED SCALISSI, B, Ripon JIM GOODMAN, T, Indiana DICK MILLER, G, Lawrence BRAD ECKLUND, C, Oregon. BOB WEST, B, Colorado. MAURICE (TEX) REILLY, B, Colorado	246 256 266 276 286 291 296 -6th 6 20 52 62 72 81 92 100 111 1151 1151 1151 1151 1151 1151
11 12 13 14 15 16 17 18 19 20 21 22 23 24 25 26 27 28 29 30 31 32 April 1 3 5 6 7 7 8 8 9 9 9 9 9 9 9 9 9 9 9 9 9 9 9 9	VIRGIL JOHNSON, E, Arkansas 104 ROY GIUSTI, B, St. Mary's (Galif.) 115 BILL BAUGHMAN, C, Alabama 126 DON GRIFFIN, B, Illinois 137 BERT GISSLER, E, Nebraska 148 LOU SHELTON, B, Oregon State 159 CHARLEY CUSICK, G, Colgate 170 HUGH COX, B, North Carolina 181 KERMIT DAVIS, E, Mississippi State 192 BOB JOHNSON, C, Purdue 203 JIM COX, T, Stanford 214 CLIFF ANDERSON, E, Minnesota 225 JOHN PERRY, B, Duke 236 PETE DeMARIA, G, Purdue 247 LEN LISS, T, Marquette 258 RAY JORDAN, B, North Carolina 280 A.B, HOWARD, E, Mississippi State 291 PAUL PALDINO, G, Arkansas 302 BOB BUTCHOFSKY, B, Texas A&M 313 RUSS DEAL, G, Indiana 319 ABEL GONZALEZ, B, Southern Methodist 325 8, 1945 Drafted 11th WALT SCHLINKMAN, B, Texas Tech 11 CLYDE GOODNIGHT, E, Tulsa 27 JOE GRAHAM, E, Florida 43 DON WELLS, T, Georg	Decct 1 1 3 3 5 6 6 7 7 8 8 9 9 10 11 12 12 13 14 15 16 16 17 18 19 22 23 24 24	JOHN NORTON, B, Washington. ED HOLTSINGER, B, Georgia Tech JOE CAMPBELL, E, Holy Cross FRANCIS SAUNDERS, T, Clemson. AL SPARLIS, G, UCLA RALPH CLYWER, G, PUCHA JOERVIN HENDERSON, C, Missouri 1947 Particle A. B. UCLA BURR BALDWIN, E, UCLA. BURR BALDWIN, E, UCLA. PAUL (BUDDY) BURRIS, G, Oklahoma GENE WILSON, E, Southern Methodist DICK CONNERS, B, Northwestern MONTE MONCRIEF, T, Texas A&M BOB MCDUGAL, B, Miami (Fla.). BOB KELLY, B, Notre Dame. TOM MOULTON, C, Oklahoma State GEORGE HILLS, G, Georgia Tech. BOB SKOGLUND, E, Notre Dame JACK MITCHELL, B, Oklahoma DENVER CRAWFORD, T, Tennessee JIM CALLANAN, E, Southern California TED SCALISSI, B, Ripon JIM GOODMAN, T, Indiana DICK MILER, G, Lawrence. BRAD ECKLUND, C, Oregon. BOB WEST, B, Colorado. MAURICE (TEX) REILLY, B, Colorado. RON SOCKOLOV, T, California.	246 256 266 276 286 291 296 -6th 6 20 31 40 52 72 81 192 1100 141 151 162 181 190 202 211 220
11 12 13 14 15 16 17 18 19 20 21 22 23 24 25 26 27 28 29 30 31 32 April 1 3 5 6 6 7 7 8 8 9 9 9 9 9 9 9 9 9 9 9 9 9 9 9 9	VIRGIL JOHNSON, E, Arkansas 104 ROY GIUSTI, B, St. Mary's (Galif.) 115 BILL BAUGHMAN, C, Alabama 126 DON GRIFFIN, B, Illinois 137 BERT GISSLER, E, Nebraska 148 LOU SHELTON, B, Oregon State 159 CHARLEY CUSICK, G, Colgate 170 HUGH COX, B, North Carolina 181 KERMIT DAVIS, E, Mississippi State 192 BOB JOHNSON, C, Purdue 203 JIM COX, T, Stanford 214 CLIFF ANDERSON, E, Minnesota 225 JOHN PERRY, B, Duke 236 PETE DEMARIA, G, Purdue 247 LEN LISS, T, Marquette 258 RAY JORDAN, B, North Carolina 259 AL GRUBAUGH, T, Nebraska 280 A.B. HOWARD, E, Mississippi State 291 PAUL PALDINO, G, Arkansas 302 BOB BUTCHOFSKY, B, Texas A&M 313 RUSS DEAL, G, Indiana 319 ABEL GONZALEZ, B, Southern Methodist 325 1945 B, 1945 Drafted 11th WALT SCHLINKMAN, B, Texas Tech 11 CLYDE GOODNIGHT, E, Tulsa 27	Decce 1 1 3 3 5 6 6 7 7 8 8 9 9 100 111 12 12 13 114 15 16 16 17 18 19 20 22 23 24 4 25	JOHN NORTON, B, Washington. ED HOLTSINGER, B, Georgia Tech JOE CAMPBELL, E, Holy Cross FRANCIS SAUNDERS, T, Clemson. AL SPARLIS, G, UCLA RALPH CLYMER, G, Purdue JOERVIN HENDERSON, C, Missouri 1947 TIPLE TO THE TOTAL STATE TO THE TOTAL STATE BURB BALDWIN, E, UCLA PAUL (BUDDY) BURRIS, G, Oklahoma GENE WILSON, E, Southern Methodist DICK CONNERS, B, Northwestern MONTE MONCRIEF, T, Texas A&M BOB McDOUGAL, B, Miami (Fla.). BOB KELLY, B, Notre Dame. TOM MOULTON, C, Oklahoma State GEORGE HILLS, G, Georgia Tech. BOB SKOGLUND, E, Notre Dame. JACK MITCHELL, B, Oklahoma DENVER CRAWFORD, T, Tennessee JIM CALLANAN, E, Southern California TED SCALISSI, B, Ripon JIM GOODMAN, T, Indiana DICK MILLER, G, Lawrence BRAD ECKLUND, C, Oregon. BOB WEST, B, Colorado. MAURICE (TEX) REILLY, B, Colorado RON SOCKOLOV, T, California HERB ST, JOHN, G, Georgia FRED REDEKER, B, Cincinnati	246 256 266 276 286 291 296 -6th 6 20 31 40 52 81 92 1100 1111 1151 1160 1172 1181 1192 202 221 220 232
11 12 13 14 15 16 17 18 19 20 21 22 23 24 25 26 27 28 29 30 31 32 April 1 3 5 6 6 7 7 8 8 9 9 9 9 9 9 9 9 9 9 9 9 9 9 9 9	VIRGIL JOHNSON, E, Arkansas 104 ROY GIUSTI, B, St. Mary's (Galif.) 115 BILL BAUGHMAN, C, Alabama 126 DON GRIFFIN, B, Illinois 137 BERT GISSLER, E, Nebraska 148 LOU SHELTON, B, Oregon State 159 CHARLEY CUSICK, G, Colgate 170 HUGH COX, B, North Carolina 181 KERMIT DAVIS, E, Mississippi State 192 BOB JOHNSON, C, Purdue 203 JIM COX, T, Stanford 214 CLIFF ANDERSON, E, Minnesota 225 JOHN PERRY, B, Duke 236 PETE DeMARIA, G, Purdue 247 LEN LISS, T, Marquette 258 RAY JORDAN, B, North Carolina 269 AL GRUBAUGH, T, Nebraska 280 A.B. HOWARD, E, Mississippi State 291 PAUL PALDINO, G, Arkansas 302 BOB BUTCHOFISKY, B, Texas A&M 313 RUSS DEAL, G, Indiana 319 ABEL GONZALEZ, B, Southern Methodist 325 1945 Drafted 11th WALT SCHLINKMAN, B, Texas Tech 11 CLYDE GOODNIGHT, E, Tulsa 27 JOE GRAHAM, E, Flo	266 277 288 299 300 311 332 Decce 1 1 3 5 6 6 7 7 8 8 9 100 111 12 13 144 15 166 177 188 199 200 211 22 22 23 244 255 26	JOHN NORTON, B, Washington. ED HOLTSINGER, B, Georgia Tech JOE CAMPBELL, E, Holy Cross FRANCIS SAUNDERS, T, Clemson. AL SPARLIS, G, UCLA RALPH CLYWER, G, Purdue JOERVIN HENDERSON, C, Missouri 1947 The Total Case, B, UCLA BURB BALDWIN, E, UCLA PAUL (BUDDY) BURRIS, G, Oklahoma GENE WILSON, E, Southern Methodist DICK CONNERS, B, Northwestern MONTE MONCRIEF, T, Texas A&M BOB MCDOUGAL, B, Miami (Fla.) BOB KELLY, B, Notre Dame TOM MOULTON, C, Oklahoma State GEORGE HILLS, G, Georgia Tech. BOB SKGLY, B, Notre Dame JACK MITCHELL, B, Oklahoma DENVER CRAWFORD, T, Tennessee JIM CALLANAN, E, Southern California TED SCALISSI, B, Ripon JIM GODDMAN, T, Indiana DICK MILLER, G, Lawrence BRAD ECKLUND, C, Oregon. BOB WEST, B, Colorado. MAURICE (TEX) REILLY, B, Colorado RON SOCKOLOY, T, California HERB ST, JOHN, G, Georgia	246 256 266 276 286 291 296 -6th
11 12 13 14 15 16 17 18 19 20 21 22 23 24 25 26 27 30 31 32 Aprill 1 3 5 6 7 8 9 10 11 12	VIRGIL JOHNSON, E, Arkansas 104 ROY GIUSTI, B, St. Mary's (Galif.) 115 BILL BAUGHMAN, C, Alabama 126 DON GRIFFIN, B, Illinois 137 BERT GISSLER, E, Nebraska 148 LOU SHELTON, B, Oregon State 159 CHARLEY CUSICK, G, Colgate 170 HUGH COX, B, North Carolina 181 KERMIT DAVIS, E, Mississippi State 192 BOB JOHNSON, C, Purdue 203 JIM COX, T, Stanford 214 CLIFF ANDERSON, E, Minnesota 225 JOHN PERRY, B, Duke 236 PETE DEMARIA, G, Purdue 247 LEN LISS, T, Marquette 258 RAY JORDAN, B, North Carolina 280 ALB, HOWARD, E, Mississippi State 291 PAUL PALDINO, G, Arkansas 302 BOB BUTCHOFSKY, B, Texas A&M 313 RUSS DEAL, G, Indiana 319 ABEL GONZALEZ, B, Southern Methodist 325 1945 B, 1945 Drafted 11th WALT SCHLINKMAN, B, Texas Tech 11 CLYDE GOODNIGHT, E, Tulsa 27 JOE GRAHAM, E, Florida 43 <th>Deccessor 1 1 3 3 2 5 6 6 7 7 8 8 9 9 10 11 12 12 13 14 15 16 16 17 18 19 2 2 12 2 2 2 2 2 2 2 2 2 2 2 7 7 7 8 8 19 9 10 11 11 12 11 12 11 12 11 12 11 12 11 12 11 12 11 12 11 12 11 12 11 12 12</th> <td>JOHN NORTON, B, Washington. ED HOLTSINGER, B, Georgia Tech JOE CAMPBELL, E, Holy Cross FRANCIS SAUNDERS, T, Clemson. AL SPARLIS, G, UCLA RALPH CLYWER, G, Purdue JOERVIN HENDERSON, C, Missouri 1947 The Total Case, B, UCLA BURB BALDWIN, E, UCLA PAUL (BUDDY) BURRIS, G, Oklahoma GENE WILSON, E, Southern Methodist DICK CONNERS, B, Northwestern MONTE MONCRIEF, T, Texas A&M BOB MCDOUGAL, B, Miami (Fla.). BOB KELLY, B, Notre Dame. TOM MOULTON, C, Oklahoma State GEORGE HILLS, G, Georgia Tech. BOB SKOGLUND, E, Notre Dame JACK MITCHELL, B, Oklahoma DENVER CRAWFORD, T, Tennessee JIM CALLANAN, E, Southern California TED SCALISSI, B, Ripon JIM GOODMAN, T, Indiana DICK MILLER, G, Lawrence BRAD ECKLUND, C, Oregon. BOB WEST, B, Colorado. MAURICE (TEX) REILLY, B, Colorado RON SOCKOLO, T, California HERB ST. JOHN, G, Georgia FRED REDEKER, B, Cincinnati HERM LUBKER, E, Arkansas BOB PALLADINO, B, Notre Dame</td> <td>246 256 266 276 286 291 296 -6th 6 20 31 40 52 62 72 81 92 110 1111 1122 130 141 151 160 172 181 190 202 232 241 250</td>	Deccessor 1 1 3 3 2 5 6 6 7 7 8 8 9 9 10 11 12 12 13 14 15 16 16 17 18 19 2 2 12 2 2 2 2 2 2 2 2 2 2 2 7 7 7 8 8 19 9 10 11 11 12 11 12 11 12 11 12 11 12 11 12 11 12 11 12 11 12 11 12 11 12 12	JOHN NORTON, B, Washington. ED HOLTSINGER, B, Georgia Tech JOE CAMPBELL, E, Holy Cross FRANCIS SAUNDERS, T, Clemson. AL SPARLIS, G, UCLA RALPH CLYWER, G, Purdue JOERVIN HENDERSON, C, Missouri 1947 The Total Case, B, UCLA BURB BALDWIN, E, UCLA PAUL (BUDDY) BURRIS, G, Oklahoma GENE WILSON, E, Southern Methodist DICK CONNERS, B, Northwestern MONTE MONCRIEF, T, Texas A&M BOB MCDOUGAL, B, Miami (Fla.). BOB KELLY, B, Notre Dame. TOM MOULTON, C, Oklahoma State GEORGE HILLS, G, Georgia Tech. BOB SKOGLUND, E, Notre Dame JACK MITCHELL, B, Oklahoma DENVER CRAWFORD, T, Tennessee JIM CALLANAN, E, Southern California TED SCALISSI, B, Ripon JIM GOODMAN, T, Indiana DICK MILLER, G, Lawrence BRAD ECKLUND, C, Oregon. BOB WEST, B, Colorado. MAURICE (TEX) REILLY, B, Colorado RON SOCKOLO, T, California HERB ST. JOHN, G, Georgia FRED REDEKER, B, Cincinnati HERM LUBKER, E, Arkansas BOB PALLADINO, B, Notre Dame	246 256 266 276 286 291 296 -6th 6 20 31 40 52 62 72 81 92 110 1111 1122 130 141 151 160 172 181 190 202 232 241 250
11 12 13 14 15 16 17 18 19 20 21 22 23 24 25 26 27 28 29 30 31 32 April 13 5 6 6 7 7 8 8 9 9 9 9 9 10 10 10 10 10 10 10 10 10 10 10 10 10	VIRGIL JOHNSON, E, Arkansas 104 ROY GIUSTI, B, St. Mary's (Galif.) 115 BILL BAUGHMAN, C, Alabama 126 DON GRIFFIN, B, Illinois 137 BERT GISSLER, E, Nebraska 148 LOU SHELTON, B, Oregon State 159 CHARLEY CUSICK, G, Colgate 170 HUGH COX, B, North Carolina 181 KERMIT DAVIS, E, Mississippi State 192 BOB JOHNSON, C, Purdue 203 JIM COX, T, Stanford 214 CLIFF ANDERSON, E, Minnesota 225 JOHN PERRY, B, Duke 236 PETE DeMARIA, G, Purdue 247 LEN LISS, T, Marquette 258 RAY JORDAN, B, North Carolina 269 AL GRUBAUGH, T, Nebraska 280 A.B. HOWARD, E, Mississippi State 291 PAUL PALDINO, G, Arkansas 302 BOB BUTCHOFSKY, B, Texas A&M 313 RUSS DEAL, G, Indiana 319 ABEL GONZALEZ, B, Southern Methodist 325 8, 1945 Drafted 11th WALT SCHLINKMAN, B, Texas Tech 11 CLYDE GOODNIGHT, E, Tulsa 27 JOG GRAHAMA, E,	Deccare 1 1 3 3 5 6 6 7 7 8 8 9 9 100 11 11 12 13 16 16 17 18 19 20 22 23 24 25 26 6 27 78	JOHN NORTON, B, Washington. ED HOLTSINGER, B, Georgia Tech JOE CAMPBELL, E, Holy Cross FRANCIS SAUNDERS, T, Clemson. AL SPARLIS, G, UCLA RALPH CLYMER, G, Purdue JOERVIN HENDERSON, C, Missouri 1947 Tember 16, 1946 Totated alternately 5th-7th- ERNIE CASE, B, UCLA PAUL (BUDDY) BURRIS, G, Oklahoma GENE WILSON, E, Southern Methodist DICK CONNERS, B, Northwestern MONTE MONCRIEF, T, Texas A&M BOB McDOUGAL, B, Miami (Fla.) BOB KELLY, B, Notre Dame TOM MOULTON, C, Oklahoma State GEORGE HILLS, G, Georgia Tech. BOB SKOGLUND, E, Notre Dame JACK MITCHELL, B, Oklahoma DENVER CRAWFORD, T, Tennessee JIM CALLANAN, E, Southern California TED SCALISSI, B, Ripon JIM GOODMAN, T, Indiana DICK MILLER, G, Lawrence. BRAD ECKLUND, C, Oregon. BOB WEST, B, Colorado. MAURICE (TEX) REILLY, B, Colorado RON SOCKOLOV, T, California HERB ST, JOHN, G, Georgia FRED REDEKER, B, Cincinnati HERM LUBKER, E, Arkansas BOB PALLADINO, B, Notre Dame BAXTER JARRELL, T, North Carolina.	246 256 266 276 286 296 -6th 6 .20 31 40 .52 .62 .72 .81 .92 110 111 112 1130 1141 1150 1172 1181 1190 202 211 220 221 221 221 221 22
11 12 13 14 15 16 17 18 19 20 21 22 23 24 25 26 27 28 29 30 31 32 5 6 7 7 8 9 10 11 12 13 14	VIRGIL JOHNSON, E, Arkansas 104 ROY GIUSTI, B, St. Mary's (Galif.) 115 BILL BAUGHMAN, C, Alabama 126 DON GRIFFIN, B, Illinois 137 BERT GISSLER, E, Nebraska 148 LOU SHELTON, B, Oregon State 159 CHARLEY CUSICK, G, Colgate 170 HUGH COX, B, North Carolina 181 KERMIT DAVIS, E, Mississippi State 192 BOB JOHNSON, C, Purdue 203 JIM COX, T, Stanford 214 CLIFF ANDERSON, E, Minnesota 225 JOHN PERRY, B, Duke 236 PETE DEMARIA, G, Purdue 247 LEN LISS, T, Marquette 258 RAY JORDAN, B, North Carolina 280 ALB, HOWARD, E, Mississippi State 291 PAUL PALDINO, G, Arkansas 302 BOB BUTCHOFSKY, B, Texas A&M 313 RUSS DEAL, G, Indiana 319 ABEL GONZALEZ, B, Southern Methodist 325 1945 B, 1945 Drafted 11th WALT SCHLINKMAN, B, Texas Tech 11 CLYDE GOODNIGHT, E, Tulsa 27 JOE GRAHAM, E, Florida 43 <th>Deccare 1 1 3 3 5 6 6 7 7 8 8 9 9 100 11 11 12 13 16 16 17 18 19 20 22 23 24 25 26 6 27 78</th> <td>JOHN NORTON, B, Washington. ED HOLTSINGER, B, Georgia Tech JOE CAMPBELL, E, Holy Cross FRANCIS SAUNDERS, T, Clemson. AL SPARLIS, G, UCLA RALPH CLYWER, G, Purdue JOERVIN HENDERSON, C, Missouri 1947 The Total Case, B, UCLA BURB BALDWIN, E, UCLA PAUL (BUDDY) BURRIS, G, Oklahoma GENE WILSON, E, Southern Methodist DICK CONNERS, B, Northwestern MONTE MONCRIEF, T, Texas A&M BOB MCDOUGAL, B, Miami (Fla.). BOB KELLY, B, Notre Dame. TOM MOULTON, C, Oklahoma State GEORGE HILLS, G, Georgia Tech. BOB SKOGLUND, E, Notre Dame JACK MITCHELL, B, Oklahoma DENVER CRAWFORD, T, Tennessee JIM CALLANAN, E, Southern California TED SCALISSI, B, Ripon JIM GOODMAN, T, Indiana DICK MILLER, G, Lawrence BRAD ECKLUND, C, Oregon. BOB WEST, B, Colorado. MAURICE (TEX) REILLY, B, Colorado RON SOCKOLO, T, California HERB ST. JOHN, G, Georgia FRED REDEKER, B, Cincinnati HERM LUBKER, E, Arkansas BOB PALLADINO, B, Notre Dame</td> <td>246 256 266 276 286 296 -6th 6 .20 31 40 .52 .62 .72 .81 .92 110 111 112 1130 1141 1150 1172 1181 1190 202 211 220 221 221 221 221 22</td>	Deccare 1 1 3 3 5 6 6 7 7 8 8 9 9 100 11 11 12 13 16 16 17 18 19 20 22 23 24 25 26 6 27 78	JOHN NORTON, B, Washington. ED HOLTSINGER, B, Georgia Tech JOE CAMPBELL, E, Holy Cross FRANCIS SAUNDERS, T, Clemson. AL SPARLIS, G, UCLA RALPH CLYWER, G, Purdue JOERVIN HENDERSON, C, Missouri 1947 The Total Case, B, UCLA BURB BALDWIN, E, UCLA PAUL (BUDDY) BURRIS, G, Oklahoma GENE WILSON, E, Southern Methodist DICK CONNERS, B, Northwestern MONTE MONCRIEF, T, Texas A&M BOB MCDOUGAL, B, Miami (Fla.). BOB KELLY, B, Notre Dame. TOM MOULTON, C, Oklahoma State GEORGE HILLS, G, Georgia Tech. BOB SKOGLUND, E, Notre Dame JACK MITCHELL, B, Oklahoma DENVER CRAWFORD, T, Tennessee JIM CALLANAN, E, Southern California TED SCALISSI, B, Ripon JIM GOODMAN, T, Indiana DICK MILLER, G, Lawrence BRAD ECKLUND, C, Oregon. BOB WEST, B, Colorado. MAURICE (TEX) REILLY, B, Colorado RON SOCKOLO, T, California HERB ST. JOHN, G, Georgia FRED REDEKER, B, Cincinnati HERM LUBKER, E, Arkansas BOB PALLADINO, B, Notre Dame	246 256 266 276 286 296 -6th 6 .20 31 40 .52 .62 .72 .81 .92 110 111 112 1130 1141 1150 1172 1181 1190 202 211 220 221 221 221 221 22

1947 continued	11 GENE LORENDO, E, Georgia
30 JERRY CARLE, B, Northwestern	12 ANDY PAVICH, E, Denver147
31 BILL HOGAN, B, Kansas	13 CARLTON ELLIOTT, E, Virginia
32 RALPH OLSEN, E, Utah	14 FRED LEON, T, Nevada
1948	15 GENE HUEBNER, C, Baylor
December 19, 1947 Drafted 6th	16 FRANK KUZMA, B, Minnesota
1 EARL (JUG) GIRARD, B, Wisconsin	17 HAL OTTERBACK, G, Wisconsin
3 ED SMITH, B, Texas Mines	18 ARNOLD GALIFFA, QB, Army
5a DON RICHARD, T, Arkansas27	19 EARL ROWAN, T, Hardin-Simmons
(from Detroit Lions)	20 JIM HOWE, B, Kentucky
5b WEYMAN SELLERS, E, Georgia31	21 GENE EVANS, B, Wisconsin
6 LARRY OLSONOSKI, G, Minnesota 41	22 CHUCK BEATTY, C, Penn State
7 JAY RHODEMYRE, C, Kentucky 51	23 GEORGE MATTEY, G, Ohio State
8 BOB CUNZ, T, Illinois	24 DON DELPH, B, Dayton
9 (to New York Giants)	25 FRANK WATERS, B, Michigan State
10 GEORGE WALMSLEY, B, Rice	26 CLAUDE RADTKE, E, Lawrence
11 BOB HODGES, T, Bradley91	27 BILL OSBORNE, B, Nevada
12 BOB RENNEBOHM, E, Wisconsin101	28 HERM HERING, B, Rutgers
13 PERRY MOSS, B, Illinois	29 BEN ZARANKA, E, Kentucky
14 FRED PROVO, B, Washington 121	30 RAY MALLOUF, B, Southern Methodist381
15 LOU AGASE, T, Illinois	(chosen off of New York Bulldogs roster)
16 TRAVIS RAVEN, B, Texas141	1951
17 (to Washington Redskins)	January 18-19, 1951 Drafted alternately 3rd-2nd-1st
18 KEN BALGE, E, Michigan State	1 BOB GAIN, T, Kentucky
19 CHARLEY TATOM, T, Texas	2 ALBIN COLLINS, HB, Louisiana State 16
20 FLOYD THOMAS, C, Arkansas	3 FRED CONE, FB, Clemson
21 HERB ST. JOHN, G, Georgia191	4 (to Cleveland Browns)
22 DON ANDERSON, B, Rice	5 WADE STINSON, HB, Kansas
23 FRED KLING, B, Missouri	6 SIDMUND HOLOWENKO, T, John Carroll
24 CLYDE BIGGERS, T, Catawba	7 BILL SUTHERLAND, E, St. Vincent
25 STAN HEATH, B, Nevada	8 (to Cleveland Browns)
26 AUBREY ALLEN, T, Colorado	9 DICK McWILLIAMS, T, Michigan
27 STAN GORSKI, E, Northwestern	10 BOB NOPPINGER, E, Georgetown
28 DON SHARP, C, Tulsa	11 GEORGE ROOKS, FB, Morgan State
29 JOHN PANELLI, B, Notre Dame	12 CARL KREAGER, C, Michigan
30 CLARENCE McGEARY, T, North Dakota State. 281	13 ED STEPHENS, HB, Missouri
31 MIKE MILLS, E, Brigham Young289	
32 RALPH EARHART, B, Texas Tech	
32 INALITI LANTIANT, D, Texas Tech 230	15 JOE ERNST, QB, Tulane
1949	16 DICK AFFLIS, T, Nevada
December 21, 1948 Drafted 4th (Rounds 1-3);	17 KAT PELFRET, B, Eastern Rentucky 197
	10 ED DETELA ED Poston College 200
Drafted alternately 3rd-2nd (4-25)	18 ED PETELA, FB, Boston College
Drafted alternately 3rd-2nd (4-25) 1 STAN HEATH, B, Nevada5	19 JIM LIBER, HB, Xavier222
Drafted alternately 3rd-2nd (4-25) 1 STAN HEATH, B, Nevada. 5 2 DAN DWORSKY, C, Michigan 15	19 JIM LIBER, HB, Xavier .222 20 DICK JOHNSON, T, Virginia .233
Drafted alternately 3rd-2nd (4-25) 1 STAN HEATH, B, Nevada. 5 2 DAN DWORSKY, C, Michigan .15 3 LOUIS FERRY, T, Villanova. .25	19 JIM LIBER, HB, Xavier 222 20 DICK JOHNSON, T, Virginia 233 21 ART EDLING, E, Minnesota 244
Drafted alternately 3rd-2nd (4-25) 1 STAN HEATH, B, Nevada. 5 2 DAN DWORSKY, C, Michigan 15 3 LOUIS FERRY, T, Villanova. 25 4 BOB SUMMERHAYS, B, Utah 34	19 JIM LIBER, HB, Xavier .222 20 DICK JOHNSON, T, Virginia .233 21 ART FELING, E, Minnesota .244 22 ART FELKER, E, Marquette .258
Drafted alternately 3rd-2nd (4-25) 1 STAN HEATH, B, Nevada. 5 2 DAN DWORSKY, C, Michigan 15 3 LOUIS FERRY, T, Villanova. 25 4 BOB SUMMERHAYS, B, Utah 34 5 GLENN LEWIS, B, Texas Tech 43	19 JIM LIBER, HB, Xavier .222 20 DICK JOHNSON, T, Virginia .233 21 ART EDLING, E, Minnesota .244 22 ART FELKER, E, Marquette .258 23 TUBBA CHAMBERLAIN, T, Wisconsin-Eau Claire .269
Drafted alternately 3rd-2nd (4-25) 1 STAN HEATH, B, Nevada. 5 2 DAN DWORSKY, C, Michigan .15 3 LOUIS FERRY, T, Villanova. 25 4 BOB SUMMERHAYS, B, Utah 34 5 GLENN LEWIS, B, Texas Tech .43 6 JDE ETHERIDGE, T, Southern Methodist .54	19 JIM LIBER, HB, Xavier. .222 20 DICK JOHNSON, T, Virginia .233 21 ART EDLING, E, Minnesota .244 22 ART FELKER, E, Marquette .258 23 TUBBA CHAMBERLAIN, T, Wisconsin-Eau Claire .269 24 DICK CHRISTIE, FB, Nebraska-Omaha .280
Drafted alternately 3rd-2nd (4-25) 1 STAN HEATH, B, Nevada. 5 2 DAN DWORSKY, C, Michigan 15 3 LOUIS FERRY, T, Villanova 25 4 BOB SUMMERHAYS, B, Utah 34 5 GLENN LEWIS, B, Texas Tech 43 6 JOE ETHERIDGE, T, Southern Methodist 54 7 (to Los Angeles Rams) 63	19 JIM LIBER, HB, Xavier .222 20 DICK JOHNSON, T, Virginia .233 21 ART EDLING, E, Minnesota .244 22 ART FELKER, E, Marquette .258 23 TUBBA CHAMBERLAIN, T, Wisconsin-Eau Claire .269 24 DICK CHRISTIE, FB, Nebraska-Omaha .280 25 CHARLES MONTE, HB, Hillsdale .294
Drafted alternately 3rd-2nd (4-25) 1 STAN HEATH, B, Nevada. 5 2 DAN DWORSKY, C, Michigan 15 3 LOUIS FERRY, T, Villanova. 25 4 BOB SUMMERHAYS, B, Utah 34 5 GLENN LEWIS, B, Texas Tech 43 6 JOE ETHERIDGE, T, Southern Methodist 54 7 (to Los Angeles Rams) 63 8 DAN ORLICH, E, Nevada 74	19 JIM LIBER, HB, Xavier .222 20 DICK JOHNSON, T, Virginia .233 21 ART FELKER, E, Minnesota .244 22 ART FELKER, E, Marquette .258 23 TUBBA CHAMBERLAIN, T, Wisconsin-Eau Claire .269 24 DICK CHRISTIE, FB, Nebraska-Omaha .280 25 CHARLES MONTE, HB, Hillsdale .294 26 BILL MILLER, T, Ohio State .305
Drafted alternately 3rd-2nd (4-25) 1 STAN HEATH, B, Nevada. 5 2 DAN DWORSKY, C, Michigan 15 3 LOUIS FERRY, T, Villanova. 25 4 BOB SUMMERHAYS, B, Utah 34 5 GLENN LEWIS, B, Texas Tech 43 6 JOE ETHERIDGE, T, Southern Methodist 54 7 (to Los Angeles Rams) 63 8 DAN ORLICH, E, Nevada 74 9 EVERETTE FAUNCE, B, Minnesota 83	19 JIM LIBER, HB, Xavier .222 20 DICK JOHNSON, T, Virginia .233 21 ART EDLING, E, Minnesota .244 22 ART FELKER, E, Marquette .258 23 TUBBA CHAMBERLAIN, T, Wisconsin-Eau Claire .269 24 DICK CHRISTIE, FB, Nebraska-Omaha .280 25 CHARLES MONTE, HB, Hillsdale .294 26 BILL MILLER, T, Ohio State .305 27 BOB BOSSONS, C, Georgia Tech .316
Drafted alternately 3rd-2nd (4-25) 1 STAN HEATH, B, Nevada. 5 2 DAN DWORSKY, C, Michigan 15 3 LOUIS FERRY, T, Villanova. 25 4 BOB SUMMERHAYS, B, Utah 34 5 GLENN LEWIS, B, Texas Tech 43 6 JOE ETHERIDGE, T, Southern Methodist 54 7 (to Los Angeles Rams) 63 DAN ORLICH, E, Nevada 74 9 EVERETTE FAUNCE, B, Minnesota 83 10 (to Los Angeles Rams through Detroit Lions) .94	19 JIM LIBER, HB, Xavier .222 20 DICK JOHNSON, T, Virginia .233 21 ART EDLING, E, Minnesota .244 22 ART FELKER, E, Marquette .258 23 TUBBA CHAMBERLAIN, T, Wisconsin-Eau Claire .269 24 DICK CHRISTIE, FB, Nebraska-Omaha .280 25 CHARLES MONTE, HB, Hillsdale .294 26 BILL MILLER, T, Ohio State .305 27 BOB BOSSONS, C, Georgia Tech .316 28 BILL AYRE, HB, Abilene Christian .330
Drafted alternately 3rd-2nd (4-25) 1 STAN HEATH, B, Nevada. 5 2 DAN DWORSKY, C, Michigan 15 3 LOUIS FERRY, T, Villanova 25 4 BOB SUMMERHAYS, B, Utah 34 5 GLENN LEWIS, B, Texas Tech 43 6 JOE ETHERIDGE, T, Southern Methodist 54 7 (to Los Angeles Rams) 63 8 DAN ORLICH, E, Nevada 74 9 EVERETTE FAUNCE, B, Minnesota 83 10 (to Los Angeles Rams through Detroit Lions) 94 11 HARRY LARCHE, T, Arkansas State 103	19 JIM LIBER, HB, Xavier .222 20 DICK JOHNSON, T, Virginia .233 21 ART FELKER, E, Minnesota .244 22 ART FELKER, E, Marquette .258 23 TUBBA CHAMBERLAIN, T, Wisconsin-Eau Claire .269 24 DICK CHRISTIE, FB, Nebraska-Omaha .280 25 CHARLES MONTE, HB, Hillsdale .294 26 BILL MILLER, T, Ohio State .305 27 BOB BOSSONS, C, Georgia Tech .316 28 BILL AYRE, HB, Abilene Christian .330 29 RALPH FIELER, E, Miami (Fla.) .341
Drafted alternately 3rd-2nd (4-25) 1 STAN HEATH, B, Nevada. 5 2 DAN DWORSKY, C, Michigan 15 3 LOUIS FERRY, T, Villanova. 25 4 BOB SUMMERHAYS, B, Utah 34 5 GLENN LEWIS, B, Texas Tech 43 6 JOE ETHERIDGE, T, Southern Methodist. 54 7 (to Los Angeles Rams) 63 8 DAN ORLICH, E, Nevada 74 9 EVERETTE FAUNCE, B, Minnesota 83 10 to Los Angeles Rams through Detroit Lions) 94 11 HARRY LARCHE, T, Arkansas State 103 12 REBEL STEINER, E, Alabama 114	19 JIM LIBER, HB, Xavier .222 20 DICK JOHNSON, T, Virginia .233 21 ART EDLING, E, Minnesota .244 22 ART FELKER, E, Marquette .258 23 TUBBA CHAMBERLAIN, T, Wisconsin-Eau Claire .269 24 DICK CHRISTIE, FB, Nebraska-Omaha .280 25 CHARLES MONTE, HB, Hillsdale .294 26 BILL MILLER, T, Ohio State .305 27 BOB BOSSONS, C, Georgia Tech .316 28 BILL AYRE, HB, Abilene Christian .330
Drafted alternately 3rd-2nd (4-25) 1 STAN HEATH, B, Nevada. 5 2 DAN DWORSKY, C, Michigan 15 3 LOUIS FERRY, T, Villanova. 25 4 BOB SUMMERHAYS, B, Utah 34 5 GLENN LEWIS, B, Texas Tech 43 6 JOE ETHERIDGE, T, Southern Methodist 54 7 (to Los Angeles Rams) 63 8 DAN ORLICH, E, Nevada 74 9 EVERETTE FAUNCE, B, Minnesota 83 10 (to Los Angeles Rams through Detroit Lions) 94 11 HARRY LARCHE, T, Arkansas State 103 12 REBEL STEINER, E, Alabama 114 13 AL MASTRANGELI, C, Illinois 123	19 JIM LIBER, HB, Xavier .222 20 DICK JOHNSON, T, Virginia .233 21 ART EDLING, E, Minnesota .244 22 ART FELKER, E, Marquette .258 23 TUBBA CHAMBERLAIN, T, Wisconsin-Eau Claire .269 24 DICK CHRISTIE, FB, Nebraska-Omaha .280 25 CHARLES MONTE, HB, Hillsdale .294 26 BILL MILLER, T, Ohio State .305 27 BOB BOSSONS, C, Georgia Tech .316 28 BILL AYRE, HB, Abilene Christian .330 29 RALPH FIELER, E, Miami (Fla.) .341 30 ED WITHERS, HB, Wisconsin .352
Drafted alternately 3rd-2nd (4-25) 1 STAN HEATH, B, Nevada. 5 2 DAN DWORSKY, C, Michigan 15 3 LOUIS FERRY, T, Villanova. 25 4 BOB SUMMERHAYS, B, Utah 34 5 GLENN LEWIS, B, Texas Tech 43 6 JOE ETHERIDGE, T, Southern Methodist 54 7 (to Los Angeles Rams) 63 8 DAN ORLICH, E, Nevada 74 9 EVERETTE FAUNCE, B, Minnesota 83 10 (to Los Angeles Rams through Detroit Lions) 94 11 HARRY LARCHE, T, Arkansas State 103 12 REBEL STEINER, E, Alabama 114 3 AL MASTRANGELI, C, Illinois 123 14 BOBBY WILLIAMS, C, Texas Tech 134	19 JIM LIBER, HB, Xavier
Drafted alternately 3rd-2nd (4-25) 1 STAN HEATH, B, Nevada. 5 2 DAN DWORSKY, C, Michigan 15 3 LOUIS FERRY, T, Villanova. 25 4 BOB SUMMERHAYS, B, Utah 34 5 GLENN LEWIS, B, Texas Tech 43 6 JOE ETHERIDGE, T, Southern Methodist. 54 7 (to Los Angeles Rams) 63 8 DAN ORLICH, E, Nevada 74 9 EVERETTE FAUNCE, B, Minnesota 83 10 (to Los Angeles Rams through Detroit Lions) 94 11 HARRY LARCHE, T, Arkansas State 103 12 REBEL STEINER, E, Alabama 114 13 AL MASTRANGELI, C, Illinois 123 18 DBBY WILLIAMS, C, Texas Tech 134 15 KEN COOPER, G, Vanderbilt 143	19 JIM LIBER, HB, Xavier
Drafted alternately 3rd-2nd (4-25) 1 STAN HEATH, B, Nevada. 5 2 DAN DWORSKY, C, Michigan .15 3 LOUIS FERRY, T, Villanova. .25 4 BOB SUMMERHAYS, B, Utah .34 5 GLENN LEWIS, B, Texas Tech .43 6 JOE ETHERIDGE, T, Southern Methodist .54 7 (to Los Angeles Rams) .63 8 DAN ORLICH, E, Nevada .74 9 EVERETTE FAUNCE, B, Minnesota .83 10 (to Los Angeles Rams through Detroit Lions) .94 11 HARRY LARCHE, T, Arkansas State .103 12 REBEL STEINER, E, Alabama .114 13 AL MASTRANGELI, C, Illinois .123 14 BOBBY WILLIAMS, C, Texas Tech .134 15 KEN COOPER, G, Vanderbilt .143 16 GENE REMENAR, T, West Virginia .154	19 JIM LIBER, HB, Xavier
Drafted alternately 3rd-2nd (4-25) 1 STAN HEATH, B, Nevada. 5 2 DAN DWORSKY, C, Michigan 15 3 LOUIS FERRY, T, Villanova. 25 4 BOB SUMMERHAYS, B, Utah 34 5 GLENN LEWIS, B, Texas Tech 43 6 JOE ETHERIDGE, T, Southern Methodist 54 7 (to Los Angeles Rams) 63 8 DAN ORLICH, E, Nevada 74 9 EVERETTE FAUNCE, B, Minnesota 83 10 (to Los Angeles Rams through Detroit Lions) .94 11 HARRY LARCHE, T, Arkansas State 103 12 REBEL STEINER, E, Alabama 114 13 AL MASTRANGELI, C, Illinois 123 14 BOBBY WILLIAMS, C, Texas Tech 134 15 KEN COOPER, G, Vanderbilt 143 16 GENE REMENAR, T, West Virginia 154 17 PAUL DEVINE, B, Heidelberg 163	19 JIM LIBER, HB, Xavier
Drafted alternately 3rd-2nd (4-25) 1 STAN HEATH, B, Nevada. 5 2 DAN DWORSKY, C, Michigan 15 3 LOUIS FERRY, T, Villanova 25 4 BOB SUMMERHAYS, B, Utah 34 5 GLENN LEWIS, B, Texas Tech 43 6 JOE ETHERIDGE, T, Southern Methodist 54 7 (to Los Angeles Rams) 63 8 DAN ORLICH, E, Nevada 74 9 EVERETTE FAUNCE, B, Minnesota 83 10 (to Los Angeles Rams through Detroit Lions) 94 11 HARRY LARCHE, T, Arkansas State 103 12 REBEL STEINER, E, Alabama 114 13 AL MASTRANGELI, C, Illinois 123 14 BOBBY WILLIAMS, C, Texas Tech 134 15 KEN COOPER, G, Vanderbilt 143 16 GENE REMENAR, T, West Virginia 154 17 PAUL DEVINE, B, Heidelberg 163 18 FLOYD LEWIS, G, Southern Methodist 174	19 JIM LIBER, HB, Xavier
Drafted alternately 3rd-2nd (4-25) 1 STAN HEATH, B, Nevada. 5 2 DAN DWORSKY, C, Michigan .15 3 LOUIS FERRY, T, Villanova. .25 4 BOB SUMMERHAYS, B, Utah .34 5 GLENN LEWIS, B, Texas Tech .43 6 JOE ETHERIDGE, T, Southern Methodist .54 7 (to Los Angeles Rams) .63 8 DAN ORLICH, E, Nevada .74 9 EVERETTE FAUNCE, B, Minnesota .83 10 (to Los Angeles Rams through Detroit Lions) .94 11 HARRY LARCHE, T, Arkansas State .103 12 REBEL STEINER, E, Alabama .114 13 AL MASTRANGELI, C, Illinois .123 14 SBBBY WILLIAMS, C, Texas Tech .134 15 KEN COOPER, G, Vanderbilt .143 16 GENE REMENAR, T, West Virginia .154 17 PAUL DEVINE, B, Heidelberg .163 18 FLOYD LEWIS, G, Southern Methodist .174 19 BOBBY FOLSOM, E, Southern Methodist .183	19 JIM LIBER, HB, Xavier
Drafted alternately 3rd-2nd (4-25) 1 STAN HEATH, B, Nevada. 5 2 DAN DWORSKY, C, Michigan 15 3 LOUIS FERRY, T, Villanova. 25 4 BOB SUMMERHAYS, B, Utah 34 5 GLENN LEWIS, B, Texas Tech 43 6 JOE ETHERIDGE, T, Southern Methodist 54 7 (to Los Angeles Rams) 63 8 DAN ORLICH, E, Nevada 74 9 EVERETTE FAUNCE, B, Minnesota 83 10 (to Los Angeles Rams through Detroit Lions) 94 11 HARRY LARCHE, T, Arkansas State 103 12 REBEL STEINER, E, Alabama 114 13 AL MASTRANGELI, C, Illinois 123 14 BOBBY WILLIAMS, C, Texas Tech 134 15 KEN COOPER, G, Vanderbilt 143 16 GENE REMENAR, T, West Virginia 154 17 PAUL DEVINE, B, Heidelberg 163 18 FLOYD LEWIS, G, Southern Methodist 174 19 BOBBY FOLSOM, E, Southern Methodist 183 20 LARRY COONEY, B, Penn State 194	19 JIM LIBER, HB, Xavier
### Drafted alternately 3rd-2nd (4-25) 1 STAN HEATH, B, Nevada. 5 2 DAN DWORSKY, C, Michigan	19 JIM LIBER, HB, Xavier
Drafted alternately 3rd-2nd (4-25) 1 STAN HEATH, B, Nevada. 5 2 DAN DWORSKY, C, Michigan .15 3 LOUIS FERRY, T, Villanova. .25 4 BOB SUMMERHAYS, B, Utah .34 5 GLENN LEWIS, B, Texas Tech .43 6 JOE ETHERIDGE, T, Southern Methodist .54 7 (to Los Angeles Rams) .63 8 DAN ORLICH, E, Nevada .74 9 EVERETTE FAUNCE, B, Minnesota .83 10 (to Los Angeles Rams through Detroit Lions) .94 11 HARRY LARCHE, T, Arkansas State .103 12 REBEL STEINER, E, Alabama .114 13 AL MASTRANGELI, C, Illinois .123 14 BOBBY WILLIAMS, C, Texas Tech .134 15 KEN COOPER, G, Vanderbilt .143 16 GENE REMENAR, T, West Virginia .154 17 PAUL DEVINE, B, Heidelberg .163 18 FLOYD LEWIS, G, Southern Methodist .174 19 BOBBY FOLSOM, E, Southern Methodist .183 20 LARRY COONEY, B, Penn State .194 21 KENNETH KRANZ, B, Milwaukee Teachers 203 20 JOHN KORDICH, B, Southern California .214 </td <td> 19 JIM LIBER, HB, Xavier</td>	19 JIM LIBER, HB, Xavier
Drafted alternately 3rd-2nd (4-25) 1 STAN HEATH, B, Nevada. 5 2 DAN DWORSKY, C, Michigan 15 3 LOUIS FERRY, T, Villanova. 25 4 BOB SUMMERHAYS, B, Utah 34 5 GLENN LEWIS, B, Texas Tech 43 6 JOE ETHERIDGE, T, Southern Methodist 54 7 (to Los Angeles Rams) 63 8 DAN ORLICH, E, Nevada 74 9 EVERETTE FAUNCE, B, Minnesota 83 10 (to Los Angeles Rams through Detroit Lions) 94 11 HARRY LARCHE, T, Arkansas State 103 12 REBEL STEINER, E, Alabama 114 13 AL MASTRANGELI, C, Illinois 123 14 BOBBY WILLIAMS, C, Texas Tech 134 15 KEN COOPER, G, Vanderbilt 143 16 GENE REMENAR, T, West Virginia 154 17 PAUL DEVINE, B, Heidelberg 163 18 FLOYD LEWIS, G, Southern Methodist 174 19 BOBBY FOLSOM, E, Southern Methodist 183 20 LARRY COONEY, B, Penn State 194 X KENNETH KRANZ, B, Milwaukee Teachers 203 22 JOHN KORDICH, B, Southern California 214 <tr< td=""><td> 19 JIM LIBER, HB, Xavier</td></tr<>	19 JIM LIBER, HB, Xavier
Drafted alternately 3rd-2nd (4-25) 1 STAN HEATH, B, Nevada. 5 2 DAN DWORSKY, C, Michigan 15 3 LOUIS FERRY, T, Villanova. 25 4 BOB SUMMERHAYS, B, Utah 34 5 GLENN LEWIS, B, Texas Tech 43 6 JOE ETHERIDGE, T, Southern Methodist 54 7 (to Los Angeles Rams) 63 8 DAN ORLICH, E, Nevada 74 9 EVERETTE FAUNCE, B, Minnesota 83 10 (to Los Angeles Rams through Detroit Lions) .94 11 HARRY LARCHE, T, Arkansas State 103 12 REBEL STEINER, E, Alabama 114 13 AL MASTRANGELI, C, Illinois 123 14 BOBBY WILLIAMS, C, Texas Tech 134 15 KEN COOPER, G, Vanderbilt 143 16 GENE REMENAR, T, West Virginia 154 17 PAUL DEVINE, B, Heidelberg 163 18 FLOYD LEWIS, G, Southern Methodist 174 19 BOBBY FOLSOM, E, Southern Methodist 183 20 LARRY COONEY, B, Penn State 194 21 KENNETH KRANZ, B, Milwaukee Teachers 203 204 JIMMY FORD, B, Tulsa 234	19
Drafted alternately 3rd-2nd (4-25) 1 STAN HEATH, B, Nevada. 5 2 DAN DWORSKY, C, Michigan 15 3 LOUIS FERRY, T, Villanova. 25 4 BOB SUMMERHAYS, B, Utah 34 5 GLENN LEWIS, B, Texas Tech 43 6 JOE ETHERIDGE, T, Southern Methodist 54 7 (to Los Angeles Rams) 63 8 DAN ORLICH, E, Nevada 74 9 EVERETTE FAUNCE, B, Minnesota 83 10 (to Los Angeles Rams through Detroit Lions) 94 11 HARRY LARCHE, T, Arkansas State 103 12 REBEL STEINER, E, Alabama 114 13 AL MASTRANGELI, C, Illinois 123 14 BOBBY WILLIAMS, C, Texas Tech 134 15 KEN COOPER, G, Vanderbilt 143 16 GENE REMENAR, T, West Virginia 154 17 PAUL DEVINE, B, Heidelberg 163 18 FLOYD LEWIS, G, Southern Methodist 174 19 BOBBY FOLSOM, E, Southern Methodist 183 20 LARRY COONEY, B, Penn State 194 X KENNETH KRANZ, B, Milwaukee Teachers 203 22 JOHN KORDICH, B, Southern California 214 <tr< td=""><td> 19 JIM LIBER, HB, Xavier</td></tr<>	19 JIM LIBER, HB, Xavier
### Drafted alternately 3rd-2nd (4-25) 1 STAN HEATH, B, Nevada	19 JIM LIBER, HB, Xavier
Drafted alternately 3rd-2nd (4-25) 1 STAN HEATH, B, Nevada. 5 2 DAN DWORSKY, C, Michigan .15 3 LOUIS FERRY, T, Villanova. .25 4 BOB SUMMERHAYS, B, Utah .34 6 GLENN LEWIS, B, Texas Tech .43 6 JOE ETHERIDGE, T, Southern Methodist .54 7 (to Los Angeles Rams) .63 8 DAN ORLICH, E, Nevada .74 9 EVERETTE FAUNCE, B, Minnesota .83 10 (to Los Angeles Rams through Detroit Lions) .94 11 HARRY LARCHE, T, Arkansas State .103 12 REBEL STEINER, E, Alabama .114 13 AL MASTRANGELI, C, Illinois .123 14 SKEN COOPER, G, Vanderbilt .143 16 GENE REMENAR, T, West Virginia .154 17 PAUL DEVINE, B, Heidelberg .163 18 FLOYD LEWIS, G, Southern Methodist .174 19 BOBBY FOLSOM, E, Southern Methodist .183 20 LARRY COONEY, B, Penn State .194 21 KENNETH KRANZ, B, Milwaukee Teachers 203 22 JOHN KORDICH, B, Southern California .214 23 JIMMY FORD, B, Tulsa .234	19
Drafted alternately 3rd-2nd (4-25) 1 STAN HEATH, B, Nevada. 5 2 DAN DWORSKY, C, Michigan .15 3 LOUIS FERRY, T, Villanova. .25 4 BOB SUMMERHAYS, B, Utah .34 5 GLENN LEWIS, B, Texas Tech .43 6 JOE ETHERIDGE, T, Southern Methodist .54 7 (to Los Angeles Rams) .63 8 DAN ORLICH, E, Nevada .74 9 EVERETTE FAUNCE, B, Minnesota .83 10 (to Los Angeles Rams through Detroit Lions) .94 11 HARRY LARCHE, T, Arkansas State .103 12 REBEL STEINER, E, Alabama .114 13 AL MASTRANGELI, C, Illinois .123 14 BOBBY WILLIAMS, C, Texas Tech .134 15 KEN COOPER, G, Vanderbilt .143 16 GENE REMENAR, T, West Virginia .154 17 PAUL DEVINE, B, Heidelberg .163 18 FLOYD LEWIS, G, Southern Methodist .174 19 BOBBY FOLSOM, E, Southern Methodist .174 19 BOBBY FOLSOM, E, Southern Methodist .183 20 LARRY COONEY, B, Penn State .194 21 KENNETH KRANZ, B, Milwaukee Teachers 203 <td> 19 JIM LIBER, HB, Xavier</td>	19 JIM LIBER, HB, Xavier
### Drafted alternately 3rd-2nd (4-25) 1 STAN HEATH, B, Nevada	19 JIM LIBER, HB, Xavier
Drafted alternately 3rd-2nd (4-25) 1 STAN HEATH, B, Nevada. 5 2 DAN DWORSKY, C, Michigan 15 3 LOUIS FERRY, T, Villanova. 25 4 BOB SUMMERHAYS, B, Utah 34 5 GLENN LEWIS, B, Texas Tech 43 6 JOE ETHERIDGE, T, Southern Methodist 54 7 (to Los Angeles Rams) 63 8 DAN ORLICH, E, Nevada 74 9 EVERETTE FAUNCE, B, Minnesota 83 10 (to Los Angeles Rams through Detroit Lions) 94 11 HARRY LARCHE, T, Arkansas State 103 12 REBEL STEINER, E, Alabama 114 13 AL MASTRANGELI, C, Illinois 123 14 BOBBY WILLIAMS, C, Texas Tech 134 15 KEN COOPER, G, Vanderbilt 143 16 GENE REMENAR, T, West Virginia 154 17 PAUL DEVINE, B, Heidelberg 163 18 FLOYD LEWIS, G, Southern Methodist 174 19 BOBBY FOLSOM, E, Southern Methodist 174 20 JOHN KORDICH, B, Southern California 214 21 KENNETH KRANZ, B, Milwaukee Teachers 203 22 JHIMMY FORD, B, Tulsa 234	19 JIM LIBER, HB, Xavier
Drafted alternately 3rd-2nd (4-25) 1 STAN HEATH, B, Nevada. 5 2 DAN DWORSKY, C, Michigan .15 3 LOUIS FERRY, T, Villanova. .25 4 BOB SUMMERHAYS, B, Utah .34 5 GLENN LEWIS, B, Texas Tech .43 6 JOE FTHERIDGE, T, Southern Methodist .54 7 (to Los Angeles Rams) .63 8 DAN ORLICH, E, Nevada .74 9 EVERETTE FAUNCE, B, Minnesota .83 10 (to Los Angeles Rams through Detroit Lions) .94 11 HARRY LARCHE, T, Arkansas State .103 12 REBEL STEINER, E, Alabama .114 13 AL MASTRANGELI, C, Illinois .123 14 BOBBY WILLIAMS, C, Texas Tech .134 15 KEN COOPER, G, Vanderbilt .143 16 GENE REMENAR, T, West Virginia .154 17 PAUL DEVINE, B, Heidelberg .163 18 FLOYD LEWIS, G, Southern Methodist .174 19 BOBBY FOLSOM, E, Southern Methodist .174 20 JOHN KORDICH, B, Southern California .214 23 BILL KELLEY, E, Texas Tech .223 24 JIMMY FORD, B, Tulsa .234	19 JIM LIBER, HB, Xavier
Drafted alternately 3rd-2nd (4-25) 1 STAN HEATH, B, Nevada. 5 2 DAN DWORSKY, C, Michigan 15 3 LOUIS FERRY, T, Villanova. 25 4 BOB SUMMERHAYS, B, Utah 34 5 GLENN LEWIS, B, Texas Tech 43 6 JOE ETHERIDGE, T, Southern Methodist 54 7 (to Los Angeles Rams) 63 8 DAN ORLICH, E, Nevada 74 9 EVERETTE FAUNCE, B, Minnesota 83 10 (to Los Angeles Rams through Detroit Lions) 94 11 HARRY LARCHE, T, Arkansas State 103 12 REBEL STEINER, E, Alabama 114 13 AL MASTRANGELI, C, Illinois 123 14 BOBBY WILLIAMS, C, Texas Tech 134 15 KEN COOPER, G, Vanderbilt 143 16 GENE REMENAR, T, West Virginia 154 17 PAUL DEVINE, B, Heidelberg 163 18 FLOYD LEWIS, G, Southern Methodist 174 19 BOBBY FOLSOM, E, Southern Methodist 174 20 LARRY COONEY, B, Penn State 194 21 KENNETH KRANZ, B, Milwaukee Teachers 203 22 JOHN KORDICH, B, Southern California 214 <t< td=""><td> 19</td></t<>	19
Drafted alternately 3rd-2nd (4-25) 1 STAN HEATH, B, Nevada. 5 2 DAN DWORSKY, C, Michigan 15 3 LOUIS FERRY, T, Villanova. 25 4 BOB SUMMERHAYS, B, Utah 34 5 GLENN LEWIS, B, Texas Tech 43 6 JOE ETHERIDGE, T, Southern Methodist 54 7 (to Los Angeles Rams) 63 8 DAN ORLICH, E, Nevada 74 9 EVERETTE FAUNCE, B, Minnesota 83 10 (to Los Angeles Rams through Detroit Lions) .94 11 HARRY LARCHE, T, Arkansas State .103 12 REBEL STEINER, E, Alabama .114 13 AL MASTRANGELI, C, Illinois .123 14 BOBBY WILLIAMS, C, Texas Tech .134 15 KEN COOPER, G, Vanderbilt .143 16 GENE REMENAR, T, West Virginia .154 17 PAUL DEVINE, B, Heidelberg .163 18 FLOYD LEWIS, G, Southern Methodist .174 19 BOBBY FOLSOM, E, Southern Methodist .174 20 LARRY COONEY, B, Penn State .194 21 KENNETH KRANZ, B, Milwaukee Teachers 203 20 JHN KORDICH, B, Southern California .214 <	19 JIM LIBER, HB, Xavier
Drafted alternately 3rd-2nd (4-25) 1 STAN HEATH, B, Nevada. 5 2 DAN DWORSKY, C, Michigan 15 3 LOUIS FERRY, T, Villanova. 25 4 BOB SUMMERHAYS, B, Utah 34 5 GLENN LEWIS, B, Texas Tech 43 6 JOE ETHERIDGE, T, Southern Methodist 54 7 (to Los Angeles Rams) 63 8 DAN ORLICH, E, Nevada 74 9 EVERETTE FAUNCE, B, Minnesota 83 10 (to Los Angeles Rams through Detroit Lions) 94 11 HARRY LARCHE, T, Arkansas State 103 12 REBEL STEINER, E, Alabama 114 13 AL MASTRANGELI, C, Illinois 123 14 BOBBY WILLIAMS, C, Texas Tech 134 15 KEN COOPER, G, Vanderbilt 143 16 GENE REMENAR, T, West Virginia 154 17 PAUL DEVINE, B, Heidelberg 163 18 FLOYD LEWIS, G, Southern Methodist 174 19 BOBBY FOLSOM, E, Southern Methodist 183 20 JOHN KORDICH, B, Southern California 214 23 BILL KELLEY, E, Texas Tech 223 24 JIMMY FORD, B, Tulsa 234 25	19 JIM LIBER, HB, Xavier
Drafted alternately 3rd-2nd (4-25) 1 STAN HEATH, B, Nevada. 5 2 DAN DWORSKY, C, Michigan 15 3 LOUIS FERRY, T, Villanova. 25 4 BOB SUMMERHAYS, B, Utah 34 5 GLENN LEWIS, B, Texas Tech 43 6 JOE ETHERIDGE, T, Southern Methodist 54 7 (to Los Angeles Rams) 63 8 DAN ORLICH, E, Nevada 74 9 EVERETTE FAUNCE, B, Minnesota 83 10 (to Los Angeles Rams through Detroit Lions) 94 11 HARRY LARCHE, T, Arkansas State 103 12 REBEL STEINER, E, Alabama 114 13 AL MASTRANGELI, C, Illinois 123 14 BOBBY WILLIAMS, C, Texas Tech 134 15 KEN COOPER, G, Vanderbilt 143 16 GENE REMENAR, T, West Virginia 154 17 PAUL DEVINE, B, Heidelberg 163 18 FLOYD LEWIS, G, Southern Methodist 174 19 BOBBY FOLSOM, E, Southern Methodist 174 20 LARRY COONEY, B, Penn State 194 21 KENNETH KRANZ, B, Milwaukee Teachers 203 22 JOHN KORDICH, B, Southern California 214 <t< td=""><td> 19 JIM LIBER, HB, Xavier</td></t<>	19 JIM LIBER, HB, Xavier
Drafted alternately 3rd-2nd (4-25) 1 STAN HEATH, B, Nevada. 5 2 DAN DWORSKY, C, Michigan 15 3 LOUIS FERRY, T, Villanova. 25 4 BOB SUMMERHAYS, B, Utah 34 5 GLENN LEWIS, B, Texas Tech 43 6 JOE ETHERIDGE, T, Southern Methodist 54 7 (to Los Angeles Rams) 63 8 DAN ORLICH, E, Nevada 74 9 EVERETTE FAUNCE, B, Minnesota 83 10 (to Los Angeles Rams through Detroit Lions) 94 11 HARRY LARCHE, T, Arkansas State 103 12 REBEL STEINER, E, Alabama 114 13 AL MASTRANGELI, C, Illinois 123 14 BOBBY WILLIAMS, C, Texas Tech 134 15 KEN COOPER, G, Vanderbilt 143 16 GENE REMENAR, T, West Virginia 154 17 PAUL DEVINE, B, Heidelberg 163 18 FLOYD LEWIS, G, Southern Methodist 174 19 BOBBY FOLSOM, E, Southern Methodist 183 20 LARRY COONEY, B, Penn State 194 21 KENNETH KRANZ, B, Milwaukee Teachers 203 221 JOHN KORDICH, B, Southern California 214 <	19
Drafted alternately 3rd-2nd (4-25) 1 STAN HEATH, B, Nevada. 5 2 DAN DWORSKY, C, Michigan 15 3 LOUIS FERRY, T, Villanova. 25 4 BOB SUMMERHAYS, B, Utah 34 5 GLENN LEWIS, B, Texas Tech 43 6 JOE ETHERIDGE, T, Southern Methodist 54 7 (to Los Angeles Rams) 63 8 DAN ORLICH, E, Nevada 74 9 EVERETTE FAUNCE, B, Minnesota 83 10 (to Los Angeles Rams through Detroit Lions) 94 11 HARRY LARCHE, T, Arkansas State 103 12 REBEL STEINER, E, Alabama 114 13 AL MASTRANGELI, C, Illinois 123 14 BOBBY WILLIAMS, C, Texas Tech 134 15 KEN COOPER, G, Vanderbilt 143 16 GENE REMENAR, T, West Virginia 154 17 PAUL DEVINE, B, Heidelberg 163 18 FLOYD LEWIS, G, Southern Methodist 174 19 BOBBY FOLSOM, E, Southern Methodist 174 20 LARRY COONEY, B, Penn State 194 21 KENNETH KRANZ, B, Milwaukee Teachers 203 22 JOHN KORDICH, B, Southern California 214 <t< td=""><td> 19 JIM LIBER, HB, Xavier</td></t<>	19 JIM LIBER, HB, Xavier

1952 continued	
23 FRANK KAPRAL, G, Michigan State	
24 JOHN SCHEUTZNER, E, South Carolina279	
25 CHARLES LaPRADD, T, Florida	
26 CHARLES STOKES, T, Tennessee	
27 I.D. RUSSELL, B, Southern Methodist316	
28 BILL BARRETT, HB, Notre Dame	
29 BILL STRATTON, B, Lewis	
30 JACK FULKERSON, T, Southern Mississippi	
1953	
January 22, 1953 Drafted 6th	
1 AL CARMICHAEL, HB, Southern California 7	
2 GIL REICH, HB, Kansas	
3 BILL FORESTER, DT, Southern Methodist 31	
5 ROGER ZATKOFF, T, Michigan 55	
6 BOB KENNEDY, G, Wisconsin	
7 JIM RINGO, C, Syracuse 79	
8 LAUREN HARGROVÉ, HB, Georgia91	
9 FLOYD HARRAWOOD, T, Tulsa	
10 VICTOR RIMKUS, G, Holy Cross	
11 JOE JOHNSON, HB, Boston College 127	
12 DICK CURRAN, HB, Arizona State	
13 BOB ORDERS, C, West Virginia	
14 CHARLES WRENN, T, Texas Christian	
15 GENE HELWIG, HB, Tulsa	
16 JOHN HLAY, FB, Ohio State187	
17 BILL GEORGES, E, Texas	
18 JIM PHILBEE, HB, Bradley211	
19 BILL LUCKY, T, Baylor	
20 JOHN HARVILLE, HB, Texas Christian	
21 BOB CONWAY, HB, Alabama	
22 BILL TURNBEAUGH, T, Auburn	
23 BILL MURRAY, E, American International	
24 JIM HASLAM, T, Tennessee283	
25 IKE JONES, E, UCLA	
26 GEORGE BOZANIC, HB, Southern California	
27 JAMES McCONAUGHEY, E, Houston319	
28 ZACK JORDAN, HB, Colorado	
29 HENRY O'BRIEN, G, Boston College	
30 AL BARRY, G, Southern California 355	
1954	
1954 January 28, 1954	
1954 January 28, 1954	
1954 January 28, 1954 1a ART HUNTER, T, Notre Dame	
1954 January 28, 1954	
1954	
1954 Drafted 2nd	_
1954 Drafted 2nd	
1954	
1954	
1954	
1954	
1954	
1954	
1954	
1954	
1954	
1954	
1954	
1954	
1954	
1954	
1954	
1954	
1954	
1954	
1954	
1954	
1954	
1954	
1954	
1954	
1954	
1954	
1954 January 28, 1954 Drafted 2nd 1a ART HUNTER, T, Notre Dame	
1954	
1954	
1954 January 28, 1954 Drafted 2nd 1a ART HUNTER, T, Notre Dame 3 1b VERYL SWITZER, HB, Kansas State 4 (from New York Giants) 2 B0B FLECK, T, Syracuse 15 3 GEORGE TIMBERLAKE, G, Southern California 27 4 (to Washington Redskins for Johnny Papit) .39 4 TOM ALLMAN, FB, West Virginia .40 (from Baltimore Colts)	
1954	

	1955	
	ary 27-28, 1955	Drafted 4th
1	TOM BETTIS, G/LB, Purdue	5
2 3	JIM TEMP, DE, Wisconsin	1/
4	BUDDY LEAKE, HB, Oklahoma	
5	HANK BULLOUGH, G, Michigan State .	
6	NORM AMUNDSEN G Wisconsin	65
7	BOB CLEMENS, FB, Georgia JOHN CROUCH, E, Texas Christian ED CULPEPPER, T, Alabama ED COLPEPPER, T, Alabama	77
8	JOHN CROUCH, E, Texas Christian	89
9	ED CULPEPPER, T, Alabama	101
10	deunde nudeno, I, Aubuili	110
11	RON CLARK, HB, Nebraska	
12 13	ART WALKER, T, Michigan	
14	FRED BAER, HB, Michigan	161
15	GEORGE MACHOUKAS, C, Toledo	173
16	CHARLIE BRACKINS, QB, Prairie View	185
17	LYNN BEIGHTOL, QB, Maryland	
18	DOYLE NIX, DB, Southern Methodist	
19	ROBERT CARTER, T, Grambling State	
20a	CARL BOLT, HB, Southern Mississippi	
20b	BOB ANTKOWIAK, E, Bucknell	236
04	(from New York Giants for John Bauer)	0.45
21 22	LAVELL ISBELL, T, Houston	
23	ELTON SHAW, T, Louisiana State	
24	CHARLES BRYANT, G, Nebraska	
25	NATE BORDEN, E. Indiana	293
26	JIM JENNINGS, E. Missouri,	305
27	BOB PERRINGER, E, Washington State JACK SPEARS, T, Tennessee-Chattanooga	317
28	JACK SPEARS, T, Tennessee-Chattanooga	329
29	SAM PINO, FB, Boston University	
30	BOB SAIA, FB, Tulane	352
	1054	
	1730	
Nov.	1956 29, 1955 (Rounds 1-3); Jan. 17, 1956 (4-30)	Drafted 7th
1	JACK LOSCH, HB, Miami (Fla.)	8
1 2	JACK LOSCH, HB, Miami (Fla.) FORREST GREGG, T, Southern Method	8 dist 20
1 2 3	JACK LOSCH, HB, Miami (Fla.) FORREST GREGG, T, Southern Method (to Los Angeles Rams in Tom Dahms trade)	dist 32
1 2 3 4	JACK LOSCH, HB, Miami (Fia.). FORREST GREGG, T, Southern Metholic (to Los Angeles Rams in Tom Dahms trade) CECIL MORRIS, G, Oklahoma	dist
1 2 3 4 5	JACK LOSCH, HB, Miami (Fla.). FORREST GREGG, T, Southern Methol (to Los Angeles Rams in Tom Dahms trade) CECIL MORRIS, G, Oklahoma BOB SKORONSKI, T, Indiana	dist
1 2 3 4	JACK LOSCH, HB, Miami (Fla.). FORREST GREGG, T, Southern Metho (to Los Angeles Rams in Tom Dahms trade) CECIL MORRIS, G, Oklahoma BOB SKORONSKI, T, Indiana BOB BURRIS, HB, Oklahoma	
1 2 3 4 5 6	JACK LOSCH, HB, Miami (Fla.). FORREST GREGG, T, Southern Methol (to Los Angeles Rams in Tom Dahms trade) CECIL MORRIS, G, Oklahoma BOB SKORONSKI, T, Indiana	
1 2 3 4 5 6 7 8 9	JACK LOSCH, HB, Miami (Fla.). FORREST GREGG, T, Southern Methoo (to Los Angeles Rams in Tom Dahms trade). CECIL MORRIS, G, Oklahoma BOB SKORONSKI, T, Indiana BOB BURRIS, HB, Oklahoma HANK GREMMINGER, E, Baylor RUSS DENNIS, E, Maryland. GORDON DUVALL, FB, Southern California.	
1 2 3 4 5 6 7 8 9	JACK LOSCH, HB, Miami (Fla.). FORREST GREGG, T, Southern Methor (to Los Angeles Rams in Tom Dahms trade). CECIL MORRIS, G, Oklahoma BOB SKORONSKI, T, Indiana BOB BURRIS, HB, Oklahoma HANK GREMMINGER, E, Baylor RUSS DENNIS, E, Maryland. GORDON DUVALL, FB, Southern California. BOB LAUGHERY, FB, Maryland	
1 2 3 4 5 6 7 8 9 10	JACK LOSCH, HB, Miami (Fla.). FORREST GREGG, T, Southern Metho (to Los Angeles Rams in Tom Dahms trade). CECIL MORRIS, G, Oklahoma BOB SKORONSKI, T, Indiana BOB BURRIS, HB, Oklahoma HANK GREMMINGER, E, Baylor. RUSS DENNIS, E, Maryland. GORDON DUVALL, FB, Southern California BOB LAUGHERY, FB, Maryland MIKE HUDOCK, C, Miami (Fla.)	
1 2 3 4 5 6 7 8 9 10 11 12	JACK LOSCH, HB, Miami (Fla.). FORREST GREGG, T, Southern Methor (to Los Angeles Rams in Tom Dahms trade). CECIL MORRIS, G, Oklahoma. BOB SKORONSKI, T, Indiana BOB BURRIS, HB, Oklahoma HANK GREMMINGER, E, Baylor. RUSS DENNIS, E, Maryland. GORDON DUVALL, FB, Southern California. BOB LAUGHERY, FB, Maryland MIKE HUDOCK, C, Miami (Fla.) MAX BURNETT, HB, Arizona	8 dist 20
1 2 3 4 5 6 7 8 9 10 11 12 13	JACK LOSCH, HB, Miami (Fla.). FORREST GREGG, T, Southern Methor (to Los Angeles Rams in Tom Dahms trade). CECIL MORRIS, G, Oklahoma. BOB SKORONSKI, T, Indiana. BOB BURRIS, HB, Oklahoma. HANK GREMMINGER, E, Baylor. RUSS DENNIS, E, Maryland. GORDON DUYALL, FB, Southern California. BOB LAUGHERY, FB, Maryland MIKE HUDOCK, C, Miami (Fla.). MAX BURNETT, HB, Arizona JAMES MENSE, C, Notre Dame.	
1 2 3 4 5 6 7 8 9 10 11 12 13 14	JACK LOSCH, HB, Miami (Fla.). FORREST GREGG, T, Southern Metho (to Los Angeles Rams in Tom Dahms trade). CECIL MORRIS, G, Oklahoma BOB SKORONSKI, T, Indiana BOB BURRIS, HB, Oklahoma HANK GREMMINGER, E, Baylor RUSS DENNIS, E, Maryland. GORDON DUVALL, FB, Southern California BOB LAUGHERY, FB, Maryland MIKE HUDOCK, C, Miami (Fla.). MAX BURNETT, HB, Arizona JAMES MENSE, C, Notre Dame CHARLIE THOMAS, FB, Wisconsin	8 dist 20 32 44 56 68 80 92 104 116 128 140 152 164
1 2 3 4 5 6 7 8 9 10 11 12 13 14 15	JACK LOSCH, HB, Miami (Fla.). FORREST GREGG, T, Southern Methor (to Los Angeles Rams in Tom Dahms trade). CECIL MORRIS, G, Oklahoma. BOB SKORONSKI, T, Indiana BOB BURRIS, HB, Oklahoma. HANK GREMMINGER, E, Baylor. RUSS DENNIS, E, Maryland. GORDON DUVALL, FB, Southern California. BOB LAUGHERY, FB, Maryland MIKE HUDOCK, C, Miami (Fla.). MAX BURNETT, HB, Arizona JAMES MENSE, C, Notre Dame. CHARLIE THOMAS, FB, Wisconsin BUDDY ALLISTON, G, Mississippi.	8 dist . 20
1 2 3 4 5 6 7 8 9 10 11 12 13 14	JACK LOSCH, HB, Miami (Fla.). FORREST GREGG, T, Southern Methor (to Los Angeles Rams in Tom Dahms trade). CECIL MORRIS, G, Oklahoma BOB SKORONSKI, T, Indiana BOB BURRIS, HB, Oklahoma HANK GREMMINGER, E, Baylor. RUSS DENNIS, E, Maryland. GORDON DUVALL, FB, Southern California. BOB LAUGHERY, FB, Maryland MIKE HUDOCK, C, Miami (Fla.). MAX BURNETT, HB, Arizona JAMES MENSE, C, Notre Dame CHARLIE THOMAS, FB, Wisconsin BUDDY ALLISTON, G, Mississippi. CURTIS LYNCH, T, Alabama	8 dist 200 32 44 56 68 80 92 104 116 128 140 152 164 176 188 188
1 2 3 4 5 6 7 8 9 10 11 12 13 14 15 16	JACK LOSCH, HB, Miami (Fla.). FORREST GREGG, T, Southern Methor (to Los Angeles Rams in Tom Dahms trade). CECIL MORRIS, G, Oklahoma BOB SKORONSKI, T, Indiana BOB BURRIS, HB, Oklahoma HANK GREMMINGER, E, Baylor. RUSS DENNIS, E, Maryland. GORDON DUVALL, FB, Southern California. BOB LAUGHERY, FB, Maryland MIKE HUDOCK, C, Miami (Fla.) MAX BURNETT, HB, Arizona JAMES MENSE, C, Notre Dame CHARLIE THOMAS, FB, Wisconsin BUDDY ALLISTON, G, Mississippi. CURTIS LYNCH, T, Alabama BART STARR, QB, Alabama STAN INTIHAR, E, Cornell	8 dist 20 32 32 32 32 32 32 32 32 32 32 32 32 32
1 2 3 4 5 6 7 8 9 10 11 12 13 14 15 16 17 18 19	JACK LOSCH, HB, Miami (Fla.). FORREST GREGG, T, Southern Methor (to Los Angeles Rams in Tom Dahms trade). CECIL MORRIS, G, Oklahoma BOB SKORONSKI, T, Indiana BOB BURRIS, HB, Oklahoma HANK GREMMINGER, E, Baylor RUSS DENNIS, E, Maryland. GORDON DUYALL, FB, Southern California BOB LAUGHERY, FB, Maryland MIKE HUDOCK, C, Miami (Fla.) MAX BURNETT, HB, Arizona JAMES MENSE, C, Notre Dame CHARLIE THOMAS, FB, Wisconsin BUDDY ALLISTON, G, Mississippi. CURTIS LYNCH, T, Alabama BART STARR, QB, Alabama STAN INTIHAR, E, Cornell KEN VAKEY, E, Texas Tech	
1 2 3 4 5 6 7 8 9 10 11 12 13 14 15 16 17 18 19 20	JACK LOSCH, HB, Miami (Fla.). FORREST GREGG, T, Southern Methor (to Los Angeles Rams in Tom Dahms trade). CECIL MORRIS, G, Oklahoma BOB SKORONSKI, T, Indiana BOB BURRIS, HB, Oklahoma HANK GREMMINGER, E, Baylor RUSS DENNIS, E, Maryland. GORDON DUYALL, FB, Southern California BOB LAUGHERY, FB, Maryland MIKE HUDOCK, C, Miami (Fla.) MAX BURNETT, HB, Arizona JAMES MENSE, C, Notre Dame CHARLIE THOMAS, FB, Wisconsin BUDDY ALLISTON, G, Mississippi. CURTIS LYNCH, T, Alabama BART STARR, QB, Alabama STAN INTIHAR, E, Cornell KEN VAKEY, E, Texas Tech	
1 2 3 4 5 6 7 8 9 10 11 12 13 14 15 16 17 18 19 20 21	JACK LOSCH, HB, Miami (Fla.). FORREST GREGG, T, Southern Metho (to Los Angeles Rams in Tom Dahms trade). CECIL MORRIS, G, Oklahoma BOB SKORONSKI, T, Indiana BOB BURRIS, HB, Oklahoma HANK GREMMINGER, E, Baylor RUSS DENNIS, E, Maryland. GORDON DUVALL, FB, Southern California. BOB LAUGHERY, FB, Maryland MIKE HUDOCK, C, Miami (Fla.). MAX BURNETT, HB, Arizona JAMES MENSE, C, Notre Dame CHARLIE THOMAS, FB, Wisconsin BUDDY ALLISTON, G, Mississippi. CURTIS LYNCH, T, Alabama STAN INTIHAR, E, Cornell KEN VAKEY, E, Texas Tech CLYDE LETBETTER, G, Baylor HAL O'BRIEN, FB, Southern Methodist	8 dist 20 32 32 32 32 32 32 32 32 32 32 32 32 32
1 2 3 4 5 6 7 8 9 10 11 12 13 14 15 16 17 18 19 20 21 22	JACK LOSCH, HB, Miami (Fla.). FORREST GREGG, T, Southern Metho (to Los Angeles Rams in Tom Dahms trade). CECIL MORRIS, G, Oklahoma BOB SKORONSKI, T, Indiana BOB BURRIS, HB, Oklahoma HANK GREMMINGER, E, Baylor. RUSS DENNIS, E, Maryland. GORDON DUVALL, FB, Southern California BOB LAUGHERY, FB, Maryland MIKE HUDOCK, C, Miami (Fla.) MAX BURNETT, HB, Arizona JAMES MENSE, C, Notre Dame CHABLIE THOMAS, FB, Wisconsin BUDDY ALLISTON, G, Mississippi. CURTIS LYNCH, T, Alabama BART STARR, QB, Alabama STAN INTIHAR, E, Cornell KEN VAKEY, E, Texas Tech CLYDE LETBETTER, G, Baylor HAL O'BRIEN, FB, Southern Methodist JOHN POPSON, HB, Furman	8 dist 20 322 342 44 56 80 92 104 116 118 140 152 164 164 176 188 200 212 212 224 236 248 260
1 2 3 4 5 6 7 8 9 10 11 12 13 14 15 16 17 18 19 20 21 22 23	JACK LOSCH, HB, Miami (Fla.). FORREST GREGG, T, Southern Metho (to Los Angeles Rams in Tom Dahms trade). CECIL MORRIS, G, Oklahoma BOB SKORONSKI, T, Indiana BOB BURRIS, HB, Oklahoma HANK GREMMINGER, E, Baylor RUSS DENNIS, E, Maryland. GORDON DUYALL, FB, Southern California BOB LAUGHERY, FB, Maryland MIKE HUDOCK, C, Miami (Fla.). MAX BURNETT, HB, Arizona JAMES MENSE, C, Notre Dame CHABLIE THOMAS, FB, Wisconsin BUDDY ALLISTON, G, Mississippi. CURTIS LYNCH, T, Alabama BART STARR, QB, Alabama STAN INTIHAR, E, Cornell KEN VAKEY, E, Texas Tech CLYDE LETBETTER, G, Baylor HAL O'BRIEN, FB, Southern Methodist JOHN POPSON, HB, Furman JESSE BIRCHFIELD, G, Duke	
1 2 3 4 5 6 6 7 8 9 10 11 12 13 14 15 16 17 18 19 20 21 22 23 24	JACK LOSCH, HB, Miami (Fla.). FORREST GREGG, T, Southern Metho (to Los Angeles Rams in Tom Dahms trade). CECIL MORRIS, G, Oklahoma BOB SKORONSKI, T, Indiana BOB BURRIS, HB, Oklahoma HANK GREMMINGER, E, Baylor RUSS DENNIS, E, Maryland. GORDON DUVALL, FB, Southern California. BOB LAUGHERY, FB, Maryland MIKE HUDOCK, C, Miami (Fla.). MAX BURNETT, HB, Arizona JAMES MENSE, C, Notre Dame CHARLIE THOMAS, FB, Wisconsin BUDDY ALLISTON, G, Mississippi. CURTIS LYNCH, T, Alabama BART STARR, QB, Alabama STAN INTIHAR, E, Cornell KEN VAKEY, E, Texas Tech CLYDE LETBETTER, G, Baylor HAL O'BRIEN, FB, Southern Methodist JOHN POPSON, HB, Furman JESSE BIRCHFIELD, G, Duke DON WILSON, C, Rice	8 dist 20 .322 .44 .44 .45 .68 .80 .92 .104 .116 .128 .140 .152 .152 .164 .176 .212 .212 .224 .236 .236 .248 .260 .250 .284 .260 .284 .284 .282 .284 .284
1 2 3 4 5 6 7 8 9 10 11 12 13 14 15 16 17 18 19 20 21 22 23	JACK LOSCH, HB, Miami (Fla.). FORREST GREGG, T, Southern Methor (to Los Angeles Rams in Tom Dahms trade). CECIL MORRIS, G, Oklahoma. BOB SKORONSKI, T, Indiana. BOB BURRIS, HB, Oklahoma. HANK GREMMINGER, E, Baylor. RUSS DENNIS, E, Maryland. GORDON DUYALL, FB, Southern California. BOB LAUGHERY, FB, Maryland MIKE HUDOCK, C, Miami (Fla.). MAX BURNETT, HB, Arizona. JAMES MENSE, C, Notre Dame. CHARLIE THOMAS, FB, Wisconsin BUDDY ALLISTON, G, Mississippi. CURTIS LYNCH, T, Alabama. BART STARR, QB, Alabama. STAN INTIHAR, E, Cornell KEN VAKEY, E, Texas Tech CLYDE LETBETTER, G, Baylor. HAL O'BRIEN, FB, Southern Methodist JOHN POPSON, HB, Furman JESSE BIRCHFIELD, G, Duke. DON WILSON, C, Rice. FRANZ KOENEKE, E, Minnesota. DICK GOEHE, T, Mississippi.	
1 2 3 4 5 6 7 8 9 10 11 12 13 14 15 16 17 18 19 20 21 22 23 24 25	JACK LOSCH, HB, Miami (Fla.). FORREST GREGG, T, Southern Methor (to Los Angeles Rams in Tom Dahms trade). CECIL MORRIS, G, Oklahoma. BOB SKORONSKI, T, Indiana. BOB BURRIS, HB, Oklahoma. HANK GREMMINGER, E, Baylor. RUSS DENNIS, E, Maryland. GORDON DUYALL, FB, Southern California. BOB LAUGHERY, FB, Maryland MIKE HUDOCK, C, Miami (Fla.). MAX BURNETT, HB, Arizona. JAMES MENSE, C, Notre Dame. CHARLIE THOMAS, FB, Wisconsin BUDDY ALLISTON, G, Mississippi. CURTIS LYNCH, T, Alabama. BART STARR, QB, Alabama. STAN INTIHAR, E, Cornell KEN VAKEY, E, Texas Tech CLYDE LETBETTER, G, Baylor. HAL O'BRIEN, FB, Southern Methodist JOHN POPSON, HB, Furman JESSE BIRCHFIELD, G, Duke. DON WILSON, C, Rice. FRANZ KOENEKE, E, Minnesota. DICK GOEHE, T, Mississippi.	
1 2 3 4 5 6 7 8 9 10 11 12 13 14 15 16 17 18 19 20 21 22 23 24 25 26	JACK LOSCH, HB, Miami (Fla.). FORREST GREGG, T, Southern Metho (to Los Angeles Rams in Tom Dahms trade). CECIL MORRIS, G, Oklahoma BOB SKORONSKI, T, Indiana BOB BURRIS, HB, Oklahoma HANK GREMMINGER, E, Baylor RUSS DENNIS, E, Maryland. GORDON DUVALL, FB, Southern California BOB LAUGHERY, FB, Maryland MIKE HUDOCK, C, Miami (Fla.) MAX BURNETT, HB, Arizona JAMES MENSE, C, Notre Dame CHARLIE THOMAS, FB, Wisconsin BUDDY ALLISTON, G, Mississippi CURTIS LYNCH, T, Alabama STAN INTIHAR, E, Cornell KEN VAKEY, E, Texas Tech CLYDE LETBETTER, G, Baylor HAL O'BRIEN, FB, Southern Methodist JOHN POPSON, HB, Furman JESSE BIRCHFIELD, G, Duke DON WILSON, C, Rice FRANZ KOENEKE, E, Minnesota DICK GOEHE, T, Mississippi DICK KOLIAN, E, Wisconsin BOB LANCE, QB, Florida	8 dist 20 .32 .44 .44 .45 .68 .80 .92 .104 .116 .128 .140 .152 .164 .176 .200 .212 .242 .224 .260 .272 .284 .296 .308 .308 .320 .308 .332 .332
1 2 3 4 5 6 7 8 9 10 11 12 13 14 15 16 17 18 19 20 21 22 23 24 25 26 27 28 29	JACK LOSCH, HB, Miami (Fla.). FORREST GREGG, T, Southern Methor (to Los Angeles Rams in Tom Dahms trade). CECIL MORRIS, G, Oklahoma BOB SKORONSKI, T, Indiana BOB BURRIS, HB, Oklahoma HANK GREMMINGER, E, Baylor. RUSS DENNIS, E, Maryland. GORDON DUYALL, FB, Southern California BOB LAUGHERY, FB, Maryland MIKE HUDOCK, C, Miami (Fla.). MAX BURNETT, HB, Arizona JAMES MENSE, C, Notre Dame CHARLIE THOMAS, FB, Wisconsin BUDDY ALLISTON, G, Mississippi. CURTIS LYNCH, T, Alabama BART STARR, QB, Alabama STAN INTIHAR, E, Cornell KEN VAKEY, E, Texas Tech CLYDE LETBETTER, G, Baylor HAL O'BRIEN, FB, Southern Methodist JOHN POPSON, HB, Furman JESSE BIRCHFIELD, G, Duke DON WILSON, C, Rice FRAMZ KOENEKE, E, Minnesota DICK GOEHE, T, Mississippi DICK KOLIAN, E, Wisconsin BOB LANCE, OB, Florida VESTER NEWCOMB, C, Southwest J.C.	
1 2 3 4 5 6 7 8 9 10 11 12 13 14 15 16 17 18 19 20 21 22 23 24 25 26 27 28	JACK LOSCH, HB, Miami (Fla.). FORREST GREGG, T, Southern Metho (to Los Angeles Rams in Tom Dahms trade). CECIL MORRIS, G, Oklahoma BOB SKORONSKI, T, Indiana BOB BURRIS, HB, Oklahoma HANK GREMMINGER, E, Baylor RUSS DENNIS, E, Maryland. GORDON DUVALL, FB, Southern California BOB LAUGHERY, FB, Maryland MIKE HUDOCK, C, Miami (Fla.) MAX BURNETT, HB, Arizona JAMES MENSE, C, Notre Dame CHARLIE THOMAS, FB, Wisconsin BUDDY ALLISTON, G, Mississippi CURTIS LYNCH, T, Alabama STAN INTIHAR, E, Cornell KEN VAKEY, E, Texas Tech CLYDE LETBETTER, G, Baylor HAL O'BRIEN, FB, Southern Methodist JOHN POPSON, HB, Furman JESSE BIRCHFIELD, G, Duke DON WILSON, C, Rice FRANZ KOENEKE, E, Minnesota DICK GOEHE, T, Mississippi DICK KOLIAN, E, Wisconsin BOB LANCE, QB, Florida	
1 2 3 4 5 6 7 8 9 10 11 12 13 14 15 16 17 18 19 20 21 22 23 24 25 26 27 28 29	JACK LOSCH, HB, Miami (Fla.). FORREST GREGG, T, Southern Methor (to Los Angeles Rams in Tom Dahms trade). CECIL MORRIS, G, Oklahoma BOB SKORONSKI, T, Indiana BOB BURRIS, HB, Oklahoma HANK GREMMINGER, E, Baylor. RUSS DENNIS, E, Maryland. GORDON DUYALL, FB, Southern California BOB LAUGHERY, FB, Maryland MIKE HUDOCK, C, Miami (Fla.). MAX BURNETT, HB, Arizona JAMES MENSE, C, Notre Dame CHARLIE THOMAS, FB, Wisconsin BUDDY ALLISTON, G, Mississippi. CURTIS LYNCH, T, Alabama BART STARR, QB, Alabama STAN INTIHAR, E, Cornell KEN VAKEY, E, Texas Tech CLYDE LETBETTER, G, Baylor HAL O'BRIEN, FB, Southern Methodist JOHN POPSON, HB, Furman JESSE BIRCHFIELD, G, Duke DON WILSON, C, Rice FRAMZ KOENEKE, E, Minnesota DICK GOEHE, T, Mississippi DICK KOLIAN, E, Wisconsin BOB LANCE, OB, Florida VESTER NEWCOMB, C, Southwest J.C.	
1 2 3 4 5 6 7 8 9 10 11 12 13 14 15 16 17 18 19 20 21 22 23 24 25 26 27 28 29	JACK LOSCH, HB, Miami (Fla.). FORREST GREGG, T, Southern Methor (to Los Angeles Rams in Tom Dahms trade). CECIL MORRIS, G, Oklahoma BOB SKORONSKI, T, Indiana BOB BURRIS, HB, Oklahoma HANK GREMMINGER, E, Baylor. RUSS DENNIS, E, Maryland. GORDON DUYALL, FB, Southern California BOB LAUGHERY, FB, Maryland MIKE HUDOCK, C, Miami (Fla.). MAX BURNETT, HB, Arizona JAMES MENSE, C, Notre Dame CHARLIE THOMAS, FB, Wisconsin BUDDY ALLISTON, G, Mississippi. CURTIS LYNCH, T, Alabama BART STARR, QB, Alabama STAN INTIHAR, E, Cornell KEN VAKEY, E, Texas Tech CLYDE LETBETTER, G, Baylor HAL O'BRIEN, FB, Southern Methodist JOHN POPSON, HB, Furman JESSE BIRCHFIELD, G, Duke DON WILSON, C, Rice FRAMZ KOENEKE, E, Minnesota DICK GOEHE, T, Mississippi DICK KOLIAN, E, Wisconsin BOB LANCE, OB, Florida VESTER NEWCOMB, C, Southwest J.C.	

Ray Nitschke University of Illinois 1958





Jim Taylor Louisiana State 1958

				19	57		
Nov. 27	, 1956	(Rounds	1-4);	Jan.	31,	1957	(5-30)

BONUS CHOICE: PAUL HORNUNG, HB, Notre Dame . . . 1

Drafted alternately 3rd-5th-4th (Rounds 1-4); Drafted alternately 3rd-2nd (5-30)

1	RON KRAMER, E, Michigan 4
2	JOEL WELLS, HB, Clemson
3	DALTON TRUAX, T, Tulane
4	CARL VEREEN, T, Georgia Tech 41
5	(to Cleveland Browns for Don King)
6	(to Cleveland Browns for John Sandusky)63
6	JACK NISBY, G, Pacific70
	(from Chicago Cardinals for Tom Dahms)
7	FRANK GILLIAM, E, Iowa76
8	GEORGE BELOTTI, C, Southern California
9	KEN WINEBURG, HB, Texas Christian
10	GARY GUSTAFSON, G, Gustavus Adolphus111
11	JIM ROSEBORO, HB, Ohio State
12a	ED SULLIVAN, C, Notre Dame
12b	GLENN BESTOR, B, Wisconsin
	(from New York Giants for Jack Spinks)
13	
14	RUDY SCHOENDORF, T, Miami (Ohio)

 15
 PAT HINTON, G, Louisiana Tech
 172

 16
 ED BUCKINGHAM, T, Minnesota
 183

 17
 DON BOUDREAUX, T, Houston
 196

 18
 CREDELL GRENN, HB, Washington
 207

 19
 ERNIE DANJEAN, G, Auburn
 220

 20
 PERCY OLIVER, G, Illinois
 231

 1
 CHARLES MEHRER, T, Missouri
 244

 22
 RON QUILLIAN, QB, Tulane
 255

 23
 JOHN SYMANK, DB, Florida
 268

 24
 CHARLES LEYENDECKER, T, Southern Methodist
 279

 25
 JERRY JOHNSON, T, St. Norbert
 292

 26
 BUDDY BASS, E, Duke
 303

 27
 MARTIN BOOHER, T, Wisconsin
 316

 28
 DAVE HERBOLD, G, Minnesota
 327

 29
 HOWARD DARE, RB, Maryland
 340

	1958
Dec.	2, 1957 (Rounds 1-4); Jan. 28, 1958 (5-30)
	Drafted 2nd (Rounds 1-4); Drafted alternately 2nd-1st (5-30)
1	DAN CURRIE, C, Michigan State 3
2	JIM TAYLOR, FB, Louisiana State 15
3a	DICK CHRISTY, HB, North Carolina State27
3b	RAY NITSCHKE, B, Illinois 36
	(from New York Giants for John Martinkovic)
4	JERRY KRAMER, G, Idaho
5	JOE FRANCIS, QB, Oregon State
6 7	KEN GRAY, T, Howard Payne
8	MIKE BILL, C, Syracuse
9	NORM JAROCK, HB, St. Norbert
10	CARL JOHNSON, T, Illinois
11	HARRY HORTON, E, Wichita
12	WAYNE MILLER, E, Baylor
13	GENE COOK, E, Toledo147
14	HARRY HAUFFE, T, South Dakota
15	TOM NEWELL, HB, Drake
16	ARLEY FINLEY, T, Georgia Tech
17	JOE REESE, E, Arkansas Tech
18	CHARLES STRID, G, Syracuse
19	(to Chicago Bears for Lee Hermsen)
20	JOHN DUBOSE, HB, Trinity (Texas)230
21	JERRY KERSHNER, T, Oregon243
22	DICK MAGGARD, HB, College of Idaho
23	JACK ASHTON, G, South Carolina
24	JOHN JERECK, T, Detroit
25 26	LARRY PLENTY, HB, Boston College
27	ESKER HARRIS, G, UCLA .302 NEIL HABIG, C, Purdue .315
28	DAVE CROWELL, G, Washington State
29	ROBERT HAYNES, T, Sam Houston State
30	JOHN PETERS, T, Houston
	1959
Dac	2 1058 (Pounds 1-4): Jan 21 1050 (5-30) Drafted 1st
	2, 1958 (Rounds 1-4); Jan. 21, 1959 (5-30) Drafted 1st
1	2, 1958 (Rounds 1-4); Jan. 21, 1959 (5-30)
	2, 1958 (Rounds 1-4); Jan. 21, 1959 (5-30) Drafted 1st RANDY DUNCAN, QB, Iowa ALEX HAWKINS, HB, South Carolina
1	2, 1958 (Rounds 1-4); Jan. 21, 1959 (5-30)
1 2 3	2, 1958 (Rounds 1-4); Jan. 21, 1959 (5-30) Drafted 1st RANDY DUNCAN, QB, Iowa .1 ALEX HAWKINS, HB, South Carolina .13 BOYD DOWLER, E, Colorado .25
1 2 3 4	2, 1958 (Rounds 1-4); Jan. 21, 1959 (5-30) Drafted 1st RANDY DUNCAN, QB, Iowa .1 ALEX HAWKINS, HB, South Carolina .13 BOYD DOWLER, E, Colorado 25 (to Cleveland Browns for Len Ford) .37
1 2 3 4 5 5	2, 1958 (Rounds 1-4); Jan. 21, 1959 (5-30) Drafted 1st RANDY DUNCAN, QB, Iowa .1 ALEX HAWKINS, HB, South Carolina .13 BOYD DOWLER, E, Colorado .25 (to Cleveland Browns for Len Ford) .37 (to Washington Redskins for J.D. Kimmel) .49 ANDY CYERCKO, G, Northwestern .55 (from Pittsburgh Steelers for Dick Christy)
1 2 3 4 5 5	2, 1958 (Rounds 1-4); Jan. 21, 1959 (5-30) Drafted 1st RANDY DUNCAN, QB, Iowa .1 ALEX HAWKINS, HB, South Carolina .13 BOYD DOWLER, E, Colorado .25 (to Cleveland Browns for Len Ford) .37 (to Washington Redskins for JD. Kimmel) .49 ANDY CVERCKO, G, Northwestern .55 (from Pittsburgh Steelers for Dick Christy) WILLIE TAYLOR, C, Florida A&M. .61
1 2 3 4 5 5 6 7a	2, 1958 (Rounds 1-4); Jan. 21, 1959 (5-30) Drafted 1st RANDY DUNCAN, QB, Iowa 1.1 ALEX HAWKINS, HB, South Carolina 1.3 BOYD DOWLER, E, Colorado 25 (to Cleveland Browns for Len Ford) .37 (to Washington Redskins for J.D. Kimmel) 49 ANDY CYERCKO, G, Northwestern 55 (from Pittsburgh Steelers for Dick Christy) WILLIE TAYLOR, C, Florida A&M. 61 BOBBY JACKSON, HB, Alabama 73
1 2 3 4 5 5	2, 1958 (Rounds 1-4); Jan. 21, 1959 (5-30) Drafted 1st RANDY DUNCAN, QB, Iowa .1 ALEX HAWKINS, HB, South Carolina .13 BOYD DOWLER, E, Colorado .25 (to Cleveland Browns for Len Ford) .37 (to Washington Redskins for J.D. Kimmel) .49 ANDY CVERCKO, G, Northwestern .55 (from Pittsburgh Steelers for Dick Christy) WILLIE TAYLOR, C, Florida A&M .61 BOBBY JACKSON, HB, Alabama .73 GARY RAID, T, Willamette .83
1 2 3 4 5 5 5 7a 7b	2, 1958 (Rounds 1-4); Jan. 21, 1959 (5-30) Drafted 1st RANDY DUNCAN, QB, Iowa .1 ALEX HAWKINS, HB, South Carolina .13 BOYD DOWLER, E, Colorado .25 (to Cleveland Browns for Len Ford) .37 (to Washington Redskins for J.D. Kimmel) .49 ANDY CYERCKO, G, Northwestern .55 (from Pittsburgh Steelers for Dick Christy) WILLIE TAYLOR, C, Florida A&M. .61 BOBBY JACKSON, HB, Alabama .73 GARY RAID, T, Willamette .83 (from New York Giants for Al Berry)
1 2 3 4 5 5 5 6 7a 7b	2, 1958 (Rounds 1-4); Jan. 21, 1959 (5-30) Drafted 1st RANDY DUNCAN, QB, Iowa 1.1 BEYD DOWLER, E, South Carolina 1.3 BOYD DOWLER, E, Colorado 25 (to Cleveland Browns for Len Ford) .37 (to Washington Redskins for J.D. Kimmel) 49 ANDY CYERCKO, G, Northwestern 55 (from Pittsburgh Steelers for Dick Christy) WILLIE TAYLOR, C, Florida A&M. 61 BOBBY JACKSON, HB, Alabama 73 GARY RAID, T, Willamette 83 (from New York Giants for Al Berry) BUDDY MAYFIELD, E, South Carolina 85
1 2 3 4 5 5 5 7a 7b	2, 1958 (Rounds 1-4); Jan. 21, 1959 (5-30) Drafted 1st RANDY DUNCAN, QB, Iowa
1 2 3 4 5 5 5 6 7a 7b 8a 8b	2, 1958 (Rounds 1-4); Jan. 21, 1959 (5-30) Drafted 1st RANDY DUNCAN, QB, Iowa .1 ALEX HAWKINS, HB, South Carolina .13 BOYD DOWLER, E, Colorado .25 (to Cleveland Browns for Len Ford) .37 (to Washington Redskins for J.D. Kimmel) .49 ANDY CVERCKO, G, Northwestern .55 (from Pittsburgh Steelers for Dick Christy) WILLIE TAYLOR, C, Florida A&M. .61 BOBBY JACKSON, HB, Alabama .73 GARY RAID, T, Willamette .83 (from New York Giants for Al Berry) BUDDY MAYFIELD, E, South Carolina .85 BOB LARABA, HB, Texas-El Paso .95 (from Cleveland Browns for Dick Deschaine) .95
1 2 3 4 5 5 5 6 7a 7b 8a 8b	2, 1958 (Rounds 1-4); Jan. 21, 1959 (5-30) Drafted 1st RANDY DUNCAN, QB, Iowa .1 ALEX HAWKINS, HB, South Carolina .13 BOYD DOWLER, E, Colorado .25 (to Cleveland Browns for Len Ford) .37 (to Washington Redskins for JD. Kimmel) .49 ANDY CYERCKO, G, Northwestern .55 (from Pittsburgh Steelers for Dick Christy) WILLIE TAYLOR, C, Florida A&M. .61 BOBBY JACKSON, HB, Alabama .73 GARY RAID, T, Willamette .83 (from New York Giants for Al Berry) BUDDY MAYFIELD, E, South Carolina .85 BOB LARABA, HB, Texas-El Paso .95 (from Cleveland Browns for Dick Deschaine) .97
1 2 3 4 5 5 5 6 7a 7b 8a 8b 9 10	2, 1958 (Rounds 1-4); Jan. 21, 1959 (5-30) Drafted 1st RANDY DUNCAN, QB, Iowa
1 2 3 4 5 5 5 6 7a 7b 8a 8b	2, 1958 (Rounds 1-4); Jan. 21, 1959 (5-30) Drafted 1st RANDY DUNCAN, QB, Iowa .1 ALEX HAWKINS, HB, South Carolina .13 BOYD DOWLER, E, Colorado .25 (to Cleveland Browns for Len Ford) .37 (to Washington Redskins for JD. Kimmel) .49 ANDY CYERCKO, G, Northwestern .55 (from Pittsburgh Steelers for Dick Christy) WILLIE TAYLOR, C, Florida A&M. .61 BOBBY JACKSON, HB, Alabama .73 GARY RAID, T, Willamette .83 (from New York Giants for Al Berry) BUDDY MAYFIELD, E, South Carolina .85 BOB LARABA, HB, Texas-El Paso .95 (from Cleveland Browns for Dick Deschaine) .97
1 2 3 4 5 5 5 6 7a 7b 8a 8b 9 10 11	2, 1958 (Rounds 1-4); Jan. 21, 1959 (5-30) Drafted 1st RANDY DUNCAN, QB, Iowa .1 ALEX HAWKINS, HB, South Carolina .13 BOYD DOWLER, E, Colorado .25 (to Cleveland Browns for Len Ford) .37 (to Washington Redskins for J.D. Kimmel) .49 ANDY CVERCKO, G, Northwestern .55 (from Pittsburgh Steelers for Dick Christy) WILLIE TAYLOR, C, Florida A&M. .61 BOBBY JACKSON, HB, Alabama .73 GARY RAID, T, Willamette .83 (from New York Giants for Al Berry) BUDDY MAYFIELD, E, South Carolina .85 SOB LARABA, HB, Texas-El Paso .95 (from Cleveland Browns for Dick Deschaine) .97 SAM TUCCIO, G/T, Southern Mississippi .109 BOB WEBB, QB, St. Ambrose .121
1 2 3 4 5 5 5 6 7a 7b 8a 8b 9 10 11 12 13 14	2, 1958 (Rounds 1-4); Jan. 21, 1959 (5-30) Drafted 1st RANDY DUNCAN, QB, Iowa
1 2 3 4 5 5 5 6 7a 7b 8a 8b 9 10 11 12 13 14 15	2, 1958 (Rounds 1-4); Jan. 21, 1959 (5-30) Drafted 1st RANDY DUNCAN, QB, Iowa .1 ALEX HAWKINS, HB, South Carolina .13 BOYD DOWLER, E, Colorado .25 (to Cleveland Browns for Len Ford) .37 (to Washington Redskins for J.D. Kimmel) .49 ANDY CVERCKO, G, Northwestern .55 (from Pittsburgh Steelers for Dick Christy) WILLIE TAYLOR, C, Florida A&M. .61 BOBBY JACKSON, HB, Alabama .73 GARY RAID, T, Willamette .83 (from New York Giants for Al Berry) BUDDY MAYFIELD, E, South Carolina .85 DBO LARABA, HB, Texas-El Paso .95 (from Cleveland Browns for Dick Deschaine) .96 GEORGE DIXON, HB, Bridgeport .97 SAM TUCCIO, G/T, Southern Mississippi .109 BOB WEBB, QB, St. Ambrose .121 LARRY HALL, G, Missouri Valley .133 JIM HURD, FB, Albion .145 KEN KERR, G, Arizona State .157 DICK TETEAK, G, Wisconsin .169
1 2 3 4 5 5 5 6 7a 7b 8a 8b 9 10 11 12 13 14 15 16	2, 1958 (Rounds 1-4); Jan. 21, 1959 (5-30) Drafted 1st RANDY DUNCAN, QB, Iowa 1.1 BOYD DOWLER, E, Colorado 25 (to Cleveland Browns for Len Ford) .37 (to Washington Redskins for J.D. Kimmel) .49 ANDY CVERCKO, G, Northwestern .55 (from Pittsburgh Steelers for Dick Christy) WILLIE TAYLOR, C, Florida A&M. .61 BOBBY JACKSON, HB, Alabama .73 GARY RAID, T, Willamette .83 (from New York Giants for Al Berry) BUDDY MAYFIELD, E, South Carolina .85 BUB LARABA, HB, Texas-El Paso .95 (from Cleveland Browns for Dick Deschaine) GEORGE DIXON, HB, Bridgeport .97 SAM TUCCIO, G/T, Southern Mississippi .109 BOB WEBB, QB, St. Ambrose .121 LARRY HALL, G, Missouri Valley .133 JIM HURD, FB, Albion .145 KEN KERR, G, Arizona State .157 DICK TETEAK, G, Wisconsin .169 DAN EDGINGTON, E, Florida .181
1 2 3 4 5 5 5 6 7a 7b 8a 8b 9 10 11 12 13 14 15 16 17	2, 1958 (Rounds 1-4); Jan. 21, 1959 (5-30) Drafted 1st RANDY DUNCAN, QB, Iowa 1.1 BOYD DOWLER, E, Colorado 25 (to Cleveland Browns for Len Ford) .37 (to Washington Redskins for J.D. Kimmel) .49 ANDY CVERCKO, G, Northwestern .55 (from Pittsburgh Steelers for Dick Christy) WILLIE TAYLOR, C, Florida A&M. .61 BOBBY JACKSON, HB, Alabama .73 GARY RAID, T, Willamette .83 (from New York Giants for Al Berry) BUDDY MAYFIELD, E, South Carolina .85 BOB LARABA, HB, Texas-El Paso .95 (from Cleveland Browns for Dick Deschaine) .97 SAM TUCCIO, G/T, Southern Mississippi .109 BOB WEBB, QB, St. Ambrose. .121 LARRY HALL, G, Missouri Valley .133 JIM HURD, FB, Albion .145 KEN KERR, G, Arizona State .157 DICK TETEAK, G, Wisconsin .169 DAN EDGINGTON, E, Florida .181 TOM SECULES, HB, William & Mary .193
1 2 3 4 5 5 5 6 7a 7b 8a 8b 9 10 11 12 13 14 15 16 17 18	2, 1958 (Rounds 1-4); Jan. 21, 1959 (5-30) Drafted 1st RANDY DUNCAN, QB, Iowa .1 ALEX HAWKINS, HB, South Carolina .13 BOYD DOWLER, E, Colorado .25 (to Cleveland Browns for Len Ford) .37 (to Washington Redskins for J.D. Kimmel) .49 ANDY CVERCKO, G, Northwestern .55 (from Pittsburgh Steelers for Dick Christy) WILLIE TAYLOR, C, Florida A&M .61 BOBBY JACKSON, HB, Alabama .73 GARY RAID, T, Willamette .83 (from New York Giants for Al Berry) BUDDY MAYFIELD, E, South Carolina .85 BOB LARABA, HB, Texas-El Paso .95 (from Cleveland Browns for Dick Deschaine) .90 GEORGE DIXON, HB, Bridgeport .97 SAM TUCCIO, G/T, Southern Mississippi .109 BOB WEBB, QB, St. Ambrose .121 LARRY HALL, G, Missouri Valley .133 JIM HURD, FB, Albion .145 KEN KERR, G, Arizona State .157 DICK TETAK, G, Wisconsin .169 DAN EDGINGTON, E, Florida .181 TOM SECULES, HB, William & Mary .193
1 2 3 4 5 5 5 6 7a 7b 8a 8b 9 10 11 12 13 14 15 16 17 18 19	2, 1958 (Rounds 1-4); Jan. 21, 1959 (5-30) Drafted 1st RANDY DUNCAN, QB, Iowa 1.1 ALEX HAWKINS, HB, South Carolina 1.3 BOYD DOWLER, E, Colorado 25 (to Cleveland Browns for Len Ford) .37 (to Washington Redskins for J.D. Kimmel) .49 ANDY CVERCKO, G, Northwestern .55 (from Pittsburgh Steelers for Dick Christy) WILLIE TAYLOR, C, Florida A&M. .61 BOBBY JACKSON, HB, Alabama .73 GARY RAID, T, Willamette .83 (from New York Giants for Al Berry) BUDDY MAYFIELD, E, South Carolina .85 BOB LARABA, HB, Texas-El Paso .95 (from Cleveland Browns for Dick Deschaine) GEORGE DIXON, HB, Bridgeport .97 SAM TUCCIO, G/T, Southern Mississippi .109 BOB WEBB, QB, St Ambrose .121 LARRY HALL, G, Missouri Valley .133 JIM HURD, FB, Albion .145 KEN KERR, G, Arizona State .157 DICK TETEAK, G, Wisconsin .169 DAN EDGINGTON, E, Florida .181 TOM SECULES, HB, William & Mary .193 DICK
1 2 3 4 5 5 5 6 7a 7b 8a 8b 9 10 11 12 13 14 15 16 17 18 19 20	2, 1958 (Rounds 1-4); Jan. 21, 1959 (5-30) Drafted 1st RANDY DUNCAN, QB, Iowa 1.1 BOYD DOWLER, E, Colorado 25 (to Cleveland Browns for Len Ford) .37 (to Washington Redskins for J.D. Kimmel) .49 ANDY CVERCKO, G, Northwestern .55 (from Pittsburgh Steelers for Dick Christy) WILLIE TAYLOR, C, Florida A&M. .61 BOBBY JACKSON, HB, Alabama .73 GARY RAID, T, Willamette .83 (from New York Giants for Al Berry) BUDDY MAYFIELD, E, South Carolina .85 BUDD LARABA, HB, Texas-El Paso .95 (from Cleveland Browns for Dick Deschaine) .97 SAM TUCCIO, G/T, Southern Mississispipi .109 BOB WEBB, OB, St. Ambrose .121 LARRY HALL, G, Missouri Valley .133 JIM HURD, FB, Albion .145 KEN KERR, G, Arizona State .157 DICK TETEAK, G, Wisconsin .169 DAN EDGINGTON, E, Florida .181 TOM SECULES, HB, William & Mary .193 BILL BUTLER, HB, Tennessee-Chattanooga .217 CHUCK SAMPLE, FB, Arkansas
1 2 3 4 4 5 5 5 6 7a 7b 8a 8b 9 10 11 12 13 14 15 16 17 18 19 20 21	2, 1958 (Rounds 1-4); Jan. 21, 1959 (5-30) Drafted 1st RANDY DUNCAN, QB, Iowa .1 ALEX HAWKINS, HB, South Carolina .13 BOYD DOWLER, E, Colorado .25 (to Cleveland Browns for Len Ford) .37 (to Washington Redskins for J.D. Kimmel) .49 ANDY CVERCKO, G, Northwestern .55 (from Pittsburgh Steelers for Dick Christy) WILLIE TAYLOR, C, Florida A&M. .61 BOBBY JACKSON, HB, Alabama .73 GARY RAID, T, Willamette .83 (from New York Giants for Al Berry) 85 BUDDY MAYFIELD, E, South Carolina .85 BOB LARABA, HB, Texas-El Paso .95 (from Cleveland Browns for Dick Deschaine) .97 SAM TUCCIO, G/T, Southern Mississippi .109 BOB WEBB, QB, St. Ambrose .121 LARRY HALL, G, Missouri Valley .133 JIM HURD, FB, Albion .145 KEN KERR, G, Arizona State .157 DICK TETEAK, G, Wisconsin .169 DAN EDGINGTON, E, Florida .181 TOM SECULES, HB, William & Mary .193 DICK NEAREN
1 2 3 4 4 5 5 5 6 7a 7b 8a 8b 9 10 11 12 13 14 15 16 17 18 19 20 21 22	2, 1958 (Rounds 1-4); Jan. 21, 1959 (5-30) Drafted 1st RANDY DUNCAN, QB, Iowa 1.1 ALEX HAWKINS, HB, South Carolina 1.3 BOYD DOWLER, E, Colorado 25 (to Cleveland Browns for Len Ford) .37 (to Washington Redskins for J.D. Kimmel) .49 ANDY CVERCKO, G, Northwestern .55 (from Pittsburgh Steelers for Dick Christy) WILLIE TAYLDR, C, Florida A&M. .61 BOBBY JACKSON, HB, Alabama .73 GARY RAID, T, Willamette .83 (from New York Giants for Al Berry) BUDDY MAYFIELD, E, South Carolina .85 BUB LARABA, HB, Texas-El Paso .95 (from Cleveland Browns for Dick Deschaine) GEORGE DIXON, HB, Bridgeport .97 SAM TUCCIO, G/T, Southern Mississippi .109 BOB WEBB, QB, St Ambrose .121 LARRY HALL, G, Missouri Valley .133 JIM HURD, FB, Albion .145 KEN KERR, G, Arizona State .157 DICK TETAK, G, Wisconsin .169 DAN EDGINGTON, E, Florida .181 TOM SECULES, HB, William & Mary .193 DICK N
1 2 3 4 4 5 5 5 6 7a 7b 8a 8b 9 10 11 12 13 14 15 16 17 18 19 20 21	2, 1958 (Rounds 1-4); Jan. 21, 1959 (5-30) Drafted 1st RANDY DUNCAN, QB, Iowa
1 2 3 4 4 5 5 5 6 7a 7b 8a 8b 9 10 11 12 13 14 15 16 17 18 19 20 21 22 23	2, 1958 (Rounds 1-4); Jan. 21, 1959 (5-30) Drafted 1st RANDY DUNCAN, QB, Iowa 1.1 ALEX HAWKINS, HB, South Carolina 1.3 BOYD DOWLER, E, Colorado 25 (to Cleveland Browns for Len Ford) .37 (to Washington Redskins for J.D. Kimmel) .49 ANDY CVERCKO, G, Northwestern .55 (from Pittsburgh Steelers for Dick Christy) WILLIE TAYLDR, C, Florida A&M. .61 BOBBY JACKSON, HB, Alabama .73 GARY RAID, T, Willamette .83 (from New York Giants for Al Berry) BUDDY MAYFIELD, E, South Carolina .85 BUB LARABA, HB, Texas-El Paso .95 (from Cleveland Browns for Dick Deschaine) GEORGE DIXON, HB, Bridgeport .97 SAM TUCCIO, G/T, Southern Mississippi .109 BOB WEBB, QB, St Ambrose .121 LARRY HALL, G, Missouri Valley .133 JIM HURD, FB, Albion .145 KEN KERR, G, Arizona State .157 DICK TETAK, G, Wisconsin .169 DAN EDGINGTON, E, Florida .181 TOM SECULES, HB, William & Mary .193 DICK N
1 2 3 4 4 5 5 5 6 7a 7b 8a 8b 9 10 11 12 13 14 15 16 17 18 19 20 21 22 23 24	2, 1958 (Rounds 1-4); Jan. 21, 1959 (5-30) Drafted 1st RANDY DUNCAN, QB, Iowa 1.1 BOYD DOWLER, E, Colorado 25 (to Cleveland Browns for Len Ford) .37 (to Washington Redskins for J.D. Kimmel) .49 ANDY CVERCKO, G, Northwestern .55 (from Pittsburgh Steelers for Dick Christy) WILLIE TAYLOR, C, Florida A&M. .61 BOBBY JACKSON, HB, Alabama .73 GARY RAID, T, Willamette .83 (from New York Giants for Al Berry) BUDDY MAYFIELD, E, South Carolina .85 BUBD LARABA, HB, Texas-El Paso .95 (from Cleveland Browns for Dick Deschaine) .95 GEORGE DIXON, HB, Bridgeport .97 SAM TUCCIO, G/T, Southern Mississippi .109 BOB WEBB, QB, St. Ambrose .121 LARRY HALL, G, Missouri Valley .133 JIM HURD, FB, Albion .145 KEN KERR, G, Arizona State .157 DICK TETEAK, G, Wisconsin .169 DAN EDGINGTON, E, Florida .181 TOM SCULES, HB, William & Mary .193 DICK NEARENTS, T, Eastern Washington
1 2 3 4 5 5 6 7a 7b 8a 8b 9 10 11 12 13 14 15 16 17 18 19 20 21 22 23 24 25 26 27	2, 1958 (Rounds 1-4); Jan. 21, 1959 (5-30) Drafted 1st RANDY DUNCAN, QB, Iowa
1 2 3 4 5 5 5 6 7a 7b 8a 8b 9 10 11 12 13 14 15 16 17 18 19 20 21 22 23 24 25 26 27 28	2, 1958 (Rounds 1-4); Jan. 21, 1959 (5-30) Drafted 1st RANDY DUNCAN, QB, Iowa .1 ALEX HAWKINS, HB, South Carolina .13 BOYD DOWLER, E, Colorado .25 (to Cleveland Browns for Len Ford) .37 (to Washington Redskins for J.D. Kimmel) .49 ANDY CVERCKO, G, Northwestern .55 (from Pittsburgh Steelers for Dick Christy) WILLIE TAYLOR, C, Florida A&M. .61 BOBBY JACKSON, HB, Alabama .73 GARY RAID, T, Willamette .83 (from New York Giants for Al Berry) 85 BUDDY MAYFIELD, E, South Carolina .85 BOB LARABA, HB, Texas-El Paso .95 (from Cleveland Browns for Dick Deschaine) .97 GEORGE DIXON, HB, Bridgeport .97 SAM TUCCIO, G/T, Southern Mississispipi .109 BOB WEBB, QB, St. Ambrose .121 LARRY HALL, G, Missouri Valley .133 JIM HURD, FB, Albion .145 KEN KERR, G, Arizona State .157 DICK TETEAK, G, Wisconsin .169 DAN EDGINGTON, E, Florida .181 TOM SCOLLES,
1 2 3 4 5 5 6 7a 7b 8a 8b 9 10 11 12 13 14 15 16 17 18 19 20 21 22 23 24 25 26 27	2, 1958 (Rounds 1-4); Jan. 21, 1959 (5-30) Drafted 1st RANDY DUNCAN, QB, Iowa

r	i
17	i
Ĕ	
Σ	>

1960
Date Unknown (secret draft, hidden from AFL) Drafted 5th
1 TOM MOORE, HB, Vanderbilt 5
2 BOB JETER, HB, lowa 17 3 (to Chicago Cardinals for Lamar McHan)
4 (to Cleveland Browns for Henry Jordan)
5 DALE HACKBART, DB, Wisconsin51
(from Detroit Lions for Ollie Spencer)
5 (to Cleveland Browns for Bob Freeman)
6 MIKE WRIGHT, T, Minnesota65
7 KIRK PHARES, G, South Carolina
8 DON HITT, C, Oklahoma State
9 FRANK BRIXIUS, T, Minnesota
11 RON RAY, T, Howard Payne
12 HARRY BALL, T, Boston College
13 PAUL WINSLOW, HB, North Carolina Central 149
14 JON GILLIAM, C, East Texas State
15 GARNEY HENLEY, HB, Huron
16 JOHN LITTLEJOHN, HB, Kansas State
17 JOE GOMES, HB, South Carolina
18 ROYCE WHITTINGTON, T, Southwestern Louisiana 209 19 RICH BROOKS, E, Purdue
20 GILMER LEWIS, T, Oklahoma
1961 December 27-28, 1960 Drafted 12th
1 HERB ADDERLEY, DB, Michigan State 12
2 RON KOSTELNIK, T, Cincinnati
3 PHIL NUGENT, QB, Tulane40
4a PAUL DUDLEY, HB, Arkansas54
4b JOE LeSAGE, G, Tulane
(from Philadelphia Eagles for Bob Freeman) 5 JACK NOVAK, G. Miami (Fla.)
5 JACK NOVAK, G, Miami (Fla.)
7 LEWIS JOHNSON, HB, Florida A&M96
8 (to Cleveland Browns for Bob Jarus)
9 VESTER FLANAGAN, T, Humboldt State
10a ROGER HAGBERG, FB, Minnesota128
(from Dallas Cowboys for Fred Cone)
10b BUCK McLEOD, T, Baylor
11 VAL KECKIN, QB, Southern Mississippi152 12 JOHN DENVIR, T, Colorado166
13 ELIJAH PITTS, HB, Philander Smith 180
14 NELSON TOBUREN, LB, Wichita 194
15 RAY LARDANI, T, Miami (Fla.)
16 CLARENCE MASON, E, Bowling Green
17 JIM BREWINGTON, T, North Carolina Central 236
18 ARTHUR SIMS, B, Texas A&M
20 RAY RATKOWSKI, HB, Notre Dame
1962 December 4, 1961
1 EARL GROS, FB, Louisiana State
2 ED BLAINE, G, Missouri 28
3 GARY BARNES, E, Clemson 41
(from New York Giants for Joel Wells)
3 (to Cleveland Browns for John Roach) 4 RON GASSERT, DT, Virginia
4 KON GASSEKI, DI, VIIgillia
131



Herb Adderley, Michigan State, 1961

5a	CHUCK MORRIS, HB, Mississippi
	(from Baltimore Colts for Lamar McHan)
5b 6a	JON SCHOPF, G, Michigan
Ud	(from Washington Redskins for Dale Hackbart)
6b	OSCAR DONAHUE, E, San Jose State
7	GARY CUTSINGER, T, Oklahoma State
8	JAMES TULLIS, HB, Florida A&M
9 10	PETE SCHENCK, DB, Washington State
11	JIM THRUSH, T, Xavier
12a	JOE THORNE, HB, South Dakota State
	(from Dallas Cowboys for Steve Meilinger)
12b	TOM PENNINGTON, K, Georgia
13	TOM KEPNER, T, Villanova
14 15	ERNEST GREEN, HB, Louisville
16	JAMES FIELD, DB, Louisiana State
17	BUCK BUCHANAN, T, Grambling State
18	BOB JOINER, QB, Presbyterian
19	JERRY SCATTINI, DB, California
20	MIKE SNODGRASS, C, Western Michigan280
D- :	1963
ресе 1	mber 3, 1962
2	TOM BROWN, DB, Maryland
3a	DENNIS CLARIDGE, QB, Nebraska
	(from Pittsburgh Steelers for Tom Bettis)
3b	TONY LISCIO, T, Tulsa
4a	LIONEL ALDRIDGE, G, Utah State
4b	CARLTON SIMONS, C, Stanford56
5a	JACK CVERCKO, G, Northwestern
	(from Washington Redskins for Ben Davidson)
5b	DAN GRIMM, T, Colorado
6a	JOHN SIMMONS, E, Tulsa
6b	JAN BARRETT, E, Fresno State 84
7a	GARY KRONER, HB, Wisconsin
	(from Cleveland Browns for Ernie Green)
7b	OLIN HILL, T, Furman
	(from Pittsburgh Steelers)
7b 7c 8a	(from Pittsburgh Steelers) TURNLEY TODD, LB, Virginia98
7c 8a	(from Pittsburgh Steelers) TURNLEY TODD, LB, Virginia
7c 8a 8b	(from Pittsburgh Steelers) TURNLEY TODD, LB, Virginia
7c 8a 8b 9	(from Pittsburgh Steelers) TURNLEY TODD, LB, Virginia
7c 8a 8b	(from Pittsburgh Steelers) 98 TURNLEY TODD, LB, Virginia 98 KEITH KINDERMAN, HB, Florida State 104 (from Dallas Cowboys for Lee Folkins) 101 LOUIS RETTINO, FB, Villanova 112 BILL FREEMAN, T, Southern Mississippi 126 EARL McQUISTON, G, Iowa 140
7c 8a 8b 9	(from Pittsburgh Steelers) TURNLEY TODD, LB, Virginia
7c 8a 8b 9 10 11 12	(from Pittsburgh Steelers) 98 TURNLEY TODD, LB, Virginia 98 KEITH KINDERMAN, HB, Florida State 104 (from Dallas Cowboys for Lee Folkins) 101 LOUIS RETTINO, FB, Villanova 112 BILL FREEMAN, T, Southern Mississippi 126 EARL McQUISTON, G, Iowa 140 MARY FLEMING, E, Utah 154 DARYLE LAMONIGA, QB, Notre Dame 168 BILL KELLUM, T, Tulane 182
7c 8a 8b 9 10 11 12 13 14	(from Pittsburgh Steelers) 98 TURNLEY TODD, LB, Virginia 98 KEITH KINDERMAN, HB, Florida State 104 (from Dallas Cowboys for Lee Folkins) 1 LOUIS RETTINO, FB, Villanova 112 BILL FREEMAN, T, Southern Mississippi 126 EARL McQUISTON, G, Iowa 140 MARV FLEMING, E, Utah 154 DARYLE LAMONICA, QB, Notre Dame 168 BILL KELLUM, T, Tulane 182 ED HOLLER, LB, South Carolina 196
7c 8a 8b 9 10 11 12 13 14	(from Pittsburgh Steelers) TURNLEY TODD, LB, Virginia .98 KEITH KINDERMAN, HB, Florida State. .104 (from Dallas Cowboys for Lee Folkins) .112 LOUIS RETTINO, FB, Villanova. .112 BILL FREEMAN, T, Southern Mississispipi. .126 EARL McQUISTON, G, Iowa. .140 MARV FLEMING, E, Utah. .154 DARYLE LAMONICA, QB, Notre Dame. .168 BILL KELLUM, T, Julane .182 ED HOLLER, LB, South Carolina .196 GENE BREEN, LB, Virginia Tech. .210
7c 8a 8b 9 10 11 12 13 14	(from Pittsburgh Steelers) 98 TURNLEY TODD, LB, Virginia 98 KEITH KINDERMAN, HB, Florida State 104 (from Dallas Cowboys for Lee Folkins) 1 LOUIS RETTINO, FB, Villanova 112 BILL FREEMAN, T, Southern Mississippi 126 EARL McQUISTON, G, Iowa 140 MARV FLEMING, E, Utah 154 DARYLE LAMONICA, QB, Notre Dame 168 BILL KELLUM, T, Tulane 182 ED HOLLER, LB, South Carolina 196
7c 8a 8b 9 10 11 12 13 14 15 16 17 18	(from Pittsburgh Steelers) 98 TURNLEY TODD, LB, Virginia 98 KEITH KINDERMAN, HB, Florida State 104 (from Dallas Cowboys for Lee Folkins) 112 LOUIS RETTINO, FB, Villanova 112 BILL FREEMAN, T, Southern Mississispipi 126 EARL McQUISTON, G, Iowa 140 MARV FLEMING, E, Utah 154 DARYLE LAMONICA, QB, Notre Dame 168 BILL KELLUM, T, Tulane 182 ED HOLLER, LB, South Carolina 196 GENE BREEN, LB, Virginia Tech 210 COOLIDGE HUNT, FB, Texas Tech 224 THURMAN WALKER, E, Illinois 238 LUIS HERNANDEZ, G, Texas-El Paso 252
7c 8a 8b 9 10 11 12 13 14 15 16 17 18 19	(from Pittsburgh Steelers) TURNLEY TODD, LB, Virginia .98 KEITH KINDERMAN, HB, Florida State. .104 (from Dallas Cowboys for Lee Folkins) .102 LOUIS RETTINO, FB, Villanova. .112 BILL FREEMAN, T, Southern Mississispipi. .126 EARL McQUISTON, G, Iowa. .140 MARV FLEMING, E, Utah. .154 DARYLE LAMONICA, QB, Notre Dame. .168 BILL KELLUM, T, Tulane .182 ED HOLLER, LB, South Carolina .196 GENE BREEN, LB, Virginia Tech. .210 COOLIDGE HUNT, FB, Texas Tech. .224 THURMAN WALKER, E, Illinois. .238 LUIS HERNANDEZ, G, Texas-El Paso. .252 HERMAN HAMP, HB, Fresno State. .266
7c 8a 8b 9 10 11 12 13 14 15 16 17 18	(from Pittsburgh Steelers) TURNLEY TODD, LB, Virginia .98 KEITH KINDERMAN, HB, Florida State. .104 (from Dallas Cowboys for Lee Folkins) .112 LOUIS RETTINO, FB, Villanova. .112 BILL FREEMAN, T, Southern Mississippi. .126 EARL McQUISTON, G, Iowa. .140 MARV FLEMING, E, Utah. .154 DARYLE LAMONICA, OB, Notre Dame. .168 BILL KELLUM, T, Tulane. .182 ED HOLLER, LB, South Carolina. .196 GENE BREEN, LB, Virginia Tech. .210 COOLIDGE HUNT, FB, Texas Tech. .224 HURMAN WALKER, E, Illinois. .238 LUIS HERNANDEZ, G, Texas-El Paso. .252 HERMAN HAMP, HB, Fresno State. .266 BOBBY BREZINA, HB, Houston. .280
7c 8a 8b 9 10 11 12 13 14 15 16 17 18 19 20	(from Pittsburgh Steelers) TURNLEY TODD, LB, Virginia .98 KEITH KINDERMAN, HB, Florida State. .104 (from Dallas Cowboys for Lee Folkins) .104 LOUIS RETTINO, FB, Villanova. .112 BILL FREEMAN, T, Southern Mississispip. .126 EARL McQUISTON, G, Iowa. .140 MARY FLEMING, E, Utah. .154 DARYLE LAMONICA, QB, Notre Dame. .168 BILL KELLUM, T, Tulane. .182 ED HOLLER, LB, South Carolina. .196 GENE BREEN, LB, Virginia Tech. .210 COOLIDGE HUNT, FB, Texas Tech. .224 THURMAN WALKER, E, Illinois. .238 LUIS HERNANDEZ, G, Texas-El Paso. .252 HERMAN HAMP, HB, Fresno State. .266 BOBBY BREZINA, HB, Houston. .280
7c 8a 8b 9 10 11 12 13 14 15 16 17 18 19 20 Dece	(from Pittsburgh Steelers) TURNLEY TODD, LB, Virginia KEITH KINDERMAN, HB, Florida State. 104 (from Dallas Cowboys for Lee Folkins) LOUIS RETTINO, FB, Villanova. 112 BILL FREEMAN, T, Southern Mississippi. 126 EARL McQUISTON, G, Iowa. 140 MARV FLEMING, E, Utah. 154 DARYLE LAMONICA, QB, Notre Dame. 168 BILL KELLUM, T, Tulane. 182 ED HOLLER, LB, South Carolina 196 GENE BREEN, LB, Virginia Tech 210 COOLIDGE HUNT, FB, Texas Tech 224 THURMAN WALKER, E, Illinois 238 LUIS HERNANDEZ, G, Texas-EI Paso 252 HERMAN HAMP, HB, Fresno State 266 BOBBY BREZINA, HB, Houston 280 **Moderation of the Market 1964 **Moderation of the Market
7c 8a 8b 9 10 11 12 13 14 15 16 17 18 19 20 Dece	(from Pittsburgh Steelers) TURNLEY TODD, LB, Virginia
7c 8a 8b 9 10 11 12 13 14 15 16 17 18 19 20	(from Pittsburgh Steelers) TURNLEY TODD, LB, Virginia KETH KINDERMAN, HB, Florida State. 104 (from Dallas Cowboys for Lee Folkins) LOUIS RETTINO, FB, Villanova. 112 BILL FREEMAN, T, Southern Mississippi. 126 EARL McQUISTON, G, Iowa. 140 MARY FLEMING, E, Utah. 154 DARYLE LAMONICA, QB, Notre Dame. 168 BILL KELLUM, T, Tulane 182 ED HOLLER, LB, South Carolina 196 GENE BREEN, LB, Virginia Tech 210 COOLIDGE HUNT, FB, Texas Tech 224 THURMAN WALKER, E, Illinois 238 LUIS HERNANDEZ, G, Texas-EI Paso 252 HERMAN HAMP, HB, Fresno State 266 BOBBY BREZINA, HB, Houston 280 1964 mber 2, 1963 Drafted 13th LLOYD VOSS, T, Nebraska 13 JOM MORRIS, C, Holy Cross 27 ODE BURRELL, HB, Mississippi State 36
7c 8a 8b 9 10 11 12 13 14 15 16 17 18 19 20 Dece 1 2 3a	(from Pittsburgh Steelers) TURNLEY TODD, LB, Virginia KEITH KINDERMAN, HB, Florida State. 104 (from Dallas Cowboys for Lee Folkins) LOUIS RETTINO, FB, Villanova. 112 BILL FREEMAN, T, Southern Mississippi. 126 EARL McQUISTON, G, Iowa. 140 MARV FLEMING, E, Utah. 154 DARYLE LAMONICA, QB, Notre Dame. 168 BILL KELLUM, T, Tulane. 182 ED HOLLER, LB, Virginia Tech. 210 COOLIDGE HUNT, FB, Texas Tech. 224 THURMAN WALKER, E, Illinois. 238 LUIS HERNANDEZ, G, Texas-EI Paso. 252 HERMAN HAMP, HB, Fresno State. 266 BOBBY BREZINA, HB, Houston. 280 1964 mber 2, 1963 Drafted 13th LLOYD VOSS, T, Nebraska 13 JON MORRIS, C, Holy Cross. 27 ODE BURRELL, HB, Mississippi State. 366 (from Baltimore Colts)
7c 8a 8b 9 10 11 12 13 14 15 16 17 18 19 20	(from Pittsburgh Steelers) 98 TURNLEY TODD, LB, Virginia 98 KEITH KINDERMAN, HB, Florida State 104 (from Dallas Cowboys for Lee Folkins) 112 LOUIS RETTINO, FB, Villanova 112 BILL FREEMAN, T, Southerm Mississippi 126 EARL McQUISTON, G, Iowa 140 MARY FLEMING, E, Utah 154 DARYLE LAMONICA, QB, Notre Dame 168 BILL KELLUM, T, Tulane 182 ED HOLLER, LB, South Carolina 196 GENE BREEN, LB, Virginia Tech 210 COOLIDGE HUNT, FB, Texas Tech 224 THURMAN WALKER, E, Illinois 238 LUIS HERNANDEZ, G, Texas-El Paso 252 HERMAN HAMP, HB, Fresno State 266 BOBBY BREZINA, HB, Houston 280 1964 mber 2, 1963 Drafted 13th LLOYD VOSS, T, Nebraska 13 JON MORRIS, C, Holy Cross 27 ODE BURRELL, HB, Mississippi State 36 (from Baltimore Colts) JOE O'DONNELL, G, Michigan 40
7c 8a 8b 9 10 11 12 13 14 15 16 17 18 19 20 Dece 1 2 3a 3b	(from Pittsburgh Steelers) TURNLEY TODD, LB, Virginia
7c 8a 8b 9 10 11 12 13 14 15 16 17 18 19 20 Dece 1 2 3a	(from Pittsburgh Steelers) TURNLEY TODD, LB, Virginia KETTH KINDERMAN, HB, Florida State. 104 (from Dallas Cowboys for Lee Folkins) LOUIS RETTINO, FB, Villanova. 112 BILL FREEMAN, T, Southern Mississippi. 126 EARL McQUISTON, G, Iowa. 140 MARV FLEMING, E, Utah. 154 DARYLE LAMONICA, QB, Notre Dame. 168 BILL KELLUM, T, Tulane 182 ED HOLLER, LB, South Carolina 196 GENE BREEN, LB, Virginia Tech 210 COOLIDGE HUNT, FB, Texas Tech 224 THURMAN WALKER, E, Illinois 238 LUIS HERNANDEZ, G, Texas-El Paso 252 HERMAN HAMP, HB, Fresno State 266 BOBBY BREZINA, HB, Houston 280 1964 mber 2, 1963 DO MORRIS, C, Holy Cross 27 ODE BURRELL, HB, Mississippi State 36 (from Baltimore Colts) JOE O'DONNELL, G, Michigan 40 (from New York Giants in Bill Quinlan/John Symank trade) TOMMY CRUTCHER, LB/FB, Texas Christian. 41
7c 8a 8b 9 10 11 12 13 14 15 16 17 18 19 20 Dece 1 2 3a 3b 3c 4a	(from Pittsburgh Steelers) TURNLEY TODD, LB, Virginia
7c 8a 8b 9 10 11 12 13 14 15 16 17 18 19 20 Dece 1 2 3a 3b 3c 4a 4b	(from Pittsburgh Steelers) TURNLEY TODD, LB, Virginia KETTH KINDERMAN, HB, Florida State. 104 (from Dallas Cowboys for Lee Folkins) LOUIS RETTINO, FB, Villanova. 112 BILL FREEMAN, T, Southern Mississippi. 126 EARL McQUISTON, G, Iowa. 140 MARY FLEMING, E, Utah. 154 DARYLE LAMONICA, QB, Notre Dame. 168 BILL KELLUM, T, Tulane 182 ED HOLLER, LB, South Carolina 196 GENE BREEN, LB, Virginia Tech 210 COOLIDGE HUNT, FB, Texas Tech 224 THURMAN WALKER, E, Illinois 238 LUIS HERNANDEZ, G, Texas-EI Paso 252 HERMAN HAMP, HB, Fresno State 266 BOBBY BREZINA, HB, Houston 280 1964 mber 2, 1963 DAMORRIS, C, Holy Cross 27 ODE BURRELL, HB, Mississippi State 36 (from Baltimore Colts) JOE O'DONNELL, G, Michigan 40 (from New York Giants in Bill Quinlan/John Symank trade) TOMMY CRUTCHER, LB/FB, Texas Christian. 41 BOB LONG, WR, Wichita 44 (from Philadelphia Eagles for Ed Blaine) PAUL COSTA, B, Notre Dame 55
7c 8a 8b 9 10 11 12 13 14 15 16 17 18 19 20 Dece 1 2 3a 3b 3c 4a	(from Pittsburgh Steelers) TURNLEY TODD, LB, Virginia
7c 8a 8b 9 10 11 12 13 14 15 16 17 18 19 20 Dece 1 2 3a 3b 3c 4a 4b 5a	(from Pittsburgh Steelers) TURNLEY TODD, LB, Virginia
7c 8a 8b 9 10 11 12 13 14 15 16 17 18 19 20 Dece 1 2 3a 3b 3c 4a 4b	(from Pittsburgh Steelers) TURNLEY TODD, LB, Virginia
7c 8a 8b 9 10 11 12 13 14 15 16 17 18 19 20 Dece 1 2 3a 3b 3c 4a 4b 5a 5b 6 7	(from Pittsburgh Steelers) TURNLEY TODD, LB, Virginia
7c 8a 8b 9 10 11 12 13 14 15 16 17 18 19 20 Dece 1 2 3a 3b 3c 4a 4b 5a 5b 6 7 8	(from Pittsburgh Steelers) TURNLEY TODD, LB, Virginia
7c 8a 8b 9 10 11 12 13 14 15 16 17 18 19 20 Dece 1 2 3a 3b 3c 4a 4b 5a 5b 6 7	(from Pittsburgh Steelers) TURNLEY TODD, LB, Virginia

1964	4 continued
11	JACK PETERSEN, T, Nebraska-Omaha
12	DWAIN BEAN, HB, North Texas State
13	JACK MAURO, T, Northern Michigan181
14	TOM O'GRADY, WR, Northwestern
15	ALEX ZENKO, T, Kent State
16	ANDREW IRELAND, HB, Utah
17	LEONARD ST. JEAN, E, Northern Michigan
18	
	MIKE HICKS, G, Marshall
19	JOHN BAKER, E, Virginia Union
20	BILL CURRY, C, Georgia Tech 279
	1965
Nove	ember 28, 1964 Drafted 10th
1a	DONNY ANDERSON, HB, Texas Tech 7
	(from Phila., in Jim Ringo/Earl Gros/Lee Roy Caffey trade)
1b	LAWRENCE ELKINS, WR, Baylor
2	ALPHONSE DOTSON, T, Grambling State
3	ALLEN BROWN, E, Mississippi
4	WALLY MAHLE, HB, Syracuse
5a	JAMES HARVEY, T, Mississippi
	(from Pittsburgh Steelers)
5b	DOUG GOODWIN, FB, Maryland State
6a	RICK KOEPER, T, Oregon State
υū	(from Pittsburgh Steelers)
6b	BILL SYMONS, HB, Colorado80
	JERRY ROBERTS, B, Baldwin-Wallace85
7a	
	(from New York Giants for Turnley Todd)
7b	ROGER JACOBAZZI, T, Wisconsin
_	(from San Francisco 49ers)
7c	JUNIOR COFFEY, HB, Washington 94
8	MIKE SHINN, E, Kansas
9	LARRY BULAICH, HB, Texas Christian
10	RICH MARSHALL, T, Stephen F. Austin 136
11	JIM WEATHERWAX, T, Cal State-Los Angeles 150
12	GENE JETER, HB, Arkansas-Pine Bluff
13	ROY SCHMIDT, G, Long Beach State
14	JOHN PUTNAM, FB, Drake192
15	CHUCK HURSTON, T, Auburn
16	PHIL VANDERSEA, FB, Massachusetts 220
17	STEVE CLARK, K, Oregon State
18	JEFF WHITE, E, Texas Tech
19	LEN SEARS, T, South Carolina
20	JAMES CHANDLER, HB, Benedictine
	40//
Nove	1966 ember 27, 1965 Drafted alternately 13th-14th
1a	JIM GRABOWSKI, FB, Illinois
ıa	(from Detroit Lions for Ron Kramer)
41.	
1b	GALE GILLINGHAM, T, Minnesota
2	TOM CICHOWSKI, T, Maryland
3a	FRED HERON, T, San Jose State
3b	TONY JETER, E, Nebraska
	(from Cleveland Browns)
4	JOHN RODERICK, E, Southern Methodist
5	(to Los Angeles Rams)
6	(to Washington Redskins for Bill Anderson)
7	RAY MILLER, DE, Idaho
8	KEN McLEAN, E, Texas A&M124
9	RON RECTOR, HB, Northwestern
10	SAM MONTGOMERY, HB, Southern Univ
11	RALPH WENZEL, G, San Diego State
12	JIM MANKINS, FB, Florida State
13	ED KING, LB, Southern California
14	RON HANSON, E, North Dakota State
15	GRADY BOLTON, T, Mississippi State
16	ROBERT SCHULTZ, DE, Wisconsin-Stevens Point 244
17	DAVE HATHCOCK, DB, Memphis State 258
18	JIM JONES, DE, Nebraska-Omaha274
19	DAVE MOTON, TE, Southern California
20	ED MARAS, E, South Dakota State304
	10/3
Mare	1967 Drafted 25th
1a	nı ı ı ı ı ı ı ı ı ı ı ı ı ı ı ı ı ı ı
ıa	
	BOB HYLAND, C/G, Boston College 9
1h	BOB HYLAND, C/G, Boston College 9 (from Pittsburgh in Tony Jeter/Lloyd Voss trade)
1b	BOB HYLAND, C/G, Boston College 9 (from Pittsburgh in Tony Jeter/Lloyd Voss trade) DON HORN, QB, San Diego State
1b 2a	BOB HYLAND, C/G, Boston College. 9 (from Pittsburgh in Tony Jeter/Lloyd Voss trade) DON HORN, QB, San Diego State. 25 DAVE DUNAWAY, WR, Duke. 41
2a	BOB HYLAND, C/G, Boston College. 9 (from Pittsburgh in Tony Jeter/Lloyd Voss trade) 25 DON HORN, QB, San Diego State. 25 DAVE DUNAWAY, WR, Duke. 41 (from Los Angeles Rams for Tom Moore)
	BOB HYLAND, C/G, Boston College. 9 (from Pittsburgh in Tony Jeter/Lloyd Voss trade) DON HORN, QB, San Diego State. 25 DAVE DUNAWAY, WR, Duke. 41

4	TRAVIS WILLIAMS, RB, Arizona State	33
	(from Washington Redskins for Ron Rector)	
4	(to St. Louis Cardinals for 3rd-round pick in 1968)	105
5a	DWIGHT HOOD, DT, Baylor	116
	(from Pittsburgh Steelers for Ron Smith)	
5b	DICK TATE, DB, Utah	130
Jb	(from Dallas Cowboys for Hank Gremminger)	100
E o		122
5c	JAY BACHMAN, C, Cincinnati	
6	STEW WILLIAMS, FB, Bowling Green	
7a	BOB ZIOLKOWSKI, T, Iowa	161
	(from New York Giants for Allen Jacobs)	
7b	BILL POWELL, G/LB, Missouri	184
8	CLARENCE MILES, DT, Trinity (Texas)	
9	HARLAND REED, TE, Mississippi State	
10	BILL SHEAR, K, Cortland State	
11	DAVE BENNETT, QB, Springfield	202
12	MIKE BASS, DB, Michigan	
13	KEITH BROWN, WR, Central Missouri State	
14	CLAUDIS JAMES, HB, Jackson State 3	866
15	JAMES SCHNEIDER, DT, Colgate	392
16	FRED CASSIDY, HB, Miami (Fla.)	
17	JEFF ELIAS, TE, Kansas	
	1968	
Janu	pary 30-31, 1968 Drafted 2	6th
1a	FRED CARR, LB, Texas-El Paso	. 5
	(from New Orleans Saints for Jim Taylor)	
1b	BILL LUECK, G, Arizona	26
	(to Lee Angelee Dome in Den Wilson trade)	E0
2	(to Los Angeles Rams in Ben Wilson trade)	
3a	BILL STEVENS, QB, Texas-El Paso	67
	(from St. Louis Cardinals for Fred Heron)	
3b	DICK HIMES, T, Ohio State	81
4a	BRENDAN McCARTHY, FB, Boston College	.92
	(from Pittsburgh Steelers for Dick Arndt)	
4b	JOHN ROBINSON, WR, Tennessee State	108
5a	STEVE DUICH, T, San Diego State	
Ja		121
	(from Pittsburgh Steelers for Kent Nix)	
5b	FRANCIS WINKLER, DE, Memphis State 1	
6	WALTER CHADWICK, HB, Tennessee	
7	ANDY BEATH, DB, Duke	191
8	TOM OWENS, G, Missouri-Rolla	218
9	BOB APISA, FB, Michigan State	
10a	RICHARD CASH, T, Northeast Missouri State	
IUa		200
401	(from New York Giants for Dave Hathcock)	270
10b	RON WORTHEN, C, Arkansas State	
11	GORDON RULE, DB, Dartmouth	
12	DENNIS PORTER, DT, Northern Michigan	225
13	FRANK GEISELMAN, WR, Rhode Island	J_J
14		
	JOHN FARLER, WR. Colorado	353
	JOHN FARLER, WR, Colorado	353 380
15 16	RIDLEY GIBSON, DB, Baylor	353 380 407
16	RIDLEY GIBSON, DB, Baylor	353 380 407 434
	RIDLEY GIBSON, DB, Baylor	353 380 407 434
16	RIDLEY GIBSON, DB, Baylor AL GROVES, DT, St. Norbert KEN ROTA, HB, North Dakota State	353 380 407 434
16 17	RIDLEY GIBSON, DB, Baylor	353 380 407 434 461
16 17 Janu	RIDLEY GIBSON, DB, Baylor AL GROVES, DT, St. Norbert KEN ROTA, HB, North Dakota State	353 380 407 434 461
16 17 Janu 1	RIDLEY GIBSON, DB, Baylor AL GROVES, DT, St. Norbert KEN ROTA, HB, North Dakota State	353 380 407 434 461 2th 12
16 17 Janu 1 2	RIDLEY GIBSON, DB, Baylor AL GROVES, DT, St. Norbert KEN ROTA, HB, North Dakota State 1969 ary 28-29, 1969 RICH MOORE, DT, Villanova DAVE BRADLEY, T, Penn State	353 380 407 434 461 2th 12 38
16 17 Janu 1 2 3	RIDLEY GIBSON, DB, Baylor AL GROVES, DT, St. Norbert KEN ROTA, HB, North Dakota State. 1969 BAYES 29, 1969 RICH MOORE, DT, Villanova DAVE BRADLEY, T, Penn State JOHN SPILLIS, WR, Northern Illinois.	353 380 407 434 461 2th 12 38 64
Janu 1 2 3 4	RIDLEY GIBSON, DB, Baylor AL GROVES, DT, St. Norbert KEN ROTA, HB, North Dakota State	353 380 407 434 461 2th 12 38 64 90
16 17 Janu 1 2 3	RIDLEY GIBSON, DB, Baylor AL GROVES, DT, St. Norbert KEN ROTA, HB, North Dakota State	353 380 407 434 461 2th 12 38 64 90
Janu 1 2 3 4	RIDLEY GIBSON, DB, Baylor AL GROVES, DT, St. Norbert KEN ROTA, HB, North Dakota State	353 380 407 434 461 2th 12 38 64 90
Janu 1 2 3 4 5	RIDLEY GIBSON, DB, Baylor AL GROVES, DT, St. Norbert KEN ROTA, HB, North Dakota State	353 380 407 434 461 2th 12 38 64 90
Janu 1 2 3 4 5	RIDLEY GIBSON, DB, Baylor AL GROVES, DT, St. Norbert KEN ROTA, HB, North Dakota State. 1969 ARICH MOORE, DT, Villanova DAVE BRADLEY, T, Penn State JOHN SPILIS, WR, Northern Illinois PERRY WILLIAMS, FB, Purdue BILL HAYHOE, T, Southern California 17 (from Pittsburgh Steelers in Dick Capp trade) 18 (from Pittsburgh Steelers in Dick Capp trade)	353 380 407 434 461 22th 12 38 64 90 116
Janu 1 2 3 4 5 6a	RIDLEY GIBSON, DB, Baylor AL GROVES, DT, St. Norbert KEN ROTA, HB, North Dakota State. 1969 IAITY 28-29, 1969 RICH MOORE, DT, Villanova. DAVE BRADLEY, T, Penn State JOHN SPILIS, WR, Northern Illinois PERRY WILLIAMS, FB, Purdue. BILL HAYHOE, T, Southern California. RON JONES, TE, Texas-El Paso. (from Pittsburgh Steelers in Dick Capp trade) KEN VINVARD, K, Texas Tech.	353 380 407 434 461 2th 12 38 64 90 116 134
Janu 1 2 3 4 5 6a 6b 7	RIDLEY GIBSON, DB, Baylor AL GROVES, DT, St. Norbert KEN ROTA, HB, North Dakota State. 1969 ary 28-29, 1969 RICH MOORE, DT, Villanova. DAVE BRADLEY, T, Penn State JOHN SPILIS, WR, Northern Illinois. PERRY WILLIAMS, FB, Purdue. BILL HAYHOE, T, Southern California. RON JONES, TE, Texas-El Paso. (from Pittsburgh Steelers in Dick Capp trade) KEN VINYARD, K, Texas Tech LARRY AGAJANIAN, DT, UCLA.	353 380 407 434 461 2th 12 38 64 90 16 134
Janu 1 2 3 4 5 6a 6b 7 8	RIDLEY GIBSON, DB, Baylor AL GROVES, DT, St. Norbert KEN ROTA, HB, North Dakota State. 1969 ARICH MOORE, DT, Villanova. DAVE BRADLEY, T, Penn State JOHN SPILLIS, WR, Northern Illinois. PERRY WILLIAMS, FB, Purdue. BILL HAYHOE, T, Southern California. (from Pittsburgh Steelers in Dick Capp trade) KEN VIINYARD, K, Texas Tech LARRY AGAJANIAN, DT, UCLA DOUG GOSNELL, DT, Utah State.	353 380 407 434 461 2th 12 38 64 90 116 134 142 168 194
Janu 1 2 3 4 5 6a 6b 7 8 9	RIDLEY GIBSON, DB, Baylor AL GROVES, DT, St. Norbert KEN ROTA, HB, North Dakota State. 1969 RICH MOORE, DT, Villanova DAVE BRADLEY, T, Penn State JOHN SPILLS, WR, Northern Illinois PERRY WILLIAMS, FB, Purdue BILL HAYHOE, T, Southern California RON JONES, TE, Texas-El Paso (from Pittsburgh Steelers in Dick Capp trade) KEN VINYARD, K, Texas Tech LARRY AGAJANIAN, DT, UCLA DOUG GOSNELL, DT, Utah State DAVE HAMPTON, RB, Wyoming.	353 380 407 434 461 12 38 64 90 116 134 142 168 194 220
Janu 1 2 3 4 5 6a 6b 7 8 9 10	RIDLEY GIBSON, DB, Baylor AL GROVES, DT, St. Norbert KEN ROTA, HB, North Dakota State. 1969 RICH MOORE, DT, Villanova. DAVE BRADLEY, T, Penn State JOHN SPILIS, WR, Northern Illinois PERRY WILLIAMS, FB, Purdue. BILL HAYHOE, T, Southern California. RON JONES, TE, Texas-El Paso. (from Pittsburgh Steelers in Dick Capp trade) KEN VINYARD, K, Texas Tech LARRY AGAJANIAN, DT, UCLA DOUG GOSNELI, DT, Utah State. DAVE HAMPTON, RB, Wyoming. 2 BRUCE NELSON, T, North Dakota State.	353 380 407 434 461 12 38 64 90 16 134 142 168 194 220
Janu 1 2 3 4 5 6a 6b 7 8 9 10 11	RIDLEY GIBSON, DB, Baylor AL GROVES, DT, St. Norbert KEN ROTA, HB, North Dakota State. 1969 BAYES BRADLEY, T, Penn State JOHN SPILIS, WR, Northern Illinois PERRY WILLIAMS, FB, Purdue BILL HAYHOE, T, Southern California RON JONES, TE, Texas-El Paso (from Pittsburgh Steelers in Dick Capp trade) KEN VINYARD, K, Texas Tech LARRY AGAJANIAN, DT, UCLA DOUG GOSNELL, DT, Utah State DAVE HAMPTON, RB, Wyoming. BRUCE NELSON, T, North Dakota State. LEON HARDEN, DB, Texas-El Paso	353 380 407 434 461 22th 12 38 64 90 116 134 142 168 194 220 2246 272
Janu 1 2 3 4 5 6a 6b 7 8 9 10 11	RIDLEY GIBSON, DB, Baylor AL GROVES, DT, St. Norbert KEN ROTA, HB, North Dakota State. 1969 AIVENTAIN STATE STAT	353 380 407 434 461 22th 12 38 64 90 116 134 142 168 194 220 246 272
Janu 1 2 3 4 5 6a 6b 7 8 9 10 11	RIDLEY GIBSON, DB, Baylor AL GROVES, DT, St. Norbert KEN ROTA, HB, North Dakota State. 1969 BAYES BRADLEY, T, Penn State JOHN SPILIS, WR, Northern Illinois PERRY WILLIAMS, FB, Purdue BILL HAYHOE, T, Southern California RON JONES, TE, Texas-El Paso (from Pittsburgh Steelers in Dick Capp trade) KEN VINYARD, K, Texas Tech LARRY AGAJANIAN, DT, UCLA DOUG GOSNELL, DT, Utah State DAVE HAMPTON, RB, Wyoming. BRUCE NELSON, T, North Dakota State. LEON HARDEN, DB, Texas-El Paso	353 380 407 434 461 22th 12 38 64 90 116 134 142 168 194 220 246 272
Janu 1 2 3 4 5 6a 6b 7 8 9 10 11	RIDLEY GIBSON, DB, Baylor AL GROVES, DT, St. Norbert KEN ROTA, HB, North Dakota State. 1969 RICH MOORE, DT, Villanova DAVE BRADLEY, T, Penn State JOHN SPILLS, WR, Northern Illinois PERRY WILLIAMS, FB, Purdue. BILL HAYHOE, T, Southern California RON JONES, TE, Texas-EI Paso (from Pittsburgh Steelers in Dick Capp trade) KEN VINYARD, K, Texas Tech LARRY AGAJANIAN, DT, UCLA DOUG GOSNELL, DT, Utah State DAVE HAMPTON, RB, Wyoming. BRUCE NELSON, T, North Dakota State. LEON HARDEN, DB, Texas-EI Paso TOM BUCKMAN, TE, Texas A&M. CRAIG KOINZAN, LB, Doane	353 380 407 434 461 2th 12 38 64 90 116 134 142 220 246 272 298 3324
January 1 2 3 4 5 6a 6b 7 8 9 10 11 12 13 14	RIDLEY GIBSON, DB, Baylor AL GROVES, DT, St. Norbert KEN ROTA, HB, North Dakota State. 1969 BAYES BRADLEY, T, Penn State JOHN SPILIS, WR, Northern Illinois PERRY WILLIAMS, FB, Purdue BILL HAYHOE, T, Southern California RON JONES, TE, Texas-El Paso (from Pittsburgh Steelers in Dick Capp trade) KEN VINYARD, K, Texas Tech LARRY AGAJANIAN, DT, UCLA DOUG GOSNELL, DT, Utah State DAVE HAMPTON, RB, Wyoming. BRUCE NELSON, T, North Dakota State LEON HARDEN, DB, Texas-El Paso TOM BUCKMAN, TE, Texas-El Paso TOM BUCKMAN, TE, Texas-El Paso TOM BUCKMAN, TE, Texas A&M. CRAIG KOINZAN, LB, Doane RICH VOLTZKE, HB, Minnesota	353 380 407 434 461 2th 12 38 64 90 116 134 142 2168 194 220 227 298 324 3350
Janua 1 2 3 4 5 6a 6b 7 8 8 9 10 11 12 13 14 15	RIDLEY GIBSON, DB, Baylor AL GROVES, DT, St. Norbert KEN ROTA, HB, North Dakota State. 1969 BILL MOORE, DT, VIllanova. DAVE BRADLEY, T, Penn State JOHN SPILLIS, WR, Northern Illinois. PERRY WILLIAMS, FB, Purdue. BILL HAYHOE, T, Southern California. RON JONES, TE, Texas-El Paso. (from Pittsburgh Steelers in Dick Capp trade) KEN VIINYARD, K, Texas Tech LARRY AGAJANIAN, DT, UCLA DOUG GOSNELL, DT, Utah State DAVE HAMPTON, RB, Wyoming. BRUCE NELSON, T, North Dakota State. LEON HARDEN, DB, Texas-El Paso TOM BUCKMAN, TE, Texas A&M. CRAIG KOINZAN, LB, Doane RIICH VOLTZKE, HB, Minnesota DAN ECKSTEIN, S, Presbyterian	353 380 407 434 461 2th 12 38 64 90 16 134 142 168 194 220 229 8324 3350 3376
Janua 1 2 3 4 5 6a 6b 7 8 9 10 11 12 13 14 15 16	RIDLEY GIBSON, DB, Baylor AL GROVES, DT, St. Norbert KEN ROTA, HB, North Dakota State. 1969 ARICH MOORE, DT, Villanova. DAVE BRADLEY, T, Penn State JOHN SPILIS, WR, Northern Illinois. PERRY WILLIAMS, FB, Purdue. BILL HAYHOE, T, Southern California. 1 (from Pittsburgh Steelers in Dick Capp trade) KEN VINYARD, K, Texas Tech. LARRY AGAJANIAN, DT, UCLA DOUG GOSNELL, DT, Utah State DAVE HAMPTON, RB, Wyoming. BRUCE NELSON, T, North Dakota State. LEON HARDEN, DB, Texas-EI Paso 1 (TOM BUCKMAN, TE, Texas A&M. CRAIG KOINZAN, LB, Doane RICH VOLTZKE, HB, Minnesota DAN ECKSTEIN, S, Presbyterian DICK HEWINS, WR, Drake.	353 380 407 434 461 12 38 64 90 16 134 142 220 246 272 298 324 350 376 402
Janua 1 2 3 4 5 6a 6b 7 8 8 9 10 11 12 13 14 15	RIDLEY GIBSON, DB, Baylor AL GROVES, DT, St. Norbert KEN ROTA, HB, North Dakota State. 1969 BILL MOORE, DT, VIllanova. DAVE BRADLEY, T, Penn State JOHN SPILLIS, WR, Northern Illinois. PERRY WILLIAMS, FB, Purdue. BILL HAYHOE, T, Southern California. RON JONES, TE, Texas-El Paso. (from Pittsburgh Steelers in Dick Capp trade) KEN VIINYARD, K, Texas Tech LARRY AGAJANIAN, DT, UCLA DOUG GOSNELL, DT, Utah State DAVE HAMPTON, RB, Wyoming. BRUCE NELSON, T, North Dakota State. LEON HARDEN, DB, Texas-El Paso TOM BUCKMAN, TE, Texas A&M. CRAIG KOINZAN, LB, Doane RIICH VOLTZKE, HB, Minnesota DAN ECKSTEIN, S, Presbyterian	353 380 407 434 461 12 38 64 90 16 134 142 220 246 272 298 324 350 376 402
Janua 1 2 3 4 5 6a 6b 7 8 9 10 11 12 13 14 15 16	RIDLEY GIBSON, DB, Baylor AL GROVES, DT, St. Norbert KEN ROTA, HB, North Dakota State. 1969 ARICH MOORE, DT, Villanova. DAVE BRADLEY, T, Penn State JOHN SPILIS, WR, Northern Illinois. PERRY WILLIAMS, FB, Purdue. BILL HAYHOE, T, Southern California. 1 (from Pittsburgh Steelers in Dick Capp trade) KEN VINYARD, K, Texas Tech. LARRY AGAJANIAN, DT, UCLA DOUG GOSNELL, DT, Utah State DAVE HAMPTON, RB, Wyoming. BRUCE NELSON, T, North Dakota State. LEON HARDEN, DB, Texas-EI Paso 1 (TOM BUCKMAN, TE, Texas A&M. CRAIG KOINZAN, LB, Doane RICH VOLTZKE, HB, Minnesota DAN ECKSTEIN, S, Presbyterian DICK HEWINS, WR, Drake.	353 380 407 434 461 12 38 64 90 16 134 142 220 246 272 298 324 350 376 402

ALL-TIME DRAFTS

1970	
January 27-28, 1970 Drafted alternately 16th-15th	1
1a MIKE McCOY, DT, Notre Dame 2	
(from Chicago Bears in Elijah Pitts/	
Lee Roy Caffey/Bob Hyland trade)	
1b RICH McGEORGE, TE, Elon	
3 JIM CARTER, LB, Minnesota	
4a KEN ELLIS, WR, Southern Univ	
4b SKIP BUTLER, K, Texas-Arlington	
(from Baltimore Colts for Ron Kostelnik)	
5 CECIL PRYOR, DE, Michigan	
6 ERVIN HUNT, DB, Fresno State	
7 CLEO WALKER, C, Louisville	
9 BOB REINHARD, G, Stanford	
10a RUSS MELBY, DT, Weber State248	
10b FRANK PATRICK, TE, Nebraska 251	
(from Washington Redskins for Leo Carroll)	
11 DAN HOOK, LB, Humboldt State	
12 FRANK FOREMAN, WR, Michigan State300 13 DAVE SMITH, RB, Utah	
14 BOB LINTS, G, Eastern Michigan	
15 MIKE CARTER, WR, Sacramento State	
16 JIM HEACOCK, S, Muskingum405	
17 LARRY KRAUSE, RB, St. Norbert 432	
1971	
January 28-29, 1971 Drafted alternately 12th-11th-10th	
1 JOHN BROCKINGTON, RB, Ohio State 9	
(from Denver Broncos in draft-day trade)	
1 (to Denver Broncos, along with Don Horn, in12 draft-day trade)	
2 (to San Francisco 49ers for Kevin Hardy)	
2 VIRGIL ROBINSON, RB, Grambling State46	
(from Los Angeles Rams in Travis Williams trade)	
3 CHARLIE HALL, CB, Pittsburgh 62	
4 (to Los Angeles Rams in Travis Williams trade)	
5a DONNELL SMITH, DE, Southern Univ 116	
(from Washington Redskins)	
5b JIM STILLWAGON, LB, Ohio State124	
(from L.A. Rams through Washington Redskins)	
6 SCOTT HUNTER, QB, Alabama	
7a DAVE DAVIS, WR, Tennessee A&I	
(from Oakland Raiders)	
8 WIN HEADLEY, C, Wake Forest	
9 BARRY MAYER, RB, Minnesota218	
10 KEVIN HUNT, T, Doane	
11 JOHN LANIER, RB/TE, Parsons	
12 GREG HENDREN, G/C, California	
14 Leroy Spears, De, Moorhead State	
15 LEN GARRETT, TE, New Mexico Highlands . 374	
16 JACK O'DONNELL, G, Central (Okla.) State	
17 MONTY JOHNSON, S, Oklahoma427	
1972	
February 1-2, 1972 Drafted alternately 7th-8th	
1a WILLIE BUCHANON, CB, San Diego State 7	
1b JERRY TAGGE, QB, Nebraska	
2 CHESTER MARCOL, K, Hillsdale 34	
3 (to Minnesota Vikings for Zeke Bratkowski)	
4 ERIC PATTON, LB, Notre Dame	
5 (to New Orleans Saints for Wimpy Winther)	
6a NATE ROSS, CB, Bethune-Cookman	
6b DAVE PUREIFORY, LB, Eastern Michigan 142 (from Chicago Bears for Bob Jeter)	
6c BOB HUDSON, RB, Northeastern (Okla.) St 147	
(from L.A. Rams in Travis Williams trade)	
7 BILL BUSHONG, DT, Kentucky	
8 LELAND GLASS, WR, Oregon 190	
9 (to Baltimore Colts)	
10 KEITH WORTMAN, G, Nebraska 242 11 DAVE BAILEY, WR, Alabama	
12 MIKE RICH, RB, Florida	
13 JESSE LAKES, RB, Central Michigan	
14 LARRY HEFNER, LB, Clemson	

15 16 17	RICH THONE, WR, Arkansas Tech		
lonu	1973 Pary 30-31, 1973 Drafted alternately 21st-20th-22nd		
1	BARRY SMITH, WR, Florida State		
2	(to Dallas Cowboys for Ike Thomas & Ron Widby)46		
3	TOM MacLEOD, LB, Minnesota74		
4	(to Los Angeles Rams in Tommy Crutcher trade) 99		
5	(to Oakland Raiders in Carleton Oats trade)124		
6	TOM TONER, LB, Idaho State 152		
7	JOHN MULLER, G/T, Iowa		
8	HISE AUSTIN, DB/WR, Prairie View 202		
9	RICK BROWN, LB, South Carolina230		
10	LARRY ALLEN, S/LB, Illinois		
11	PHIL ENGLE, G, South Dakota State		
12	LARRY McCARREN, C, Illinois 308		
13	TIM ALDERSON, S, Minnesota		
14	JIM ANDERSON, DT, Northwestern		
15	REGGIE ECHOLS, WR, UCLA386		
16	KEITH PRETTY, TE, Western Michigan		
17	HAROLD SAMPSON, DT, Southern Univ		
• • •	That de Brown and the Brown an		
	1974		
	ary 29-30, 1974 Drafted 12th		
1	BARTY SMITH, RB, Richmond 12		
2	(to Miami Dolphins in Jim Del Gaizo trade)38		
3	(to San Diego Chargers in Jim Hill trade)		
4	(to San Francisco 49ers in Al Randolph trade) 90		
5	STEVE ODOM, WR/KR, Utah		
6a	DON WOODS, RB, New Mexico		
	(from Chicago Bears for Zeke Bratkowski)		
6b	KEN PAYNE, WR, Langston 142		
7	BART PURVIS, T, Maryland		
8a	MONTE DORIS, LB, Southern California		
8b	NED GUILLET, S, Boston College200		
OD	(from Atlanta Falcons through New Orleans Saints)		
9	HAROLD HOLTON, G, Texas-El Paso		
10			
	DOUG TROSZAK, DT, Michigan		
11	ERIC TORKELSON, RB, Connecticut 272		
12	RANDY WALKER, P, Northwestern (La.) State . 298		
13	EMANUEL ARMSTRONG, LB, San Jose State 324		
14	ANDY NELOMS, DT, Kentucky State		
15	DAVE WANNSTEDT, T, Pittsburgh		
16	MARK COONEY, LB, Colorado 402		
17	RANDY WOODFIELD, WR, Portland State		
	107E		
Janu	1975 Depter 20 20 1075		
	ary 28-29, 1975 Drafted alternately 9th-10th		
- 1	ary 28-29, 1975 Drafted alternately 9th-10th		
1	ary 28-29, 1975 Drafted alternately 9th-10th (to Los Angeles Rams in John Hadl trade)		
1	ary 28-29, 1975		
2	ary 28-29, 1975 (to Los Angeles Rams in John Hadl trade)		
2	ary 28-29, 1975 Drafted alternately 9th-10th (to Los Angeles Rams in John Hadl trade)		
2	ary 28-29, 1975		
2 2 2	ary 28-29, 1975 (to Los Angeles Rams in John Hadl trade) (from Baltimore Colts in Tom McLeod trade, later sent to Los Angeles Rams in John Hadl trade) Los Angeles Rams in John Hadl trade) 28 (to Miami Dolphins in Jim Del Gaizo trade) 36 BILL BAIN, G, Southern California 47 (from Washington Redskins in Dave Robinson trade)		
2	ary 28-29, 1975 (to Los Angeles Rams in John Hadl trade) (from Baltimore Colts in Tom McLeod trade, later sent to Los Angeles Rams in John Hadl trade) Los Angeles Rams in John Hadl trade) 28 (to Miami Dolphins in Jim Del Gaizo trade) 36 BILL BAIN, G, Southern California 47 (from Washington Redskins in Dave Robinson trade) WILLARD HARRELL, RB, Pacific 58		
2 2 2 3	ary 28-29, 1975 Drafted alternately 9th-10th (to Los Angeles Rams in John Hadl trade)		
2 2 2 3	ary 28-29, 1975 (to Los Angeles Rams in John Hadl trade)		
2 2 2 3 4	ary 28-29, 1975 (to Los Angeles Rams in John Hadl trade)		
2 2 2 3 4 5	ary 28-29, 1975 (to Los Angeles Rams in John Hadl trade) (from Baltimore Colts in Tom McLeod trade, later sent to Los Angeles Rams in John Hadl trade) Los Angeles Rams in John Hadl trade) 28 (to Miami Dolphins in Jim Del Gaizo trade) BILL BAIN, G, Southern California 47 (from Washington Redskins in Dave Robinson trade) WILLARD HARRELL, RB, Pacific 58 (from San Diego Chargers in Bob Brown trade) (to Los Angeles Rams in John Hadl trade) 58 (to Dallas Cowboys in Jack Concannon trade)		
2 2 2 3 3 4 5 6	ary 28-29, 1975 (to Los Angeles Rams in John Hadl trade)		
2 2 2 3 4 5	ary 28-29, 1975 (to Los Angeles Rams in John Hadl trade) (from Baltimore Colts in Tom McLeod trade, later sent to Los Angeles Rams in John Hadl trade) Los Angeles Rams in John Hadl trade) 28 (to Miami Dolphins in Jim Del Gaizo trade) BILL BAIN, G, Southern California 47 (from Washington Redskins in Dave Robinson trade) WILLARD HARRELL, RB, Pacific 58 (from San Diego Chargers in Bob Brown trade) (to Los Angeles Rams in John Hadl trade) 58 (to Dallas Cowboys in Jack Concannon trade)		
2 2 2 3 3 4 5 6	ary 28-29, 1975		
2 2 2 3 4 5 6 7	ary 28-29, 1975		
2 2 2 3 4 5 6 7 8	ary 28-29, 1975 (to Los Angeles Rams in John Hadl trade)		
2 2 2 3 3 4 5 6 7 8 9 10	ary 28-29, 1975 (to Los Angeles Rams in John Hadl trade)		
2 2 2 3 3 4 5 6 7 8 9 10	ary 28-29, 1975 Drafted alternately 9th-10th (to Los Angeles Rams in John Hadl trade)		
2 2 2 3 3 4 5 6 7 8 9 10 11 12	ary 28-29, 1975 (to Los Angeles Rams in John Hadl trade)		
2 2 2 3 3 4 5 6 7 8 9 10 11 12 13	ary 28-29, 1975 (to Los Angeles Rams in John Hadl trade)		
2 2 3 3 4 5 6 7 8 9 10 11 12 13 14	ary 28-29, 1975		
2 2 2 3 3 4 5 6 7 8 9 10 11 12 13 14 15	ary 28-29, 1975		
2 2 2 3 3 4 5 6 6 7 8 9 10 11 12 13 14 15 16	ary 28-29, 1975		
2 2 2 3 3 4 5 6 7 8 9 10 11 12 13 14 15	ary 28-29, 1975		

ALL-TIME DRAFTS

	1976
Aprii	8-9, 1976 Drafted alternately 8th-11th-10th-9th
1	(to Los Angeles Rams in John Hadl trade)8
1	MARK KONCAR, T, Colorado 23
	(from Oakland Raiders for Ted Hendricks)
2	(to Los Angeles Rams in John Hadl trade)
3	(to Pittsburgh Steelers in Bruce Van Dyke trade) 70
3	MIKE McCOY, DB, Colorado 72
	(from Kansas City Chiefs in MacArthur Lane trade)
4	TOM PERKO, LB, Pittsburgh 101
4	(from Philadelphia Eagles, later sent to
	Houston Oilers in Lynn Dickey trade)
5	AUNDRA THOMPSON, RB, East Texas State 132
6	(to Houston Oilers in Paul Robinson trade)166
7	(to Cincinnati Bengals in Pat Matson trade)192
8	JIM BURROW, DB, Nebraska
9	JIM GUENO, LB, Tulane
10	JESSIE GREEN, WR, Tulsa
11	CURTIS LEAK, WR, Johnson C. Smith
12	MEL JACKSON, G, Southern California 328
13	BRADLEY BOWMAN, DB, Southern Mississippi 355
14	JOHN HENSON, RB, Cal Poly-San Luis Obispo 386
15	JERRY DANDRIDGE, LB, Memphis State
16	MIKE TIMMERMANS, G, Northern Iowa
17	RAY HALL, TE, Cal Poly-San Luis Obispo
	1977
May	3-4, 1977 Drafted 9th-11th-10th
1a	MIKE BUTLER, DE, Kansas9
1b	EZRA JOHNSON, DE, Morris Brown 28
	(from Oakland Raiders, compensation for Ted Hendricks)
2	GREG KOCH, T, Arkansas
3	(to Houston Oilers in Lynn Dickey trade)66
3	RICK SCRIBNER, G, Idaho State74
	(from Denver Broncos in Bill Bain trade)
4	(to Pittsburgh Steelers in Bob Barber trade)
5	NATE SIMPSON, RB, Tennessee State 122
6	TIM MORESCO, DB, Syracuse
7a	DERREL GOFOURTH, C, Oklahoma State 172
76	(from New York Giants in Joe Danelo trade)
7b	RELL TIPTON, G, Baylor
•	
8	DAVID WHITEHURST, QB, Furman 206
9	DAVID WHITEHURST, QB, Furman
9 10	DAVID WHITEHURST, QB, Furman. 206 JOEL MULLINS, T, Arkansas State 233 JIM CULBREATH, RB, Oklahoma 260
9 10 11	DAVID WHITEHURST, QB, Furman. 206 JOEL MULLINS, T, Arkansas State 233 JIM CULBREATH, RB, Oklahoma 260 TERRY RANDOLPH, DB, American International 290
9 10	DAVID WHITEHURST, QB, Furman. 206 JOEL MULLINS, T, Arkansas State 233 JIM CULBREATH, RB, Oklahoma 260 TERRY RANDOLPH, DB, American International 290 (to Oakland Raiders in Ollie Smith trade) 317
9 10 11 12	DAVID WHITEHURST, QB, Furman. 206 JOEL MULLINS, T, Arkansas State .233 JIM CULBREATH, RB, Oklahoma 260 TERRY RANDOLPH, DB, American International .290 (to Oakland Raiders in Ollie Smith trade) .317 1978
9 10 11 12 May	DAVID WHITEHURST, QB, Furman. 206 JOEL MULLINS, T, Arkansas State .233 JIM CULBREATH, RB, Oklahoma .260 TERRY RANDOLPH, DB, American International .290 (to Oakland Raiders in Ollie Smith trade) .317 1978 2-3, 1978 Drafted 6th
9 10 11 12 May 1a	DAVID WHITEHURST, QB, Furman. 206 JOEL MULLINS, T, Arkansas State 233 JIM CULBREATH, RB, Oklahoma 260 TERRY RANDOLPH, DB, American International 290 (to Oakland Raiders in Ollie Smith trade) 317 2-3, 1978 Drafted 6th JAMES LOFTON, WR, Stanford 6
9 10 11 12 May	DAVID WHITEHURST, QB, Furman. 206 JOEL MULLINS, T, Arkansas State 233 JIM CULBREATH, RB, Oklahoma 260 TERRY RANDOLPH, DB, American International 290 (to Oakland Raiders in Ollie Smith trade) 317 1978 2-3, 1978 Drafted 6th JAMES LOFTON, WR, Stanford 6 JOHN ANDERSON, LB, Michigan 26
9 10 11 12 May 1a 1b	DAVID WHITEHURST, QB, Furman. 206 JOEL MULLINS, T, Arkansas State .233 JIM CULBREATH, RB, Oklahoma .260 TERRY RANDOLPH, DB, American International .290 (to Oakland Raiders in Ollie Smith trade) .317 1978 Drafted 6th JAMES LOFTON, WR, Stanford .6 JOHN ANDERSON, LB, Michigan .26 (from Oakland Raiders in Mike McCoy trade)
9 10 11 12 May 1a 1b	DAVID WHITEHURST, QB, Furman
9 10 11 12 May 1a 1b	DAVID WHITEHURST, QB, Furman. 206 JOEL MULLINS, T, Arkansas State 233 JIM CULBREATH, RB, Oklahoma 260 TERRY RANDOLPH, DB, American International 290 (to Oakland Raiders in Ollie Smith trade) 317 1978 Drafted 6th JAMES LOFTON, WR, Stanford 6 JOHN ANDERSON, LB, Michigan 26 (from Oakland Raiders in Mike McCoy trade) MIKE HUNT, LB, Minnesota 34 ESTUS HOOD, DB, Illinois State 62
9 10 11 12 May 1a 1b	DAVID WHITEHURST, QB, Furman
9 10 11 12 May 1a 1b 2 3 4 5a	DAVID WHITEHURST, QB, Furman
9 10 11 12 May 1a 1b	DAVID WHITEHURST, QB, Furman. 206 JOEL MULLINS, T, Arkansas State 233 JIM CULBREATH, RB, Oklahoma 260 TERRY RANDOLPH, DB, American International 290 (to Oakland Raiders in Ollie Smith trade) 317 1978 Drafted 6th JAMES LOFTON, WR, Stanford 6 JOHN ANDERSON, LB, Michigan 26 (from Oakland Raiders in Mike McCoy trade) MIKE HUNT, LB, Minnesota 34 ESTUS HOOD, DB, Illinois State 62 (forfeited) MIKE DOUGLASS, LB, San Diego State 116 WILLIE WILDER, RB, Florida 128
9 10 11 12 May 1a 1b 2 3 4 5a 5b	DAVID WHITEHURST, QB, Furman. 206 JOEL MULLINS, T, Arkansas State 233 JIM CULBREATH, RB, Oklahoma 260 TERRY RANDOLPH, DB, American International 290 (to Oakland Raiders in Ollie Smith trade) 317 1978 Drafted 6th JAMES LOFTON, WR, Stanford 6 JOHN ANDERSON, LB, Michigan 26 (form Oakland Raiders in Mike McCoy trade) MIKE HUNT, LB, Minnesota 34 ESTUS HOOD, DB, Illinois State 62 (forfeited) MIKE DOUGLASS, LB, San Diego State 116 WILLIE WILDER, RB, Florida 128 (from Pittsburgh Steelers in Dave Pureifory trade)
9 10 11 12 May 1a 1b 2 3 4 5a 5b	DAVID WHITEHURST, QB, Furman
9 10 11 12 May 1a 1b 2 3 4 5a 5b	DAVID WHITEHURST, QB, Furman. 206 JOEL MULLINS, T, Arkansas State 233 JIM CULBREATH, RB, Oklahoma 260 TERRY RANDOLPH, DB, American International 290 (to Oakland Raiders in Ollie Smith trade) 317 1978 2-3, 1978 Drafted 6th JAMES LOFTON, WR, Stanford 6 JOHN ANDERSON, LB, Michigan 26 (from Oakland Raiders in Mike McCoy trade) MIKE HUNT, LB, Minnesota 34 ESTUS HOOD, DB, Illinois State 62 (forfeited) MIKE DOUGLASS, LB, San Diego State 116 WILLIE WILDER, RB, Florida 128 (from Pittsburgh Steelers in Dave Pureifory trade) LEOTIS HARRIS, G, Arkansas 144 GEORGE PLASKETES, LB, Mississippi 172
9 10 11 12 May 1a 1b 2 3 4 5a 5b	DAVID WHITEHURST, QB, Furman. 206
9 10 11 12 May 1a 1b 2 3 4 5a 5b 6 7 8 9	DAVID WHITEHURST, QB, Furman. 206
9 10 11 12 May 1a 1b 2 3 4 4 5a 5b 6 6 7 8 9 10a	DAVID WHITEHURST, QB, Furman.
9 10 11 12 May 1a 1b 2 3 4 5a 5b 6 7 8 9	DAVID WHITEHURST, QB, Furman.
9 10 11 12 May 1a 1b 2 3 4 5a 5b 6 7 8 9 10a 10b	DAVID WHITEHURST, QB, Furman. 206
9 10 11 12 May 1a 1b 2 3 4 4 5a 5b 6 7 8 9 10a 10b 11	DAVID WHITEHURST, QB, Furman. 206 JOEL MULLINS, T, Arkansas State 233 JIM CULBREATH, RB, Oklahoma 260 TERRY RANDOLPH, DB, American International 290 (to Oakland Raiders in Ollie Smith trade) 317 1978 2-3, 1978 Drafted 6th JAMES LOFTON, WR, Stanford 6 JOHN ANDERSON, LB, Michigan 26 (from Oakland Raiders in Mike McCoy trade) MIKE HUNT, LB, Minnesota 34 ESTUS HOOD, DB, Illinois State 62 (forfeited) MIKE DOUGLASS, LB, San Diego State 116 WILLIE WILDER, RB, Florida 128 (form Pittsburgh Steelers in Dave Pureifory trade) 128 LEOTIS HARRIS, G, Arkansas 144 GEORGE PLASKETES, LB, Mississippi 172 DENNIS SPROUL, QB, Arizona State 200 KEITH MYERS, QB, Utah State 228 LARRY KEY, RB, Florida State 256 MARK TOTTEN, C, Florida 259 (from New York Giants in 1976 Joe Danelo trade) TERRY JONES, DT, Alabama 284
9 10 11 12 May 1a 1b 2 3 4 5a 5b 6 7 8 9 10a 10b	DAVID WHITEHURST, QB, Furman. 206 JOEL MULLINS, T, Arkansas State 233 JIM CULBREATH, RB, Oklahoma 260 TERRY RANDOLPH, DB, American International. 290 (to Oakland Raiders in Oilie Smith trade). 317 1978 2-3, 1978 Drafted 6th JAMES LOFTON, WR, Stanford 6 JOHN ANDERSON, LB, Michigan 26 (from Oakland Raiders in Mike McCoy trade) MIKE HUNT, LB, Minnesota 34 ESTUS HOOD, DB, Illinois State 62 (forfeited) MIKE DOUGLASS, LB, San Diego State. 116 WILLIE WILDER, RB, Florida 128 (from Pittsburgh Steelers in Dave Pureifory trade) LEOTIS HARRIS, G, Arkansas 144 GEORGE PLASKETES, LB, Mississippi. 172 DENNIS SPROUL, QB, Arizona State 200 KEITH MYERS, QB, Utah State. 228 LARRY KEY, RB, Florida State 256 MARK TOTTEN, C, Florida 259 (from New York Giants in 1976 Joe Danelo trade) TERRY JONES, DT, Alabama 284 EASON RAMSON, TE, Washington State 312
9 100 111 12 May 1a 1b 2 2 3 4 4 5a 5b 6 6 7 8 9 10a 10b 11 12	DAVID WHITEHURST, QB, Furman
9 100 111 12 May 1a 1b 2 3 4 4 5a 5b 6 7 7 8 9 100 10b 11 12 May May	DAVID WHITEHURST, QB, Furman
9 10 11 12 Mayy 1a 1b 2 3 4 4 5a 5b 6 7 8 8 9 10a 10b 11 12 Mayy 1	DAVID WHITEHURST, QB, Furman
9 100 111 12 May 1a 1b 2 3 3 4 4 5 5 5 6 6 7 7 8 9 10 a 10 b 11 12 May 1 1 2	DAVID WHITEHURST, QB, Furman
9 10 11 12 May 1a 1b 5a 5b 66 7 8 9 10a 10b 11 12 2 3 3 4 3 4 4 5 5 5 5 6 6 7 8 9 10 10 10 11 12 2 3 3	DAVID WHITEHURST, QB, Furman.
9 100 111 12 May 1a a 1b 2 3 3 4 4 5a a 5b 10b 111 12 May 1 1 2 3 3 4	DAVID WHITEHURST, QB, Furman
9 100 May 1a 1b 2 3 4 4 55a 10b 11 12 2 3 4 4 5 4 5 4 5 5 6 7 7 8 9 10a 10b 11 12 2 3 4 4 5 5	DAVID WHITEHURST, QB, Furman. 206 JOEL MULLINS, T, Arkansas State 233 JIM CULBREATH, RB, Oklahoma 260 TERRY RANDOLPH, DB, American International. 290 (to Oakland Raiders in Ollie Smith trade). 317 1978 2-3, 1978 Drafted 6th JAMES LOFTON, WR, Stanford 6 JOHN ANDERSON, LB, Michigan 26 (from Oakland Raiders in Mike McCoy trade) MIKE HUNT, LB, Minnesota 34 ESTUS HOOD, DB, Illinois State 62 (forfeited) MIKE DOUGLASS, LB, San Diego State 116 WILLIE WILDER, RB, Florida 128 (form Pittsburgh Steelers in Dave Pureifory trade) LEOTIS HARRIS, G, Arkansas 144 GEORGE PLASKETES, LB, Mississippi 172 DENNIS SPROUL, QB, Arizona State 200 KEITH MYERS, QB, Utah State 228 LARRY KEY, RB, Florida State 256 MARK TOTTEN, C, Florida 259 (from New York Giants in 1976 Joe Danelo trade) TERRY JONES, DT, Alabama 284 EASON RAMSON, TE, Washington State 312 3-4, 1979<
9 100 111 12 May 1a 5a 5b 6 7 8 9 10a 10b 11 12 3 4 5 4 5 6 7 8 9 10a 10b 11 12 3 4 5 6 6 7 8 9 10a 10b 11 12 6 6 6 7 8 9 10a 10b 10b 11 12 15 16 16 16 16 16 16 16	DAVID WHITEHURST, QB, Furman
9 100 May 1a 1b 2 3 4 4 55a 10b 11 12 2 3 4 4 5 4 5 4 5 5 6 7 7 8 9 10a 10b 11 12 2 3 4 4 5 5	DAVID WHITEHURST, QB, Furman. 206 JOEL MULLINS, T, Arkansas State 233 JIM CULBREATH, RB, Oklahoma 260 TERRY RANDOLPH, DB, American International. 290 (to Oakland Raiders in Ollie Smith trade). 317 1978 2-3, 1978 Drafted 6th JAMES LOFTON, WR, Stanford 6 JOHN ANDERSON, LB, Michigan 26 (from Oakland Raiders in Mike McCoy trade) MIKE HUNT, LB, Minnesota 34 ESTUS HOOD, DB, Illinois State 62 (forfeited) MIKE DOUGLASS, LB, San Diego State 116 WILLIE WILDER, RB, Florida 128 (form Pittsburgh Steelers in Dave Pureifory trade) LEOTIS HARRIS, G, Arkansas 144 GEORGE PLASKETES, LB, Mississippi 172 DENNIS SPROUL, QB, Arizona State 200 KEITH MYERS, QB, Utah State 228 LARRY KEY, RB, Florida State 256 MARK TOTTEN, C, Florida 259 (from New York Giants in 1976 Joe Danelo trade) TERRY JONES, DT, Alabama 284 EASON RAMSON, TE, Washington State 312 3-4, 1979<

8a	RON CASSIDY, WR, Utah State
8b	RICK PARTRIDGE, P, Utah
9	JOHN THOMPSON, TE, Utah State 235
10	FRANK LOCKETT, WR, Nebraska264
11	MARK THORSON, DB, Ottawa (Kan.)290
12	BILL MOATS, P, South Dakota318
	4000
Anril	29-30, 1980
1a	BRUCE CLARK, DT, Penn State
1b	GEORGE CUMBY, LB, Oklahoma 26
	(from San Diego Chargers in 1979 Willie Buchanon trade)
2	MARK LEE, DB, Washington
3	SYD KITSON, G, Wake Forest
4	FRED NIXON, WR, Oklahoma 87
5	(to Los Angeles Rams in Rick Nuzum trade)
6	KARL SWANKE, T/C, Boston College 143
7	BUDDY AYDELETTE, T, Alabama 169
8	TIM SMITH, S, Oregon State
9	KELLY SAALFELD, C, Nebraska
10	JAFUS WHITE, S, Texas A&I
11 12	RICKY SKILES, LB, Louisville
12	JAMES STEWART, DB, WEITIPHIS State
	1981
	28-29, 1981 Drafted alternately 6th-7th
1	RICH CAMPBELL, QB, California
3	RAY STACHOWICZ, P, Michigan State 62
4	(to Washington Redskins in draft-day trade)
4	RICHARD TURNER, DT, Oklahoma 105
	(from Washington Redskins in draft-day trade)
5	BYRON BRAGGS, DT, Alabama 117
	(from Washington Redskins in draft-day trade)
5	(to Los Angeles Rams in Mike Wellman trade) 132
6	(to New York Giants in Randy Dean trade)
7	BILL WHITAKER, DB, Missouri 172
8	LARRY WERTS, LB, Jackson State
9	TIM HUFFMAN, T, Notre Dame
10 11	NICKIE HALL, QB, Tulane
12	FORREST VALORA, LB, Oklahoma
12	CLIFF LEWIS, LB, Southern Wississippi 311
A	1982
	27-28, 1982
1 2	RON HALLSTROM, G, Iowa
3	DEL RODGERS, RB, Utah
4	ROBERT BROWN, LB, Virginia Tech 98
5	MIKE MEADE, FB, Penn State
6	CHET PARLAVECCHIO, LB, Penn State 152
7	JOE WHITLEY, DB, Texas-El Paso
8	THOMAS BOYD, LB, Alabama
9	CHARLES RIGGINS, DE, Bethune-Cookman
10	EDDIE GARCIA, K, Southern Methodist 264
11	JOHN MACAULAY, C, Stanford
12	PHILLIP EPPS, WR, Texas Christian 321



James Lofton, Stanford, 1978

1983
April 26-27, 1983 Drafted 20th
1 TIM LEWIS, CB, Pittsburgh
1 (to San Diego Chargers in John Jefferson trade) 20
2 DAVE DRECHSLER, G, North Carolina 48 3 (to Houston Oilers in Angelo Fields trade)
4 MIKE MILLER, WR, Tennessee
5 BRYAN THOMAS, RB, Pittsburgh
6 RON SAMS, G, Pittsburgh
8 CARLTON BRISCOE, DB, McNeese State216
9 ROBIN HAM, C, West Texas State
(from Houston Oilers in Mark Koncar trade)
10b JIMMY THOMAS, DB, Indiana
12 JOHN HARVEY, DT, Southern California
1984
May 1-2, 1984 Drafted alternately 12th-11th-16th-15th-14th-13th
1 ALPHONSO CARREKER, DE, Florida State 12 2 (to San Diego Chargers in John Jefferson trade)39
3 DONNIE HUMPHREY, DE, Auburn 72
4 JOHN DORSEY, LB, Connecticut
6 RANDY WRIGHT, QB, Wisconsin
7 DARYLL JONES, DB, Georgia 181
8 (to Denver Broncos in Greg Boyd trade)
10 GARY HOFFMAN, T, Santa Clara 267
11 MARK CANNON, C, Texas-Arlington 294 12a LENNY TAYLOR, WR, Tennessee 313
(from San Diego Chargers in Derrel Gofourth trade)
12b MARK EMANS, LB, Bowling Green323
1984 USFL SUPPLEMENTAL
June 5, 1984 1 BUFORD JORDAN, RB, McNeese State (New Orleans Breakers) 12
2 CHUCK CLANTON, DB, Auburn (Birmingham Stallions) 39
3 JOHN SULLIVAN, DB, California (Oakland Invaders) 72
1985 April 30-May 1, 1985
1 KEN RUETTGERS, T, Southern California 7
(from Buffalo Bills in draft-day trade) 1 (to Buffalo Bills in draft-day trade)14
2 (to Buffalo Bills in draft-day trade)42
3 RICH MORAN, C/G, San Diego State
4 WALTER STANLEY, WR, Mesa State 98 5 BRIAN NOBLE, LB, Arizona State 125
6 MARK LEWIS, TE, Texas A&M 155
7a ERIC WILSON, LB, Maryland
7b GARY ELLERSON, RB, Wisconsin 182
8 KEN STILLS, S, Wisconsin 209 9 MORRIS JOHNSON, G, Alabama A&M 239
10 RONNIE BURGESS, CB, Wake Forest 266
11 JOE SHIELD, QB, Trinity (Conn.)
12 JIM MEYER, P, Arizona State323
1986 April 29-30, 1986
1 (to San Diego Chargers in Mossy Cade trade)14
2 KENNETH DAVIS, RB, Texas Christian 41 3 ROBBIE BOSCO, QB, Brigham Young
4a TIM HARRIS, LB, Memphis State
(from Buffalo Bills in 1985 draft-day trade)
4b DAN KNIGHT, T, San Diego State
6 BURNELL DENT, LB, Tulane 143
(from St. Louis Cardinals in Scott Brunner trade) 6 (to Denver Broncos in Scott Brunner trade)
7 ED BERRY, DB, Utah State
8 MICHAEL CLINE, NT, Arkansas State
10 GARY SPANN, LB, Texas Christian
11 (to Cincinnati Bengals in Mike Obravac trade) 294
12 (to Buffalo Bills in Preston Dennard trade)

	1987
April	28-29, 1987 Drafted alternately 4th-3rd-5th
1	BRENT FULLWOOD, RB, Auburn 4
2	(to Atlanta Falcons in draft-day trade)
2	JOHNNY HOLLAND, LB, Texas A&M 41
_	(from Atlanta Falcons in draft-day trade)
3a	DAVE CROSTON, T, Iowa61
3b	SCOTT STEPHEN, LB, Arizona State 69
_	(from Atlanta Falcons in draft-day trade)
3с	FRANKIE NEAL, WR, Fort Hays State 71
4	(from Los Angeles Raiders in James Lofton trade)
5	LORENZO FREEMAN, DT, Pittsburgh
6	(to San Diego Chargers in 1985 Mossy Cade trade) 115
7a	WILLIE MARSHALL, WR, Temple .145 TONY LEIKER, DT, Stanford .172
7 a 7b	BILL SMITH, P, Mississippi
7.0	(from Cleveland Browns in 1985 John Jefferson trade)
8	JEFF DROST, DT, Iowa
9	GREGG HARRIS, G, Wake Forest
10	DON MAJKOWSKI, QB, Virginia 255
11	PATRICK SCOTT, WR, Grambling State 282
12	(to Seattle Seahawks in 1986 Dan Ross trade)
12	NORMAN JEFFERSON, DB, Louisiana State. 335
	(from New York Giants in Phil McConkey trade)
	• • •
Δnril	1988 24-25, 1988
1	STERLING SHARPE, WR, South Carolina 7
2	SHAWN PATTERSON, DE, Arizona State 34
3	KEITH WOODSIDE, RB, Texas A&M
4a	ROLLIN PUTZIER, NT, Oregon88
	(from Los Angeles Raiders in 1987 James Lofton trade)
4b	CHUCK CECIL, S, Arizona
5	DARRELL REED, LB, Oklahoma116
6	NATE HILL, DE, Auburn
7	GARY RICHARD, CB, Pittsburgh 173
8	PATRICK COLLINS, RB, Oklahoma 200
9	NEAL WILKINSON, TE, James Madison
10	BUD KEYES, QB, Wisconsin
11	(to Seattle Seahawks in 1987 Dave Brown trade) 284
12	SCOTT BOLTON, WR, Auburn 312
	1989
	23-24, 1989 Drafted alternately 2nd-3rd
1	TONY MANDARICH, T, Michigan State 2
2	(to Cleveland Browns in selection swap and for
0-	Herman Fontenot)31
3a	MATT BROCK, DE, Oregon
3b	
4	(from Cleveland Browns in draft-day trade) JEFF GRAHAM, QB, Long Beach State87
7	(traded to Washington Redskins)
5	(to Cleveland Browns in draft-day trade)
5a	JEFF QUERY, WR, Millikin
	(from Washington Redskins in draft-day trade)
5b	VINCE WORKMAN, RB, Ohio State 127
	(from Cleveland Browns in draft-day trade)
6	(IIUIII Gievelaliu Diuwiis III urait-uay traue)
7	
	CHRIS JACKE, K, Texas-El Paso 142 MARK HALL, DE, Southwestern Louisiana 169
8a	CHRIS JACKE, K, Texas-El Paso
	CHRIS JACKE, K, Texas-El Paso
8a 8b	CHRIS JACKE, K, Texas-El Paso 142 MARK HALL, DE, Southwestern Louisiana 169 THOMAS KING, S, Southwestern Louisiana 198 BRIAN SHULMAN, P, Auburn 206 (from Washington Redskins in draft-day trade)
8a 8b 9	CHRIS JACKE, K, Texas-El Paso 142 MARK HALL, DE, Southwestern Louisiana 169 THOMAS KING, S, Southwestern Louisiana 198 BRIAN SHULMAN, P, Auburn 206 (from Washington Redskins in draft-day trade) SCOTT KIRBY, T, Arizona State .225
8a 8b 9 10	CHRIS JACKE, K, Texas-El Paso 142 MARK HALL, DE, Southwestern Louisiana 169 THOMAS KING, S, Southwestern Louisiana 198 BRIAN SHULMAN, P, Auburn 206 (from Washington Redskins in draft-day trade) SCOTT KIRBY, T, Arizona State SCOTT KIRBY, T, Arizona State 225 BEN JESSIE, CB, Southwest Texas State 254
8a 8b 9 10	CHRIS JACKE, K, Texas-El Paso 142 MARK HALL, DE, Southwestern Louisiana 169 THOMAS KING, S, Southwestern Louisiana 198 BRIAN SHULMAN, P, Auburn 206 (from Washington Redskins in draft-day trade) SCOTT KIRBY, T, Arizona State 225 BEN JESSIE, CB, Southwest Texas State 254 CEDRIC STALLWORTH, CB, Georgia Tech 281
8a 8b 9 10	CHRIS JACKE, K, Texas-El Paso 142 MARK HALL, DE, Southwestern Louisiana 169 THOMAS KING, S, Southwestern Louisiana 198 BRIAN SHULMAN, P, Auburn 206 (from Washington Redskins in draft-day trade) SCOTT KIRBY, T, Arizona State SCOTT KIRBY, T, Arizona State 225 BEN JESSIE, CB, Southwest Texas State 254
8a 8b 9 10	CHRIS JACKE, K, Texas-El Paso 142 MARK HALL, DE, Southwestern Louisiana 169 THOMAS KING, S, Southwestern Louisiana 198 BRIAN SHULMAN, P, Auburn 206 (from Washington Redskins in draft-day trade) SCOTT KIRBY, T, Arizona State 225 BEN JESSIE, CB, Southwest Texas State 254 CEDRIC STALLWORTH, CB, Georgia Tech 281
8a 8b 9 10	CHRIS JACKE, K, Texas-El Paso 142 MARK HALL, DE, Southwestern Louisiana 169 THOMAS KING, S, Southwestern Louisiana 198 BRIAN SHULMAN, P, Auburn 206 (from Washington Redskins in draft-day trade) SCOTT KIRBY, T, Arizona State 225 BEN JESSIE, CB, Southwest Texas State 254 CEDRIC STALLWORTH, CB, Georgia Tech 281
8a 8b 9 10	CHRIS JACKE, K, Texas-El Paso 142 MARK HALL, DE, Southwestern Louisiana 169 THOMAS KING, S, Southwestern Louisiana 198 BRIAN SHULMAN, P, Auburn 206 (from Washington Redskins in draft-day trade) SCOTT KIRBY, T, Arizona State 225 BEN JESSIE, CB, Southwest Texas State 254 CEDRIC STALLWORTH, CB, Georgia Tech 281

	1990
April	22-23, 1990 Drafted alternately 21st-23rd-22nd
1a	TONY BENNETT, LB, Mississippi 18
	(from Cleveland Browns in 1989 draft-day trade)
1b	DARRELL THOMPSON, RB, Minnesota 19
2	LeROY BUTLER, DB, Florida State 48
3	BOBBY HOUSTON, LB, North Carolina State . 75
4	JACKIE HARRIS, TE, Northeast Louisiana 102
5	CHARLES WILSON, WR, Memphis State 132
6	BRYCE PAUP, LB, Northern Iowa 159
7	LESTER ARCHAMBEAU, DE, Stanford 186
8	ROGER BROWN, CB, Virginia Tech
9	KIRK BAUMGARTNER, QB, Wisconsin-Stevens Point 242
10	JEROME MARTIN, S, Western Kentucky
11	HARRY JACKSON, FB, St. Cloud State
12	KIRK MAGGIO, P, UCLA



LeRoy Butler, Florida State, 1990

	1991
April	21-22, 1991 Drafted alternately 9th-8th-7th-12th-11th-10th
1	(to Philadelphia Eagles in 1991 draft-day trade) 8
1	VINNIE CLARK, CB, Ohio State 19
	(from Philadelphia Eagles in draft-day trade)
2	ESERA TUAOLO, NT, Oregon State 35
3	(to New York Jets in draft-day trade)
3a	DON DAVEY, DE, Wisconsin
	(from New York Jets in draft-day trade)
3b	CHUCK WEBB, RB, Tennessee 81
	(from San Francisco 49ers in draft-day trade)
4	(to San Francisco 49ers in draft-day trade)
5	(to Miami Dolphins in draft-day trade)
5	(to San Francisco 49ers in draft-day trade)
5	JEFF FITE, P, Memphis State
	(from Miami Dolphins in draft-day trade)
6a	WALTER DEAN, RB, Grambling State 149
6b	JOE GARTEN, C/G, Colorado
	(from Miami Dolphins in draft-day trade)
7a	FRANK BLEVINS, LB, Oklahoma169
	(from Cleveland Browns for Brent Fullwood)
7b	REGGIE BURNETTE, LB, Houston 176
8	JOHNNY WALKER, WR, Texas203
9	DEAN WITKOWSKI, LB, North Dakota
10	RAPIER PORTER, TE, Arkansas-Pine Bluff262
11	J.J. WIERENGA, DE, Central Michigan289
12	LINZY COLLINS, WR, Missouri
	1992
April	26-27, 1992 Drafted alternately 5th-7th-6th
1	TERRELL BUCKLEY, CB, Florida State 5
1	(from Philadelphia Eagles in 1991 draft-day trade,
	later traded to Atlanta for Brett Favre; Atlanta then
	dealt choice to Dallas)
2	MARK D'ONOFRIO, LB, Penn State 34
2	(from San Francisco for Tim Harris, later traded back to
	49ers for Mike Holmgren)
3	ROBERT BROOKS, WR, South Carolina 62
4	(to San Francisco 49ers in draft-day trade)
4	EDGAR BENNETT, RB, Florida State 103
	(from San Francisco 49ers in draft-day trade)

	DEXTER McNABB, FB, Florida 119
5b	ORLANDO McKAY, WR, Washington130
	(from San Francisco 49ers in draft-day trade)
6	(to Phoenix Cardinals for Tootie Robbins)
6	(from San Francisco 49ers in draft-day trade)
7	(to Los Angeles Raiders in draft-day trade)
7	CHRIS HOLDER, WR, Tuskegee
,	(from Los Angeles Raiders in draft-day trade)
8	(to San Francisco 49ers in draft-day trade)
9a	TY DETMER, QB, Brigham Young230
9b	SHAZZON BRADLEY, NT, Tennessee240
	(from Los Angeles Raiders in draft-day trade)
10	ANDREW OBERG, T, North Carolina
11	GABE MOKWUAH, LB, American International 287
12	BRETT COLLINS, LB, Washington 314
	1993
	25-26, 1993 Drafted alternately 15th-17th-16th
1a	WAYNE SIMMONS, LB, Clemson
1b	GEORGE TEAGUE, S, Alabama
2	(to Dallas Cowboys in draft-day trade)
2	(to Dallas Cowboys in draft-day trade)
3	(to Los Angeles Raiders in draft-day trade)72
3	EARL DOTSON, T, Texas A&I 81
	(from Los Angeles Raiders in draft-day trade)
4	(to Dallas Cowboys in draft-day trade)
4	(to New England Patriots for John Stephens)
4	(to Chicago Bears in draft-day trade)
5a	MARK BRUNELL, QB, Washington
5b	(from Chicago Bears in draft-day trade) JAMES WILLIS, LB, Auburn
JU	(from Tampa Bay Buccaneers for Vince Workman)
5	(to New York Jets for Ken O'Brien)
	DOUG EVANS, CB, Louisiana Tech 141
6a	DOUG EVANS. CD. LOUISIANA TECH 141
6a	(from Seattle Seahawks for Dave McCloughan)
6a 6b	
6b	(from Seattle Seahawks for Dave McCloughan) PAUL HUTCHINS, T, Western Michigan 152 (from Los Angeles Raiders in draft-day trade)
6b	(from Seattle Seahawks for Dave McCloughan) PAUL HUTCHINS, T, Western Michigan 152 (from Los Angeles Raiders in draft-day trade) TIM WATSON, S, Howard
6b 6c 7	(from Seattle Seahawks for Dave McCloughan) PAUL HUTCHINS, T, Western Michigan
6b	(from Seattle Seahawks for Dave McCloughan) PAUL HUTCHINS, T, Western Michigan 152 (from Los Angeles Raiders in draft-day trade) TIM WATSON, S, Howard
6b 6c 7 8	(from Seattle Seahawks for Dave McCloughan) PAUL HUTCHINS, T, Western Michigan. 152 (from Los Angeles Raiders in draft-day trade) 156 TIM WATSON, S, Howard 156 BOB KUBERSKI, DT, Navy 183 (to Dallas Cowboys in draft-day trade) 213
6b 6c 7 8	(from Seattle Seahawks for Dave McCloughan) PAUL HUTCHINS, T, Western Michigan. 152 (from Los Angeles Raiders in draft-day trade) 156 TIM WATSON, S, Howard 156 BOB KUBERSKI, DT, Navy 183 (to Dallas Cowboys in draft-day trade) 213 1994 24-25, 1994 Drafted alternately 20th-19th-18th-17th-16th
6b 6c 7 8	(from Seattle Seahawks for Dave McCloughan) PAUL HUTCHINS, T, Western Michigan. 152 (from Los Angeles Raiders in draft-day trade) TIM WATSON, S, Howard 156 BOB KUBERSKI, DT, Navy 183 (to Dallas Cowboys in draft-day trade) 213 1994 24-25, 1994 Drafted alternately 20th-19th-18th-17th-16th ARRON TAYLOR, G, Notre Dame 16
6b 6c 7 8 April	(from Seattle Seahawks for Dave McCloughan) PAUL HUTCHINS, T, Western Michigan. 152 (from Los Angeles Raiders in draft-day trade) 156 IIM WATSON, S, Howard 156 BOB KUBERSKI, DT, Navy 183 (to Dallas Cowboys in draft-day trade) 213 1994 24-25, 1994 Drafted alternately 20th-19th-18th-17th-16th AARON TAYLOR, G, Notre Dame 16 (from Miami Dolphins in draft-day trade)
6b 6c 7 8 April 1	(from Seattle Seahawks for Dave McCloughan) PAUL HUTCHINS, T, Western Michigan. 152 (from Los Angeles Raiders in draft-day trade) 156 TIM WATSON, S, Howard 156 BOB KUBERSKI, DT, Navy 183 (to Dallas Cowboys in draft-day trade) 213 1994 24-25, 1994 Drafted alternately 20th-19th-18th-17th-16th AARON TAYLOR, G, Notre Dame 16 (from Miami Dolphins in draft-day trade) (to Miami Dolphins in draft-day trade)
6b 6c 7 8 April 1	(from Seattle Seahawks for Dave McCloughan) PAUL HUTCHINS, T, Western Michigan. 152 (from Los Angeles Raiders in draft-day trade) 156 BOB KUBERSKI, DT, Navy. 183 (to Dallas Cowboys in draft-day trade) 213 24-25, 1994 Drafted alternately 20th-19th-18th-17th-16th AARON TAYLOR, G, Notre Dame. 16 (from Miami Dolphins in draft-day trade) 20 (to San Francisco 49ers in draft-day trade) 53
6b 6c 7 8 April 1	(from Seattle Seahawks for Dave McCloughan) PAUL HUTCHINS, T, Western Michigan. 152 (from Los Angeles Raiders in draft-day trade) 156 BOB KUBERSKI, DT, Navy. 183 (to Dallas Cowboys in draft-day trade) 213 24-25, 1994 Drafted alternately 20th-19th-18th-17th-16th AARON TAYLOR, G, Notre Dame 16 (from Miami Dolphins in draft-day trade) 20 (to Miami Dolphins in draft-day trade) 53 LeSHON JOHNSON, RB, Northern Illinois 84
6b 6c 7 8 April 1	(from Seattle Seahawks for Dave McCloughan) PAUL HUTCHINS, T, Western Michigan. 152 (from Los Angeles Raiders in draft-day trade) 156 BOB KUBERSKI, DT, Navy. 183 (to Dallas Cowboys in draft-day trade) 213 24-25, 1994 Drafted alternately 20th-19th-18th-17th-16th AARON TAYLOR, G, Notre Dame. 16 (from Miami Dolphins in draft-day trade) 20 (to San Francisco 49ers in draft-day trade) 53
6b 6c 7 8 April 1 1 2 3 3 4	(from Seattle Seahawks for Dave McCloughan) PAUL HUTCHINS, T, Western Michigan. 152 (from Los Angeles Raiders in draft-day trade) 156 BOB KUBERSKI, DT, Navy. 183 (to Dallas Cowboys in draft-day trade) 213 24-25, 1994 Drafted alternately 20th-19th-18th-17th-16th AARON TAYLOR, G, Notre Dame 16 (from Miami Dolphins in draft-day trade) 20 (to San Francisco 49ers in draft-day trade) 53 LeSHON JOHNSON, RB, Northern Illinois 84 (from San Francisco 49ers in draft-day trade) 89 (to Miami Dolphins in draft-day trade) 89 (to Miami Dolphins in draft-day trade) 89 (to Miami Dolphins in draft-day trade) 120
6b 6c 7 8 April 1 1 2 3 3	(from Seattle Seahawks for Dave McCloughan) PAUL HUTCHINS, T, Western Michigan. 152 (from Los Angeles Raiders in draft-day trade) TIM WATSON, S, Howard
6b 6c 7 8 April 1 1 2 3 3 4 4	(from Seattle Seahawks for Dave McCloughan) PAUL HUTCHINS, T, Western Michigan. 152 (from Los Angeles Raiders in draft-day trade) TIM WATSON, S, Howard 156 BOB KUBERSKI, DT, Navy 183 (to Dallas Cowboys in draft-day trade) 213 1994 24-25, 1994 Drafted alternately 20th-19th-18th-17th-16th AARON TAYLOR, G, Notre Dame 16 (from Miami Dolphins in draft-day trade) 20 (to San Francisco 49ers in draft-day trade) 53 LeSHON JOHNSON, RB, Northern Illinois 84 (from San Francisco 49ers in draft-day trade) 89 (to Los Angeles Raiders in draft-day trade) 120 GABE WILKINS, DE, Gardner-Webb 126 (from Los Angeles Raiders in draft-day trade) 126 (from Los Angeles Raiders in draft-day trade) 126 (from Los Angeles Raiders in draft-day trade) 126 (from Los Angeles Raiders in draft-day trade) 126
6b 6c 7 8 April 1 1 2 3 3 4 4 4 5a	(from Seattle Seahawks for Dave McCloughan) PAUL HUTCHINS, T, Western Michigan. 152 (from Los Angeles Raiders in draft-day trade) 156 BOB KUBERSKI, DT, Navy. 183 (to Dallas Cowboys in draft-day trade) 213 24-25, 1994 Drafted alternately 20th-19th-18th-17th-16th AARON TAYLOR, G, Notre Dame. 16 (fom Miami Dolphins in draft-day trade) 20 (to San Francisco 49ers in draft-day trade) 53 LeSHON JOHNSON, RB, Northern Illinois 84 (from San Francisco 49ers in draft-day trade) 89 (to Los Angeles Raiders in draft-day trade) 120 GABE WILKINS, DE, Gardner-Webb 126 (from Los Angeles Raiders in draft-day trade) 126 (from Los Angeles Raiders in draft-day trade) 126 FERRY MICKENS, WR, Florida A&M 146
6b 6c 7 8 April 1 1 2 3 3 4 4	(from Seattle Seahawks for Dave McCloughan) PAUL HUTCHINS, T, Western Michigan. 152 (from Los Angeles Raiders in draft-day trade) 156 BOB KUBERSKI, DT, Navy. 183 (to Dallas Cowboys in draft-day trade) 213 24-25, 1994 Drafted alternately 20th-19th-18th-17th-16th AARON TAYLOR, G, Notre Dame. 16 (from Miami Dolphins in draft-day trade) 20 (to San Francisco 49ers in draft-day trade). 53 LeSHON JOHNSON, RB, Northern Illinois. 84 (from San Francisco 49ers in draft-day trade). 89 (to Los Angeles Raiders in draft-day trade). 120 GABE WILKINS, DE, Gardner-Webb. 126 (from Los Angeles Raiders in draft-day trade) 126 TERRY MICKENS, WR, Florida A&M 146 DORSEY LEVENS, RB, Georgia Tech. 149
6b 6c 7 8 April 1 1 2 3 3 4 4 5a 5b	(from Seattle Seahawks for Dave McCloughan) PAUL HUTCHINS, T, Western Michigan. 152 (from Los Angeles Raiders in draft-day trade) TIM WATSON, S, Howard 156 BOB KUBERSKI, DT, Navy 183 (to Dallas Cowboys in draft-day trade) 213 1994 24-25, 1994 Drafted alternately 20th-19th-18th-17th-16th AARON TAYLOR, G, Notre Dame 16 (from Miami Dolphins in draft-day trade) 20 (to San Francisco 49ers in draft-day trade) 53 LeSHON JOHNSON, RB, Northern Illinois 84 (from San Francisco 49ers in draft-day trade) 120 (to Sangeles Raiders in draft-day trade) 120 GABE WILKINS, DE, Gardner-Webb 126 (from Los Angeles Raiders in draft-day trade) 126 (from Los Angeles Raiders in draft-day trade) 126 (from Los Angeles Raiders in draft-day trade) 126 (from Los Angeles Raiders in draft-day trade) 146 DORSEY LEVENS, RB, Georgia Tech. 149 (from San Francisco 49ers in draft-day trade) 149 (from San Francisco 49ers in draft-day trade) 149 (from San Francisco 49ers in draft-day trade) 149 (from San Francisco 49ers in draft-day trade) 149 (from San Francisco 49ers in draft-day trade) 149 (from San Francisco 49ers in draft-day trade)
6b 6c 7 8 April 1 1 2 3 3 4 4 4 5a	(from Seattle Seahawks for Dave McCloughan) PAUL HUTCHINS, T, Western Michigan. 152 (from Los Angeles Raiders in draft-day trade) TIM WATSON, S, Howard
6b 6c 7 8 April 1 1 2 3 3 4 4 5a 5b	(from Seattle Seahawks for Dave McCloughan) PAUL HUTCHINS, T, Western Michigan. 152 (from Los Angeles Raiders in draft-day trade) TIM WATSON, S, Howard 156 BOB KUBERSKI, DT, Navy 183 (to Dallas Cowboys in draft-day trade) 213 1994 24-25, 1994 Drafted alternately 20th-19th-18th-17th-16th AARON TAYLOR, G, Notre Dame 16 (from Miami Dolphins in draft-day trade) 20 (to San Francisco 49ers in draft-day trade) 53 LeSHON JOHNSON, RB, Northern Illinois 84 (from San Francisco 49ers in draft-day trade) 120 (to Sangeles Raiders in draft-day trade) 120 GABE WILKINS, DE, Gardner-Webb 126 (from Los Angeles Raiders in draft-day trade) 126 (from Los Angeles Raiders in draft-day trade) 126 (from Los Angeles Raiders in draft-day trade) 126 (from Los Angeles Raiders in draft-day trade) 146 DORSEY LEVENS, RB, Georgia Tech. 149 (from San Francisco 49ers in draft-day trade) 149 (from San Francisco 49ers in draft-day trade) 149 (from San Francisco 49ers in draft-day trade) 149 (from San Francisco 49ers in draft-day trade) 149 (from San Francisco 49ers in draft-day trade) 149 (from San Francisco 49ers in draft-day trade)
6b 6c 7 8 April 1 1 2 3 3 4 4 5a 5b	(from Seattle Seahawks for Dave McCloughan) PAUL HUTCHINS, T, Western Michigan. 152 (from Los Angeles Raiders in draft-day trade) TIM WATSON, S, Howard
6b 6c 7 8 April 1 1 2 3 3 4 4 5a 5b	(from Seattle Seahawks for Dave McCloughan) PAUL HUTCHINS, T, Western Michigan. 152 (from Los Angeles Raiders in draft-day trade) TIM WATSON, S, Howard
6b 6c 7 8 April 1 1 2 3 3 4 4 5a 5b	(from Seattle Seahawks for Dave McCloughan) PAUL HUTCHINS, T, Western Michigan. 152 (from Los Angeles Raiders in draft-day trade) TIM WATSON, S, Howard
6b 6c 7 8 April 1 1 2 3 3 4 4 5a 5b	(from Seattle Seahawks for Dave McCloughan) PAUL HUTCHINS, T, Western Michigan. 152 (from Los Angeles Raiders in draft-day trade) TIM WATSON, S, Howard
6b 6c 7 8 April 1 1 2 3 3 4 4 5a 5b	(from Seattle Seahawks for Dave McCloughan) PAUL HUTCHINS, T, Western Michigan. 152 (from Los Angeles Raiders in draft-day trade) TIM WATSON, S, Howard
6b 6c 7 8 April 1 1 2 3 3 4 4 5a 5b	(from Seattle Seahawks for Dave McCloughan) PAUL HUTCHINS, T, Western Michigan. 152 (from Los Angeles Raiders in draft-day trade) TIM WATSON, S, Howard
6b 6c 7 8 April 1 1 2 3 3 4 4 5a 5b	(from Seattle Seahawks for Dave McCloughan) PAUL HUTCHINS, T, Western Michigan. 152 (from Los Angeles Raiders in draft-day trade) TIM WATSON, S, Howard



Dorsey Levens, Georgia Tech, 1994

199 6b	4 continued RUFFIN HAMILTON, LB, Tulane
OD	(from San Francisco 49ers in draft-day trade)
6c 6d	BILL SCHROEDER, WR, Wisconsin-La Crosse 181 PAUL DUCKWORTH, LB, Connecticut
	(from San Francisco 49ers in draft-day trade)
7	(to Denver Broncos in 1993 Doug Widell trade) 212
	1995
Apri	22-23, 1995 Drafted alternately 22nd-21st-20th-19th-18th-17th
1	(to Carolina Panthers in draft-day trade)
1	CRAIG NEWSOME, CB, Arizona State 32
_	(from Carolina Panthers in draft-day trade)
2 3a	(to Miami in Keith Jackson/Mark Ingram trades)53 DARIUS HOLLAND, DT, Colorado65
Ja	(from Carolina Panthers in draft-day trade)
3b	WILLIAM HENDERSON, FB, North Carolina 66
0-	(from Jacksonville Jaguars in Mark Brunell trade)
3с	BRIAN WILLIAMS, LB, Southern California 73 (from Seattle Seahawks for RFA Corey Harris)
3	(to Cleveland Browns in draft-day trade)
3d	ANTONIO FREEMAN, WR, Virginia Tech 90
ou	(from Cleveland Browns in draft-day trade)
4	JEFF MILLER, T, Mississippi
5	(to Los Angeles Raiders in Charles Jordan trade) 152
5a	JAY BARKER, QB, Alabama
	(from Cleveland Browns in draft-day trade)
5b	TRAVIS JERVEY, RB, The Citadel 170
	(from Jacksonville Jaguars in Mark Brunell trade)
6	CHARLIE SIMMONS, WR, Georgia Tech
	(from Carolina Panthers in draft-day trade)
6	(to Carolina Panthers in draft-day trade)
7	ADAM TIMMERMAN, G, South Dakota State . 230
	1996
Apri	I 20-21, 1996 Drafted alternately 27th-26th
1	JOHN MICHELS, T, Southern California 27
2	DERRICK MAYES, WR, Notre Dame 56
3a	MIKE FLANAGAN, C, UCLA
3b	TYRONE WILLIAMS, CB, Nebraska 93
	(free agency compensatory pick)
4	CHRIS DARKINS, RB, Minnesota123
5	CHRIS DARKINS, RB, Minnesota
5 6	CHRIS DARKINS, RB, Minnesota
5	CHRIS ĎARKÍNS, RB, Minnesota. 123 (to Kansas City Chiefs for Lindsay Knapp). 161 (to Philadelphia Eagles for Joe Sims) 197 MARCO RIVERA, G, Penn State. 208
5 6 6	CHRIS ĎARKÍNS, RB, Minnesota. 123 (to Kansas City Chiefs for Lindsay Knapp). 161 (to Philadelphia Eagles for Joe Sims) 197 MARCO RIVERA, G, Penn State. 208 (free agency compensatory pick)
5 6 6 7a	CHRIS DARKINS, RB, Minnesota
5 6 6	CHRIS ĎARKÍNS, RB, Minnesota. 123 (to Kansas City Chiefs for Lindsay Knapp). 161 (to Philadelphia Eagles for Joe Sims) 197 MARCO RIVERA, G, Penn State. 208 (free agency compensatory pick) KYLE WACHHOLTZ, QB, Southern California. 240 KEITH McKENZIE, LB, Ball State 252
5 6 6 7a	CHRIS DARKINS, RB, Minnesota
5 6 6 7a 7b	CHRIS ĎARKÍNS, ŘB, Minnesota. 123 (to Kansas City Chiefs for Lindsay Knapp). 161 (to Philadelphia Eagles for Joe Sims) 197 MARCO RIVERA, G, Penn State. 208 (free agency compensatory pick) 240 KYLE WACHHOLTZ, QB, Southern California 240 KEITH McKENZIE, LB, Ball State 252 (free agency compensatory pick)
5 6 6 7a 7b	CHRIS DARKINS, RB, Minnesota. 123 (to Kansas City Chiefs for Lindsay Knapp). 161 (to Philadelphia Eagles for Joe Sims) 197 MARCO RIVERA, G, Penn State. 208 (free agency compensatory pick) 240 KYLE WACHHOLTZ, QB, Southern California 240 KEITH MCKENZIE, LB, Ball State 252 (free agency compensatory pick) 19-20, 1997 Drafted 30th
5 6 6 7a 7b Apri	CHRIS ĎARKÍNS, ŘB, Minnesota. 123 (to Kansas City Chiefs for Lindsay Knapp). 161 (to Philadelphia Eagles for Joe Sims) 197 MARCO RIVERA, G, Penn State. 208 (free agency compensatory pick) 240 KYLE WACHHOLTZ, QB, Southern California. 240 KEITH McKENZIE, LB, Ball State 252 (free agency compensatory pick) 252 19-20, 1997 Drafted 30th ROSS VERBA, T, Iowa 30
5 6 6 7a 7b Apri 1 2	CHRIS DARKINS, RB, Minnesota. 123 (to Kansas City Chiefs for Lindsay Knapp). 161 (to Philadelphia Eagles for Joe Sims) 197 MARCO RIVERA, G, Penn State 208 (free agency compensatory pick) 240 KYLE WACHHOLTZ, QB, Southern California 240 KEITH McKENZIE, LB, Ball State 252 (free agency compensatory pick) 252 19-20, 1997 Drafted 30th ROSS VERBA, T, Iowa 30 DARREN SHARPER, S, William & Mary 60
5 6 6 7a 7b Apri	CHRIS DARKINS, RB, Minnesota. 123 (to Kansas City Chiefs for Lindsay Knapp). 161 (to Philadelphia Eagles for Joe Sims) 197 MARCO RIVERA, G, Penn State. 208 (free agency compensatory pick) 240 KYLE WACHHOLTZ, QB, Southern California 240 KEITH McKENZIE, LB, Ball State 252 (free agency compensatory pick) 19-20, 1997 Drafted 30th ROSS VERBA, T, Iowa 30 DARREN SHARPER, S, William & Mary 60 BRETT CONWAY, K, Penn State 90
5 6 6 7a 7b April 1 2	CHRIS ĎARKÍNS, RB, Minnesota. 123 (to Kansas City Chiefs for Lindsay Knapp). 161 (to Philadelphia Eagles for Joe Sims) 197 MARCO RIVERA, G, Penn State. 208 (free agency compensatory pick) 240 KYLE WACHHOLTZ, QB, Southern California. 240 KEITH McKENZIE, LB, Ball State 252 (free agency compensatory pick) 252 19-20, 1997 Drafted 30th ROSS VERBA, T, Iowa 30 DARREN SHARPER, S, William & Mary 60 BRETT CONWAY, K, Penn State. 90 JERMAINE SMITH, DT, Georgia 126
5 6 6 7a 7b Apri 1 2 3 4	CHRIS DARKINS, RB, Minnesota. 123 (to Kansas City Chiefs for Lindsay Knapp). 161 (to Philadelphia Eagles for Joe Sims) 197 MARCO RIVERA, G, Penn State. 208 (free agency compensatory pick) 240 KYLE WACHHOLTZ, QB, Southern California 240 KEITH McKENZIE, LB, Ball State 252 (free agency compensatory pick) 19-20, 1997 Drafted 30th ROSS VERBA, T, Iowa 30 DARREN SHARPER, S, William & Mary 60 BRETT CONWAY, K, Penn State 90
5 6 6 7a 7b Aprii 1 2 3 4 5	CHRIS ĎARKÍNS, RB, Minnesota. 123 (to Kansas City Chiefs for Lindsay Knapp). 161 (to Philadelphia Eagles for Joe Sims) 197 MARCO RIVERA, G, Penn State. 208 (free agency compensatory pick) 240 KYLE WACHHOLTZ, QB, Southern California. 240 KEITH McKENZIE, LB, Ball State 252 (free agency compensatory pick) 252 19-20, 1997 Dratted 30th ROSS VERBA, T, Iowa 30 DARREN SHARPER, S, William & Mary 60 BRETT CONWAY, K, Penn State 90 JERMAINE SMITH, DT, Georgia 126 ANTHONY HICKS, LB, Arkansas 160
5 6 6 7a 7b April 1 2 3 4 5 6	CHRIS DARKINS, RB, Minnesota. 123 (to Kansas City Chiefs for Lindsay Knapp). 161 (to Philadelphia Eagles for Joe Sims) 197 MARCO RIVERA, G, Penn State 208 (free agency compensatory pick) 240 KYLE WACHHOLTZ, QB, Southern California 240 KEITH McKENZIE, LB, Ball State 252 (free agency compensatory pick) 252 19-20, 1997 Drafted 30th ROSS VERBA, T, Iowa 30 DARREN SHARPER, S, William & Mary 60 BRETT CONWAY, K, Penn State 90 JERMAINE SMITH, DT, Georgia 126 ANTHONY HICKS, LB, Arkansas 160 (to Oakland Raiders in draft-day trade) 193
5 6 6 7a 7b April 1 2 3 4 5 6	CHRIS DARKINS, RB, Minnesota. 123 (to Kansas City Chiefs for Lindsay Knapp). 161 (to Philadelphia Eagles for Joe Sims) 197 MARCO RIVERA, G, Penn State 208 (free agency compensatory pick) 240 KYLE WACHHOLTZ, QB, Southern California 240 KEITH McKENZIE, LB, Ball State 252 (free agency compensatory pick) 252 19-20, 1997 Drafted 30th ROSS VERBA, T, Iowa 30 DARREN SHARPER, S, William & Mary 60 BRETT CONWAY, K, Penn State 90 JERMAINE SMITH, DT, Georgia 126 ANTHONY HICKS, LB, Arkansas 160 (to Oakland Raiders in draft-day trade) 193 CHRIS MILLER, WR, Southern California 213 (from Oakland Raiders) 31 JERALD SOWELL, FB, Tulane 231
5 6 6 7a 7b April 1 2 3 4 5 6 7a	CHRIS DARKINS, RB, Minnesota. 123 (to Kansas City Chiefs for Lindsay Knapp). 161 (to Philadelphia Eagles for Joe Sims) 197 MARCO RIVERA, G, Penn State 208 (free agency compensatory pick) 240 KYLE WACHHOLTZ, QB, Southern California 240 KEITH McKENZIE, LB, Ball State 252 (free agency compensatory pick) 252 1997 Dratted 30th ROSS VERBA, T, Iowa 30 DARREN SHARPER, S, William & Mary 60 BRETT CONWAY, K, Penn State 90 JERMAINE SMITH, DT, Georgia 126 ANTHONY HICKS, LB, Arkansas 160 (to Oakland Raiders in draft-day trade) 193 CHIS MILLER, WR, Southern California 213 (from Oakland Raiders) JERALD SOWELL, FB, Tulane 231 RONNIE McADA, QB, Army 240
5 6 6 7a 7b April 1 2 3 4 5 6 7a	CHRIS DARKINS, RB, Minnesota. 123 (to Kansas City Chiefs for Lindsay Knapp). 161 (to Philadelphia Eagles for Joe Sims) 197 MARCO RIVERA, G, Penn State 208 (free agency compensatory pick) 240 KYLE WACHHOLTZ, QB, Southern California 240 KEITH McKENZIE, LB, Ball State 252 (free agency compensatory pick) 252 19-20, 1997 Drafted 30th ROSS VERBA, T, Iowa 30 DARREN SHARPER, S, William & Mary 60 BRETT CONWAY, K, Penn State 90 JERMAINE SMITH, DT, Georgia 126 ANTHONY HICKS, LB, Arkansas 160 (to Oakland Raiders in draft-day trade) 193 CHRIS MILLER, WR, Southern California 213 (from Oakland Raiders) 31 JERALD SOWELL, FB, Tulane 231
5 6 6 7a 7b	CHRIS DARKINS, RB, Minnesota. 123 (to Kansas City Chiefs for Lindsay Knapp). 161 (to Philadelphia Eagles for Joe Sims) 197 MARCO RIVERA, G, Penn State. 208 (free agency compensatory pick) 240 KYLE WACHHOLTZ, OB, Southern California. 240 KEITH McKENZIE, LB, Ball State 252 (free agency compensatory pick) 252 19-20, 1997 Drafted 30th ROSS VERBA, T, Iowa 30 DARREN SHARPER, S, William & Mary 60 BRETT CONWAY, K, Penn State 90 JERMAINE SMITH, DT, Georgia 126 ANTHONY HICKS, LB, Arkansas 160 (to Oakland Raiders in draft-day trade) 193 CHRIS MILLER, WR, Southern California 213 (from Oakland Raiders) 213 JERALD SOWELL, FB, Tulane 231 RONNIE McADA, QB, Army 240 (free agency compensatory pick)
5 6 6 6 7a April 1 2 2 3 4 4 5 5 6 6 7a 7b 7c	CHRIS DARKINS, RB, Minnesota. 123 (to Kansas City Chiefs for Lindsay Knapp). 161 (to Philadelphia Eagles for Joe Sims) 197 MARCO RIVERA, G, Penn State. 208 (free agency compensatory pick) 240 KYLE WACHHOLTZ, QB, Southern California. 240 KEITH McKENZIE, LB, Ball State 252 (free agency compensatory pick) 252 19-20, 1997 Dratted 30th ROSS VERBA, T, Iowa 30 DARREN SHARPER, S, William & Mary 60 BRETT CONWAY, K, Penn State 90 JERMAINE SMITH, DT, Georgia 126 ANTHONY HICKS, LB, Arkansas 160 (to Oakland Raiders in draft-day trade) 193 CHRIS MILLER, WR, Southern California 213 (from Oakland Raiders) 213 JERALD SOWELL, FB, Tulane 231 RONNIE McADA, QB, Army 240 (free agency compensatory pick)
5 6 6 7a 7b	CHRIS DARKINS, RB, Minnesota. 123 (to Kansas City Chiefs for Lindsay Knapp). 161 (to Philadelphia Eagles for Joe Sims) 197 MARCO RIVERA, G, Penn State 208 (free agency compensatory pick) 240 KYLE WACHHOLTZ, QB, Southern California 240 KEITH McKENZIE, LB, Ball State 252 (free agency compensatory pick) 252 19-20, 1997 Drafted 30th ROSS VERBA, T, Iowa 30 DARREN SHARPER, S, William & Mary 60 BRETT CONWAY, K, Penn State 90 JERMAINE SMITH, DT, Georgia 126 ANTHONY HICKS, LB, Arkansas 160 (to Oakland Raiders in draft-day trade) 193 CHRIS MILLER, WR, Southern California 213 (from Oakland Raiders) 15 JERALD SOWELL, FB, Tulane 231 RONNIE McADA, QB, Army 240 (free agency compensatory pick) 1998 Drafted 29th VONNIE HOLLIDAY, DT, North Carolina 19
5 6 6 6 7a April 1 2 2 3 3 4 4 7c 7c April 1 1	CHRIS DARKINS, RB, Minnesota. 123 (to Kansas City Chiefs for Lindsay Knapp). 161 (to Philadelphia Eagles for Joe Sims) 197 MARCO RIVERA, G, Penn State. 208 (free agency compensatory pick) 240 KYLE WACHHOLTZ, QB, Southern California. 240 KEITH McKENZIE, LB, Ball State 252 (free agency compensatory pick) 252 19-20, 1997 Drafted 30th ROSS VERBA, T, Iowa 30 DARREN SHARPER, S, William & Mary 60 BRETT CONWAY, K, Penn State 90 JERMAINE SMITH, DT, Georgia 126 ANTHONY HICKS, LB, Arkansas 160 (to Qakland Raiders in draft-day trade) 193 CHRIS MILLER, WR, Southern California 213 (from Oakland Raiders) 213 JERALD SOWELL, FB, Tulane 231 RONNIE MCADA, QB, Army 240 (free agency compensatory pick) 198 VONNIE HOLLIDAY, DT, North Carolina 19 VONNIE HOLLIDAY, DT, North Carolina 19 (from Miami Dolphins in draft-day trade) 19
5 6 6 6 7a 7b April 1 2 2 3 3 4 5 6 6 7a 7b 7c April 1 1 1 1	CHRIS DARKINS, RB, Minnesota. 123 (to Kansas City Chiefs for Lindsay Knapp). 161 (to Philadelphia Eagles for Joe Sims) 197 MARCO RIVERA, G, Penn State. 208 (free agency compensatory pick) 240 KYLE WACHHOLTZ, QB, Southern California. 240 KEITH McKENZIE, LB, Ball State 252 (free agency compensatory pick) 252 19-20, 1997 Drafted 30th ROSS VERBA, T, Iowa 30 DARREN SHARPER, S, William & Mary 60 BRETT CONWAY, K, Penn State 90 JERMAINE SMITH, DT, Georgia 126 ANTHONY HICKS, LB, Arkansas 160 (to Oakland Raiders in draft-day trade) 193 CHRIS MILLER, WR, Southern California 213 (from Oakland Raiders) 213 JERALD SOWELL, FB, Tulane 231 RONNIE McADA, QB, Army 240 (free agency compensatory pick) 1998 VONNIE HOLLIDAY, DT, North Carolina 19 (from Miami Dolphins in draft-day trade) (19 (from Miami Dolphins in draft-day trade) 29 </td
5 6 6 6 7a 7b April 1 2 2 3 4 4 7c 7c April 1 1 2 2 3 4 4 7c 7c 7c 7c 7c 7c 7c 7c 7c 7c 7c 7c 7c	CHRIS DARKINS, RB, Minnesota. 123 (to Kansas City Chiefs for Lindsay Knapp). 161 (to Philadelphia Eagles for Joe Sims) 197 MARCO RIVERA, G, Penn State 208 (free agency compensatory pick) 240 KYLE WACHHOLTZ, QB, Southern California 240 KEITH McKENZIE, LB, Ball State 252 (free agency compensatory pick) 252 19-20, 1997 Drafted 30th ROSS VERBA, T, Iowa 30 DARREN SHARPER, S, William & Mary 60 BRETT CONWAY, K, Penn State 90 JERMAINE SMITH, DT, Georgia 126 ANTHONY HICKS, LB, Arkansas 160 (to Oakland Raiders in draft-day trade) 193 CHRIS MILLER, WR, Southern California 213 (from Oakland Raiders) 213 JERALD SOWELL, FB, Tulane 231 RONNIE McADA, QB, Army 240 (free agency compensatory pick) 18-19, 1998 Drafted 29th VONNIE HOLLIDAY, DT, North Carolina 19 (from Miami Dolphins in draft-day trade) 29 (to Miami Dolphins in dra
5 6 6 6 7a 7b April 1 2 2 3 3 4 4 April 1 1 2 2 3 3 3 4 April 1 1 2 2 3 3 3 4 April 1 1 2 2 3 3 3 4 April 1 1 2 2 3 3 3 4 April 1 1 2 2 3 3 3 4 April 1 1 2 2 3 3 3 4 April 1 1 2 2 3 3 3 4 April 1 1 2 2 3 3 4 April 1 1 2 2 3 3 4 April 1 1 2 2 3 3 4 April 1 1 2 2 3 3 4 April 1 1 2 2 3 3 4 April 1 1 2 2 3 3 4 April 1 1 2 2 3 3 4 April 1 1 2 2 3 3 4 April 1 1 2 2 3 3 4 April 1 1 2 2 3 3 4 April 1 1 2 2 3 3 4 April 1 1 2 2 3 3 4 April 1 1 2 2 3 3 4 April 1 1 2 2 3 3 4 April 1 1 2 2 4 April 1 1 2 2 4 April 1 1 2 2 4 April 1 1 2 2 4 April 1 1 2 2 4 April 1 1 2 4 April 1 1 2 4 April 1 1 2 4 April 1 1 4 Apri	CHRIS DARKINS, RB, Minnesota. 123 (to Kansas City Chiefs for Lindsay Knapp). 161 (to Philadelphia Eagles for Joe Sims) 197 MARCO RIVERA, G, Penn State. 208 (free agency compensatory pick) 240 KYLE WACHHOLTZ, QB, Southern California. 240 KEITH McKENZIE, LB, Ball State 252 (free agency compensatory pick) 252 19-20, 1997 Drafted 30th ROSS VERBA, T, Iowa 30 DARREN SHARPER, S, William & Mary 60 BRETT CONWAY, K, Penn State 90 JERMAINE SMITH, DT, Georgia 126 ANTHONY HICKS, LB, Arkansas 160 (to Oakland Raiders in draft-day trade) 193 CHRIS MILLER, WR, Southern California 213 (from Oakland Raiders) 31 JERALD SOWELL, FB, Tulane 231 RONNIE McADA, QB, Army 240 (free agency compensatory pick) 198 VONNIE HOLLIDAY, DT, North Carolina 19 (from Miami Dolphins in draft-day trade) 29 (to Miami Dolphins in draft-day trade) 60 <tr< td=""></tr<>
5 6 6 6 7a 7b 1 2 3 3 4 5 5 6 6 7a 7b 7c April 1 1 2 2 3 3 4 4 5 7c	CHRIS DARKINS, RB, Minnesota. 123 (to Kansas City Chiefs for Lindsay Knapp). 161 (to Philadelphia Eagles for Joe Sims) 197 MARCO RIVERA, G, Penn State. 208 (free agency compensatory pick) 240 KYLE WACHHOLTZ, QB, Southern California. 240 KEITH McKENZIE, LB, Ball State 252 (free agency compensatory pick) 252 19-20, 1997 Drafted 30th ROSS VERBA, T, Iowa 30 DARREN SHARPER, S, William & Mary 60 BRETT CONWAY, K, Penn State 90 JERMAINE SMITH, DT, Georgia 126 ANTHONY HICKS, LB, Arkansas 160 (to Oakland Raiders in draft-day trade) 193 CHRIS MILLER, WR, Southern California 213 (from Oakland Raiders) 213 JERALD SOWELL, FB, Tulane 231 RONNIE McADA, QB, Army 240 (free agency compensatory pick) 198 18-19, 1998 Drafted 29th VONNIE HOLLIDAY, DT, North Carolina 19 (from Miami Dolphins in draft-day trade) 29 (t
5 6 6 6 7a 7b April 1 2 2 3 3 4 4 April 1 1 2 2 3 3 3 4 April 1 1 2 2 3 3 3 4 April 1 1 2 2 3 3 3 4 April 1 1 2 2 3 3 3 4 April 1 1 2 2 3 3 3 4 April 1 1 2 2 3 3 3 4 April 1 1 2 2 3 3 3 4 April 1 1 2 2 3 3 4 April 1 1 2 2 3 3 4 April 1 1 2 2 3 3 4 April 1 1 2 2 3 3 4 April 1 1 2 2 3 3 4 April 1 1 2 2 3 3 4 April 1 1 2 2 3 3 4 April 1 1 2 2 3 3 4 April 1 1 2 2 3 3 4 April 1 1 2 2 3 3 4 April 1 1 2 2 3 3 4 April 1 1 2 2 3 3 4 April 1 1 2 2 3 3 4 April 1 1 2 2 3 3 4 April 1 1 2 2 4 April 1 1 2 2 4 April 1 1 2 2 4 April 1 1 2 2 4 April 1 1 2 2 4 April 1 1 2 4 April 1 1 2 4 April 1 1 2 4 April 1 1 4 Apri	CHRIS DARKINS, RB, Minnesota. 123 (to Kansas City Chiefs for Lindsay Knapp). 161 (to Philadelphia Eagles for Joe Sims) 197 MARCO RIVERA, G, Penn State. 208 (free agency compensatory pick) 240 KYLE WACHHOLTZ, QB, Southern California. 240 KEITH McKENZIE, LB, Ball State 252 (free agency compensatory pick) 252 19-20, 1997 Dratted 30th ROSS VERBA, T, Iowa 30 DARREN SHARPER, S, William & Mary 60 BRETT CONWAY, K, Penn State 90 JERMAINE SMITH, DT, Georgia 126 ANTHONY HICKS, LB, Arkansas 160 (to Oakland Raiders in draft-day trade) 193 CHRIS MILLER, WR, Southern California 213 (from Oakland Raiders) 231 JERALD SOWELL, FB, Tulane 231 RONNIE McADA, QB, Army 240 (free agency compensatory pick) 18-19, 1998 Dratted 29th VONNIE HOLLIDAY, DT, North Carolina 19 (from Miami Dolphins in draft-day trade) 29 (to Miami Dolphins in d
5 6 6 6 7a 7b 1 2 3 3 4 5 5 6 6 7a 7b 7c April 1 1 2 2 3 3 4 4 5 7c	CHRIS DARKINS, RB, Minnesota. 123 (to Kansas City Chiefs for Lindsay Knapp). 161 (to Philadelphia Eagles for Joe Sims) 197 MARCO RIVERA, G, Penn State. 208 (free agency compensatory pick) 240 KYLE WACHHOLTZ, QB, Southern California. 240 KEITH McKENZIE, LB, Ball State 252 (free agency compensatory pick) 252 19-20, 1997 Drafted 30th ROSS VERBA, T, Iowa 30 DARREN SHARPER, S, William & Mary 60 BRETT CONWAY, K, Penn State 90 JERMAINE SMITH, DT, Georgia 126 ANTHONY HICKS, LB, Arkansas 160 (to Oakland Raiders in draft-day trade) 193 CHRIS MILLER, WR, Southern California 213 (from Oakland Raiders) 231 JERALD SOWELL, FB, Tulane 231 RONNIE McADA, QB, Army 240 (free agency compensatory pick) 18-19, 1998 Drafted 29th VONNIE HOLLIDAY, DT, North Carolina 19 (from Miami Dolphins in draft-day trade) 29 (to Miami Dolphins in d
5 6 6 6 7a 7b 1 2 2 3 4 4 5 5 6 6 7c	CHRIS DARKINS, RB, Minnesota. 123 (to Kansas City Chiefs for Lindsay Knapp). 161 (to Philadelphia Eagles for Joe Sims) 197 MARCO RIVERA, G, Penn State. 208 (free agency compensatory pick) 240 KYLE WACHHOLTZ, OB, Southern California. 240 KEITH McKENZIE, LB, Ball State 252 (free agency compensatory pick) 252 19-20, 1997 Drafted 30th ROSS VERBA, T, Iowa 30 DARREN SHARPER, S, William & Mary 60 BRETT CONWAY, K, Penn State. 90 JERMAINE SMITH, DT, Georgia 126 ANTHONY HICKS, LB, Arkansas 160 (to Oakland Raiders in draft-day trade) 193 CHRIS MILLER, WR, Southern California 213 (from Oakland Raiders) 213 JERALD SOWELL, FB, Tulane 231 RONNIE MCADA, QB, Army 240 (free agency compensatory pick) 198 18-19. 1998 Drafted 29th VONNIE HOLLIDAY, DT, North Carolina 19 (from Miami Dolphins in draft-day trade) 29 (
5 6 6 6 7a 7b April 1 2 3 3 4 4 5 5 5 5 5 6 6 7a	CHRIS DARKINS, RB, Minnesota. 123 (to Kansas City Chiefs for Lindsay Knapp). 161 (to Philadelphia Eagles for Joe Sims) 197 MARCO RIVERA, G, Penn State. 208 (free agency compensatory pick) 240 KYLE WACHHOLTZ, QB, Southern California. 240 KEITH McKENZIE, LB, Ball State 252 (free agency compensatory pick) 252 19-20, 1997 Drafted 30th ROSS VERBA, T, Iowa 30 DARREN SHARPER, S, William & Mary 60 BRETT CONWAY, K, Penn State 90 JERMAINE SMITH, DT, Georgia 126 ANTHONY HICKS, LB, Arkansas 160 (to Oakland Raiders in draft-day trade) 193 CHRIS MILLER, WR, Southern California 213 (from Oakland Raiders) 231 JERALD SOWELL, FB, Tulane 231 RONNIE McADA, QB, Army 240 (free agency compensatory pick) 18-19, 1998 Drafted 29th VONNIE HOLLIDAY, DT, North Carolina 19 (from Miami Dolphins in draft-day trade) 29 (to Miami Dolphins in d
5 6 6 6 7a 7b April 1 2 3 3 4 4 5 5 5 5 5 6 6 7a	CHRIS DARKINS, RB, Minnesota. 123 (to Kansas City Chiefs for Lindsay Knapp). 161 (to Philadelphia Eagles for Joe Sims) 197 MARCO RIVERA, G, Penn State. 208 (free agency compensatory pick) 240 KYLE WACHHOLTZ, QB, Southern California. 240 KEITH McKENZIE, LB, Ball State 252 (free agency compensatory pick) 252 19-20, 1997 Drafted 30th ROSS VERBA, T, Iowa 30 DARREN SHARPER, S, William & Mary 60 BRETT CONWAY, K, Penn State 90 JERMAINE SMITH, DT, Georgia 126 ANTHONY HICKS, LB, Arkansas 160 (to Oakland Raiders in draft-day trade) 193 CHRIS MILLER, WR, Southern California 213 (from Oakland Raiders) 213 JERALD SOWELL, FB, Tulane 231 RONNIE MCADA, QB, Army 240 (free agency compensatory pick) 18-19, 1998 Dratted 29th VONNIE HOLLIDAY, DT, North Carolina 19 (from Miami Dolphins in draft-day trade) 29 (to Miami Dolphins in d
April 1 2 3 3 4 4 5 5 6 a 6 a	CHRIS DARKINS, RB, Minnesota. 123 (to Kansas City Chiefs for Lindsay Knapp). 161 (to Philadelphia Eagles for Joe Sims) 197 MARCO RIVERA, G, Penn State. 208 (free agency compensatory pick) 240 KYLE WACHHOLTZ, QB, Southern California. 240 KEITH McKENZIE, LB, Ball State 252 (free agency compensatory pick) 252 19-20, 1997 Dratted 30th ROSS VERBA, T, Iowa 30 DARREN SHARPER, S, William & Mary 60 BRETT CONWAY, K, Penn State. 90 JERMAINE SMITH, DT, Georgia 126 ANTHONY HICKS, LB, Arkansas 160 (to Oakland Raiders in draft-day trade) 193 CHRIS MILLER, WR, Southern California 213 (from Oakland Raiders) 221 JERALD SOWELL, FB, Tulane 231 RONNIE McADA, QB, Army 240 (free agency compensatory pick) 1998 18-19, 1998 Drafted 29th VONNIE HOLLIDAY, DT, North Carolina 19 (from Miami Dolphins in draft-day trade) 29
5 6 6 6 6 7a Aprir 1 2 2 3 3 4 5 7c Aprir 1 1 2 2 3 3 4 5 5 6 6 6 6 6 6 6 6	CHRIS DARKINS, RB, Minnesota. 123 (to Kansas City Chiefs for Lindsay Knapp). 161 (to Philadelphia Eagles for Joe Sims) 197 MARCO RIVERA, G, Penn State. 208 (free agency compensatory pick) 240 KYLE WACHHOLTZ, QB, Southern California. 240 KEITH McKENZIE, LB, Ball State 252 (free agency compensatory pick) 252 19-20, 1997 Drafted 30th ROSS VERBA, T, Iowa 30 DARREN SHARPER, S, William & Mary 60 BRETT CONWAY, K, Penn State 90 JERMAINE SMITH, DT, Georgia 126 ANTHONY HICKS, LB, Arkansas 160 (to Oakland Raiders in draft-day trade) 193 CHRIS MILLER, WR, Southern California 213 (from Oakland Raiders) 213 JERALD SOWELL, FB, Tulane 231 RONNIE MCADA, QB, Army 240 (free agency compensatory pick) 18-19, 1998 Dratted 29th VONNIE HOLLIDAY, DT, North Carolina 19 (from Miami Dolphins in draft-day trade) 29 (to Miami Dolphins in d

	1998 NFL SUPPLEMENTAL
	9, 1998 MIKE WAHLE, T, Navy
-	Time trailer, i, navy
	1999
٩pril	17-18, 1999 Drafted alternately 25th-26th
1	ANTUAN EDWARDS, CB, Clemson 25
2	FRED VINSON, CB, Vanderbilt 47
	(from Seattle Seahawks for Mike Holmgren)
2	(exercised for Mike Wahle in 1998 Supplemental Draft)
3a	MIKE McKENZIE, CB, Memphis 87
3b	CLETIDUS HUNT, DT, Kentucky State 94
	(free agency compensatory pick)
4	(to Buffalo Bills for Darick Holmes)
4a	AARON BROOKS, QB, Virginia131
	(free agency compensatory pick)
4b	JOSH BIDWELL, P, Oregon
	(free agency compensatory pick)
5a	De'MOND PARKER, RB, Oklahoma 159
5b	CRAIG HEIMBURGER, G, Missouri 163
	(from Oakland Raiders)
6	(from Oakland Raiders in 1998 draft-day trade, later
	traded back to Oakland)
6a	DEE MILLER, WR, Ohio State196
6b	SCOTT CURRY, T, Montana 203
	(free agency compensatory pick)
7a	CHRIS AKINS, S, Arkansas-Pine Bluff
	(from St. Louis Rams for Steve Bono)
7b	DONALD DRIVER, WR, Alcorn State 213
	(from Chicago Bears for Glyn Milburn)
7	(to Detroit Lions for Glyn Milburn)
	2000
۱pril	15-16, 2000 Drafted alternately 14th-13th-12th,
	20th-19th-18th-17th
1	BUBBA FRANKS, TE, Miami (Fla.) 14
2	CHAD CLIFTON, T, Tennessee 44
3	STEVE WARREN, DT, Nebraska 74
4a	NA'IL DIGGS, LB, Ohio State 98
	(from San Francisco 49ers in draft-day trade)
4	(from New York Jets for Rick Mirer, later
	traded to San Francisco 49ers)
4b	ANTHONY LUCAS, WR, Arkansas
4c	GARY BERRY, S, Ohio State 126
	(free agency compensatory pick)
5	(from San Francisco 49ers for Craig Newsome,
	later traded back to San Francisco 49ers)
5a	KABEER GBAJA-BIAMILA, DE, San Diego State 149
5b	JOEY JAMISON, WR/KR, Texas Southern
_	(from Seattle in Ahman Green/Fred Vinson trade)
6	(to Seattle in Ahman Green/Fred Vinson trade) 185
7a	MARK TAUSCHER, T, Wisconsin
7b	RON MOORE, DT, Northwestern Okla. State
	(from Seattle Seahawks for Derrick Mayes)



Donald Driver, Alcorn State, 1999


2000) continued
7c	CHARLES LEE, WR, Central Florida 242
7d	(free agency compensatory pick) EUGENE McCASLIN, LB, Florida
/u	(free agency compensatory pick)
7e	RONDELL MEALEY, RB, Louisiana State
	(free agency compensatory pick)
	2001
	21-22, 2001 Drafted alternately 17th-16th-19th-18th
1	JAMAL REYNOLDS, DE, Florida State 10 (from Seattle Seahawks in Matt Hasselbeck trade)
1	(to Seattle Seahawks in Matt Hasselbeck trade)
2	ROBERT FERGUSON, WR, Texas A&M 41
	(from San Francisco 49ers in pre-draft trade of picks)
2 3a	(to San Francisco 49ers in pre-draft trade of picks) 47 BHAWOH JUE, CB, Penn State
Ja	(from San Francisco 49ers in pre-draft trade of picks)
3b	TORRANCE MARSHALL, LB, Oklahoma 72
	(from Seattle Seahawks in Matt Hasselbeck trade)
3	(to San Francisco 49ers in pre-draft trade of picks) 80 (from New Orleans Saints in Aaron Brooks/Lamont Hall/
J	K.D. Williams trade, later sent to San Francisco 49ers
	in pre-draft trade of picks)
4	BILL FERRARIO, G, Wisconsin
4	(from San Francisco 49ers in pre-draft trade of picks)
5	(to Denver Broncos for Nate Wayne)
6	(to San Francisco 49ers in pre-draft trade of picks)179
6	DAVID MARTIN, TE, Tennessee 198
7	(free agency compensatory pick) (to Denver Broncos for David Bowens)
7	(from St. Louis Rams in 1999 Mike Morton trade,
	later sent to San Francisco 49ers in pre-draft
	trade of picks)222
	2002
April	20-21, 2002 Drafted alternately 28th-27th JAVON WALKER, WR, Florida State 20
	(from Seattle Seahawks in draft-day trade)
1	(to Seattle Seahawks in draft-day trade)
2 3	(to Seattle Seahawks in draft-day trade)
4	(to New England in Terry Glenn trade)126
4	NAJEH DAVENPORT, FB, Miami (Fla.) 135
_	(free agency compensatory pick)
5a	AARON KAMPMAN, DL, Iowa
5b	CRAIG NALL, QB, Northwestern (La.) State164
6	MIKE HOUGHTON, G/T, San Diego State200
7	(to Tennessee Titans for Rod Walker)
April	2003 06 07 2002
Aprii	26-27, 2003 Drafted alternately 29th-30th NICK BARNETT, LB, Oregon State
2	(to Philadelphia Eagles in Al Harris trade)
3	KENNY PETERSON, DT, Ohio State 79
3	(from Buffalo Bills in draft-day trade) (to Buffalo Bills in draft-day trade)94
4	(to Buffalo Bills in draft-day trade)
	(originally obtained in Al Harris trade)
4	(to New England Patriots in Terry Glenn trade)
5a	JAMES LEE, DT, Oregon State
5	(to Seattle Seahawks in draft-day trade)
5b	HUNTER HILLENMEYER, LB, Vanderbilt
6	(from Philadelphia Eagles in draft-day trade) (to Philadelphia Eagles in draft-day trade)
U	(from Washington Redskins for RFA Matt Bowen)
6	(to Seattle Seahawks in draft-day trade)
6	BRENNAN CURTIN, T, Notre Dame
7	(free agency compensatory pick) (to Philadelphia Eagles in draft-day trade)244
7a	
	CHRIS JOHNSON, CB, Louisville
	(from Philadelphia Eagles for 2004 sixth-round pick)
7b	(from Philadelphia Eagles for 2004 sixth-round pick) DeANDREW RUBIN, WR/KR, South Florida253
	(from Philadelphia Eagles for 2004 sixth-round pick) DeANDREW RUBIN, WR/KR, South Florida253 (free agency compensatory pick)
7b 7c 7d	(from Philadelphia Eagles for 2004 sixth-round pick) DeANDREW RUBIN, WR/KR, South Florida253

	2004
April	24-25, 2004 Drafted alternately 25th-24th-23rd-22nd-21st-20th
1	AHMAD CARROLL, CB, Arkansas 25
2	(to Jacksonville Jaguars in draft-day trade)55
3a	JOEY THOMAS, CB, Montana State 70
	(from Jacksonville Jaguars in draft-day trade)
3b	DONNELL WASHINGTON, DT, Clemson
	(from Jacksonville Jaguars in draft-day trade)
3	(to Jacksonville Jaguars in draft-day trade)86
3c	B.J. SANDER, P, Ohio State
	(from Miami Dolphins in draft-day trade)
4	(to Miami Dolphins in draft-day trade)102
	(originally obtained from Jacksonville Jaguars)
4	(to Jacksonville Jaguars in draft-day trade)118
5	(to Miami Dolphins in draft-day trade)
6	COREY WILLIAMS, DT, Arkansas State 179
	(from San Francisco 49ers in draft-day trade)
6	(to Philadelphia Eagles in 2003 draft-day trade) 185
6	(to San Francisco 49ers in draft-day trade)
_	(originally obtained from Dallas in 2003 for Terry Glenn)
7	(to San Francisco 49ers in draft-day trade)
7	SCOTT WELLS, C, Tennessee 251
	(free agency compensatory pick)
	2005
April	23-24, 2005 Drafted alternately 24th-26th-25th
1	AARON RODGERS, QB, California 24
2a	NICK COLLINS, S/CB, Bethune-Cookman 51
	(from New Orleans Saints in Mike McKenzie trade)
2b	TERRENCE MURPHY, WR/KR, Texas A&M 58
3	TERRENCE MURPHY, WR/KR, Texas A&M 58 (to Carolina Panthers in draft-day trade)
	TERRENCE MURPHY, WR/KR, Texas A&M 58 (to Carolina Panthers in draft-day trade)
3 4a	TERRENCE MURPHY, WR/KR, Texas A&M 58 (to Carolina Panthers in draft-day trade)
3 4a 4b	TERRENCE MURPHY, WR/KR, Texas A&M 58 (to Carolina Panthers in draft-day trade)
3 4a	TERRENCE MURPHY, WR/KR, Texas A&M 58 (to Carolina Panthers in draft-day trade)
3 4a 4b 4	TERRENCE MURPHY, WR/KR, Texas A&M58 (to Carolina Panthers in draft-day trade)
3 4a 4b	TERRENCE MURPHY, WR/KR, Texas A&M 58 (to Carolina Panthers in draft-day trade)
3 4a 4b 4 5a	TERRENCE MURPHY, WR/KR, Texas A&M 58 (to Carolina Panthers in draft-day trade)
3 4a 4b 4 5a	TERRENCE MURPHY, WR/KR, Texas A&M 58 (to Carolina Panthers in draft-day trade) 89 MARVIEL UNDERWOOD, S, San Diego State 115 (from Carolina Panthers in draft-day trade) BRADY POPPINGA, LB, Brigham Young 125 (to Philadelphia Eagles in draft-day trade) 126 (originally obtained from Carolina in draft-day trade) JUNIUS COSTON, C, North Carolina A&T 143 (from Oakland Raiders for Marques Anderson) (to Kansas City Chiefs for R-Kal Truluck) 152
3 4a 4b 4 5a	TERRENCE MURPHY, WR/KR, Texas A&M 58 (to Carolina Panthers in draft-day trade) 89 MARVIEL UNDERWOOD, S, San Diego State 115 (from Carolina Panthers in draft-day trade) 125 (to Philadelphia Eagles in draft-day trade) 126 (originally obtained from Carolina in draft-day trade) JUNIUS COSTON, C, North Carolina A&T 143 (from Oakland Raiders for Marques Anderson) (to Kansas City Chiefs for R-Kal Truluck) 152 MIKE HAWKINS, CB, Oklahoma 167
3 4a 4b 4 5a 5b	TERRENCE MURPHY, WR/KR, Texas A&M 58 (to Carolina Panthers in draft-day trade) 89 MARVIEL UNDERWOOD, S, San Diego State 115 (from Carolina Panthers in draft-day trade) BRADY POPPINGA, LB, Brigham Young 125 (to Philadelphia Eagles in draft-day trade) 126 (originally obtained from Carolina in draft-day trade) JUNIUS COSTON, C, North Carolina A&T 143 (from Oakland Raiders for Marques Anderson) (to Kansas City Chiefs for R-Kal Truluck) 152 MIKE HAWKINS, CB, Oklahoma 167 (from Philadelphia Eagles in draft-day trade)
3 4a 4b 4 5a	TERRENCE MURPHY, WR/KR, Texas A&M 58 (to Carolina Panthers in draft-day trade) 89 MARVIEL UNDERWOOD, S, San Diego State 115 (from Carolina Panthers in draft-day trade) BRADY POPPINGA, LB, Brigham Young 125 (to Philadelphia Eagles in draft-day trade) 126 (originally obtained from Carolina in draft-day trade) JUNIUS COSTON, C, North Carolina A&T 143 (from Oakland Raiders for Marques Anderson) (to Kansas City Chiefs for R-Kal Truluck) 152 MIKE HAWKINS, CB, Oklahoma 167 (from Philadelphia Eagles in draft-day trade) (to New England Patriots in draft-day trade) 175
3 4a 4b 4 5a 5b	TERRENCE MURPHY, WR/KR, Texas A&M 58 (to Carolina Panthers in draft-day trade)
3 4a 4b 4 5a 5 5b	TERRENCE MURPHY, WR/KR, Texas A&M 58 (to Carolina Panthers in draft-day trade) 89 MARVIEL UNDERWOOD, S, San Diego State 115 (from Carolina Panthers in draft-day trade) BRADY POPPINGA, LB, Brigham Young 125 (to Philadelphia Eagles in draft-day trade) 126 (originally obtained from Carolina in draft-day trade) JUNIUS COSTON, C, North Carolina A&T 143 (from Oakland Raiders for Marques Anderson) (to Kansas City Chiefs for R-Kal Truluck) 152 MIKE HAWKINS, CB, Oklahoma 167 (from Philadelphia Eagles in draft-day trade) (to New England Patriots in draft-day trade) 175
3 4a 4b 4 5a 5 5b	TERRENCE MURPHY, WR/KR, Texas A&M 58 (to Carolina Panthers in draft-day trade) 89 MARVIEL UNDERWOOD, S, San Diego State 115 (from Carolina Panthers in draft-day trade) BRADY POPPINGA, LB, Brigham Young 125 (to Philadelphia Eagles in draft-day trade) 126 (originally obtained from Carolina in draft-day trade) JUNIUS COSTON, C, North Carolina A&T 143 (from Oakland Raiders for Marques Anderson) (to Kansas City Chiefs for R-Kal Truluck) 152 MIKE HAWKINS, CB, Oklahoma 167 (from Philadelphia Eagles in draft-day trade) (to New England Patriots in draft-day trade) 175 (originally obtained from Philadelphia in draft-day trade) MICHAEL MONTGOMERY, DE, Texas A&M 180
3 4a 4b 4 5a 5b 6	TERRENCE MURPHY, WR/KR, Texas A&M 58 (to Carolina Panthers in draft-day trade) 89 MARVIEL UNDERWOOD, S, San Diego State 115 (from Carolina Panthers in draft-day trade) 125 (to Philadelphia Eagles in draft-day trade) 126 (originally obtained from Carolina in draft-day trade) JUNIUS COSTON, C, North Carolina A&T 143 (from Oakland Raiders for Marques Anderson) (to Kansas City Chiefs for R-Kal Truluck) 152 MIKE HAWKINS, CB, Oklahoma 167 (from Philadelphia Eagles in draft-day trade) (to New England Patriots in draft-day trade) 175 (originally obtained from Philadelphia in draft-day trade) MICHAEL MONTGOMERY, DE, Texas A&M 180 (from Oakland Raiders for Marques Anderson)
3 4a 4b 4 5a 5b 6	TERRENCE MURPHY, WR/KR, Texas A&M58 (to Carolina Panthers in draft-day trade)
3 4a 4b 4 5a 5b 6a 6b	TERRENCE MURPHY, WR/KR, Texas A&M 58 (to Carolina Panthers in draft-day trade)
3 4a 4b 4 5a 5b 6 6a 6b 6	TERRENCE MURPHY, WR/KR, Texas A&M 58 (to Carolina Panthers in draft-day trade)
3 4a 4b 4 5a 5b 6 6a 6b 6 7 7a	TERRENCE MURPHY, WR/KR, Texas A&M58 (to Carolina Panthers in draft-day trade)
3 4a 4b 4 5a 5b 6 6a 6b 6 7	TERRENCE MURPHY, WR/KR, Texas A&M 58 (to Carolina Panthers in draft-day trade)



Aaron Rodgers, California, 2005

	2006
April	29-30, 2006 Drafted alternately 5th-4th-3rd-7th-6th
1	A.J. HAWK, LB, Ohio State 5
2	(to New England Patriots in draft-day trade)
2	(from Denver for WR Javon Walker in draft-day trade;
	choice subsequently traded to Atlanta Falcons) 37
2a	DARYN COLLEDGE, T/G, Boise State 47
	(from Atlanta Falcons in draft-day trade)
2b	GREG JENNINGS, WR, Western Michigan 52
	(from New England Patriots in draft-day trade)
3a	ABDUL HODGE, LB, Iowa 67
3b	JASON SPITZ, G/C, Louisville
	(from New England Patriots in draft-day trade)
3	(to St. Louis Rams in draft-day trade)
	(pick originally obtained from Atlanta Falcons
	in draft-day trade)
4a	CORY RODGERS, WR/KR, Texas Christian
4	(to Philadelphia Eagles in draft-day trade)109
	(pick originally obtained from St. Louis Rams)
4b	WILL BLACKMON, CB, Boston College 115
	(from Philadelphia Eagles in draft-day trade)
5	(to Atlanta Falcons in draft-day trade)
5a	INGLE MARTIN, QB, Furman 148
	(from Atlanta Falcons in draft-day trade)
5b	TONY MOLL, T, Nevada
	(free agency compensatory pick)
6	(to New Orleans in 2004 Mike McKenzie trade)174
6a	JOHNNY JOLLY, DT, Texas A&M 183
	(from St. Louis Rams in draft-day trade)
6b	TYRONE CULVER, S, Fresno State 185
_	(from Philadelphia Eagles in draft-day trade)
7	(to Miami Dolphins in 2004 Brad Bedell trade)
7	DAVE TOLLEFSON, DE, Northwest Missouri State 253
	(free agency compensatory pick)
	2007
April	28-29, 2007 Drafted alternately 16th-15th-14th-
	13th-20th-19th-18tl
1	JUSTIN HARRELL, DT, Tennessee
2	(to N.Y. Jets in draft-day trade)
2	BRANDON JACKSON, RB, Nebraska 63
За	(from N.Y. Jets in draft-day trade)
	JAMES JONES, WR, San Jose State 78
3b	AARON ROUSE, SS, Virginia Tech
4	(from N.Y. Jets in draft-day trade) (to Pittsburgh in draft-day trade)
4	ALLEN BARBRE, T/G, Missouri Southern St. 119
4	(from Pittsburgh Steelers in draft-day trade)
5	DAVID CLOWNEY, WR, Virginia Tech
6a	KOREY HALL, FB, Boise State
ua	(from N.Y. Jets in draft-day trade)
6b	DESMOND BISHOP, LB, California 192
	(from Pittsburgh Steelers in draft-day trade)
6c	MASON CROSBY, K, Colorado 193



James Jones, San Jose State, 2007

7a 7	DeSHAWN WYNN, RB, Florida 228 (to N.Y. Jets in draft-day trade)
7b	(originally obtained in Steve Morley trade) CLARK HARRIS, TE, Rutgers243
	(free agency compensatory pick)
	2008
	26-27, 2008 Drafted alternately 30th-29th-28th
1	(to N.Y. Jets in draft-day trade)
2a	JORDY NELSON, WR, Kansas State36
٥L	(from N.Y. Jets in draft-day trade)
2b	BRIAN BROHM, QB, Louisville
2c	(from Cleveland Browns for Corey Williams) PAT LEE, CB, Auburn
	JERMICHAEL FINLEY, TE, Texas91
	JEREMY THOMPSON, DE, Wake Forest102
	(from N.Y. Jets in draft-day trade)
4	(to N.Y. Jets in draft-day trade)
4	(to St. Louis Rams in draft-day trade)
4b	JOSH SITTON, G, Central Florida
	(free agency compensatory pick)
5	(to Minnesota Vikings in draft-day trade)
5	BRENO GIACOMINI, T, Louisville
	(from Minnesota Vikings in draft-day trade)
5	(to N.Y. Jets in draft-day trade)
6	(to N.Y. Giants for Ryan Grant)
7a	MATT FLYNN, QB, Louisiana State209 (from Minnesota Vikings in draft-day trade)
7b	BRETT SWAIN, WR, San Diego State217
10	(from St. Louis Rams in draft-day trade)
7	(to New Orleans Saints for 2009 sixth-round choice)237



Jermichael Finley, Texas, 2008

	2009
April	25-26, 2009 Drafted 9th
1a	B.J. RAJI, NT, Boston College 9
1b	CLAY MATTHEWS, LB, Southern California 26
	(from New England Patriots in draft-day trade)
2	(to New England Patriots in draft-day trade)
3	(to New England Patriots in draft-day trade)
3	(to New England Patriots in draft-day trade)
	(pick originally obtained from N.Y. Jets for Brett Favre)
4	T.J. LANG, G/T, Eastern Michigan 109
5a	QUINN JOHNSON, FB, Louisiana State 145
5b	JAMON MEREDITH, T, South Carolina
	(from New England Patriots in draft-day trade)
6a	JARIUS WYNN, DE, Georgia 182
	(from New Orleans Saints in 2008 draft-day trade)
6b	BRANDON UNDERWOOD, CB, Cincinnati 187
7	BRAD JONES, LB, Colorado 218

	2010
April	22-24, 2010 Drafted 23rd
1	BRYAN BULAGA, T, Iowa
2	MIKE NEAL, DE, Purdue 56
3	MORGAN BURNETT, S, Georgia Tech 71
	(from Philadelphia Eagles in draft-day trade)
3	(to Philadelphia Eagles in draft-day trade)86
4	(to Philadelphia Eagles in draft-day trade)
5a	ANDREW QUARLESS, TE, Penn State 154
5b	MARSHALL NEWHOUSE, T/G, Texas Christian
JU	(free agency compensatory pick)
	JAMES STARKS, RB, Buffalo
6 7	C. I. WILL CON DE Foot Corolina
-	C.J. WILSON, DE, East Carolina 230
	2011
April	28-30, 2011 Drafted 32nd
1	DEREK SHERROD, T, Mississippi State 32
2	RANDALL COBB, WR, Kentucky 64
3	ALEX GREEN, RB, Hawaii 96
4	(to Denver Broncos in draft-day trade)
4	DAVON HOUSE, CB, New Mexico State 131
-	(free agency compensatory pick)
5	D.J. WILLIAMS, TE, Arkansas
,	(from Denver Broncos in draft-day trade)
5	(to San Francisco 49ers in draft-day trade)
6	(to Miami Dolphins in draft-day trade)
6a	CALEB SCHLAUDERAFF, G, Utah
	(from Miami Dolphins in draft-day trade)
6b	D.J. SMITH, LB, Appalachian State 186
_	(from Denver Broncos in draft-day trade)
6c	RICKY ELMORE, LB, Arizona
7	(to Denver Broncos in draft-day trade)204
	(pick originally obtained from Carolina Panthers)
7a	RYAN TAYLOR, TE, North Carolina 218
	(from Miami Dolphins in draft-day trade)
7	(To Miami Dolphins in draft-day trade)
7b	LAWRENCE GUY, DE, Arizona State
	2012
Anril	26-28, 2012
7piii	NICK PERRY, LB, Southern California 28
2a	JEREL WORTHY, DE, Michigan State 51
Za	(from Philadelphia Eagles in draft-day trade)
0	
2	(to Philadelphia Eagles in draft-day trade)
2b	CASEY HAYWARD, CB, Vanderbilt 62
	(from New England Patriots in draft-day trade)
3	(to New England Patriots in draft-day trade)
4	(to Philadelphia Eagles in draft-day trade)123
4a	MIKE DANIELS, DT, Iowa
	(free agency compensatory pick)
4b	JERRON McMILLIAN, S, Maine 133
	(free agency compensatory pick)
5	TERRELL MANNING, LB, North Carolina State 163
	(originally sent to New England Patriots in draft-day trade)
	(reacquired through New England in draft-day trade)



B.J. Raji, Boston College, 2009

6	(to New England Patriots in draft-day trade)
7	(to New England Patriots in draft-day trade)
	(pick originally obtained as conditional choice from
7	N.Y. Jets for G Caleb Schlauderaff)
7 7a	(to New England Patriots in draft-day trade)
/a	(free agency compensatory pick)
7b	B.J. COLEMAN, QB, Tennessee-Chattanooga243
7 10	(free agency compensatory pick)
	, , , , , ,
A . 11	2013
	25-27, 2013 Drafted alternately 26th-25th
1	DATONE JONES, DE, UCLA
2	(to San Francisco 49ers in draft-day trade)
2	(from San Francisco 49ers in draft-day trade)
3	(to San Francisco 49ers in draft-day trade)
3	(to Miami Dolphins in draft-day trade)
U	(pick originally obtained from San Francisco 49ers in
	draft-day trade)
4a	DAVID BAKHTIARI, T, Colorado
	(from Miami Dolphins in draft-day trade)
4b	JC TRETTER, T, Cornell
4c	JOHNATHAN FRANKLIN, RB, UCLA125
	(from Denver Broncos in draft-day trade)
5	(to Denver Broncos in draft-day trade)
	(pick originally obtained from Miami Dolphins in
	draft-day trade)
5a	MICAH HYDE, CB, Iowa159
5b	JOSH BOYD, DE, Mississippi State
	(free agency compensatory pick)
6	(to Denver Broncos in draft-day trade)
	(pick originally obtained from San Francisco 49ers in
	draft-day trade)
6 7a	NATE PALMER, LB, Illinois State
/a	CHARLES JOHNSON, WR, Grand Valley State216 (from San Francisco 49ers in draft-day trade)
7b	KEVIN DORSEY, WR, Maryland
<i>1</i> D	(from Miami Dolphins in draft-day trade)
7c	SAM BARRINGTON, LB, South Florida232
10	Community of One, ED, Obduit Horida



Clay Matthews, Southern California, 2009

FREE AGENCY

FREE AGENTS SIGNED & LOST, 1989-2013

PLAN B FREE AGENTS, 1989-92

SIGNED

1989: G Billy Ard, T Mike Ariey, NT Doug Bartlett, WR Carl Bland, P Maury Buford, C Blair Bush, C James Campen, LB Kurt Crain, FB Michael Haddix, RB Darryl Harris, RB Bobby Howard, LB Todd Howard, CB Van Jakes, TE Brent Novoselsky, K Kirk Roach, RB Jeff Smith, TE John Spagnola, CB Mickey Sutton, TE Gary Wilkins, NT Toby

1990: LB Aaron Chubb, LB Greg Clark, DE James Cribbs, TE Donnie Dee, RB Paul Frazier, TE William Harris, P Dale Hatcher, CB Jerry Holmes, WR Flip Johnson, LB M.L.

Johnson, DL Shawn Miller, WR Clarence Weathers, C/G George Yarno.

1991: T/G Louis Cheek, LB Greg Clark, T/G Glenn Derby, CB Ventson Donelson, FB Derrick Douglas, S Tim Hauck, T Scott Jones, TE Brian Kinchen, LB Kurt Larson, CB Roland Mitchell, FB Allen Rice, RB Vai Sikahema, QB Mike Tomczak



Winters

WR Sanjay Beach, CB Lewis Billups, LB Jeff Brady, NT Frank Conover, LB Mike McDonald, WR Kitrick Taylor, T David Viaene, S Charles Washington, S Adrian White, C/G Frank Winters.

*players who made squad in bold

LOST

DE Alphonso Carreker (Denver), T Steve Collier (N.Y. Jets), RB Patrick Collins (Cleveland), RB Kenneth Davis (Buffalo), C Kani Kauahi (Phoenix), S Chris Mandeville (Washington), CB Garv Richard (Pittsburgh), T Tommy Robison (Atlanta).

WR Aubrey Matthews (Detroit), S Ken Stills (Minnesota).

TE Craig Hudson (Dallas), T Alan Veingrad (Dallas).

WR Erik Affholter (San Diego), LB Reggie Burnette (Tampa Bay), C Blair Bush (L.A. Rams), T Steve Gabbard (Washington), WR Jeff Query (Houston), RB/KR Vai Sikahema (Philadelphia).



Since the Packers signed landmark free agent Reggie White in 1993, Green Bay owns the NFL's second-best regular-season record at 205-115-0 (.641).

TRANSITION PLAYER **DESIGNATIONS (8)**

S LeRoy Butler, TE Jackie Harris S LeRoy Butler

S LeRoy Butler 2000: S LeRoy Butler

2001 S LeRoy Butler 2003: DT Cletidus Hunt 2005: TE Bubba Franks

FRANCHISE PLAYER **DESIGNATIONS (5)**

RB Dorsey Levens 1999: WR Antonio Freeman T Chad Clifton 2004: **DT Corey Williams** 2008: 2010: DE Ryan Pickett

UNRESTRICTED FREE AGENTS, 1993-2013

WR Louis Clark (Seattle), WR Mark Clayton (Miami), G Harry Galbreath (Miami), T Tunch Ilkin (Pittsburgh), NT Bill Maas (Kansas City), S Mike Prior (Indianapolis), DE Reggie White Philadelphia).

RB Reggie Cobb (Tampa Bay), DE Sean Jones (Houston), G Guy McIntyre (San Francisco), LB Fred Strickland (Minnesota). 1994

None. WR Don Beebe (Carolina), LB Ron Cox (Chicago), DT Santana Dotson (Tampa Bay), WR/KR Desmond Howard (Jacksonville).

1997 S Brad Edwards (Atlanta), LS Harper LeBel (Atlanta), WR Qadry Ismail (Minnesota).

DE Eric Curry (Tampa Bay), RB Raymont Harris (Chicago), P Sean Landeta (Tampa Bay), S Pat Terrell (Carolina), T Matt 1998

Willig (Atlanta).

LB Anthony Davis (Kansas City), G/C Raleigh McKenzie (San Diego), LB Mike Morton (Oakland). 1999:

2000-P Tom Hutton (Miami), DT Russell Maryland (Oakland), LB Mike Morton (St. Louis), DE John Thierry (Cleveland).

2001: None

2002:

Notice.

DE Joe Johnson (New Orleans).

FB Nick Luchey (Cincinnati), LB Hannibal Navies (Carolina), DE Chukie Nwokorie (Indianapolis), C/G Grey Ruegamer (New England). 2003: 2004:

2005

Chuke Nwokore (Indianapolis), U/G frey Ruegamer (New England).

S Mark Roman (Cincinnati).

G Adrian Klemm (New England), G Matt O'Dwyer (Tampa Bay).

WR Marc Boerigter (Kansas City), S Marquand Manuel
(Seattle), DT Ryan Pickett (St. Louis), LB Ben Taylor
(Cleveland), CB Charles Woodson (Oakland).

CB Frank Walker (N.Y. Giants).

LB Brandon Chillar (St. Louis).

C/G Duke Preston (Buffalo).

2007: 2008:

2009:

2010: None.

2011: None

2012: DE Anthony Hargrove (Seattle), C Jeff Saturday (Indianapolis).

LOST
S Chuck Cecil (Phoenix), T Tootie Robbins (New Orleans), RB

S Cilick Cecil (Piloeinx), i Tolucie Robbinis (new Orleains), Rb Vince Workman (Tampa Bay).
LB Tony Bennett (Indianapolis), G Doug Widell (Detroit).
DT Matt Brock (N.Y. Jets), DE Don Davey (Jacksonville),
S Tim Hauck (Denver), TE Reggie Johnson (Philadelphia),
LB Bryce Paup (Buffalo), G Joe Sims (Philadelphia), RB Darrell
Thompson (Chicago), TE Ed West (Indianapolis).

QB Ty Detmer (Philadelphia), G Harry Galbreath (N.Y. Jets), NT

1997

OB Ty Detmer (Philadelphia), G Harry Galbreath (N.Y. Jets), NT John Jurkovic (Jacksonville), LB Fred Strickland (Dallas), WR/KR Desmond Howard (Dakland).
RB Edgar Bennett (Chicago), CB Mark Collins (Seattle), CB Doug Evans (Carolina), P Craig Hentrich (Tennessee), WR Terry Mickens (Oakland), S Eugene Robinson (Atlanta), G Aaron Taylor (San Diego), DE Gabe Wilkins (San Francisco), LB Lamont Hollinquest (Kansas City), RB Darick Holmes (Indianapolis), RB Travis Jervey (San Francisco), DT Bob Kuberski (Atlanta), P Sean Landeta (Philadelphia), CB/S Roderick Mullen (Carolina), DB Doug Pederson (Philadelphia), G Adam Timmerman (St. Louis).

Roderick Mullen (Carolina), OB Doug Pederson (Philadelphia), G Adam Timmerman (St. Louis).

DE Vaughn Booker (Cincinnath), LB Keith McKenzie (Cleveland). LB Mike Morton (Indianapolis), G Ross Verba (Cleveland). WR Corey Bradford (Houston), S Billy Jenkins (Buffalo), OB/KR Allen Rossum (Atlanta), WR Bill Schroeder (Detroit), G/T Barry Stokes (Cleveland), DE John Thierry (Atlanta). DE Vonnie Holliday (Kansas City), DE/DT Billy Lyon (Minnesota), CB Tod McBride (Atlanta). P Josh Bidwell (Tampa Bay), S Antuan Edwards (Miami). S Bhawoh Jue (San Diego), G Marco Rivera (Dallas). RB Tony Fisher (St. Louis), C Mike Flanagan (Houston), LB Paris Lenon (Detroit) K Rayan Longwell (Minnesota) OR Crain

2003:

2004 2005

Paris Lenon (Detroit), K Ryan Longwell (Minnesota), QB Craig Nall (Buffalo), G/C Grey Ruegamer (N.Y. Giants). DT Kenderick Allen (Cincinnati), RB Ahman Green (Houston),

2007: TE David Martin (Miami).

2008 CB Frank Walker (Baltimore). DT Colin Cole (Seattle) 2009

LB Aaron Kampman (Jacksonville).

S Atari Bigby (Seattle), G Daryn Colledge (Arizona), FB Korey Hall (New Orleans), RB Brandon Jackson (Cleveland), DE Cullen Jenkins (Philadelphia), G/C Jason Spitz (Jacksonville), S Anthony Smith (Tennessee)

QB Matt Flynn (Seattle), CB Pat Lee (Oakland), C Scott Wells (St. Louis).

WR Greg Jennings (Minnesota), LB Erik Walden (Indianapolis).

RESTRICTED FREE AGENTS, 1993-2013

SIGNED

1993-2013: None

1993: QB Don Majkowski (Ind). 1994: TE Jackie Harris (TB). 1995: CB Corey Harris (Sea) 1996: WR Charles Jordan (Mia). 1998: RB Aaron Hayden (Phi). 2003: S Matt Bowen (Was).

PRACTICE SQUAD, 1989-2012

The NFL in 1989 created a five-player developmental squad. In 1990, the league changed the name to practice squad. Players can leave a practice squad for another team only if they join a 53-man roster of another NFL team. At the 2004 annual meeting, NFL owners decided to expand the squad from five to eight players. The 295 players who've spent time on Green Bay's developmental/practice squad:

Abrams, Joshua (CB), Ohio	Fagan, Tommy (DE), Northeast Louisiana	1994-95
Aeilts, Rick (TE), Southeast Missouri State	Farris, Kris (T), UCLA	
Adkisson, James (TE), South Carolina	Fenaroli, Paul (C/G), Stony BrookFields, Jeff (DT), Arkansas State	
Albright, Ethan (T), North Carolina	Flesher, Tom (DE), Weber State	1989
Alcorn, Zac (TE), Black Hills State	Fogle, Anthony (CB), Oklahoma	
Alford, Darnell (T), Boston College	Fontenot, Therrian (CB), Fresno State	2005
Allard, Shea (T/G), Delaware	Ford, Trevor (CB), Troy	2009
Allen, Jake (WR), Mississippi College 2008-09	Francies, Chris (WR), Texas-El Paso	2006-07
Anderson, Lyonel (TE), Kansas2005	Francois, Robert (LB), Boston College	2009-10
Armstrong, Colvin (T), Wookington State	Franz, Todd (S), Tulsa	
Armstrong, Calvin (T), Washington State	Gabbard, Steve (T), Florida State	
Austin, Randy (TE), UCLA	Gall, Chris (FB), Indiana	
Avery, Steve (FB), Northern Michigan	Gavadza, Jason (TE), Kent	
Barrie, Sebastian (DE), Liberty	Gbaja-Biamila, Kabeer (DE), San Diego State	
Bass, Anthony (CB), Bethune-Cookman 1998	Genus, Sampson (C), South Florida	
Bass, Robert (LB), Miami (Fla.)	Gerhart, Garth (C), Arizona State	2012
Battles, Adrian (G), Minnesota State	Giacomini, Breno (T), Louisville	2010
Beauford, Terry (G), Florida A&M 1992-93	Gibbs, Joe (G), Tennessee-Martin	2012
Bell, Dalton (QB), West Texas A&M	Gilmore, John (DE), Tennessee State	2002
Bigby, Atari (S), Central Florida	Goodman, Herbert (RB), Graceland	
Bjork, Carl-Johan (LB), Sweden	Goodson, Tyrone (WR), Auburn	1999
Blair, Michael (FB), Ball State	Goodwell, Tim (LB), Memphis	2006
Bledsoe, Fred (DT), Arkansas	Gordon, Cedric (WR), Ferris State	
Borel, Diondre (WR), Utah State 2011-12	Gordy, Josh (CB), Central Michigan	
Borgognone, Dirk (K), Pacific	Greco, Michael (S), Central Florida	
Bostick, Brandon (TE), Newberry	Griffith, Brent (T), Minnesota-Duluth	1992
Bowles, Scott (G), North Texas State	Gurley, Tori (WR), South Carolina	
Branch, Bruce (CB), Penn State	Hall, Lamont (TE), Clemson	
Brewster, Carlton (WR), Ferris State	Hall, Mark (DE), Southwestern Louisiana	
Bridewell, Jeff (QB), California-Davis	Hamilton, Ruffin (LB), Tulane	
Bristol, Mark (T), Mansfield	Hamm, Horace (WR), Lehigh	
Brohm, Brian (QB), Louisville	Hanoian, Greg (FB), Syracuse	
Brooks, Durant (P), Georgia Tech2008	Hansen, Carl (DE/DT), Stanford	
Burnette, Reggie (LB), Houston	Hanson, Chris (P), Marshall	
Burris, Henry (QB), Temple	Hardie, Rudolph (DE), Howard	
Campbell, Chris (T), Eastern Illinois 2010-11	Harrell, Reggie (WR), Texas Christian	
Campion, Pete (T/G), North Dakota State 2002	Harris, Antoineo (RB), Illinois	
Carlyle, Calvin (CB), Oregon State	Harris, Clark (TE), Rutgers	
Carter, Bernard (LB), East Carolina1994	Harris, DuJuan (RB), Troy	
Carthon, Ran (RB), Florida	Harris, Elliott (DE), Arkansas	
Carvalho, Brennen (C), Portland State	Hart, Lawrence (TE), Southern University	
Cheadle, Justin (G), California	Hasselbeck, Matt (QB), Boston College	
Clark, D.J. (CB), Idaho State	Havner, Spencer (LB), UCLA	
Clowney, David (WR), Virginia Tech	Hayes, Joe (G), San Jose State	
Cole, Colin (DT), Iowa2004	Haynos, Joey (TE), Maryland	
Coleman, B.J. (QB), Tennessee-Chattanooga 2012	Heimburger, Craig (G), Missouri	
Collins, Brett (LB), Washington	Hentrich, Craig (P/K), Notre Dame	
Cooper, George (FB), Ohio State	Herndon, Warner (S), Morgan State	
Coutain, Kenny (WR), Memphis	Herrion, Atlas (G/T), Alabama	
Cox, Kennard (CB), Pittsburgh	Herron, Anthony (DE), Iowa	
Crawford, Lionell (WR), Wisconsin	Hoese, Jon (FB), Minnesota	
Cullinane, Gene (C/G), Washburn	Holder, Chris (WR), Tuskegee	
Curry, Donté (LB), Morris Brown	Holt, Reggie (S), Wisconsin	
Curry, Julius (S), Michigan	Hope, Charles (G/T), Central (Ohio) State	
Daniels, Stanley (G), Washington 2009	Horacek, Mike (WR), Iowa State	
Datko, Andrew (T), Florida State	Hudson, Craig (TE), Wisconsin	1990
Dean, Walter (FB), Grambling	Humphrey, Deon (LB), Florida State	
Dendy, Patrick (CB), Rice	Humphrey, Jay (T), Texas	
Dittman, Seth (T), Stanford1995	Hutchins, Paul (G/T), Western Michigan	
Dixon, Jimmy (FB), Georgia Tech	Jackson, Alcender (G), Louisiana State	
Dominguez, Ray (G), Arkansas	Jackson, Cardia (LB), Louisiana-Monroe	2010
Donald, Tony (LB/TE), Western State (Colo.) 2003	Jackson, Kenny (LB), Nevada-Reno	2001
Ealy, Biren (WR), Houston 2009	Jennings, Brandon (CB), Texas A&M	
Eby, Andy (C), Kansas State	Johnson, James (RB), Kansas State	
Emodi, Ike (LB), East Carolina	Johnson, Micah (LB), Kentucky	
Evans, Jerry (TE), Toledo	Jones, Johnny (DL), Marshall	2011

Josue, Steve (LB), Carson-Newman 2003	
	Robinson, Antonio (WR), Nicholls State
Jurkovic, John (NT), Eastern Illinois	Robinson, Michael (CB), Hampton 1996
Karczewski, Doug (G/T), Virginia 1999	Rooths, James (CB), Shepherd College 2001
Kearney, Jay (WR), West Virginia1994	Ross, Brandian (CB), Youngstown State 2011-12
Keenan, Ryan (G), Northwestern2007	Ross, Jay (NT), East Carolina
Keeliali, flyali (U), Northwestelli	
Kehl, Ed (T/G), Brigham Young 2000-01	Ross, Jeremy (WR), California 2012
Kight, Kelvin (WR/KR), Florida 2004	Rowe, Joe (CB), Virginia
Kinder, Randy (CB), Notre Dame	Russell, Calvin (WR), Tuskegee
Kirby, Scott (T), Arizona State	Saine, Brandon (RB), Ohio State2011
Kirksey, John (DT), Sacramento State 1994	Sam, Lorne (WR), Texas-El Paso 2008
Kitts, Jim (FB), Ferrum	Sands, Terdell (DT), Tennessee-Chattanooga 2002-03
Krause, Ryan (TE), Nebraska-Omaha 2007	Schau, Tom (C/G), Illinois2000
Landry, Michael (DE), Southern University2003	Schroeder, Bill (WR), Wisconsin-La Crosse 1994, 96
Lansanah, Danny (LB), Connecticut 2008	Scott, Chris (G/T), Tennessee
Leach, Vonta (FB), East Carolina	Scott, Walter (DE), East Carolina
Lee, Steve (FB), Indiana	Sedoris, Chris (C/G), Purdue1996
Leffew, Travis (G/T), Louisville	Settles, Tawambi (CB), Duke
Lenon, Paris (LB), Richmond	Seymour, Bill (FB/TE), Michigan 2002
Levine, Anthony (S), Tennessee State 2010-11	Shiver, Stan (S), Florida State
Lewis, Devin (WR), Southern University2002	Shorts, Pete (DE), Illinois State
Lloyd, Doug (RB), North Dakota State 1991	Showell, Malcom (DE), Delaware State1993
Lucas, Chad (WR), Alabama State 2005	Simmons, Charlie (WR), Georgia Tech
Lumpkin, Kregg (RB), Georgia 2009	Simpkins, Maurice (LB), Coastal Carolina2010
Lyon, Billy (DE), Marshall	Smith, Art (S), Northeastern
Malone, Alfred (DT), Troy 2007-08	Smith, Emory (FB), Clemson
Manning, Brian (WR), Stanford1998	Smith, Terrance (WR), South Carolina State2010
Marker, Mike (WR), Millikin 2004	So'oto, Vic (LB), Brigham Young 2012
Martin, Ruvell (WR), Saginaw Valley State 2005	Steele, Ben (TE), Mesa State
Matthews, Eric (WR), Indiana	Stenavich, Adam (G), Michigan
McBrien, Scott (QB), Maryland 2004	Stephenson, Cameron (G), Rutgers 2007
McCaslin, Eugene (LB), Florida	Stuber, Tim (G), Colorado State 2002
McCoy, Mike (QB), Utah	Swain, Brett (WR), San Diego State 2008
McElmurry, Blaine (S), Montana1997	Swiney, Erwin (CB), Nebraska 2002-03
McGill, Jason (WR), Georgia Tech 1993	Talley, Ronald (DE), Delaware
McGill, Tim (DT), Illinois	Tarver, Hurley (CB), Central Oklahoma 2001-02
McGruder, Michael (CB), Kent State	Thomas, Wilson (WR), Nebraska 2003
McHugh, Sean (TE), Penn State 2004	Thompson, Orrin (T), Duke
McKinney, Anthony (TE), Connecticut 1998	Thompson, Paul (QB), Oklahoma 2007
McNeil, Nick (LB), Western Carolina2004	Thurman, Andrae (WR), Southern Oregon 2004
Meredith, Jamon (T), South Carolina 2009	Tollefson, Dave (DE), Northwest Missouri State2006
Merrill, Otis (CB), Illinois State	Toribio, Anthony (DT), Carson-Newman 2008-09
Miller, Jordan (DT), Southern	Toy, Maury (RB), UCLA
Millhouse, Kelvin (CB), Hawaii	Tucker, Jason (WR), Texas Christian 1998
Miree, Brandon (FB), Pittsburgh2006	Tyler, Marc (RB), Southern California2012
Moore, Jason (CB/S), San Diego State 2000	
Moore, Jason (CB/S), San Diego State 2000	Tyler, Marc (RB), Southern California
Moore, Jason (CB/S), San Diego State	Tyler, Marc (RB), Southern California. 2012 Van Roten, Greg (G), Pennsylvania. 2012 Vanderlin, Drew (DE), Michigan Tech 2012
Moore, Jason (CB/S), San Diego State 2000 Moore, Tim (LB), Michigan State 1989 Morgan, Tim (P), San Jose State 2001	Tyler, Marc (RB), Southern California. 2012 Van Roten, Greg (G), Pennsylvania. 2012 Vanderlin, Drew (DE), Michigan Tech. 2012 Vermiglio, Jake (G), North Carolina State 2011
Moore, Jason (CB/S), San Diego State 2000 Moore, Tim (LB), Michigan State 1989 Morgan, Tim (P), San Jose State 2001 Morton, John (WR), Western Michigan 1993	Tyler, Marc (RB), Southern California. 2012 Van Roten, Greg (G), Pennsylvania. 2012 Vanderlin, Drew (DE), Michigan Tech. 2012 Vermiglio, Jake (G), North Carolina State 2011 Vines, Scottie (WR), Wyoming. 2003
Moore, Jason (CB/S), San Diego State 2000 Moore, Tim (LB), Michigan State 1989 Morgan, Tim (P), San Jose State 2001	Tyler, Marc (RB), Southern California. 2012 Van Roten, Greg (G), Pennsylvania. 2012 Vanderlin, Drew (DE), Michigan Tech. 2012 Vermiglio, Jake (G), North Carolina State 2011
Moore, Jason (CB/S), San Diego State 2000 Moore, Tim (LB), Michigan State 1989 Morgan, Tim (P), San Jose State 2001 Morton, John (WR), Western Michigan 1993 Moses, J.J. (WR/KR), Iowa State 2001-02	Tyler, Marc (RB), Southern California. 2012 Van Roten, Greg (G), Pennsylvania. 2012 Vanderlin, Drew (DE), Michigan Tech. 2012 Vermiglio, Jake (G), North Carolina State 2011 Vines, Scottie (WR), Wyoming. 2003 Wachholtz, Kyle (QB/TE), Southern California. 1996-97
Moore, Jason (CB/S), San Diego State 2000 Moore, Tim (LB), Michigan State 1989 Morgan, Tim (P), San Jose State 2001 Morton, John (WR), Western Michigan 1993 Moses, J.J. (WR/KR), Iowa State 2001-02 Mosley, Denorse (CB), Edinboro 1998	Tyler, Marc (RB), Southern California. 2012 Van Roten, Greg (G), Pennsylvania. 2012 Vanderlin, Drew (DE), Michigan Tech. 2012 Vermiglio, Jake (G), North Carolina State 2011 Vines, Scottie (WR), Wyoming. 2003 Wachholtz, Kyle (QB/TE), Southern California. 1996-97 Walker, Johnny (WR), Texas. 1991
Moore, Jason (CB/S), San Diego State 2000 Moore, Tim (LB), Michigan State 1980 Morgan, Tim (P), San Jose State 2001 Morton, John (WR), Western Michigan 1993 Moses, J.J. (WR/KR), Iowa State 2001-02 Mosley, Denorse (CB), Edinboro 1998 Neal, Randy (LB), Virginia 1995	Tyler, Marc (RB), Southern California. 2012 Van Roten, Greg (G), Pennsylvania. 2012 Vanderlin, Drew (DE), Michigan Tech. 2012 Vermiglio, Jake (G), North Carolina State 2011 Vines, Scottie (WR), Wyoming. 2003 Wachholtz, Kyle (QB/TE), Southern California. 1996-97 Walker, Johnny (WR), Texas. 1991 Warner, Josh (G), Brockport State 2002
Moore, Jason (CB/S), San Diego State 2000 Moore, Tim (LB), Michigan State 1989 Morgan, Tim (P), San Jose State 2001 Morton, John (WR), Western Michigan 1993 Moses, J.J. (WR/KR), Iowa State 2001-02 Mosley, Denorse (CB), Edinboro 1998 Neal, Randy (LB), Virginia 1995 Nelson, Jim (LB), Penn State 1998	Tyler, Marc (RB), Southern California 2012 Van Roten, Greg (G), Pennsylvania 2012 Vanderlin, Drew (DE), Michigan Tech 2012 Vermiglio, Jake (G), Morth Carolina State 2011 Vines, Scottie (WR), Wyoming 2003 Wachholtz, Kyle (QB/TE), Southern California 1996-97 Walker, Johnny (WR), Texas 1991 Warner, Josh (G), Brockport State 2002 Washburn, Cliff (T), The Citadel 2007
Moore, Jason (CB/S), San Diego State 2000 Moore, Tim (LB), Michigan State 1980 Morgan, Tim (P), San Jose State 2001 Morton, John (WR), Western Michigan 1993 Moses, J.J. (WR/KR), Iowa State 2001-02 Mosley, Denorse (CB), Edinboro 1998 Neal, Randy (LB), Virginia 1995	Tyler, Marc (RB), Southern California. 2012 Van Roten, Greg (G), Pennsylvania. 2012 Vanderlin, Drew (DE), Michigan Tech. 2012 Vermiglio, Jake (G), North Carolina State 2011 Vines, Scottie (WR), Wyoming. 2003 Wachholtz, Kyle (QB/TE), Southern California. 1996-97 Walker, Johnny (WR), Texas. 1991 Warner, Josh (G), Brockport State 2002
Moore, Jason (CB/S), San Diego State 2000 Moore, Tim (LB), Michigan State 1989 Morgan, Tim (P), San Jose State 2001 Morton, John (WR), Western Michigan 1993 Moses, J.J. (WR/KR), Iowa State 2001-02 Mosley, Denorse (CB), Edinboro 1998 Neal, Randy (LB), Virginia 1995 Nelson, Jim (LB), Penn State 1998 Newman, Adam (TE), Boston College 2000	Tyler, Marc (RB), Southern California. 2012 Van Roten, Greg (G), Pennsylvania. 2012 Vanderlin, Drew (DE), Michigan Tech. 2012 Vermiglio, Jake (G), North Carolina State. 2011 Vines, Scottie (WR), Wyoming. 2003 Wachholtz, Kyle (QB/TE), Southern California. 1996-97 Walker, Johnny (WR), Texas. 1991 Warner, Josh (G), Brockport State 2002 Washburn, Cliff (T), The Citadel 2007 Wells, Scott (C), Tennessee 2004
Moore, Jason (CB/S), San Diego State 2000 Moore, Tim (LB), Michigan State 1989 Morgan, Tim (P), San Jose State 2001 Morton, John (WR), Western Michigan 1993 Moses, J.J. (WR/KR), Iowa State 2001-02 Mosley, Denorse (CB), Edinboro 1998 Neal, Randy (LB), Virginia 1995 Nelson, Jim (LB), Penn State 1998 Newman, Adam (TE), Boston College 2000 Newton, Cecil (C/G), Tennessee State 2011	Tyler, Marc (RB), Southern California. 2012 Van Roten, Greg (G), Pennsylvania. 2012 Vanderlin, Drew (DE), Michigan Tech. 2012 Vermiglio, Jake (G), North Carolina State 2011 Vines, Scottie (WR), Wyoming 2003 Wachholtz, Kyle (QB/TE), Southern California. 1996-97 Walker, Johnny (WR), Texas. 1991 Warner, Josh (G), Brockport State 2002 Washburn, Cliff (T), The Citadel 2007 Wells, Scott (C), Tennessee 2004 West, Chastin (WR), Fresno State. 2010-11
Moore, Jason (CB/S), San Diego State 2000 Moore, Tim (LB), Michigan State 1989 Morgan, Tim (P), San Jose State 2001 Morton, John (WR), Western Michigan 1993 Mosses, J.J. (WR/KR), Iowa State 2001-02 Mosley, Denorse (CB), Edinboro 1998 Neal, Randy (LB), Virginia 1995 Nelson, Jim (LB), Penn State 1998 Newman, Adam (TE), Boston College 2000 Newton, Cecil (C/G), Tennessee State 2011 Nixon, James (CB), California (Pa.) 2012	Tyler, Marc (RB), Southern California 2012 Van Roten, Greg (G), Pennsylvania 2012 Vanderlin, Drew (DE), Michigan Tech 2012 Vermiglio, Jake (G), Morth Carolina State 2011 Vines, Scottie (WR), Wyoming 2003 Wachholtz, Kyle (QB/TE), Southern California 1996-97 Walker, Johnny (WR), Texas 1991 Warner, Josh (G), Brockport State 2002 Washburn, Cliff (T), The Citadel 2007 West, Chastin (WR), Fresno State 2004 West, Chastin (WR), Fresno State 2010-11 White, Corey (FB), Alabama-Birmingham 2007
Moore, Jason (CB/S), San Diego State 2000 Moore, Tim (LB), Michigan State 1989 Morgan, Tim (P), San Jose State 2001 Morton, John (WR), Western Michigan 1993 Moses, J.J. (WR/KR), Iowa State 2001-02 Mosley, Denorse (CB), Edinboro 1998 Neal, Randy (LB), Virginia 1995 Nelson, Jim (LB), Penn State 1998 Newman, Adam (TE), Boston College 2000 Newton, Cecil (C/G), Tennessee State 2011 Nixon, James (CB), California (Pa.) 2012 Nnabulfe, Alvin (S), Southern Methodist 2006	Tyler, Marc (RB), Southern California 2012 Van Roten, Greg (G), Pennsylvania 2012 Vanderlin, Drew (DE), Michigan Tech 2012 Vermiglio, Jake (G), North Carolina State 2011 Vines, Scottie (WR), Wyoming 2003 Wachholtz, Kyle (QB/TE), Southern California 1996-97 Walker, Johnny (WR), Texas 1991 Warner, Josh (G), Brockport State 2002 Washburn, Cliff (T), The Citadel 2007 Wells, Scott (C), Tennessee 2004 West, Chastin (WR), Fresno State 2010-11 White, Corey (FB), Alabama-Birmingham 2007 White, Mitch (T), Oregon State 2002
Moore, Jason (CB/S), San Diego State 2000 Moore, Tim (LB), Michigan State 1989 Morgan, Tim (P), San Jose State 2001 Morton, John (WR), Western Michigan 1993 Mosses, J.J. (WR/KR), Iowa State 2001-02 Mosley, Denorse (CB), Edinboro 1998 Neal, Randy (LB), Virginia 1995 Nelson, Jim (LB), Penn State 1998 Newman, Adam (TE), Boston College 2000 Newton, Cecil (C/G), Tennessee State 2011 Nixon, James (CB), California (Pa.) 2012	Tyler, Marc (RB), Southern California 2012 Van Roten, Greg (G), Pennsylvania 2012 Vanderlin, Drew (DE), Michigan Tech 2012 Vermiglio, Jake (G), Morth Carolina State 2011 Vines, Scottie (WR), Wyoming 2003 Wachholtz, Kyle (QB/TE), Southern California 1996-97 Walker, Johnny (WR), Texas 1991 Warner, Josh (G), Brockport State 2002 Washburn, Cliff (T), The Citadel 2007 West, Chastin (WR), Fresno State 2004 West, Chastin (WR), Fresno State 2010-11 White, Corey (FB), Alabama-Birmingham 2007
Moore, Jason (CB/S), San Diego State 2000 Moore, Tim (LB), Michigan State 1989 Morgan, Tim (P), San Jose State 2001 Morton, John (WR), Western Michigan 1993 Mossey, J. (WR/KR), Iowa State 2001-02 Mosley, Denorse (CB), Edinboro 1998 Neal, Randy (LB), Virginia 1995 Nelson, Jim (LB), Penn State 1998 Newman, Adam (TE), Boston College 2000 Newton, Cecil (C/G), Tennessee State 2011 Nixon, James (CB), California (Pa.) 2012 Nnabuife, Alvin (S), Southern Methodist 2006 Noa, Kaulana (G), Hawaii 2003	Tyler, Marc (RB), Southern California. 2012 Van Roten, Greg (G), Pennsylvania. 2012 Vanderlin, Drew (DE), Michigan Tech. 2012 Vermiglio, Jake (G), North Carolina State. 2011 Vines, Scottie (WR), Wyoming. 2003 Wachholtz, Kyle (QB/TE), Southern California. 1996-97 Walker, Johnny (WR), Texas. 1991 Warner, Josh (G), Brockport State. 2002 Washburn, Cliff (T), The Citadel. 2007 West, Cott (C), Tennessee. 2004 West, Chastin (WR), Fresno State. 2010-11 White, Gorey (FB), Alabama-Birmingham. 2007 White, Mitch (T), Oregon State. 2002 White, Reggie (RB), Oklahoma State. 2002
Moore, Jason (CB/S), San Diego State 2000 Moore, Tim (LB), Michigan State 1989 Morgan, Tim (P), San Jose State 2001 Morton, John (WR), Western Michigan 1993 Mossey, J. (WR/KR), Iowa State 2001-02 Mosley, Denorse (CB), Edinboro 1998 Neal, Randy (LB), Virginia 1995 Nelson, Jim (LB), Penn State 1998 Newman, Adam (TE), Boston College 2000 Newton, Cecil (C/G), Tennessee State 2011 Nixon, James (CB), California (Pa.) 2012 Nnabuife, Alvin (S), Southern Methodist 2006 Noa, Kaulana (G), Hawaii 2003 Obiozor, Cyril (LB), Texas A&M 2009	Tyler, Marc (RB), Southern California 2012 Van Roten, Greg (G), Pennsylvania 2012 Vanderlin, Drew (DE), Michigan Tech 2012 Vermiglio, Jake (G), Morth Carolina State 2011 Vines, Scottie (WR), Wyoming 2003 Wachholtz, Kyle (QB/TE), Southern California 1996-97 Walker, Johnny (WR), Texas 1991 Warner, Josh (G), Brockport State 2002 Washburn, Cliff (T), The Citadel 2007 West, Chastin (WR), Fresno State 2010-11 White, Corey (FB), Alabama-Birmingham 2007 White, Mitch (T), Oregon State 2002 White, Reggie (RB), Oklahoma State 2002 Williams, Gerald (WR), Oklahoma 1999-2000
Moore, Jason (CB/S), San Diego State 2000 Moore, Tim (LB), Michigan State 1989 Morgan, Tim (P), San Jose State 2001 Morton, John (WR), Western Michigan 1993 Moses, J.J. (WR/KR), Iowa State 2001-02 Mosley, Denorse (CB), Edinboro 1998 Neal, Randy (LB), Virginia 1995 Nelson, Jim (LB), Penn State 1998 Newman, Adam (TE), Boston College 2000 Newton, Cecil (C/G), Tennessee State 2011 Nixon, James (CB), California (Pa.) 2012 Nnabuife, Alvin (S), Southern Methodist 2006 Noa, Kaulana (G), Hawaii 2003 Obiozor, Cyril (LB), Texas A&M 2009 Owens, Buster (CB), Georgia 1996	Tyler, Marc (RB), Southern California 2012 Van Roten, Greg (G), Pennsylvania 2012 Vanderlin, Drew (DE), Michigan Tech 2012 Vermiglio, Jake (G), North Carolina State 2011 Vines, Scottie (WR), Wyoming 2003 Wachholtz, Kyle (QB/TE), Southern California 1996-97 Walker, Johnny (WR), Texas 1991 Warner, Josh (G), Brockport State 2002 Washburn, Cliff (T), The Citadel 2007 Wells, Scott (C), Tennessee 2004 West, Chastin (WR), Fresno State 2010-11 White, Corey (FB), Alabama-Birmingham 2007 White, Mitch (T), Oregon State 2002 White, Reggie (RB), Oklahoma State 2002 Williams, Gerald (WR), Wake Forest 1994
Moore, Jason (CB/S), San Diego State 2000 Moore, Tim (LB), Michigan State 1989 Morgan, Tim (P), San Jose State 2001 Morton, John (WR), Western Michigan 1993 Mossey, Bororse (CB), Edinboro 1998 Neal, Randy (LB), Virginia 1995 Nelson, Jim (LB), Penn State 1998 Newman, Adam (TE), Boston College 2000 Newton, Cecil (C/G), Tennessee State 2011 Nixon, James (CB), California (Pa.) 2012 Nnabuife, Alvin (S), Southern Methodist 2006 Noa, Kaulana (G), Hawai 2003 Obiozor, Cyril (LB), Texas A&M 2009 Owens, Buster (CB), Georgia 1996 Palmer, Pat (WR), Northwestern (La) State 1998	Tyler, Marc (RB), Southern California 2012 Van Roten, Greg (G), Pennsylvania 2012 Vanderlin, Drew (DE), Michigan Tech 2012 Vermiglio, Jake (G), North Carolina State 2011 Vines, Scottie (WR), Wyoming 2003 Wachholtz, Kyle (QB/TE), Southern California 1996-97 Walker, Johnny (WR), Texas 1991 Warner, Josh (G), Brockport State 2002 Washburn, Cliff (T), The Citadel 2007 Wells, Scott (C), Tennessee 2004 West, Chastin (WR), Fresno State 2010-11 White, Mitch (T), Oregon State 2002 White, Mitch (T), Oregon State 2002 White, Reggie (RB), Oklahoma State 2002 Williams, Gerald (WR), Oklahoma 1999-2000 Williams, Johnny (LB), Kentucky 2010
Moore, Jason (CB/S), San Diego State 2000 Moore, Tim (LB), Michigan State 1989 Morgan, Tim (P), San Jose State 2001 Morton, John (WR), Western Michigan 1993 Moses, J.J. (WR/KR), Iowa State 2001-02 Mosley, Denorse (CB), Edinboro 1998 Neal, Randy (LB), Virginia 1995 Nelson, Jim (LB), Penn State 1998 Newman, Adam (TE), Boston College 2000 Newton, Cecil (C/G), Tennessee State 2011 Nixon, James (CB), California (Pa.) 2012 Nnabuife, Alvin (S), Southern Methodist 2006 Noa, Kaulana (G), Hawaii 2003 Obiozor, Cyril (LB), Texas A&M 2009 Owens, Buster (CB), Georgia 1996	Tyler, Marc (RB), Southern California 2012 Van Roten, Greg (G), Pennsylvania 2012 Vanderlin, Drew (DE), Michigan Tech 2012 Vermiglio, Jake (G), North Carolina State 2011 Vines, Scottie (WR), Wyoming 2003 Wachholtz, Kyle (QB/TE), Southern California 1996-97 Walker, Johnny (WR), Texas 1991 Warner, Josh (G), Brockport State 2002 Washburn, Cliff (T), The Citadel 2007 Wells, Scott (C), Tennessee 2004 West, Chastin (WR), Fresno State 2010-11 White, Corey (FB), Alabama-Birmingham 2007 White, Mitch (T), Oregon State 2002 White, Reggie (RB), Oklahoma State 2002 Williams, Gerald (WR), Wake Forest 1994
Moore, Jason (CB/S), San Diego State 2000 Moore, Tim (LB), Michigan State 1989 Morgan, Tim (P), San Jose State 2001 Morton, John (WR), Western Michigan 1993 Mossey, J. (WR/KR), Iowa State 2001-02 Mosley, Denorse (CB), Edinboro 1998 Neal, Randy (LB), Virginia 1995 Nelson, Jim (LB), Penn State 1998 Newman, Adam (TE), Boston College 2000 Newton, Cecil (C/G), Tennessee State 2011 Nixon, James (CB), California (Pa.) 2012 Nnabuife, Alvin (S), Southern Methodist 2006 Noa, Kaulana (G), Hawaii 2003 Obiozor, Cyril (LB), Texas A&M 2009 Owens, Buster (CB), Georgia 1996 Palmer, Pat (WR), Northwestern (La.) State 1998 Parchman, Corey (WR), Ball State 2002	Tyler, Marc (RB), Southern California 2012 Van Roten, Greg (G), Pennsylvania 2012 Vanderlin, Drew (DE), Michigan Tech 2012 Vermiglio, Jake (G), North Carolina State 2011 Vines, Scottie (WR), Wyoming 2003 Wachholtz, Kyle (QB/TE), Southern California 1996-97 Walker, Johnny (WR), Texas 1991 Warner, Josh (G), Brockport State 2002 Washburn, Cliff (T), The Citadel 2007 Wels, Scott (C), Tennessee 2004 West, Chastin (WR), Fresno State 2010-11 White, Corey (FB), Alabama-Birmingham 2007 White, Mitch (T), Oregon State 2002 White, Reggie (RB), Oklahoma State 2002 Williams, Gerald (WR), Oklahoma 1999-2000 Williams, Jay (DE), Wake Forest 1994 Williams, Jay (DE), Wake Forest 1994 Williams, Patrick (WR), Colorado 2009
Moore, Jason (CB/S), San Diego State 2000 Moore, Tim (LB), Michigan State 1989 Morgan, Tim (P), San Jose State 2001 Morton, John (WR), Western Michigan 1993 Moses, J.J. (WR/KR), Iowa State 2001-02 Mosley, Denorse (CB), Edinboro 1998 Neal, Randy (LB), Virginia 1995 Nelson, Jim (LB), Penn State 1998 Newman, Adam (TE), Boston College 2000 Newton, Cecil (C/G), Tennessee State 2011 Nixon, James (CB), California (Pa.) 2012 Nnabuife, Alvin (S), Southern Methodist 2006 Noa, Kaulana (G), Hawaii 2003 Obiozor, Cyril (LB), Texas A&M 2009 Owens, Buster (CB), Georgia 1996 Palmer, Pat (WR), Northwestern (La.) State 1998 Parrham, Corey (WR), Ball State 2002 Patrick, Chris (G), Nebraska 2007	Tyler, Marc (RB), Southern California 2012 Van Roten, Greg (G), Pennsylvania 2012 Vanderlin, Drew (DE), Michigan Tech 2012 Vermiglio, Jake (G), North Carolina State 2011 Vines, Scottie (WR), Wyoming 2003 Wachholtz, Kyle (QB/TE), Southern California 1996-97 Walker, Johnny (WR), Texas 1991 Warner, Josh (G), Brockport State 2002 Washburn, Cliff (T), The Citadel 2007 Wells, Scott (C), Tennessee 2004 West, Chastin (WR), Fresno State 2010-11 White, Corey (FB), Alabama-Birmingham 2007 White, Mitch (T), Oregon State 2002 White, Reggie (RB), Oklahoma State 2002 Williams, Gerald (WR), Oklahoma 1999-2000 Williams, Jay (DE), Wake Forest 1994 Williams, Patrick (WR), Colorado 2009 Williams, Tramon (CB), Louislana Tech 2006
Moore, Jason (CB/S), San Diego State 2000 Moore, Tim (LB), Michigan State 1989 Morgan, Tim (P), San Jose State 2001 Morton, John (WR), Western Michigan 1993 Mosley, Denorse (CB), Edinboro 1998 Neal, Randy (LB), Virginia 1995 Nelson, Jim (LB), Penn State 1998 Newman, Adam (TE), Boston College 2000 Newton, Cecil (C/G), Tennessee State 2011 Nixon, James (CB), California (Pa.) 2012 Nnabuife, Alvin (S), Southern Methodist 2006 Noa, Kaulana (G), Hawaii 2003 Obiozor, Cyril (LB), Texas A&M 2009 Owens, Buster (CB), Georgia 1996 Palmer, Pat (WR), Northwestern (La.) State 1998 Parkman, Corey (WR), Ball State 2002 Patrick, Chris (G), Nebraska 2007 Paxson, Scott (DT), Penn State 2006	Tyler, Marc (RB), Southern California 2012 Van Roten, Greg (G), Pennsylvania 2012 Vanderlin, Drew (DE), Michigan Tech 2012 Vermiglio, Jake (G), North Carolina State 2011 Vines, Scottie (WR), Wyoming 2003 Wachholtz, Kyle (QB/TE), Southern California 1996-97 Walker, Johnny (WR), Texas 1991 Warner, Josh (G), Brockport State 2002 Washburn, Cliff (T), The Citadel 2007 Wells, Scott (C), Tennessee 2004 West, Chastin (WR), Fresno State 2010-11 White, Corey (FB), Alabama-Birmingham 2007 White, Mitch (T), Oregon State 2002 White, Reggie (RB), Oklahoma State 2002 Williams, Gerald (WR), Oklahoma. 1992-2000 Williams, Jay (DE), Wake Forest 1994 Williams, Jay (DE), Wake Forest 1994 Williams, Patrick (WR), Colorado 2009 Williams, Tramon (CB), Louisiana Tech 2006 Williams, Walter (RB), Grambling State 2004
Moore, Jason (CB/S), San Diego State 2000 Moore, Tim (LB), Michigan State 1989 Morgan, Tim (P), San Jose State 2001 Morton, John (WR), Western Michigan 1993 Mosley, Bororse (CB), Ediliboro 1998 Neal, Randy (LB), Virginia 1995 Nelson, Jim (LB), Penn State 1998 Newman, Adam (TE), Boston College 2000 Newton, Cecil (C/G), Tennessee State 2011 Nixon, James (CB), California (Pa.) 2012 Nnabuife, Alvin (S), Southern Methodist 2006 Noa, Kaulana (G), Hawaii 2003 Obiozor, Cyril (LB), Texas A&M 2009 Owens, Buster (CB), Georgia 1996 Palmer, Pat (WR), Northwestern (La.) State 1998 Parchman, Corey (WR), Ball State 2002 Patrick, Chris (G), Nebraska 2007 Paxson, Scott (DT), Penn State 2006 Pearson, Pepe (RB), Ohio State 1998	Tyler, Marc (RB), Southern California 2012 Van Roten, Greg (G), Pennsylvania 2012 Vanderlin, Drew (DE), Michigan Tech 2012 Vermiglio, Jake (G), Morth Carolina State 2011 Vines, Scottie (WR), Wyoming 2003 Wachholtz, Kyle (QB/TE), Southern California 1996-97 Walker, Johnny (WR), Texas 1991 Warner, Josh (G), Brockport State 2002 Washburn, Cliff (T), The Citadel 2007 West, Chastin (WR), Fresno State 2010-11 White, Corey (FB), Alabama-Birmingham 2007 White, Mitch (T), Oregon State 2002 Whilliams, Gerald (WR), Oklahoma State 2002 Williams, Gerald (WR), Oklahoma. 1999-2000 Williams, Johnny (LB), Kentucky 2010 Williams, Patrick (WR), Colorado 2009 Williams, Wanter (RB), Grambling State 2004 Williams, Wendell (S), Louisiana-Lafayette 2004
Moore, Jason (CB/S), San Diego State 2000 Moore, Tim (LB), Michigan State 1989 Morgan, Tim (P), San Jose State 2001 Morton, John (WR), Western Michigan 1993 Mosley, Denorse (CB), Edinboro 1998 Neal, Randy (LB), Virginia 1995 Nelson, Jim (LB), Penn State 1998 Newman, Adam (TE), Boston College 2000 Newton, Cecil (C/G), Tennessee State 2011 Nixon, James (CB), California (Pa.) 2012 Nnabuife, Alvin (S), Southern Methodist 2006 Noa, Kaulana (G), Hawaii 2003 Obiozor, Cyril (LB), Texas A&M 2009 Owens, Buster (CB), Georgia 1996 Palmer, Pat (WR), Northwestern (La.) State 1998 Parkman, Corey (WR), Ball State 2002 Patrick, Chris (G), Nebraska 2007 Paxson, Scott (DT), Penn State 2006	Tyler, Marc (RB), Southern California 2012 Van Roten, Greg (G), Pennsylvania 2012 Vanderlin, Drew (DE), Michigan Tech 2012 Vermiglio, Jake (G), North Carolina State 2011 Vines, Scottie (WR), Wyoming 2003 Wachholtz, Kyle (QB/TE), Southern California 1996-97 Walker, Johnny (WR), Texas 1991 Warner, Josh (G), Brockport State 2002 Washburn, Cliff (T), The Citadel 2007 Wells, Scott (C), Tennessee 2004 West, Chastin (WR), Fresno State 2010-11 White, Corey (FB), Alabama-Birmingham 2007 White, Mitch (T), Oregon State 2002 White, Reggie (RB), Oklahoma State 2002 Williams, Gerald (WR), Oklahoma. 1992-2000 Williams, Jay (DE), Wake Forest 1994 Williams, Jay (DE), Wake Forest 1994 Williams, Patrick (WR), Colorado 2009 Williams, Tramon (CB), Louisiana Tech 2006 Williams, Walter (RB), Grambling State 2004
Moore, Jason (CB/S), San Diego State 2000 Moore, Tim (LB), Michigan State 1989 Morgan, Tim (P), San Jose State 2001 Morton, John (WR), Western Michigan 1993 Moses, J.J. (WR/KR), Iowa State 2001-02 Mosley, Denorse (CB), Edinboro 1998 Neal, Randy (LB), Virginia 1995 Nelson, Jim (LB), Penn State 1998 Newman, Adam (TE), Boston College 2000 Newton, Cecil (C/G), Tennessee State 2011 Nixon, James (CB), California (Pa.) 2012 Nnabuife, Alvin (S), Southern Methodist 2006 Noa, Raulana (G), Hawaii 2003 Obiozor, Cyril (LB), Texas A&M 2009 Owens, Buster (CB), Georgia 1996 Palmer, Pat (WR), Northwestern (La.) State 1998 Parchman, Corey (WR), Ball State 2002 Patrick, Chris (G), Nebraska 2007 Paxson, Scott (DT), Penn State 1998 Pizzotti, Chris (GB), Hois State 1998 Pizzotti, Chris (GB), Havard 2009	Tyler, Marc (RB), Southern California 2012 Van Roten, Greg (G), Pennsylvania 2012 Vanderlin, Drew (DE), Michigan Tech 2012 Vermiglio, Jake (G), North Carolina State 2011 Vines, Scottie (WR), Wyoming 2003 Wachholtz, Kyle (QB/TE), Southern California 1996-97 Walker, Johnny (WR), Texas 1991 Warner, Josh (G), Brockport State 2002 Washburn, Cliff (T), The Citadel 2007 Wells, Scott (C), Tennessee 2004 West, Chastin (WR), Fresno State 2010-11 White, Corey (FB), Alabama-Birmingham 2007 White, Mitch (T), Oregon State 2002 Williams, Gerald (WR), Oklahoma 1999-2000 Williams, Jay (DE), Wake Forest 1994 Williams, Jay (DE), Wake Forest 1994 Williams, Tramon (CB), Louisiana Tech 2006 Williams, Walter (RB), Grambling State 2004 Williams, Wundell (S), Louisiana-Lafayette 2004 Wilson, Ray (S), New Mexico 1994
Moore, Jason (CB/S), San Diego State 2000 Moore, Tim (LB), Michigan State 1989 Morgan, Tim (P), San Jose State 2001 Morton, John (WR), Western Michigan 1993 Mossey, Bororse (CB), Edinboro 1998 Nesley, Denorse (CB), Edinboro 1998 Nelson, Jim (LB), Virginia 1995 Nelson, Jim (LB), Penn State 1998 Newman, Adam (TE), Boston College 2000 Newton, Cecil (C/G), Tennessee State 2011 Nixon, James (CB), California (Pa.) 2012 Nnabuife, Alvin (S), Southern Methodist 2006 Noa, Kaulana (G), Hawaii 2003 Obiozor, Cyril (LB), Texas A&M 2009 Owens, Buster (CB), Georgia 1996 Palmer, Pat (WR), Northwestern (La.) State 1998 Parkman, Corey (WR), Ball State 2002 Patrick, Chris (G), Nebraska 2007 Paxson, Scott (DT), Penn State 2006 Pearson, Pepe (RB), Ohio State 1998 Pizzotti, Chris (QB), Harvard 2007 Porter, Joe (CB), Rutgers 2007-08	Tyler, Marc (RB), Southern California 2012 Van Roten, Greg (G), Pennsylvania 2012 Vanderlin, Drew (DE), Michigan Tech 2012 Vermiglio, Jake (G), North Carolina State 2011 Vines, Scottie (WR), Wyoming 2003 Wachholtz, Kyle (QB/TE), Southern California 1996-97 Walker, Johnny (WR), Texas 1991 Warner, Josh (G), Brockport State 2002 Washburn, Cliff (T), The Citadel 2007 Wells, Scott (C), Tennessee 2004 West, Chastin (WR), Fresno State 2010-11 White, Corey (FB), Alabama-Birmingham 2007 White, Mitch (T), Oregon State 2002 Williams, Gerald (WR), Oklahoma 1992-200 Williams, Gerald (WR), Wake Forest 1994 Williams, Johnny (LB), Kentucky 2010 Williams, Patrick (WR), Colorado 2009 Williams, Walter (RB), Grambling State 2004 Williams, Wendell (S), Louisiana-Lafayette 2004 Wilson, Ray (S), New Mexico 1994 Wilson, Jerron (CB), Louisiana Tech 2005
Moore, Jason (CBKS), San Diego State 2000 Moore, Tim (LB), Michigan State 1989 Morgan, Tim (P), San Jose State 2001 Morton, John (WR), Western Michigan 1993 Mossey, Denorse (CB), Edinboro 1998 Nesley, Denorse (CB), Edinboro 1998 Neal, Randy (LB), Virginia 1995 Nelson, Jim (LB), Penn State 1998 Newman, Adam (TE), Boston College 2000 Newton, Cecil (C/G), Tennessee State 2011 Nixon, James (CB), California (Pa.) 2012 Nnabuife, Alvin (S), Southern Methodist 2006 Noa, Kaulana (G), Hawaii 2003 Obiozor, Cyril (LB), Texas A&M 2009 Owens, Buster (CB), Georgia 1996 Palmer, Pat (WR), Northwestern (La.) State 1998 Parchman, Corey (WR), Ball State 2002 Patrick, Chris (G), Nebraska 2007 Paxson, Scott (DT), Penn State 2006 Pearson, Pepe (RB), Ohio State 1998 Pizzotti, Chris (QB), Harvard 2009 Porter, Joe (CB), Rutgers 2007-08 Powell, Chaz (S), Penn State	Tyler, Marc (RB), Southern California 2012 Van Roten, Greg (G), Pennsylvania 2012 Vanderin, Drew (DE), Michigan Tech 2012 Vermiglio, Jake (G), North Carolina State 2011 Vines, Scottie (WR), Wyoming 2003 Wachholtz, Kyle (QB/TE), Southern California 1996-97 Walker, Johnny (WR), Texas 1991 Warner, Josh (G), Brockport State 2002 Washburn, Cliff (T), The Citadel 2007 West, Chastin (WR), Fresno State 2010-11 White, Corey (FB), Alabama-Birmingham 2007 White, Mitch (T), Oregon State 2002 White, Reggie (RB), Oklahoma State 2002 Williams, Gerald (WR), Oklahoma 1999-2000 Williams, Jay (DE), Wake Forest 1994 Williams, Patrick (WR), Colorado 2009 Williams, Watter (RB), Grambling State 2004 Williams, Wendell (S), Louisiana Tech 2006 Williams, Wendell (S), Louisiana Tech 2005 Wood, Joe (K), Air Force 1995
Moore, Jason (CB/S), San Diego State 2000 Moore, Tim (LB), Michigan State 1989 Morgan, Tim (P), San Jose State 2001 Morton, John (WR), Western Michigan 1993 Moses, J.J. (WR/KR), Iowa State 2001-02 Mosley, Denorse (CB), Edinboro 1998 Neal, Randy (LB), Virginia 1995 Nelson, Jim (LB), Penn State 1998 Newman, Adam (TE), Boston College 2000 Newton, Cecil (C/G), Tennessee State 2011 Nixon, James (CB), California (Pa.) 2012 Nnabuife, Alvin (S), Southern Methodist 2006 Noa, Kaulana (G), Hawaii 2003 Obiozor, Cyril (LB), Texas A&M 2009 Owens, Buster (CB), Georgia 1996 Palmer, Pat (WR), Northwestern (La.) State 1998 Parchman, Corey (WR), Ball State 2002 Patrick, Chris (G), Nebraska 2007 Paxson, Scott (DT), Penn State 2006 Pearson, Pepe (RB), Ohio State 1998 Pizzotti, Chris (GB), Harvard 2009 Porter, Joe (CB), Rutgers 2007-08 Powell, Chaz (S), Penn State <td>Tyler, Marc (RB), Southern California 2012 Van Roten, Greg (G), Pennsylvania 2012 Vanderlin, Drew (DE), Michigan Tech 2012 Vermiglio, Jake (G), North Carolina State 2011 Vines, Scottie (WR), Wyoming 2003 Wachholtz, Kyle (QB/TE), Southern California 1996-97 Walker, Johnny (WR), Texas 1991 Warner, Josh (G), Brockport State 2002 Washburn, Cliff (T), The Citadel 2007 Wells, Scott (C), Tennessee 2004 West, Chastin (WR), Fresno State 2010-11 White, Corey (FB), Alabama-Birmingham 2007 White, Mitch (T), Oregon State 2002 Williams, Gerald (WR), Oklahoma 1992-200 Williams, Gerald (WR), Wake Forest 1994 Williams, Johnny (LB), Kentucky 2010 Williams, Patrick (WR), Colorado 2009 Williams, Walter (RB), Grambling State 2004 Williams, Wendell (S), Louisiana-Lafayette 2004 Wilson, Ray (S), New Mexico 1994 Wilson, Jerron (CB), Louisiana Tech 2005</td>	Tyler, Marc (RB), Southern California 2012 Van Roten, Greg (G), Pennsylvania 2012 Vanderlin, Drew (DE), Michigan Tech 2012 Vermiglio, Jake (G), North Carolina State 2011 Vines, Scottie (WR), Wyoming 2003 Wachholtz, Kyle (QB/TE), Southern California 1996-97 Walker, Johnny (WR), Texas 1991 Warner, Josh (G), Brockport State 2002 Washburn, Cliff (T), The Citadel 2007 Wells, Scott (C), Tennessee 2004 West, Chastin (WR), Fresno State 2010-11 White, Corey (FB), Alabama-Birmingham 2007 White, Mitch (T), Oregon State 2002 Williams, Gerald (WR), Oklahoma 1992-200 Williams, Gerald (WR), Wake Forest 1994 Williams, Johnny (LB), Kentucky 2010 Williams, Patrick (WR), Colorado 2009 Williams, Walter (RB), Grambling State 2004 Williams, Wendell (S), Louisiana-Lafayette 2004 Wilson, Ray (S), New Mexico 1994 Wilson, Jerron (CB), Louisiana Tech 2005
Moore, Jason (CB/S), San Diego State 2000 Moore, Tim (LB), Michigan State 1989 Morgan, Tim (P), San Jose State 2001 Morton, John (WR), Western Michigan 1993 Moses, J.J. (WR/KR), Iowa State 2001-02 Mosley, Denorse (CB), Edinboro 1998 Neal, Randy (LB), Virginia 1995 Nelson, Jim (LB), Penn State 1998 Newman, Adam (TE), Boston College 2000 Newton, Cecil (C/G), Tennessee State 2011 Nixon, James (CB), California (Pa.) 2012 Nnabuife, Alvin (S), Southern Methodist 2006 Noa, Kaulana (G), Hawaii 2003 Obiozor, Cyril (LB), Texas A&M 2009 Owens, Buster (CB), Georgia 1996 Palmer, Pat (WR), Northwestern (La.) State 1998 Parchman, Corey (WR), Ball State 2002 Patrick, Chris (G), Nebraska 2007 Paxson, Scott (DT), Penn State 2006 Pearson, Pepe (RB), Ohio State 1998 Pizzotti, Chris (GB), Harvard 2009 Porter, Joe (CB), Rutgers 2007-08 Powell, Chaz (S), Penn State <td>Tyler, Marc (RB), Southern California 2012 Van Roten, Greg (G), Pennsylvania 2012 Vanderin, Drew (DE), Michigan Tech 2012 Vermiglio, Jake (G), North Carolina State 2011 Vines, Scottie (WR), Wyoming 2003 Wachholtz, Kyle (QB/TE), Southern California 1996-97 Walker, Johnny (WR), Texas 1991 Warner, Josh (G), Brockport State 2002 Washburn, Cliff (T), The Citadel 2007 West, Chastin (WR), Fresno State 2010-11 White, Corey (FB), Alabama-Birmingham 2007 White, Mitch (T), Oregon State 2002 White, Reggie (RB), Oklahoma State 2002 Williams, Gerald (WR), Oklahoma 1999-2000 Williams, Jay (DE), Wake Forest 1994 Williams, Patrick (WR), Colorado 2009 Williams, Watter (RB), Grambling State 2004 Williams, Wendell (S), Louisiana Tech 2006 Williams, Wendell (S), Louisiana Tech 2005 Wood, Joe (K), Air Force 1995</td>	Tyler, Marc (RB), Southern California 2012 Van Roten, Greg (G), Pennsylvania 2012 Vanderin, Drew (DE), Michigan Tech 2012 Vermiglio, Jake (G), North Carolina State 2011 Vines, Scottie (WR), Wyoming 2003 Wachholtz, Kyle (QB/TE), Southern California 1996-97 Walker, Johnny (WR), Texas 1991 Warner, Josh (G), Brockport State 2002 Washburn, Cliff (T), The Citadel 2007 West, Chastin (WR), Fresno State 2010-11 White, Corey (FB), Alabama-Birmingham 2007 White, Mitch (T), Oregon State 2002 White, Reggie (RB), Oklahoma State 2002 Williams, Gerald (WR), Oklahoma 1999-2000 Williams, Jay (DE), Wake Forest 1994 Williams, Patrick (WR), Colorado 2009 Williams, Watter (RB), Grambling State 2004 Williams, Wendell (S), Louisiana Tech 2006 Williams, Wendell (S), Louisiana Tech 2005 Wood, Joe (K), Air Force 1995
Moore, Jason (CB/S), San Diego State 2000 Moore, Tim (LB), Michigan State 1989 Morgan, Tim (P), San Jose State 2001 Morton, John (WR), Western Michigan 1993 Mossley, Denorse (CB), Edinboro 1998 Neal, Randy (LB), Virginia 1995 Nelson, Jim (LB), Penn State 1998 Newman, Adam (TE), Boston College 2000 Newton, Cecil (C/G), Tennessee State 2011 Nixon, James (CB), California (Pa.) 2012 Nnabuife, Alvin (S), Southern Methodist 2006 Noa, Kaulana (G), Hawaii 2003 Obiozor, Cyril (LB), Texas A&M 2009 Owens, Buster (CB), Georgia 1996 Palmer, Pat (WR), Northwestern (La.) State 1998 Parkrick, Chris (G), Nebraska 2007 Paxson, Scott (DT), Penn State 2006 Pearson, Pepe (RB), Ohio State 1998 Pizzotti, Chris (QB), Harvard 2009 Porter, Joe (CB), Rutgers 2007-08 Powell, Chaz (S), Penn State 2012 Purify, Bobby (RB), Colorado 2005 Randolph, Dane (T), Maryland	Tyler, Marc (RB), Southern California 2012 Van Roten, Greg (G), Pennsylvania 2012 Vanderlin, Drew (DE), Michigan Tech 2012 Vanderlin, Drew (DE), Michigan Tech 2011 Vines, Scottie (WR), Wyoming 2003 Wachholtz, Kyle (QB/TE), Southern California 1996-97 Walker, Johnny (WR), Texas 1991 Warner, Josh (G), Brockport State 2002 Washburn, Cliff (T), The Citadel 2007 Wells, Scott (C), Tennessee 2004 West, Chastin (WR), Fresno State 2007 White, Corey (FB), Alabama-Birmingham 2007 White, Reggie (RB), Oklahoma State 2002 Williams, Gerald (WR), WR), Fresno State 2002 Williams, Gerald (WR), Oklahoma. 1999-2000 Williams, Gerald (WR), Oklahoma. 199-2000 Williams, Jay (DE), Wake Forest 1994 Williams, Patrick (WR), Colorado 2009 Williams, Walter (RB), Grambling State 2004 Williams, Wendell (S), Louisiana-Lafayette 2004 Wilson, Ray (S), New Mexico 1994 Wishom, Jerron (CB), Louisiana Tech 2005
Moore, Jason (CB/S), San Diego State 2000 Moore, Tim (LB), Michigan State 1989 Morgan, Tim (P), San Jose State 2001 Morton, John (WR), Western Michigan 1993 Mosley, Denorse (CB), Edinboro 1998 Nesley, Denorse (CB), Edinboro 1998 Neal, Randy (LB), Virginia 1995 Nelson, Jim (LB), Penn State 1998 Newman, Adam (TE), Boston College 2000 Newton, Cecil (C/G), Tennessee State 2011 Nixon, James (CB), California (Pa.) 2012 Nnabuife, Alvin (S), Southern Methodist 2006 Noa, Kaulana (G), Hawaii 2003 Owens, Buster (CB), Georgia 1996 Palmer, Pat (WR), Northwestern (La.) State 1998 Parchman, Corey (WR), Ball State 2002 Patrick, Chris (G), Nebraska 2007 Paxson, Scott (DT), Penn State 2006 Pearson, Pepe (RB), Ohio State 1998 Pizzotti, Chris (QB), Harvard 2009 Porter, Joe (CB), Rutgers 2007-08 Powell, Chaz (S), Penn State 2012 Purify, Bobby (RB), Colorado	Tyler, Marc (RB), Southern California 2012 Van Roten, Greg (G), Pennsylvania 2012 Vanderlin, Drew (DE), Michigan Tech 2012 Vermiglio, Jake (G), North Carolina State 2011 Vines, Scottie (WR), Wyoming 2003 Wachholtz, Kyle (QB/TE), Southern California 1996-97 Walker, Johnny (WR), Texas 1991 Warner, Josh (G), Brockport State 2002 Washburn, Cliff (T), The Citadel 2007 Wels, Scott (C), Tennessee 2004 West, Chastin (WR), Fresno State 2010-11 White, Corey (FB), Alabama-Birmingham 2007 White, Mitch (T), Oregon State 2002 Williams, Gerald (WR), Oklahoma 1999-2000 Williams, Gerald (WR), Oklahoma 1999-2000 Williams, Jay (DE), Wake Forest 1994 Williams, Patrick (WR), Colorado 2009 Williams, Patrick (WR), Colorado 2009 Williams, Wendell (S), Louisiana Tech 2006 Williams, Wendell (S), Louisiana Tech 2004 Williams, Wendell (S), Louisiana Tech 2004 Williams, Wendell (S), Louisiana Tech 2004
Moore, Jason (CB/S), San Diego State 2000 Moore, Tim (LB), Michigan State 1989 Morgan, Tim (P), San Jose State 2001 Morton, John (WR), Western Michigan 1993 Moses, J.J. (WR/KR), Iowa State 2001-02 Mosley, Denorse (CB), Edinboro 1998 Neal, Randy (LB), Virginia 1995 Nelson, Jim (LB), Penn State 1998 Newman, Adam (TE), Boston College 2000 Newton, Cecil (C/G), Tennessee State 2011 Nixon, James (CB), California (Pa.) 2012 Nnabuife, Alvin (S), Southern Methodist 2006 Noa, Kaulana (G), Hawaii 2003 Obiozor, Cyril (LB), Texas A&M 2009 Owens, Buster (CB), Georgia 1996 Palmer, Pat (WR), Northwestern (La) State 1998 Parchman, Corey (WR), Ball State 2002 Patrick, Chris (G), Nebraska 2007 Paxson, Scott (DT), Penn State 2006 Pearson, Pepe (RB), Ohio State 1998 Pizzotti, Chris (GB), Harvard 2009 Powell, Chaz (S), Penn State 2012 Purify, Bobby (RB), Colorado <td>Tyler, Marc (RB), Southern California 2012 Van Roten, Greg (G), Pennsylvania 2012 Vanderlin, Drew (DE), Michigan Tech 2012 Vanderlin, Drew (DE), Michigan Tech 2011 Vermiglio, Jake (G), North Carolina State 2011 Vines, Scottie (WR), Wyoming 2003 Wachholtz, Kyle (QBFTE), Southern California 1996-97 Walker, Johnny (WR), Texas 1991 Warner, Josh (G), Brockport State 2002 Washburn, Cliff (T), The Citadel 2007 Wells, Scott (C), Tennessee 2004 West, Chastin (WR), Fresno State 2010-11 White, Cey (FB), Alabama-Birmingham 2007 White, Mitch (T), Oregon State 2002 White, Reggie (RB), Oklahoma State 2002 Williams, Jay (DE), Wake Forest 1994-2000 Williams, Johnny (LB), Kentucky 2010 Williams, Tarmon (CB), Louisiana Tech 2006 Williams, Swendell (S), Louisiana-Lafayette 2004 Williams, Wendell (S), Louisiana-Lafayette 2004 Wilson, Ray (S), New Mexico 1994 Wilson, Ray (S), New Mexico 1994 <</td>	Tyler, Marc (RB), Southern California 2012 Van Roten, Greg (G), Pennsylvania 2012 Vanderlin, Drew (DE), Michigan Tech 2012 Vanderlin, Drew (DE), Michigan Tech 2011 Vermiglio, Jake (G), North Carolina State 2011 Vines, Scottie (WR), Wyoming 2003 Wachholtz, Kyle (QBFTE), Southern California 1996-97 Walker, Johnny (WR), Texas 1991 Warner, Josh (G), Brockport State 2002 Washburn, Cliff (T), The Citadel 2007 Wells, Scott (C), Tennessee 2004 West, Chastin (WR), Fresno State 2010-11 White, Cey (FB), Alabama-Birmingham 2007 White, Mitch (T), Oregon State 2002 White, Reggie (RB), Oklahoma State 2002 Williams, Jay (DE), Wake Forest 1994-2000 Williams, Johnny (LB), Kentucky 2010 Williams, Tarmon (CB), Louisiana Tech 2006 Williams, Swendell (S), Louisiana-Lafayette 2004 Williams, Wendell (S), Louisiana-Lafayette 2004 Wilson, Ray (S), New Mexico 1994 Wilson, Ray (S), New Mexico 1994 <
Moore, Jason (CB/S), San Diego State 2000 Moore, Tim (LB), Michigan State 1989 Morgan, Tim (P), San Jose State 2001 Morton, John (WR), Western Michigan 1993 Moses, J.J. (WR/KR), Iowa State 2001-02 Mosley, Denorse (CB), Edinboro 1998 Neal, Randy (LB), Virginia 1995 Nelson, Jim (LB), Penn State 1998 Newman, Adam (TE), Boston College 2000 Newton, Cecil (C/G), Tennessee State 2011 Nixon, James (CB), California (Pa.) 2012 Nnabuife, Alvin (S), Southern Methodist 2006 Noa, Kaulana (G), Hawaii 2003 Obiozor, Cyril (LB), Texas A&M 2009 Owens, Buster (CB), Georgia 1996 Palmer, Pat (WR), Northwestern (La.) State 1998 Parkrick, Chris (G), Nebraska 2007 Paxson, Scott (DT), Penn State 2006 Pearson, Pepe (RB), Ohio State 1998 Pizzotti, Chris (OB), Harvard 2009 Porter, Joe (CB), Rutgers 2007-08 Powell, Chaz (S), Penn State 2012 Purify, Bobby (RB), Colorado	Tyler, Marc (RB), Southern California 2012 Van Roten, Greg (G), Pennsylvania 2012 Vanderlin, Drew (DE), Michigan Tech 2012 Vanderlin, Drew (DE), Michigan Tech 2011 Vines, Scottie (WR), Wyoming 2003 Wachholtz, Kyle (QB/TE), Southern California 1996-97 Walker, Johnny (WR), Texas 1991 Warner, Josh (G), Brockport State 2002 Washburn, Cliff (T), The Citadel 2007 Wells, Scott (C), Tennessee 2004 West, Chastin (WR), Fresno State 2010-11 White, Corey (FB), Alabama-Birmingham 2007 White, Reggie (RB), Oklahoma State 2002 Williams, Gerald (WR), WR), Oklahoma 1999-2000 Williams, Jay (DE), Wake Forest 1994 Williams, Tramon (CB), Louisiana Tech 2006 Williams, Walter (RB), Grambling State 2004 Williams, Wendell (S), Louisiana-Lafayette 2004 Wison, Ray (S), New Mexico 1994 Wishom, Jerron (CB), Louisiana Tech 2005 Woodfin, Zac (LB), Alabama-Birmingham 2005 Woodfin, Zac (LB), Alabama-Birmingham 200
Moore, Jason (CB/S), San Diego State 2000 Moore, Tim (LB), Michigan State 1989 Morgan, Tim (P), San Jose State 2001 Morton, John (WR), Western Michigan 1993 Moses, J.J. (WR/KR), Iowa State 2001-02 Mosley, Denorse (CB), Edinboro 1998 Neal, Randy (LB), Virginia 1995 Nelson, Jim (LB), Penn State 1998 Newman, Adam (TE), Boston College 2000 Newton, Cecil (C/G), Tennessee State 2011 Nixon, James (CB), California (Pa.) 2012 Nnabuife, Alvin (S), Southern Methodist 2006 Noa, Kaulana (G), Hawaii 2003 Obiozor, Cyril (LB), Texas A&M 2009 Owens, Buster (CB), Georgia 1996 Palmer, Pat (WR), Northwestern (La) State 1998 Parchman, Corey (WR), Ball State 2002 Patrick, Chris (G), Nebraska 2007 Paxson, Scott (DT), Penn State 2006 Pearson, Pepe (RB), Ohio State 1998 Pizzotti, Chris (GB), Harvard 2009 Powell, Chaz (S), Penn State 2012 Purify, Bobby (RB), Colorado <td>Tyler, Marc (RB), Southern California 2012 Van Roten, Greg (G), Pennsylvania 2012 Vanderlin, Drew (DE), Michigan Tech 2012 Vanderlin, Drew (DE), Michigan Tech 2011 Vermiglio, Jake (G), North Carolina State 2011 Vines, Scottie (WR), Wyoming 2003 Wachholtz, Kyle (QBFTE), Southern California 1996-97 Walker, Johnny (WR), Texas 1991 Warner, Josh (G), Brockport State 2002 Washburn, Cliff (T), The Citadel 2007 Wells, Scott (C), Tennessee 2004 West, Chastin (WR), Fresno State 2010-11 White, Cey (FB), Alabama-Birmingham 2007 White, Mitch (T), Oregon State 2002 White, Reggie (RB), Oklahoma State 2002 Williams, Jay (DE), Wake Forest 1994-2000 Williams, Johnny (LB), Kentucky 2010 Williams, Tarmon (CB), Louisiana Tech 2006 Williams, Swendell (S), Louisiana-Lafayette 2004 Williams, Wendell (S), Louisiana-Lafayette 2004 Wilson, Ray (S), New Mexico 1994 Wilson, Ray (S), New Mexico 1994 <</td>	Tyler, Marc (RB), Southern California 2012 Van Roten, Greg (G), Pennsylvania 2012 Vanderlin, Drew (DE), Michigan Tech 2012 Vanderlin, Drew (DE), Michigan Tech 2011 Vermiglio, Jake (G), North Carolina State 2011 Vines, Scottie (WR), Wyoming 2003 Wachholtz, Kyle (QBFTE), Southern California 1996-97 Walker, Johnny (WR), Texas 1991 Warner, Josh (G), Brockport State 2002 Washburn, Cliff (T), The Citadel 2007 Wells, Scott (C), Tennessee 2004 West, Chastin (WR), Fresno State 2010-11 White, Cey (FB), Alabama-Birmingham 2007 White, Mitch (T), Oregon State 2002 White, Reggie (RB), Oklahoma State 2002 Williams, Jay (DE), Wake Forest 1994-2000 Williams, Johnny (LB), Kentucky 2010 Williams, Tarmon (CB), Louisiana Tech 2006 Williams, Swendell (S), Louisiana-Lafayette 2004 Williams, Wendell (S), Louisiana-Lafayette 2004 Wilson, Ray (S), New Mexico 1994 Wilson, Ray (S), New Mexico 1994 <

FIRST DEVELOPMENTAL SQUAD, SEPTEMBER 1989

FB George Cooper	Ohio State
SS Stan Shiver	Florida State
	Michigan State
DE Mark Hall	Southwestern Louisiana





HALLOWED GROUND

One of the National Football League's most revered stadiums, Lambeau Field this year is hosting its 57th season

A year-round destination venue to be enjoyed by Packers fans in a variety of ways on a daily basis, it underwent a dramatic facelift from 2000-03 that added a host of new amenities and attractions, carrying the glorious tradition and history of the Packers forward in the "like-new" Lambeau Field.

Building upon that success, the venerable stadium currently is in the midst of a five-year expansion and renovation (2011-2015) that will see the debut of the New South End in 2013, a new section which closes the south

end-zone structure and features approximately 7,000 new seats, including new premium seating, sponsor and partner areas.

Featuring the only true "retro" look in the entire league. Lambeau Field through the redevelopment and recent expansion has maintained its heart - the original seating bowl. The same hallowed ground where many of the NFL's greatest moments have transpired continues to exist, a setting in which current players will create incredible memories in

What was once just a football sta-dium that fans could use only 10 days during

the season is now a Packers cultural center that can be enjoyed throughout the year. Within the five-story Lambeau Field Atrium, located on the stadium's east side, is the 25,000-square-foot Packers Hall of Fame, corporate meeting and event facilities for up to 25 to 1,200 people, five different dining options highlighted by a one-of-a-kind brew pub (Curly's Pub) with interactive areas, and a larger Packers Pro Shop (see pages 585-588 for a full listing of the Atrium dining, entertainment and retail options).

future years.

Just outside the Atrium in the Robert E. Harlan Plaza, named in honor of the former team CEO (1989-2007), are bronze statues of team founder Curly Lambeau and legendary coach Vince Lombardi. Sculpted by Julie Rotblatt-Amrany (Lombardi) and Omri Amrany (Lambeau) of Fine Art Studio of Rotblatt-Amrany in Highland Park, III., at a cost of more than \$400,000, each statue is 14 feet tall and sits atop three feet of steps and a four-foot base. Nearby the statues are several park benches - making the plaza area a great place to sit and soak up the majesty of Lambeau Field.

On gamedays, fans benefit from many of the same 21st-century amenities typically found in the shiny but sterile, newer facilities that have sprouted up across the country in recent years - everything from wider concourses (including a new, upper concourse), to enhanced concession areas, to modernized and increased restroom facilities (particularly for female fans), to a club level for suite and club seat patrons.

The 2003 redevelopment, a \$295 million project, was

completed on time - and on budget - with the Packers remaining in Green Bay to play all of their games throughout the 32-month process. Put into motion by a county-wide referendum that approved a half-cent sales tax increase on Sept. 12, 2000, the project was financed jointly by the city of Green Bay, county taxpayers, the Packers and the NFL.

The Packers' football facilities – a vital element in attracting players in today's ultra-competitive NFL - also were enhanced greatly by the stadium's redevelopment, debut-ing in time for the 2002 season. The centerpiece of these quarters is a breathtaking, 64-by-120-foot, football-shaped

locker room with 64 stately wooden lockers.

Another 25 lockers can be found in an adjoining, auxiliary locker room, to be utilized during training camp.

The football facilities also feature a much larger training room with all of the latest therapy pools, as well as a permanent X-ray machine, a weight room, individual position ing rooms with theatre-style seating, a 150-plus-seat team auditorium, a basketball court with a parquet wood floor, a racquetball court and a players' lounge. New and updated football facilities are on the way with the current Atrium renovation, including condi-

rich tradition and history at

Lambeau Field, then-GM/ Head Coach Mike Sherman

requested three slabs of con-

crete from the team's former

field tunnel at the north end

by many of the greatest play-

ers in club history - to be

moved to the new tunnel in

the southeast corner; the

players began using it during

the 2002 season. A nearby

plague recognizes the pres-

ence of the concrete from the

In July 2002, all of the

team's administrative and

football-operations offices

also relocated to within the

Lambeau Field Atrium on the

through the redevelopment project include a modern

system of field lights that is

more than eight times bright-

er than the previous stadium

lights, and a new visiting-

team locker room. Also, a

larger, more comfortable and

Other benefits realized

stadium's east side.

old tunnel.

which were walked over

tioning and walk-through areas, as well as a

new team dining room. Not forgetting the Packers'

1957

LAMBEAU AT A GLANCE

- Dedicated: Sept. 29, 1957, Green Bay 21, Chicago Bears 17.
- Capacity: 80,750 (present) 73,094 in 2003

SINCE

65,290 to 66,110 in 2002

- 60.890 in 2001 32,500 in 1957 (original seating)
- Original name: "City Stadium" (new City Stadium)
- Original Cost: \$960,000 (paid off in 1978)
- Renamed: Rededicated as Lambeau Field Sept. 11, 1965, following death of Curly Lambeau the previous June.
- Owner: City of Green Bay and Green Bay/Brown County Professional Football Stadium District (operated/maintained by the team).
- Field: Installed in 2007, the top level of the field system is 12 inches of root-zone sand and Kentucky bluegrass turf. DD GrassMaster synthetic fibers are stitched into the surface, providing strength and stability to the field. Fibers extend approximately seven inches below the surface, are exposed approximately one inch above the surface and are spaced every three-quarters of an inch. Approximately 20 million individual stitches make up the process.
- Heating system: Installed in 2007 and contains more than 30 miles of radiant heating pipe, which can maintain a root-zone temperature of 55-plus degrees to keep the ground from freezing during the season's latter months. First system was put in by Vince Lombardi for 1967 season (failed during Ice Bowl).
- Location: 1265 Lombardi Ave., southwest Green Bay
- NFL Championship Games: Three (1961, 1965 and 1967).
- Packers' all-time record, Lambeau Field:

194-108-4 (.641) Regular Season: Postseason:

Overall:

"The Lee Remmel Press Box" in honor of the former newspaper sportswriter, Packers public relations director and team historian. Remmel retired in 2007 after more than 60 years of close association with the organization.

The current expansion and renovation of Lambeau Field and the Atrium, a \$286.5 million project, began in 2011 with the installation of a distributed-audio system that delivers sound more consistently and evenly throughout the sta-



PREMIUM SEATING

dium bowl. The 2012 season featured new high-definition video boards in the end zones with displays four times larger than the old versions, as well as a new Bellin Health Gate on the north end of the stadium with an accompanying North Loft, a popular rooftop viewing platform located just beneath the scoreboard. The aforementioned new seating section opening this season in the south end zone will be served by the new Shopko Gate with escalators and elevators to service the five levels of seating. The multiple sections feature amenities not previously available in Lambeau Field, from viewing platforms in the general seating areas for watching the action on the field, to indoor-outdoor suite configurations and inclusive meal arrangements in the premium and partner areas. The next two years will see work continue on the Atrium with a larger Oneida Nation Gate with plaza (2013), a new east-side entry gate (2014), and a new Packers Pro Shop, Hall of Fame and restaurant (2015), all designed to improve the fan's experience.

Opened in 1957, Lambeau Field had seen numerous smaller-scale changes through the years, including seven prior seating expansions and the addition of suites. But, as new stadiums arose throughout the NFL in the 1990s, Lambeau Field became outdated. As a publicly owned team, the Packers must generate a significant amount of income from their home to remain competitive. Challenges with capacity, as well as the need for updated suites plus more club seats, restrooms and concessions, made redevelopment a necessity.

Faced with these challenges, the organization went to work in October 1999, assembling a plan to protect 80 years of Packers history and ensure the club's continued viability. After several feasibility studies and overwhelming support for renovation, as opposed to building a new stadium, the redevelopment plan was determined as the proper course of action. Unveiled in January 2000, the plan ultimately won voter approval that September with the hard work of people committed to preserving Green Bay's unique franchise.

LAMBEAU FIELD UPGRADES

- Increase in stadium capacity to 80,750 in 2013.
- Increase in stadium capacity from 60,890 in 2001 to 73.094 in 2003.
- The Packers are making available 4,000 tickets per game to Brown County residents 18 and over who do not hold season tickets; the program began in 2003.
- The team has been able to further reduce its seasonticket waiting list, which contains approximately 100,000 people; roughly 8,600 names have come off
- 168 state-of-the-art private suites featuring increased square footage and high-end custom finishes.
- Club seating increased from 1,920 indoor seats to approximately 3,000 indoor and 3,000 outdoor seats.
- An exclusive club level can be accessed by suite and club seat holders on game day. Available to the general public during the year for functions.
- 20 new Terrace Suites in New South End feature 12 seats and indoor and outdoor areas.
- New Champions Club features 160 seats high above in the New South End.
- Concession points of sale doubled (to almost 300).
- Dramatic increase in women's restroom facilities (180 to 646); men's restrooms increased from 436 to 798.
- Disabled seating increased from 56 to 876.
- An upper concourse was added and existing concourses were widened.
 - Two new gates (Bellin Health and Shopko) to better serve fans

"Our fans overwhelmingly asked us to save Lambeau Field," then-President and CEO Bob Harlan said. "This plan accomplishes that while giving the Packers an economic base to build for the future in Green Bay. We want this to be the No. 1 destination in Wisconsin. We're going to build



2000-03 REDEVELOPMENT FINANCING

Mary Jo Walicki/Milwaukee Journal Sentinel

- Referendum passed by Brown County voters Sept. 12, 2000.
- \$160 million in bonds from half-cent sales tax in Brown County
- \$9.1 million for stadium infrastructure improvements from the state of Wisconsin

■ \$125.9 million from the Packers, the city of Green Bay and the NFL...One-time seat-user fee (\$1,400 for seven-game "Green Package" ticket holders, \$600 for three-game "Gold Package" ticket holders) in 2001...Proceeds contributed from the 1997-98 stock sale and an NFL loan...Additionally, the club pledged to cover any project cost overruns in consideration of its authority to direct the design of the building and stadium construction.

a stadium that the rest of the National Football League wished it had."

Included in the 2003 redevelopment were more than 11,600 additional seats, including roughly 6,600 more bowl seats, which increased Lambeau's capacity to 73,094 at the time. More than 4,000 of the seats were available for use during the 2002 season with construction ongoing.

The block of additional seats in 2003 helped the Packers remove roughly 3,600 names from their season-ticket waiting list — which at the start of the 2013 season had approximately 100,000 names on it — between both ticket packages. The 7,000 new seats in 2013 helped the Packers remove another 5,000 names from the list. Additionally, Brown County residents without season tickets have a chance to purchase 4,000 new bowl tickets on a game-by-game basis; in 2013, 10,000 residents were randomly selected from a list and were able to purchase four tickets. Disabled-accessible seats also increased dramatically through both projects, rising from 56 to 756 in 2003, and to 876 currently.

The main concourse – previously so narrow in some places that it had become a safety problem – also was expanded significantly in 2002. And a new, upper concourse – complete with concession stands and restrooms – which increases the ease with which fans can move through the facility, fully debuted in 2003 with the project's completion after partial use in 2002.

Concession stands and restrooms were greatly expanded as well. Concession points of sale increased to 281 on the main and upper concourses alone, up from 186. A new concession-sales system was installed in 2012, further reducing the time fans are out of their seats, and the 2013 expansion added another 30 points of sale. The 2003 project increased the availability of women's restrooms from 180 to 556, and men's from 436 to 708. The recent expansion increased the number to 646 and 798, respectively.

The centerpiece of the redeveloped stadium is the Lambeau Field Atrium, a 366,000-square-foot, five-plusstory structure on the east side. MillerCoors, through a sponsorship deal that extends through the 2022 NFL season, is a partner with the Packers in the Atrium and is the sponsor of the area's main entrance gate. Welcoming fans is

LONGEST	CONTINUIOUS	I V OCCUDIED	NFL STADIUMS

Years	Current Name	<u>Tenant</u>	First NFL Game
57	Lambeau Field	Green Bay Packers	1957
47	Qualcomm Stadium	San Diego Charger	s 1967
43	Candlestick Park	San Francisco 49ers	1971
42	Arrowhead Stadium	Kansas City Chiefs	1972
41	Ralph Wilson Stadium	Buffalo Bills	1973
39	Mercedes-Benz Super.*	New Orleans Saints	1975
32	HHH Metrodome	Minnesota Vikings	1982
27	Sun Life Stadium	Miami Dolphins	1987
22	Georgia Dome	Atlanta Falcons	1992
19	EverBank Field	Jacksonville Jaguar	s 1995
	Edward Jones Dome	St. Louis Rams	1995
- 16	OakAlameda Cty. Col.	Oakland Raiders	1995
18	Bank of America Stadium	Carolina Panthers	1996
17	FedExField	Washington Redskir	is 1997
16	M&T Bank Stadium	Baltimore Ravens	1998
	Raymond James Stadium	Tampa Bay Buccanee	ers 1998
15	FirstEnergy Stadium	Cleveland Browns	1999
	LP Field	Tennessee Titans	1999
14	Paul Brown Stadium	Cincinnati Bengals	2000
13	Heinz Field	Pittsburgh Steelers	2001
	Sports Authority Field	Denver Broncos	2001
12	Ford Field	Detroit Lions	2002
	Gillette Stadium	New England Patrio	
-	Reliant Stadium	Houston Texans	2002
	CenturyLink Field	Seattle Seahawks	2002
11	Lincoln Financial Field	Philadelphia Eagles	
	Soldier Field (new)	Chicago Bears	2003
8	Univ. of Phoenix S.	Arizona Cardinals	2006
6	Lucas Oil Stadium	Indianapolis Colts	2008
5	Cowboys Stadium	Dallas Cowboys	2009
4	MetLife Stadium	N.Y. Giants/N.Y. Jet	s 2010
*New C	Orleans Saints played only pre	season games at Superdo	ome in 2005

a glass wall, facing Lombardi Avenue, measuring more than 180 feet long and 80 feet high.

The Lambeau Field Atrium, with its many attractions, creates an "entertainment district" at the legendary stadium, a concept pioneered at venues like Camden Yards in Baltimore and Progressive Field in Cleveland.



2011-15 EXPANSION AND RENOVATION PROJECT FINANCING

- Total cost: \$286.5 million for two phases; no funding from public tax money.
- The first phase, including the south end-zone expansion, sound and video upgrades, cost \$146 million and was funded by the Packers (564 million from the organization's fifth stock sale), an NFL loan (\$61 million) and a contribution from the stadium district (\$21 million).
- The second phase, including the Atrium renovations, will cost \$140.5 million and be funded by the Packers (\$85.5 million through traditional financing) and an NFL loan (\$55 million).



Chicago Cubs

Green Bay Packers

Los Angeles Angels

San Diego Chargers

New York Rangers

Los Angeles Dodgers

Revenue generated from the Packers Pro Shop, Packers Hall of Fame, Curly's Pub, the Atrium eateries. the Legends Club and special events is essential to the Packers' long-term survival. In just the first

year, with only the new Pro Shop open and several gate sponsorships sold, the Packers' NFL revenue ranking for the fiscal year 2002-03 jumped to 10th, up from 20th the prior year. The strong financial performance continued during the ensuing fiscal years as all elements of the redeveloped stadium came online; the club's NFL revenue ranking has continued to be in the second quartile, allowing the team to continue delivering on its promise to the community and its fans - turning profitability into the preservation of the franchise and the stadium. The redevelopment's economic impact on the area has been positive as well; roughly 60 percent of the Packers' special events department's bookings come from outside Brown County, bringing in additional business to the Green Bay area. The Atrium already has events booked out to 2019.

57

52

48

47

46

Wrigley Field

Lambeau Field

Dodger Stadium

Qualcomm Stadium

Madison Sq. Garden New York Knicks &

Angel Stadium

Large-scale stadium events have included the "Frozen Tundra Hockey Classic" in February 2006, a Wisconsin Badgers-Ohio State Buckeyes matchup that drew 40,890 fans, the fourth-largest hockey crowd at the time. In June 2011, a Kenny Chesney concert attracted more than 45,000 music lovers to the stadium. The two events brought in \$3 million and \$5 million, respectively, to the local economy.

On the community front, the Atrium has regularly hosted events. "Spooktacular Fun," a Halloween event that features interactive and entertaining activities including the "Haunted Concourse," music, magic, miming, clowns and jugglers, takes place in October. In November, the Packers serve a Thanksgiving meal to more than 800 people. March sees the Atrium welcome "Project LEAP!" (Lambeau's Exercise and Activity Playground) - a day focused on getting kids out of the house to enjoy non-strenuous physical activity. More than 15,000 residents enjoy the Atrium during these days.

The 2003 project's voter-approved financing came in the form of a half-cent sales tax in Brown County – where the Packers make their estimated \$282 million annual economic impact - that supported more than \$160 million in bonding. The state of Wisconsin approved funding of an additional \$9.1 million for stadium-infrastructure improvements. The Packers, the city and the NFL contributed \$125.9 million from a one-time seat user fee (\$1,400 for seven-game "Green Package" ticket holders, \$600 for three-game "Gold

Package" ticket holders, in 2001). proceeds from the 1997-98 stock sale and an NFL loan. And, the club pledged to cover any project cost overruns in consideration of its authority to direct the design of the building and sta-

dium construction. Packers' contribution to the project ranked as the fifth highest in NFL history at the time. Tommy Thompson, Wisconsin governor at the time, signed

1914

1957

1962

1966

1967

1968

2001-03: The \$295 million project added 12,032 seats, pushing capacity to 73,094.

2013: The \$146 million New South End expansion added approximately 7,000 seats to put present capacity at 80,750.

into law enabling legislation May 13, 2000, in a ceremony held on the playing field. Later, on Jan. 3, 2001, the Green Bay/Brown County Professional Stadium District Board approved a new Lambeau Field lease agreement between the district, the Packers and the city of Green Bay; the lease's primary term runs for 30 years after the opening of the redeveloped stadium in 2003. A groundbreaking ceremony, involving then-Governor Scott McCallum, area dignitaries and Packers officials and players, subsequently was held on May 19, 2001.

The current, two-phase project has a total cost of \$286.5 million, with no funding coming from public tax money. The first phase, including the south end-zone expansion, sound and video upgrades, cost \$146 million and was funded by the Packers (\$64 million from the organization's fifth stock sale), an NFL loan (\$61 million) and a contribution from the stadium district (\$21 million). The stadium district's user fee for the 2013 season was set at \$2,100 for the "Green Package," and \$900 for the "Gold Package." The second phase, including the Atrium renovations, will cost \$140.5 million and be funded by the Packers (\$85.5 million through

LAMBEAU EXPANSIONS

Bowl Structure

- 1961: Added 6,519 seats to 38,669.
- 1963: Added 3,658 seats to 42,327.
- 1965: Added 8,525 seats to 50,852
- 1970: Added 5,411 seats to 56,263 (top right, in mid-1974 - fully enclosing stadium bowl).

Suites/Club Seats

- 1985: Original 72 suites added 663 seats, increased capacity to 56,926.
- 1990: Team spent \$8.263 million to erect 36 new suites and 1,920 club seats in south end zone; construction added 2 617 total seats and capacity increased to 59,543.
- 1995: Packers spent \$4.7 million to enclose north end zone with 90 more suites; added 1,347 to increase capacity to 60,890.

-AMBEAU FIELD







traditional financing) and an NFL loan (\$55 million).

The NFL's longest-tenured venue, Lambeau easily ranks as one of the most recognized and envied locales in all of sports, a fact recognized in 1999 when Sports Illustrated named it the eighth-best facility in the world to watch sports - and the lone NFL stadium to make the magazine's "Top 20" list. Additionally, Sl.com in 2007 and 2008 rated Lambeau Field as the No. 1 stadium experience in the NFL as did ESPN The Magazine in 2009 and 2011-12.

Even with the recent changes, Lambeau maintains its nostalgic and intimate feel with totally unobstructed sightlines. Permeated by history, tradition and mystique, the view from inside can be awe-inspiring.

Dedicated as City Stadium Sept. 29, 1957 - a day that saw Green Bay topple the hated Chicago Bears, 21-17 ceremonies included Vice President

Richard Nixon and NFL Commissioner Bert Bell. In 1965, the facility was renamed Lambeau Field following the death of E.L. "Curly" Lambeau, the Packers' founder and first coach.

Originally built at a cost of \$960,000, an amount shared equally by the Packers Corporation and the city of Green Bay, the facility was financed by way of a bond issue that received 2-to-1 voter approval in a municipal referendum conducted April 3, 1956.

Located in southwest Green Bay, surrounded on three sides by the village of Ashwaubenon, Lambeau Field originally was built on farmland, purchased for \$73,305. The stadium's original architect, Somerville Inc., favored the current site because it was sloped, making it perfect

Lambeau Field, now in its 57th NFL season, is the longest continuously occupied stadium in the league - 10 years

ORIGINAL CONSTRUCTION

- Proposal: The Packers' Fred Leicht, who supervised the 1925 construction of City Stadium, submitted a proposal for a new, 32,000-seat facility in May 1955
- Referendum: Passed April 3, 1956 (11,575 to 4,893), while community leaders continued debate over a site.
- Site: In late April 1956, the Packers hired an engineering company to study proposed locations. The company in July 1956 recommended the corner of Highland (now Lombardi) Avenue and Ridge Road.
- Land: City Council purchased farmland owned by Victor and Florence Vannieuwenhoven in August 1956 for \$73,305.
- Contract: Awarded early in 1957, with groundbreaking as soon as weather permitted.
- Time: No longer than nine months, in time for '57 opener.
 - Cost: \$960,000 in municipal bonds; the Packers Corporation paid \$634,700 in interest and principal.

more than the next-closest venue, Qualcomm Stadium in San Diego at 47 years. In pro sports as a whole, only the Boston Red Sox at Fenway Park (102 seasons) and the Chicago Cubs at Wrigley Field (100 seasons) have longer active homefield tenures.

August 1957

Prior to the 2003 redevelopment seven seating additions - all paid for by the Green Bay Packers Inc. increased Lambeau's capacity from its original 32,150 to 38,669 in 1961, to 42,327 in 1963, to 50,852 in 1965 and to 56,263 in 1970. Construction of 72 initial suites in 1985 moved capac-

ity to 56,926, and a 1990 addition of 36 boxes and 1,920 theatre-style club seats changed the number to 59,543. The seventh seating addition, a \$4.7 million project in 1995, put 90 more suites in the previously open north end zone, for the first time giving the stadium the feel of a complete bowl and upping capacity to 60,890.

Ultimately, the eighth addition bumped stadium seating capacity to 73,094. During the 2002 campaign, with work ongoing, capacity fluctuated between 65,290 and 66,110 as the season progressed. The ninth addition will bring approximately 7,000 new seats online for the 2013 season, putting capacity at 80,750, fourth highest among NFL stadiums.

In 2007, the Packers installed an entirely new playing surface, including a completely new drainage and heating system, bringing the latest technology in field management to the famous stadium. Chief to the new system is DD GrassMaster, a natural-grass surface reinforced with man-

THE LAMBEAU BOWL

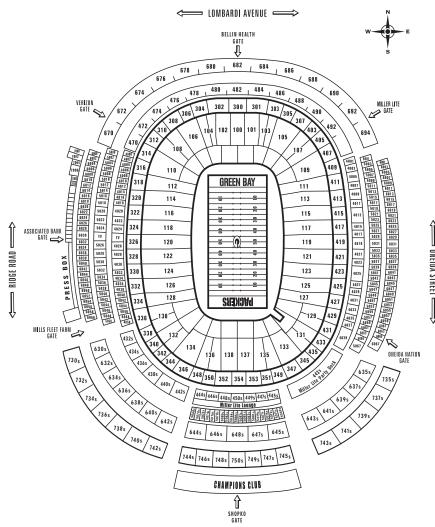
One of Lambeau's special characteristics is its classic seating bowl, now exclusive to Green Bay. The bowl design, common in many traditional college football stadiums, remains virtually untouched following the \$295 million stadium renovation in 2003. Did you know .

- The original architectural firm, Somerville Inc., favored the Lambeau construction site because it sloped, perfect for building a bowl
- The bowl's outstanding sightlines are generally credited to Dick Gustafson, who worked closely with John Somerville during the design phase.
- Some of Gustafson's inspiration came from Michigan Stadium in Ann Arbor, where he went to college
- Despite seating more than 62,713 (including an additional 6,601 from the recent renovation), the bowl still offers
- the NFL's highest percentage of great seats. Somerville credits that intimacy to the fact that the stadium was the first in the world designed exclusively for pro football.
- The original stadium district instructed Somerville to design a facility that could easily expand, and allow for offseason construction projects to be completed by August.
- The first significant project came just one year after the stadium's opening campaign. Workers replaced the original wooden bleachers with aluminum benches before the 1958 season.

made fibers. All existing levels of the field were removed and the new system began with a clay sub-grade level, compacted and graded (with a .6 percent slope), including drain tile, irrigation pipe and thermostat wiring for the heating system. The second level consists of 5½ inches of pea gravel. On top of the gravel layer is 30-plus miles of ¾-inch tubing for the heating system which can maintain a root-zone temperature of 55-plus degrees to keep the ground from freezing durinches of root-zone sand and Kentucky bluegrass turf. DD GrassMaster's synthetic fibers are stitched into the surface, providing strength and stability to the field. Fibers extend approximately seven inches below the surface, are exposed approximately one inch above the surface, and are spaced every three-quarters of an inch. Approximately 20 million individual stitches make up the process. The slope equates to a crown of about 5½ inches on the new surface.

Also prominent within the stadium are the names of the 21 Packers players and coaches elected to the Pro Football Hall of Fame in Canton, Ohio. A 22nd, Dave Robinson, will be added during the 2013 campaign. The Packers' 13 NFL Championship seasons (south scoreboard) and five retired jersey numbers (north end zone) are displayed in the

2013 TICKET PRICES Sections between 20-yard lines (115-124 and 322-330) . Sections from 20-yard line to end zone (109-114, 125-130, 314-320 and 332-338)..... End zone sections (100-108, 131-138, 303-312 and 340-354).....\$74 New South End, 600 sections (630-643)New South End, 700 sections (730-750) Suite tickets (4,000, 5,000, and 6,000 Levels, and Terrace Suites). .\$97 Indoor club seats (Sections 470-492 and 670-694) Outdoor club seats (Sections 403-435)..... \$218-\$325 Champions Club Seats.....\$310, \$325



stadium as well. In December 2006, the facade's northeast corner became home to the name of Ron Wolf, the former Packers general manager (1991-2001). Bob Harlan, then CEO, had the name installed, in a new tradition, separate from the Pro Football Hall of Famers, so that Wolf could be recognized in a way that is befitting of his enormous legacy with the organization.

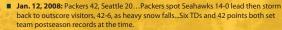
Lambeau Field is among the NFL's toughest places to play. Green Bay holds a 129-39 (.768) regular-season record at Lambeau since 1992, plus a 9-4 mark in the playoffs, for an overall record of 138-43 (.762). Even more imposing, the Packers have won 131 of their last 171 games in Green Bay (including the nine postseason victories), since Oct. 10, 1993.

In the midst of nearly four full seasons at home without a defeat – prior to a 1998 Monday night loss to Minnesota, their last setback at Lambeau had come in the 1995 season opener – the Packers established the NFL's second-longest home winning streak (25). Only the Miami Dolphins (1971-74) have won more consecutive regular-season home games (27).

In the two decades prior to the start of the 2003 redevelopment project, the Packers organization itself had spent more than \$50 million on improvements to the stadium, the previous club administration building and training facilities, including construction of the original indoor practice structure in 1982 and its replacement, the Don Hutson Center, in 1994 at a cost of nearly \$4.7 million. Recent improvements include DD GrassMaster surfaces on practice fields, Clarke Hinkle Field (2006) and

16 MEMORABLE GAMES

- Sept. 29, 1957: Packers 21, Chi. Bears 17... New City Stadium is dedicated with Miss America, Vice President Richard Nixon and actor James Arness on hand...Babe Parilli hits Gary Knafelc on fourth-quarter TD pass.
- Sept. 27, 1959: Packers 9, Chi. Bears 6... Vince Lombardi wins his first game; gets carried off the field after team erases 6-0 fourth-quarter deficit with Jim Taylor touchdown and Dave Hanner safety.
- Dec. 31, 1961: Packers 37, NY. Giants 0... First NFL title game in Green Bay and Lombardi's first of five NFL crowns... Packers total 345 yards on league's No. 1 defense, led by Sam Huff.
- Dec. 26, 1965: Packers 13, Balt. Colts 10...In Western Conference Playoff, Green Bay wins first franchise overtime contest on Don Chandler's 25-yard field goal... Chandler tied the game with a controversial 22-yarder with 1:58 left in regulation.. In 1966, the NFL raised its uprights.
- Jan. 2, 1966: Packers 23, Clev. Browns 12...In snowy '65 NFL championship game, Taylor and Paul Hornung combine for 201 yards on the ground...Packers hold Jim Brown to 50 yards.
- Dec. 31, 1967: Packers 21, Dal. Cowboys 17...In -13 temperatures (-46 wind chill), Bart Starr scores on sneak in game's final minute, ending 12-play drive...Last NFL title game in Green Bay..."Ice Bowl" win sends Packers to AFL-NFL world championship game (Super Bowl II).
- Sept. 7, 1980: Packers 12, Chi. Bears 6... Chester Marcol catches his own blocked kick (by Alan Page) and runs 25 yards for game-winning touchdown six minutes into overtime... First overtime contest in Packers-Bears series, NFL's longest rivalry.
- Jan. 8, 1983: Packers 41, StL Cardinals 16...Lambeau hosts first postseason game in 15 years ("Super Bowl Tournament").
- Oct. 17, 1983: Packers 48, Washington 47...Teams combine for highest-scoring game in history of Monday Niight Football, and rack up 1,025 yards...Mark Moseley misses FC as time expires.
- Nov. 5, 1989: Packers 14, Chi. Bears 13... Sterling Sharpe's 14-yard fourth-quarter touchdown catch knots contest with 32 seconds left, but official flags Don Majkowski for crossing line of scrimmage... Four minutes later, instant replay official Bill Parkinson overturns call.
- Sept. 20, 1992: Packers 24, Cincinnati 23... New acquisition Brett Favre comes
 off the bench to erase 20-7 fourth-quarter deficit, finds Kitrick Taylor for 35-yard
 touchdown with 13 seconds left.
- Dec. 31, 1994: Packers 16, Detroit 12...Fritz Shurmur's defense holds NFL rushing leader Barry Sanders to -1 yard on 13 attempts, and the Lions as a team to -4 yards, to advance in playoffs.
- Jan. 12, 1997: Packers 30, Carolina 13...With -17 wind chill, Green Bay wins NFC Championship, earns first trip to Super Bowl in 29 years...The Packers rush for 201 yards
- Nov. 6, 2000: Packers 26, Minnesota 20... Antonio Freeman makes incredible catch in rain, scores on 43-yard touchdown in overtime on *Monday Night Football*.
- Jan. 4, 2004: Packers 33, Seattle 27...Al Harris picks off Matt Hasselbeck and scores on 52-yard interception return, the first defensive touchdown in NFL sudden-death playoff history.







Ray Nitschke Field (2009), with the latter surface including a heated portion that keeps the ground from freezing late in the season and affords the team the opportunity to practice outside. Nitschke Field also has a seating facility, erected in 2009, for fans attending training-camp practices.

Lambeau Field now is owned by the city of Green Bay and the Green Bay/Brown County Professional Football Stadium

District; retirement of the city's original \$960,000 debt was celebrated at a mortgage-burning ceremony in May 1978.

Sold out on a season-ticket basis since 1960 (311 consecutive games at the start of the 2013 season, including playoffs). Lambeau was not the Packers' only regular-season home until 1995. The team maintained two separate ticket packages after moving all games to Green Bay, eliminating four annual dates at Milwaukee County Stadium.

"Gold" ticket holders (made up primarily of former Milwaukee season patrons) have a three-game package consisting of the annual Midwest Shrine preseason contest plus the second and fifth regular-season home games each year.

"Green" season customers (made up of original Green Bay ticket holders) have a seven-game package consisting of the annual Bishop's Charities preseason game and the remaining six regular-season contests.

PACKERS ATTENDANCE RECORDS

1	0 L	AR	GES	TH	ON	IE C	RO	WDS
_			D-	- 1				\-

71,213 Min., 11/1/09 DalC, 9/21/08 71,107 Min., 10/24/10 71.040 ChiB. 11/16/08 71,010 Ind., 10/19/08 71,004 Min., 9/8/08 70,945 Min., 11/11/07

ChiB, 9/13/09 70.920 70.918 ChiB, 9/10/06 DalC, 11/7/10 70.913

Milwaukee (reg. season):

55,592 Min., 11/26/89 55,256 DalC, 11/12/78 55,125 Min., 10/28/90 Det., 11/21/93 55,119 Min., 9/27/81 55.012 55 011 Mia., 9/11/94

54,995 Det., 11/6/94 54,983 Sea., 10/10/76 54.885 Atl., 12/18/94 54,776 DalC, 9/28/80

10 LARGEST ROAD CROWDS

90,535 LARm, 12/11/55 89,295 Was., 10/31/04 Was., 10/10/10 87,760 83,943 CleB, 9/18/66 CleB, 12/7/69 82,137 LARm, 10/21/73 80.558 80 365 NYG, 11/25/12

79,281 KC, 11/10/96 Buf., 10/30/88 Buf 11/20/94

LARGEST PLAYOFF CROWDS

91,060 Pit. (@ N. Texas), 2/6/11 (Super Bowl XLV) 75,546 Oak. (@ Miami), 1/14/68 (Super Bowl II) @ DalC, 1/1/67 (1966 NFL Championship) 72,740 NYG (LF), 1/20/08 (2007 NFC Championship) 72,301 NE (@ New Orleans), 1/26/97 (Super Bowl XXXI) 72,168 Sea. (LF), 1/12/08 (2007 NFC Divisional Playoff) 72,080 NYG (LF), 1/15/12 (2011 NFC Divisional Playoff) 71,548 Min. (LF), 1/5/13 (2012 NFC Wild Card Playoff) Sea. (LF), 1/4/04 (2003 NFC Wild Card Playoff) 71.457 71,075 Min. (LF), 1/9/05 (2004 NFC Wild Card Playoff) @ SF, 1/6/96 (1995 NFC Divisional Playoff) 69,210 @ Atl., 1/15/11 (2010 NFC Divisional Playoff) 69,144 @ Phi., 1/9/11 (2010 Wild Card Playoff)

LARGEST PRESEASON CROWDS

92,753 College All-Stars (@ Chicago), 8/30/45 90,218 @ Phi., 9/13/45

85,532 @ CleB, 8/30/69 84,918 @ CleB, 9/7/68

84,567 College All-Stars (@ Chicago), 8/29/40 84,560 College All-Stars (@ Chicago), 9/1/37

84,236 @ CleB, 9/2/67 83.736 @ CleB. 9/5/64

83,118 @ CleB, 9/4/65 *78,184 Den. (@ Madison, Wis.), 8/23/99

78,087 @ DalC, 8/28/67


76,704 NYG (@ Madison, Wis.), 8/22/97

75.504 @ DalC, 8/20/66

—All-time Packers home attendance record

OTHER PACKERS ATTENDANCE RECORDS

Single Season, Total (16 games): 1,123,023 (2011) Single Season, Home: 566,443 (2007)



OTHER HOMES OF THE PACKERS, 1919-94

THE SANDLOT YEARS

Inevitably, procedures at Packers games have come a long way since 1919-20, when the team subsisted on the contents of George Calhoun's hat. At that time, there were no ushers, cheerleaders, band or public address system, which hadn't yet been invented. There weren't even any seats, and admission was free.

From 1919-56, the Packers played their Green Bay games – including their first league contest – at virtually the same address. Their first home games were at **Hagemeister Park**, a vacant lot marked with a football gridiron, adjacent to East High.

There were no gates because there wasn't a fence. Spectators just dropped off the Walnut Street trolley and walked to the sideline, or drove their own cars and parked about 10 yards behind the ropes stretched around the playing field.

If they felt like it, they either sat in their automobiles or on top of them, but most preferred to get out and follow up and down the field. By moving as play

progressed, one always had a "50-yard line" location and was handy for any donnybrook that might require a little help. In fact, when things got exciting, the crowd sometimes spilled right onto the field, surrounded the scrimmage in a big circle and virtually took part in every play. Teams didn't huddle in those days, or the fans would have been in that, too.

When the half ended, teams grabbed blankets and adjourned to opposite end zones where they relaxed and talked over the tactics of the next half. The crowd formed a ring around the players, a practice encouraged since it made a handy wind break. Fans weren't bashful about joining the discussions either, sometimes with surprising results. At least one early game was pulled out of the fire by a spectator's halftime suggestion.



In 1920, the city built a section of stands – a small bleacher that held about 200 – giving the Packers their first justification for charging admission. The next year, a portable canvas fence was erected around the perimeter and a regular admission charge inaugurated.

BELLEVUE

When Hagemeister was dug up in 1923 to make way for a new East High School, the Packers shifted to the new baseball grounds at the end of Main Street, Bellevue Park. Crowds of 4,000-5,000 stormed the fences to boo the hated Chicago Bears. Green Bay was 9-2-1 in 12 league games at Bellevue from 1923-24. Eight of the nine Packers wins were shutouts, and the team won its last seven at the stadium, including a 5-0 home slate in '24. The lone tie was a scoreless affair in 1923.

THE PACKERS' SEVEN OTHER HOMES, 1919-94

GREEN BAY

- Hagemeister Park, 1919-22...Classic sandlot, near Baird and Walnut streets, adjacent to East River...East High School now occupies land
- Bellevue Park, 1923-24 (lower top in '24)...Minor league baseball park, near Hagemeister Brewery, in 100-200 block of North Main Street.
- City Stadium, 1925-56 (pictured lower middle in 1946, and bottom in late 1920s)...Located behind East High School...Expanded several times to reach peak capacity of 24,500...Annually voted the NFL's best playing surface, because it sat just yards from the East River...EHS football team still uses downsized facility.

MILWAUKEE

- Borchert Field, 1933...Hosted one game...Minor league baseball park, home to NFL's Badgers from 1922-26.. Located near Burleigh, Chambers and North Eighth streets...Torn down in 1954, it's now a children's playground.
- State Fair Park, 1934-51 (lower right in 1941)...Location: West Allis, Wis., near West Kearney, Greenfield, South 77th and South 84th streets, on Wisconsin State Fairgrounds.
- Marquette Stadium, 1952...Also housed Marquette football team.
- County Stadium, 1953-94 (above in '94)...Home to baseball's Milwaukee Braves and Brewers...Off Interstate 94...Both benches were on east sideline...End zones ran north-south, from third base to right field...Demolished in 2000 to make parking lot for Miller Park.

CITY STADIUM

Bellevue obviously was inadequate and too far out, lacking about every amenity nested for football. Agitation to build a new stadium somewhere near the original site culminated in the erection of City Stadium, behind the new high school.

The new facility was barely completed in time for the 1925 opening, but it was an immediate success (the Bears opener drew a record crowd of 5,389). It was a typical small-town park of its day (pictured on pages 582-583), with wooden fences and stands on both sides between the 30-yard lines. Seating capacity was gradually increased until it seated 15,000 by 1934, with the end zones still uncovered. With the filling in of the area around the end lines, the ultimate capacity of just over 25,000 was reached (inset at left, middle photo).

After World War II, City Stadium gradually faded from its once proud position as one of the favored fields in the National Football League, to an inadequate and obsolete installation. As pro crowds increased, it

was impossible to expand the stadium any further. With limited capacity, the Packers found it increasingly difficult to schedule top opponents at home. On Nov. 18, 1956, the Packers lost their final

game at the stadium, to the 49ers. A new City Stadium, on Green Bay's west side, opened the following year (renamed Lambeau Field in 1965).

MILWAUKEE

The decision to play games in Milwaukee (including State Fair Park, above inset; and County Stadium, above

right) played a key role in the Packers' survival. It allowed the team to tap a larger market and thwart any efforts to establish another competing pro football team there. The Packers played games in Milwaukee for 62 straight years (1933-94) until opting – mostly for financial reasons – to move all games to Green Bay beginning with the 1995 season.



LAMBEAU FIELD ATRIUM

Key to making Lambeau Field a year-round destination venue is the 366,000-square-foot Lambeau Field Atrium, more than five stories high on the east side of the stadium.

Included within the Lambeau Field Atrium are a number of dining, entertainment and retail options for Packers fans of all ages. Free wireless Internet access is available at the Atrium, too, for guests who want to use the Internet while visiting a restaurant or taking part in a corporate event or meeting. The Atrium is undergoing a renovation that will be complete in 2015 and will enhance every visitor's experience.

PACKERS HALL OF FAME — The Packers and the Packers Hall of Fame Inc., a nonprofit corporation independent of the Packers, together host this special

place with more than 25,000 square feet of Packers artifacts and celebration of Green and Gold glory. A rebuilt office of legendary coach Vince Lombardi, a section featuring three rotating exhibits each year, and lockers of all 22 Packers in the Pro Football Hall of Fame are among the highlights of this unique space. A moving, 12-minute movie about the Packers, produced for the team by NFL Films, starts the Hall of Fame experience, which does not end until the visitor reaches the plaques of all 151 members

of the Packer's Hall of Fame and a display of the team's four Super Bowl trophies. A must-stop for fans, the Hall welcomed more than 134,700 visitors during the 2012-13 fiscal year. The Hall will close in late 2013 or early 2014 to begin its move to a brand-new location in the Atrium, with the opening date of the new venue still to be determined.





Fans can sit behind Vince Lombardi's desk as they walk through history in the Packers Hall of Fame, a key stop in the Lambeau Field Atrium.





VETERANS

LAMBEAU FIELD STADIUM TOURS
Highlighted by a walk through the team tunnel
to the hallowed ground of Lambeau Field,
stadium tours allow fans to experience
the Packers' history-rich facility firsthand
and see several behind-the-scenes areas.
Outstanding photo opportunities avail
themselves throughout each tour. Tickets
for the one-hour tours are sold on a firstcome, first-served basis for each day's available

tours. A popular attraction, more than 135,000 people took the stadium tour during the 2012-13 fiscal year.

Public access to the inside of Lambeau Field is available only through a tour. The stadium-tour hotline is 920/569-7513, and schedules are online at www.packers.com/lambeau-field/stadium-tours.html.



The NFL's most popular stadium tour also appears on itineraries of most fans; many of them schedule Lambeau Field and Packers training camp as their family's summer vacation.

CURLY'S PUB — Offering a little bit of everything for everyone, this restaurant, sports bar and interactive area serves up a menu like no other. Green Bay favorites, creatively prepared and served at a very reasonable price, make this the place to come for the entire family. Watch any sporting event on the more than 130 moni-



on the more than 130 monitors throughout Curly's. Get into the action with Curly's Game Zone with its custom interactive football games. Or simply sit back and watch all of the action – either on the Packers' practice fields or in the players' parking lot.

ATRIUM EATERIES — Four locally based eateries located within the Lambeau Field Atrium will be open roughly 100 days per year for special events and on gamedays. They are:

FESTIVAL FOODS BOOMERANG CAFÉ—Subs, sandwiches and wraps are on the menu. Add a cup of homemade soup or one of many deli salads for a complete meal. The food is so good, it will have you coming back for more.

FESTIVAL FOODS TITLETOWN GRILL — Serving Festival Foods' own Festy Burgers and Dogs in addition to their signature barbecue beef sandwich, this eatery features the best in traditional Titletown fare.

GOIN' DEEP PIZZA — This Italian eatery offers individual fresh-baked pizzas and creative pasta dishes.

MEAT PACKING COMPANY — A restaurant concept developed exclusively for Lambeau Field; overstuffed sandwiches, giant bratwursts and delicious desserts are featured on the menu.







SPECIAL EVENTS — Lambeau Field, through the Atrium floor, Legends Club, North Loft, New South End, Lee Remmel Press Box and Club 1919, is capable of handling every type of special event. From the many fine points that an elaborate corporate meeting requires to the extensive details of a wedding reception, the special events department (920/569-7515) can coordinate any function with catering provided by nationally known and award-winning Delaware North Companies Sportservice. The Lambeau Field Atrium hosted more than 500 events — including several wedding receptions — during the 2012-13 fiscal year, welcoming approximately 50,000 guests to the facility. Roughly 60 percent of the department's bookings come from outside Brown County.

Lambeau Field wedding receptions are common requests fielded by the Packers' special events department.



Photo Courtesy: Photo by Aubrey LLC

PACKERS PRO SHOP — Owned and operated by the Packers, the two-story Packers Pro Shop is a must-see for Packers fans, with more than 2,000 individual items in stock, arguably the biggest selection found anywhere. Among the favorites are authentic helmets from all 32 NFL teams and framed, authentic jerseys from some of the team's Hall of Famers. A bonus: a purchase from the official store of the Packers helps the team win. The Packers Pro Shop is open year-round from 9 a.m. to 7 p.m. weekdays, 9-6 on Saturdays and 10-5 on Sundays, with special hours for training camp, gamedays and holidays.







OTHER ATRIUM EVENTS

In addition to the dining, entertainment, retail and special-event options, the Lambeau Field Atrium hosts a number of football-themed events, as well as community gatherings and activities each year.

COMMUNITY EVENTS — An obvious destination for football-related events and generally taking in Packers lore, the Lambeau Field Atrium also hosts a number of community events each year that draw thousands of people. Project LEAP! (Lambeau's Exercise and Activity Playground), a March event, focuses on getting kids out of the house to enjoy non-strenuous physical activity. Spooktacular Fun, held in October, is a Halloween event that features interactive and entertaining activities, including sing-along music, magic, miming, clowns and jugglers. Each November, the Packers, in conjunction with area parishes, serve a Thanksgiving meal to more than 800 people. Festival of Lights, a holiday-themed event in December, features a visit from Santa Claus, cookie decorating, choirs and a 40-foot tree with 10,000 lights. In addition to those



regularly scheduled events, other gatherings are held from time to time, including community send-offs for Green Bay's 127th National Guard Unit in 2005 and 2009.

PACKERS DRAFT PARTY — Hundreds of fans pack Curly's Pub in the Lambeau Field Atrium to take in the first night of the NFL Draft. Live coverage of the draft is displayed on more than 100 monitors and the Packers' flagship radio station, Newsradio 620 WTMJ, is on hand to provide programming as well. Appearances by Packers President/CEO Mark Murphy, General Manager Ted Thompson, Head Coach Mike McCarthy and Packers players, as well as autograph sessions and door prizes, highlight the night as Packers fans get together to watch the draft, celebrate their team and get ready for the upcoming season.





FROZEN TUNDRA HOCKEY CLASSIC

Lambeau Field and the Atrium took on a hockey flavor the weekend of Feb. 10-12, 2006, as the team hosted the Frozen Tundra Hockey Classic, featuring the Wisconsin Badgers vs. the Ohio State Buckeyes. Among the weekend's highlights were a community skate (more than 3,000 participants took part, including guests from 18 different states), picture-taking with the Stanley Cup and Vince Lombardi trophies, an autograph session with the Badgers hockey team, and youth hockey sessions.

The action culminated with a 4-2 Badgers victory in front of 40,890 fans. The attendance marked the fourth-largest hockey crowd at the time. An economic boost to north-eastern Wisconsin, more than 1,300 hotel rooms were booked and the event brought in nearly \$3 million to the local economy.





LZ LAMBEAU — Lambeau Field hosted a "Welcome Home" weekend for Wisconsin's Vietnam Veterans, Vietnamera veterans and their families from May



KENNY CHESNEY CONCERT TOUR — On June 11, 2011, Lambeau Field hosted its first major concert since the redevelopment was completed in 2003. More than 45,000 fans packed the stadium to take in Kenny Chesney, along with the Zac Brown Band, Billy Currington and Uncle Kracker. The weekend saw an economic impact of nearly \$5 million for the Green Bay area.











MISCELLANEOUS



VETERANS

RECORDS & HISTORY

2013 LEAGUE SCHEDULE

2.1	2013 LLF	IGOL 3C	IILDOLL	HELPHAN TO THE TOTAL PROPERTY OF THE PARTY O
WEEK 1	FOX-TV national weekend	WEEK	4	FOX-TV national weekend
Thursday, Septer	mber 5	Onen Date	s: Carolina, Green B a	av
 Baltimore at 	Denver		sday, September	
Sunday, Septemi	ber 8			St. Louis 7:25p (CT)
2 New England	f at Buffalo1:00p (ET)		ay, September 2	
3 Seattle at Ca	rolina1:00p (ET)	50		lo 1:00p (ET)
4 Cincinnati at	Chicago 12:00p (CT)	51		land 1:00p (ET)
	veland 1:00p (ET)			
	Detroit 1:00p (ET)			1:00p (ET)
	ndianapolis1:00p (ET)			
	at Jacksonville 1:00p (ET)			cksonville 1:00p (ET)
	w Orleans 12:00p (CT)			sas City 12:00p (CT)
	it N.Y. Jets1:00p (ET)			esota (London) 6:00p (BST)
				Bay 1:00p (ET)
	t Pittsburgh 1:00p (ET)			ssee 3:05p (CT)
	. Louis			nver
	at San Francisco 1:25p (PT)	60	Washington at Oak	kland 1:25p (PT)
	at Dallas 7:30p (CT)	61	Dallas at San Diego	o1:25p (PT)
Monday, Septem		62	New England at At	lanta 8:30p (ET)
	at Washington7:10p (ET)	Mond	lay, September 3	80
	San Diego7:20p (PT)	63	Miami at New Orle	ans7:40p (CT)
WEEK 2	CBS-TV national weekend	WEEK	5	CBS-TV national weekend
Thursday, Septer	mber 12			
	New England 8:25p (ET)			gh, Tampa Bay, Washington
Sunday, Septemi			sday, October 3	
	Atlanta 1:00p (ET)			d 8:25p (ET)
	Baltimore 1:00p (ET)		ay, October 6	
	uffalo1:00p (ET)			icago 12:00p (CT)
	t Chicago			ncinnati 1:00p (ET)
	on at Green Bay 12:00p (CT)			n Bay12:00p (CT)
	t Houston			olis1:00p (ET)
	ianapolis 1:00p (ET)	69	Baltimore at Miam	i 1:00p (ET)
		70	Philadelphia at N.Y	/. Giants 1:00p (ET)
	nsas City	71	Jacksonville at St.	Louis 12:00p (CT)
	Philadelphia 1:00p (ET)	72	Kansas City at Ten	nessee 12:00p (CT)
	zona 1:05p (MST)	73	Carolina at Arizona	a 1:05p (MST)
	at Tampa Bay 4:05p (ET)	74	Denver at Dallas .	3:25p (CT)
	Y. Giants 4:25p (ET)			and 1:25p (PT)
	at Oakland1:25p (PT)			ancisco5:30p (PT)
	o at Seattle 5:30p (PT)		day, October 7	
Monday, Septem				a 8:40p (ET)
	t Cincinnati 8:40p (ET)	WEEK		FOX-TV national weekend
WEEK 3	CBS-TV national weekend			FOX-17 Hational weekend
Thursday, Septer	mber 19		s: Atlanta, Miami	
33 Kansas City	at Philadelphia8:25p (ET)		sday, October 10	
Sunday, Septemi	ber 22			cago7:25p (CT)
34 Houston at E	Baltimore 1:00p (ET)		ay, October 13	
	at Cincinnati 1:00p (ET)			altimore 1:00p (ET)
	at Carolina 1:00p (ET)			lo 1:00p (ET)
	Dallas12:00p (CT)	81	Detroit at Cleveland	d1:00p (ET)
	Minnesota 12:00p (CT)	82	St. Louis at Housto	on 12:00p (CT)
	it New England 1:00p (ET)	83	Oakland at Kansas	City 12:00p (CT)
	ew Orleans	84	Carolina at Minnes	sota 12:00p (CT)
	: Tennessee	85	Pittsburgh at N.Y.	Jets 1:00p (ET)
	ashington1:00p (ET)	86	Philadelphia at Tar	mpa Bay 1:00p (ET)
	ami 4:05p (ET)			nver
				tle 1:05p (PT)
	Y. Jets			w England 4:25p (ET)
	at San Francisco 1:25p (PT)			ncisco 1:25p (PT)
	at Seattle 1:25p (PT)	91		las 7:30p (CT)
	ittsburgh 8:30p (ET)		day, October 14	
Monday, Septem				n Diego 5:40p (PT)
48 Uakland at D	enver6:40p (MT)	32	maranapono at oai	1 Diogo

VETERANS

WEEK	7 CBS-TV national weekend	WEEK 11	CBS-TV national weekend
Open Dates	s: New Orleans, Oakland	Open Dates: Dallas, St. Louis	
	sday, October 17	Thursday, November	
	Seattle at Arizona 5:25p (MST)		nnessee7:25p (CT)
	ay, October 20	Sunday, November 17	
	Tampa Bay at Atlanta 1:00p (ET) St. Louis at Carolina 1:00p (ET)		o 1:00p (ET) go
	Cincinnati at Detroit 1:00p (ET)		nnati 1:00p (ET)
	San Diego at Jacksonville 1:00p (ET)		n 12:00p (CT)
	Houston at Kansas City12:00p (CT)		nville 1:00p (ET)
99	Buffalo at Miami 1:00p (ET)		ni 1:00p (ET)
	New England at N.Y. Jets 1:00p (ET)		ladelphia 1:00p (ET)
	Dallas at Philadelphia 1:00p (ET)		gh 1:00p (ET)
	Chicago at Washington 1:00p (ET)		Bay 1:00p (ET)
	San Francisco at Tennessee 3:05p (CT)		over
	Cleveland at Green Bay3:25p (CT) Baltimore at Pittsburgh4:25p (ET)		lew Orleans 3:25p (CT) tle 1:25p (PT)
	Denver at Indianapolis 8:30p (ET)		.Y. Giants * 8:30p (ET)
	lay, October 21	Monday, November 1	
107	Minnesota at N.Y. Giants 8:40p (ET)	162 New England at Ca	arolina8:40p (ET)
WEEK	8 FOX-TV national weekend	WEEK 12	FOX-TV national weekend
Open Dates	s: Baltimore, Chicago, Houston, Indianapolis, San Diego, Tennessee	Open Dates: Buffalo, Cincinna	ti, Philadelphia, Seattle
	sday, October 24	Thursday, November	
108	Carolina at Tampa Bay 8:25p (ET)		lanta 8:25p (ET)
	ay, October 27	Sunday, November 24	
	Dallas at Detroit 1:00p (ET)		ore 1:00p (ET) eland 1:00p (ET)
	San Francisco at Jacksonville (London)5:00p (GMT)		roit 1:00p (ET)
	Cleveland at Kansas City12:00p (CT) Miami at New England1:00p (ET)		reen Bay 12:00p (CT)
	Buffalo at New Orleans		uston 12:00p (CT)
	N.Y. Giants at Philadelphia 1:00p (ET)		as City 12:00p (CT)
	Pittsburgh at Oakland 1:05p (PT)	170 Carolina at Miami	1:00p (ET)
116	N.Y. Jets at Cincinnati 4:05p (ET)		is
	Atlanta at Arizona 1:25p (MST)		zona
	Washington at Denver		and 1:05p (PT)
	Green Bay at Minnesota 7:30p (CT)		its 4:25p (ET) gland * 8:30p (ET)
	lay, October 28 Seattle at St. Louis	Monday, November 2	
WEEK			Vashington 8:40p (ET)
	es: Arizona, Denver, Detroit, Jacksonville, N.Y. Giants, San Francisco	WEEK 13	CBS-TV national weekend
	sday, October 31	Thursday, November	
	Cincinnati at Miami 8:25p (ET)	177 Green Bay at D	etroit12:30p (ET)
	ay, November 3		
	Kansas City at Buffalo1:00p (ET)		more 8:30p (ET)
	Atlanta at Carolina	Sunday, December 1	olina 1:00p (ET)
	Minnesota at Dallas		veland 1:00p (ET)
	New Orleans at N.Y. Jets		napolis1:00p (ET)
	San Diego at Washington 12.00p (ET)		City
	Philadelphia at Oakland1:05p (PT)		ota 12:00p (CT)
	Tampa Bay at Seattle 1:05p (PT)		1:00p (ET)
130	Baltimore at Cleveland 4:25p (ET)		Iphia 1:00p (ET)
	Pittsburgh at New England 4:25p (ET)		(Toronto) 4:05p (ET) rancisco 1:05p (PT)
	Indianapolis at Houston 7:30p (CT)		ouston
	lay, November 4		Diego1:25p (PT)
WEEK	Chicago at Green Bay 7:40p (CT)		shington * 8:30p (ET)
		Monday, December 2	
	es: Cleveland, Kansas City, New England, N.Y. Jets		attle 5:40p (PT)
	Washington at Minnesota 7:25p (CT)	WEEK 14	FOX-TV national weekend
	ay, November 10	Thursday, December	
	Seattle at Atlanta1:00p (ET)		nville 8:25p (ET)
136	Cincinnati at Baltimore 1:00p (ET)	Sunday, December 8	4.00 (FT)
137			more 1:00p (ET)
	Philadelphia at Green Bay12:00p (CT)		cinnati 1:00p (ET) England 1:00p (ET)
	St. Louis at Indianapolis 1:00p (ET)		ts 1:00p (ET)
140 141	Oakland at N.Y. Giants 1:00p (ET) Buffalo at Pittsburgh 1:00p (ET)		rleans
	Jacksonville at Tennessee 12:00p (CT)		ohia1:00p (ET)
143	Carolina at San Francisco 1:05p (PT)		h 1:00p (ET)
	Houston at Arizona		Bay 1:00p (ET)
145	Denver at San Diego 1:25p (PT)		shington 1:00p (ET)
	Dallas at New Orleans 7:30p (CT)		/er2:05p (MT)
	lay, November 11		a2:25p (MT) Diego1:25p (PT)
147	Miami at Tampa Bay 8:40p (ET)		ncisco 1:25p (PT)
			n Bay * 7:30p (CT)
		Monday, December 9	
	-	208 Dallas at Chicago	7:40p (CT)
	59	93	

WEEK		
	sday, December 12	
209	San Diego at Denver	
210	ay, December 15 Washington at Atlanta1:00p (ET)	
210	Chicago at Cleveland	
211	Houston at Indianapolis 1:00p (ET)	
213	Buffalo at Jacksonville 1:00p (ET)	
214	New England at Miami 1:00p (ET)	
215	Philadelphia at Minnesota 12:00p (CT)	
216	Seattle at N.Y. Giants 1:00p (ET)	
217	New Orleans at St. Louis	
218	San Francisco at Tampa Bay1:00p (ET)	
219	Arizona at Tennessee 12:00p (CT)	
220	N.Y. Jets at Carolina 4:05p (ET)	
221	Kansas City at Oakland 1:05p (PT)	
222	Green Bay at Dallas 3:25p (CT)	
223	Cincinnati at Pittsburgh * 8:30p (ET)	
	lay, December 16	
224	Baltimore at Detroit8:40p (ET)	
WEEK	.16 FOX-TV national weekend	
Sund	ay, December 22	
225	Miami at Buffalo 1:00p (ET)	
226	New Orleans at Carolina 1:00p (ET)	
227	Minnesota at Cincinnati 1:00p (ET)	
228	Denver at Houston	
229	Tennessee at Jacksonville1:00p (ET)	
230	Indianapolis at Kansas City 12:00p (CT)	
231	Cleveland at N.Y. Jets 1:00p (ET)	
232	Chicago at Philadelphia1:00p (ET)	
233 234	Tampa Bay at St. Louis	
234	Dallas at Washington	
236	Arizona at Seattle	
	237 Pittsburgh at Green Bay 3:25p (CT)	
238	Oakland at San Diego 1:25p (PT)	
239	New England at Baltimore * 8:30p (ET)	
	lay, December 23	
240	Atlanta at San Francisco 5:40p (PT)	
WEEK		
Sund	ay, December 29	
241	Carolina at Atlanta1:00p (ET)	
242	Green Bay at Chicago 12:00p (CT)	
243	Baltimore at Cincinnati 1:00p (ET)	
244	Philadelphia at Dallas 12:00p (CT)	
245	Jacksonville at Indianapolis 1:00p (ET)	
246	N.Y. Jets at Miami1:00p (ET)	
247		
248	248 Buffalo at New England1:00p (ET)	
	249 Tampa Bay at New Orleans 12:00p (CT)	
250	Washington at N.Y. Giants 1:00p (ET)	
251	Cleveland at Pittsburgh 1:00p (ET)	
252	Houston at Tennessee 12:00p (CT)	
253	San Francisco at Arizona 2:25p (MT)	
254	Denver at Oakland	
255	Kansas City at San Diego 1:25p (PT)	
256	St. Louis at Seattle 1:25p (PT)	

Flexible scheduling moves will be announced at least 12 days before games in Weeks 11-16. In Week 17, the flexible scheduling move will be announced no later than six days before the game. Flexible scheduling will ensure quality matchups on Sunday night in those weeks and give "surprise" teams a chance to play their way onto prime time.

*The NFL will again utilize "flexible scheduling" in 2013.

NATIONAL TELEVISION

REGULAR SEASON

REGULAR	<u>SEASON</u>
Thursday, Sept. 5	Baltimore at Denver (night, NBC)
Sunday, Sept. 8	N.Y. Giants at Dallas (night, NBC)
Monday, Sept. 9	Philadelphia at Washington (night, ESPN)
	Houston at San Diego (night, ESPN)
Thursday, Sept. 12	N.Y. Jets at New England (night, NFL Network)
Sunday, Sept. 15	San Francisco at Seattle (night, NBC)
Monday, Sept. 16	Pittsburgh at Cincinnati (night, ESPN)
Thursday, Sept. 19	Kansas City at Philadelphia (night, NFL Network)
Sunday, Sept. 22	Chicago at Pittsburgh (night, NBC)
Monday, Sept. 23	Oakland at Denver (night, ESPN)
Thursday, Sept. 26	San Francisco at St. Louis (night, NFL Network)
Sunday, Sept. 29	New England at Atlanta (night, NBC)
Monday, Sept. 30	Miami at New Orleans (night, ESPN)
Thursday, Oct. 3	Buffalo at Cleveland (night, NFL Network)
Sunday, Oct. 6	Houston at San Francisco (night, NBC)
Monday, Oct. 7	N.Y. Jets at Atlanta (night, ESPN)
Thursday, Oct. 10	N.Y. Giants at Chicago (night, NFL Network)
Sunday, Oct. 13	Washington at Dallas (night, NBC)
Monday, Oct. 14	Indianapolis at San Diego (night, ESPN)
Thursday, Oct. 17	Seattle at Arizona (night, NFL Network)
Sunday, Oct. 20	Denver at Indianapolis (night, NBC)
Monday, Oct. 21	Minnesota at N.Y. Giants (night, ESPN)
Thursday, Oct. 24	Carolina at Tampa Bay (night, NFL Network)
Sunday, Oct. 27	Green Bay at Minnesota (night, NBC)
Monday, Oct. 28	Seattle at St. Louis (night, ESPN)
Thursday, Oct. 31	Cincinnati at Miami (night, NFL Network)
Sunday, Nov. 3	Indianapolis at Houston (night, NBC)
Monday, Nov. 4	Chicago at Green Bay (night, ESPN)
Thursday, Nov. 7	Washington at Minnesota (night, NFL Network)
Sunday, Nov. 10	Dallas at New Orleans (night, NBC)
Monday, Nov. 11	Miami at Tampa Bay (night, ESPN)
Thursday, Nov. 14	Indianapolis at Tennessee (night, NFL Network)
Sunday, Nov. 17	Green Bay at N.Y. Giants (night, NBC)*
Monday, Nov. 18	New England at Carolina (night, ESPN)
Thursday, Nov. 21	New Orleans at Atlanta (night, NFL Network)
Sunday, Nov. 24	Denver at New England (night, NBC)*
Monday, Nov. 25	San Francisco at Washington (night, ESPN)
Thursday, Nov. 28	Green Bay at Detroit (day, FOX)
	Oakland at Dallas (day, CBS)
	Pittsburgh at Baltimore (night, NBC)
Sunday, Dec. 1	N.Y. Giants at Washington (night, NBC)*
Monday, Dec. 2	New Orleans at Seattle (night, ESPN)
Thursday, Dec. 5	Houston at Jacksonville (night, NFL Network)
Sunday, Dec. 8	Atlanta at Green Bay (night, NBC)*
Monday, Dec. 9	Dallas at Chicago (night, ESPN)
Thursday, Dec. 12	San Diego at Denver (night, NFL Network)
Sunday, Dec. 15	Cincinnati at Pittsburgh (night, NBC)*
Monday, Dec. 16	Baltimore at Detroit (night, ESPN)
Sunday, Dec. 22	New England at Baltimore (night, NBC)*
Monday, Dec. 23	Atlanta at Baltimore (night, ESPN)
Sunday, Dec. 29	To be determined (night, NBC)*

*Sunday night games in Weeks 11-16 subject to change. The Week 17 game will be announced at least six days prior.

POSTSFASON

Sat., Jan. 4	AFC and NFC Wild Card Playoffs (NBC)
Sun., Jan. 5	AFC and NFC Wild Card Playoffs (CBS and FOX)
Sat., Jan. 11	AFC and NFC Divisional Playoffs (CBS and FOX)
Sun., Jan. 12	AFC and NFC Divisional Playoffs (CBS and FOX)
Sun., Jan. 19	AFC and NFC Championship Games (CBS and FOX)
Sun., Jan. 26	AFC-NFC Pro Bowl (NBC)
Sun., Feb. 2	Super Bowl XLVIII, New York/New Jersey (FOX)

COMMON OPPONENTS WITHIN DIVISION

At the NFL Spring Meeting on May 22, 2001, in Rosemont, Ill., NFL owners unanimously approved realignment, coinciding with the Houston Texans' 2002 debut. The 32-team league calls for a harmonic scheduling rotation, in comparison with awkward formulas used in previous seasons. Each team within a division now plays 14 common opponents, as follows:

- Each team plays home and away against its three division opponents (six games).
- Each team plays the four teams from another division within its conference on a rotating three-year cycle (four games).
- Each team plays the four teams from a division in the other conference on a rotating four-year cycle (four games).
- Each team plays a pair of intraconference games based on the prior year's standings (two games); i.e., first-place teams in a
 division will play against the first-place teams from another division within the same conference, etc. (two games).

NFL CALENDAR

- Mid-July Clubs are permitted to open preseason training camp for rookies and first-year players no earlier than 22 days prior to the club's first preseason game. Veteran players (defined as a player with at least one pension-credited season) other than quarterbacks or "injured players" (as defined in CBA Article 21, Section 6) may report to a club's preseason training camp no earlier than 15 days prior to the club's first scheduled preseason game or July 15, whichever is later. Veteran quarterbacks and injured players may be required to report to the club's preseason training camp no earlier than five days immediately prior to the mandatory reporting date for all other veteran players, provided the club has already opened (or simultaneously opens) its official preseason training camp for all rookies and first-year players. A three-day acclimation period will apply to players who are on a club's roster up to and including the mandatory veteran reporting date. Players who join the roster after that date may practice (including wearing pads) and play immediately after passing a physical.
- July 22* Signing Period ends for Unrestricted Free Agents to whom a "June 1 Tender" was made by prior club. After this date and until 4:00 p.m., New York time, on the Tuesday following the 10th weekend of the regular season, prior club has exclusive negotiating rights.
 - or the first scheduled day of the first NFL training camp, whichever is later.
- Aug. 3 Hall of Fame Enshrinement Ceremony, Canton, Ohio.
- Aug. 4 Pro Football Hall of Fame Game, Canton, Ohio: Dallas vs.
- Aug. 6 Deadline for players under contract to report to their clubs to earn an Accrued Season for free agency. If a drafted rookie has not signed with his club by this date, he cannot be traded to any other club in 2013, and may sign a player contract only with the drafting club until the day of the draft in the 2014 League Year.

Aug. 8-11 First Preseason Weekend. Aug. 15-19 Second Preseason Weekend. Aug. 22-25 Third Preseason Weekend.

2013 Training Camp Roster Reductions

Aug. 27 To 75 players To 53 players Sept. 1..... Practice Squad established

- Aug. 27 Prior to 4:00 p.m., New York time, clubs must reduce their rosters to a maximum of 75 players on the Active List.
- Aug. 28 All tryouts on this date and for the remainder of the season must be reported to the league office.
- Aug. 29 Final Preseason Games.
- Prior to 6:00 p.m., New York time, clubs must reduce Aug. 31 rosters to a maximum of 53 players on the Active/Inactive List. Simultaneously with the cut-down to 53, clubs that have players in the categories of Active/Physically Unable to Perform or Active/Non-Football Injury or Illness must select one of the following options: place player on Reserve/Physically Unable to Perform or Reserve/Non-Football Injury or Illness, whichever is applicable; request waivers; terminate contract; trade contract; or continue to count the player on the Active List.
- Claiming period for players placed on waivers at the Sept. 1 final roster reduction will expire at 12:00 p.m., New York time. Beginning at 12:00 p.m., New York time, clubs may establish a Practice Squad of eight players by signing free agents who do not have an Accrued Season of free agency credit or who were on the 46-player Active List for less than nine regular season games during each of any Accrued Seasons. A player cannot serve on the Practice Squad for more than three seasons. Final day of preseason training camp for all clubs, as defined in CBA Article 23, Section 9
- Sept. 3 After 4:00 p.m., New York time, a club is permitted to place a player on Reserve/Injured as "Designated for Return."
- Sept. 4 At 4:00 p.m., New York time, deadline for all NFL Player Contracts, Practice Player Contracts, tender offers, and miscellaneous amounts to fit within each Club's 2013 Salary Cap, in anticipation of the midnight expiration of the Top 51 Rule.

- Sept. 5 At 12:00 a.m., New York time, the Top 51 Rule expires for all NFL Clubs.
- Sept. 5, 8-9 Regular Season opens.
- Sept. 24 Beginning on the Tuesday following the third weekend of regular-season games, the claiming priority is based on the inverse order of the standing of clubs in the current season's games.
- Sept. 29 NFL International Series, Pittsburgh Steelers vs. Minnesota Vikings London England
- Oct. 7-9 Fall League Meeting, Washington, D.C.
- Oct. 15 Beginning the day after the conclusion of the sixth regularseason weekend and continuing through the day after the conclusion of the 11th regular-season weekend, clubs are permitted to begin practicing players on Reserve/ Physically Unable to Perform and Reserve/Non-Football Injury or Illness for a period not to exceed 21 days. Players may be activated during the 21-day practice period or prior to 4:00 p.m., New York time, on the day after the conclusion of the 21-day period.
- Oct. 27 NFL International Series, San Francisco 49ers vs. Jacksonville Jaguars, London, England
- Oct. 29 All trading ends for 2013 at 4 p.m., New York time.
- Oct. 30 Players with at least four previous pension-credited seasons are subject to the waiver system for the remainder of the regular season and postseason.
- Nov. 12 At 4:00 p.m., New York time, signing period ends for Franchise Players who are eligible to receive Offer Sheets.
- Nov. 12 Prior to 4:00 p.m., New York time, deadline for clubs to sign their unsigned Franchise and Transition Players, including Franchise Players who were eligible to receive Offer Sheets until this date. If still unsigned after this date. such players are prohibited from playing in the NFL in
- Nov. 12 Prior to 4:00 p.m., New York time, deadline for clubs to sign their Unrestricted Free Agents to whom the "June 1 Tender" was made. If still unsigned after this date, such players are prohibited from playing in the NFL in 2013.
- Nov. 12 Prior to 4:00 p.m., New York time, deadline for clubs to sign their Restricted Free Agents, including those to whom the "June 1 Tender" was made. If such players remain unsigned after this date, they are prohibited from playing in the NFL in 2013.
- Prior to 4:00 p.m., New York time, deadline for clubs to Nov. 12 sign their drafted rookies. If such players remain unsigned after this date, they are prohibited from playing in NFL in 2013
- Deadline at 4:00 p.m., New York time, for reinstatement Nov. 29 of players in Reserve List categories of Retired, Did Not Report, and Exclusive Rights, and of players who were placed on Reserve/Left Squad in a previous season.
- Dec. 29 17th Week of Regular-Season Games.
- Dec. 30 Clubs may begin signing free agent players for the 2014 season.
- Earliest permissible date for clubs to renegotiate or extend Dec. 30 the rookie contract of a drafted rookie who was selected in any round of the 2011 NFL Draft. Any permissible renegotiated or extended player contract will not be considered a rookie contract, and will not be subject to the rules that limit rookie contracts.
- Option exercise period begins for Fifth-Year Option for Dec. 30 First-Round Selections from the 2011 College Draft. To exercise the option, the club must give written notice to the player on or after December 30, 2013, but prior to May 3 2014

	FUTU	RE SUPER	BOWLS
ı	XLVIII	Feb. 2, 2014	MetLife Stadium;
ı			New York-New Jersey
ı	XLIX	Feb. 1, 2015*	University of Phoenix Stadium
ı			Glendale, Arizona
ı	L	Feb. 7, 2016*	Levi's Stadium;
ı			Santa Clara, Calif.
ı	LI	Feb. 5, 2017*	Reliant Stadium;
ı			Houston, Texas

^{*} Tentative date

PACKERS RADIO NETWORK

Wayne Larrivee and Larry McCarren enter their 15th season of broadcasts together across the Packers Radio Network in 2013. Though both are veteran broadcasters, the two were paired for the first time in 1999 to bring the color and excitement of Green Bay Packers football to fans throughout Wisconsin, Upper Michigan and four more-distant states.

arrivee, who grew up as a fan of the Packers in his native Lee, Mass., enters his 36th consecutive year broadcasting NFL games, having joined Green Bay's broadcast team after 14 seasons as the radio voice of the Chicago Bears (1985-98) on WGN and WMAQ Radio in Chicago. Earlier, he had done play-by-play of Kansas City Chiefs games for seven years (1978-84) on KCMO Radio in Kansas City. Known for his thorough preparation and his moderated, yet enthusiastic, call of the action, Larrivee's more-recent credits also include play-by-play for Big Ten Conference football and basketball for the Big Ten Network and NCAA basketball for Dial Global.

Highly decorated, the 58-year-old Larrivee was named Illinois Sportscaster of the Year in 1997 and is a seventime winner of the Silver Dome Award, presented by the Illinois Broadcasters Association, for best radio football play-by-play. He is also a four-time winner of a Midwest Emmy for Chicago Bulls basketball play-by-play. In May 2011, he was honored as Communicator of the Year by the Wisconsin Chapter of the Public Relations Society of America.

A 1977 graduate of Emerson College in Boston, he received the school's Alumni Achievement Award in June 2005. This year, the college appointed him to the Alumni Association board of directors. Larrivee also has done play-by-play of Chicago Bulls basketball on WGN-TV from 1991-2008, Chicago Cubs baseball, University of Iowa football, Quad Cities (Iowa) Angels minor league baseball, University of Missouri basketball and Kansas City Kings basketball games.

cCarren first joined the team's broadcasts in 1995, working his first four seasons with Jim Irwin and Max McGee. Inducted into the Packers Hall of Fame in 1992, he also is a favorite among television viewers in northeast Wisconsin. He is in his 25th year in Green Bay television and is currently the sports director with WGBA-TV. McCarren has four times been voted Wisconsin Sportscaster of the Year (1994, 1996, 2002, 2007) by the National Sportscasters and Sportswriters Association

An iron man at center for the Packers for 12 seasons (1973-84), McCarren played in 162 consecutive games – the fourth-longest streak in team history – helping him earn the nickname "Rock." He was voted to the Pro Bowl in 1982 and '83. Earlier, he had been a co-captain at the University of Illinois as both a junior and senior. McCarren, 60, originally is from Park Forest, Ill.

adio station WTMJ, which has been broadcasting the team's games since November 1929, continues its long-standing role as the flagship station of the Packers Radio Network.

The Packers Radio Network is made up of 50 stations in six states.



McCarren & Larrivee

WISCONSIN & UPPER MICHIGAN

Market	Call Letters, FrequencyWRL0 105.3 FM
Antigo	WRLO 105.3 FM
Appleton	.WHBY 1150 AM/WAPL 105.7 FM
	WBSZ 93.3 FM
	WBDL 102.9 FM
	WXR0 95.3 FM
	WBIZ 1400 AM/WBIZ 100.7 FM
Escanaba (Mich.)	
	KFIZ 1450 AM/WFON 107.1 FM
Fort Atkinson	WFAW 940 AM
	AM/WTAQ 97.5 FM/WIXX 101.1 FM
	WRLS 92.3 FM
	WJNR 101.5 FM
	WCLO 1230 AM/WJVL 99.9 FM
	WKTY 580 AM
	WIBA 1310 AM/WIBA 101.5 FM
	WLST 95.1 FM
	WRUP 98.3 FM
	WKEB 99.3 FM
	WTMJ 620 AM
	WCQM 98.3 FM
	WQPC 94.3 FM
	WCYE 93.7 FM
	WJMC 96.1 FM
	WRCO 100.9 FM
	.WEVR 1550 AM/WEVR 106.3 FM
Sheboygan	WHBL 1330 AM
	WXCX 105.7 FM
Sparta	WCOW 97.1 FM
	WSAU 99.9 FM
	WDSM 710 AM
	WSAU 550 AM
Whitehall	WHTL 102.3 FM

OTHER OUT-OF-STATE STATIONS

Market	Call Letters, Frequency
Des Moines (Iowa)	KPSZ 940 AM
Quad Cities (Illinois)	WFXN 1230 AM
Stillwater (Minn.)	KLBB 1220 AM
Sioux Falls (S.D.)	KS00 99.1 FM

GREEN BAY PACKERS BROADCAST PARTNERS

The Green Bay Packers and Journal Broadcast Group, with its stations Today's TMJ4 (WTMJ-TV) in Milwaukee and NBC 26 (WGBA-TV) in Green Bay, have a multiyear partnership to lead the Packers Television Network, providing year-round Packers programming, in addition to preseason games, to fans throughout Wisconsin and the Midwest.

Journal Broadcast Group also owns 620 WTMJ, the flagship radio station of the Packers Radio Network. In addition to the television programming, the partnership calls for an increase in cross-produced content with the radio network.

The Lambeau Field Atrium is the site of the Atrium Broadcast Center, a television studio that serves as a hub for regular on-site programming by WTMJ-TV and WGBA-TV, including news, sports and weather, throughout the year.

The broadcasting package includes:

■ Flagshipped by Milwaukee's WTMJ-TV and in conjunction with WGBA-TV in Green Bay, Packers preseason games are televised over a 14-station network throughout the state of Wisconsin, Upper Michigan, northeastern Minnesota, the Quad Cities and Des Moines in Iowa, Omaha in Nebraska and Honolulu in Hawaii.

PRESEASON BROADCAST TEAM

6

KEVIN HARLAN

Play-by-play announcer
Has called regular-season games or CBS
Sports since 1998 after four years with FOX
(1994-97) and is regarded as one of the finest
at his trade in the country. Provides play-by-play
for Monday Night Football games on Dial Global.
A veteran broadcaster, also "voices" NCAA
Tournament basketball games for CBS, as well
as NBA games for TNT. Owns a unique perspective on Packers football, having been raised in



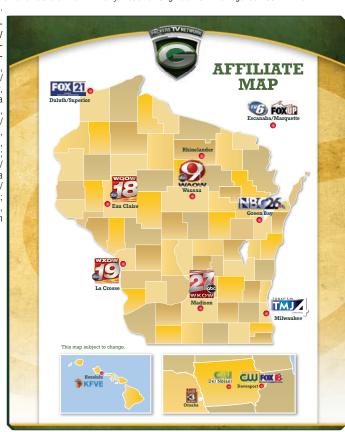
RICH GANNON Color analyst

Green Bay

The 18-year NFL veteran and former league MVP enters his eighth year in the Packers' preseason television booth. Officially retired from football in 2005 and teamed with Harlan for CBS Sports NFL broadcasts. Continues to to NFL broadcasts for CBS Sports and also cohosts a program on SiriusXM NFL Radio.

- A top-notch broadcast team that includes CBS's Kevin Harlan calling the play-by-play with fellow CBS broadcaster Rich Gannon providing the analysis.
- An informative half-hour pregame show prior to each preseason game featuring former Packers T Mark Tauscher.
- The Mike McCarthy Show and Packers Live with Larry McCarren originate from the Legends Room in the Lambeau Field Atrium.

In addition to flagship station WTMJ-TV and including WGBA-TV, the games are televised over WKOW/ABC, Madison, Wis.; WAOW/ ABC. Wausau/Rhinelander. Wis.; WXOW/ABC, La Crosse, Wis.; WQOW/ABC, Eau Claire, Wis.; WLUC/ NBC, Escanaba/Marquette, KQDS-TV/FOX, Mich.; Duluth/Superior, Minn.; KLJB-TV/FOX and KGCW/ CW, Davenport, Iowa (Quad Cities); KCWI-TV/ CW. Des Moines. Iowa: KMTV-TV/CBS, Omaha, Neb.; and KFVE-TV in Honolulu, Hawaii.



NFL TRANSACTION INFORMATION

WAIVERS

The waiver system is a procedure by which player contracts or NFL rights to players are made available by a club to other clubs in the league. During the procedure, the 31 other clubs either file claims to obtain the players or waive the opportunity to do so - thus the term "waiver." Claiming clubs are assigned players on a priority based on the inverse of won-and-lost standing. The claiming period is 24 hours from the first business day after the Super Bowl through the conclusion of the regular season. If a player passes through waivers unclaimed, he becomes a free agent. All waivers are no recall and no withdrawal. Under the Collective Bargaining Agreement, from the beginning of the waiver system each year through the trading deadline, any veteran who has acquired four years of pension credit is not subject to the waiver system if the club desires to release him. After the trading deadline, such players are subject to the waiver system.

ACTIVE/INACTIVE LIST

The Active/Inactive List is the principal status for players participating for a club. It consists of all players under contract who are eligible for preseason, regular-season and postseason games. Teams are permitted to open training camp with no more than 90 players under contract and thereafter must meet two mandatory roster reductions prior to the season opener. Teams will be permitted an Active List of 46 players and an Inactive List of seven players for each regular-season and postseason game. Teams also are permitted to establish Practice Squads of up to eight players who are eligible to participate in practice, but these players remain free agents and are eligible to sign with any other team in the league.

Aug. 27	Roster reduction to 75 players
Aug. 31	Roster reduction to 53 players
Sept. 1 Practice Squad	l established, up to eight players

In addition to the squad limits described above, the overall roster limit of 90 players remains in effect throughout the regular season and postseason. The overall limit is applicable to players on a team's Active, Inactive, and certain Exempt lists, players on the Practice Squad, and players on the Reserve List as Injured, Physically Unable to Perform, Non-Football Illness/Injury, and Suspended by Club.

RESERVE LIST

The Reserve List is a status for players who, for reasons of injury, retirement, military service, or other circumstances, are not immediately available for participation with a club. Players on Reserve/Injured are not eligible to practice or return to the Active/Inactive List in the same season that they are placed on Reserve. Players in the category of Reserve/Retired, Reserve/Did Not Report, Reserve/ Exclusive Rights, and players who were placed in the category of Reserve/Left Squad in a previous season may not be reinstated during the period from 30 days before the end of the regular season through the postseason.

TRADES

Unrestricted trading between the AFC and NFC is allowed in 2013 through October 29, after which trading will end until 2014

ANNUAL ACTIVE PLAYER LIMITS

NFL

Year(s)		<u>Limit</u>
1991-20°	10	45 * '
1985-90		45
1983-84		49
1982		. 45†-49
1975-77		43
1963		37
1957-58		35
1920		10

- ** 45 plus a third quarterback
- † 45 for first two games * 35 for first three games

ΔFI

Year(s)							L	i	mit
1966-69									.40
1965									.38
1964									.34
1962-63									.33
1960-61									.35

NFL FREE AGENCY MOVEMENT

The following chart details veteran free agents who signed with new teams:

	Hannatalata d	Destalated	T	Farmeli I.e.	T-1-1-
1002	Unrestricted 108		Transition	Franchise	Totals 121
1993		8	4	I	
1994	121	7	4	0	132
1995	171	6	2	0	179
1996	100	4	2	0	106
1997	86	2	2	0	90
1998	112	4	1	2	119
1999	115	2	1	0	118
2000	107	4	0	0	111
2001	93	4	0	0	97
2002	130	1	0	0	131
2003	111	5	1	0	117
2004	124	1	1	0	126
2005	104	3	0	0	107
2006	149	4	1	0	154
2007	126	4	0	0	130
2008	132	3	0	0	135
2009	128	0	0	0	128
2010	51	1	0	0	52
2011	163	Ó	Õ	Õ	163
2012	143	Õ	Õ	0	143
2012	1-10	J	J	J	170

NFL TIE-BREAKING PROCEDURES

The following procedures will be used to break standings ties for postseason playoffs and to determine regular-season schedules (NOTE – tie games count as one-half win and one-half loss for both clubs).

TO BREAK A TIE WITHIN A DIVISION

If, at the end of the regular season, two or more clubs in the same division finish with the best won-lost-tied percentage, the following steps will be taken until a champion is determined:

TWO CLUBS

- 1. Head-to-head (best won-lost-tied percentage in games between the clubs).
- Best won-lost-tied percentage in games played within the division.
- 3. Best won-lost-tied percentage in common games.
- Best won-lost-tied percentage in games played within the conference.
- 5. Strength of victory.
- 6. Strength of schedule.
- Best combined ranking among conference teams in points scored and points allowed.
- 8. Best combined ranking among all teams in points scored and points allowed.
- 9. Best net points in common games.
- 10. Best net points in all games.
- 11. Best net touchdowns in all games.
- 12 Coin toss

THREE OR MORE CLUBS

NOTE: If two clubs remain tied after a third club is eliminated during any step, tie-breaker reverts to Step 1 of the two-club format

- Head-to-head (best won-lost-tied percentage in games among the clubs).
- Best won-lost-tied percentage in games played within the division.
- 3. Best won-lost-tied percentage in common games.
- Best won-lost-tied percentage in games played within the conference.
- 5. Strength of victory
- 6. Strength of schedule.
- Best combined ranking among conference teams in points scored and points allowed.
- Best combined ranking among all teams in points scored and points allowed.
- 9. Best net points in common games.
- 10. Best net points in all games.
- 11. Best net touchdowns in all games.
- 12. Coin toss.

TO BREAK A TIE FOR THE WILD CARD TEAM

If it is necessary to break ties to determine the two Wild Card clubs from each conference, the following steps will be taken:

- If all the tied clubs are from the same division, apply division tie-breaker.

 Put the tied clubs are from different divisions, apply the tied clubs are from different divisions, apply the tied clubs are from different divisions.
- B. If the tied clubs are from different divisions, apply the following steps:

TWO CLUBS

- 1. Head-to-head, if applicable.
- Best won-lost-tied percentage in the games played within the conference.
- Best won-lost-tied percentage in common games, minimum of four.
- 4. Strength of victory.
- 5. Strength of schedule.
- Best combined ranking among conference teams in points scored and points allowed.
- Best combined ranking among all teams in points scored and points allowed.
- 8. Best net points in conference games.
- 9. Best net points in all games.
- 10. Best net touchdowns in all games.
- 11. Coin toss.

THREE OR MORE CLUBS

- Apply division tie-breaker to eliminate all but highestranked club in each division prior to proceeding to Step 2. The original seeding within a division upon application of the division tie-breaker remains the same for all subsequent applications of the procedure that are necessary to identify the Wild Card participants.
- Head-to-head sweep (apply only if one club has defeated each of the others or one club has lost to each of the others).
- Best won-lost-tied percentage in games played within the conference.
- Best won-lost-tied percentage in common games, minimum of four.
- Strength of victory.
- Strenath of schedule.
- Best combined ranking among conference teams in points scored and points allowed.
- Best combined ranking among all teams in points scored and points allowed.
- 9. Best net points in conference games.
- 10. Best net points in all games.
- 11. Best net touchdowns in all games.
- 12. Coin toss.

When the first Wild Card team has been identified, the procedure is repeated to name the second Wild Card (i.e., eliminate all but the highest-ranked club in each division prior to proceeding to Step 2). In situations where three teams from the same division are involved in the procedure, the original seeding of the teams remains the same for subsequent applications of the tie-breaker if the top-ranked team in that division qualifies for a Wild Card berth.

OTHER TIE-BREAKING PROCEDURES

- Only one club advances to the playoffs in any tiebreaking step. Remaining tied clubs revert to the first step of the applicable division or Wild Card tie-breakers. As an example, if two clubs remain tied in any tie-breaker step after all other clubs have been eliminated, the procedure reverts to Step 1 of the two-club format to determine the winner. When one club wins the tie-breaker, all other clubs revert to Step 1 of the applicable two-club or three-club format.
- In comparing records against common opponents among tied teams, the best won-lost-tied percentage is the deciding factor since teams may have played an unequal number of games.
- To determine home-field priority among division titlists, apply Wild Card tie-breakers.
- To determine home-field priority for Wild Card qualifiers, apply division tie-breakers (if teams are from the same division) or Wild Card tie-breakers (if teams are from different divisions).

TIE-BREAKING PROCEDURES FOR SELECTION MEETING

- Clubs not participating in the playoffs shall select in the first through 20th positions in reverse standings order.
- The Super Bowl winner is last and Super Bowl loser is next-to-last.
- The losers of the Conference Championship games shall select 29th and 30th based on won-lost-tied percentage.
- 4. The losers of the Divisional playoff games shall select 25th through 28th based on won-lost-tied percentage.
 - The losers of the Wild Card games shall select 21st through 24th based on won-lost-tied percentage.

If ties exist in any grouping except (2) above, such ties shall be broken by strength of schedule. If any ties cannot be broken by strength of schedule, the divisional or conference tie-breakers, if applicable, shall be applied. Any ties that still exist shall be broken by a coin flip.

VETERANS

BIOGRAPHY INDEX

	 	1		
Adderley, Herb 493	Franklin, Johnathan 254	Lombardi, Vince 521	Rodgers, Aaron	
Amosa, Jonathan 269	Fulton, David 273	Lovat, Mark 38	Ross, Jeremy	
Bakhtiari, David 250	Gerhart, Garth 273	Manning, Terrell 154	Rushing, John	
Ball, Russ 21	Gillett, Alex 274	Masthay, Tim 156	Savage, Donte	
Baniel, Paul 22	Gissendaner, Lee 55	Matthews, Clay 160	Seale, Sam	
Barclay, Don 70	Goode, Brett 106	McAdoo, Ben 45	Sherrod, Derek	
Barrington, Sam 266	Green, Alex 108	McCarthy, Mike 29	Shields, Sam	
Batty, Gordon "Red" 59	Greene, Kevin 43	McCurley, Scott 46	Sinkfield, Terrell	
Bennett, Edgar 40	Gregg, Forrest 493	McMillian, Jerron 166	Sitton, Josh	
Bostick, Brandon 269	Gutekunst, Brian 26	McNally, Johnny (Blood) 491	Slocum, Shawn	
Boyd, Josh 258	Harrell, Graham 111	Means, Loyce 275	Smith, Brandon	
Boykin, Jarrett 72	Harris, DuJuan 113	Michalske, Mike 492	Starks, James	
Brinker, Chad 54	Hawk, A.J 116	Miller, Jordan 168	Starr, Bart	
Brown, Matt 270	Hayward, Casey 122	Mock, Danny 58	Stoneburner, Jake	
Bulaga, Bryan 74	Herber, Arnie 492	Morton, Chad 47	Tavecchio, Giorgio	. 28
Burnett, Morgan 76	Highsmith, Alonzo 27	Moses, Dezman 170	Sullivan, Jon-Eric	
Burruss, Pepper 59	Hilgenberg, Joel 44	Moss, Winston 35	Taylor, Jim	
Bush, Jarrett 80	Hinkle, Clarke 491	Mulligan, Matthew 172	Taylor, Lane	
Campen, James 41	Hornung, Paul 493	Mulumba, Andy 276	Taylor, Ryan	
Canadeo, Tony 492	House, Davon 125	Murphy, Mark 14	Terry, Tim	
Capers, Dom 36	Hubbard, Cal 491	Neal, Mike 175	Thompson, Ted	
Clements, Tom 37	Hughes, Kevin 128	Nelson, Jordy 178	Tretter, JC	
Cobb, Randall 85	Hutson, Don 520	Newhouse, Marshall 183	Trgovac, Mike	
Coleman, B.J 270	Hyde, Micah 256	Nitschke, Ray 493	Van Pelt, Alex	
Connolly, Tim 23	Jackson, Thadeus 61	Nixon, James 277	Van Roten, Greg	
Cook, Glenn 54	Jennings, M.D 129	Owen, Mike 56	Walker, Tyrone	
Crosby, Mason 90	Johnson, Charles 262	Palmer, Nate 260	White, Myles	
Cunningham, Sederrik 271	Jolly, Johnny 132	Pease, Angelo 278	White, Reggie	
Daniels, Mike 95	Jones, Brad 135	Peña, Gilbert 278	Whitt Jr., Joe	
Datko, Andrew 272	Jones, Datone 246	Perry, Darren 48	Williams, D.J	
Davis, Rob 60	Jones, James 139	Perry, Nick 185	Williams, Richmond	
Davis, Willie 493	Jordan, Henry 494	Pickett, Ryan 187	Williams, Tramon	
Dietrich-Smith, Evan 97	Klein, Matt 62	Policy, Ed 24	Wilson, C.J	
Dorsey, Kevin 264	Kuhn, John 143	Powell, Chaz 279	Wojciechowski, John	
Dotson, Alonzo 56	Lacy, Eddie 248	Quarless, Andrew 193	Wolf, Eliot	
Eayrs, Mike 60	Lambeau, Curly 519	Raji, B.J	Wood, Willie	
Eckberg, Bob 61	Lang, T.J 149	Reed, Jarvis 279	Woodfin, Zac	
Finley, Jermichael 99	Lattimore, Jamari 152	Richardson, Sean 200	Worthy, Jerel	. 24
Fontenot, Jerry 42	Lewis, Patrick 275	Ringo, Jim 493		
Francois, Robert 103	Lofton, James 494	Robinson, Dave 494	<u> </u>	
	DETAIL ED MED	IA CHIDE INDEV	The same of the sa	
	DETAILED MED	IA GUIDE INDEX		

10-year stretch, Home W-L records, Best 197
100-catch seasons, All-time
100-yard receiving games, All-time 369
100-yard rushers, Multiple, Same game 225
100-yard rushing games, All-time368
1,000th Packers game
1,000-yard receivers, All-time
1,000-yard rushers, All-time
13 times world champions 460
14 times world champions?513
1936 championship team photo471
1961 NFL title, President Kennedy 340
1962 team photo
2012 review
Attendance
Game summaries
Game-by-game stats, Team 293
Opening-day roster
Participation, Player, Regular Season 294
Participation, Player, Postseason 296
Results, 2012290
Season Summary
Standings, NFL
Statistics, Individual defense 292
Statistics, Individual offense 291
Statistics, Individual special teams 292
Transactions
1st-round breakdowns, All-time, Draft263
1st-round picks, Trades involving554
2013 draft choices
2-point conversions, All-time
300-yard net passing efforts342
300-yard passing games, All-time
4 rounds, First, Most draft selections 102
4,000-yard passers, All-time
50th anniversary team, Packers
75th anniversary team, NFL
7-round era, Draft, Most selections, NFL91

A	
Abbreviations, NFL All-Pro history	. 496
Abbreviations, Opponent, Used in guide	. 342
Abbreviations, stadium A-L	. 385
Abbreviations, stadium, M-Z	. 400
Acme Packing Company	. 507
Active home tenures, Pro sports	. 579
Adderley, Herb, Biography	. 490
Address	
After the bye, W-L records, 1990-2012	
Airplane, Packers first to use	
All-Century team, Press-Gazette	
All-NFC selections	
All-Pro & Pro Bowl starter	
All-Pro abbreviations	
All-Pro selections, All-time	
All-Pros, Consensus	. 49
All-Rookie Team, PFW/PFWA, All-time	
All-time record, W-L	
All-time teams	
75th anniversary, NFL	
1946	
1957	
1969	
1976	
Alphabetical roster	
All-time	
2013	
Amenities upgrades, Lambeau Field	
America's Favorite Team	
Amosa, Jonathan.	
Annual player limits	
Annual statistical leaders	
Field goals made	. JOI
Interceptions	. JUI
Kickoff returns	. 30
Passing	. 3Di

X
Punting
В
Bakhtiari, David 250 Ball, Russ 21 Bariel, Paul 22 Barclay, Don. 70 Barrington, Sam 266 Batty, Gordon "Red" 59 Bears, Chicago, Loan from Packers 335 Before radio 511 Bell, Bert 523 Bellevue Park 584 Bengtson Period, The 509

Bennett, Edgar40	College players, Illegal use of
Best draft classes, Packers	College, Draft choices by
Best turnover margins, Packers history 343	College, Players by
Best-run franchises	Colleges who've produced most Packers 71
Bikes. Riding to practice	Colors. Team
Birth of a team and a legend507	Colts, Helmet
Bishop's Charities Game	Combinations, TD passes, Packers
Blackbourn Takes Over	Community Events, Atrium
Blackout policies, NFL	Community, Packers in
Blindness, Dillon and Comp	Comp, Irv, Limited vision
Block, Ed, Courage Award234	Compensatory draft choices, All-time 247
Blood, Johnny, Name origin	Compensatory system, Most picks 236
Blood, Johnny (McNally), Biography 491	Compensatory system, NFL Draft, Explained 236
Board of Directors	Conference calls, Media 607
Bonus choice, The, 1947-58265	Connolly, Tim
Boomerang Café	Consecutive seasons leading team, Tackles 117
Borchert Field	Consecutive wins, playoffs, over one team 488
Bostick, Brandon	Consensus All-Pros498
Bowl, The, Lambeau Field	Construction, Original, Lambeau Field 580
Boyd, Josh	Cook. Glenn
Boykin, Jarrett	Coordinators, All-time
Braisher, Dad, Packers G	Cost, Lambeau Field
Brand, The Green Bay Packers	
	Original
Bridges named after Packers	Expansion and Renovation, 2011-15578
Brinker, Chad	Redevelopment, 2000-03
Broadcast partners	Coverage tackles, Most, season
Broadcasting policies, NFL	Credentials, Media607
Brown, Matt270	Credits, Media Guide 4
Browns, Cleveland, helmet 167	Crosby, Mason
Built, How the Packers were	Cunningham, Sederrik271
Bulaga, Bryan74	Curly's Pub
Burnett, Morgan76	Cutdown dates, 2013 595
Burruss, Pepper59	
Bush, Jarrett	_
Butler, LeRoy, Lambeau Leap	D
Bye, After the, W-L records, Since 1990 174	Dallas Morning News, Sp. Teams rankings 89
bye, Aitel tile, W-L records, Silice 1990 174	Daniels, Mike
	Dates, Clinching, Packers
С	Dates, Important NFL
Calendar, NFL, 2013-14	Datko, Andrew
Calhoun, George	Davis, Rob
Camp dates	Davis, Willie, Biography
Camp, Unique in Green Bay 79	Daylight, Run to
Campen, James41	DD GrassMaster, 2007
	DD GrassMaster, 2007
Campen, James41	
Campen, James	Debuts, Head coaches, Packers 240
Campen, James 41 Canadeo, Tony, Biography 492 Capacity, Lambeau Field 576	Debuts, Head coaches, Packers
Campen, James. 41 Zanadeo, Tony, Biography 492 Sapacity, Lambeau Field 576 Zapers, Dom 36 Car pawned to save team 524	Debuts, Head coaches, Packers
Jampen, James. 41 Janadeo, Tony, Biography 492 Japacity, Lambeau Field 576 Japers, Dom 36 Jaer pawned to save team 524 Jareer leaders, All-time franchise	Debuts, Head coaches, Packers .240 Decade, Packers by .459 December/January, Packers in, since 2000 .108 December, Warmest home games .81 Dedication date, Lambeau Field .576
Jampen, James. 41 Janadeo, Tony, Biography 492 Japacity, Lambeau Field 576 Japers, Dom 36 Jar pawned to save team 524 Jacere leaders, All-time franchise 371	Debuts, Head coaches, Packers
Campen, James 41 Janadeo, Tony, Biography 492 Japacity, Lambeau Field 576 Japers, Dom 36 Jar pawned to save team 524 Jacarer leaders, All-time franchise 371 Passing 371 Receiving 371	Debuts, Head coaches, Packers
Jampen, James. 41 Lanadeo, Tony, Biography 492 Appacity, Lambeau Field 576 Appers, Dom 36 Car pawned to save team 524 Aareer leaders, All-time franchise 2371 Passing 371 Receiving 371 Rushing yards 371	Debuts, Head coaches, Packers
Jampen, James. 41 Janadeo, Tony, Biography 492 Japacity, Lambeau Field 576 Japers, Dom. 36 Jar pawned to save team 524 Jareer leaders, All-time franchise 371 Receiving. 371 Rushing yards 371 Jarr, Joe. 523	Debuts, Head coaches, Packers
Jampen, James. 41 Janadeo, Tony, Biography 492 Japacity, Lambeau Field 576 Japers, Dom 36 Jar pawned to save team 524 Jareer leaders, All-time franchise 371 Passing 371 Receiving 371 Rushing yards 371 Jarr, Joe 523 Jarried off the field, Coaches 347	Debuts, Head coaches, Packers
Jampen, James. 41 Janadeo, Tony, Biography 492 Japacity, Lambeau Field 576 Japers, Dom 36 Jacar pawned to save team 524 Jareer leaders, All-time franchise 2371 Passing 371 Receiving 371 Rushing yards 371 Jarr, Joe 523 Jarrid off the field, Coaches 347 Jentral, NFC, All-time vs 459	Debuts, Head coaches, Packers
Jampen, James. 41 Janadeo, Tony, Biography 492 Japacity, Lambeau Field 576 Japers, Dom 36 Jar pawned to save team 524 Jareer leaders, All-time franchise 371 Receiving 371 Rushing yards 371 Jarri, Joe 523 Jarrid off the field, Coaches 347 Jentral, NFC, All-time vs 459 Jentral, NFC, Composite standings 180	Debuts, Head coaches, Packers 240 Decade, Packers by 459 December/January, Packers in, since 2000 108 December, Warmest home games 81 Dedication date, Lambeau Field 576 Defeat, Largest margins of 459 Defending world champs, Packers vs. 115 Defense, NFL rankings, All-time 348 Defensive backs, Limited vision 349 Defensive coordinators, All-time 244 Defensive WVP, NFL 498 Defensive scores, 1950-2012 330
Jampen, James. 41 Jamadeo, Tony, Biography 492 Japacity, Lambeau Field 576 Japers, Dom 36 Jar pawned to save team 524 Jareer leaders, All-time franchise 9371 Passing 371 Receiving 371 Rushing yards 371 Jarri, Joe 523 Jarried off the field, Coaches 347 Zentral, NFC, All-time vs 459 Jentral, NFC, Composite standings 180 Jentruly teams, Press-Gazette 516	Debuts, Head coaches, Packers 240 Decade, Packers by 459 December/January, Packers in, since 2000 108 December/January, Packers in, since 2000 108 December, Warmest home games 81 Dedication date, Lambeau Field 576 Defeat, Largest margins of 459 Defending world champs, Packers vs. 115 Defense, NFL rankings, All-time 348 Defensive backs, Limited vision 349 Defensive Coordinators, All-time 244 Defensive MVP, NFL 498 Defensive scores, 1950-2012 130 Defunct teams, Packers vs. 375
Jampen, James. 41 Jamadeo, Tony, Biography 492 Japacity, Lambeau Field 576 Japers, Dom 36 Jacar pawned to save team 524 Jareer leaders, All-time franchise 23 Passing 371 Receiving 371 Rushing yards 371 Jarri, Joe 523 Sarride off the field, Coaches 347 Zentral, NFC, All-time vs 459 Zentral, NFC, Composite standings 180 Jentury teams, Press-Gazette 516 Zhallenges, instant replay, since 1999 216	Debuts, Head coaches, Packers 240 Decade, Packers by 459 December/January, Packers in, since 2000 108 December, Warmest home games 81 Dedication date, Lambeau Field 576 Defeat, Largest margins of 459 Defenading world champs, Packers vs. 115 Defense, NFL rankings, All-time 348 Defensive backs, Limited vision 349 Defensive coordinators, All-time 244 Defensive WPV, NFL 498 Defensive scores, 1950-2012 130 Defunct teams, Packers vs. 375 Development, Lambeau Field, 2013 25
Jampen, James. 41 Janadeo, Torny, Biography 492 Japacity, Lambeau Field 576 Japers, Dom 36 Jar pawned to save team 524 Jareer leaders, All-time franchise 371 Receiving 371 Rushing yards 371 Jarri, Joe 523 Jarried off the field, Coaches 347 Jentral, NFC, All-time vs 459 Jentral, NFC, Composite standings 180 Jentruly teams, Press-Gazette 516 Jallenges, instant replay, since 1999 216 Champions, Defending, Packers vs 115	Debuts, Head coaches, Packers 240 Decade, Packers by 459 December/January, Packers in, since 2000 108 December, Warmest home games 81 Dedication date, Lambeau Field 576 Defeat, Largest margins of 459 Defending world champs, Packers vs. 115 Defense, NFL rankings, All-time 348 Defensive backs, Limited vision 349 Defensive coordinators, All-time 244 Defensive world, NFL 498 Defensive scores, 1950-2012 130 Defunct teams, Packers vs. 375 Development, Lambeau Field, 2013 25 Developmental squad, First 574
Jampen, James. 41 Jamadeo, Tony, Biography 492 Japacity, Lambeau Field 576 Japers, Dom 36 Jaer pawned to save team 524 Jareer leaders, All-time franchise 71 Passing 371 Receiving 371 Rushing yards 371 Jarr, Joe 523 Jarried off the field, Coaches 347 Jentral, NFC, Composite standings 180 Jentruly teams, Press-Gazette 516 Zhallenges, instant replay, since 1999 216 Johampions, Defending, Packers vs 115 Zhampionships, Most World 460	Debuts, Head coaches, Packers 240 Decade, Packers by 459 December/January, Packers in, since 2000 108 December/January, Packers in, since 2000 108 December, Warmest home games 81 Dedication date, Lambeau Field 576 Defeat, Largest margins of 459 Defending world champs, Packers vs. 115 Defense, NFL rankings, All-time 348 Defensive backs, Limited vision 349 Defensive coordinators, All-time 244 Defensive coordinators, All-time 498 Defensive scores, 1950-2012 130 Defunct teams, Packers vs. 375 Development, Lambeau Field, 2013 25 Developmental squad, First. 574 Devine Days, The 509
Jampen, James. 41 Jampen, James. 49 Janadeo, Tony, Biography 492 Japars, Jambeau Field 576 Japers, Dom 36 Jare Parmed to save team 524 Jareer leaders, All-time franchise 237 Passing 371 Receiving 371 Rushing yards 371 Jarr, Joe 523 Jarrido off the field, Coaches 347 Zentral, NFC, All-time vs 459 Zentral, NFC, Composite standings 180 Entury teams, Press-Gazette 516 Zhallenges, instant replay, since 1999 216 Zhampionships, Most World 460 Zhampionships, Met, Seasons 4	Debuts, Head coaches, Packers 240 Decade, Packers by 459 December/January, Packers in, since 2000 108 December, Warmest home games 81 Dedication date, Lambeau Field 576 Defeat, Largest margins of 459 Defenating world champs, Packers vs. 115 Defense, NFL rankings, All-time 348 Defensive backs, Limited vision 349 Defensive coordinators, All-time 244 Defensive wWP, NFL 498 Defensive scores, 1950-2012 130 Defunct teams, Packers vs. 375 Development, Lambeau Field, 2013 25 Development Some 509 Devine, Dan, Minicamp origin 559 Devine, Dan, Minicamp origin 555
Jampen, James. 41 Jamadeo, Tony, Biography 492 Japacity, Lambeau Field 576 Japers, Dom 36 Jaer pawned to save team 524 Jareer leaders, All-time franchise 71 Passing 371 Receiving 371 Rushing yards 371 Jarr, Joe 523 Jarried off the field, Coaches 347 Jentral, NFC, Composite standings 180 Jentruly teams, Press-Gazette 516 Zhallenges, instant replay, since 1999 216 Johampions, Defending, Packers vs 115 Zhampionships, Most World 460	Debuts, Head coaches, Packers 240 Decade, Packers by 459 December/January, Packers in, since 2000 108 December/January, Packers in, since 2000 108 December, Warmest home games 81 Dedication date, Lambeau Field 576 Defeat, Largest margins of 459 Defending world champs, Packers vs. 115 Defense, NFL rankings, All-time 348 Defensive backs, Limited vision 349 Defensive coordinators, All-time 244 Defensive coordinators, All-time 498 Defensive scores, 1950-2012 130 Defunct teams, Packers vs. 375 Development, Lambeau Field, 2013 25 Developmental squad, First. 574 Devine Days, The 509
Jampen, James. 41 Jampen, James. 49 Janadeo, Tony, Biography 492 Japars, Jambeau Field 576 Japers, Dom 36 Jare Parmed to save team 524 Jareer leaders, All-time franchise 237 Passing 371 Receiving 371 Rushing yards 371 Jarr, Joe 523 Jarrido off the field, Coaches 347 Zentral, NFC, All-time vs 459 Zentral, NFC, Composite standings 180 Entury teams, Press-Gazette 516 Zhallenges, instant replay, since 1999 216 Zhampionships, Most World 460 Zhampionships, Met, Seasons 4	Debuts, Head coaches, Packers 240 Decade, Packers by 459 December/January, Packers in, since 2000 108 December, Warmest home games 81 Dedication date, Lambeau Field 576 Defeat, Largest margins of 459 Defenating world champs, Packers vs. 115 Defense, NFL rankings, All-time 348 Defensive backs, Limited vision 349 Defensive coordinators, All-time 244 Defensive wWP, NFL 498 Defensive scores, 1950-2012 130 Defunct teams, Packers vs. 375 Development, Lambeau Field, 2013 25 Development Some 509 Devine, Dan, Minicamp origin 559 Devine, Dan, Minicamp origin 555
Jampen, James. 41 Jampen, James. 49 Janadeo, Tony, Biography 492 Japarotty, Lambeau Field 576 Japers, Dom 36 Jaer pawned to save team 524 Jareer leaders, All-time franchise 371 Receiving 371 Rushing yards 371 Jarr, Joe 523 Jarried off the field, Coaches 347 Jentral, NFC, Composite standings 180 Jentral, NFC, Composite standings 180 Jentral, Spress-Gazette 516 Challenges, instant replay, since 1999 216 Championships, Most World 460 Championships, Most World 460 Charrity games 506 Cherrleaders, Packers 188	Debuts, Head coaches, Packers 240 Decade, Packers by 459 December/January, Packers in, since 2000 108 December/January, Packers in, since 2000 108 December, Warmest home games 81 Dedication date, Lambeau Field 576 Defeat, Largest margins of 459 Defending world champs, Packers vs. 115 Defense, NFL rankings, All-time 348 Defensive Acks, Limited Vision 349 Defensive coordinators, All-time 244 Defensive Coordinators, All-time 248 Defensive scores, 1950-2012 130 Defunct teams, Packers vs. 375 Development, Lambeau Field, 2013 25 Developmental squad, First 574 Devine Days, The 509 Devine, Dan, Minicamp origin 155 Did not play, Appeared on roster 193 Dietrich-Smith, Evan 97
Jampen, James. 41 Janadeo, Tony, Biography 492 Japacity, Lambeau Field 576 Japers, Dom 36 Jacar pawned to save team 524 Jarear leaders, All-time franchise 28 Passing 371 Receiving 371 Rushing yards 371 Jarr, Joe 523 Jarrido off the field, Coaches 347 Zentral, NFC, Cill-time vs 459 Zentral, NFC, Composite standings 180 Century teams, Press-Gazette 516 Zhallenges, instant replay, since 1999 216 Zhampionships, Most World 460 Zhampionships, Most World 460 Zhampionships, NFL, Seasons 4 Zharty games 506 Cheerleaders, Packers 188 Zheerleaders, Packers first to have 515	Debuts, Head coaches, Packers 240 Decade, Packers by 459 December/January, Packers in, since 2000 108 December, Warmest home games 81 Dedication date, Lambeau Field 576 Defeat, Largest margins of 459 Defending world champs, Packers vs. 115 Defense, NFL rankings, All-time 348 Defensive backs, Limited vision 349 Defensive Coordinators, All-time 244 Defensive WPV, NFL 498 Defensive scores, 1950-2012 130 Defunct teams, Packers vs. 375 Development, Lambeau Field, 2013 25 Development, Lambeau Field, 2013 25 Devine Days, The 509 Devine, Dan, Minicamp origin 155 Did not play, Appeared on roster 193 Dietrich-Smith, Evan 93 Dillion, Bobby, Limited vision 349
Jampen, James. 41 Jampen, James. 41 Janadeo, Tony, Biography 492 Janadeo, Tony, Biography 492 Japars, Dom 36 Jar pawned to save team 524 Jar pawned to save team 371 Receiving 371 Receiving 371 Rushing yards 327 Jarried off the field, Coaches 347 Jentral, NFC, All-time vs 459 Jentral, NFC, Composite standings 180 Jentral, NFC, Composite standings 180 Jentral, NFC, Seasons 460 Jampionships, Most World 460 Jampionships, MFL, Seasons 4 Jeartify qames 506 Sheerleaders, Packers 188 Jeerleaders, Packers first to have 515 Thesney, Kenny, concert 590	Debuts, Head coaches, Packers 240 Decade, Packers by 459 December, Warmest home games 81 Dedication date, Lambeau Field 576 Defeat, Largest margins of 459 Defending world champs, Packers vs. 115 Defense, NFL rankings, All-time 348 Defensive backs, Limited vision 349 Defensive coordinators, All-time 244 Defensive world, NFL 498 Defensive scores, 1950-2012 130 Defunct teams, Packers vs. 375 Development, Lambeau Field, 2013 25 Developmental squad, First 574 Devine, Dar, Minicamp origin 155 Did not play, Appeared on roster 193 Dietrich-Smith, Evan 97 Dillon, Bobby, Limited vision 349 Directions, Lambeau media 607
Jampen, James. 41 Jampen, James. 49 Janadeo, Tony, Biography 492 Japars, Dom 36 Japers, Dom 36 Jare pawned to save team 524 Jare leaders, All-time franchise Passing Passing 371 Receiving 371 Rushing yards 371 Jarr, Joe 523 Jarried off the field, Coaches 347 Jentral, NFC, Composite standings 180 Jentral, NFC, Composite standings 180 Jentral, Press-Gazette 516 Challenges, instant replay, since 1999 216 Championships, Most World 460 Championships, Most World 460 Charping ames 506 Cherleaders, Packers 188 Cheerleaders, Packers first to have 515 Chesney, Kenny, concert 590 Chronology, Packers franchise 513	Debuts, Head coaches, Packers 240 Decade, Packers by 459 December/January, Packers in, since 2000 108 December, Warmest home games 81 Dedication date, Lambeau Field 576 Defeat, Largest margins of 459 Defending world champs, Packers vs. 115 Defense, NFL rankings, All-time 348 Defensive backs, Limited vision 349 Defensive coordinators, All-time 244 Defensive wWP, NFL 498 Defensive scores, 1950-2012 130 Defunct teams, Packers vs. 375 Development, Lambeau Field, 2013 25 Development al squad, First 574 Devine Days, The 509 Devine, Dan, Minicamp origin 155 Did not play, Appeared on roster 193 Dietrich-Smith, Evan 97 Dillon, Bobby, Limited vision 349 Directions, Lambeau media 607 Directions, Lambeau media 607 Directions, Lambeau media 607 Directions, Staff 20
Jampen, James. 41 Zanadeo, Tony, Biography 492 Zapacity, Lambeau Field 576 Japers, Dom 36 Zare pawned to save team 524 Zare leaders, All-time franchise 28 Passing 371 Receiving 371 Rushing yards 371 Zarr, Joe. 523 Zarrid off the field, Coaches 347 Zentral, NFC, Cill-time vs 459 Zentral, NFC, Composite standings 180 Century teams, Press-Gazette 516 Zhallenges, instant replay, since 1999 216 Zhampionships, Most World 460 Zhampionships, Most World 460 Zhampionships, NFL, Seasons 4 Zheridaders, Packers 188 Zheerleaders, Packers first to have 515 Zhessey, Kenny, concert 590 Zhonology, Packers franchise 513 Zhy Stadium (old) 584	Debuts, Head coaches, Packers
Jampen, James. 41 Jampen, James. 41 Janadeo, Tony, Biography 492 Janadeo, Tony, Biography 492 Japars, Dom 36 Jar pawned to save team 524 Jar pawned to save team 371 Receiving 371 Rushing yards 371 Jarr, Joe 523 Jarried off the field, Coaches 347 Jentral, NFC, All-time vs 459 Jentral, NFC, Composite standings 180 Jentral, NFC, Composite standings 180 Jentral, NFC, Sessons 14 Jampions, Defending, Packers vs 115 Jampionships, Most World 460 Amarylonships, MS, Seasons 4 Aberleaders, Packers 188 Theerleaders, Packers first to have 515 Theseney, Kenny, concert 590 Thronology, Packers franchise 513 Joly Stadium (o	Debuts, Head coaches, Packers 240 Decade, Packers by 459 December, Warmest home games 81 Dedication date, Lambeau Field 576 Defeat, Largest margins of 459 Defeat, Largest margins of 459 Defending world champs, Packers vs. 115 Defense, NFL rankings, All-time 348 Defensive backs, Limited vision 349 Defensive coordinators, All-time 244 Defensive world, NFL 498 Defensive scores, 1950-2012 130 Defunct teams, Packers vs. 375 Development, Lambeau Field, 2013 25 Developmental squad, First. 574 Devine, Dar, Minicamp origin 155 Did not play, Appeared on roster 193 Dietrich-Smith, Evan 97 Dillon, Bobby, Limited vision 349 Directions, Lambeau media 607 Dirsctions, Lambeau media 607 Dirsctions, Lambeau media 577 Division-clinching dates, Packers 336 Disabled seating, Lambeau Field 577 Division-clinching dates, Packers 336 Disabled seating, Lambeau Field 577 Division-clinching dates, Packers 336
Jampen, James. 41 Jampen, James. 49 Janadeo, Tony, Biography 492 Japars, Dom 36 Japers, Dom 36 Jare pawned to save team 524 Jare Feer leaders, All-time franchise 237 Passing 371 Receiving 371 Rushing yards 371 Jarr, Joe 523 Jarried off the field, Coaches 347 Jentral, NFC, Composite standings 180 Jentral, NFC, Composite standings 180 Jentral, NFC, Composite standings 180 Challenges, instant replay, since 1999 216 Champions, Defending, Packers vs 115 Championships, Most World 460 Championships, NFL, Seasons 4 Abarity games 506 Cheerleaders, Packers 188 Cheerleaders, Packers first to have 515 Chesney, Kenny, concert 590 Chronology, Packers franchise 513 Sibis Stadium (old) 584 Jaksese, Best d	Debuts, Head coaches, Packers 240 Decade, Packers by 459 December/January, Packers in, since 2000 108 December, Warmest home games 81 Dedication date, Lambeau Field 576 Deflad, Largest margins of 459 Deflending world champs, Packers vs. 115 Defense, NFL rankings, All-time 348 Defensive backs, Limited vision 349 Defensive coordinators, All-time 244 Defensive wWP, NFL 498 Defensive scores, 1950-2012 130 Defunct teams, Packers vs. 375 Development, Lambeau Field, 2013 25 Development al squad, First 574 Devine Days, The 509 Devine, Dan, Minicamp origin 155 Did not play, Appeared on roster 193 Dietrich-Smith, Evan 97 Dillon, Bobby, Limited vision 349 Directions, Lambeau media 607 Division-clinching dates, Packers 336 Division titles, Most, Since 1995 205 Division titles, Most, Since 1995 205
Jampen, James. 41 Zanadeo, Tony, Biography 492 Zapacity, Lambeau Field 576 Japers, Dom 36 Zar pawned to save team 524 Zareer leaders, All-time franchise 28 Passing 371 Receiving 371 Rushing yards 371 Zarr, Joe. 523 Zarrid off the field, Coaches 347 Zentral, NFC, Cill-time vs. 459 Zentral, NFC, Composite standings 180 Century teams, Press-Gazette 516 Zhallenges, instant replay, since 1999 216 Zhampionships, Most World 460 Zhampionships, Most World 460 Zhampionships, NFL, Seasons 4 Zherieaders, Packers 188 Zheerleaders, Packers 188 Zheerleaders, Packers franchise 515 Zhessey, Kenny, concert 590 Zhonology, Packers franchise 513 Zhy Stadium (old) 584 Zhair, John 507 Zlassies, Best draft, Packe	Debuts, Head coaches, Packers 240 Decade, Packers by
Jampen, James. 41 Jampen, James. 41 Janadeo, Tony, Biography 492 Janadeo, Tony, Biography 492 Japars, Dom 36 Jaer pawned to save team 524 Jaer pawned to save team 524 Jarre Jeders, All-time franchise 71 Passing 371 Receiving 371 Rushing yards 371 Zarr, Joe 523 Zarried off the field, Coaches 347 Jentral, NFC, All-time vs 459 Jentral, NFC, Composite standings 180 Zentral, NFC, Composite standings 180 Zentral, NFC, Sepacette 516 Zhallenges, instant replay, since 1999 216 Zhampions, Defending, Packers vs 115 Zhampionships, Most World 460 Zhampionships, MFL, Seasons 4 Zherital, Seasons 4 Zherital, Seasons 4 Zherital, Seasons 4 Zherital, Seasons 4 Zherital, Seasons 515	Debuts, Head coaches, Packers 240 Decade, Packers by
Jampen, James. 41 Jampen, James. 41 Zapacity, Lambeau Field 576 Japers, Dom 36 Sar pawned to save team 524 Zareer leaders, All-time franchise 371 Passing 371 Receiving 371 Rushing yards 371 Jarr, Joe 523 Jarried off the field, Coaches 347 Jentral, NFC, Composite standings 180 Pentral, NFC, Composite standings 180 Challenges, instant replay, since 1999 216 Champions, Defending, Packers vs 115 Championships, Most World 460 Championships, NFL, Seasons 4 Abarity games 506 Cheerleaders, Packers 188 Cheerleaders, Packers first to have 515 Thesney, Kenny, concert 590 Thornology, Packers franchise 513 Jiky Stadium (old) 584 Jassiest draft, Packers 150 Jassiest organization 15 Jeweland Browns helme	Debuts, Head coaches, Packers 240 Decade, Packers by 459 December/January, Packers in, since 2000 108 Dedication date, Lambeau Field 576 Defeast, Largest margins of 459 Defense, MFL rankings, All-time 348 Defensive backs, Limited vision 349 Defensive backs, Limited vision 349 Defensive coordinators, All-time 244 Defensive wWP, NFL 498 Defensive coordinators, All-time 244 Defensive bufy, NF, 180 130 Development, Lambeau Field, 2013 25 Development, Lambeau Field, 2013 25 Development, Lambeau Field, 2013 25 Devine, Dan, Minicamp origin 155 Did not play, Appeared on roster 193 Dietrich-Smith, Evan 97 Dillon, Bobby, Limited vision 349 Directory, Staff 2 Disabled seating, Lambeau Field 577 Division-clinching dates, Packers 336 Division titles, Most, Since 1995 205 Division titles, Most, Since 1995 205 Division titles, Seasons, Packers history 44 Dollie Gray, Imposter, 1923 142 Dorsey, Kevin 264
Jampen, James. 41 Jampen, James. 41 Janadeo, Tony, Biography 492 Janadeo, Tony, Biography 492 Janadeo, Tony, Biography 492 Japers, Dom 36 Jar pawned to save team 524 Jare pawned to save team 371 Receiving 371 Receiving 371 Passing 371 Part Jare 523 Jarried off the field, Coaches 347 Jentral, NFC, All-time vs. 459 Jentral, NFC, Composite standings 180 Jentral, NFC, MPC, Composite standings 180 Zhampionships, Instant replay, since 1999 216 Zhampionships, Most World 460 Zhampionships, Most World 460 Zhampionships, MPL, Seasons 4 Zhearity quames 506 Zheerladders, Packers first to hav	Debuts, Head coaches, Packers 240 Decade, Packers by
Jampen, James. 41 Jampen, James. 41 Janadeo, Tony, Biography 492 Janadeo, Tony, Biography 492 Janadeo, Tony, Biography 492 Japers, Dom 36 Jac pawned to save team 524 Jaren Garpamed to save team 524 Jaren Geren Garpane 371 Receiving 371 Rushing yards 371 Jarr, Joe 523 Jarried off the field, Coaches 347 Jentral, NFC, Composite standings 180 Jentral, NFC, Composite standings 180 Jentral, NFC, Composite standings 180 Jentral, NFC, Sarcette 516 Shallenges, instant replay, since 1999 216 Shampions, Defending, Packers vs 115 Championships, Most World 460 Championships, MFL, Seasons 4 Abarity games 506 Sheerleaders, Packers 188 Sheerleaders, Packers first to have 515 Sheerleaders, Packers first to have 515	Debuts, Head coaches, Packers 240 Decade, Packers by 459 December/January, Packers in, since 2000 108 Defieat, Largest margins of 459 Defeat, Largest margins of 459 Defeat, Largest margins of 459 Defense, MFL rankings, All-time 348 Defensive backs, Limited vision 349 Defensive backs, Limited vision 349 Defensive backs, Limited vision 244 Defensive backs, Limited vision 375 Development, Lambeau Field, 2013 25 Development, Lambeau Field, 2013 25 Devine Days, The 509 Devine, Days, The 509 Devine, Dan, Minicamp origin 155 Did not play, Appeared on roster 193 Dietrich-Smith, Evan 97 Dillion, Bobby, Limited vision 349 Directions, Lambeau media 607 Directions, Lambeau media 577 Division-clinching dates, Packers 336 Division titles, Most, Since 1995 205 Division titles, Seasons, Packers history 44 Dorsey, Kevin 264 Dorsey, Kevin 264 Doratt 450
Jampen, James. 41 Jampen, James. 41 Zapacity, Lambeau Field 576 Japers, Dom 36 Sar pawned to save team 524 Zareer leaders, All-time franchise 28 Passing 371 Receiving 371 Rushing yards 371 Jarr, Joe 523 Zarrid off the field, Coaches 347 Zentral, NFC, All-time vs 459 Zentral, NFC, Composite standings 180 Zentry Lems, Press-Gazette 516 Challenges, instant replay, since 1999 216 Zhampionships, Most World 460 Zhampionships, Most World 460 Zhampionships, NFL, Seasons 4 Zheerleaders, Packers 188 Zheerleaders, Packers 188 Zheerleaders, Packers first to have 515 Zhessey, Kenny, concert 590 Zhessey, Kenny, concert 590 Zhessey, Kenny, concert 513 Zhessey, Sest draft, Packers 150 Zlasses, Best draft,	Debuts, Head coaches, Packers 240 Decade, Packers by 459 December/January, Packers in, since 2000 108 December/January, Packers 816 Defiast, Largest margins of 459 Defeast, Largest margins of 459 Defense, NET, Largest, Mal-time 348 Defensive backs, Limited vision 349 Defensive backs, Limited vision 349 Defensive bufy, NFL 498 Defensive Coordinators, All-time 244 Defensive WPV, NFL 498 Defensive coordinators, All-time 244 Defensive wMVP, NFL 498 Defensive scores, 1950-2012 130 Defunct teams, Packers vs. 375 Development, Lambeau Field, 2013 25 Development, Lambeau Field, 2013 349 Dietrich-Smith, Evan 97 Dillion, Bobby, Limited vision 349 Directory, Staff 2 Disabled seating, Lambeau Field 577 Division-clinching dates, Packers 336 Division titles, Most, Since 1995 205 Division titles of the second of
Jampen, James. 41 Jampen, James. 41 Janadeo, Tony, Biography 492 Janadeo, Tony, Biography 492 Janadeo, Tony, Biography 492 Japers, Dom 36 Jac pawned to save team 524 Jaren Garpamed to save team 524 Jaren Geren Garpane 371 Receiving 371 Rushing yards 371 Jarr, Joe 523 Jarried off the field, Coaches 347 Jentral, NFC, Composite standings 180 Jentral, NFC, Composite standings 180 Jentral, NFC, Composite standings 180 Jentral, NFC, Sarcette 516 Shallenges, instant replay, since 1999 216 Shampions, Defending, Packers vs 115 Championships, Most World 460 Championships, MFL, Seasons 4 Abarity games 506 Sheerleaders, Packers 188 Sheerleaders, Packers first to have 515 Sheerleaders, Packers first to have 515	Debuts, Head coaches, Packers 240 Decade, Packers by 459 December/January, Packers in, since 2000 108 Defieat, Largest margins of 459 Defeat, Largest margins of 459 Defeat, Largest margins of 459 Defense, MFL rankings, All-time 348 Defensive backs, Limited vision 349 Defensive backs, Limited vision 349 Defensive backs, Limited vision 244 Defensive backs, Limited vision 375 Development, Lambeau Field, 2013 25 Development, Lambeau Field, 2013 25 Devine Days, The 509 Devine, Days, The 509 Devine, Dan, Minicamp origin 155 Did not play, Appeared on roster 193 Dietrich-Smith, Evan 97 Dillion, Bobby, Limited vision 349 Directions, Lambeau media 607 Directions, Lambeau media 577 Division-clinching dates, Packers 336 Division titles, Most, Since 1995 205 Division titles, Seasons, Packers history 44 Dorsey, Kevin 264 Dorsey, Kevin 264 Doratt 450
Jampen, James. 41 Jampen, James. 41 Zapacity, Lambeau Field 576 Japers, Dom 36 Sar pawned to save team 524 Zareer leaders, All-time franchise 28 Passing 371 Receiving 371 Rushing yards 371 Jarr, Joe 523 Zarrid off the field, Coaches 347 Zentral, NFC, All-time vs 459 Zentral, NFC, Composite standings 180 Zentry Lems, Press-Gazette 516 Challenges, instant replay, since 1999 216 Zhampionships, Most World 460 Zhampionships, Most World 460 Zhampionships, NFL, Seasons 4 Zheerleaders, Packers 188 Zheerleaders, Packers 188 Zheerleaders, Packers first to have 515 Zhessey, Kenny, concert 590 Zhessey, Kenny, concert 590 Zhessey, Kenny, concert 513 Zhessey, Sest draft, Packers 150 Zlasses, Best draft,	Debuts, Head coaches, Packers 240 Decade, Packers by 459 December/January, Packers in, since 2000 108 December/January, Packers 816 Defiast, Largest margins of 459 Defeast, Largest margins of 459 Defense, NET, Largest, Mal-time 348 Defensive backs, Limited vision 349 Defensive backs, Limited vision 349 Defensive bufy, NFL 498 Defensive Coordinators, All-time 244 Defensive WPV, NFL 498 Defensive coordinators, All-time 244 Defensive wMVP, NFL 498 Defensive scores, 1950-2012 130 Defunct teams, Packers vs. 375 Development, Lambeau Field, 2013 25 Development, Lambeau Field, 2013 349 Dietrich-Smith, Evan 97 Dillion, Bobby, Limited vision 349 Directory, Staff 2 Disabled seating, Lambeau Field 577 Division-clinching dates, Packers 336 Division titles, Most, Since 1995 205 Division titles of the second of
Jampen, James. 41 Jampen, James. 41 Janadeo, Tony, Biography 492 Japacotty, Lambeau Field 576 Japers, Dom 36 Jaer pawned to save team 524 Jarener leaders, All-time franchise 371 Passing 371 Receiving 371 Rushing yards 371 Jarr, Joe 523 Jarried off the field, Coaches 347 Jentral, NFC, Composite standings 180 Jentral, NFC, Composite standings 180 Jentral, NFC, Sall-time vs 459 Jentral, NFC, Sall-time vs 150 Jeantly Learner, Press-Gazette 516 Jalari, John 460 Jampionships, Most World 460 Jampionships, NFL, Seasons .4 Jeherladders, Packers 188 Sheerladders, Packers first to have 515 Sheerleadders, Pack	Debuts, Head coaches, Packers 240 Decade, Packers by
Jampen, James. 41 Jampen, James. 41 Janadeo, Tony, Biography 492 Janadeo, Tony, Biography 492 Japars, Dom 36 Jac pawned to save team 524 Jarene leaders, All-time franchise 28 Passing 371 Receiving 371 Rushing yards 371 Jarr, Joe 523 Jacried off the field, Coaches 347 Jentral, NFC, All-time vs 459 Jentral, NFC, Composite standings 180 Jentry Lems, Press-Gazette 516 Challenges, instant replay, since 1999 216 Champions, Defending, Packers vs 115 Championships, Most World 460 Championships, Most World 460 Championships, NFL, Seasons 4 Abarity games 506 Cheerleaders, Packers 188 Cheerleaders, Packers first to have 515 Chesney, Kenny, concert 590 Chesney, Kenny, concert 590 Chesney, Kenny, conce	Debuts, Head coaches, Packers 240 Decade, Packers by 459 December/January, Packers in, since 2000 108 December/January, Packers 816 Defiast, Largest margins of 459 Defeat, Largest margins of 459 Defeat, Largest margins of 459 Defense, NET, Larakings, All-time 348 Defensive backs, Limited vision 349 Defensive backs, Limited vision 349 Defensive bufyP, NFL 498 Defensive coordinators, All-time 244 Defensive kUPY, NFL 498 Defensive scores, 1950-2012 130 Defunct teams, Packers vs. 375 Development, Lambeau Field, 2013 25 Developmental squad, First 574 Devine, Dan, Minicamp origin 155 Did not play, Appeared on roster 193 Dietrich-Smith, Evan 97 Dillion, Bobby, Limited vision 349 Directory, Staff 2 Disabled seating, Lambeau Field 577 Division titles, Most, Since 1995 205 Division titles, Most, Since 1995 205 Division titles, Most, Since 1995 205 Division titles, Seasons, Packers history 4 Dollie Gray, Imposter, 1923 142 Dorsey, Kevin 264 Dotson, Alonzo 56 Draft All-time selections 557 Bonus choice, NFL, 1947-58 265 Classes, Best, Packers 150 Choices, 2013 246
Jampen, James. 41 Jampen, James. 41 Janadeo, Tony, Biography 492 Janadeo, Tony, Biography 492 Janadeo, Tony, Biography 492 Japars, Dom 36 Jac pawned to save team 524 Jar are Beaders, All-time franchise 71 Passing 371 Receiving 371 Rushing yards 371 Parrow 523 Jarried off the field, Coaches 347 Jentral, NFC, All-time vs 459 Jentral, NFC, Composite standings 180 Jentral, NFC, Composite standings 180 Jentral, NFC, Sersons 180 Jenampions, Defending, Packers vs 115 Jhampionships, Most World 460 Jhampionships, Most World 460 Jhampionships, NFL, Seasons 4 Jeherleaders, Packers 188 Jheerleaders, Packers first to have 515 Scheerleaders, Packers first to have 515 Jehrsnology, Packers franchise 513 J	Debuts, Head coaches, Packers 240 Decade, Packers by 459 December/January, Packers in, since 2000 108 December/January, Packers in, since 2000 108 December, Warmest home games 81 Dedication date, Lambeau Field 576 Defeat, Largest margins of 459 Defending world champs, Packers vs. 115 Defense, NFL rankings, All-time 348 Defensive backs, Limited vision 349 Defensive backs, Limited vision 349 Defensive coordinators, All-time 244 Defensive world, NFL 498 Defensive scores, 1950-2012 130 Defunct teams, Packers vs. 375 Development, Lambeau Field, 2013 25 Development Lambeau Field, 2013 25 Development guad, First. 574 Devine, Dan, Minicamp origin 155 Did not play, Appeared on roster 193 Dietrich-Smith, Evan 97 Dillon, Bobby, Limited vision 349 Directions, Lambeau media 607 Directions, Lambeau media 607 Directions, Lambeau media 607 Dirison-clinching dates, Packers 336 Division titles, Most, Since 1995 205 Division titles, Seasons, Packers history 4 Dolieg Gray, Imposter, 1923 142 Dorsey, Kevin 264 All-time selections 557 Bonus choice, NFL, 1947-58 265 Classes, Best, Packers 150 College, Choices by 259
Jampen, James. 41 Jampen, James. 41 Janadeo, Tony, Biography 492 Japardy, Lambeau Field 576 Japers, Dom 36 Jac pawned to save team 524 Jareneor leaders, All-time franchise Passing Passing 371 Receiving 371 Bushing yards 371 Jarr, Joe 523 Jarried off the field, Coaches 347 Jentral, NFC, Composite standings 180 Jentral, NFC, Composite standings 180 Jentral, NFC, Composite standings 180 Challenges, instant replay, since 1999 216 Championships, Most World 460 Championships, Most World 460 Championships, NFL, Seasons 4 Aberleaders, Packers 188 Cheerleaders, Packers 188 Cheerleaders, Packers 188 Cheerleaders, Packers 515 Chesney, Kenny, concert 590 Chronology, Packers franchise 513 Zily Stadium	Debuts, Head coaches, Packers 240 Decade, Packers by 459 December/January, Packers in, since 2000 108 Dedication date, Lambeau Field 576 Deflast, Largest margins of 459 Defleat, Largest margins of 459 Defleat, Largest margins of 459 Defense, NFL rankings, All-time 348 Defensive backs, Limited vision 349 Defensive backs, Limited vision 244 Defensive bufy, NFL 498 Defensive scores, 1950-2012 130 Defunct teams, Packers vs. 375 Development, Lambeau Field, 2013 25 Development, Lambeau Field, 2013 25 Devine Days, The 509 Devine, Dan, Minicamp origin 155 Did not play, Appeared on roster 193 Dietrich-Smith, Evan 97 Dillon, Bobby, Limited vision 349 Directions, Lambeau media 607 Directory, Staff 2 Disabled seating, Lambeau Field 577 Division-clinching dates, Packers 336 Division titles, Seasons, Packers history 4 Dollie Gray, Imposter, 1923 142 Dorsey, Kevin 264 Dotson, Alonzo 56 Draft All-time selections 57 Bonus choice, NFL, 1947-58 265 Classes, Best, Packers 150 Choices, 2013 246 College, Choices by under Thompson 19
Jampen, James. 41 Jampen, James. 41 Janadeo, Tony, Biography 492 Japacaty, Lambeau Field 576 Japers, Dom 36 Jar pawned to save team 524 Jare Joe 371 Receiving 371 Receiving 371 Receiving 371 Receiving 371 Jarried off the field, Coaches 347 Jentral, NFC, Composite standings 180 Jentral, NFC, Composite standings 180 Jentral, NFC, Composite standings 180 Jentral, PMC, Composite standings 180 Jentral, PMC, Composite standings 180 Jentral, NFC, Gomposite standings 180 Jentral, NFC, Gomposite standings 180 Jentral, NFC, Composite standings 180 Jentral, NFC, Composite standings 180 Jent	Debuts, Head coaches, Packers 240 Decade, Packers by 459 December/January, Packers in, since 2000 108 December/January, Packers 459 Defeat, Largest margins of 459 Defeat, Largest margins of 459 Defeat, Largest margins of 459 Defense, NFL rankings, All-time 348 Defensive backs, Limited vision 349 Defensive backs, Limited vision 349 Defensive Coordinators, All-time 244 Defensive WPV, NFL 498 Defensive Scores, 1950-2012 130 Defunct teams, Packers vs. 375 Development, Lambeau Field, 2013 25 Development, Lambeau Field, 2013 25 Devine, Dan, Minicamp origin 155 Did not play, Appeared on roster 193 Dietrich-Smith, Evan 97 Dillion, Bobby, Limited vision 349 Directory, Staff 2 Disabled seating, Lambeau Field 577 Division-clinching dates, Packers 336 Division titles, Most, Since 1995 205 Division titles, Seasons, Packers history 4 Dollie Gray, Imposter, 1923 142 Dorsey, Kevin 264 Dotson, Alonzo 56 Classes, Best, Packers 150 Congen, Choices by, under Thompson 19 Compensatory choices, All-time 247
Jampen, James. 41 Jampen, James. 41 Janadeo, Tony, Biography 492 Japacotty, Lambeau Field 576 Japers, Dom 36 Jaer pawned to save team 524 Jarener leaders, All-time franchise 371 Passing 371 Receiving 371 Rushing yards 371 Zarr, Joe 523 Zarried off the field, Coaches 347 Jentral, NFC, Composite standings 180 Jentral, NFC, Composite standings 180 Jentral, NFC, Composite standings 180 Jentral, NFC, Sepacette 516 Challenges, instant replay, since 1999 216 Champions, Defending, Packers vs 115 Champions, Met. World 460 Championships, Most World 460 Championships, NFL, Seasons 4 Aberleaders, Packers 188 Cheerleaders, Packers 188 Cheerleaders, Packers first to have 515 Chesney, Kenny, concert 590	Debuts, Head coaches, Packers 240 Decade, Packers by 459 December/January, Packers in, since 2000 108 December/January, Packers in, since 2000 108 December, Warmest home games 81 Dedication date, Lambeau Field 576 Defeat, Largest margins of 459 Defending world champs, Packers vs. 115 Defense, NFL rankings, All-time 348 Defensive backs, Limited vision 349 Defensive backs, Limited vision 349 Defensive scores, 1950-2012 130 Defensive scores, 1950-2012 130 Defunct teams, Packers vs. 375 Development, Lambeau Field, 2013 25 Development, Lambeau Field, 2013 25 Devine Days, The 509 Devine, Dan, Minicamp origin 155 Did not play, Appeared on roster 193 Dietrich-Smith, Evan 97 Dillion, Bobby, Limited vision 349 Directions, Lambeau media 607 Directions, Lambeau media 607 Dirisction, Staff 20 Disabled seating, Lambeau Field 577 Division-clinching dates, Packers 336 Division titles, Most, Since 1995 205 Division titles, Seasons, Packers history 44 Dorsey, Kevin 264 Dotson, Alonzo 56 Draft All-time selections 557 Bonus choice, NFL, 1947-58 265 Calsese, Best, Packers 150 Compensatory choices, All-time, 247 Compensatory system, NFL 236
Jampen, James. 41 Jampen, James. 41 Janadeo, Tony, Biography 492 Japarotty, Lambeau Field 576 Japers, Dom 36 Jacar pawned to save team 524 Jarene Fleaders, All-time franchise Passing Passing 371 Receiving 371 Rushing yards 371 Jarr, Joe 523 Jarried off the field, Coaches 347 Jentral, NFC, Composite standings 180 Jentral, NFC, Composite standings 180 Jentral, NFC, Composite standings 180 Challenges, instant replay, since 1999 216 Championships, Most World 460 Championships, Most World 460 Championships, NFL, Seasons 4 Aberieaders, Packers 188 Cheerleaders, Packers 188 Cheerleaders, Packers 188 Cheerleaders, Packers 515 Chesney, Kenny, concert 590 Chronology, Packers franchise 513 Zily Stadi	Debuts, Head coaches, Packers 240 Decade, Packers by 459 December/January, Packers in, since 2000 108 December/January, Packers 816 Defiast, Largest margins of 459 Defeast, Largest margins of 459 Defense, NFL rankings, All-time 348 Defensive backs, Limited vision 349 Defensive backs, Limited vision 349 Defensive backs, Limited vision 244 Defensive wDry, NFL 498 Defensive coordinators, All-time 244 Defensive buffy, NFL 498 Defensive scores, 1950-2012 130 Devinet teams, Packers vs. 375 Development, Lambeau Field, 2013 25 Development, Lambeau Field, 2013 25 Devine, Dan, Minicamp origin 155 Did not play, Appeared on roster 193 Dietrich-Smith, Evan 97 Dillion, Bobby, Limited vision 349 Directions, Lambeau media 607 Division titles, Most, Since 1995 205 Division titles, Seasons, Packers history 4 Dollie Gray, Imposter, 1923 142 Dorsey, Kevin 264 Ostson, Alonzo 56 Draft All-time selections 557 Bonus choice, NFL, 1947-58 265 Calses, Best, Packers 150 College, Choices by , under Thompson 59 Compensatory choices, All-time 247 Compensatory system, NFL 236 Sirst-tround breakdowns 263
Jampen, James. 41 Jampen, James. 41 Janadeo, Tony, Biography 492 Japacotty, Lambeau Field 576 Japers, Dom 36 Jar pawned to save team 524 Jar pawned to save team 522 Jar pawned to save team 371 Receiving 347 Jentral, MPC 489 Jentral, NPC, All-time vs. 459 Jentral, NPC, Composite standings 180 Jentral, NPC, Composite standings 180 Jentral, NPC, Sursandings 180 Jentral, NPC, Sursandings <td> Debuts, Head coaches, Packers 240 Decade, Packers by 459 December/January, Packers in, since 2000 108 December, Warmest home games 81 Dedication date, Lambeau Field 576 Defeat, Largest margins of 459 Defensive with packers in 115 Defense, NFL rankings, All-time 248 Defensive backs, Limited vision 349 Defensive backs, Limited vision 349 Defensive with packers 130 Defensive with packers 130 Defensive scores, 1950-2012 130 Defunct teams, Packers vs 375 Development, Lambeau Field, 2013 25 Development, Lambeau Field, 2013 25 Devine, Dan, Minicamp origin 155 Did not play, Appeared on roster 193 Dietrich-Smith, Evan 97 Dillion, Bobby, Limited vision 349 Directions, Lambeau media 607 Directory, Staff 27 Disabled seating, Lambeau Field 577 Division-clinching dates, Packers 336 Division titles, Most, Since 1995 205 Division titles, Most, Since 1995 205 Division titles, Most, Since 1995 205 Drist Milles 140 All-time selections 557 Bonus choice, NFL, 1947-58 265 Classes, Best, Packers 150 Compensatory choices, All-time 247 Compensatory system, NFL 236 First-round breakdowns 263 Lowest-selected Pro Bowlers 27 </td>	Debuts, Head coaches, Packers 240 Decade, Packers by 459 December/January, Packers in, since 2000 108 December, Warmest home games 81 Dedication date, Lambeau Field 576 Defeat, Largest margins of 459 Defensive with packers in 115 Defense, NFL rankings, All-time 248 Defensive backs, Limited vision 349 Defensive backs, Limited vision 349 Defensive with packers 130 Defensive with packers 130 Defensive scores, 1950-2012 130 Defunct teams, Packers vs 375 Development, Lambeau Field, 2013 25 Development, Lambeau Field, 2013 25 Devine, Dan, Minicamp origin 155 Did not play, Appeared on roster 193 Dietrich-Smith, Evan 97 Dillion, Bobby, Limited vision 349 Directions, Lambeau media 607 Directory, Staff 27 Disabled seating, Lambeau Field 577 Division-clinching dates, Packers 336 Division titles, Most, Since 1995 205 Division titles, Most, Since 1995 205 Division titles, Most, Since 1995 205 Drist Milles 140 All-time selections 557 Bonus choice, NFL, 1947-58 265 Classes, Best, Packers 150 Compensatory choices, All-time 247 Compensatory system, NFL 236 First-round breakdowns 263 Lowest-selected Pro Bowlers 27
Jampen, James. 41 Jampen, James. 41 Janadeo, Tony, Biography 492 Japacotty, Lambeau Field 576 Japers, Dom 36 Jaer pawned to save team 524 Jaren Feeders, All-time franchise Passing Passing 371 Receiving. 371 Rushing yards 371 Jarr, Joe. 523 Jarried off the field, Coaches 347 Jentral, NFC, Composite standings 180 Jentral, NFC, Sacomposite standings 180 Jentral, NFC, Sacomposite standings 180 Jampions, Defending, Packers 115 Jampions, Defending, Packers 115 Jampionships, Most World 460 Jampionships, MFL, Seasons 4 Jenerity games 506 Sheerleaders, Packers 188 Heerleaders, Packers 188 <	Debuts, Head coaches, Packers 240 Decade, Packers by 459 December/January, Packers in, since 2000 108 December, Warmest home games 81 Dedication date, Lambeau Field 576 Defeat, Largest margins of 459 Defense, MFL rankings, All-time 348 Defensive backs, Limited vision 349 Defensive backs, Limited vision 349 Defensive backs, Limited vision 244 Defensive wMP, NFL 498 Defensive scores, 1950-2012 130 Defunct teams, Packers vs. 375 Development, Lambeau Field, 2013 25 Development, Lambeau Field, 2013 25 Development, Lambeau Field, 2013 25 Devine Days, The 509 Devine, Dan, Minicamp origin 155 Did not play, Appeared on roster 193 Dietrich-Smith, Evan 97 Dillion, Bobby, Limited vision 349 Directions, Lambeau media 607 Division-clinching dates, Packers 336 Division titles, Seasons, Packers history 4 Dorsey, Kevin 264 Dollie Gray, Imposter, 1923 142 Dorsey, Kevin 264 Dollie Gray, Imposter, 1923 142 Dorsey, Kevin 264 College, Choices by 259 College, Choices by 265 Compensatory system, NFL 236 First-round breakdowns 263 Lowest-selected Pro Bowlers 27 Yon-drafted Pro Bowlers 27 Political Pro Bowlers 27 200 Deventation
Jampen, James. 41 Jampen, James. 41 Janadeo, Tony, Biography 492 Japacotty, Lambeau Field 576 Japers, Dom 36 Jar pawned to save team 524 Jar pawned to save team 522 Jar pawned to save team 371 Receiving 347 Jentral, MPC 489 Jentral, NPC, All-time vs. 459 Jentral, NPC, Composite standings 180 Jentral, NPC, Composite standings 180 Jentral, NPC, Sursandings 180 Jentral, NPC, Sursandings <td> Debuts, Head coaches, Packers 240 Decade, Packers by 459 December/January, Packers in, since 2000 108 December, Warmest home games 81 Dedication date, Lambeau Field 576 Defeat, Largest margins of 459 Defensive with packers in 115 Defense, NFL rankings, All-time 248 Defensive backs, Limited vision 349 Defensive backs, Limited vision 349 Defensive with packers 130 Defensive with packers 130 Defensive scores, 1950-2012 130 Defunct teams, Packers vs 375 Development, Lambeau Field, 2013 25 Development, Lambeau Field, 2013 25 Devine, Dan, Minicamp origin 155 Did not play, Appeared on roster 193 Dietrich-Smith, Evan 97 Dillion, Bobby, Limited vision 349 Directions, Lambeau media 607 Directory, Staff 27 Disabled seating, Lambeau Field 577 Division-clinching dates, Packers 336 Division titles, Most, Since 1995 205 Division titles, Most, Since 1995 205 Division titles, Most, Since 1995 205 Drist Milles 140 All-time selections 557 Bonus choice, NFL, 1947-58 265 Classes, Best, Packers 150 Compensatory choices, All-time 247 Compensatory system, NFL 236 First-round breakdowns 263 Lowest-selected Pro Bowlers 27 </td>	Debuts, Head coaches, Packers 240 Decade, Packers by 459 December/January, Packers in, since 2000 108 December, Warmest home games 81 Dedication date, Lambeau Field 576 Defeat, Largest margins of 459 Defensive with packers in 115 Defense, NFL rankings, All-time 248 Defensive backs, Limited vision 349 Defensive backs, Limited vision 349 Defensive with packers 130 Defensive with packers 130 Defensive scores, 1950-2012 130 Defunct teams, Packers vs 375 Development, Lambeau Field, 2013 25 Development, Lambeau Field, 2013 25 Devine, Dan, Minicamp origin 155 Did not play, Appeared on roster 193 Dietrich-Smith, Evan 97 Dillion, Bobby, Limited vision 349 Directions, Lambeau media 607 Directory, Staff 27 Disabled seating, Lambeau Field 577 Division-clinching dates, Packers 336 Division titles, Most, Since 1995 205 Division titles, Most, Since 1995 205 Division titles, Most, Since 1995 205 Drist Milles 140 All-time selections 557 Bonus choice, NFL, 1947-58 265 Classes, Best, Packers 150 Compensatory choices, All-time 247 Compensatory system, NFL 236 First-round breakdowns 263 Lowest-selected Pro Bowlers 27

School, Choices by	
School, Choices by	
	. 259
Selection order, All-time	251
Octobrion order, 7th time	. 201
Selections, All-time	. 007
Selections, Compensatory, All-time	
Selections, Compensatory, Most	. 236
Selections, First four rounds, Most	
Selections, First-round, All-time	
Selections from national champion	. 216
Selections, Seven-round era, Most, NFL.	
Trades involving first-round picks	. 554
Draft choices, 2013	. 246
Dumont television, Packers on	500
Durkee, First NFL mascot	. 515
г	
E	
Eateries, Atrium	586
Enura Mika	60
Eayrs, Mike	
Eckberg, Bob	61
Economic impact, Packers on community	110
Ed Block Courage Award	224
Emblem history	. 123
Emblems, Helmet, Oldest	. 167
Ending season, high note	
CODM Historia Chard's	.007
ESPN Ultimate Standings	15
ESPN, Packers on	. 500
Events that led to Packers' birth	. 507
Evente Atrium	500
Events, Atrium	
Executive Committee	28
Expansions, Lambeau Field	
Experience, Rookies vs. first-year players	
Experience, nounies vs. ilist-year players	. 201
Experienced players, Packers' most	.1/6
Extinct teams, Packers vs	. 375
Eyes, Dillon and Comp	
=,, =	
F	
-	20
Facade, Names on	
Fan who sued team, 1934	. 524
Favorite teams, Harris poll	
Fenway Park	
Field goals, Game-winning	. 320
Field, Lambeau new surface	. 194
Financial figures, Notable, 1919-58	
Financial history	. 523
Financing, Lambeau Field	
Function and Department 0011 15	
	578
Expansion and Renovation, 2011-15	. 578
Original	. 578 . 580
Original	. 578 . 580 . 577
Original	. 580 . 577
Original	. 580 . 577 4
Original	.580 .577 4 99
Original. Redevelopment, 2000-03 Fingertip information Finley, Jermichael First game, The	.580 .577 4 99 .508
Original. Redevelopment, 2000-03 . Fingertip information Finley, Jermichael First game, The First quarterbacks	.580 .577 4 99 .508 .509
Original. Redevelopment, 2000-03 . Fingertip information Finley, Jermichael First game, The First quarterbacks	.580 .577 4 99 .508 .509
Original. Redevelopment, 2000-03 Fingertip information Finley, Jermichael First game, The First quarterbacks First-round breakdowns, All-time, Draft.	.580 .577 4 99 .508 .509 .263
Original. Redevelopment, 2000-03. Fingertip information. Finley, Jermichael First game, The First quarterbacks First-round breakdowns, All-time, Draft. First-round picks, All-time.	. 580 . 577 4 99 . 508 . 509 . 263 . 268
Original. Redevelopment, 2000-03 Fingertip information Finley, Jermichael First game, The First quarterbacks First-round breakdowns, All-time, Draft. First-round picks, All-time. First-round picks, by school	.580 .577 4 99 .508 .509 .263 .268
Original. Redevelopment, 2000-03 Fingertip information Finley, Jermichael First game, The First quarterbacks First-round breakdowns, All-time, Draft. First-round picks, All-time. First-round picks, by school	.580 .577 4 99 .508 .509 .263 .268
Original. Redevelopment, 2000-03 Fingertip information Finley, Jermichael First game, The First quarterbacks First-round breakdowns, All-time, Draft First-round picks, All-time First-round picks, by school First-round picks, Trades involving	. 580 . 577 4 99 . 508 . 509 . 263 . 268 . 263 . 554
Original Redevelopment, 2000-03 Fingertip information Finley, Jermichael First game, The First quarterbacks First-round breakdowns, All-time, Draft First-round picks, All-time First-round picks, All-time First-round picks, Trades involving First-round picks, Trades involving Firsts.	.580 .577 4 99 .508 .509 .263 .263 .263 .554
Original. Redevelopment, 2000-03 Fingertip information Finley, Jermichael First game, The First quarterbacks First-round breakdowns, All-time, Draft. First-round picks, All-time. First-round picks, Dy school First-round picks, Trades involving Firsts. First-year players vs. rookies, Difference.	.580 .577 4 99 .508 .509 .263 .268 .263 .554 .508
Original Redevelopment, 2000-03 Fingertip information Finley, Jermichael First game, The First quarterbacks First-round breakdowns, All-time, Draft First-round picks, All-time First-round picks, All-time First-round picks, Trades involving First-round picks, Trades involving Firsts.	.580 .577 4 99 .508 .509 .263 .268 .263 .554 .508
Original. Redevelopment, 2000-03 Fingertip information Finley, Jermichael First game, The First quarterbacks First-round breakdowns, All-time, Draft. First-round picks, All-time. First-round picks, Dy school First-round picks, Trades involving Firsts. First-year players vs. rookies, Difference.	.580 .577 4 99 .508 .509 .263 .268 .263 .554 .508
Original Redevelopment, 2000-03 Fingertip information Finley, Jermichael First quarterbacks First-round breakdowns, All-time, Draft First-round picks, All-time, Draft First-round picks, All-time, Draft First-round picks, All-time, Draft First-round picks, Tades involving First-round picks, Trades involving Firsts First-year players vs. rookies, Difference Flagship radio station Fledgling legend receives its name, The.	. 580 . 577 4 99 . 508 . 509 . 263 . 268 . 263 . 554 . 508 . 261 4
Original. Redevelopment, 2000-03 Fingertip information Finley, Jermichael First game, The First quarterbacks First-round breakdowns, All-time, Draft. First-round picks, All-time. First-round picks, Dy school First-round picks, Trades involving Firsts. First-year players vs. rookies, Difference Flagship radio station Fledgling legend receives its name, The. Fly, Packers first to	.580 .577 4 99 .508 .509 .263 .268 .263 .554 .508 .261 4
Original. Redevelopment, 2000-03 Fingertip information Finley, Jermichael First game, The First quarterbacks First-round picks, All-time, Draft. First-round picks, Drachool First-round picks, Dy school First-round picks, Dy school First-round picks, Dy school First-round picks, Dy school First-year players vs. rookies, Difference. Flagship radio station Fledgling legend receives its name, The. Fly, Packers first to Fontenot, Jerry.	.580 .577 4 99 .508 .509 .263 .263 .554 .508 .261 4 .222
Original. Redevelopment, 2000-03. Fingertip information Finley, Jermichael First guarterbacks First-round breakdowns, All-time, Draft. First-round picks, All-time First-round picks, All-time First-round picks, Trades involving First-round picks, Trades involving Firsts. First-year players vs. rookies, Difference. Flagship radio station Fledgling legend receives its name, The. Fly, Packers first to Fontenot, Jerry. Food court, Atrium	. 580 . 577 4 99 . 508 . 509 . 263 . 263 . 554 . 508 . 261 4 222 24 42
Original. Redevelopment, 2000-03 Fingertip information Finley, Jermichael First game, The First quarterbacks First-round picks, All-time, Draft. First-round picks, Drachool First-round picks, Dy school First-round picks, Dy school First-round picks, Dy school First-round picks, Dy school First-year players vs. rookies, Difference. Flagship radio station Fledgling legend receives its name, The. Fly, Packers first to Fontenot, Jerry.	. 580 . 577 4 99 . 508 . 509 . 263 . 263 . 554 . 508 . 261 4 222 24 42
Original Redevelopment, 2000-03 Fingertip information Finley, Jermichael First guarterbacks First-round breakdowns, All-time, Draft First-round picks, All-time First-round picks, All-time First-round picks, All-time First-round picks, Trades involving First-round picks, Trades involving Firsts First-year players vs. rookies, Difference Flagship radio station Fledgling legend receives its name, The Fly, Packers first to Fontenot, Jerry. Food court, Atrium Former Green Bay coaches vs. Packers. Former Leann Packers vs.	.580 .577 4 99 .508 .509 .263 .268 .263 .554 .508 .261 4 .222 24 42 .586 .527 375
Original Redevelopment, 2000-03 Fingertip information Finley, Jermichael First quarterbacks First quarterbacks First-round breakdowns, All-time, Draft First-round picks, Dischen First-round picks, Dischen First-round picks, Ji-time First-round picks, Touch sinvolving First-round picks, Touches, Difference Flagship radio station Fledgling legend receives its name, The Fly, Packers first to Fontenot, Jerry, Food court, Atrium Former Green Bay coaches vs. Packers Former teams, Packers vs.	.580 .577 4 99 .508 .509 .263 .268 .263 .554 .508 .261 4 .222 24 42 .586 .527
Original Redevelopment, 2000-03 Fingertip information Finley, Jermichael First quarterbacks First quarterbacks First-round breakdowns, All-time, Draft First-round picks, Dischen First-round picks, Dischen First-round picks, Ji-time First-round picks, Touch sinvolving First-round picks, Touches, Difference Flagship radio station Fledgling legend receives its name, The Fly, Packers first to Fontenot, Jerry, Food court, Atrium Former Green Bay coaches vs. Packers Former teams, Packers vs.	.580 .577 4 99 .508 .509 .263 .268 .263 .554 .508 .261 4 .222 24 42 .586 .527
Original. Redevelopment, 2000-03 Fingertip information Finley, Jermichael First game, The First quarterbacks First-round breakdowns, All-time, Draft. First-round picks, All-time, Draft. First-round picks, Sy school First-round picks, Trades involving Firsts. First-year players vs. rookies, Difference Flagship radio station Fledgling legend receives its name, The. Fly, Packers first to Fontenot, Jerry. Food court, Atrium Former Green Bay coaches vs. Packers. Former teams, Packers vs. Fornward pass innovation. Foundation, Green Bay Packers	.580 .577 4 .99 .508 .509 .263 .263 .263 .263 .264 .554 .508 .261 4 .222 24 24 24 586 .527 .375 .515 12
Original Redevelopment, 2000-03 Fingertip information Finley, Jermichael First game, The First quarterbacks First-round breakdowns, All-time, Draft First-round picks, All-time First-round picks, All-time First-round picks, Difference First-round picks, Tookies, Difference First-round picks, Tookies, Difference Firsts, Tookies, Difference Flagship radio station Fledgling legend receives its name, The Thy, Packers first to Fontenot, Jerry, Food court, Atrium Former Teams, Packers vs. Former teams, Packers vs. Former teams, Packers vs. Formard pass innovation Foundation, Green Bay Packers Founders	.580 .577 4 .99 .263 .268 .263 .263 .2554 .554 .508 .261 4 .222 24 42 .586 .527 .375 .515 12
Original Redevelopment, 2000-03 Fingertip information Finley, Jermichael First game, The First quarterbacks First-round breakdowns, All-time, Draft First-round picks, All-time First-round picks, All-time First-round picks, Difference First-round picks, Tookies, Difference First-round picks, Tookies, Difference Firsts, Tookies, Difference Flagship radio station Fledgling legend receives its name, The Thy, Packers first to Fontenot, Jerry, Food court, Atrium Former Teams, Packers vs. Former teams, Packers vs. Former teams, Packers vs. Formard pass innovation Foundation, Green Bay Packers Founders	.580 .577 4 .99 .263 .268 .263 .263 .2554 .554 .508 .261 4 .222 24 42 .586 .527 .375 .515 12
Original. Redevelopment, 2000-03 Fingertip information Finley, Jermichael First game, The First quarterbacks First-round breakdowns, All-time, Draft. First-round picks, All-time First-round picks, Juliane First-round picks, Trades involving First-round picks, Trades involving Firsts First-year players vs. rookies, Difference. Flagship radio station Fledgling legend receives its name, The. Fly, Packers first to Fontenot, Jerry. Food court, Atrium Former Green Bay coaches vs. Packers. Former teams, Packers vs. Forward pass innovation. Foundation, Green Bay Packers Founders. Founders. Founders. Founders innovation. Foundation, Green Bay Packers Founders. Founders innovation.	.580 .577 4 99 .508 .509 .263 .268 .263 .554 .508 .261 4 .222 24 4 .586 .5527 .375 .515 12 4
Original. Redevelopment, 2000-03 Fingertip information Finley, Jermichael First game, The First guarterbacks First-round breakdowns, All-time, Draft. First-round picks, All-time, Draft. First-round picks, Sy school First-round picks, Trades involving Firsts. First-year players vs. rookies, Difference Flagship radio station Fledgling legend receives its name, The. Fly, Packers first to Fontenot, Jerry. Food court, Atrium Former Green Bay Coaches vs. Packers. Former teams, Packers vs. Forward pass innovation. Foundation, Green Bay Packers Founders Founders Fourteen times world champions? Franchise players, All-time	580 577 4 99 508 509 263 263 263 263 263 261 4 222 24 4 222 44 222 42 586 599 509
Original Redevelopment, 2000-03 Fingertip information Finley, Jermichael First game, The First quarterbacks First-round breakdowns, All-time, Draft. First-round picks, All-time First-round picks, All-time First-round picks, Ji-time First-round picks, Tound picks, Difference First-round picks, Tound picks, Difference First-gar players vs. rookies, Difference Filagship radio station Fledgling legend receives its name, The Fly, Packers first to Fontentot, Jerry. Food court, Atrium Former Teams, Packers vs. Former teams, Packers vs. Forward pass innovation. Foundation, Green Bay Packers Founders Founders Founteen times world champions? Franchises, Best-run	.580 .577 4 .99 .508 .508 .509 .263 .263 .263 .263 .263 .263 .264 .508 .509 .261 4 .222 24 4 22 4 4
Original Redevelopment, 2000-03 Fingertip information Finley, Jermichael First game, The First quarterbacks First-round breakdowns, All-time, Draft. First-round picks, All-time First-round picks, All-time First-round picks, Ji-time First-round picks, Tound picks, Difference First-round picks, Tound picks, Difference First-gar players vs. rookies, Difference Filagship radio station Fledgling legend receives its name, The Fly, Packers first to Fontentot, Jerry. Food court, Atrium Former Teams, Packers vs. Former teams, Packers vs. Forward pass innovation. Foundation, Green Bay Packers Founders Founders Founteen times world champions? Franchises, Best-run	.580 .577 4 .99 .508 .508 .509 .263 .263 .263 .263 .263 .263 .264 .508 .509 .261 4 .222 24 4 22 4 4
Original. Redevelopment, 2000-03 Fingertip information Finley, Jermichael First game, The First quarterbacks First-round breakdowns, All-time, Draft. First-round picks, All-time, First-round picks, Trades involving First-round picks, Trades involving Firsts, First-year players vs. rookies, Difference. Flagship radio station Fledgling legend receives its name, The. Fly, Packers first to Fontenot, Jerry. Food court, Atrium Former Green Bay coaches vs. Packers. Formard pass innovation. Foundation, Green Bay Packers Foundation, Green Bay Packers Founders Founders Fourteen times world champions? Franchise, Bobert	.580 .577 99 .508 .509 .263 .268 .263 .268 .263 .268 .263 .264 .554 .508 .261 4 42 222 24 42 552 554 508 509 508 509 508 509 508 509 508 509 508 509 508 509 508 509 508 509 508 509 508 509 508 509 508 509 508 509 508 509 508
Original Redevelopment, 2000-03 Fingertip information Finley, Jermichael First game, The First quarterbacks First-round breakdowns, All-time, Draft First-round picks, All-time First-round picks, All-time First-round picks, All-time First-round picks, Trades involving Firsts First-year players vs. rookies, Difference Flagship radio station Fledgling legend receives its name, The Fly, Packers first to Fontenot, Jerry, Food court, Atrium Former Green Bay coaches vs. Packers Former feams, Packers vs. Forward pass innovation. Foundation, Green Bay Packers Founders Founders Fourteen times world champions? Franchise players, All-time Franchises, Best-run Franknii, Johnsthan	.580 .577 4 99 .508 .509 .263 .263 .263 .264 .261 4 .222 24 42 24 42 586 597 515 12 43 515 51
Original Redevelopment, 2000-03 Fingertip information Finley, Jermichael First game, The First quarterbacks First-round breakdowns, All-time, Draft. First-round picks, All-time First-round picks, All-time First-round picks, Tades involving First-round picks, Tades involving First-round picks, Touches, Difference Flagship radio station First-serving station Flagship radio station Fly, Packers first to Fontenot, Jerry. Food court, Atrium Former Green Bay coaches vs. Packers. Former teams, Packers vs. Forward pass innovation. Foundation, Green Bay Packers Founders Founders Founteen times world champions? Franchises, Best-run Francois, Robert Franchises, Best-run Francois, Robert Franchises, Best-run Francois, Robert Franchises, Best-run Francois, Robert Franchises, Best-run Francois, Robert Franchises, Best-run Francois, Robert Franchises, Best-run Francois, Robert Franchises, Best-run Francois, Robert	.580 .577 4 99 .508 .263 .263 .263 .263 .263 .263 .261 4 .222 24 42 225 15 15 15 15 15 15 15
Original. Redevelopment, 2000-03 Fingertip information Finley, Jermichael First game, The First quarterbacks First-round breakdowns, All-time, Draft. First-round picks, All-time, First-round picks, Trades involving First-round picks, Trades involving Firsts, First-year players vs. rookies, Difference. Flagship radio station Fledgling legend receives its name, The. Fly, Packers first to Fontenot, Jerry. Food court, Atrium Former Green Bay coaches vs. Packers. Former teams, Packers vs. Formard pass innovation. Foundation, Green Bay Packers Founders Founders Founders Founders Founders Founders Founders Founders Franchises, Best-nu Franchises, Best-nu Franchises, Bobert Franklin, Johnathan. Free agents signed/lost Front office.	.580 .577 4 99 .263 .268 .261 4 .222 42 .255 .555 .515 4 .513 .572 4 4 4 4 59 4 59 4 59 4 59 4 59 4 59 55
Original Redevelopment, 2000-03 Fingertip information Finley, Jermichael First game, The First quarterbacks First-round breakdowns, All-time, Draft. First-round picks, All-time First-round picks, All-time First-round picks, Difference First-round picks, Tookies, Difference First-round picks, Tookies, Difference Firsty, Packers first to Flagship radio station Fledgling legend receives its name, The. Hy, Packers first to Fontenot, Jerry. Food court, Atrium Former foren Bay coaches vs. Packers. Former teams, Packers vs. Forward pass innovation. Foundation, Green Bay Packers Founders F	.580 .577 99 .508 .263 .268 .263 .268 .263 .554 .201 4 .222 24 42 258 586 .527 15 15 12 15 12 15 12 15 12 15 12 15 16
Original Redevelopment, 2000-03 Fingertip information Finley, Jermichael First game, The First quarterbacks First-round breakdowns, All-time, Draft. First-round picks, All-time First-round picks, All-time First-round picks, Difference First-round picks, Tookies, Difference First-round picks, Tookies, Difference Firsty, Packers first to Flagship radio station Fledgling legend receives its name, The. Hy, Packers first to Fontenot, Jerry. Food court, Atrium Former foren Bay coaches vs. Packers. Former teams, Packers vs. Forward pass innovation. Foundation, Green Bay Packers Founders F	.580 .577 99 .508 .263 .268 .263 .268 .263 .554 .201 4 .222 24 42 258 586 .527 15 15 12 15 12 15 12 15 12 15 12 15 16
Original Redevelopment, 2000-03 Fingertip information Finley, Jermichael First game, The First quarterbacks First-round breakdowns, All-time, Draft. First-round picks, All-time First-round picks, Juliane First-round picks, Trades involving First-round picks, Trades involving Firsts First-year players vs. rookies, Difference Flagship radio station Fledgling legend receives its name, The. Fly, Packers first to Fontenot, Jerry. Food court, Atrium Former Green Bay coaches vs. Packers. Former teams, Packers vs. Forward pass innovation. Foundation, Green Bay Packers Founders Fou	.580 .597 4 99 .508 .509 .263 .263 .264 .508 .554 4 22 24 42 24 42 375 515 12 43 515 12 515 515 515 515 527 515 572 57
Original Redevelopment, 2000-03 Fingertip information Finley, Jermichael First game, The First quarterbacks First-round breakdowns, All-time, Draft. First-round picks, All-time First-round picks, All-time First-round picks, Difference First-round picks, Tookies, Difference First-round picks, Tookies, Difference Firsty, Packers first to Flagship radio station Fledgling legend receives its name, The. Hy, Packers first to Fontenot, Jerry. Food court, Atrium Former foren Bay coaches vs. Packers. Former teams, Packers vs. Forward pass innovation. Foundation, Green Bay Packers Founders F	.580 .597 4 99 .508 .509 .263 .263 .264 .508 .554 4 22 24 42 24 42 375 515 12 43 515 12 515 515 515 515 527 515 572 57
Original Redevelopment, 2000-03 Fingertip information Finley, Jermichael First game, The First quarterbacks First-round breakdowns, All-time, Draft. First-round picks, All-time First-round picks, Juliane First-round picks, Trades involving First-round picks, Trades involving Firsts First-year players vs. rookies, Difference Flagship radio station Fledgling legend receives its name, The. Fly, Packers first to Fontenot, Jerry. Food court, Atrium Former Green Bay coaches vs. Packers. Former teams, Packers vs. Forward pass innovation. Foundation, Green Bay Packers Founders Fou	.580 .597 4 99 .508 .509 .263 .263 .264 .508 .554 4 22 24 42 24 42 375 515 12 43 515 12 515 515 515 515 527 515 572 57
Original Redevelopment, 2000-03 Fingertip information Finley, Jermichael First game, The First quarterbacks First-round breakdowns, All-time, Draft. First-round picks, All-time, First-round picks, Trades involving Firsts First-round picks, Trades involving Firsts, First-year players vs. rookies, Difference. Flagship radio station Fledgling legend receives its name, The. Fly, Packers first to Fontenot, Jerry. Food court, Atrium Former Green Bay coaches vs. Packers. Former teams, Packers vs. Formard pass innovation. Foundation, Green Bay Packers Foundation, Green Bay Packers Founders Founder times world champions? Franchises, Best-run Francois, Robert Franklin, Johnathan Free agents signed/lost Froto flice. Frozen Tundra Hockey. Fulton, David Future Super Bowls.	.580 .597 4 99 .508 .509 .263 .263 .264 .508 .554 4 22 24 42 24 42 375 515 12 43 515 12 515 515 515 515 527 515 572 57
Original Redevelopment, 2000-03 Fingertip information Finley, Jermichael First game, The First quarterbacks First-round breakdowns, All-time, Draft. First-round picks, All-time First-round picks, All-time, Draft. First-round picks, All-time, Draft. First-round picks, All-time, Draft. First-round picks, All-time First-round picks, Trades involving Firsts. First-year players vs. rookies, Difference. Flagship radio station Fledgling legend receives its name, The. Fly, Packers first to Fontenot, Jerry. Food court, Atrium Former Green Bay coaches vs. Packers. Former feams, Packers vs. Forward pass innovation. Foundation, Green Bay Packers Founders Founders Fourteen times world champions? Franchise players, All-time Franchises, Best-run Franklin, Johnathan Free agents signed/lost Froto foffice Frozen Tundra Hockey. Fulton, David Future Super Bowls.	.580 .577 4 99 .263 .508 .509 .263 .554 .508 .261 4 .222 42 42 586 597 15 15 15 592 592 593 593 594 593 593 593 594 593 5
Original Redevelopment, 2000-03 Fingertip information Finley, Jermichael First game, The First quarterbacks First-round breakdowns, All-time, Draft. First-round picks, All-time First-round picks, All-time First-round picks, Difference First-round picks, Toudies, Difference First-round picks, Toudies, Difference First-round picks, Toudies, Difference Firsts, Tound picks, Toudies, Difference Flagship radio station Firsts, Toudies, Toudies, Difference Flagship radio station Floughip legend receives its name, The Fly, Packers first to Fontenct, Jerry. Food court, Atrium Former Green Bay coaches vs. Packers. Former teams, Packers vs. Forward pass innovation. Foundation, Green Bay Packers Founders Foun	.580 .577 4 99 .508 .508 .509 .263 .263 .268 .263 .554 4 4 4 222 24 4
Original Redevelopment, 2000-03 Fingertip information Finley, Jermichael First game, The First quarterbacks First-round breakdowns, All-time, Draft. First-round picks, All-time, First-round picks, Trades involving Firsts-round picks, Trades involving Firsts, First-year players vs. rookies, Difference. Flagship radio station Fledgling legend receives its name, The. Fly, Packers first to Fontenot, Jerry. Food court, Atrium Former Green Bay coaches vs. Packers. Former teams, Packers vs. Formard pass innovation. Foundation, Green Bay Packers Founders Foundation, Green Bay Packers Founders Fourteen times world champions? Franchise, Robert Franklin, Johnathan Free agents signed/lost Froto fifice. Frozen Tundra Hockey. Fulton, David Future Super Bowls. G G logo, Packers helmet. Game summaries, 2012	.580 .577 4 99 .508 .508 .508 .263 .263 .268 .268 .263 .554 .261 4 42 224 42 42 42 42 586 .515 .515 .515 .515 .515 .515 .515 .51
Original Redevelopment, 2000-03 Fingertip information Finley, Jermichael First game, The First quarterbacks First-round breakdowns, All-time, Draft. First-round picks, All-time, First-round picks, Trades involving Firsts-round picks, Trades involving Firsts, First-year players vs. rookies, Difference. Flagship radio station Fledgling legend receives its name, The. Fly, Packers first to Fontenot, Jerry. Food court, Atrium Former Green Bay coaches vs. Packers. Former teams, Packers vs. Formard pass innovation. Foundation, Green Bay Packers Founders Foundation, Green Bay Packers Founders Fourteen times world champions? Franchise, Robert Franklin, Johnathan Free agents signed/lost Froto fifice. Frozen Tundra Hockey. Fulton, David Future Super Bowls. G G logo, Packers helmet. Game summaries, 2012	.580 .577 4 99 .508 .508 .508 .263 .263 .268 .268 .263 .554 .261 4 42 224 42 42 42 42 586 .515 .515 .515 .515 .515 .515 .515 .51
Original Redevelopment, 2000-03 Fingertip information Finley, Jermichael First game, The First quarterbacks First-round breakdowns, All-time, Draft. First-round picks, All-time First-round picks, All-time First-round picks, All-time First-round picks, All-time First-round picks, Trades involving Firsts. First-year players vs. rookies, Difference Flagship radio station Fledgling legend receives its name, The. Fly, Packers first to Fontenot, Jerry, Food court, Atrium Former foren Bay coaches vs. Packers. Former teams, Packers vs. Forward pass innovation. Foundation, Green Bay Packers Founders Founders Fourteen times world champions? Franchises, Best-run	.580 .577 4 99 .263 .508 .509 .263 .268 .263 .254 .254 .222 44 .222 42 .586 .527 15
Original Redevelopment, 2000-03 Fingertip information Finley, Jermichael First game, The First quarterbacks First-round breakdowns, All-time, Draft. First-round picks, All-time First-round picks, Ji-time First-round picks, Il-time First-round picks, Trades involving First-round picks, Trades involving Firsts. First-year players vs. rookies, Difference. Flagship radio station Fledgling legend receives its name, The. Fly, Packers first to Fontenot, Jerry. Food court, Atrium Former Green Bay coaches vs. Packers. Former teams, Packers vs. Forward pass innovation. Foundation, Green Bay Packers Founders Founders Founders Founteen times world champions? Franchises, Best-run Francois, Robert Franklin, Johnathan Free agents signed/lost Frot Office. Frozen Tundra Hockey. Fulton, David Future Super Bowls. G G logo, Packers helmet Game summaries, Playoffs. Garme-winning field goals	.580 .577 4 99 .508 .509 .263 .268 .263 .265 .268 .261 4 4 4 222 24 4 222 24 375 .515 15 15 15 15 15 15 15 15 163 15 15 163 15 15 15 163 15 163 15 163 15 163 15 163 16
Original Redevelopment, 2000-03 Fingertip information Finley, Jermichael First game, The First quarterbacks First-round breakdowns, All-time, Draft. First-round picks, All-time First-round picks, All-time First-round picks, All-time First-round picks, All-time First-round picks, Trades involving Firsts. First-year players vs. rookies, Difference Flagship radio station Fledgling legend receives its name, The. Fly, Packers first to Fontenot, Jerry, Food court, Atrium Former foren Bay coaches vs. Packers. Former teams, Packers vs. Forward pass innovation. Foundation, Green Bay Packers Founders Founders Fourteen times world champions? Franchises, Best-run	.580 .577 4 99 .508 .509 .263 .268 .263 .265 .268 .261 4 4 4 222 24 4 222 24 375 .515 15 15 15 15 15 15 15 15 163 15 15 163 15 15 15 163 15 163 15 163 15 163 15 163 16

VETERANS

RECORDS & HISTORY

	1	
General managers, All-time	Index, Biographical 600	Weather by playoff game 477
Gerhart, Garth	Infante Signs On	Weather, Coldest games281
Gillett, Alex	Injured Reserve, Starters on, 2000-12 138	Weddings587
Gissendaner, Lee	Instant replay challenges, since 1999 216	W-L record, By opponent
Giveaway-takeaway ratios, Packers history 343	Insurance, Rain	Lambeau Leap, The, Origin of26
Goin' Deep Pizza586	Interception returns, Longest	Lambeau, Curly, Biography519
Goode, Brett	Interception returns, Super Bowl	Lambeau, Death, Stadium renamed222
Gosselin Special Teams rankings	Internet sites, Official	Landmark Packers games
	Inventions, Packers credited with	
Graass, Henry		Lang, T.J
Gray, Dollie, Imposter, 1923142	Iron Man Era Team	Larrivee, Wayne596
Green Bay, City of	Iron Man Era, The	Last time, The
Information 4		Draft
Streets named after Packers		On-field accomplishments
Green Bay, USS	J	Lattimore, Jamari
Green, Alex	Jackson, Thadeus	Leaders, Annual team
Greene, Kevin	Jennings, M.D129	Field goals made
Gregg Era. The	Jersey, Third, 2013	Interceptions
	Jersey sales, Pro Shop	
Gregg, Forrest, Biography	Jerseys retired	Kickoff returns
Gustafson, Dick, Bowl origin 580		Passing
Gutekunst, Brian	Joannes, Lee	Punt returns361
	Johnson, Charles	Punting
- 11	Jolly, Johnny	Receptions by TE359
H	Jones, Brad	Receptions, overall
Hagemeister Park	Jones, Datone	Rushing yards
Halas, George, Loan from Packers335	Jones, James	Sacks
Hall of Fame, Green Bay Packers	Jonet, Frank	Scoring
Inductees, All-time	Jordan, Henry, Biography	Total tackles
New location, Atrium	,,, s.og.up.i,	
Origin		Touchdowns
	K	Leaders, Career, All-time franchise
Hall of Fame, Pro Football		Passing
Members, By franchise491	Kennedy, President, 1961 NFL title	Receiving
Names on facade, Lambeau Field38	Key, Opponent abbreviations, Media guide 342	Rushing yards
Packers in	Klein, Matt	Leap, Lambeau, Origin of
Hallowed ground, Lambeau Field 576	Kliebhan, Adolph	Lewis, Patrick
Harlan, Kevin	Kuhn, John	Left-footed punters, Packers
Harrell, Graham		
Harris, DuJuan113	_	Liberty war bonds, Purchase of
	L	Lightning delays, Preseason games 504-505
Harris poll, America's favorite team	Lacy, Eddie	Linebackers, drafted in top five
Hawk, A.J	Lambeau Field	Loan to Chicago Bears
Hayward, Casey122	Atrium	Locker-room speech, Holmgren 464
Head coaches		Locker-room speech, Woodson 470
All-time, By wins	Attendance records	Lofton, James, Biography
Carried off the field	Bowl, The580	Logo history
Debuts, Packers history 240	Coldest games281	Logos, Helmet, Oldest
Heat of the Night, In the	Community Events, Atrium588	
Heating system, Lambeau Field	Construction, original	Lombardi Era, The508
	Cost, Expansion/Renovation, 2011-15578	Lombardi sweep68
Heisman Trophy, Packers who've won 277	Cost, Original	Lombardi Trophy, The384
Helmet history, Packers	Cost, Redevelopment, 2000-03 577	Lombardi, Vince, Biography
Helmets, Design, Oldest, NFL		Lombardi, Vince, Quotes350
Herber to Hutson, Did you know	Curly's Pub	Lombardi's pupils
Herber, Arnie, Biography492	Dedication date	Longest active home tenures, Pro sports 579
Highsmith, Alonzo	Development, 201325	Longest continuously occupied stadiums 578
Hilgenberg, Joel44	Disabled seating	Longest-standing nicknames, Pro sports 274
Hinkle, Clarke, Biography 491	Draft Party	Longest Yard, The
Historical biographies	Expansions	
	Financing, Expansion/Renovation, 2011-15 578	Losing streaks, Longest vs. opponent 131
Hutson, Don	Financing, Original580	Lovat, Mark
Lambeau, Curly	Financing, Redevelopment, 2000-03 577	Lowest-drafted Pro Bowlers 27
Lombardi, Vince	Frozen Tundra Hockey	LZ Lambeau590
Hockey, Frozen Tundra		
Hollywood, Packers in	Hall of Fame, Packers	
Holmgren Era, The	Hallowed ground	M
Holmgren, Super Bowl speech	Hockey, Frozen Tundra	Manning, Terrell154
Home W-L records	Longest active home tenures	Margins of victory/defeat
10-year stretch, Best	Longest occupied stadiums 578	
By opponent, all-time	LZ Lambeau590	Marks history123
Playoffs, All-time, NFL	Memorable games	Marmon Roadster
	Names on facade	Marquette Stadium
Honors and awards	Original construction580	Mascot, Packers first to introduce 515
Hornung, Paul, Biography493	Owner	Masthay, Tim
Hotlines, Fan	Packers all-time record	Matthews, Clay
Hottest Packers games	Packers Hall of Fame	McAdoo. Ben45
House, Davon		McCarren, Larry596
How the Packers were built	Private boxes	
Hubbard, Cal, Biography 491	Pro Shop	McCarthy, Mike
Hughes, Kevin	Project L.E.A.P!	McCarthy, Mike, press conferences 606
Hungry Five, The	Records	McCarthy, success with quarterbacks 32
Hutson, Don	Renamed, 1965222	McCarthy, top-10 offenses
Arnie Herber, and	Ring of Honor	McCurley, Scott
	Seating diagram	McLean Moves Up508
Biography520	Snow-shoveling tradition	McMillian, Jerron
Weekly game check524	Special events	McNally, Johnny (Blood), Biography 491
Hutson Period, The		McNally, Johnny (Blood), Name origin 326
Hyde, Micah256	Surface info	Means, Loyce
	Thanksgiving meal	Meat Packing Co
	Ticket prices	
	Ticket upgrades	Media information
Ice Bowl, The	Tours	Media services
Illegal college players, Use of	Twin flags	Conference calls
Imposter, 1923	Upgrades	Credentials
pooloi, 1020	1	Internet



Woodi triy prood comortinos
Photo credentials607
Player availability 606
Pool reporters 607
Practice-field access 606
Telephones, Media
Memorable games, Lambeau Field582
Memorable Lombardi quotes
Michalske, Mike, Biography 492
Midwest Shrine Game506
Milestone league games
Miller, Jordan
Milwaukee County Stadium 584
Milwaukee, All-time record 458
Minicamp history
Minneapolis Marines, First game 508
Mission statement, Corporate
Mock, Danny
Monday Night Football, Packers on 500
Morton, Chad
Moses, Dezman
Moss, Winston
Most experienced players, Packers 176
Most Packers Pro Bowl selections, season 165
Most Valuable Player, NFL 498
Movies, Packers in
Mulligan, Matthew
Multiple 100-yard rushers, Same game 225
Mulumba, Andy
Murphy, Don
Murphy, Mark

U	
October, Coldest home games. October, Warmest home games. Offense, NFL rankings, All-time Offensive coordinators, All-time.	. 281 81 . 348 . 244
Offensive MVP, NFL Oldest nicknames, Pro sports. Olejniczak, Dominic Opening-day roster, 2012	. 274 . 508 . 315
Opponent abbreviations, Media guide Opponent winning streaks, Longest broken by Opponent W-L record, Lambeau Field Opponent W-L streaks, vs. GB Opponent W-L streaks, vs. GB Opponents, Common Order, Selection, Draft, All-time Origin, Franchise Original construction, Lambeau Field	. 335 . 271 . 346 . 131 . 594 . 251 . 507
Other homes, Packers. Outstanding performers 100-yard receiving games. 100-yard rushing games. 300-yard passing games Overtime games.	. 584 . 369 . 368 . 370
Overtime rules. Owen, Mike Owner, Lambeau Field.	22 56
Packer definition	. 274

Owner, Lambeau Field
Р
P
Packer definition
Packers all-time record
Packers firsts
Packers Hall of Fame585
Packers Hall of Fame, Green Bay
Inductees
Origin
Packers name origin
Packers patents
Packers story
Palmer, Nate
Participation, Player, 2012, Regular Season 294
Participation, Player, 2012, Postseason296
Pass patterns, Invention of 515
Pass, Forward, Innovation 515
Passer rating, Best seasons
Passing, Career Leaders, Packers 371
Passing, NFL rankings, All-time 348
Patents, Packers
Pease, Angelo
Peck, Frank
Peña, Gilbert
Perry, Darren
Perry, Nick
Phoenix, Packers training in
Phone numbers
Photo credentials607
Pickett, Ryan
Pigskin Champions movie
Plan B free agents
Plane pioneers
Player availability, Media606
Player limits, Annual

Player personnel department	
	. 193
Crowds, Largest	E05
Game summaries	.474
Green Bay's 48 games	.4/ 1
History, Packers	. 400
Meetings, Most overall	500
Records, Individual	
Records, Team	40
Statistics, 2012	206
Tiebreakers, History in	477
Wins, Consecutive, Over one team	
W-L records, Home, All-time teams	
W-L records, NFL, All-time	107
W-L records, vs. one opponent	
Playograph board, Watching games on	511
PMS colors, Team	. 311
Points, Largest margins	450
Policy, Ed	. 400
Poll, America's favorite teams	- 16
Pool reporters	607
Population, Green Bay	. 001
Position, Players by, First round, Draft	263
Position, Roster by, 2013	200
Postseason meetings, Most overall	
Postseason overtime games	
Poetegaeon recorde Individual	18/
Postseason records, Individual	. 484
Postseason records, Individual	. 484
Postseason records, Individual	. 484 . 487 . 295
Postseason records, Individual	. 484 . 487 . 295 . 488
Postseason records, Individual	. 487 . 295 . 488 . 479
Postseason records, Individual	. 484 . 487 . 295 . 488 . 479
Postseason records, Individual. Postseason records, Team. Postseason statistics, 2012. Postseason wins, Consec, Over one team. Postseason W-L records, Home, All-time. Postseason, W-L records, vs. one opponent. Postseason, W-L records, All-time. Postseason, W-L records, All-time.	. 484 . 487 . 295 . 488 . 479 . 489 . 127
Postseason records, Individual. Postseason records, Team. Postseason statistics, 2012. Postseason wins, Consec, Over one team. Postseason W-L records, Home, All-time. Postseason, W-L records, vs. one opponent. Postseason, W-L records, All-time. Postseason, W-L records, All-time.	. 484 . 487 . 295 . 488 . 479 . 489 . 127
Postseason records, Individual. Postseason records, Team. Postseason statistics, 2012. Postseason wins, Consec, Over one team. Postseason W-L records, Home, All-time. Postseason, W-L records, vs. one opponent. Postseason, W-L records, All-time. Powell, Chaz. Practice field access, Media.	. 484 . 487 . 295 . 488 . 479 . 489 . 127 . 279
Postseason records, Individual. Postseason records, Team Postseason statistics, 2012. Postseason wins, Consec., Over one team Postseason W-L records, Home, All-time Postseason W-L records, vs. one opponent. Postseason, W-L records, All-time. Powell, Chaz. Practice field access, Media Practice squad, All-time	. 484 . 487 . 488 . 479 . 489 . 127 . 606 . 573
Postseason records, Individual. Postseason records, Team. Postseason statistics, 2012. Postseason wins, Consec., Over one team. Postseason W-L records, Home, All-time. Postseason W-L records, all-time. Postseason, W-L records, All-time. Posteason, W-L records, All-time. Powell, Chaz. Practice field access, Media Practice squad, All-time. Practice squad, All-time.	. 484 . 487 . 488 . 479 . 489 . 127 . 606 . 573
Postseason records, Individual. Postseason records, Team. Postseason statistics, 2012. Postseason wins, Consec, Over one team. Postseason W-L records, Home, All-time. Postseason, W-L records, vs. one opponent. Postseason, W-L records, All-time. Powell, Chaz. Practice field access, Media. Practice squad, All-time Practice squad, All-time Practice squad, First Preseason broadcast team.	. 484 . 487 . 488 . 479 . 489 . 127 . 606 . 573 . 574
Postseason records, Individual. Postseason records, Team Postseason statistics, 2012. Postseason wins, Consec., Over one team Postseason W-L records, Home, All-time Postseason, W-L records, All-time. Postseason, W-L records, All-time. Powell, Chaz. Practice field access, Media Practice squad, All-time Practice squad, First Preseason broadcast team Preseason crowds, Largest.	. 484 . 487 . 488 . 479 . 489 . 127 . 606 . 573 . 597 . 583
Postseason records, Individual. Postseason records, Team. Postseason statistics, 2012. Postseason wins, Consec. Over one team. Postseason W-L records, Home, All-time. Postseason W-L records, vs. one opponent. Postseason, W-L records, All-time. Powell, Chaz. Practice field access, Media. Practice squad, All-time. Practice squad, All-time. Preseason broadcast team. Preseason crowds, Largest. Preseason crowds, Largest.	. 484 . 487 . 488 . 479 . 489 . 127 . 279 . 600 . 573 . 597 . 583 . 502
Postseason records, Individual. Postseason records, Team. Postseason statistics, 2012. Postseason wins, Consec, Over one team. Postseason W-L records, Home, All-time. Postseason, W-L records, All-time. Postseason, W-L records, All-time. Powell, Chaz. Practice field access, Media. Practice squad, All-time. Practice squad, First. Preseason broadcast team. Preseason results. Prieseason results. Prieseason results.	. 484 . 487 . 295 . 488 . 479 . 573 . 574 . 597 . 583 . 502 . 500
Postseason records, Individual. Postseason records, Team Postseason statistics, 2012. Postseason wins, Consec., Over one team Postseason W-L records, Home, All-time Postseason, W-L records, All-time. Postseason, W-L records, All-time. Powell, Chaz. Practice field access, Media Practice squad, All-time Practice squad, First Preseason broadcast team Preseason results Preseason results Prime-time, Packers in Private boxes.	. 484 . 487 . 298 . 479 . 488 . 127 . 574 . 597 . 583 . 502 . 577
Postseason records, Individual. Postseason records, Team. Postseason statistics, 2012. Postseason wins, Consec, Over one team. Postseason W-L records, Home, All-time. Postseason W-L records, vs. one opponent. Postseason, W-L records, All-time. Posteason, W-L records, All-time. Postelic field access, Media. Practice squad, All-time. Practice squad, All-time. Preseason broadcast team. Preseason crowds, Largest. Preseason results. Prime-time, Packers in. Private boxes. Pro Bowl MVP.	. 484 . 487 . 293 . 488 . 127 . 574 . 597 . 597 . 583 . 502 . 577 . 498
Postseason records, Individual. Postseason records, Team Postseason statistics, 2012 Postseason wins, Consec, Over one team Postseason W-L records, Home, All-time Postseason W-L records, Vs. one opponent. Postseason, W-L records, All-time Posteason, W-L records, All-time Posteason, W-L records, All-time Practice field access, Media Practice squad, All-time Practice squad, First Preseason broadcast team Preseason crowds, Largest Preseason results Primate boxes Private boxes Pro Bowl MVP Pro Bowl selections	. 484 . 487 . 295 . 488 . 479 . 127 . 600 . 573 . 502 . 500 . 577 . 498 . 499
Postseason records, Individual. Postseason records, Team Postseason statistics, 2012 Postseason wins, Consec, Over one team Postseason W-L records, Home, All-time Postseason W-L records, Vs. one opponent. Postseason, W-L records, All-time Posteason, W-L records, All-time Posteason, W-L records, All-time Practice field access, Media Practice squad, All-time Practice squad, First Preseason broadcast team Preseason crowds, Largest Preseason results Primate boxes Private boxes Pro Bowl MVP Pro Bowl selections	. 484 . 487 . 295 . 488 . 479 . 127 . 600 . 573 . 502 . 500 . 577 . 498 . 499
Postseason records, Individual. Postseason records, Team. Postseason statistics, 2012. Postseason wins, Consec, Over one team. Postseason W-L records, Home, All-time. Postseason W-L records, vs. one opponent. Postseason, W-L records, All-time. Posteason, W-L records, All-time. Postelic field access, Media. Practice squad, All-time. Practice squad, All-time. Preseason broadcast team. Preseason crowds, Largest. Preseason results. Prime-time, Packers in. Private boxes. Pro Bowl MVP. Pro Bowl selections. Pro Bowl selections, most, season. Pro Bowl salterte & All-Pro.	. 484 . 487 . 295 . 488 . 479 . 600 . 573 . 502 . 500 . 577 . 498 . 499 . 165 . 207
Postseason records, Individual. Postseason records, Team Postseason statistics, 2012 Postseason wins, Consec, Over one team Postseason W-L records, Home, All-time Postseason W-L records, Vs. one opponent. Postseason, W-L records, All-time Posteason, W-L records, All-time Posteason, W-L records, All-time Practice field access, Media Practice squad, All-time Practice squad, First Preseason broadcast team Preseason crowds, Largest Preseason results Primate boxes Private boxes Pro Bowl MVP Pro Bowl selections	. 484 . 487 . 295 . 488 . 479 . 600 . 573 . 502 . 500 . 577 . 498 . 499 . 165 . 207
Postseason records, Individual. Postseason records, Team. Postseason statistics, 2012. Postseason wins, Consec, Over one team. Postseason W-L records, Home, All-time. Postseason W-L records, Vs. one opponent. Postseason, W-L records, All-time. Postseason, W-L records, All-time. Postseason, W-L records, All-time. Practice field access, Media Practice squad, All-time Practice squad, First Preseason broadcast team. Preseason broadcast team. Preseason crowds, Largest. Preseason results Prime-time, Packers in. Private boxes. Pro Bowl MVP. Pro Bowl selections, Pro Bowl selections, Pro Bowl selections, Pro Bowl selections, Pro Bowl voting. Pro Bowl voting. Pro Bowlers Lowest-drafted Packers.	. 484 . 487 . 293 . 488 . 479 . 573 . 502 . 574 . 590 . 577 . 498 . 207 . 499
Postseason records, Individual. Postseason records, Team. Postseason statistics, 2012. Postseason wins, Consec, Over one team. Postseason W-L records, Home, All-time. Postseason W-L records, Vs. one opponent. Postseason, W-L records, All-time. Postseason, W-L records, All-time. Postseason, W-L records, All-time. Practice field access, Media Practice squad, All-time Practice squad, First Preseason broadcast team. Preseason broadcast team. Preseason crowds, Largest. Preseason results Prime-time, Packers in. Private boxes. Pro Bowl MVP. Pro Bowl selections, Pro Bowl selections, Pro Bowl selections, Pro Bowl selections, Pro Bowl voting. Pro Bowl voting. Pro Bowlers Lowest-drafted Packers.	. 484 . 487 . 293 . 488 . 479 . 573 . 502 . 574 . 590 . 577 . 498 . 207 . 499
Postseason records, Individual. Postseason records, Team. Postseason statistics, 2012. Postseason wins, Consec., Over one team. Postseason W-L records, Home, All-time. Postseason W-L records, vs. one opponent. Postseason, W-L records, All-time. Postseason, W-L records, All-time. Postseason, W-L records, All-time. Practice squad, All-time. Practice squad, All-time Practice squad, All-time Presaeson broadcast team. Preseason broadcast team. Preseason crowds, Largest. Preseason results. Prime-time, Packers in Private boxes. Pro Bowl selections. Pro Bowl selections. Pro Bowl starter & All-Pro Pro Bowl starter & All-Pro Pro Bowl starter & All-Pro Pro Bowlest Lowest-drafted Packers Non-drafted Packers Non-drafted Packers Pro Bowles, Most, By player.	. 484 . 487 . 295 . 488 . 479 . 600 . 573 . 502 . 500 . 577 . 498 . 165 . 207 . 499
Postseason records, Individual. Postseason records, Team. Postseason statistics, 2012. Postseason wins, Consec, Over one team. Postseason W-L records, Home, All-time. Postseason W-L records, Home, All-time. Postseason, W-L records, All-time. Postseason, W-L records, All-time. Postseason, Ender Consection of the Consection of t	. 484 . 487 . 295 . 488 . 479 . 600 . 573 . 572 . 597 . 583 . 502 . 577 . 498 . 165 . 207 . 499
Postseason records, Individual. Postseason records, Team. Postseason statistics, 2012. Postseason wins, Consec., Over one team. Postseason W.L. records, Indep. All-time. Postseason W-L records, All-time. Postseason W-L records, All-time. Postseason, W-L records, All-time. Postseason, W-L records, All-time. Practice squad, All-time. Practice squad, All-time Practice squad, All-time Practice squad, All-time Practice squad, All-time Preseason broadcast team Preseason crowds, Largest. Preseason crowds, Largest. Preseason results. Private boxes. Pro Bowl selections. Pro Bowl selections, most, season. Pro Bowl starter & All-Pro Pro Bowl starter & All-Pro Pro Bowl starter & All-Pro Pro Bowlest Lowest-drafted Packers Non-drafted Packers Non-drafted Packers Non-drafted Packers Non-drafted Packers Pro Bowls, Most, By player. Pro Govblal Hall of Fame, Canton	. 484 . 487 . 295 . 488 . 479 . 600 . 573 . 574 . 597 . 583 . 502 . 577 . 498 . 499 . 207 . 201 . 201 . 201 . 491
Postseason records, Individual. Postseason records, Team. Postseason statistics, 2012. Postseason wins, Consec, Over one team. Postseason W-L records, Home, All-time. Postseason W-L records, so. one opponent. Postseason, W-L records, All-time. Postseason, W-L records, All-time. Postseason, W-L records, All-time. Prowell, Chaz. Practice squad, All-time. Practice squad, All-time. Practice squad, All-time. Preseason broadcast team. Preseason broadcast team. Preseason crowds, Largest. Preseason crowds, Largest. Preseason escults. Prime-time, Packers in. Private boxes. Pro Bowl selections. Pro Bowl selections, most, season. Pro Bowl selections, most, season. Pro Bowl selections, most, season. Pro Bowl voting. Pro Bowlessel. Lowest-drafted Packers. Non-drafted Packers. Non-drafted Packers. Pro Bowls, Most, By player. Pro Bowls, Most, By position. Pro Shop, The.	. 484 . 487 . 298 . 488 . 479 . 489 . 127 . 576 . 597 . 583 . 502 . 500 . 577 . 498 . 499 . 165 . 207 . 499
Postseason records, Individual. Postseason records, Team. Postseason statistics, 2012. Postseason wins, Consec, Over one team. Postseason W-L records, Home, All-time. Postseason W-L records, so. one opponent. Postseason, W-L records, All-time. Postseason, W-L records, All-time. Postseason, W-L records, All-time. Practice field access, Media. Practice squad, All-time. Practice squad, First. Preseason rowds, Largest. Preseason results. Preseason results. Prime-time, Packers in. Private boxes. Pro Bowl MVP. Pro Bowl selections, most, season. Pro Bowl selections, most, season. Pro Bowl selections, most, season. Pro Bowl selections, most, season. Pro Bowl selections, most, season. Pro Bowl solwers. Lowest-drafted Packers. Non-drafted Packers. Non-drafted Packers. Non-drafted Packers. Pro Bowls, Most, By position. Pro Football Hall of Fame, Canton Pro Shop, The. Pro Shop, iersey sales.	. 484 . 487 . 298 . 479 . 489 . 127 . 279 . 600 . 573 . 597 . 583 . 502 . 500 . 577 . 498 . 499
Postseason records, Individual. Postseason records, Team. Postseason statistics, 2012. Postseason wins, Consec, Over one team. Postseason W-L records, Home, All-time. Postseason W-L records, so. one opponent. Postseason, W-L records, All-time. Postseason, W-L records, All-time. Postseason, W-L records, All-time. Practice field access, Media. Practice squad, All-time. Practice squad, First. Preseason rowds, Largest. Preseason results. Preseason results. Prime-time, Packers in. Private boxes. Pro Bowl MVP. Pro Bowl selections, most, season. Pro Bowl selections, most, season. Pro Bowl selections, most, season. Pro Bowl selections, most, season. Pro Bowl selections, most, season. Pro Bowl solwers. Lowest-drafted Packers. Non-drafted Packers. Non-drafted Packers. Non-drafted Packers. Pro Bowls, Most, By position. Pro Football Hall of Fame, Canton Pro Shop, The. Pro Shop, iersey sales.	. 484 . 487 . 298 . 479 . 489 . 127 . 279 . 600 . 573 . 597 . 583 . 502 . 500 . 577 . 498 . 499
Postseason records, Individual. Postseason records, Team. Postseason statistics, 2012. Postseason wins, Consec, Over one team. Postseason W-L records, Home, All-time. Postseason W-L records, so. one opponent. Postseason, W-L records, All-time. Postseason, W-L records, All-time. Postseason, W-L records, All-time. Prowell, Chaz. Practice squad, All-time Practice squad, All-time Practice squad, First Preseason broadcast team. Preseason broadcast team. Preseason crowds, Largest. Preseason results. Prime-time, Packers in Private boxes. Pro Bowl selections. Pro Bowl selections, most, season. Pro Bowl selections, most, season. Pro Bowl selections, most, season. Pro Bowl voting. Pro Bowl voting. Pro Bowles. Lowest-drafted Packers. Non-drafted Packers. Non-drafted Packers. Pro Bowls, Most, By player. Pro Bowls, Most, By position Pro Shop, jersey sales. Project LE.A.P.I. Pronunciation guide, 2013.	. 484 . 487 . 295 . 488 . 479 . 600 . 573 . 574 . 597 . 583 . 502 . 577 . 498 . 207 . 499
Postseason records, Individual. Postseason records, Team. Postseason statistics, 2012. Postseason wins, Consec, Over one team. Postseason W-L records, Home, All-time. Postseason W-L records, Home, All-time. Postseason, W-L records, All-time. Postseason, W-L records, All-time. Postseason, W-L records, All-time. Practice field access, Media. Practice squad, All-time. Practice squad, First. Preseason rowds, Largest. Preseason results. Preseason results. Prime-time, Packers in. Private boxes. Pro Bowl MVP. Pro Bowl selections, most, season. Pro Bowl selections, most, season. Pro Bowl selections, most, season. Pro Bowl selections, most, season. Pro Bowl selections, most, season. Pro Bowl solwers. Lowest-drafted Packers. Non-drafted Packers. Non-drafted Packers. Non-drafted Packers. Pro Bowls, Most, By position. Pro Shop, Ine. Pro Shop, Ine. Pro Shop, Iresey sales. Project LE A.P.I. Pronunciation guide, 2013. Public address system, First to install.	. 484 . 487 . 295 . 488 . 479 . 600 . 577 . 597 . 597 . 590 . 500 . 577 . 498 . 499 . 165 . 207 . 491 . 201 . 588 . 179 . 588 . 179 . 588 . 179 . 588 . 179 . 588 . 179 . 179
Postseason records, Individual. Postseason records, Team. Postseason statistics, 2012. Postseason wins, Consec, Over one team. Postseason W-L records, Home, All-time. Postseason W-L records, so. one opponent. Postseason, W-L records, All-time. Postseason, W-L records, All-time. Postseason, W-L records, All-time. Prowell, Chaz. Practice squad, All-time Practice squad, All-time Practice squad, First Preseason broadcast team. Preseason broadcast team. Preseason crowds, Largest. Preseason results. Prime-time, Packers in Private boxes. Pro Bowl selections. Pro Bowl selections, most, season. Pro Bowl selections, most, season. Pro Bowl selections, most, season. Pro Bowl voting. Pro Bowl voting. Pro Bowles. Lowest-drafted Packers. Non-drafted Packers. Non-drafted Packers. Pro Bowls, Most, By player. Pro Bowls, Most, By position Pro Shop, jersey sales. Project LE.A.P.I. Pronunciation guide, 2013.	. 484 . 487 . 295 . 488 . 479 . 600 . 573 . 597 . 597 . 498 . 207 . 499 27 . 201 . 201 . 588 . 179 . 588 . 179 . 588 . 179 . 588 . 179 . 588 . 179 . 188 . 188

Q
Quarless, Andrew
Quarterback(s)
First
McCarthy, Success with
Quotes, Lombardi
R
Radio Network, Packers
Radio, Flagship station
Rain delays, Preseason games504-505 Raji, B.J196
Rankings, Franchise, ESPN
Rankings, NFL, All-time, Packers in 348
Rankings, Weekly NFL, 2012 292
Receivership period, Franchise508 Receiving, Career Leaders, Packers371
Receptions, Best seasons
Record, W-L, All-time 4
Records, Individual
Combined kick returns
Defense
Field goals
Interceptions By329
Kickoff returns331 Lambeau Field351
Opponent
Overall touchdowns319
Passing
Points after touchdown319 Postseason484
Punt returns
Punting
Receiving
Sacks
Safeties
Scoring
Service
Yards from scrimmage328
Records, Lambeau Field
Records, Playoffs, Individual
Records, Team
Attendance583
Championships
Field goals
First downs
Fumbles
Games won
Kickoff returns
Net yards gained
Passing
Penalties
Points after touchdown
Punt returns343
Punting
Rushing
Scoring
Tie games
Turnovers345
Uniform number
Reed, Jarvis
Results
2012, Packers
Season, By, Summary458
Season, By, Year-by-Year382 Team, By375
Team, By
Retired numbers, Packers522
Richardson, Sean
Riding bikes to practice21 Ring of Honor38
Ringo, Jim, Biography
Ringo, Jim, Biography
Road crowds, Largest

Road games, Packers first to fly	24
Road games, Warmest	
Robinson, Dave, Biography	. 524
Rodgers Aaron	202
Rodgers, Aaron, 2011 Season	. 204
Ronzani Regime	. 508
Rookie(s) All-Rookie team, <i>PFW/</i> PFWA, All-time	498
First-year players, vs., Difference	
Free-agent signings, Notable	. 556
Starters, season openers	. 185
Tackles leaders	.118
Ross, Jeremy	. 213
Alphabetical, 2013	. 286
Alphabetical, All-time	. 528
Numerical, 2013	
Numerical, All-time	. 538
Positional, 2013.	
Reduction dates, 2013	. 595
Rough Rhode(s)	. 510
Run to Daylight	68
Rushing, John	49
Rushing yards, Best seasons	
Rushing yards, Career Leaders, Packers Rushing, NFL rankings, All-time	348
radining, in 2 rainings, in anio:	. 0 .0
S	
Sack(s)	
All-time, Packers history	. 136
History of statistic	
Most consecutive seasons, Leading team .	.161
Most seasons, Leading team	. 161
St. Norbert College	/9
Sandlot years, The	
Schedule	. 001
2012 results	. 290
NFL, 2013	. 592
Strength of, Packers history	. 276
School Draft choices by	259
First-round draft choices by	. 263
Players by, All-time	
Players by, Most, All-time	71
Scores, Defensive, 1950-2012	. 130
Scoring, All-time Individual	372
Team	
Scouts, Packers	53
Seale, SamSeason summary, 2012	55
Season summary, 2012	. 290
Seasons played, Most with Packers Seasons, Select	. 170
Passer rating	. 366
Receptions	
Rushing yards	
Select seasons	200
Passer rating	367
Rushing yards	
Season-ticket holders	. 511
Seating diagram, Lambeau Field	. 581
Selection order, Draft, All-time	. 251
September, Coldest home games Seven-round era. Draft, Most choices, NFL.	
Shareholder history	
Shareholders	
Shareholders, Current	
Sherman Tenure, The	
Sherrod, Derek	. 215
Shields, Sam	
Shoulders, Carried off the field	. 347
Shoveling snow at Lambeau Field	44
Shrine Game, Midwest	. 506
Sinkfield, Terrell	
Sitton, Josh	
Slant, Weak-side, Lombardi	
Smith, Brandon	
Snow, Shoveling at Lambeau Field	44
Snowfall, Average, Green Bay	
Solid football, Shaky finances	. 508

Somerville, John	. 580
Special events, Lambeau Field	. 587
Special teams	044
Coaches, All-timeRankings, Dallas Morning News	. 244
Tackles, Most, Season	77
Touchdowns, 1959-2012	86
Speech, Mike Holmgren, Locker Room	. 464
Speech, Charles Woodson, Locker Room.	. 470
Spooktacular Fun	
Sports Illustrated, Top 20 venues of 20th Century	. 220
Spring minicamp history	. 155
Stadium abbreviations, A-L. Stadium abbreviations, M-Z	. 385
Stadium abbreviations, M-Z	. 400
Stadium tenures, Longest active, Pro sports . Staff directory	
Standings, Composite NFC Central	. 180
Standings, ESPN Ultimate	15
Standings, NFL, 2012	. 316
Starks, James	. 224
Starr Trek, The	. 509
Starr, Bart, Biography	. 138
Starters, Rookie, Season openers	. 185
State Fair Park	. 584
Statistics, Game-by-game	
Select seasons, Individual, All-time	. 365
Team, 2012	. 293
Defense	. 292
Offense	
Special teams	
Statistics, Team	
Game-by-game, 2012	
Defense, All-time	
Offense, All-time	523
Stock and financial history	. 523
Stock sales, Years	4
Stockholders	4
Stoneburner, Jake	
Streaks	2/12
300-yard net passing games	271
Losing, Longest vs. opponent	. 131
Playoff wins, Over one team	. 488
Winning, Longest vs. opponent Winning, Longest opponent snapped	. 131
Winning, Longest opponent snapped	. 271
Streets named after Packers Strength of schedule, Packers history	276
Success with Quarterbacks, McCarthy	
Sudden-death games, All-time	. 501
Sullivan, Jon-EricSummaries, Game, 2012	57
Summaries, Game, 2012	. 297
Sunday Night Football, Packers on Super Bowl, interception returns	
Super Bowl MVP	. 400
Cupui Dominion	498
Super Bowl rings, Packers	. 498 . 469
Super Bowl rings, Packers	. 469
Super Bowl XLV, most-watched program Super Bowls	. 469 . 105
Super Bowl XLV, most-watched program Super Bowls Future	. 469 . 105 . 595
Super Bowl XLV, most-watched program Super Bowls Future	. 469 . 105 . 595 . 461
Super Bowl XLV, most-watched program Super Bowls Future	. 469 . 105 . 595 . 461
Super Bowl XLV, most-watched program . Super Bowls Future	. 469 . 105 . 595 . 461 . 462 . 466 . 463
Super Bowl XLV, most-watched program . Super Bowls Future. I Two appearances, Packers uniform	. 469 . 105 . 595 . 461 . 462 . 466
Super Bowl XLV, most-watched program . Super Bowls Future . I . II . Two appearances, Packers uniform XXXI XXXII XI V	. 469 . 105 . 595 . 461 . 462 . 463 . 463
Super Bowl XLV, most-watched program. Super Bowls Future. I. II. Two appearances, Packers uniform XXXI. XXXII. XLV. Surface info, Lambeau Field.	. 469 . 105 . 595 . 461 . 462 . 466 . 463 . 467 . 576
Super Bowl XLV, most-watched program. Super Bowls Future I. Two appearances, Packers uniform XXXII. XXXII. XLV. Surface info, Lambeau Field Surface, Lambeau Field new.	. 469 . 595 . 461 . 462 . 463 . 463 . 465 . 467 . 576
Super Bowl XLV, most-watched program. Super Bowls Future. I. II. Two appearances, Packers uniform XXXI. XXXII. XLV. Surface info, Lambeau Field.	. 469 . 595 . 461 . 462 . 463 . 463 . 465 . 467 . 576
Super Bowl XLV, most-watched program. Super Bowls Future I. Two appearances, Packers uniform XXXII. XXXII. XLV. Surface info, Lambeau Field Surface, Lambeau Field new.	. 469 . 595 . 461 . 462 . 463 . 463 . 465 . 467 . 576
Super Bowl XLV, most-watched program. Super Bowls Future. I. Two appearances, Packers uniform XXXI. XXXII. XLV. Surface info, Lambeau Field. Surface, Lambeau Field new. Sweep, Lombardi.	. 469 . 105 . 595 . 461 . 462 . 466 . 463 . 465 . 467 . 576 . 194
Super Bowl XLV, most-watched program. Super Bowls Future I. Two appearances, Packers uniform XXXII. XXXII. XLV. Surface info, Lambeau Field Surface, Lambeau Field new. Sweep, Lombardi.	. 469 . 105 . 595 . 461 . 462 . 466 . 463 . 465 . 467 . 576 . 194
Super Bowl XLV, most-watched program. Super Bowls Future. I. Two appearances, Packers uniform XXXI. XXXII. XLV. Surface info, Lambeau Field. Surface, Lambeau Field new. Sweep, Lombardi. Table of contents. Tackles	469 105 595 461 462 466 463 465 467 576 194 68
Super Bowl XLV, most-watched program. Super Bowls Future I. Two appearances, Packers uniform XXXII. XXXII. XLV. Surface info, Lambeau Field Surface, Info, Lambeau Field new. Sweep, Lombardi. Table of contents. Tackles Rookie, Most by Season, Most, Overall.	469 105 595 461 462 466 463 465 467 576 194 68
Super Bowl XLV, most-watched program. Super Bowls Future. I. Two appearances, Packers uniform. XXXI. XXXII. XLV. Surface info, Lambeau Field Surface, Lambeau Field new. Sweep, Lombardi. Table of contents. Tackles Rookie, Most by Season, Most, Overall. Seasons leading team	469 105 595 461 462 466 463 465 467 576 194 68
Super Bowl XLV, most-watched program. Super Bowls Future. I. Two appearances, Packers uniform. XXXI. XXXII. XLV. Surface info, Lambeau Field Surface, Lambeau Field new. Sweep, Lombardi. Table of contents. Tackles Rookie, Most by Season, Most, Overall. Seasons leading team	469 105 595 461 462 466 463 465 467 576 194 68
Super Bowl XLV, most-watched program. Super Bowls Future I Two appearances, Packers uniform XXXI XXXII XLV. Surface Info, Lambeau Field Surface, Lambeau Field new. Sweep, Lombardi. Table of contents. Tackles Rookie, Most by Season, Most, Overall. Seasons leading team Special teams, Most, Season Tailgating fans, Packers first to have	469 105 595 461 462 463 465 467 576 194 68
Super Bowl XLV, most-watched program. Super Bowls Future. I II. Two appearances, Packers uniform XXXII. XXXII. XLV. Surface info, Lambeau Field Surface, Lambeau Field new. Sweep, Lombardi. Table of contents. Tackles Rookie, Most by Season, Most, Overall Seasons leading team Special teams, Most, Season Tailgating fans, Packers first to have Takeaway ratios, Packers first to have	469 105 595 461 462 463 463 465 467 576 194 68
Super Bowl XLV, most-watched program. Super Bowls Future. I. Two appearances, Packers uniform. XXXI. XXXII. XLV. Surface info, Lambeau Field. Surface, Lambeau Field new. Sweep, Lombardi. T Table of contents. Tackles Rookie, Most by Season, Most, Overall Seasons leading team. Special teams, Most, Season Tailgating fans, Packers first to have Takeaway ratios, Packers history Tavecchio, Giorgio.	469 105 595 461 462 462 463 465 467 576 194 118 117 77 77 515 343 282
Super Bowl XLV, most-watched program. Super Bowls Future. I II. Two appearances, Packers uniform XXXII. XXXII. XLV. Surface info, Lambeau Field Surface, Lambeau Field new. Sweep, Lombardi. Table of contents. Tackles Rookie, Most by Season, Most, Overall Seasons leading team Special teams, Most, Season Tailgating fans, Packers first to have Takeaway ratios, Packers first to have	469 105 595 461 462 466 463 465 467 576 194 68 118 117 77 515 343 282 282 282 282

Team statistics	
Defense, Annual	4
Offense, Annual	3
Telephone numbers	
Telephones, Media 60	7
Television announcers, preseason 59	
Television entertainment, Packers in 14	4
Television game-selection process, NFL 26	
Television market, Green Bay	
Television markets, Smallest 51	1
Television, National, NFL, 2013 59	
Television network debuts 50	0
Television revenue, 1956-5852	
Temperature, Average, Green Bay	
Temperature, Home playoff games 47	
Tenured players, Packers' longest 17	
Terry, Tim	3
Texas, Packers training in	5
Thanksgiving meal, Lambeau Field 58	8
Thanksgiving, Packers on 50	
There's Something About Mary	4
Third jersey, 2013	
Thirteen times world champions	
Thompson, Ted	
Thompson, Ted, draft picks, by school 1	
Thompson, Ted, press conferences 60	
Thursday Night Football, Packers on 50	
Ticket prices	
Ticket upgrades	
Tiebreakers	
Packers history in, Playoffs 47	8
Procedures, NFL, Playoffs59	9
Ties, recognized in league standings 51	
Tight ends records	
Timeline	
Lambeau Field, Original construction58	0
Packers franchise	
Titles, Most World46	
Titles, NFL, Packers seasons	4
Titletown Meets Tinseltown, Where 14	
Titletown moniker, Origin	
Touchdowns	
Defensive, 1950-201213	0
Special teams, 1959-2012 8	6
Touchdown passes, Combinations	
Toughest schedules, Packers history27	6
Tours, Lambeau Field	
Trade(s)	
First-round draft picks, Involving 55	4
Information, NFL	8
Significant, Packers history55	3
Training camp	
Dates, 2013	4
History, Unique in Green Bay	9
Transactions 2012-13 Rv date 31	

Transition players, All-time 572 Travel, Packers first to fly 24 Tretter, JC 252 Trgovac, Mike 50 Trophy, The Lombardi. 384 Turnbull, Andrew. 523 Turnkey, Team Brand Index 23 Turnover ratios, Packers history. 343 Twin flags, Lambeau Field 168 Two-point conversions, All-time 318 Two Super Bowls, Packers uniform. 466	1 3 3 3 3 3 3 3 3 3 3 3 3 3 3 3 3 3 3 3
USS Green Bay 172 Ultimate standings, ESPN 15 Uniform history 551 Uniform number records 538 Uniform number system, NFL 539 Unique team, 511 University, Players by 71 University, Players by 77 Unrestricted free agents, All-time 572 Upgrades, Lambeau Field 577	9
Vainisi, Jack. 508 Van Pelt, Alex. 51 Van Roten, Greg 230 Vannieuwenhoven family, Original farm. 580 Venues, Top 20 of 20th C, Sports Illustrated 220 Veteran free-agent signings, Notable 556 Victory, Largest margins of 459 Vision, Dillon and Comp 349 Voting, Pro Bowl 499	
Waiting list, Season tickets 511 Waiver acquisitions, Notable 556 Walker, Tyrone 283 War bonds, Purchase of 524 Warmest Packers games 81 Weather 68 Weather 4 Auerage, Green Bay 4 Coldest home games 281 Delays, Preseason games 504-505 Home playoff games 477 Shoveling snow at Lambeau Field 44 Warmest Packers games 81 Websites, Official 2 Weddings, Lambeau Field 587 Where Titletown Meets Tinseltown 144 White, Myles 284 White, Reggie, Biography 494	3 1 2 1 2 1 1 2 1 1 1 1 1 1 1 1 1 1 1 1

Whitt Jr., Joe 52 Williams, D.J. 231 Williams, Richmond 57 Williams, Tramon 233 Willig, Matt. 144 Wilson, C.J. 239 W-L record 239
Bye, After the 174 Decade, By 459 December/January, Packers in, since 2000. 108 Head coaches, Packers 525 Home playoff games, NFL 479 Home, Io-year stretch, Best 197 Lambeau Field, By opponent 346 Milwaukee, All-time 458 Packers, All-time breakdown 458 Playoff games, Home, NFL 479 Playoffs, NFL, All-time 127 Playoffs, NS- one opponent 489 Wind chill, Home playoff games 477 Winning streaks, Longest broken by GB 271 Winning
ΥΥ
Yearly statistical leaders
Field goals made356Interceptions360Kickoff returns362
Passing .358 Punt returns .361 Punting .361
Receptions by TE
Rushing yards .357 Sacks .362 Scoring .355
Total tackles



/ETERANS

MEDIA INFORMATION & POLICIES

TED THOMPSON INTERVIEWS

- During training camp, General Manager Ted Thompson will be available weekly for group interviews in the Media Auditorium.
- One-on-one interviews with Thompson should be arranged through Jason Wahlers (920/569-7210).
- Please check with the P.R. staff in late July for a specific schedule of Thompson's press conferences.



MIKE McCARTHY PRESS CONFERENCES

- Head Coach Mike McCarthy will preview training camp in the Media Auditorium on Thursday, July 25, at 10 a.m.
- During training camp, the coach generally will be available at the Don Hutson Center or the Media Auditorium following practice.
- During the regular season, Head Coach Mike McCarthy generally will be available in the Media Auditorium on Monday (3 p.m.), Wednesday (2 p.m.), Thursday (2 p.m.), Friday (12:45 p.m.) and after home games.
- One-on-one interviews with McCarthy should be arranged through Jason Wahlers (920/569-7210).

PLAYER INTERVIEWS

- During training camp, the team's locker room will open once per day for 30 minutes on days of practice.
- During the regular season, the locker room generally will be open on Monday (3-4 p.m.), Wednesday (2:10-2:55 p.m.), Thursday (2:10-2:55 p.m.), Friday (12:45-1:30 p.m.) and following games.
- At the conclusion of all games, the locker room will be opened following the NFL's standard "cooling-off" period.
- Any requests to interview players other than at the aforementioned times should be directed to a member of the Packers' public relations department.



ASSISTANT COACH AVAILABILITY

All by request, through the P.R. department

- During training camp, all assistants generally will be available at the practice field upon request once a week on specific days. Please check with the P.R. staff for a specific schedule.
- During the regular season, assistants generally will be available in person on Thursdays (offense and special teams) and Fridays (defense) in the hallway outside the locker room. The availability will be soon after practice on Thursday (2:10 p.m.) and Friday (12:45 p.m.). On
 - Mondays, coordinators will be available in the hallway at 3:15 p.m., following Head Coach Mike McCarthy's press conference.
- Following games, Head Coach Mike McCarthy will be the only coach available to the media.
- Coordinators Tom Clements (offense, pictured at top), Dom Capers (defense, middle) and Shawn Slocum (special teams, bottom) – will continue to serve as primary spokesmen in their respective areas.
- However, position coaches are available for questions on specific players and the position group only. Broader interview topics need to be directed to the respective coordinator.
- Assistant coaches also are available for interviews on more personal subjects, such as Winston Moss on his NFL playing career.
- No assistant coach should be contacted directly by telephone (at his desk, home or on his cell phone), or by email. All interviews must be arranged through the P.R. department.
- Sarah Quick (920/569-7213) serves as the primary contact for assistant coaches. In her absence, feel free to contact another member of the P.R. staff.

PRACTICE ACCESS & PHOTOGRAPHY GUIDELINES

- During the regular season, Wednesday-Friday practices will be open to state media who regularly cover the team for designated periods during the first half of each session, similar to previous seasons. Also as in prior years, photo opportunities will be limited to the beginning portions of practice.
- Regular-season practices will begin at approximately 11:45 a.m. on Wednesday and Thursday, and at 11:15 a.m. on Friday.
- The team reserves the right to limit photography to certain periods for competitive reasons. This restriction applies to both training-camp and regular-season practices.







CREDENTIALS

All credential requests should be directed to Sarah Quick, assistant director of public relations. Requests may be sent via email (Sarah Quick; quicks@packers.com) or fax (920/569-7201). Credentials will not be mailed, unless the requesting outlet provides a Federal Express or UPS number, and if scheduled in advance, should be picked up in person at the Packers' public relations office, located on the third floor of the Lambeau Field Atrium. Credentials not obtained prior to gameday will be left at Media Will Call on the south side of the stadium near the Shopko Gate. The will-call booth opens three hours prior to kickoff.

ONLINE CONTENT POLICY

According to the 2013 NFL non-game online content policy, accredited organizations may distribute online non-game audio and video content, including interviews, press conferences and team practices at NFL venues, acquired as a result of credentialed access ("Game Information") to games or club/league facilities provided that such distribution: is 90 seconds maximum per day (180 seconds in two-team markets — 90 seconds per team); may not be "archived" (i.e., made available for ondemand public access) for more than 24 hours; appears in an editorial context only (no sponsorship, merchandising or advertising integrated with or around the content); is not posted live; and is accompanied by links back to NFL.com and to the club website.

The 90-second limit does not include video/audio material that is composed entirely of a credentialed media employee providing commentary or analysis ("Talking head" reporting), including pre- or post-game stand-up material shot on the field or other facility location.

While a game is in progress, any forms of accounts of the game must be sufficiently time-delayed and limited in amount (e.g., score updates with detail given only in quarterly game updates, fewer than 10 photographs during the game) so that the accredited organization's game coverage cannot be used as a substitute for, or otherwise approximate, authorized play-by-play accounts.

The Packers have their own social-media and onlinecontent policies for practice reporting, which will be communicated by the public relations staff for both training camp and the regular season. Members of the media are encouraged to contact the public relations staff with any questions.

PHOTO CREDENTIALS

Photo credentials will not be issued to freelance photographers unless on a specific assignment from an accredited organization. Credentials are not provided to "grips" due to on-field space limitations.

CONFERENCE CALLS

The Packers' public relations department will arrange a conference call with the head coach and a key player of the opposing team each week during the regular season. These conference calls will be made from the Media Workroom, and generally will be held on Wednesday.

TELEPHONES/INTERNET

Lambeau Field features complimentary wireless Internet in the main press box. Please contact the public information department if you require assistance.

The general **press room** phone number is 920/569-7550. In the Lee Remmel Press Box at Lambeau Field, more than a dozen "co-op" phones are available to media throughout the box. If dedicated service is desired, please contact Don Raddatz of Northern Musicast seven to 10 days prior to the game at 920/739-8282. Instruments also may be obtained through Raddatz, upon request.

Dedicated Internet service also may be ordered through Raddatz (920/739-8282) – on a game-by-game or full-season basis – for installation in either the Lee Remmel Press Box or in the downstairs Photo/Media Workrooms.

POOL REPORTER

As assigned by the Professional Football Writers of America (PFWA), the Green Bay pool reporter for the 2013 season is Tom Silverstein of the Milwaukee Journal Sentinel. Pete Dougherty of the Green Bay Press-Gazette is the alternate.

2013 MEDIA WALKING DIRECTIONS, LAMBEAU FIELD

FROM PRESS BOX TO LOCKER ROOMS

PACKERS LOCKER ROOM: Take the press box elevator to Level M. Go right onto the mezzanine, which you will follow around to the south end of the stadium until reaching Stair O. Take the stairs down to the bottom (field level, marked LL). Go through several doors, then cross the field tunnel to reach the Media Auditorium (post-game press conference area), which is on your immediate right. To reach the locker room, continue to and through the double doors marked Authorized Personnel Only. The locker-room entrance is the second door on your right.

VISITING TEAM LOCKER ROOM: Take the press box elevator to Level M. Go right onto the mezzanine, which you will follow around to the south end of the stadium until reaching Stair O. Take the stairs down to Floor 1 and go through the door at the left. Curve right, make a quick left, then go straight 15 yards and through a set of two doors. The entrance to the Visiting Team Interview Room (1C16) will be on your left, about 50 yards down. To reach the Visiting Team Locker Room, continue the same path down the corridor.

FROM PRESS BOX TO STADIUM EXIT

■ Take the press box elevator to Level 1. Exit to the left out of the lobby to the parking lot.

PRESS GATE & WILL CALL INFORMATION

- Media credentialed for the press box should enter the stadium on the west (Ridge Road) side at the Associated Bank Gate.
 Upon entering the stadium, take the elevator at the immediate right to the Lee Remmel Press Box (Level 7).
- Field photographers and other media credentialed for field access should enter the stadium on the south end at the Media Workroom entrance. That entrance is west of the Shopko Gate off Valley View Road next to the ticket window.
- Media Will Call is located on the south end of the stadium, adjacent to the Shopko Gate, off Valley View Road.
- Ticket will call is on the northeast corner of the stadium, near the Packers Pro Shop, which faces Lombardi Avenue.

LATE PRESS BOX EXIT

■ Take the press box elevator to Level 1. Exit to the left out of the lobby to the parking lot. Once outside, turn left again, walking toward the media parking lot, on the south side of the stadium property.

■ To reach Lombardi Avenue from the media parking lot, use the nearest lot exit, turning right onto Ridge Road toward Lombardi.

/ETERANS

MEDIA INFORMATION & POLICIES

The Green Bay Packers' public relations staff is in place to assist media in their coverage of the team. We are happy to help with needed information as well as in fulfilling interview requests. Contact information, including direct phone lines and email, is listed below.

P.R. department fax: 920/569-7201



JASON WAHLERS
Director of Public Relations
920/569-7210
920/569-7210
lowa State ('99); Ohio University ('01)
Hometown: West Des Moines, Iowa
Career: Wisconsin Timber Rattlers,
1999-2000; Denver Broncos, 20012002; Amsterdam Admirals (NPLE),
2002; Tampa Bay Buccaneers, 20022011; Green Bay Packers, 2011-present.



AARON POPKEY
Director of Public Affairs
920/569-7211
popkeya@packers.com
University of Wisconsin ('94)
Hometown: De Pere, Wis.
Career: Green Bay Packers, 1993-present.



SARAH QUICK Assistant Director of Public Relations 920/569-7213 quicks@packers.com Marquette University ('98) Hometown: Middletown, Ohio Career: Milwaukee Wave (MISL), 1998-2002; Green Bay Packers, 2002-present.



Communications Manager 920/569-7222 fanningt@packers.com University of Minnesota ('98) Hometown: Appleton, Wis. Career: St. Paul Slam (IBA), 1997-98; Appleton Post-Crescent, 1999; Minnesota Vikings, 1999-2008; Green Bay Packers, 2008-present.

TOM FANNING

ZACH GROEN



JONATHAN BUTNICK
Public Relations Coordinator
920/569-7216
butnickj@packers.com
Texas Tech University (108)
Hometown: Dallas, Texas
Career: Florida State media relations, 200569; Washington Redskins, summer 2006;
Texas Tech media relations, 2006-08;
Green Bay Packers, 2008-present.

JESSICA BEDORE
Public Relations/Corporate



Public Relations Intern
920/569-7217
groenz@packers.com
Tufts University ('10)
Hometown: New Haven, Conn.
Career: Major League Lacrosse, summer 2008; Major League Soccer, summer 2009; Missy Farren and Associates, Ltd., 2011-12; New England Patriots, 2012-13; Green Bay Packers, 2013-present.



Communications Intern
920/569-7218
bedorej@packers.com
University of Wisconsin Oshkosh ('12)
Hometown: Suamico, Wis.
Career: Weidert Group, Inc. - public relations
(2010-2012), Experimental Aircraft Association
(summer 2011), Oshkosh Community Foundation
(2011-2012), Green Bay Packers (2012-present)

LEE REMMEL PRESS BOX

The Packers in 2003 permanently named the new Lambeau Field press box after team historian and longtime public relations director Lee Remmel. Remmel's 62-year association with the team began as a sportswriter in 1945 before moving into the team's front office in 1974.

